

SINCE 1998

M&T Bank Stadium

2023 BALTIMORE RAVENS MEDIA GUIDE



CHELSEA INGRAM

DALENCIA JENKINS

TOM TASSELMYER

AVA MARIE

TONY PANN



BALTIMORE'S CHOICE FOR AN ACCURATE FORECAST



2023 RAVENS SCHEDULE

| Saturday, Aug. 12 Monday, Aug. 21 Saturday, Aug. 26 Saturday, Aug. 26 Saturday, Aug. 26 Sunday, Sept. 10 Sunday, Sept. 17 Sunday, Sept. 17 Sunday, Sept. 24 Sunday, Oct. 1 Sunday, Oct. 1 Sunday, Oct. 15 Sunday, Oct. 22 Sunday, Oct. 29 Saturday, Aug. 26 Sunday, Oct. 29 Saturday, Aug. 26 VS. PHILADELPHIA EAGLES M&T Bank Stadium WBAL-TV FedEx Field ESPN SAT Bank Stadium WBAL-TV WBAL-TV REGULAR SEASON VS. HOUSTON TEXANS A W&T Bank Stadium CBS Sunday, Sept. 24 Sunday, Oct. 1 Sunday, Oct. 1 Sunday, Oct. 1 Sunday, Oct. 29 4:25 PM ET* VS. PHILADELPHIA EAGLES M&T Bank Stadium CBS M&T Bank Stadium CBS M&T Bank Stadium CBS Acrisure Stadium CBS State Farm Stadium CBS State Farm Stadium CBS |
|--|
| Saturday, Aug. 26 7:00 PM ET at Tampa Bay Buccaneers Raymond James Stadium WBAL-TV REGULAR SEASON Sunday, Sept. 10 1:00 PM ET 1:00 PM ET 3:00 PM ET 3:00 PM ET 4:00 PM ET 5:00 PM ET 5:00 PM ET 5:00 PM ET 5:00 PM ET 6:00 PM ET 6:00 PM ET 7:00 PM ET 8:00 |
| REGULAR SEASON Sunday, Sept. 10 Sunday, Sept. 17 Sunday, Sept. 17 Sunday, Sept. 24 Sunday, Oct. 1 Sunday, Oct. 1 Sunday, Oct. 8 Sunday, Oct. 15 Sunday, Oct. 22 REGULAR SEASON VS. HOUSTON TEXANS M&T Bank Stadium CBS Paycor Stadium CBS M&T Bank Stadium CBS Cleveland Browns Cleveland Browns Stadium CBS Acrisure Stadium CBS Sunday, Oct. 15 9:30 AM ET at Tennessee Titans Tottenham Hotspur Stadium NFL NETWORK Sunday, Oct. 22 1:00 PM ET* VS. DETROIT LIONS M&T Bank Stadium CBS M&T Bank Stadium CBS MET Bank Stadium CBS MET Bank Stadium CBS MET Bank Stadium NFL NETWORK FOX |
| Sunday, Sept. 10 Sunday, Sept. 17 Sunday, Sept. 17 Sunday, Sept. 24 Sunday, Oct. 1 Sunday, Oct. 8 Sunday, Oct. 15 Sunday, Oct. 22 Sunday, Oct. 22 1:00 PM ET VS. HOUSTON TEXANS M&T Bank Stadium CBS Paycor Stadium CBS M&T Bank Stadium CBS M&T Bank Stadium CBS M&T Bank Stadium CBS Cleveland Browns Stadium CBS Acrisure Stadium CBS Sunday, Oct. 15 9:30 AM ET at Tennessee Titans Tottenham Hotspur Stadium NFL NETWORK FOX |
| Sunday, Sept. 17 Sunday, Sept. 24 1:00 PM ET VS. INDIANAPOLIS COLTS M&T Bank Stadium CBS Sunday, Oct. 1 1:00 PM ET at Cleveland Browns Cleveland Browns Stadium CBS Sunday, Oct. 8 Sunday, Oct. 8 Sunday, Oct. 15 9:30 AM ET at Tennessee Titans Tottenham Hotspur Stadium NFL NETWORK Sunday, Oct. 22 1:00 PM ET* VS. DETROIT LIONS M&T Bank Stadium FOX |
| Sunday, Sept. 24 1:00 PM ET VS. INDIANAPOLIS COLTS M&T Bank Stadium CBS Sunday, Oct. 1 1:00 PM ET at Cleveland Browns Cleveland Browns Stadium CBS Sunday, Oct. 8 1:00 PM ET* at Pittsburgh Steelers Acrisure Stadium CBS Sunday, Oct. 15 9:30 AM ET at Tennessee Titans Tottenham Hotspur Stadium NFL NETWORK Sunday, Oct. 22 1:00 PM ET* VS. DETROIT LIONS M&T Bank Stadium FOX |
| Sunday, Oct. 1 1:00 PM ET at Cleveland Browns Cleveland Browns Stadium CBS Sunday, Oct. 8 1:00 PM ET* at Pittsburgh Steelers Acrisure Stadium CBS Sunday, Oct. 15 9:30 AM ET at Tennessee Titans Tottenham Hotspur Stadium NFL NETWORK Sunday, Oct. 22 1:00 PM ET* VS. DETROIT LIONS M&T Bank Stadium FOX |
| Sunday, Oct. 8 1:00 PM ET* at Pittsburgh Steelers Acrisure Stadium CBS Sunday, Oct. 15 9:30 AM ET at Tennessee Titans Tottenham Hotspur Stadium NFL NETWORK Sunday, Oct. 22 1:00 PM ET* VS. DETROIT LIONS M&T Bank Stadium FOX |
| Sunday, Oct. 15 9:30 AM ET at Tennessee Titans Tottenham Hotspur Stadium NFL NETWORK Sunday, Oct. 22 1:00 PM ET* VS. DETROIT LIONS M&T Bank Stadium FOX |
| Sunday, Oct. 22 1:00 PM ET* VS. DETROIT LIONS M&T Bank Stadium FOX |
| Sunday, Oct. 22 1:00 PM ET* VS. DETROIT LIONS M&T Bank Stadium FOX Sunday, Oct. 29 4:25 PM ET* at Arizona Cardinals State Farm Stadium CBS |
| Sunday, Oct. 29 4:25 PM ET* at Arizona Cardinals State Farm Stadium CBS |
| |
| Sunday, Nov. 5 1:00 PM ET* SEATTLE SEAHAWKS M&T Bank Stadium CBS |
| Sunday, Nov. 12 1:00 PM ET* |
| Thursday, Nov. 16 8:15 PM ET* VS. CINCINNATI BENGALS M&T Bank Stadium PRIME VIDEO |
| Sunday, Nov. 26 8:20 PM ET* at Los Angeles Chargers SoFi Stadium NBC |
| - BYE WEEK - |
| Sunday, Dec. 10 1:00 PM ET* |
| Sunday, Dec. 17 8:20 PM ET* at Jacksonville Jaguars TIAA Bank Field NBC |
| Monday, Dec. 25 8:15 PM ET* at San Francisco 49ers Levi's Stadium ABC |
| Sunday, Dec. 31 1:00 PM ET* VS. MIAMI DOLPHINS M&T Bank Stadium CBS |
| DATE TBD TIME TBD 😵 VS. PITTSBURGH STEELERS M&T Bank Stadium TBD |

HOME GAMES IN CAPS • All Times Eastern *Flexible Schedule Games (All game times and TV networks subject to change.)

All Ravens games can be heard on 98Rock WIYY (97.9 FM), WBAL 1090 AM/101.5 FM, baltimoreravens.com, in the Ravens' mobile app (when fans are in Baltimore) and on 20 regional stations. This network broadcasts each game and spans four states -Maryland, Kentucky, Pennsylvania and West Virginia – and Washington, D.C.

RAVENS FACILITIES





Under Armour Performance Center Football Operations 1 Winning Drive Owings Mills, MD 21117 (410) 701-4000 (Main) (410) 701-4100 (PR Fax)

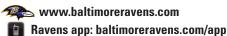


STADIUM

M&T Bank Stadium (capacity: 70,705) 1101 Russell St. Baltimore, MD 21230 (410) 261-RAVE (7283) Fax: (410) 468-1340



CONNECT WITH THE RAVENS



🗫 www.baltimoreravens.com



twitter.com/ravens



facebook.com/baltimoreravens



instagram.com/ravens



youtube.com/user/baltimoreravens

BALTIMORE RAVENS COMMUNICATIONS

| Chad Steele / Senior Vice President of Communications | chad.steele@ravens.nfl.net /410-701-4152 |
|---|--|
| Patrick Gleason / Vice President of Public Relations | patrick.gleason@ravens.nfl.net /410-701-4161 |
| Marisol Renner / Director of Publications | marisol.renner@ravens.nfl.net /410-701-4157 |
| Tom Valente / Director of Public Relations | tom.valente@ravens.nfl.net /410-701-4158 |
| Dan Horowitz / Public Relations Coordinator | dan.horowitz@ravens.nfl.net /410-701-4153 |
| Rachel Richards / Public Relations Coordinator. | rachel.richards@ravens.nfl.net /410-701-4925 |

TABLE OF CONTENTS

| ORGANIZATION | |
|--|------|
| 2023 Schedule and Team Information | 1 |
| | |
| Assistant Coaches | |
| Mark Azevedo | |
| Steve Bisciotti | |
| David Blackburn | |
| O.J. Brigance. | |
| Sashi Brown | |
| Dick Cass | |
| Coaches, All-Time | |
| Coaching Staff | 51 |
| Community | |
| Eric DeCosta | . 9 |
| Adrian Dixon | 74 |
| Jon Dubé | 73 |
| Facility, Ravens Training Complex/UAPC | , 92 |
| John Harbaugh | 12 |
| Kenico Hines | 74 |
| Joe Hortiz | |
| Chris Horton | |
| George Kokinis | |
| Mike Macdonald | |
| Nick Matteo | |
| Medical Team | |
| Todd Monken. | |
| Pat Moriarty | |
| Ozzie Newsome. | |
| | |
| Vincent Newsome | |
| Player Personnel Staff | /0 |
| Andrew Raphael | 65 |
| Ravens Foundation, Inc | 94 |
| Scouts, Area | 66 |
| Staff Directory | |
| Staff, Executive | |
| Staff Photos | |
| Andrew Tucker | |
| Bobby Vega | 65 |
| Anthony Weaver | 28 |
| DI AVEDS | |
| PLATENS | |
| Draft Choices | 333 |
| Undrafted Rookie Free Agents | |
| Rosters | |
| Veterans | 99 |
| 2022 DEMEM | |
| 2022 REVIEW | 204 |
| Game-by-Game Summaries | |
| How Ravens Were Built | |
| NFL Rankings | |
| NFL Standings | |
| Player Honors | |
| Player Participation | |
| Starters, Game-by-Game | |
| Statistics, Game-by-Game. | |
| Statistics, Postseason | |
| Statistics, Preseason | 373 |
| Statistics, Regular Season | 369 |

| HISTORY- | |
|--|-----|
| Attendance | 154 |
| Attendance Records | |
| Comeback Victories | |
| Colts Football History | 108 |
| Draft Choices, All-Time | 150 |
| Franchise Firsts4 | 158 |
| Ray Lewis (Ravens Legend & Hall of Famer) 4 | 129 |
| Jonathan Ogden (Ravens Legend & Hall of Famer) 4 | 128 |
| Opponents, Ravens vs. NFL4 | 172 |
| Overtime Games | 157 |
| Player Honors 4 | 135 |
| Primetime Ravens4 | 155 |
| Pro Bowl Ravens4 | 137 |
| Ed Reed (Ravens Legend & Hall of Famer)4 | |
| Rankings, All-Time | |
| Ravens History | |
| Results, All-Time | |
| Results, Preseason4 | |
| Results/Trends4 | |
| Ring of Honor/Man of the Year4 | |
| Roster, All-Time4 | |
| Shutouts | |
| Super Bowl XXXV | |
| Super Bowl XLVII4 | |
| Trades, All-Time 4 | 133 |
| GAMEDAY | |
| Entertainment, In-Game4 | 186 |
| Honor Rows | |
| LEED Environmental Award/Safety Act | |
| M&T Bank Stadium | |
| Ravens-M&T Bank Partnership | |
| Ravens Television Programming | |
| Ravens Radio Network/Affiliates | |

RAVENS ON NFLOMG.COM

Statues, Ray Lewis & Johnny Unitas...... 482

Please visit NFLOMG.com, the all-inclusive digital platform for media needs and information, regularly to view updated team statistics, including records, updated player bios and other team information.

For Accredited Media: For access to nflomg.com, please contact daniel.horowitz@ravens.nfl.net.

Also, an electronic version of the Ravens media guide is available in the press room on baltimoreravens.com or at this direct url: http://www.baltimoreravens.com/news/press-room/.

MEDIA GUIDE ACKNOWLEDGEMENTS

The 2023 Baltimore Ravens Media Guide was prepared by the team's public relations department. We extend a special thank you to past staff members of the Ravens' PR department who have contributed to the publication of the media guide since 1996.

Executive Editor: Marisol Renner

Editors/Writers: Patrick Gleason, Dan Horowitz, Rachel Richards & Tom Valente Art Directors: Ken Lisse & Nick Prevas Contributors: Akhona Bhengu, Drew Meyer, Kelly Tallant, Noah Tylutki Photographers: Phil Hoffmann, Shawn Hubbard, Joey Pulone, Sid Keiser, Paul Spinelli, AP Newsroom

Copyright © 2023 Baltimore Ravens

2023 RAVENS STAFF DIRECTORY

| EXECUTIVE | OPERATIONS |
|---|--|
| Stephen J. BisciottiOwner | Simon Gelan Vice President of Operations |
| Sashi Brown President | Joan FennekohlVice President of Team Travel |
| Dick Cass President Emeritus | Keith Mathews Sr. Director of Facilities Maintenance |
| Lisa Dixon Sr. Dir. of Special Events/Special Asst. to the Owner | Bud Reinecke Director of Team Services |
| Adam Neuman Chief of Staff, Special Advisor to the President | Matt KlugFacilities Operations Sr. Manager |
| Ron Shapiro Special Advisor to the Owner | Dan Parsons Sr. Manager, Team Operations |
| LEGAL | Jerry BollingTeam Services Manager |
| Brandon EtheridgeSVP & General Counsel | Avon Bryant |
| Toks Arowojolu | Marlon McLean |
| Jessica Markison Sr. Director of Compliance & Risk Management | Denny Brothers |
| David Ghostlaw Legal Coordinator | Bob Eller |
| FINANCE | Team Services Assistants |
| Jeff Goering | David Camak Jamel Nesbit John Swann |
| Jim Coller | Bobby Chesney Ethan Pollock Frank Thomas |
| Reba KoppelmanSr. Director of Finance | Denard Davis Kori Richardson Adam Webster Jerome Gilmore Christian Smith Josh Westervelt |
| Dana Cline | Quan Griffin Jason Stevens Jawan Yancey |
| Japhet BautistaStaff Accountant | Brandon Hurt |
| Corrine BeilStaff Accountant | SECURITY |
| PEOPLE, CULTURE & INCLUSION | Ross Luciano Vice President of Security |
| Elizabeth MearmanSVP of People, Culture & Inclusion | Craig Singleterry Vice President of Security |
| Julie Tambussi Sr. Director of People, Culture & Inclusion | Rodney Allen Director of Security |
| Jillian Black Director of People Operations | Dante Briley |
| Jordan BonnerPeople, Culture & Inclusion Manager | Frank Fornoff |
| Davon Charles People, Culture & Inclusion Manager | Steve OwensSecurity Manager |
| Jasmine Chiazor People, Culture & Inclusion Manager | Mike SotkaSecurity Manager |
| Patti Holtery Sr. Payroll Specialist | FIELDS & GROUNDS - M&T BANK STADIUM |
| Allen Hall Payroll Specialist | Sean Kauffman Head Groundskeeper - M&T Bank Stadium |
| Karen McGee People, Culture & Inclusion Coordinator | Jarod KnoppAssistant Head Groundskeeper |
| INFORMATION TECHNOLOGY | Matt Clark Assistant Groundskeeper |
| Asheesh KinraVice President of Information Technology | Dan Ampthor |
| Jeremy Parks Sr. Database Architect | Billy StewartGroundskeeper |
| Ricky Lopez Sr. Cloud Engineer | FIELDS & GROUNDS - UNDER ARMOUR PERFORMANCE CENTER |
| Christian Smith Sr. Network Administrator | Bryan Filkins Director, Fields & Grounds - UAPC |
| David Saunders Data Engineer | P.J. Petel |
| Kevin BoyleSystems Administrator | Matt Cavrak |
| Conor Lynch | Will Ranney Sports Turf Specialist Justin Syharath Sports Turf Specialist |
| Robert Phillips | CORPORATE SALES & BUSINESS DEVELOPMENT |
| PUBLIC RELATIONS | Kevin Rochlitz Sr. Vice President/Chief Sales Officer |
| Chad Steele Sr. Vice President of Communications | Aaron Cline Vice President of Corporate Sales & Suites |
| Patrick GleasonVice President of Public Relations | Dan Condon |
| Marisol Renner | Trey Bennett |
| Tom Valente | Ryan BurnsSr. Sales Manager |
| Dan Horowitz Public Relations Coordinator | Chris Wack Sr. Manager, Corporate Sales |
| Rachel Richards Public Relations Coordinator | Tyler Cherigo Strategic Partnership Designer |
| COMMUNITY RELATIONS | Will BeatsonBusiness Development |
| Heather Darney | Gwen Sieck Corporate Sales & Media Manager |
| Executive Director, Ravens Foundation Kelly Tallant Community Relations Sr. Manager | CLIENT SERVICES |
| Briana Vaughn | Kate Kasabula |
| Drew Meyer Community Relations Sr. Coordinator | Matt Kempel |
| | Tricia Aoki Client Services Manager |

2023 RAVENS STAFF DIRECTORY

| Tim Bancells Client Services Manager | I |
|---|---|
| Jaida Bayton Sr. Client Services Coordinator | |
| Nick Berry Sr. Client Services Coordinator | |
| Brett Tilley | |
| | |
| SUITE SALES & SERVICE | |
| Theresa Abato Vice President of Suite Sales & Service | |
| Hayward Caswell Sr. Manager, Suite Services & Operations | |
| Jillian Magnotta Suites & Services Manager | |
| Chris Lisle Suite Services Specialist | |
| MARKETING | |
| | |
| Brad Downs | |
| Kim Ferguson Sr. Director, Activation & Fan Development | |
| Josh Lukin Sr. Director, Brand Strategy & Advertising | |
| Ilsa Marden Sr. Director, Entertainment & Events | |
| Laura HumphreysSr. Manager, Marketing & Activation | |
| Ken LisseSr. Designer | |
| Matt Little Sr. Manager, Legacy Engagement | |
| Adam Rudel Sr. Manager, Marketing & Football Outreach | |
| Moe Shoots | |
| Anneliese Akins Graphic Designer Manager | |
| Katie Bollinger Manager, Marketing & Fan Development | |
| Camille Cipollone | |
| Bryan Corvera | |
| | |
| Tory NymickEntertainment Marketing Manager | |
| Nick Prevas | |
| Brandon Williams Mascot Program Manager | |
| Kaylie HombergEvent Coordinator | |
| Yajaira Rivas Marketing & Fan Development Coordinator | |
| Tina Galdieri | |
| John ZiemannMarching Band President | |
| RAVENS MEDIA | |
| Michelle Andres Sr. Vice President of Ravens Media | |
| Jay O'Brien VP, Broadcasting & Gameday Productions | |
| Dave Lang Sr. Director of Digital Strategy & Innovation | |
| Matt Brevet | |
| | |
| Eddie Coughlan Director of Photography | |
| Phil Cunningham Director of Post-Production | |
| Garrett Downing Social Media Director/Digital Host | |
| Steve Groff Director of Broadcast Technical Operations | |
| Ryan MinkEditorial Director | |
| Jack Dana Sr. Manager, Production & Media Assets | |
| Brent Airey | |
| Cliff Brown Staff Writer | |
| Cassie Cherigo Social Media Manager/Digital Host | |
| Dave Heringer Sr. Social Media Graphic Designer | |
| Nick Modisett Cinematographer | |
| Kristie Osborne Media Asset Manager | |
| Jakira White Manager, Media Sponsorship | |
| Shelby Lasso | |
| Keith Jackson | |
| Chanel Smith Sr. Coordinator, Digital Strategy & Innovation | |
| | |
| Bryson Neverdon Editor, Video Content & Podcasts | |
| Ashley Oliver | |
| Lauren Purdy Digital Web Coordinator | |
| Jacob Rose | |
| Haley TimpleProducer/Editor | |

| Jeff Atkinson Cinematographer |
|---------------------------------|
| Phil Hoffmann Team Photographer |
| Shawn Hubbard Team Photographer |
| Joey Pulone Team Photographer |

BUSINESS INTELLIGENCE

STADIUM OPERATIONS

Rich Tamayo ... SVP of Stadium Operations & Guest Experience
John Cline ... Vice President of Stadium Operations
Jobie Waldt ... Director of Stadium Operations
Evan Cohen ... Sr. Manager, Stadium Operations
Rob Tune ... Event Manager, Stadium Operations
Tim Murphy ... Sr. Coordinator, Stadium Operations

GUEST EXPERIENCE

Colleen Helak...... Director of Guest Experience
Carletta Sweeney..... Guest Experience Manager
Ryan Stango..... Guest Experience Sr. Coordinator

TICKET SALES & OPERATIONS

RETAI

Chris Inouye...... Sr. Director of Retail Megan Grondzki Retail Sr. Manager



2023 RAVENS STAFF DIRECTORY

| PLAYER PERSONNEL | COACHING |
|---|--|
| Eric DeCosta Executive Vice President & General Manager | John Harbaugh Head Coach |
| Ozzie NewsomeExecutive Vice President | COORDINATORS |
| Pat Moriarty Sr. Advisor to the General Manager | |
| Joe Hortiz Director of Player Personnel | Chris HortonSpecial Teams Coordinator Mike MacdonaldDefensive Coordinator |
| George Kokinis Director of Player Personnel | Todd Monken Offensive Coordinator |
| Nick Matteo Vice President of Football Administration | Anthony Weaver Assistant Head Coach/Defensive Line |
| Vincent Newsome Sr. Player Personnel Executive | Antifolity vveaver Assistant nead Goach/Defensive Line |
| David Blackburn Director of College Scouting | COACHES |
| David McDonald Director of Research & Development | Randy Brown Special Teams Coach/Specialists |
| Steve Clagett Director of Learning & Development | Danny BreyerOffensive Quality Control |
| Mark Azevedo Asst. Director of Player Personnel | Joe D'AlessandrisOffensive Line Coach |
| Jenn Hoffman Chief of Staff to the General Manager | Mike Devlin Assistant Offensive Line Coach |
| Andrew Raphael | Kerry DixonAssistant Quarterbacks Coach |
| Bobby VegaNational Scout | George Godsey Tight Ends Coach |
| Houegnon "Q" AttenoukonArea Scout | Chris Hewitt Pass Game Coordinator/Secondary |
| Brandon Berning Midwest/Southwest Area Scout | Greg Lewis Wide Receivers Coach |
| Joey Cleary Southeast Area Scout | Tee Martin |
| Corey Frazier West Coast Area Scout | Zach Orr Inside Linebackers Coach |
| Patrick McDonough Northeast Area Scout | Matt Robinson Defensive Quality Control |
| Chas Stallard Southwest Area Scout | Chuck Smith Outside Linebackers Coach |
| Kevin WeidlSoutheast/Midwest Area Scout | Daniel Stern Defensive Quality Control |
| Corey Krawiec Manager, Player Evaluation & Analytics | Travis SwitzerOffensive Quality Control |
| Derrick Yam Manager of Data & Decision Science | Willie Taggart Running Backs Coach |
| TJ AjibolaFootball Operations Assistant | T.J. WeistSpecial Teams Coach |
| Sophia Cortese Football Administration / Salary Cap Analyst | Keith Williams Assistant Wide Receivers Coach |
| Travis HawkinsScout | Dennard WilsonDefensive Backs Coach |
| Darrius Heyward-BeyPlayer Personnel Assistant | COACHING STAFF |
| James OnceaFootball Systems Developer | |
| Terrell Parker | Kaelyn Buskey Assistant Strength & Conditioning Coach Brendan ClarkDefensive Coaching Fellow |
| Andrew Rogan | Scott CohenDirector of Football Research |
| Maggie Domanowski Administrative Asst. to Player Personnel | Scott Elliott Strength & Conditioning Coordinator |
| Jameel McClain Director of Player Engagement | Sam Koch |
| Sarah SnyderDirector of Sports Nutrition | Megan McLaughlin |
| Johnny Shelton | Noah Riley |
| Dr. Lori Robinson | Megan Rosburg Assistant to the Head Coach |
| Valarie WidemanPlayer Services Manager | Sam Rosengarten Football Performance Coordinator |
| O.J. Brigance | • |
| Michelle Moreau | Marianna Salas |
| TRAINING & MEDICAL | Adam Schrack |
| Dr. Andrew Tucker | Ron Shrift Strength & Conditioning Coach Anthony Watson Strength & Conditioning Coach |
| Dr. Tricia Bent-Goodley Team Clinician | , |
| Adrian DixonHead Certified Athletic Trainer | James Urban Senior Football Analyst/Game Planning |
| Ron Medlin Sr. Assistant Athletic Trainer | Craig Ver Steeg Senior Football Analyst/Game Planning |
| Kevin Domboski Associate Head Athletic Trainer | EQUIPMENT |
| Michael Blankenship Asst. Cert. Athletic Trainer/Physical Therapist | Kenico Hines Head Equipment Manager |
| Cross Klemko Assistant Athletic Trainer | Tom Wood Senior Equipment Manager |
| Chris Marroquin Assistant Athletic Trainer/Physical Therapist | Ebony Short Sewing Manager |
| Mike Thomas Assistant Athletic Trainer/Physical Therapist | Scott Rotier Assistant Equipment Manager |
| Kim Niggel Medical Services Assistant | Jordan Brown Equipment Coordinator |
| FOOTBALL VIDEO | Jeremy Tunstall Equipment Coordinator |
| Jon Dubé Sr. Video Operations Advisor | Michele Geiman Seamstress |
| Mark Bienvenu Vice President of Football Video Operations | Ernestine Martin Seamstress |
| Collin Ferguson Director of Football Video Operations | Elizabeth Royse Seamstress |
| Da'Vonta EalyFootball Video Operations Coordinator | Kendra Shapanus Seamstress |
| Austin MarshallFootball Video Operations Coordinator | Najuma Simon |
| | |



STEVE BISCIOTTI

COLLEGE: SALISBURY STATE UNIVERSITY BORN: 4/10/60. PHILADELPHIA. PA EXP. (NFL/RAVENS): 24/24



STEVE BISCIOTTI wants consistency. His goal is to have the Ravens in the playoff hunt every season, avoiding dips that plaque some franchises.

The Ravens are one of only five teams (New England -12, Green Bay – 11, Baltimore – 10, Kansas City – 10 and Seattle - 10) to earn at least 10 postseason berths in the last 15 years (2008-22), with Baltimore winning at least one game in seven of those 10 playoff campaigns. Additionally, during this span, the Rayens have compiled the NFL's third-most postseason victories (11, tied with Green Bay and San Francisco), trailing only New England (16) and Kansas City (12), and have advanced to three AFC Championship games (2012, 2011 and 2008), winning Super Bowl XLVII in 2012.

"We're proud of what we're giving to Baltimore," Bisciotti says. "You have to make the playoffs to have the opportunity to compete for championships, and championships are our goal. We want to be a consistent winner that avoids big lulls and not being in the playoffs for any length of time."

The Ravens are part of an elite group: They are one of 15 NFL teams with multiple Super Bowl victories. Five franchises have won one title. Eight others have earned a berth in the game and lost, while four teams have never advanced to the Super Bowl. More importantly, with the Super Bowl XLVII Championship, the Ravens (two), the Patriots (six) and the Buccaneers, Chiefs, Giants and Steelers (also two each) are the only teams that have won more than one NFL title since the turn of the century in 2000.

The passionate Bisciotti, who at 63 is the NFL's fourth-youngest owner (Kansas City's Clark Hunt, 58, Arizona's Michael Bidwill, 58 and Washington's Daniel Snyder, 58), bought a minority interest in the Ravens from Art Modell in 2000, completing the purchase of the franchise on April 9, 2004.

Steve's initial investment to the team provided funds to secure free agents for the 2000 Super Bowl XXXV Championship team. Today, his influence in the NFL continues to rise.

He served for several years on two important ownership committees: Broadcast and Digital Media.

When Bisciotti, now in his 24th year as an owner of the Ravens, hired Harbaugh as the team's head coach in January of 2008, some eyebrows were raised. Harbaugh had never been a head coach at any level. In fact, he had not been an offensive or defensive coordinator in the NFL. It was obviously the right choice. Along with the Super Bowl XLVII victory during the 2012 season. Baltimore advanced to the playoffs in its first five years with Harbaugh, who is the only modern-day (since 1970) head coach to win a playoff game in each of his first four and five seasons. He is also the only head coach in NFL history to win a playoff game in six of the first seven seasons, while his 11 playoff victories tie for the sixth most ever by a head coach in the first 15 seasons of an NFL coaching career.

"We all saw something in John. And, you have to be willing to separate yourself from the masses – take some chances to achieve great success," Bisciotti says of Harbaugh, who in 2019 was named NFL Coach of the Year after guiding Baltimore to a franchise-best 14-2 record. "There's probably a little bit more perception that we took a risk with John. We don't think we did."

Since taking over as the Ravens' full owner (2004), Bisciotti's teams have earned the playoffs a total of 11 times, including the AFC's No. 1 seed in 2019 with a 14-2 mark and secondstraight AFC North title. His 2004 (9-7), 2013 (8-8), 2017 (9-7) and 2021 (8-9) teams missed the playoffs by just one game. Baltimore has also captured five division crowns under Steve's leadership, and with Harbaugh at the helm (since 2008), has produced the league's fourth-most total victories (158, including playoffs).

Born in Philadelphia on April 10, 1960, Bisciotti moved with his family to Baltimore (Severna Park) in March of 1961 when Steve, the youngest of three children, was 11 months old. His



QUOTH THE RAVEN: STEVE BISCIOTTI

"My responsibilities are not only to my family and the people who work for the Ravens. There are over a million stakeholders in the Baltimore area who we have an obligation to. They're the fans who invest more than three hours on Sunday to watch, listen to or attend our games. That's a big difference from owning a non-sports company." Steve Bisciotti on owning the Ravens

"What really strikes me about Steve is his loyalty to the friends he's had forever. A lot of people, when they become very successful like Steve, they move on. His friends are the same ones he grew up with. - Longtime Maryland basketball coach Gary Williams That's one of his strengths."

"[Steve] is a great leader. The players love him. They love when he's around. He's an inspiration to all of our guys, to me, to this organization. He sets the tone here. It's a great organization because of his vision." John Harbaugh on Steve Bisciotti

STEVE BISCIOTTI

MOST SUPER BOWL TITLES SINCE 2000 SEASON

| Titles | Team | Seasons |
|--------|-------------------------|-----------------------------|
| 6 | New England Patriots | 2001,'03, '04,'14, '16, '18 |
| 2 | Baltimore Ravens | 2000, 2012 |
| 2 | Kansas City Chiefs | 2019. 2022 |
| 2 | New York Giants | 2007, 2011 |
| 2 | Pittsburgh Steelers | 2005, 2008 |
| 2 | Tampa Bay Buccaneers | 2002, 2020 |

father, Bernard, took the children to Orioles and Colts games. Sadly, Bernard died of leukemia when Steve was 8. His mother, Patricia, a huge Ravens fan, then raised the children.

After graduating from Salisbury (Md.) State University in 1982 with a degree in liberal arts, Bisciotti worked in the temporary help industry. In 1983 (at age 23), he started Aerotek with his cousin, Jim Davis. They offered aerospace and technology companies access to skilled temporary employees.

Aerotek is part of Allegis Group, the largest staffing firm in the United States and the largest privately held talent management firm in the world. The company, headquartered just outside Baltimore, has offices throughout North America, Europe and Asia Pacific. Allegis Group has over 18,000 internal employees and over 160,000 employees assigned to client locations. These include engineers, scientists, IT professionals, accountants, attorneys and industrial workers.

Before purchasing the Ravens, Bisciotti's business success was not well known to the general public on a national level, or even notable in the Baltimore area, where he and his partners kept a low profile. "I'm OK if I'm one of the least known owners in pro sports." Bisciotti savs.

Steve, an energetic visionary, is quietly dedicated to several important causes and projects, some associated with his deep Catholic faith. He is a board member for Catholic Charities and created The Stephen and Renee Bisciotti Foundation. Most of Bisciotti's extensive charity work and generous giving are done without public notice, although, in 2020, it was announced that the foundation and the Ravens combined to donate \$5 million to assist vital programs supported by Catholic Charities from more than 200 locations in Baltimore City and nine Maryland counties.

In August of 2020, the foundation and the Ravens also jointly distributed \$1 million to support social justice reform in Baltimore, with a committee of current and former Ravens

players determining the 28 programs chosen to receive funds from the contribution.

Additionally, at the onset of the COVID-19 pandemic, Steve and Renee's foundation and the Ravens combined to donate \$1 million to support four nonprofit organizations – the Fund for Educational Excellence, the United Way of Central Maryland, the Baltimore Community Foundation and the Maryland Food Bank – in their efforts to combat the public health crisis.

In June of 2021, Steve and Renee honored Ozzie Newsome – the Ravens' longtime personnel executive and Pro Football Hall of Famer – by making a \$4 million gift in his name to Maryland's Historically Black Colleges and Universities (HBCUs). Through their foundation, the \$4 million donation created the Ozzie Newsome Scholars Program, which funds scholarships for Baltimore City Public Schools graduates who attend an HBCU in Maryland.

In January of 2023, The Stephen and Renee Bisciottifoundation and the Baltimore Ravens made a \$20 million commitment to the Boys & Girls Clubs of Metropolitan Baltimore to create the Boys & Girls Club at Hilton Recreation Center. The previously closed center will undergo a comprehensive renovation resulting in a space where hundreds of children ages 6-18 will participate daily in youth development programs.

Bisciotti enjoys golfing and boating. He and his wife, Renee (Foote), are the parents of two sons: Jason and Jack, both of whom reside with their families in the Baltimore area.

(Bisciotti is pronounced: bih-SHAH-tee.)

PRAISE FOR BISCIOTTI

Sports Illustrated on **Bisciotti**: "Bisciotti has become beloved in Baltimore as the local kid who made good and has turned the Ravens into one of the best-managed franchises in the NFL. He has become the epitome of the young, engaged owner who goes about his business the right way and puts a perennial winner on the field."

Longtime NFL writer Rick Gosselin on Bisciotti becoming one of the most influential NFL owners: "I think the obvious guy, if he wants that platform, is Steve Bisciotti with the Ravens. That's a model franchise. They win. They have continuity. They aren't making knee-jerk reactions, firing coaches right and left. They're probably one of the three or four model franchises in the NFL today. Now, he's a quiet guy, but if he wanted to have a voice and be a player in league matters, I think he's the guy that has the greatest opportunity to do it." (via *The Athletic*, July, 2020)



QUOTH THE RAVEN: STEVE BISCIOTTI

"I remember going to a couple of Colts games every season with my dad or mom and brother (Mike) and sister (Cathy Thomas). We were on the 10-yard line, lower deck. We'd go to O's games, too. My favorite player was Paul Blair, because my brother already claimed Brooks Robinson and would not let me take the same guy. We'd also go to Westminster for Colts training camp. We have pictures with various players, and I have one with me wearing Johnny Unitas' helmet. I would always ask the Colts players if I could wear their helmets."

– Steve Bisciotti

At left: A young Steve Bisciotti with the late Johnny Unitas at Colts training camp.

On April 1, 2022, sports executive **SASHI BROWN** became the Baltimore Ravens' team president, succeeding Dick Cass, who retired after 18 years with the organization. Entering his second year with Baltimore, Brown, 47, oversees and manages all business areas of the organization, including finances, legal, budgeting, nonfootball personnel, corporate sales, operations, stadium activities, communications and business ventures. Brown was also appointed by Commissioner Roger Goodell to serve on the NFL's Stadium Committee.

"He's very smart and has good judgement," stated Cass upon Brown's hiring. "He's thoughtful, and what you really notice are his people skills, poise and presence."

For the three years (2019-21) prior to his arrival in Baltimore, Brown worked at Monumental Sports & Entertainment, last serving as President of Monumental Basketball (Wizards, Mystics and Go-Go) and as a special advisor to the CEO.

Brown also previously accrued 13 years of NFL experience, including five seasons (2013-17) with the Cleveland Browns, where he served two years (2016-17) as executive vice president of football operations. Prior , he spent eight years (2005-12) with the Jacksonville Jaguars, last serving as senior vice president and general counsel.

In 2015, Brown was named to the *Sports Business Journal's* "Forty Under 40" list.

He began his career as an attorney at the Washington, D.C.-based law firm WilmerHale.

2022-23: (with Baltimore Ravens) In his first year (2022) as president, Brown led the completion of a new stadium lease agreement between the Maryland Stadium Authority and the Ravens, extending the team's commitment to remain in Baltimore and support investment in M&T Bank Stadium through the end of the 2037 NFL season (with two five-year options to extend)...Through funds from state-issued bonds, the lease agreement paves the way for M&T Bank Stadium enhancement projects over the next several years...In April of 2023, Brown's leadership helped secure a new 15-year strategic partnership extension with M&T Bank, which includes the continued stadium naming rights agreement.

2019-21: (with Monumental Sports & Entertainment) In November 2021, Brown was promoted to President of Monumental Basketball and special advisor to the CEO...He oversaw various operations for the Wizards, Mystics and Go-Go, including research & information systems, technology, equipment, communications, finance, facilities, security and player engagement...Originally joined Monumental Basketball as chief planning and operations officer in July 2019.

2013-17: (with Cleveland Browns) Brown was promoted to EVP of football operations in January 2016, leading the development of an organizational vision and strategic plan

"The Ravens serve as a beacon of excellence for the community and beyond. Our performance on the field must be matched by our investments off the field, which we've accomplished — tens of millions of dollars invested in the greater Baltimore community. It's a core part of our mission to be a great steward, not only a great football team on the field, which we've been, but also a great steward of the community in Maryland as a whole."

 Sashi Brown on the Ravens' 15-year lease agreement/ extension with the Maryland Stadium Authority to remain playing at M&T Bank Stadium through at least 2037

for rebuilding football operations...He oversaw all football operation functions, including salary cap and contracts, scouting, medical, equipment, video, travel, security, facilities and athletic performance...Originally hired by Cleveland as its executive vice president and general counsel, Brown worked in both football and business capacities...Upon his arrival, he was responsible for overseeing the team's football administration functions and player contract negotiations... On the business side, his duties included commercial contracts, government affairs, risk management, intellectual property issues, litigation and stadium matters.

2005-12: (with Jacksonville Jaguars) Brown spent eight years as Jacksonville's senior vice president and general counsel...He was involved in both football and business operations, which included playing a key role in helping negotiate the naming rights deal for EverBank Field.

2002-05: (with WilmerHale) Brown represented clients in sports-related transactions, venture capital and private equity deals, as well as mergers and acquisitions.

COLLEGE: Brown earned his Bachelor of Arts degree (mass media) from Hampton University in 1998 and a juris doctorate degree from Harvard Law School in 2002.

PERSONAL: Brown has a longstanding history of civic involvement, having served on the boards of directors for the Cleveland Browns Foundation, Cleveland Development Advisors, Jacksonville Housing Authority, Jacksonville Museum of Science & History and the MaliVai Washington Kids Foundation...He is currently on the board of trustees at Hampton University and is the chairman of the Ravens Foundation...He's also on the board of Delivering Good, a nonprofit organization that supports people affected by poverty and tragedy...Though born in Boston, Brown mostly grew up in Middletown, CT...While attending Hampton University, he spent time as a radio play-by-play announcer and analyst for the football and basketball teams...He also hosted a radio show focused on jazz music, which he remains passionate about today...He and his wife, Paige, have two sons (Robeson & Ellison) and two daughters (Zora and Ananda).



ERIC DECOSTA

EXECUTIVE VICE PRESIDENT & GENERAL MANAGER

COLLEGE: COLBY BORN: 4/10/71, TAUNTON, MA EXP. (NFL/RAVENS): 28/28



ERIC DeCOSTA's loyalty, love and pride for the Baltimore Ravens are unmatched. A pillar of the organization's well-laid foundation, DeCosta has been with the franchise since Day One, first beginning as an intern during the inaugural 1996 season and then ascending to the personnel department's chief decision-maker in 2019.

Prior to being named executive vice president and general manager — succeeding the legendary Ozzie Newsome — DeCosta, 52, received GM interview offers annually from multiple teams over the years.

However, he never seriously considered leaving Baltimore. Simply put, Eric's respect for — and thorough understanding of — the Ravens' culture aligned perfectly with his pursuit of a dream job.

"I'm the kind of person who appreciates people who stick with things," DeCosta admits. "Even when I think about athletes I've admired, people I've admired, they've had long tenures in different places. But I love this community. My family is from this community. I love the people I work with day to day. Anyone who knows me knows that."

In 2007, Ravens owner Steve Bisciotti first approached DeCosta about becoming general manager one day. Years later, they decided Eric would continue to serve as Newsome's top lieutenant through 2018, helping groom him for the GM role and setting up a seamless transition.

"Did I have chances [to leave]? Yes," DeCosta shares. "Did I have a lot? Yes. Did I ever really consider it? Not really, because every time I'd go to bed thinking that maybe I would consider something, I'd wake up and say, 'What are you, crazy? You know you're going to have the job someday that you've dreamed about, so just wait and make it perfect."

From an outside perspective, the imminent ascension might have spawned challenges in DeCosta's relationship with Newsome. That was never the case, however, because the duo

"He's an outside-the-box thinker, but his football beliefs are based on substance, history and collected wisdom. He can see the unintended consequences that come with certain big decisions. He'll push the envelope to make sure we're covering all possibilities."

- Ravens EVP Ozzie Newsome on Eric DeCosta

has always had a remarkable connection — one that forged a rare professional partnership and an extraordinary friendship.

"Ozzie basically took a 25-year-old kid who had no experience in the NFL, who was so different from him, and gave me a chance and accepted me," DeCosta says fondly. "He and I have always been very different in a lot of ways, but so aligned. It's a special relationship in my life. I've learned a lot of football, but honestly, just a lot more about being a good person."

A graduate of the Ravens' "20/20 Club," which includes members of the personnel staff who started with the team as young assistants and grew into evaluators with more input, DeCosta quickly moved up the ranks. He was first a personnel intern (1996), then area scout (1997-2002), then director of college scouting (2003-08), then director of player personnel (2009-11) and then assistant GM (2012-18).

It became evident early in DeCosta's tenure that he was destined for NFL success. Brimming with passion, resourcefulness, a relentless attitude and an advanced aptitude, he guickly earned his co-workers' respect.

"When Ray Lewis walked into camp his first day, he never really was truly a rookie," Ravens SVP of football operations Pat Moriarty recalls. "He was Ray Lewis, our starting linebacker. [That same year of 1996], I think Eric was never 'Eric the Intern.' He was more than a scout."

Raised in Taunton, MA, DeCosta set his sights on becoming an NFL GM from the age of 6. His interest first piqued in 1978, when, contrary to many of his friends who were Patriots and Broncos fans, he began to follow the Cowboys.

DECOSTA'S BALTIMORE JOURNEY

- 2019-23: EVP & GM, 2012-18: Asst. GM, 2009-11: Dir. of Player Personnel,
 2003-08: Dir. of College Scouting, 1998-2002: Midwest Area Scout,
 1997: Area Scout, 1996: Personnel Intern
- Assistant General Manager for Ravens' 2012 Super Bowl XLVII Title
- Midwest Area Scout for Ravens' 2000 Super Bowl XXXV Title
- Ravens drafted 19 Pro Bowlers during DeCosta's tenure of being Director of College Scouting through Assistant General Manager (2003-18):
 OLB Terrell Suggs, DT Haloti Ngata, P Sam Koch, G Ben Grubbs, G Marshal Yanda, FB Le'Ron McClain, RB Ray Rice, LS Morgan Cox (RFA), K Justin Tucker (RFA), DT Brandon Williams, FB Kyle Juszczyk, LB C.J. Mosley, T Ronnie Stanley, OLB Matthew Judon, CB Marlon Humphrey, FB Patrick Ricard (RFA), QB Lamar Jackson, T Orlando Brown Jr. & TE Mark Andrews



Ravens owner Steve Bisciotti (left) named Eric DeCosta the Ravens' new EVP & GM in 2019.

ERIC DECOSTA

"I was fascinated by the Cowboys and Tom Landry, Gil Brandt, Tex Schramm – the whole notion of scouting and building a football team," DeCosta states. "Doing things differently than all the other teams did back then really appealed to me."

Throughout much of his upbringing, Eric would study the NFL – particularly the draft – in a detailed manner that continuously amazed friends and family members.

His passion for the game of football was also quite evident on the field. Though, admittedly, he was never the biggest, fastest, smartest or most talented athlete, DeCosta was undoubtedly the hardest worker — someone always seeking ways to make himself better and gain a competitive edge.

While attending Colby College in Maine, the undersized linebacker went on to become a three-year starter and senior captain. He knew every assignment on the gridiron, holding himself to the highest of standards, all while inspiring teammates to reach new levels.

After graduating from Colby in 1992, DeCosta took part in a graduate coaching fellowship for the football team at Trinity University, where he would also earn a master's in English. But as time passed, he became uncertain about where a coaching path would lead. Looking to maximize his options, Eric applied to law school and prepared to pursue a new career, rather than cling to his football passion.

However, a chance encounter reinvigorated DeCosta's football pursuits in 1995, when he met someone who had completed an internship with Washington's NFL team. Upon learning of such NFL opportunities, Eric immediately sent resumes and letters to all 32 clubs. In response, he received rejection notices from all but one team — Washington — which hired him to serve as a training camp intern.

Thanks to that experience, DeCosta had finally — and successfully—broken into the NFL. The following year (1996), he landed the Ravens' personnel internship during their first-ever season. Coincidentally, he accepted Baltimore's offer the same day he learned that he had been placed on the University of Connecticut Law School waitlist.

"I was willing to take a chance," DeCosta affirms, "because I knew that once I got to Baltimore, I'd do everything to make the most of my opportunity."

The rest, as they say, is history – something bolstered by loyalty, love and pride from a man who helped build an organization, just as much as the organization built him.

1996-2023: (with Baltimore) 2023: Signed QB Lamar Jackson to a historic five-year contract extension. 2022: With a 10-7 record, Baltimore earned its third playoff berth in four seasons with DeCosta serving as GM...Traded for ILB Roquan Smith (Chi.) in Week 9...From that week on (the season's final nine games), Baltimore allowed the NFL's second-fewest points per game (14.7)...Later signed Smith, who earned 2022 first-team All-Pro honors and his first-career Pro Bowl nod, to a five-year contract extension in January 2023... First-round draft picks S Kyle Hamilton (14th) and C Tyler Linderbaum (25th) earned PFWA All-Rookie honors. 2021: Signed All-Pro TE Mark Andrews and OLB Tyus Bowser to long-term extensions...Andrews earned his second Pro Bowl

"Perhaps we should just change the name of the NFL Draft to the 'Ravens Invitational,' because nobody crushes this event – year-in and year-out – like Baltimore. Take a bow, Eric DeCosta – you continue to do the great Ozzie Newsome proud." – NFL.com's Adam Schein

by producing single-season franchise records in receptions (107) and receiving yards (1,361), while also leading all NFL TEs in both categories...Bowser set new career highs in tackles (56), sacks (7) and QBHs (15)...First-round draft picks WR Rashod Bateman (27th) and OLB Odafe Oweh (31st) made significant contributions as rookies. 2020: Ravens earned their third-straight playoff berth by posting an 11-5 regular season record...Baltimore's rushing attack finished No. 1 in the NFL (191.9 ypg) and produced the third-most yards (3,071) in a 16-game NFL season...QB Lamar Jackson (1,005) became the first QB in NFL history to surpass the 1,000-yard rushing milestone in multiple seasons...Drafted by DeCosta in the second round, Dobbins posted a 6.01 ypc average (No. 1 among all NFL RBs)...CB Marlon Humphrey, whom DeCosta inked to a five-year contract extension in October, led the NFL with a Ravens' single-season record 8 FFs, also registering a team-high 11 PD...Rookie first-round draft pick LB Patrick Queen posted a team-high 105 tackles. 2019: In his first season as EVP & GM, was named The Sporting News 2019 NFL Executive of the Year...The Ravens produced a franchise-best 14-2 record, earning the AFC's No. 1 playoff seed...Led by unanimous NFL MVP QB Lamar Jackson, Baltimore became the first team ever to average 200 passing and 200 rushing yards per game in a season, also setting an NFL single-season rushing record (3,296 yards) and scoring an NFL-high 33.2 points per game...WR Marguise Brown, who DeCosta tabbed with the Ravens' first pick (25th overall), tied a franchise record for most receiving TDs (7) by a rookie...During the offseason, DeCosta signed free agent Pro Bowlers S Earl Thomas III and RB Mark Ingram II – and traded mid-season for standout CB Marcus Peters – all of whom earned All-Star honors again in 2019 as part of Baltimore's NFL-record-tying (Dallas, 2007) 13 players to be named to the Pro Bowl. 2018: TE Hayden Hurst and QB Lamar Jackson were selected in the first round... Jackson led the Ravens to a 6-1 record and AFC North title in the season's final seven games...Six rookies, including standouts Jackson, TE Mark Andrews, T Orlando Brown Jr. and RB Gus Edwards started multiple games. 2017: In the first round, selected CB Marlon Humphrey, who played in all 16 games (five starts) as a rookie...Ravens signed CB Brandon Carr and S Tony Jefferson to bolster the defense in free agency. 2016: Draft picks T Ronnie Stanley (No. 6 overall), G/T Alex Lewis (fourth round) and CB Tavon Young (fourth) earned significant playing time as rookies...Baltimore also signed key free agent S Eric Weddle, who earned his fourth Pro Bowl in his first year as a Raven (earned his fifth and sixth in '17 & '18). 2015: WR Breshad Perriman (first) and TE Maxx Williams (second) were tabbed early in the draft...Also drafted DT Carl Davis (third), OLB Za'Darius Smith (fourth) and TE Nick Boyle (fifth), all of whom made important contributions. 2014: Ravens signed five-time Pro Bowl WR Steve Smith Sr. and RB Justin Forsett, who earned his first

ERIC DECOSTA

Pro Bowl, finishing fifth in the league with a career-best 1,266 rushing yards...Also drafted LB C.J. Mosley, a four-time Pro Bowler and the team's first-ever rookie Pro Bowler. 2013: Ravens signed Pro Bowl OLB Elvis Dumervil, DE Chris Canty and LB Daryl Smith as key free agents... Smith led the Ravens in tackles (123), and Dumervil was second with 9.5 sacks. **2012**: Promoted to assistant general manager following the NFL Draft...Strong moves both in free agency and the draft helped Baltimore win Super Bowl XLVII...Free agent WR/ RS Jacoby Jones, who earned his first Pro Bowl, rookie free agent K Justin Tucker, and draft picks OLB Courtney Upshaw (second round), G Kelechi Osemele (second round) and RB Bernard Pierce (third round) each made significant contributions en route to the title. **2011**: Baltimore signed key free agents FB Vonta Leach, who earned two Pro Bowls with the Ravens (2011-12), and S Bernard Pollard, who started 26 games in two seasons (2011-12)...Team selected CB Jimmy Smith in the first round and standout WR Torrey Smith in the second round. 2010: Ravens traded for Pro Bowl WR Anguan Boldin, added quality veteran free agent DE Cory Redding and strengthened team depth, including TEs Ed Dickson (third round) and Dennis Pitta (fourth round) through the draft. **2009**: Promoted to director of player personnel, following six successful seasons as scouting director...Ravens drafted All-Rookie team honoree T Michael Oher (first round) and picked up CB Lardarius Webb in the third round...Also signed free agent K Billy Cundiff, who earned his first Pro Bowl in 2010. **2008:** Instrumental in selecting QB Joe Flacco (18th overall), the Super Bowl XLVII MVP, and RB Ray Rice, a three-time Pro Bowler...Also served on the eight-member committee to interview head coach John Harbaugh. 2007: Ravens drafted 2011 Pro Bowl G Ben Grubbs, the team's first-round pick (29th overall), and eight-time Pro Bowl G Marshal Yanda in the third round. 2006: Drafted All-Rookie Team standouts DT Haloti Ngata (12th overall), a five-time Pro Bowler, and S Dawan Landry (fifth round)...Baltimore also selected Pro Bowl P Sam Koch (sixth round). 2005: Selected All-Rookie Team honoree WR Mark Clayton (22nd overall), who had a record-breaking first year in Baltimore. 2003: Was named director of college scouting...Drafted 2011 NFL Defensive Player of the Year and 2003 Defensive Rookie of the Year OLB Terrell Suggs, a seven-time Pro Bowler. 1998-2002: Was the Ravens' Midwest area scout...Researched and analyzed draft-day trades and evaluated free agent prospects for the

pro personnel department...Worked with both college and pro scouting staffs on the draft and free agency. **1998:** Was promoted to area scout after spending time in the fall of 1997 scouting the Midwest. **1996:** Hired as a personnel intern.

1995: (with Washington) First NFL experience was a training camp internship in Washington's personnel department.

1993-95: (with Trinity College) In a graduate fellowship, DeCosta coached the defensive line and linebackers while earning his master's degree in English. 1993: Was an intern coach for Trinity's wide receivers.

COLLEGE: Earned degrees in English and the classics from Colby, receiving dean's list honors (1990-92)...Was a three-year football letterman at LB and senior captain...As a senior, was selected as the Millett Award recipient for outstanding athletic contributions over his four years...In 2017, received the Carl Nelson Sports Achievement award, an alumni honor recognizing significant achievement in the athletic world... From 2017-20, served on the Board of Visitors at Colby before joining the Board of Trustees in December of 2020.

PERSONAL: Attended Taunton (MA) HS, where he played FB and LB, earned three varsity letters, and as a senior, was voted team captain...Actively supports a number of different charities throughout Maryland, focusing on children, families, animal welfare and nature conservation... Has assisted with countless fundraisers and charitable events for those organizations...Spent six years serving as a board member for the Maryland SPCA and is currently an ambassador for the organization...In addition to other board responsibilities, Eric was a celebrity judge at the charity's largest annual fundraiser, the March for the Animals, which raises over \$350,000 each year to help support the SPCA's mission to improve the lives of pets and people...Also served on the Board of Trustees for the Irvine Nature Center, a nonprofit environmental educational center in Owings Mills, MD...From 2010-13, Eric interviewed high school candidates for the Ravens Scholars program...The initiative, which was created in 2010, awards a \$5,000 renewable scholarship (up to \$20,000 per scholar) to five local high school students each year...In 2005, The Sporting News named DeCosta one of the top young stars in sports, while in 2008, he was selected to both the Baltimore Business Journal and Baltimore Magazine "40 Under 40" group...Eric and his wife, Lacie, have a daughter, Jane Elizabeth (20), who is a junior at Penn State, and two sons, Michael Litz (16) and Jackson James (12).

FIRST-TEAM ALL-PRO RAVENS

Over 27 full seasons, led by Ozzie Newsome & Eric DeCosta, Baltimore has drafted a league-high 17 players who have earned AP first-team All-Pro honors since 1996. Including undrafted rookies LS Morgan Cox and K Justin Tucker, the Ravens have produced 19 "homegrown" AP first-team All-Pro selections since their 1996 inception.

MOST DRAFT CHOICES SINCE 1996 TO EARN AP FIRST-TEAM ALL-PRO HONORS

| Rk. | Team | Players |
|-----|----------------------|---------|
| 1. | Baltimore Ravens | 17 |
| 2. | New England Patriots | 15 |
| 3. | San Francisco 49ers | 14 |

AP FIRST-TEAM ALL-PROS DRAFTED BY BALTIMORE

- Mark Andrews (1)
 Haloti Ngata (2)
- Devin Duvernay (1)
 Jonathan Ogden (4)
- X Marlon Humphrey (1)
 X Kelechi Osemele* (1)
- X Lamar Jackson (1)
 X Ed Reed (5)
- X Jamal Lewis (1) X Ronnie Stanley (1)
- X Jermaine Lewis (1)
 X Terrell Suggs (1)
- X Ray Lewis (7) X Adalius Thomas (1)
- X Chris McAlister (1) X Marshal Yanda (2)
- X Le'Ron McClain (1) (1st-Team APs) * w/ Oak.



JOHN HARBAUGH HEAD COACH

COLLEGE: MIAMI (OH) BORN: 9/23/62, PERRYSBURG, OH EXP. (NFL/RAVENS): 26/16



Super Bowl-winning head coach **JOHN HARBAUGH** is in his 16th season at the Ravens' helm. The 2019 NFL Coach of the Year has led Baltimore to a playoff berth in 10 (2008-12, 2014, 2018-20 & 2022) of his 15 previous seasons, and in 2012, captured the franchise's second World Championship.

Though he never wants it to be about him, it's impossible to ignore Harbaugh's significant success. Here's a look at the NFL's third-longest-tenured head coach (Bill Belichick — 24 seasons & Mike Tomlin — 17 seasons), entering the 2023 campaign:

- Since Harbaugh's 2008 arrival, the Ravens have posted the NFL's fourth-most total victories (158, including playoffs). He has also led the Ravens to 147 regular season wins (2008-22), ranking as the NFL's fifth most.
- Under Harbaugh, Baltimore is one of five teams (NE, GB, KC & Sea.) to earn a playoff berth in 10 of the past 15 seasons.
- The Ravens' 11 playoff wins since 2008 tie (GB & SF) for the NFL's third most, trailing only New England (16) and Kansas City (12). Of those Baltimore victories, an NFLbest eight have come on the road.
- Harbaugh's 11 playoff victories tie (Pete Carroll, Marv Levy & Bill Parcells) for the sixth most by a head coach in the first 15 seasons of an NFL coaching career (Joe Gibbs – 17, Bill Belichick – 15, Chuck Noll – 14, Bill Cowher – 12 & Mike Holmgren – 12).
- Harbaugh owns the most road playoff wins (eight) by a head coach in NFL history. Tom Landry (Dal.) and Tom Coughlin (Jax./NYG) are second with seven each.
- Harbaugh is one of 12 coaches to earn at least 10 playoff berths in his first 15 seasons (Pete Carroll, Tony Dungy, Bud Grant, Mike Holmgren & Marty Schottenheimer – 11; Harbaugh, Bill Cowher, Chuck Knox, Mike McCarthy, Chuck Noll, Andy Reid & Mike Tomlin – 10).
- The 2012 Ravens won Super Bowl XLVII, 34-31, over the San Francisco 49ers in one of the most dramatic games in

NFL history. Baltimore jumped to a 28-6 lead, but needed a critical goal-line stand late in the fourth quarter to help seal the victory. The Ravens overcame a furious second-half comeback and a 34-minute power outage at the Mercedes-Benz Superdome in New Orleans to clinch the franchise's second World Championship.

- Under Harbaugh's guidance, the Ravens have appeared in three AFC Championship games (2008, 2011, 2012) and have won at least one playoff game in seven of their 10 postseasons with him as head coach.
- Harbaugh is the only head coach in NFL history (since 1970 merger) to win a playoff game in each of his first four and five seasons. He is also the only head coach in NFL history to win a playoff game in six of the first seven seasons of a coaching career.
- John and his younger brother, Jim (2011-13), the former 49ers' head coach, are the only NFL head coaches to reach three conference championships in the first five seasons of a coaching career.
- With Harbaugh, the Ravens have posted an 87-34 mark at M&T Bank Stadium over the past 15 seasons, ranking as the NFL's third-best winning percentage (.719) during that span (2008-22).
- In 2019, the Ravens recorded a franchise-best 14-2 record. Baltimore won a team-record 12-straight games to close out the regular season, also earning the franchise's firstever No. 1 playoff seed.
- Coach Harbaugh has led the Ravens to four AFC North Division titles (2011-12, 2018-19).
- From his job interview with the Ravens, to his first press conference, to his consistent action and talk about Baltimore, it is all about "the team" for Harbaugh. Signs can be seen around the Ravens' complex:

"The Team, The Team, The Team."

COLLEGE/PRO TEAM YEARS POSITION 1984-86 1987 1988 Strength & Conditioning 1989-94 University of Cincinnati...........Special Teams, TEs, OLBs, RBs 1995-96 1997 1998-2006 Philadelphia Eagles Special Teams Coordinator 2007 Philadelphia Eagles Secondary



2008-23

COACHING BACKGROUND



Despite his continued success, "Harbs" diffuses accolades: "It's about us. It's about the team. It's about the players, the coaches, Steve [Bisciotti], Ozzie [Newsome], Eric [DeCosta] and the scouts. It's about Dick [Cass], Sashi [Brown] and the support staff. It's about all of us pulling together to win – to be the best."

Unlike other NFL head coaches, "Harbs" took the road less traveled. Most NFL field bosses graduate from pro jobs that include the word "coordinator" after "offensive" or "defensive," or they emerge from leading big-time college programs. Before becoming the Ravens' head coach in 2008, John was the Eagles' secondary coach (2007), and prior to that, Philadelphia's special teams coordinator (1998-2006) and a 14-year collegiate coach. (Harbaugh grew up learning about the game from his father, Jack, a longtime college coach.)

In 1998, then-Eagles head coach Ray Rhodes hired Harbaugh, who quickly established a reputation as one of the NFL's top special teams coaches. Subsequently, he was one of four assistants retained by Andy Reid in 1999.

Prior to hiring Harbaugh, the Ravens talked with over 40 people about the energetic coach. "Did we take a chance by hiring John? My belief is that you have to be willing to do things the masses don't, or you'll never separate yourself from the masses," team owner Steve Bisciotti stated. "We obviously picked the right person."

Simply put, Harbaugh strives to be the best. "We don't want to just win a championship. We want to be a championship team," he stated. "We seek the highest levels."

ADDITIONAL RAVENS NOTES DURING HARBAUGH ERA: Maintaining a strong defensive tradition during his time in Baltimore (2008-22), Harbaugh's defense has allowed the NFL's fewest scrimmage touchdowns (462), the fewest points per game (19.2) and the second-fewest net yards per game (319.4). In 2018, Baltimore produced the NFL's No. 1 defense (292.9 ypg) and the No. 2 scoring defense (17.9 ppg). The Ravens finished four-straight seasons (2008-11) as the NFL's No. 3 scoring defense (fewest points allowed) – tying an NFL record for consecutive seasons ranking in the Top 3 (record has since been eclipsed by Seattle, 2012-16). Additionally, from 2014-16, Baltimore's defense was one of three teams (Den. & Sea.) to rank in the NFL's Top 10 in yards allowed each season. Harbaugh's red zone defense has also finished in the Top 5 in eight of his 15 seasons, including first overall in 2011 and second in 2014, 2012 and 2008.

The Ravens' offense has also experienced record-setting success during the Harbaugh Era. In 2019, Baltimore finished No. 1 in the NFL in points (33.2) and rushing yards (206.0) per game, while it was No. 2 in total yards (407.6). In 2019, the Ravens also became the first team ever to average 200 passing and 200 rushing yards per game in a season. Baltimore also set a new NFL single-season rushing record (3,296 yards), besting the 1978 Patriots' 3,165. Additionally, in 2019, the Ravens set season team records for touchdowns (64), points (531), net yards (6,521), rushing yards (3,296) and first downs (386, eclipsed in 2021). This attack was led by unanimous NFL MVP QB Lamar Jackson, who accounted for a league-high 43 total TDs, including a league-best (and franchise-record) 36 passing scores. Jackson also rushed for 1,206 yards, setting a new NFL single-season record by a QB. A year later, in 2020, Baltimore's attack registered the second-most total TDs (55), points (468) and rushing yards (3,071) in franchise history. The 2020 Ravens also produced the NFL's No. 1 rushing attack (191.9 ypg), with their 3,071 rushing yards standing as the third most in a 16-game NFL season. (The Ravens own two of the Top 3 marks.) Producing a revolutionary rushing attack over the past several seasons, the Ravens have rushed for an NFL-high 14.007 vards (170.8) ypg) since QB Lamar Jackson's rookie campaign (2018).

On special teams, an impressive seven Ravens have earned 16 combined Pro Bowl honors while playing for Harbaugh: ST Brendon Ayanbadejo (2008), K Billy Cundiff (2010), RS Jacoby Jones (2012), K Justin Tucker (2013, 2016 & 2019-22), LS Morgan Cox (2015-16 & 2019-20), P Sam Koch (2015) and RS Devin Duvernay (2021-22). A byproduct of the Ravens consistently producing one of the NFL's top special teams units during Harbaugh's tenure, senior NFL writer Rick Gosselin ranked the Ravens in the Top 6 of his annual comprehensive ratings system in seven-consecutive seasons (2012-18). (This includes a No. 1 ranking in 2015.) In 2021, Baltimore's special teams unit finished No. 1 in both Gosselin's rankings and *Football Outsiders'* DVOA ratings.

NFL ASSISTANT COACH: 1998-2007 (with Philadelphia) Harbaugh's special teams in Philadelphia were consistently ranked among the NFL's best. From 2000-05, the Eagles' units finished in the Top 10 in five of those seasons in *The* Dallas Morning News' special teams rankings. In 2001 and 2003, Philly ranked No. 1, according to senior NFL writer Rick Gosselin's composite ratings (includes 22 kickinggame categories).

"What separates John from a lot of different coaches is that he watches every player. He has a tremendous work ethic, he has a passion for it, and he works well [with the scouts]. He has tremendous credibility with the scouts because they know he's done the work. That's what I love; that's a joy. He has a strong opinion, but it's always backed up by the tape and by what he wants on this team, and the scouts and coaches always respect that."

- EVP & GM Eric DeCosta on John's involvement with the draft process

"I like the message that John brings. He doesn't talk like a guy who has been here for over 10 years. It's amazing how he tends to rejuvenate himself and his message, and we're lucky to have a leader like him."

- Ravens Owner Steve Bisciotti

Following the 2001 campaign, Harbaugh was voted the NFL's Special Teams Coach of the Year by his peers. He was also named *The Dallas Morning News* Special Teams Coach of the Year that season. In just four seasons (1998-2001), Harbaugh elevated the Eagles' special teams from 29th to first in the NFL.

In 1999, the Eagles signed K David Akers, who had been working as a part-time waiter after brief kicking stints with Carolina, Atlanta and Washington. With Harbaugh's help, Akers earned three Pro Bowl honors. Harbaugh also worked with P Dirk Johnson, another "street" free agent, helping him record the then-Top 2 punting averages (38.4 in 2005 and 37.4 in 2004) in Eagles history. Under "Harbs," 15 Eagles earned Special Teams Player of the Week awards, while snapper Mike Bartrum was named to the Pro Bowl, and return specialist Reno Mahe led the NFL with a 12.8-yard punt return average in 2005.

COLLEGE COACHING CAREER: Among John's 39 years of coaching is a two-year stint (1995-96) as the assistant head coach at the University of Cincinnati, finishing 6-5 both seasons with the Bearcats. He coached 10 years on offense and four on defense at the collegiate level, launching his coaching career in 1984 at the age of 21 as a graduate assistant for his father at Western Michigan. In his second position at the University of Pittsburgh (1987), he was mentored by the legendary Sid Gillman, a Pro Football Hall of Famer. John also coached the tight ends at Pitt under head coach Mike Gottfried. While at Cincinnati (1989-96), Harbaugh coached special teams, tight ends, outside linebackers and running backs, and he served as the recruiting coordinator.

Over eight years, Harbaugh recruited 27 starters for the Bearcats and tutored both the NCAA's top return man (former Raven Robert Tate, 34.3 KOR average in 1995) and the second-ranked returner (current Ravens pass game coordinator/secondary Chris Hewitt, 31.5 KOR average in

1993). John was part of a staff that helped Cincinnati produce three out of four winning seasons (1993, 1995-96) for the first time in 20 years.

"Harbs" also coached one season at Indiana in 1997 as the defensive backs coach/special teams coordinator, under former Ravens offensive coordinator Cam Cameron, and one year at Morehead State in 1988 as the defensive backs coach/special teams and strength and conditioning coordinator.

COACHING HONORS: Leading the 2019 Ravens to a franchiserecord 14-2 season and No. 1 seed in the playoffs, Harbaugh was named the Associated Press and PFWA NFL Coach of the Year. He was also named AFC Coach of the Year by the NFL 101 Awards and "Greasy" Neale Pro Coach of the Year (Maxwell Football Club) in 2019. In April 2014, Harbaugh was inducted into Miami (Ohio) University's "Cradle of Coaches Association" and was immortalized with an on-campus statue. Harbaugh's statue joins existing Cradle of Coaches statues for Earl "Red" Blaik, Paul Brown, Carm Cozza, Paul Dietzel, Weeb Ewbank, Sean McVay, Ara Parseghian, John Pont and Bo Schembechler. The Cradle of Coaches honors Miami graduates who have earned recognition as national collegiate or professional Coaches of the Year, who have been inducted into the College Football Hall of Fame or the Pro Football Hall of Fame, or whose teams won national collegiate or professional/Super Bowl championships.

HARBAUGH COACHING FAMILY: Harbaugh is from a football family. His father, Jack, is a 41-year coaching veteran who won the 2002 NCAA Division I-AA football championship as the head coach at Western Kentucky. His younger brother, Jim, who was the Ravens' starting QB in 1998, played 14 seasons in the NFL and was the San Francisco 49ers' head coach from 2011-14. (The University of Michigan hired Jim as its head football coach following the 2014 NFL campaign.) In a showdown that featured the first-ever NFL game between head coaches who are brothers, John's Ravens bested Jim's

HARBAUGH IMMORTALIZED WITH STATUE AT ALMA MATER

14

In April 2014, Harbaugh was inducted into Miami (OH) University's "Cradle of Coaches Association" and was immortalized with an on-campus statue.

"I don't think you can even express what something like this means. I've been trying to figure it out," Harbaugh said. "There's nothing like Miami. There's nothing like being back here. Words can't describe my gratitude for being part of this."

Both of John's parents, Jack and Jackie (pictured at right), his brother, University of Michigan head coach Jim Harbaugh, sister, Joani, wife, Ingrid (at right), and daughter, Alison (at right), all made the trip to Oxford, Ohio.

The cross-country visit from Jim (then head coach of the 49ers) was a surprise: "There have been a lot of proud moments, but I've never been more proud of [John] than I am today," Jim said. "I always prided myself on being the tallest Harbaugh, but that all changed today when they unveiled that statue."



MAKING HIS MARK

Entering 2023, John Harbaugh owns the sixth-best winning percentage (.603) among active NFL head coaches (minimum 150 games), compiling a strong 158-104 record (including playoffs).



ACTIVE HEAD COACHES / CAREER WINNING PERCENTAGE (Totals Include Regular Season and Playoff Games / Min. 150 Games)

| Rk. | Coach | Team | Seasons | Record | Pct. |
|-----|----------------|--------------------------|-------------------|-----------|------|
| 1. | Bill Belichick | Cleveland/New England | 1991-95/2000-22 | 328-165 | .666 |
| 2. | Andy Reid | Philadelphia/Kansas City | 1999-2012/2013-22 | 269-154-1 | .636 |
| 3. | Mike Tomlin | Pittsburgh Steelers | 2007-22 | 171-102-2 | .625 |
| 4. | Sean Payton | New Orleans Saints | 2006-11, 2013-21 | 161-97 | .624 |
| 5. | Mike McCarthy | Green Bay/Dallas | 2006-18/2020-22 | 166-107-2 | .607 |
| 6. | John Harbaugh | Baltimore Ravens | 2008-22 | 158-104 | .603 |

49ers, 16-6, in a 2011 Thanksgiving Night primetime special. The Rayens, of course, then topped the 49ers, 34-31, in Super Bowl XLVII. The brothers' sister, Joani, is married to longtime collegiate basketball coach Tom Crean.

COLLEGE: Harbaugh earned a degree in political science at Miami (OH), where he won the Football Scholar Athlete Award as a defensive back for the Redhawks. He earned his master's in physical education at Western Michigan.

COMMUNITY IMPACT: Devoted to his family and Christian faith, John is most active in helping the Baltimore area be better for families. He earned the 2011 "Power of Excellence Award" from the (Ben) Carson Scholars for "demonstrating excellence in life and being a role model." He served on the board of the Port Discovery Children's Museum and is a contributor to numerous Baltimore-area events and charities. Also a willing volunteer, his wife, Ingrid, contributes to the Helping Up Mission and Sarah's House, and she is on the Board of Trustees at The Maryland Zoo in Baltimore. In 2020, the couple made significant donations to help fund the distribution of meals to healthcare workers serving on the frontlines of the COVID-19 pandemic. John and Ingrid also support Compassion International, which is an organization that aims to positively impact the longterm development of children living in poverty globally. Additionally, the couple is heavily involved in FCA Baltimore and has sponsored several Baltimore City girls' lacrosse teams, helping make the sport more available to youth who don't traditionally have much access.

Harbaugh is a strong advocate of the U.S. Military. The NFL awarded him its 2013 Salute to Service Award, acknowledging exceptional efforts by those in the league who honor and support military members. (He was also a finalist for the award in 2011.) In 2012, the late Army Chief of Staff General Raymond Odierno presented him with the Outstanding Civilian Service Award. Harbaugh has also visited numerous military installations, including bases in the Persian Gulf as part of the inaugural NFL USO Coaches Tour (2009), the Naval Special Warfare Center in Coronado, Calif., (2011), Andrews Air Force Base - just two days after the capture of Osama Bin Laden (2011) - and undisclosed locations in Turkey and Afghanistan.

In 2008, Harbaugh helped institute Military Appreciation Day an annual event that takes place during Rayens training camp. Since its establishment, over 11,000 service members have enjoyed preferred seating and opportunities to meet Ravens players and coaches. Once the season begins, Harbaugh then invites wounded warriors to be his quests at every Ravens home game. In 2017, he donated New Era hats to soldiers in Afghanistan. The hats represented all four of the major professional sports leagues and several from the NCAA as well. Additionally, he has purchased school supplies for children whose parents are serving in the military and has sent care packages to troops overseas.

PERSONAL: A history buff, Harbaugh has taken the Ravens to Gettysburg, during offseason team activities to learn about the Civil War. Near the end of the 2017 training camp, he surprised the entire team by cancelling practice on two occasions, loading everyone on buses to visit The Pentagon and Arlington National Cemetery and another day visit to the National Museum of African American History and Culture in Washington, D.C. The trips were opportunities for players, coaches and staff to receive behind-the-scenes tours of the historic locations and show appreciation for what each represents.

John attended Pioneer (Ann Arbor, MI) HS, where he and his brother, Jim, were inducted into the school's Hall of Fame in 2016. John and Ingrid have a daughter, Alison, who is a junior lacrosse player at the University of Notre Dame.



General Raymond Odierno, then-Chief of Staff of the Army, presented John Harbaugh with an Outstanding Civilian Service Award at Joint Base Myer-Henderson Hall, VA, on May 23, 2012.

HARBAUGH FAST FACTS

John Harbaugh has led the Ravens to a playoff berth in 10 (2008-12, 2014, 2018-20 & 2022) of his 15 seasons, and in 2012, captured the franchise's second Super Bowl title. In 2019, Coach Harbaugh became the first Ravens coach ever to win *Associated Press* NFL Coach of the Year Award.

Here are several more Harbaugh quick hits:

Harbaugh owns the most road playoff wins (eight) by a HC in NFL history. Tom Landry (Dal.) and Tom Coughlin (Jax./ NYG) are second with seven each.

Under Harbaugh, Baltimore (10) is one of five teams (NE - 12, GB - 11, KC - 10 & Sea. - 10) to earn a playoff berth in at least 10 of the past 15 seasons (2008-22). Baltimore (4) is also one of five teams (KC - 5, Buf. - 4, Phi. - 4 & Sea. - 4) to make the playoffs in at least four of the past five seasons (2018-22).

In 2019, the Ravens posted a franchise-best 14-2 record. Baltimore won a team-record 12-straight games to close out the regular season, earning its first-ever No. 1 playoff seed.

Coach Harbaugh has led the Ravens to four AFC North Division titles (2011-12, 2018-19).

The Ravens' 11 playoff wins since 2008 tie (GB & SF) for the third most in the NFL (New England - 16; Kansas City - 12).

Under "Harbs," the Ravens have secured an appearance in three AFC Championship games (2008, 2011 & 2012).

"Harbs" is the only head coach in NFL history to win a playoff game in each of his first five seasons. Notably, no other NFL coach has won a playoff game in each of their first *four* seasons at the helm.

John and his brother, Jim (formerly of the 49ers), are the only head coaches to advance to three conference title games in the first five years as NFL bosses.

Harbaugh is the only coach in NFL history to win a playoff game in six of the first seven seasons of a coaching career.

In 2012, Harbaugh became the third coach (with Bill Cowher & Chuck Knox) since the 1970 merger to guide his team to the playoffs in each of his first five seasons.

With the Ravens' 2014 playoff berth, Harbaugh became one of eight coaches in NFL history to make the postseason in six of their first seven seasons coaching.



With his daughter, Alison, by his side, John celebrated the Ravens' 34-31 Super Bowl XLVII victory over the San Francisco 49ers at the Superdome in New Orleans (2/3/13). CBS Sports' Jim Nantz interviewed Harbaugh on the victory stage.

HARBS IN THE PLAYOFFS

The Ravens own an 11-9 playoff record under head coach John Harbaugh, a mark that includes a 34-31 victory in Super Bowl XLVII vs. the San Francisco 49ers.

CAREER PLAYOFF WINNING PERCENTAGE (Active Head Coaches / Min. 6 Games)

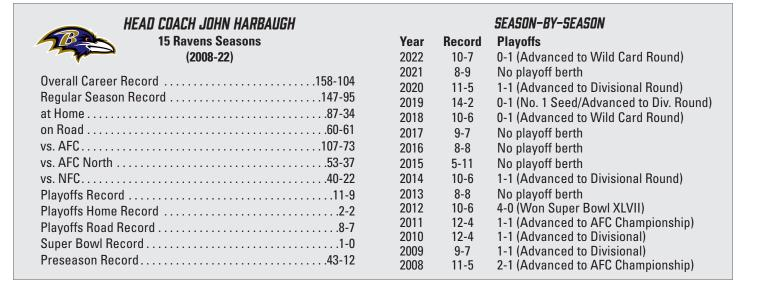
| Rk. | Coach | Record | Pct. |
|-----|----------------|--------|------|
| 1. | Bill Belichick | 31-13 | .705 |
| 2. | Sean McVay | 7-3 | .700 |
| 3. | Kyle Shanahan | 4-2 | .667 |
| 4. | Doug Pederson | 5-3 | .625 |
| 5. | Andy Reid | 22-16 | .579 |
| 6. | John Harbaugh | 11-9 | .550 |



John Harbaugh's 11 playoff victories rank as the sixth most by a head coach in the first 15 seasons of an NFL coaching career.

MOST PLAYOFF WINS BY A HEAD COACH FIRST 15 SEASONS (Since 1970 Merger)

| Coach (Team) | Playoff Wins | Seasons |
|----------------------------|---------------------|----------------------|
| Joe Gibbs (Was.) | 17 | 1981-92, 2004-06 |
| Bill Belichick (Cle./NE) | 15 | 1991-95/2000-09 |
| Chuck Noll (Pit.) | 14 | 1969-83 |
| Bill Cowher (Pit.) | 12 | 1992-2006 |
| Mike Holmgren (GB/Sea.) | 12 | 1992-98/1999-2006 |
| John Harbaugh (Bal.) | 11 | 2008-22 |
| Pete Carroll (NYJ/NE/Sea.) | 11 | 1994/1997-99/2010-20 |
| Marv Levy (KC/Buf.) | 11 | 1978-82/1986-95 |
| Bill Parcells (NYG/NE/NYJ) | 11 | 1983-90/93-96/97-98 |



2022

- With a 10-7 regular season record, the Ravens clinched a playoff berth for the fourth time (2018-20, 2022) in five seasons, earning the AFC's No. 6 seed...Baltimore finished second in the AFC North behind 12-4 Cincinnati, which played one fewer game overall...The Ravens split the regular season series with the Bengals, but then fell at Cincinnati, 24-17, in a Wild Card playoff...Despite QB Lamar Jackson (knee) missing the season's final six games and Baltimore losing both starting wideouts WR Rashod Bateman (foot, Oct. 27) and WR/RS Devin Duvernay (foot, Dec. 20) to season-ending injuries, the Ravens produced at least 10 wins for the ninth time during Harbaugh's tenure (since 2008).
- Baltimore boasted a Top 5 defense in multiple categories, including the NFL's No. 3 unit in points allowed per game (18.5)...The Ravens were also third against the run (92.1) and in defensive red zone TD% (46.4), while finishing fourth on third down (34.9%)...Baltimore allowed the NFL's ninth-fewest yards per game (324.3), tied with Tampa Bay.
- Baltimore produced the NFL's No. 2 rush offense (160.0 ypg) and racked up an NFL-high 12 games with at least 150 rushing yards...In 12 starts, QB Lamar Jackson threw for 2,242 yards, 17 TDs and 7 INTs, adding a team-high 764 rushing yards... Including Jackson, the Ravens had four players rush for 400+ yards: RB J.K. Dobbins (520), RB Kenyan Drake (482) & RB Gus Edwards (433).
- K Justin Tucker scored a single-season career-high 142 points and made an NFL-high 37 FGs, while WR/RS Devin Duvernay posted a 103-yard KOR-TD in Week 2 vs. Mia., helping Baltimore's special teams rank No. 3 in Football Outsiders' 2022 DVOA rating.
- Seven Ravens were voted to the Pro Bowl: TE Mark Andrews (third), RS Devin Duvernay (second), CB Marlon Humphrey (third), QB Tyler Huntley (first, as an alternate), FB Patrick Ricard (fourth), LB Roquan Smith (first) and K Justin Tucker (sixth).

2021

 After starting the season with an AFC-best 8-3 record, the Ravens dropped their last six games – five of which came

- by a combined 8 points...With its final 8-9 record, Baltimore missed the playoffs for the first time in four seasons and for just the fifth time during Harbaugh's 14-year tenure...Ravaged by injuries throughout the year including season-ending injuries to standouts RB J.K. Dobbins, RB Gus Edwards, CB Marcus Peters and DE Derek Wolfe prior to Week 1 projected 2021 starters missed a combined 114 games due to injury/illness (this included QB Lamar Jackson, who missed five games).
- Baltimore's offense ranked No. 6 in total yards (378.8 ypg) and registered the league's No. 3 rushing attack (145.8 ypg)... All-Pro TE Mark Andrews was sensational, producing singleseason franchise records for receptions (107) and receiving yards (1,361)...Andrews' 1,361 receiving yards also rank third most by a TE in league history and were sixth overall in the NFL.
- Baltimore produced the NFL's No. 1 run defense (84.5 ypg) and ranked No. 3 on third down (34.8%)...On special teams, K Justin Tucker led the league in FG% (94.6) and connected on an NFL-record 66-yard game-winner at Detroit...RS Devin Duvernay finished No. 1 in the NFL in PR average (13.8) and No. 7 in KOR average (24.1), helping Baltimore's special teams rank No. 1 in Football Outsiders' DVOA ratings.
- Five Ravens players were voted to the Pro Bowl: TE Mark Andrews (second), RS Devin Duvernay (first), QB Lamar Jackson (second), FB Patrick Ricard (third) and K Justin Tucker (fifth)...Andrews, Duvernay and Tucker also each earned firstteam All-Pro honors.

- The Ravens earned their third-straight playoff berth and ninth overall under Harbaugh by posting an 11-5 regular season record...As the AFC's fifth seed, Baltimore won six-straight games including a 20-13 Wild Card battle at No. 4 Tennessee before falling, 17-3, in the Divisional Round at No. 2 Buffalo to close out the 2020 campaign...The Ravens advanced to the Divisional Round of the playoffs for the eighth time during Harbaugh's 13 years at the helm.
- The Ravens earned their third-straight playoff berth and ninth overall under Harbaugh – by posting an 11-5 regular season

record...As the AFC's fifth seed, Baltimore won six-straight games – including a 20-13 Wild Card battle at No. 4 Tennessee – before falling, 17-3, in the Divisional Round at No. 2 Buffalo to close out the 2020 campaign...The Ravens advanced to the Divisional Round of the playoffs for the eighth time during Harbaugh's 13 years at the helm.

- The Ravens' rushing attack finished No. 1 in the NFL (191.9 ypg) and produced the third-most yards (3,071) in a 16-game NFL season...Baltimore had three players QB Lamar Jackson (1,005), rookie RB J.K. Dobbins (805) & RB Gus Edwards (723) rush for over 700 yards each, while Jackson became the first QB in NFL history to surpass the 1,000-yard rushing milestone in multiple seasons...Dobbins' 6.01 ypc average ranked No. 1 among all NFL RBs, while Jackson's 6.32 ypc average was No. 1 overall...TE Mark Andrews had 58 catches for 701 yards and 7 TDs, becoming the first TE in Ravens history with multiple seasons of at least 700 receiving yards and 7 receiving TDs... WR Marquise Brown posted team highs in receiving yards (769) and receiving TDs (8) on 58 catches.
- Baltimore allowed the NFL's second-fewest points (18.9) and seventh-fewest yards (329.8) per game...The Ravens also boasted the No. 2 third-down defense (34.0%) and produced a league-high 25 FFs...CB Marlon Humphrey led the NFL with a Ravens' single-season record 8 FFs, also registering a teamhigh 11 PD...S Chuck Clark tallied 96 tackles, 2 FFs, 2 FRs, 1.5 sacks, 1 INT and 1 defensive TD, while OLB Matthew Judon led the team with 6 sacks and 21 QB hits...Rookie LB Patrick Queen posted a team-high 105 tackles and was the NFL's only defender with at least 70 tackles, 3 sacks, 2 FFs, 2 FRs, 1 INT and 1 D-TD.
- Seven Ravens players were voted to the 2020 Pro Bowl, tying the Chiefs, Packers and Seahawks for the NFL's most selections: T Orlando Brown Jr. (second), DE Calais Campbell (sixth), LS Morgan Cox (fourth), CB Marlon Humphrey (second), OLB Matthew Judon (second), FB Patrick Ricard (second) and K Justin Tucker (fourth).

2019

 The No. 1 AFC playoff seed Ravens (14-2) won a franchiserecord 12-straight games to close out the regular season, before falling at home in the Divisional round, 28-12, to the Tennessee Titans...Baltimore's league-best 14-2 record set



- a franchise mark, topping the 13-3 campaign from 2006... The Ravens secured a playoff berth for the eighth time in Harbaugh's 12 seasons and won the AFC North for the fourth time (2011-12, 2018-19).
- The Ravens ranked No. 1 in points (33.2) and rushing yards (206.0) per game, while they were No. 2 in total yards (407.6)... Baltimore became the first team ever to average 200 passing and 200 rushing yards per game in a season...The Ravens set a new NFL single-season rushing record (3,296 yards), besting the 1978 Patriots' 3,165...Baltimore also set season team records for TDs (64), points (531), net yards (6,521), rushing yards (3,296), first downs (386, eclipsed in 2021) and fewest turnovers (15).
- Unanimous NFL MVP QB Lamar Jackson accounted for a league-high 43 total TDs, including a league-best (and franchise-record) 36 passing scores...Jackson also rushed for 1,206 yards (sixth most in the league), setting a new NFL single-season record by a QB...RB Mark Ingram II posted 15 total TDs, tying a single-season team record and ranking fourth overall in the NFL. He also rushed for 1,018 yards.
- Baltimore allowed the NFL's third-fewest points (17.6) and fourth-fewest net yards (300.6) per game...The Ravens boasted the league's No. 5 run defense (93.4 ypg) and were No. 6 vs. the pass (207.2 ypg)...During their 12-game winning streak (starting in Week 5), the Ravens allowed the NFL's fewest yards (268.9) and points (15.2) per game...Baltimore allowed just 18 TDs (a league low) in its final 12 games, also scoring 6 TDs of its own during this span...OLB Matthew Judon led the team with a then-career-high 9.5 sacks and 4 FFs...CB Marlon Humphrey tallied 14 passes defensed and tied (CB Marcus Peters) for the team lead with 3 INTs.
- Thirteen Ravens were named to the Pro Bowl, tying the 2007
 Cowboys for the most-ever selections on a Pro Bowl roster: TE
 Mark Andrews (first), T Orlando Brown Jr. (first), LS Morgan
 Cox (third), CB Marlon Humphrey (first), RB Mark Ingram II
 (third), QB Lamar Jackson (first), OLB Matthew Judon (first),
 CB Marcus Peters (third), FB Patrick Ricard (first), T Ronnie
 Stanley (first), S Earl Thomas III (seventh), K Justin Tucker
 (third) and G Marshal Yanda (eighth).

2018

- Winning six of its last seven games all with rookie QB Lamar Jackson as the starter – Baltimore (10-6) captured its first AFC North Division title since 2012 (and fifth ever), earning a playoff berth for the seventh time during Harbaugh's 11-year tenure...The Ravens returned to the postseason for the first time since 2014, but fell at home in the Wild Card round, 23-17, to the Los Angeles Chargers.
- The Ravens produced the NFL's No. 1 defense, allowing 292.9 yards per game...Baltimore also permitted the league's second-fewest points per game (17.9), just behind Chicago's 17.7...With 2018 Pro Bowlers LB C.J. Mosley (fourth), S Eric Weddle (sixth) and DT Brandon Williams (first), Baltimore ranked No. 1 in total defense for the second time (2006) in team history...The Ravens produced a Top 10 defense for the eighth time in Harbaugh's 11 seasons at the helm.

- Boasting the NFL's No. 2 rushing attack (152.6 ypg), the Ravens racked up the then-second-most rushing yards (2,441) in franchise history...Baltimore also produced a then-franchiserecord 5,999 total yards...Over the team's final seven games (with Jackson as starter), Baltimore piled up an NFL-high 1,607 rushing yards (229.6 ypg)...RG Marshal Yanda earned his seventh Pro Bowl nod, helping Jackson finish with the NFL's most rushing yards (695) by a QB.
- K Justin Tucker (a Pro Bowl first alternate) made 35-of-39 FGAs and scored a franchise-record 141 points for the thirdstraight season, becoming the NFL's only kicker to surpass the 140 mark in each of the past three years (2016-18)...Baltimore ranked fifth in the NFL in punt return average (11.5), with RS Cyrus Jones posting the league's fourth-best mark (13.2).

2017

- Winning six of its last nine games, Baltimore finished second in the AFC North with a 9-7 record, falling one game short of earning a playoff berth (lost on tiebreaker with Buffalo) for the seventh time in Harbaugh's 10-year tenure...The Ravens needed a home win over Cincinnati in Week 17 to make the 2017 playoffs...However, Baltimore's hopes were dashed when the Bengals produced a 49-yard touchdown pass on fourth-and-12 with just 44 seconds remaining to earn a hard-fought, 31-27 victory that closed out the season in heartbreaking fashion.
- The Ravens produced NFL bests in interceptions (22), takeaways (34) and shutouts (3 - the most in a season since the 2003 Patriots)...Baltimore's +17 turnover differential ranked No. 1 in the NFL, while its defensive passer rating (72.4) and 5 defensive touchdowns (tied with Det. & Phi.) were each second best... Baltimore allowed just 18.9 points per game, which ranked sixth best in the league...It marked the seventh time during the John Harbaugh Era (since 2008) that the Ravens produced a Top 10 scoring "D."...Behind Pro Bowlers LB C.J. Mosley, OLB Terrell Suggs and S Eric Weddle, Baltimore's defense ranked 12th overall (325.1 ypg).
- Over the season's last nine games, Baltimore scored the NFL's second-most points per contest (29.4)...During this span, the Ravens also ranked No. 1 in fewest giveaways (5) and No. 2 in sacks allowed (10)...Baltimore finished the year ranking ninth overall in points per game (24.7) and seventh (tied) in both giveaways (17) and sacks allowed (27).
- · Football Outsiders tabbed Baltimore's special teams as the NFL's No. 1 overall unit in 2017...The Ravens' ranking (9.2%) was the NFL's eighth highest in a season since 1986...In the annual special teams report from senior NFL writer Rick Gosselin, Baltimore ranked in the league's Top 5 for six-straight seasons (No. 4 in 2017)...The most accurate kicker in NFL history, K Justin Tucker connected on 34-of-37 FGAs and all 39 PATs to earn firstalternate Pro Bowl honors...P Sam Koch posted NFL bests in both punts inside the 10 (16) & 20 (40), with the 40 boots inside the 20 setting a new franchise record...Baltimore also ranked No. 1 in kickoff return average (27.5), No. 5 in punt return average (10.1) and No. 1 in opponent KOR average (18.6).

2016

 The Ravens finished second in the AFC North with an 8-8 record (4-2 in division play) behind the 11-5 Pittsburgh Steelers...The Ravens entered Game 15 at Pittsburgh with the opportunity to

- tie for first in the division, but dropped a dramatic 31-27 decision when the Steelers scored the winning TD with 9 seconds left... Baltimore played the NFL's second-most games (12) that were decided by 8 points or fewer...In posting a 6-2 record at M&T Bank Stadium, the Ravens boasted the NFL's No. 1 defense in both points (14.8) and yards allowed (260.3) at home.
- Through the first 12 games, Baltimore's defense ranked No. 1 in the NFL in yards allowed, and the unit finished seventh overall (322.1 ypg). (The Ravens became one of three teams – Den. & Sea. to rank in the NFL's Top 10 defenses from 2014-16.)...Allowing 89.4 rushing yards per game, the Ravens ranked No. 5 vs. the run...Baltimore's ninth-ranked pass defense (232.8 ypg) tied (KC & SD) to produce the NFL's most INTs (18)...Earning his second Pro Bowl in three seasons, ILB C.J. Mosley helped the Ravens allow the league's ninth-fewest points (20.1 ppg), while free agent acquisition S Eric Weddle was spectacular in registering a teamhigh 4 INTs (tied with Mosley) and a career-high 13 PD.
- QB Joe Flacco set a single-season franchise record by throwing for 4,317 yards, adding 20 TDs...TE Dennis Pitta produced 729 receiving yards while leading the NFL in catches (86) by a TE. (Pitta also set the Ravens' single-season TE record for receptions.)...Pro Bowl FB Kyle Juszczyk led the league in receptions (37) and receiving yards (266) by a fullback, while also serving as a lead blocker for RB Terrance West (774) yards)...G Marshal Yanda earned his sixth-consecutive Pro Bowl honor, marking the longest active streak among NFL guards, and C Jeremy Zuttah was selected to the All-Star game as an alternate.
- In earning his second Pro Bowl and becoming a unanimous first-team All-Pro selection, K Justin Tucker produced perhaps the greatest season ever by an NFL kicker...Tucker scored a single-season franchise-record 141 points, connecting on 38-of-39 FGs (lone miss was a block) and 27-of-27 PATs... Tucker's 38 FGs ranked first in the NFL, while he was 10-for-10 from 50-plus yards, tying (Blair Walsh, 2012) for the most such kicks in NFL single-season history...Amazingly, an NFL singleseason record 24 of Tucker's 38 FGs made came from 40 yards or beyond (he was 24-of-24 on such boots)...LS Morgan Cox earned his second-straight Pro Bowl invitation.

- · The Ravens finished third in the highly-competitive AFC North, posting a 5-11 record...It marked just the second time Baltimore did not make the playoffs in Harbaugh's eight seasons...The Ravens had 20 players on Injured Reserve (NFL's second most), including eight key starters (DE Chris Canty, QB Joe Flacco, RB Justin Forsett, TE Crockett Gillmore, T Eugene Monroe, WR Steve Smith Sr., OLB Terrell Suggs and C Jeremy Zuttah)...Baltimore played an NFL-record 14 games decided by 8 points or fewer (tied, 1994 NY Giants) and played an NFL-high (tied, Chicago) seven games decided by 3 points or fewer (4-3 record).
- Despite starting four different QBs (Joe Flacco, Matt Schaub, Jimmy Clausen & Ryan Mallett) for the first time in franchise history, Baltimore posted the then-second-most total net yards (5,749) in team annals...The Ravens also set a franchise record by averaging 266.9 passing yards per game, thanks in part to

- a unit that allowed the NFL's third-fewest sacks (24)...Leading the O-line was G Marshal Yanda, who earned his fifth-straight Pro Bowl nod...WR Kamar Aiken finished with team highs in catches (75), receiving yards (944) and receiving TDs (5).
- The Ravens boasted the NFL's top overall special teams unit, ranking No. 1 in both senior NFL writer Rick Gosselin's annual comprehensive ratings system and the Pro Football Focus rankings It was Baltimore's fourth-straight ranking in Gosselin's Top 5...P Sam Koch and LS Morgan Cox (a "need" player) earned their first Pro Bowl honors, with Koch posting a 42.9 net average (second in the NFL) and allowing 5.0 yards per return (the NFL's second-best figure)...The Ravens blocked a kick (2 PATs, 2 FGs and 1 punt) in five-straight contests, a feat that had not been accomplished since 1983 (Atlanta)...Baltimore's 5 blocked kicks in 2015 tied (Oakland) for the NFL's most.
- The Ravens ranked No. 8 in total defense, marking the 11th time the unit finished in the NFL's Top 10 in 13 seasons (2003-15)...In the season's final eight games, Baltimore posted the NFL's No. 2 overall defense and the No. 1 pass defense... Second-year LB C.J. Mosley tallied 116 tackles, 4 sacks and 7 PD, adding 1 FF and a 41-yard FR-TD...OLB Elvis Dumervil, whose leadership was valuable in the absence of OLB Terrell Suggs (Achilles tear), posted a team-high 6 sacks and made the Pro Bowl as an alternate.

2014

- The Ravens produced a 10-6 regular season record, earning their sixth playoff berth in seven seasons...Baltimore, one of three AFC North teams to make the postseason, finished third in the division behind Pittsburgh (11-5) and Cincinnati (10-5-1), but advanced to the Divisional Playoff round after capturing a 30-17 Wild Card victory in the Steel City...The Ravens' bid to reach their fourth AFC Championship game under Harbaugh was cut short in New England, where Baltimore fell to the Patriots, 35-31, after holding two 14-point leads during a thrilling battle.
- The Ravens set single-season franchise records by scoring 409 points and producing 5,838 yards (since broken) of offense... Baltimore gave up just 19 sacks (second fewest in team history), which ranked only behind Denver's 17 as the NFL's fewest allowed...QB Joe Flacco tallied career bests in yards (3,986, since surpassed) and touchdown passes (27), while key free agent addition WR Steve Smith Sr. reached the 1,000-yard receiving milestone for the eighth time in his career (1,065 yards on 79 catches)...WR Torrey Smith posted 11 receiving TDs, the second most in Ravens single-season history...First-time Pro Bowl RB Justin Forsett produced a career-high 1,266 rushing yards (the NFL's fifth most) and led the league in runs of 20-plus yards (a team-record 17); Forsett's single-season franchise-record 5.4 rushing average also ranked as the NFL's No. 1 mark among running backs.
- Led by OLB Terrell Suggs and 2014 Pro Bowl selections OLB Elvis Dumervil and rookie LB C.J. Mosley, Baltimore racked up the NFL's second-most sacks (49, tied with Philadelphia), boasted the No. 2 red zone defense (42.6) and allowed the fourth-fewest rushing yards per game (88.3).
- P Sam Koch produced the NFL's No. 3 gross average (47.4) and No. 1 net average (43.3), setting the Ravens' single-season records for each...Highlighted by his third-career 108-yard KOR-TD, RS Jacoby Jones ranked second in the NFL in KOR average (30.6)...As a team, the Ravens were No. 1 in the league with a 28.3-yard KOR mark.

2013

- For the first time since Harbaugh's 2008 arrival, Baltimore did not make the playoffs, falling one game short with an 8-8 mark and placing third in the AFC North...Baltimore played an NFLhigh nine games decided by 3 points or fewer, compiling a 5-4 record in those contests...How close were the Ravens to making the playoffs? They were tied 17-17 near the end of the third quarter in the season-ending loss at Cincinnati, needing a victory to secure what would have been their sixth-straight postseason berth.
- OLB Terrell Suggs (10) and OLB Elvis Dumervil (9.5) combined for 19.5 sacks, with Suggs earning his sixth Pro Bowl invite...
 NT Haloti Ngata was elected to his fifth Pro Bowl, while CB Lardarius Webb's 22 PD ranked as the NFL's second most.
- WR Torrey Smith tallied 1,128 receiving yards, the second most in single-season team history (Michael Jackson - 1,201 in 1996) and had a career-high 65 catches, posting the NFL's fifth-best yards-per-catch average (17.4)...Undrafted rookie WR Marlon Brown's 7 receiving TDs tied (Torrey Smith, 2011) for the most by a rookie in team history, while he also finished second (Smith, 2011) in catches (49) and receiving yards (524) by a Ravens' rookie...G Marshal Yanda also earned his third Pro Bowl honor.
- Pro Bowl K Justin Tucker set franchise records in FGs made (38) and FGs attempted (41) and produced a then-franchise-record 140 points (tied for sixth in NFL)...Tucker also had 6 FGs of 50-plus yards and kicked 3 game-winning FGs, including a team-record 61-yarder at Detroit.

2012

- The Ravens captured a second-consecutive AFC North title with a 10-6 mark before sweeping four playoff games to win Super Bowl XLVII: 24-9 over the visiting Colts on Wild Card weekend; 38-35 in double overtime at Denver in the Divisional Round; 28-13 at New England in the AFC Championship shutting out the Patriots, who owned the league's top offense, in the second half; and then topping the 49ers, 34-31, in New Orleans at the Mercedes-Benz Superdome after jumping to a 28-6 third-quarter lead...Showing a resolve that was a hallmark of that championship team, the Ravens overcame a three-game December losing streak and 53 games lost to defensive starters to win the title.
- Baltimore set a then-franchise record by scoring 398 points, averaging the NFL's 10th-most points per game (24.9)...The Ravens scored a team-record 254 points at home, producing



the NFL's fourth-best home average of 31.8 ppg...Baltimore also surrendered just 16 give-aways, setting a franchise single-season record low.

- The Ravens' special teams units were spectacular: In addition to posting a league-best (tied, Darius Reynaud) 3 kick return TDs (108- & 105-yard KORs and 63-yard PR), WR/RS Jacoby Jones led the NFL in KOR average (30.7)...Rookie K Justin Tucker, an undrafted free agent signing, made 30-of-33 FGAs (90.9%), producing the second-best success rate in Ravens single-season history and the second-best mark by a rookie kicker in NFL history.
- Six Ravens earned Pro Bowl honors: S Ed Reed (ninth), DT Haloti Ngata (fourth), FB Vonta Leach (third), RB Ray Rice (third), G Marshal Yanda (second) and Jones (first).
- En route to winning Super Bowl XLVII, the Ravens produced one of the most electrifying postseasons in NFL history by averaging 410.3 yards of offense per game (134.8 rush & 275.5 pass), scoring 31.0 points per contest and allowing just 22.0... WR Anquan Boldin recorded 22 catches for 380 yards and 4 TDs, while Jones posted a 29.4-yard receiving average (5 for 147), catching TDs of 70 and 56 yards (Jones also had a 108-yard KOR-TD in the Super Bowl.)...With a 3-TD performance vs. the 49ers, QB Joe Flacco threw 11 TD passes in the postseason, tying the NFL single-postseason record shared by Joe Montana (1989) and Kurt Warner (2008)...Flacco finished the Super Bowl 22-of-33 for 287 yards to produce a 124.2 rating (eighth-best mark in SB history) and earned game MVP honors...The Ravens' defense was also stout during the playoffs, registering 10 takeaways (6 INTs and 4 FRs) to produce a +6 turnover differential.

2011

- Producing a second-straight 12-4 record (13-5 overall), Baltimore won the AFC North, sweeping the division for the first time in team history...The Ravens were 6-0 against playoff teams (7-1 including postseason), matching Green Bay as the only clubs to go undefeated in division play and against other postseason qualifiers...In what was a franchise first, the Ravens also went unbeaten at home (9-0 with a playoff win over Houston)...Baltimore earned a 20-13 Divisional Round victory over the Texans, and then fell, 23-20, in a heartbreaking AFC Championship thriller at New England.
- The Ravens' defense, which finished No. 3 in the league in fewest points permitted (16.6) for the fourth-straight year, tied an NFL record for consecutive seasons of being in the Top 3 for points allowed.
- RB Ray Rice produced a career-high and NFL-best 2,068 yards from scrimmage, ranking second in rushing (1,364)...
 Rice also set a team mark with 15 total TDs...WR Torrey Smith was third among NFL rookies with 841 receiving yards (50 catches); his receptions and yards, plus 7 TDs, set new Ravens first-year standards.
- Eight Ravens earned Pro Bowl honors: LB Ray Lewis (13th), S Ed Reed (eighth), OLB Terrell Suggs (fifth), DT Haloti Ngata (third), FB Vonta Leach (second), Rice (second), G Ben Grubbs (first) and G Marshal Yanda (first)...Suggs was also named the 2011 Associated Press Defensive Player of the Year, marking the fourth time a Raven has won the honor (Reed 2004 and Lewis 2003 & 2000).

2010

 Baltimore tied Pittsburgh for the best record in the division at 12-4, but lost the AFC North on the division-record tiebreaker (5-1 to 4-2)...Baltimore, Indianapolis (a then-NFL record nine

- in a row) and Philadelphia became the only teams to make the playoffs from 2008-10...The 2010 campaign also marked the first time the Ravens ever earned the postseason three years in a row (the Ravens later extended their record to five years in 2012).
- In the Wild Card game at Kansas City, the Ravens prevailed 30-7...Baltimore then dropped a 31-24 Divisional Round contest at Pittsburgh, which advanced to the Super Bowl...Harbaugh became the first head coach in NFL history to take over a sub-.500 team and then win a playoff game in each of his first three seasons (2008-10).
- Five Ravens earned Pro Bowl honors: K Billy Cundiff (first), LB Ray Lewis (12th), DT Haloti Ngata (second), S Ed Reed (seventh) and OLB Terrell Suggs (fourth)...WR Anquan Boldin tallied team highs with 64 catches and 837 receiving yards, while QB Joe Flacco threw 25 TD passes and a career-high passer rating (93.6)...RB Ray Rice finished with 1,776 yards from scrimmage, the NFL's third most.

2009

- After posting a 9-7 record, the Ravens produced their sixth playoff team of the decade (2000-09)...Behind the NFL's ninthranked scoring offense (24.4 ppg) and a defense that finished third in total yards (300.5 ypg) and points allowed (16.3 ppg), the Ravens upended the Patriots (33-14) in the Wild Card round, becoming the first road team to win a playoff game at New England since 1978.
- For the first time in team history, Baltimore had a 3,000-yard passer (Joe Flacco - 3,613), 1,000-yard rusher (Ray Rice - 1,339) and 1,000-yard receiver (Derrick Mason - 1,028) in the same season.
- Five Ravens were voted into the Pro Bowl, including LB Ray Lewis (11th), FB Le'Ron McClain (second), DT Haloti Ngata (first), S Ed Reed (sixth) and Rice (first), who tallied the NFL's second-most yards from scrimmage (2,041)...Rookie T Michael Oher, who started all 16 games, finished second for Diet Pepsi Rookie of the Year (NFL.com fan vote) and earned All-Rookie team honors.

- In Harbaugh's initial Baltimore season, the Ravens produced an 11-5 record and advanced to the AFC Championship game... Baltimore won the Wild Card game at Miami (27-9) and the Divisional game at the AFC's top-seeded Tennessee Titans, 13-10...Pittsburgh, the eventual Super Bowl champion, stopped the Ravens (23-14) in the AFC title matchup at Heinz Field...This first Harbaugh/Ravens team tied the NFL record (since 1978) for turnarounds by a head coach taking over a sub-.500 team... The Ravens' 2-1 playoff record following that regular season campaign established a new league standard in this same category...With the 13 total victories in 2008, Harbaugh set the NFL record for the most wins ever by a rookie head coach starting a rookie quarterback (Joe Flacco).
- Baltimore's stifling defense ranked No. 2 in the NFL by allowing 261.1 yards per game and was No. 3 in points allowed per game (15.3)...The Ravens also produced an NFL-best 26 INTs, including five returned for touchdowns...S Ed Reed tied his career high (2004) with a league-leading 9 INTs.
- Five players earned Pro Bowl honors: LB Ray Lewis (10th), Reed (fifth), ST Brendon Ayanbadejo (third), OLB Terrell Suggs (third) and FB Le'Ron McClain (first)...Flacco, who became the first rookie QB ever to win two playoff games, was named the Diet Pepsi Rookie of the Year (NFL.com fan vote).



CHRIS HORTON SPECIAL TEAMS COORDINATOR

COLLEGE: UCLA BORN: 12/29/84, LOS ANGELES, CA EXP. (NFL/RAVENS): 13/10 (3 PLAYING, 10 COACHING)



CHRIS HORTON is in his fifth season leading the Ravens' exceptional special teams group. Since joining the team in 2014, Horton has helped Baltimore's units perform at the highest level over the last several seasons. Prior to coaching, Horton played safety for three NFL seasons with Washington (2008-10) after being selected in the seventh round of the 2008 NFL Draft.

- In Football Outsiders' annual special teams DVOA ratings, a metric for analyzing each play against NFL averages based on several variables, Baltimore has finished in the Top 10 each year since 2012, with nine Top 5 finishes, eight Top 3 finishes and the No. 1-overall spot four times... Since 2015, when Horton joined the special teams staff, the unit has posted six Top 5 marks and five Top 3 marks, with three No. 1 overall marks...Baltimore's special teams finished ninth in Horton's first year leading the group (2019) and has posted a Top 3 mark each season since, with a No. 3 ranking in 2022, No. 1 ranking in 2021 and No. 2 ranking in 2020.
- In 2022, Baltimore's special teams ranked No. 3 in Football Outsiders' DVOA rating...K Justin Tucker scored a single-season career-high 142 points and made an NFL-high 37 FGs, en route to his sixth-career Pro Bowl...WR Devin Duvernay, who was selected as the AFC Pro Bowl return specialist, posted a 103-yard KOR-TD in Week 2 vs. Mia... It marked the first time in franchise history that Baltimore returned the game's opening kickoff for a TD...LS Nick Moore was also named an AP second-team All-Pro
- In 2021, Baltimore's special teams ranked No. 1 in Football Outsiders' DVOA ratings...K Justin Tucker, connected on 35-of-37 FGAs, including an NFL-record 66-yard game winner at Detroit, en route to his fifth Pro Bowl honor.

- RS Devin Duvernay earned first-team All-Pro honors and his first Pro Bowl nod in 2021 after finishing No. 1 in the NFL in PR average (13.8) and No. 7 in KOR average (24.1)...He led all NFL players with 6 PRs of 20-plus yards.
- In 2020, Tucker connected on 26-of-29 FGAs, en route to earning his fourth Pro Bowl...Tucker scored more than 130 points in his fifth-straight season (2016-20), tying an NFL record for consecutive seasons with 130-plus points (Stephen Gostkowski, 2011-15, & David Akers, 2008-12).

2014-22: (with Baltimore) 2022: Baltimore's special teams ranked No. 3 in Football Outsiders' DVOA rating...K Justin Tucker scored a single-season career-high 142 points and made an NFL-high 37 FGs, en route to his sixth-career Pro Bowl...WR Devin Duvernay, selected as the AFC Pro Bowl return specialist, posted a 103-yard KOR-TD in Week 2 vs. Mia....It marked the first time in franchise history that Baltimore returned the game's opening kickoff for a TD...LS Nick Moore was also named an AP second-team All-Pro. 2021: Baltimore's special teams ranked No. 1 in Football Outsiders' DVOA ratings...Tucker earned his fifth Pro Bowl honor, led the league in FG% (94.6) and connected on an NFLrecord 66-yard game-winner at Detroit...He was a perfect 6-for-6 on FGAs of 50+ yards...Duvernay earned first-team All-Pro honors and his first Pro Bowl nod after finishing No. 1 in the NFL in PR average (13.8) and No. 7 in KOR average (24.1)... He led all NFL players with 6 PRs gaining 20-plus yards. **2020**: Tucker earned his fourth Pro Bowl after connecting on 26of-29 FGAs, including a 55-yard game-winner at Cleveland... Rookie Duvernay returned a kickoff 93 yards for a TD, marking 1 of only 7 KOR-TDs during the 2020 NFL season...Duvernay became the fifth Ravens rookie and the youngest Raven (23) years, 16 days) in franchise history to register a KOR-TD... Baltimore's 26.7 KOR average ranked as the NFL's secondbest mark in 2020...P Sam Koch was the NFL's only punter to

| COACHING BACKGROUND | | |
|---------------------|------------------|---------------------------------|
| YEARS | COLLEGE/PRO TEAM | POSITION |
| 2012-13 | UCLA | Quality Control |
| 2014 | Baltimore Ravens | Coaching Intern (Defense) |
| 2015 | Baltimore Ravens | Staff Assistant (Special Teams) |
| 2016-18 | Baltimore Ravens | Assistant Special Teams Coach |
| 2019 | Baltimore Ravens | Special Teams Coach |
| 2020-23 | Baltimore Ravens | Special Teams Coordinator |

DID YOU KNOW? Under head coach John Harbaugh (since 2008), Baltimore has posted the NFL's No. 1 KOR avg. (24.7). **NFL KICKOFF RETURN AVERAGE / 2008-22** Long **Team KOR Yards** Avg. **TDs Baltimore Ravens** 585 14,472 108t 9 Minnesota Vikings 15,632 24.5 109t 13 638 **New York Jets** 16,661 107t 702



CHRIS HORTON

have at least 20 punts downed inside the 20 (22) with no more than 1 TB...LS Morgan Cox was named first-team All-Pro and earned his fourth Pro Bowl...Rookie WR James Proche II returned 23 punts for 198 yards (8.6 avg.), earning PFWA All-Rookie special teams honors. 2019: Ravens recorded a franchise-best 14-2 record en route to their second-straight AFC North title...Tucker earned first-team All-Pro honors and his third Pro Bowl nod after converting 28-of-29 FGAs (96.6%) and scoring 141 points for the fourth-straight season. 2018: Tucker made 35-of-39 FGAs (his misses were from 53 and 65 yards, and he had 2 kicks blocked). 2017: Football Outsiders tabbed Baltimore's special teams as the NFL's No. 1 overall unit...Ravens ranked No. 1 in KOR average (27.5), No. 5 in PR average (10.1) and No. 1 in opponent KOR average (18.6)...P Sam Koch posted NFL bests in both punts inside the 10 (16) and 20 (40). 2016: Tucker and LS Morgan Cox each earned their second Pro Bowl honors...Baltimore had an NFL-high 4 (tied, Mia.) blocked kicks. 2015: Horton worked as a staff assistant alongside Jerry Rosburg with the Ravens' special teams...Baltimore was third in the NFL in punt return average (11.3), while allowing the second-fewest yards per punt return (5.0)...P Sam Koch and LS Morgan Cox each earned their first Pro Bowls...Ravens blocked a kick (2 PATs, 2 FGs and 1 punt) in five-straight contests, a feat that had not been accomplished since 1983 (Atlanta Falcons)...The 5 blocked kicks tied (Oak.) for most in 2015. 2014: Worked primarily with the Ravens' OLBs...Baltimore racked up the NFL's second-most sacks (49, tied with Philly)...OLB Elvis Dumervil (a franchise-record 17 sacks) and OLB Terrell Suggs (12) combined to produce the most sacks (29) among NFL duos.

2012-13: (with UCLA) 2013: Bruins earned a 10-3 record and defeated Virginia Tech in the Sun Bowl, 42-12. 2012: Joined his alma mater as a quality control coach, assisting with both the defense and special teams under head coach Jim Mora Jr.

2013: (with Seattle) Spent training camp as a coaching intern.

NFL PLAYER (2008-10): Played three NFL seasons after being drafted in the seventh round by Washington in 2008...As a rookie, Horton earned NFC Defensive Player of the Week honors following his Week 2 performance vs. New Orleans when he had 2 INTs and 1 fumble recovery in a 29-24 victory over the Saints...Also earned NFC Defensive Rookie of the Month (September) honors...Played in 29 career NFL games, but was hampered by injuries in his final three seasons, eventually concluding his playing career after a training camp stint with the New York Giants in 2012.

COLLEGE: Earned a bachelor's degree in history from UCLA... Played safety for the Bruins, earning *The Sporting News* first-team All-America (2007), first-team All-Pac-10 (2007) and second-team All-Pac-10 honors (2006).

PERSONAL: In 2022, joined more than 60 coaches and front office personnel participating in the NFL's inaugural Coach and Front Office Accelerator program...Earned three varsity letters in football at De La Salle (New Orleans, LA) HS...Chris was inducted into his high school Hall of Fame on March 15, 2014...He and his wife, Jackie, have three daughters, Kristina (9), Khloe (7) and Kallie (1), and a son, Kaden (5).

A RICH HISTORY OF SPECIAL TEAMS

SEVEN SPECIAL TEAMS PRO BOWLERS

 Seven Ravens have earned 16 combined Pro Bowl honors during the John Harbaugh Era (2008-22): ST Brendon Ayanbadejo (2008), K Billy Cundiff (2010), RS Jacoby Jones (2012), K Justin Tucker (2013, 2016, 2019-22), LS Morgan Cox (2015-16, 2019-20), P Sam Koch (2015) and RS Devin Duvernay (2021-22).

TUCKER & KOCH DUO (2012-21)

- Six-time Pro Bowl K Justin Tucker owns the NFL's most FGs (363) since entering the league and is the most accurate kicker in NFL history (90.5% – 363-of-401). His 363 FGM, 1,502 points scored and 413 XPs made are the most in Ravens franchise history.
- P Sam Koch, a 2015 Pro Bowler, appeared in a franchise-record 256 regular season games during his 16-year (2006-21) career in Baltimore. Koch's 1,168 punts with the Ravens mark the most by a player with a single team in NFL history, while his 52,868 gross yards, 4,606 net yards and 453 punt inside the 20 each ranked as the NFL's second most from 2006-21. Koch joined the Ravens staff as a special teams consultant in 2022.

DUVERNAY'S RETURNING PROWESS

- En route to his second-career Pro Bowl nod in 2022, WR/RS Devin Duvernay finished as the NFL's only player with at least 15 KORs and 15 PRs to rank in the Top 10 in both yards-per-KOR average (26.5 – No. 10) and yards-per-PR avg. (11.9 – No. 5). He also registered the first opening-kick TD return in Ravens franchise history, vs. Mia. (9/18/22), and joined RB Nyheim Hines (Ind./Buf.) as one of two NFL players with a rushing TD, receiving TD and special teams TD in 2022.
- In 2021, Duvernay earned first-team All-Pro honors and his first Pro Bowl nod after finishing No. 1 in the NFL in PR average (13.8) and No. 7 in KOR average (24.1). He also led all NFL players with 6 PRs gaining 20-plus yards.

RAVENS RETURNERS SCORE BIG

 Dating back to 2011, six different Ravens have returned punts for touchdowns (Michael Campanaro, Kaelin Clay, Tandon Doss, Cyrus Jones, Jacoby Jones & Lardarius Webb – 1 each), and four different Ravens have returned kickoffs for touchdowns (Jacoby Jones -4, Devin Duvernay -2 & Bobby Rainey -1).



MIKE MACDONALD DEFENSIVE COORDINATOR

COLLEGE: GEORGIA BORN: 6/26/87, BOSTON, MA Exp. (NFL/Ravens): 9/9



MIKE MACDONALD re-joined the Ravens as defensive coordinator in 2022 after spending the 2021 season as Michigan's defensive coordinator. Prior to his time with the Wolverines, Macdonald spent seven seasons (2014-20) in Baltimore, serving as a linebackers coach (2018-20), defensive backs coach (2017), defensive assistant (2015-16) and defensive coaching intern (2014).

- In 2022, Baltimore boasted a Top 5 defense in multiple categories, including the NFL's No. 3 unit in points allowed per game (18.5)...The Ravens were also third against the run (92.1) and in defensive red zone TD% (46.4), while finishing fourth on third down (34.9%)... Baltimore allowed the NFL's ninth-fewest yards per game (324.3), tied with Tampa Bay...The defense also allowed the NFL's second-fewest total TDs (32, tied w/ Buf. & Cin.), while permitting the fewest 20+ yard TDs (5, tied w/ Cin.)...CB Marlon Humphrey and ILB Roquan Smith were each named to the Pro Bowl.
- In 2021, his lone season coordinating Michigan's defense, Macdonald helped guide the Wolverines to their first Big Ten title since 2004 and an appearance in the College Football Playoff semifinals.
- Leading the defense in Ann Arbor (2021), Macdonald's unit posted the nation's No. 8 scoring defense (17.4 ppg), while finishing 20th in yards per game allowed (330.9) and 11th in red zone TD efficiency (45.7%)...Macdonald also played an instrumental role in the standout performance of No. 2 overall pick DE Aidan Hutchinson, who earned first-team All-America honors and was a Heisman Trophy finalist, after producing a career-high and single-season school record 14 sacks.
- From 2018-20, Macdonald led a Ravens linebackers corps that helped Baltimore produce the NFL's No. 1 overall defense (307.8 ypg) during that span, while also permitting the league's fewest points per game (18.2)... LBs Matthew Judon (2019-20) and C.J. Mosley (2018) earned Pro Bowl nods under Macdonald's tutelage.

- In 2020, Baltimore allowed the NFL's second-fewest points (18.9) and seventh-fewest yards (329.8) per game...The Ravens also owned the No. 2 third-down defense (34.0%) and produced a league-high 25 FFs.
- The Ravens upheld their strong defensive tradition in 2019, allowing the NFL's third-fewest points (17.6) and fourth-fewest net yards (300.6) per game...Baltimore also ranked fifth against the run (93.4 ypg) and No. 6 vs. the pass (207.2 ypg), en route to a franchise-best 14-2 record and second-straight AFC North Division title.
- In 2018 the Ravens produced the NFL's No. 1 defense, allowing 292.9 yards per game, while also permitting the league's second-fewest points per game (17.9).
- Alongside secondary coach Chris Hewitt in 2017, Macdonald helped guide a defensive backfield that contributed to the NFL's most INTs (22) and takeaways (34)...Baltimore also finished second in the league in both defensive passer rating (72.4) and defensive TDs (5), and its 3 shutout performances were the most in a season since the 2003 Patriots.
- In 2016, Macdonald helped guide a unit that finished seventh overall (322.1 ypg) and produced a leagueleading (tied, KC & SD) 18 INTs.

2022: (with Baltimore) Baltimore boasted a Top 5 defense in multiple categories, including the NFL's No. 3 unit in points allowed per game (18.5)...The Ravens were also third against the run (92.1) and in defensive red zone TD% (46.4), while finishing fourth on third down (34.9%)...Baltimore allowed the NFL's ninth-fewest yards per game (324.3), tied with Tampa Bay...The defense also allowed the NFL's second-fewest total TDs (32, tied w/ Buf. & Cin.), while permitting the fewest 20+ yard TDs (5, tied w/ Cin.)...CB Marlon Humphrey and ILB Roquan Smith were each named to the Pro Bowl... After acquiring Smith via trade from Chicago in Week 9, Baltimore allowed the NFL's second-fewest points per game (14.7) and the third-fewest yards per contest (288.8).

COACHING BACKGROUND

| OUAUIIIIVU | DAUKUHUUND | |
|------------|----------------------|-------------------------------|
| YEARS | COLLEGE/PRO TEAM | POSITION |
| 2008-09 | Cedar Shoals (GA) HS | Linebackers and Running Backs |
| 2011-13 | Georgia | Graduate Assistant |
| 2014 | Baltimore Ravens | Coaching Intern (Defense) |
| 2015-16 | Baltimore Ravens | Defensive Assistant |
| 2017 | Baltimore Ravens | Defensive Backs |
| 2018-20 | Baltimore Ravens | Linebackers |
| 2021 | Michigan | Defensive Coordinator |
| 2022-23 | Baltimore Ravens | Defensive Coordinator |
| | | |



MIKE MACDONALD

2021: (with Michigan) In his lone season coordinating Michigan's defense, Macdonald helped guide the Wolverines to their first Big Ten title since 2004 and an appearance in the College Football Playoff semifinals... While in Ann Arbor, Macdonald's unit was the nation's No. 8 scoring defense (17.4 ppg), while finishing 20th in yards per game allowed (330.9) and 11th in red zone touchdown efficiency (45.7%)...Macdonald also played an instrumental role in the standout performance of DE Aidan Hutchinson, who earned first-team All-America honors and was a Heisman Trophy finalist after producing a career-high and single-season school record 14 sacks.

2014-20: (with Baltimore) 2020: Baltimore allowed the NFL's second-fewest points (18.9) and seventh-fewest yards (329.8) per game, while owning the No. 2 third-down defense (34.0%) and producing a league-high 25 FFs...Baltimore's 34 scrimmage TDs allowed were the NFL's second fewest (LAR, 29), while their 116 QBHs tied (TB) for the league's second most (Pit., 136)...OLB Matthew Judon earned his second-straight Pro Bowl nod. 2019: Defense allowed the NFL's third-fewest points (17.6) and fourth-fewest net yards (300.6) per game...Also ranked fifth against the run (93.4 ypg) and No. 6 vs. the pass (207.2 ypg), en route to a franchisebest 14-2 record and second-straight AFC North division title...Judon, who led the team with a career-high 9.5 sacks, earned his first Pro Bowl nod. 2018: Behind LB C.J. Mosley, who was named to his fourth Pro Bowl, Baltimore boasted the NFL's No. 1 defense, allowing 292.9 yards per game, and permitted the league's second-fewest points per game (17.9)...Emerging LB Patrick Onwuasor ranked fourth on the team in tackles (54), adding 5.5 sacks, 2 FFs (both returned for TDs by CB Tavon Young) and 1 INT...Ravens won the AFC North title in Macdonald's first season as LBs coach. 2017: The Ravens' defense led the league with both 22 INTs and 34 forced turnovers...Baltimore finished second in the NFL in defensive passer rating (72.4) and defensive TDs (5)... The Ravens allowed 18.9 points per game (sixth in NFL) and recorded 3 shutouts, which was the most in a season since the 2003 Patriots...S Eric Weddle earned his secondstraight Pro Bowl nod after posting a team-high 6 INTs. **2016**: Worked with a secondary that helped the Ravens' defense finish first in the league with 18 INTs (tied with SD and KC)... Weddle earned his fourth-career Pro Bowl nod in his first year with the Ravens after posting 89 tackles, 1 sack, 1 FF and a team-high 4 INTs (tied, Mosley)...The Ravens had eight different players intercept at least one pass. 2015: Assisted ILBs coach Don Martindale in mentoring LBs Daryl Smith and C.J. Mosley, who combined to produce the NFL's second-most tackles (493) between teammates during the 2014-15 seasons...Smith's team-leading 121 total stops ranked 10th in the NFL. 2014: Worked with a secondary that battled injuries (six DBs were placed on Injured Reserve) to help Baltimore allow the NFL's sixth-fewest points (18.9) ppg) and eighth-fewest yards (336.9) per game...Entered the NFL as a Ravens coaching intern (defense).

2011-13: (with Georgia) 2013: Helped mentor ILB Ramik Wilson, who earned first-team All-SEC honors by media and coaches after posting a conference-leading 133 total tackles, including 11 TFL. 2012: Helped guide a Georgia defense that allowed 175.6 passing yards and 19.6 points per game, ranking eighth and 18th, respectively, in the nation. 2011: Named defensive graduate assistant after the spring game and helped produce one of the nation's topranked units in total (277.0 ypg, fifth), pass (176.0, 10th) and rush (101.2, 11th) defense...Originally joined the Bulldogs as a student assistant in May 2010, helping coach and coordinate offensive scout team during his first season... Worked primarily with OLBs before shifting to ILBs during the 2011 spring practice.

2008-09: (with Cedar Shoals – Athens, GA – HS) While attending Georgia, coached the linebackers and running backs under head coach Xarvia Smith, for whom he played at Centennial (Roswell, GA) HS...Earned the staff's Coach of the Year award following his first season with the Jaguars.

COLLEGE: Graduated summa cum laude with a finance degree from Georgia's Terry College of Business in 2010... Earned his master's degree in sports management from Georgia in 2013, while serving as safeties and defensive quality control coach for the Bulldogs.

PERSONAL: Was a two-sport (football and baseball) athlete at Centennial (Roswell, GA) HS...Mike and his wife, Stephanie, were married in 2021.

2022 DEFENSIVE RANKS

In 2022, Baltimore boasted a Top 5 defense in many categories, including the NFL's No. 3 unit in points allowed per game.

POINTS PER GAME ALLOWED 1. San Francisco....16.3

| ۷. | Dullalo 17.3 |
|----|----------------------|
| 3. | Baltimore18.5 |
| 4. | NY Jets18.6 |

DEFENSIVE RED ZONE TD%

| LA Rams | 44.4 |
|-----------|---------|
| Buffalo | 44.9 |
| Baltimore | 46.4 |
| NY Jets | 47.8 |
| | Buffalo |

RUSHING YPG ALLOWED

| 1. | Tennessee | 76.9 |
|----|---------------|-------|
| 2. | San Francisco | 77.7 |
| 3. | Baltimore | 92.1 |
| / | Miami | 102.0 |

THIRD-DOWN DEFENSE

| 1. | Washington | . 31.9 |
|----|------------|--------|
| 2. | Denver | . 34.1 |
| 3. | Tennessee | . 34.2 |
| Λ | Raltimore | 2/10 |

TOUGH ON TOUCHDOWNS IN '22

Baltimore allowed the NFL's second-fewest total TDs (32, tied w/ Buf. & Cin.) in 2022, while also permitting the fewest TDs that gained 20+ yards (5, tied w/ Cin.).

TOTAL TDs ALLOWED

| 1. | NY Jets | .31 |
|----|------------|-----|
| 2. | Baltimore | .32 |
| | Buffalo | .32 |
| | Cincinnati | .32 |

BIG-PLAY TDs ALLOWED

| | | 1 |
|----|---------------|---|
| 1. | Baltimore | 5 |
| | Cincinnati 5 | 5 |
| 3. | Dallas 6 | 6 |
| | Kansas City 6 | 6 |

EXP. (NFL/RAVENS): 9/1



TODD MONKEN is entering his 35th season coaching and ninth at the pro level, including his fifth year coordinating NFL offenses. He last led NFL attacks for the Tampa Bay Buccaneers (2016-18) and Cleveland Browns (2019). Monken also coached the Jacksonville Jaguars' wide receivers from 2007-10. Prior to his 2023 Charm City arrival, Monken served as the University of Georgia's offensive coordinator/ quarterbacks coach (2020-22), helping guide the Bulldogs to back-to-back national championships (2021-22). His 26year collegiate coaching career also includes a stint as Southern Mississippi's head coach (2013-15) and duties as the offensive coordinator at Oklahoma State (2011-12) and Eastern Michigan (1998-99).

- Guided Georgia's offense from 2020-22, helping produce back-to-back championship seasons (2021-22).
- Led the Bulldogs' offense to a No. 5 national ranking in points per game (39.8) and No. 8 in scrimmage yards per game (472.0) over the span of Georgia's most recent national title seasons (2021-22)...The Bulldogs posted 198.1 rushing yards per contest during this stretch, while adding 273.8 passing yards per game.
- Georgia led the nation in total net yards (7,517) and total points scored (616) during its 2022 national championship campaign, with Heisman Trophy finalist QB Stetson Bennett throwing 27 TDs, while rushing for 10 more.
- Directed a Browns' offense in 2019 that featured RB Nick Chubb, who produced the league's second-most rushing yards (1,494) and tallied 8 TDs...QB Baker Mayfield threw for a single-season career-high 3,827 passing yards, while adding 22 TDs, and WR Odell Beckham Jr. produced his fifth 1,000-yard season.

- From 2016-18, Monken led a Buccaneers' offense that ranked third in first downs per game (22.5), second in passing yards per game (279.5) and first in third-down conversion percentage (44.4%).
- In 2018, helped Tampa Bay lead the NFL in passing offense (320.3 ypg) and finish third in total offense (415.5 ypg), setting single-season club records in each category... Behind QBs Jameis Winston and Ryan Fitzpatrick that season, the Buccaneers also totaled a then-franchiserecord 408 completions and 36 passing TDs.
- WR Mike Evans flourished under Monken's offense in 2018, recording a career-high and franchise-record 1,524 receiving yards, en route to a Pro Bowl selection.

2020-22: (with Georgia) 2022: Georgia won its secondconsecutive national championship, leading the nation in total net yards (7,517) and total points (616), with Heisman Trophy finalist QB Stetson Bennett throwing 27 TDs, while rushing for 10 more. 2021: Georgia won its first national championship since 1980...Supported by arguably college football's best defense ever. Georgia's offense ranked in the Top 10 in points per game (38.6, ninth), yards per play (7.0, fourth) and total first downs (341, tied for seventh). 2020: Monken was hired as Georgia's offensive coordinator.

2019: (with Cleveland) Monken directed a Browns' offense that featured RB Nick Chubb, who produced the league's second-most rushing yards (1,494) and tallied 8 TDs...QB Baker Mayfield threw for a single-season career-high 3,827 passing yards, while adding 22 TDs, and WR Odell Beckham Jr. recorded his most recent 1,000-yard season.

| COACHING I | BACKGROUND | |
|------------|----------------------|--------------------------------------|
| YEARS | COLLEGE/PRO TEAM | POSITION |
| 1989-90 | Grand Valley State | Graduate Assistant |
| 1991-92 | Notre Dame | Graduate Assistant |
| 1993-97 | Eastern Michigan | Defensive Backs/Wide Receivers |
| 1998-99 | Eastern Michigan | Offensive Coordinator/Quarterbacks |
| 2000 | Louisiana Tech | Running Backs/Wide Receivers |
| 2001 | Louisiana Tech | Wide Receivers |
| 2002-04 | Oklahoma State | Pass Game Coordinator/Wide Receivers |
| 2005-06 | LSU | Pass Game Coordinator/Wide Receivers |
| 2007-10 | Jacksonville Jaguars | Wide Receivers |
| 2011-12 | Oklahoma State | Offensive Coordinator/Quarterbacks |
| 2013-15 | Southern Mississippi | Head Coach |
| 2016-17 | Tampa Bay Buccaneers | Offensive Coordinator/Wide Receivers |
| 2018 | Tampa Bay Buccaneers | Offensive Coordinator |
| 2019 | Cleveland Browns | Offensive Coordinator |
| 2020-22 | Georgia | Offensive Coordinator/Quarterbacks |
| 2023 | Baltimore Ravens | |



TODD MONKEN

2016-18: (with Tampa Bay) From 2016-18, Monken led a Buccaneers' offense that ranked third in first downs per game (22.5), second in passing yards per game (279.5) and first in third-down conversion percentage (44.4%)...Tampa Bay averaged a league-high 10.3 air yards per pass attempt and ranked second in yards per completion (12.4). 2018: Tampa Bay led the NFL in passing offense (320.3 ypg) and finished third in total offense (415.5 ypg), setting single-season club records in each category...Behind QBs Jameis Winston and Ryan Fitzpatrick, the Buccaneers also totaled a then-franchiserecord 408 completions and 36 passing TDs...WR Mike Evans recorded a career-high and franchise-record 1,524 receiving yards, en route to a Pro Bowl selection. 2017: Monken helped oversee an offense that set then-franchise records in passing yards (4,366), first downs (352), passing first downs (243) and yards per attempt (7.6)...Tampa Bay finished fourth in passing yards per game (272.9) and third-down conversion rate (43.4%), while tying (KC) for the 10th-most passing TDs (26). **2016:** Tampa Bay posted the NFL's most efficient goal-to-go offense (85.7%) and ranked No. 6 in third-down conversion percentage (43.9%)...WR Mike Evans earned his first-career Pro Bowl nod after recording 96 catches for 1,321 yards and 12 TDs, finishing with the NFL's sixth-most receptions, fourthmost receiving yards and second-most TD grabs.

2013-15: (with Southern Mississippi) Monken spent three seasons as head coach at Southern Mississippi...After taking over a program that finished 0-12 the previous season, he guided a dramatic turnaround that saw the Golden Eagles become postseason bowl participants by the end of his third campaign. 2015: Led by Monken, Conference USA's Coach of the Year, Southern Miss posted a 9-5 record in 2015, winning the Conference USA West division and earning an appearance in the Heart of Dallas Bowl...Monken's Southern Miss team ranked Top 20 in the country in scoring offense (13th, 39.9 ppg), passing offense (12th, 329.7 ypg) and total offense (12th, 509.5 ypg), each of which ranked second in Conference USA... His offense was one of the most explosive in the NCAA, with the Golden Eagles leading the nation in plays of 20+ yards (109) and ranking second in the country in plays of 30+ yards (54)...Monken also guided the development of junior QB Nick Mullens, who set school records for passing yards (4,476), total TDs (41), passing TDs (38) and completions (331)...The Golden Eagles had 10 players named first- or second-team All-Conference USA in 2015, up from one such selection in 2013 and two in 2014.

2011-12: (with Oklahoma State) Monken spent two seasons as offensive coordinator and quarterbacks coach for Oklahoma State (2011-12), his second stint with the Cowboys, after having worked as the passing game coordinator and wide receivers coach from 2002-04...During his time as offensive coordinator and quarterbacks coach, the team set then-school season records for total offensive yards (7,111 in 2012), passing yards (5,034 in 2011), completion percentage (71.9 in 2011), points scored (633 in 2011) and passing TDs (40 in 2011)...He worked with QB Brandon Weeden and WR Justin Blackmon, who both went on to become first-round picks in the 2012 NFL Draft.

2007-10: (with Jacksonville) Monken spent four seasons as the Jaguars' wide receivers coach...He mentored WR Reggie Williams, who set a then-club record with 10 TD grabs in 2007.

2005-06: (with LSU) Served as LSU's passing game coordinator/ wide receivers coach, helping develop future first-round NFL Draft selections WRs Dwayne Bowe and Buster Davis.

2002-04: (with Oklahoma State) Served as the pass game coordinator/wide receivers coach in his first stint at OSU.

2000-01: (with Louisiana Tech) Served as the wide receivers coach (2001) and the running backs/wide receivers coach (2000) for the Bulldogs.

1993-1999: (with Eastern Michigan) Was the offensive coordinator and quarterbacks coach from 1998-99 after serving five seasons (1993-97) as the Eagles' defensive backs and wide receivers coach.

1991-92: (with Notre Dame) Was a graduate assistant with Notre Dame for two seasons.

1989-90: (with Grand Valley State) Entered the coaching ranks as a graduate assistant with Grand Valley State.

COLLEGE: Was a three-year letterman at QB for Knox College (Galesburg, III.), where he earned his bachelor's degree in economics in 1989...Earned a master's degree in education leadership from Grand Valley State in 1991.

PERSONAL: Monken is a member of the Knox College Athletic Hall of Fame...He and his wife, Terri, have one son, Travis, a student assistant at Oklahoma State.

BALTIMORE'S 2022 RUSHING ATTACK

| RUSH YARDS PER GAME | | RUSHING YPC A | VERAGE |
|---------------------|-------|---------------|--------|
| Rk. Team | YPG | Rk. Team | Avg. |
| 1. Chicago | 177.3 | 1. Chicago | 5.40 |
| 2. Baltimore | 160.0 | 2. Buffalo | 5.19 |
| 3. Atlanta | 159.9 | 3. Baltimore | 5.17 |
| 4. NY Giants | 148.2 | 4. Atlanta | 4.86 |
| | | • | |

PILED UP THE GROUND YARDS IN 2022

The Ravens' offense racked up an NFL-high 12 games with at least 150 rushing yards in 2022. Baltimore's seven contests with 175+ rushing yards ranked as the league's second most.

| 150+ RUSHING GAMES | 175+ RUSHING GAMES |
|---|---------------------------|
| (2022) | (2022) |
| Rk. Team Games 1. Baltimore .12 2. Chicago .11 3. Atlanta .10 San Francisco .10 | Rk. Team Games 1. Chicago |

Dating back to 2019, the Ravens own an NFL-high 31 games with 175+ rushing yards. (Cleveland and Tennessee are second with 18 such performances.) Baltimore has also posted 200+ rushing yards in an NFL-best 21 games since 2019, with Tennessee (12) ranking second.



ANTHONY WEAVER ASST. HEAD COACH / DEFENSIVE LINE

COLLEGE: NOTRE DAME Born: 7/28/80, Killeen, TX Exp. (NFL/Ravens): 19/7 (7 Playing, 12 Coaching)



ANTHONY WEAVER, who is in his 14th overall season of coaching, reunited with the Ravens in 2021, the team that drafted him in 2002. In 2022, after one season as the Ravens' run game coordinator/defensive line coach, Weaver was promoted to assistant head coach/defensive line. He held his first NFL coaching position with the New York Jets in 2012, before joining the Bills' staff in 2013, serving on the Browns' staff for two seasons (2014-15) and joining the Houston Texans in 2016 as defensive line coach, where, in 2020, he added defensive coordinator responsibilities.

- Under Weaver's tutelage (2021-22), Baltimore's defensive front has contributed to the NFL's second-best run defense (88.3 ypg), No. 2-ranked third-down defense (34.9%) and fourth-overall red zone defense (50.0%).
- Guided the development of Ravens' young linemen Travis Jones, Justin Madubuike and Broderick Washington.
- Helped lead Baltimore's 2023 offensive coordinator search, which yielded Todd Monken for the position.
- Weaver has coached multiple Pro Bowlers, including J.J. Watt (2018) and Jadeveon Clowney (2016-18).

2021-22: (with Baltimore) **2022**: Coached a D-line that helped Baltimore rank No. 3 in each scoring (18.5 ppg), run defense (92.1 ypg) and defensive red zone TD% (46.4), while finishing fourth on third down (34.9%)...Baltimore registered the NFL's fifth-most sacks (48, tied w/ NO), recording multiple QB takedowns in 13 consecutive games to close out the regular season. **2021**: Weaver's D-line played an integral role in the Ravens' No. 1 rush defense (84.5 ypg) and No. 3 third-down defense (34.8%).

2016-20: (with Houston) 2020: Promoted to Texans defensive coordinator/defensive line. 2019: Houston won its second-straight AFC South division title. 2018: DE J.J. Watt and DE/ OLB Jadeveon Clowney had 16 and 9 sacks, respectively, both earning Pro Bowl nods. 2017: Defense produced 85 TFL, ranking as the second most in single-season franchise history. 2016: Texans produced the NFL's top-ranked defense (301.3 ypg) for the first time in franchise history...Houston also gave up the NFL's fewest first downs (17.0) and second-

fewest passing yards per game (201.6)...Mentored Clowney, who earned his first Pro Bowl selection.

2014-15: (with Cleveland) **2015:** Helped develop DE Desmond Bryant, who led the team with a career-high 6 sacks. **2014:** D-line unit contributed to a defense that ranked No. 1 in opponent passer rating (74.1) and finished tied (with SF) for fourth in takeaways (29)...Hired by his former Ravens coach, Mike Pettine, the then-Browns head coach.

2013: (with Buffalo) Weaver's D-line accounted for 43 of the defense's franchise-record 57 sacks...Buffalo was the NFL's only team to have three players (Mario Williams – 13; Kyle Williams – 10.5; Jerry Hughes – 10) record double-digit sacks...Marcell Dareus, Mario Williams and Kyle Williams each earned Pro Bowl honors.

2012: (with New York Jets) Joined the NFL ranks as an assistant defensive line coach under head coach Rex Ryan, Weaver's former D-line coach in Baltimore.

2011: (with North Texas) Helped guide the LBs, including former Ravens player and current inside linebackers coach Zach Orr.

2010: **(with Florida)** Weaver entered the collegiate ranks under Urban Meyer as a graduate assistant for the Gators.

NFL PLAYER: (2002-08) Drafted in the second round (52nd overall) by the Ravens in 2002, Weaver appeared in 103 career regular season games (98 starts) between Baltimore (2002-05) and Houston (2006-08)...He recorded 260 tackles, 15.5 sacks, 5 FFs, 5 FRs, 20 PD and 3 INTs during his career.

COLLEGE: Was a four-year starter at Notre Dame, where he earned All-America honors as a standout defensive end for the Fighting Irish...Voted Team MVP in 2001 and was one of four captains that senior season.

PERSONAL: Attended Saratoga Springs (NY) HS, where he played both football and basketball and received the National Football Foundation scholar-athlete award...In 2010, he was inducted into the Saratoga Springs Blue Streaks Hall of Fame...He was also inducted into the Capital Region (NY)Hall of Fame (2011)...Anthony and his wife, Kristin, have two sons: Anthony Jr. and Justus.

| COACHING BACKGROUND | | | |
|---------------------|------------------|--------------------------------------|--|
| YEARS | COLLEGE/PRO TEAM | POSITION | |
| 2010 | Florida | Graduate Assistant | |
| 2011 | North Texas | Linebackers | |
| 2012 | New York Jets | Assistant Defensive Line | |
| 2013 | Buffalo Bills | Defensive Line | |
| 2014-15 | Cleveland Browns | Defensive Line | |
| 2016-19 | Houston Texans | Defensive Line | |
| 2020 | Houston Texans | Defensive Coordinator/Defensive Line | |
| 2021 | Baltimore Ravens | | |
| 2022-23 | Baltimore Ravens | Assistant Head Coach/Defensive Line | |





RANDY BROWN SPECIAL TEAMS COACH

COLLEGE: CATAWBA Born: 7/30/67, Marlton, NJ Exp. (NFL/Ravens): 20/16



RANDY BROWN enters his 16th season coaching the Ravens' specialists. Originally joining Baltimore in 2008 as a kicking consultant, he has worked with John Harbaugh since Brown began coaching with the Eagles in 2004.

- Brown has helped coach six Pro Bowl Ravens: LS Morgan Cox (2015, 2016, 2019-20), RS Devin Duvernay (2021-22), K Justin Tucker (2013, 2016, 2019-22), P Sam Koch (2015), K Billy Cundiff (2010) and K Matt Stover (last kicked for the Ravens in 2008 but earned All-Star honors in 2000 prior to Brown's arrival).
- Under Brown's guidance, Tucker ranks as the most accurate kicker in NFL history (363-of-401 90.5%).
- Since his initial NFL campaign in 2012 (Baltimore's Super Bowl XLVII Championship season), Tucker owns the NFL's most FGM (363) and points scored (1,502).
- Tucker's 363 FGM and 1,502 career points are the most in Ravens history.
- In the annual special teams DVOA (Defense-adjusted Value Over Average) ratings from Football Outsiders, a popular metric for analyzing and comparing each play to the league average based on a number of variables, Baltimore has finished in the Top 10 every year since 2012, including a Top 6 finish in seven consecutive seasons (2012-18), a Top 3 finish in four consecutive seasons (2012-15) and the No. 1 overall rating in an NFL-high four seasons (2012, 2015, 2017 & 2021).

2008-22: (with Baltimore) **2022:** K Justin Tucker and RS Devin Duvernay both earned Pro Bowl honors for the second-straight season, helping Baltimore's special teams rank No. 3 in *Football Outsiders'* DVOA ratings...Tucker posted a single-season career-high 142 points and led the league in FGM (37), his seventh-straight season recording at least 130 points and eighth season with at least 30 FGM, each an NFL record...Duvernay finished as the NFL's only player with at least 15 KORs and 15 PRs to rank in the Top 10 of both yards-per-KOR average (26.5 – 10) and yards-per-PR avg. (11.9 – No. 5).

2021: Tucker led the league in FG% (94.6) and connected on an NFL-record 66-yard game-winner at Detroit...Duvernay finished No. 1 in the NFL in PR average (13.8) and No. 7 in KOR average (24.1), helping Baltimore's special teams rank No. 1 in Football Outsiders' DVOA ratings...Tucker and Duvernay earned Pro Bowl and first-team All-Pro honors. 2020: Specialists LS Morgan Cox and Tucker each earned their fourth-career Pro Bowl nods...Cox snapped on all 51 punts by P Sam Koch, who produced a 44.5 gross average and 42.5 net average...Koch was the NFL's only punter to place at least 20 punts (22) inside in the 20-yard line and have no more than 1 touchback...Tucker connected on 26-of-29 (89.7) FGAs and 52-of-53 (98.1) PATs, finishing with at least 130 points for his fifth-consecutive season. 2019: Mentored the team's outstanding specialists, including Tucker, who connected on 28-of-29 FGAs (96.6%), scoring a then-franchise-record 141 points for the fourth-straight season en route to earning All-Pro...In Week 6. Tucker became the fastest pure kicker in NFL history (118 games) to score 1,000 career points...Tucker (third) and Cox (third) were Pro Bowlers. 2018: Tucker earned firstteam All-Pro honors after connecting on 35-of-39 FGAs and scoring a franchise-record 141 points for the third-straight season...Tucker became the first kicker in NFL history to produce six seasons with 30-plus FGM and fastest to reach 900 career points (107 games). 2017: Tucker earned second-team All-Pro honors after connecting on 34-of-37 FGAs and tying his then-franchise record of 141 total points...Tucker scored his 800th-career point, becoming the fastest pure kicker in league history to reach the milestone...Koch placed a league-leading 40 punts inside the 20, adding an NFL-best 16 punts inside the 10. 2016: Tucker connected on a league-best 38-of-39 FGAs, posting the then-fifth-best percentage (97.4%) in NFL singleseason history...He made 35 straight FGs at one point...An NFL single-season record 24 of Tucker's 38 FGs made came from 40 yards or beyond, while his 10 FGs of 50-plus yards then tied (Blair Walsh, 2012) for most in NFL history...Tucker was a perfect 10-for-10 from 50 yards and out, earning first-team All-Pro and Pro Bowl honors. 2015: Baltimore's special teams

| YEARS | COLLEGE/PRO TEAM | POSITION |
|-----------|-----------------------------|---------------------------------------|
| 1989 | Catawba College | |
| 1990-93 | Cherokee (NJ) High School | · · · · · · · · · · · · · · · · · · · |
| 1994-97 | Holy Cross (NJ) High School | Special Teams Coordinator |
| 1998-2000 | Chicago Bears | Kicking Coach |
| 2000-02 | Multiple College/Pro Teams | Kicking Consultant |
| 2003 | Tennessee-Chattanooga | Special Teams Coordinator |
| 2004-05 | Philadelphia Eagles | Kicking Coach |
| 2008-18 | Baltimore Ravens | |
| 2019 | Baltimore Ravens | Assistant Special Teams |
| 2020-23 | Baltimore Ravens | Special Teams |



RANDY BROWN

ranked No. 1 in the NFL by Rick Gosselin of *The Dallas Morning News* and produced two Pro Bowlers in Koch and Cox...Koch registered 42.9 net and 46.7 gross averages, ranking second and ninth in the NFL, respectively...Tucker tied for second in the NFL with 33 FGM, including 3 game-winning boots. 2014: Tucker tallied 129 points, converting 29 of 34 attempts...Koch produced the NFL's No. 3 gross (47.4) and No. 1 net (43.3) averages, both setting Ravens single-season records. 2013: Tucker earned his first-career Pro Bowl nod and set thenteam records in FGM (38), FGAs (41) and points (140), hitting 33 straight FGs at one point. 2012: As a rookie, Tucker converted 30-of-33 FGAs, and Koch posted a 40.8 net average, en route to Baltimore's Super Bowl victory. 2011: K Billy Cundiff recorded a career-high 122 points, also registering 44 touchbacks. 2010: Cundiff, who earned his first Pro Bowl, connected on 26-of-29 FGAs...Koch, whose 39 punts inside the 20 ranked No. 2 in the NFL, was named a Pro Bowl alternate. 2008: Joined the Ravens as a kicking consultant.

2004-05: (with Philadelphia) 2004: Helped coach Eagles K David Akers, who earned his third Pro Bowl after hitting 27of-32 FGAs and 41-of-42 PATs.

2003: (with Tennessee-Chattanooga) The Mocs produced a school-record 1,336 yards on 65 KORs and set a single-game conference record with 259 KOR yards vs. Vanderbilt.

2000-02: (with multiple pro and college teams) Served as a kicking consultant for various pro and college teams, while running several national kicking camps.

1998-2000: (with Chicago) 1998: K Jeff Jaegar produced 90 points by converting 21-of-26 FGAs...P Todd Sauerbrun posted 49.4 gross and 42.1 net averages.

COLLEGE: Was a four-year letterman (1985-88) at placekicker for Catawba, where he posted 234 points in his career... Earned NAIA All-America recognition, All-South Atlantic Conference honors and Academic All-American accolades in 1988...Set five Catawba kicking records and was a 2008 inductee into the school's Hall of Fame.

PERSONAL: Brown was elected mayor of Evesham Township, NJ, in 2007, a post he held until 2018... Has worked in TV and radio broadcasting, including with Comcast SportsNet, WIP Radio and ESPN Radio in Philadelphia...Prepped at Cherokee (Marlton, NJ) HS, where he played football, baseball and soccer...He and his wife, Trisha, have two daughters, Ryan (17), who sung the national anthem prior to a 2022 Ravens game, and Mackenzie (15), and a son, Tyler, who is a special teams assistant with the Philadelphia Eagles.

TUCKER'S GREATNESS

K Justin Tucker, the most accurate kicker in NFL history, owns a 90.5% success mark. He reached the following career milestones in 2022: registered at least 130 points for an NFL-record seventh-straight season; produced 30 FGM for an NFL-record eighth season overall; surpassed K Matt Stover (1,464 points, 354 FGM) for Baltimore's franchiserecords in points (1,502) and FGM (363).

BEST CAREER FIELD GOAL PERCENTAGE (NFL History / Min. 100 Att.)

| Rk. | Player (Team) | FGM | FGA | Pct. |
|-----|----------------------|-----|-----|------|
| 1. | Justin Tucker (Bal.) | 363 | 401 | 90.5 |
| 2. | Younghoe Koo (Atl.) | 122 | 137 | 89.1 |
| 3. | Daniel Carlson (LV) | 143 | 162 | 88.3 |
| 4. | Harrison Butker (KC) | 164 | 186 | 88.2 |
| 5. | Matt Gay (Ind.) | 101 | 115 | 87.8 |

MOST CONSECUTIVE SEASONS WITH 130-PLUS POINTS (NFL History)

| | | Consecutive | |
|-----|-------------------------|-------------|---------|
| Rk. | Player (Team) | Seasons | Years |
| 1. | Justin Tucker (Bal.) | 7 | 2016-22 |
| 2. | Stephen Gostkowski (NE) | 5 | 2011-15 |
| | David Akers (Phi./SF) | 5 | 2008-12 |
| 4. | Wil Lutz (NO) | 4 | 2016-19 |



COACHES



JOE D'ALESSANDRIS OFFENSIVE LINE COACH

COLLEGE: WESTERN CAROLINA BORN: 4/29/54, SEWICKLEY, PA EXP. (NFL/RAVENS): 15/7



JOE D'ALESSANDRIS (pronounced dell-ah-SAN-dress), a 44-year coaching veteran, enters his seventh season as Baltimore's offensive line coach. "Joe D" has extensive experience guiding and developing linemen, both in the collegiate ranks and pros. Since transitioning into the NFL in 2008, D'Alessandris has mentored players for the Chiefs, Bills, Chargers and Ravens. Prior to his time in the NFL, he tutored players in the NCAA, Canadian Football League and World League.


- In his six full seasons in Baltimore, D'Alessandris has mentored several young O-linemen, including Pro Bowlers Ronnie Stanley and Orlando Brown Jr., and veterans such as Pro Bowler Marshal Yanda and Kevin Zeitler.
- During the 2021 season, the Ravens tied the all-time record for most consecutive games producing 100plus rushing yards (43 games – 2018-21) in NFL history (Pittsburgh, 43 games – 1974-77).
- In 2020, the Ravens finished as the NFL's top-rated rushing attack (191.9 ypg) for the second-straight season and registered the third-most rushing yards (3,071) in a 16game season...Baltimore's 24 rushing TDs ranked third in the NFL and set a new single-season franchise record.
- In 2019, the Ravens set a new NFL single-season rushing record (3,296), besting the 1978 Patriots (3,165)... Baltimore became the first team ever to average 200 passing and 200 rushing yards per game in a season.

2017-22: (with Baltimore) 2022: Ravens ranked No. 2 in rushing yards per game (160.0), leading the league in rushes of 10+ yards (88) and games with at least 150+ rushing yards (12)...C Tyler Linderbaum was named to PFWA's All-Rookie team after becoming the fourth rookie 0-lineman (Jonathan Ogden — 1996; Michael Oher — 2009 & Kelechi Osemele — 2012) in Ravens history to start every game. 2021: Ravens

produced the league's No. 3 rushing attack (145.8 ypg) for an offense that ranked No. 6 in total yards (378.8 ypg)...According to ESPN analytics, G Kevin Zeitler registered a 95% pass-block win rate, which tied for the fourth-best mark amongst all NFL guards...Within the same metric, C Bradley Bozeman produced a pass-block win rate of 97% and a run-block win rate of 72%, both tied for the second-highest percentages amongst NFL centers. 2020: Baltimore finished with the NFL's No. 1 rushing attack (191.9 ypg) and an NFL-best six games with at least 200 rushing yards, including a franchise record 404-yard output in a Week 17 victory at Cincinnati...The Ravens' 3,071 rushing vards are the third most in a 16-game NFL season...RT Orlando Brown Jr. started 10 games at left tackle and earned his second Pro Bowl honor after LT Ronnie Stanley suffered a season-ending ankle injury in Week 8. 2019: Ravens ranked No. 1 in points (33.2) and rushing yards (206.0) per game, while they finished No. 2 in total yards (407.6) en route to a franchisebest 14-2 record and a second-straight AFC North title...Three Ravens O-linemen earned Pro Bowl honors: Brown Jr. (first), LT Ronnie Stanley (first) and RG Marshal Yanda (eighth). 2018: Coached an O-line that helped Baltimore produce the NFL's No. 2 rushing attack (152.6 ypg) and record the then-secondmost rushing yards (2,441) in Ravens history... Yanda earned his seventh Pro Bowl, helping the team win the AFC North division title. **2017**: Baltimore finished ninth in points (24.7 ppg) and seventh (tied) in both fewest giveaways (17) and sacks allowed (27) despite early season injuries on the O-line.

2013-15: (with San Diego) Led the Chargers' O-line for three seasons, developing talented linemen LT King Dunlap and G/T D.J. Fluker. 2014: Despite being riddled with injuries, the line protected QB Philip Rivers, who threw for 4,286 yards and 31 TDs. 2013: Chargers made the playoffs and allowed only 30 sacks, tying for the NFL's fourth fewest...Team also ran for over 100 yards in 12 of 16 games.

| YEARS COLLEGE/PRO TEAM POSITION | |
|--|--|
| | |
| 1977-78 Western CarolinaGraduate Assistant | |
| 1979-83 Livingston University Offensive Coordinator & Offensive Line | |
| 1984-85 MemphisOffensive Line | |
| 1986-89 Tennessee-ChattanoogaOffensive Coordinator & Offensive Line | |
| 1990 Ottawa (Canadian Football League) Offensive Line | |
| 1991-92 Birmingham (World League)Offensive Line | |
| 1993 Samford Offensive Line & Asst. Head Coach | |
| 1994 Texas A&M Offensive Line | |
| 1995 Memphis (Canadian Football League) Offensive Line | |
| 1996 University of Pittsburgh Offensive Line | |
| 1997-2001 Duke Offensive Line | |
| 2002-07 Georgia TechOffensive Line | |
| 2008-09 Kansas City Chiefs Assistant Offensive Line | |
| 2010-12 Buffalo BillsOffensive Line | |
| 2013-15 San Diego Chargers Offensive Line | |
| 2017-23 Baltimore Ravens Offensive Line | |



JOE D'ALESSANDRIS

2010-12: (with Buffalo) Spent three seasons as the O-line coach, during a span in which the Bills allowed the NFL's fifth-fewest sacks (87)...Buffalo also registered the league's fourth-best rushing average (4.8). 2012: Buffalo produced the NFL's No. 6 ground attack (138.6 ypg)...RB C.J. Spiller rushed for 1,244 yards. 2011: Bills led the NFL in fewest sacks allowed (23), which also marked Buffalo's third fewest during a 16-game season...RB Fred Jackson (934) and Spiller (561) combined to produce 1,495 rushing yards and 10 TDs. 2010: Tutored an O-line unit that helped Jackson rush for 927 yards.

2008-09: (with Kansas City) Spent two seasons as assistant O-line coach. **2009:** G Brian Waters earned his first Pro Bowl, and RB Jamaal Charles collected his first 1,000-yard rushing season.

2002-07: (with Georgia Tech) Developed a number of standout linemen, including T Nat Dorsey, who was drafted by Minnesota (2004), G Mansfield Wrotto (Seattle, 2007) and G Andrew Gardner (Miami, 2009)...Behind its O-line, Tech posted an ACC-best 2,591 rushing yards (199.3 ypg) in 2007... RBs P.J. Daniels (1,447 in 2003) and Tashard Choice (1,473 in 2006 & 1,379 in 2007) led the ACC in rushing...In 2005, Tech allowed an ACC-low 10 sacks.

1997-2001: (with Duke) Tutored several O-linemen who went on to play in the NFL, including G Lenny Friedman, who was drafted in the second round by Denver (1999) and enjoyed a

10-year pro career, and T Drew Strojny (a 2004 pick by NYG)... Also coached future NFL players C Troy Andrew (Miami) and C Shawn Lynch (Arizona), who signed as rookie free agents.

1977-96: D'Alessandris spent the early part of his career coaching the offensive line position both in the collegiate ranks, CFL and World League...Entered the full-time coaching ranks as the 0-line coach for Livingston University, following two years as a graduate assistant at his alma mater (Western Carolina)...In 1994 with Texas A&M, the Aggies finished 10-0-1 and averaged 172.0 rushing yards per game.

COLLEGE: Earned four letters at guard at Western Carolina... Team MVP and captain as a senior...Graduated with degrees in parks & recreation and health & physical education, also later earning a master's in education...While working toward his master's, he began coaching as a GA for the Catamounts.


PERSONAL: A native of Aliquippa, PA, he attended Center HS...Inducted into the Western Carolina University Athletic Hall of Fame in 2018...Was also inducted in 2010 into the Beaver County (PA) Sports Hall of Fame and Center High School Hall of Fame...Joe was married to his late wife, Toni, for 42 years...They have three daughters: Kelly, Emily and Anna...Kelly and her husband, Eric, have a newborn daughter (Charlotte Lynn), while Anna and her husband, Allen, have two sons (Maxwell and Mayfield) and two daughters (Ella Murray and Violet).

<u>Offensive line Helps Rushing Attack remain Dominant</u>

NFL RUSHING TOTALS / 2018-22

| | Team Baltimore Ravens | Yards 14,007 | Avg. 5.10 | TDs 96 | YPG 170.8 | Downs 833 |
|----|--------------------------|-----------------|--------------|-----------|--------------|--------------|
| 2. | Tennessee Titans | 11,471 | 4.70 | 101 | 139.9 | 590 |
| 3. | Cleveland Browns | 11,129 | 4.80 | 90 | 135.7 | 596 |
| 4. | Seattle Seahawks | 10,847 | 4.80 | 75 | 132.3 | 577 |
| 5. | Philadelphia Eagles | 10,760 | 4.60 | 101 | 131.2 | 636 |
| 6. | San Francisco 49ers | 10,622 | 4.50 | 91 | 129.5 | 571 |





MIKE DEVLIN ASSISTANT OFFENSIVE LINE

COLLEGE: IOWA BORN: 11/17/69, BLACKSBURG, VA EXP. (NFL/RAVENS): 28/2 (7 PLAYING, 21 COACHING)



MIKE DEVLIN, a 21-year NFL coaching veteran, is in his second season as Baltimore's assistant offensive line coach. Prior to joining the Ravens in 2022, he spent six seasons (2015-20) coaching the Houston Texans' offensive line, and prior to that, spent nine seasons (2006-14) as an assistant with the New York Jets, working with the offensive line and tight ends. Devlin entered the NFL coaching ranks with the Arizona Cardinals, where he assisted with the offensive line (2001-03) after spending one season (2000) as the team's offensive quality control coach. A former offensive lineman, Devlin played in the NFL for seven years with the Buffalo Bills (1993-95) and Arizona Cardinals (1996-99).

- Devlin has coached multiple Pro Bowlers, including T Laremy Tunsil (2019-20), T Duane Brown (2017) and C Nick Mangold (2013-14).
- During Devlin's tenure with the Texans, Houston's offensive line helped block for QB Deshaun Watson, who earned three consecutive Pro Bowl nods from 2018-20.
- Behind the offensive line in 2020, Houston averaged a league-high and team-record 6.4 yards per play.
- In 2019, the Texans' rushing attack averaged 4.6 yards per carry, producing the second-highest mark in franchise history.
- In 2014, the Jets' offensive line helped guide a rushing attack that ranked third in the NFL (142.5 ypg).

2022: **(with Baltimore)** Behind the offensive line, the Ravens rushing attack ranked No. 2 in rushing yards per game (160.0) while leading the league in rushes of 10+ yards (88) and games with at least 150+ rushing yards (12)...C Tyler Linderbam was named to PFWA's All-Rookie team after becoming the fourth rookie 0-lineman (Jonathan Ogden – 1996; Michael Oher – 2009 & Kelechi Osemele – 2012) in Ravens history to start every game.

2015-20: (with Houston) **2020:** Houston's line blocked for an offense that produced a league-high and team-record 6.4 yards per play...Τ Laremy Tunsil earned his second-consecutive Pro Bowl nod, helping protect ΩB Deshaun

Watson, who produced the league's most passing yards (4,823) and second-best passer rating (112.4), en route to his third-career Pro Bowl. 2019: Tutored an offensive line that featured three new starters, including Tunsil, who made his first-career Pro Bowl, and rookies TTytus Howard and G/T Max Scharping...The Texans' rushing attack averaged 4.6 yards per carry, producing the second-highest mark in franchise history. 2018: Guided a group that helped Houston's run game average 126.3 yards per game, ranking fourth in the AFC and eighth in the NFL...Houston's line provided its guarterback 3.0 seconds of time on dropback passes, finishing with the league's third-highest mark and helping Watson earn his first-career Pro Bowl nod. 2017: Despite starting seven different offensive line combinations, the Texans scored 30-plus points six times, tying the franchise single-season record for the most games reaching that mark...T Duane Brown earned his fourth-career Pro Bowl nod and first under Devlin's tutelage. 2016: Devlin's group protected for an offense that finished with the NFL's third-highest time of possession (31:20), while permitting the AFC's sixth-fewest sacks (32) and paving the way for the conference's fifthmost-productive rushing attack (116.2 ypg). 2015: Houston started nine different offensive line combinations, helping protect four different starting quarterbacks...QB Brian Hover posted career highs in passing TDs (19), passer rating (91.4) and completion percentage (60.7).

2006-14: (with NY Jets) 2014: Guided an offensive line that helped the Jets become the AFC's best rushing offense (142.5 ypg)...For his key contributions along the line, C Nick Mangold was selected to his sixth-overall and second-consecutive Pro Bowl. 2013: Helped guide an offensive line that blocked for the league's sixth-best rushing attack (134.9 ypg)...Mangold earned his fifth-career Pro Bowl nod. 2012: Helped TE Jeff Cumberland bounce back from a season-ending Achilles injury the previous year to achieve then-career highs in receptions (29), receiving yards (359) and TD catches (3)...For his perseverance and dedication, Cumberland earned the Ed Block Courage Award. 2011: Coached TE Dustin Keller, who led the team with a career-

| COACHING BACKGROUND | | | |
|---------------------|-------------------|-------------------------------------|--|
| YEARS | COLLEGE/PRO TEAM | POSITION | |
| 2000 | Arizona Cardinals | Offensive Quality Control | |
| 2001-03 | Arizona Cardinals | | |
| 2004-05 | Toledo | Offensive Line | |
| 2006 | New York Jets | Tight Ends/Assistant Offensive Line | |
| 2007 | New York Jets | Offensive Line | |
| 2008-12 | New York Jets | Tight Ends/Assistant Offensive Line | |
| 2013-14 | New York Jets | Offensive Line | |
| 2015-20 | Houston Texans | Offensive Line | |
| 2022-23 | Baltimore Ravens | | |



MIKE DEVLIN

high 65 catches and 815 receiving yards, while adding 5 TDs...Among AFC tight ends, Keller finished in the Top 5 in receptions (65 - third) and receiving yards (815 - third)... Keller was also named the Jets' Walter Payton Man of the Year. 2010: Mentored a tight ends room that featured standout Keller, who became the first Jets tight end to lead the club in receptions (55) since Mickey Schuler (76) in 1985...Keller added 687 receiving yards and 5 TD catches. 2009: Guided Keller to an impressive streak of three straight postseason games with a TD reception, then becoming just the second tight end since the 1970 merger to achieve that feat. 2008: Mentored rookie Keller, who finished with the second-most receptions (48) and receiving yards (535) among first-year tight ends, while posting the third-most TD grabs (3) in the group. 2007: Served as the Jets' offensive line coach... Mentored a group that helped RB Thomas Jones notch 1,119 rushing vards (NFL's 10th most) on 310 carries. 2006: Joined the Jets as a tight ends/assistant offensive line coach... The Jets finished with the NFL's fourth-ranked third-down offense, converting at a 43.8% clip.

2004-05: (with Toledo) Helped T Nick Kaczur develop into a third-round draft pick of the Patriots in 2005...Devlin's unit helped block for former NFL QB Bruce Gradkowski. 2005: Toledo was the 15th-ranked offense in the country (447.1 ypg), while pacing the Mid-American Conference for the secondstraight season. 2004: Toledo's offensive line helped block for the nation's 11th-best offense (459.2 ypg), which also finished as the Mid-American Conference's most productive unit, en route to winning the conference championship...Kaczur was named a Lombardi Award candidate for the nation's best lineman, linebacker or tight end, and an Outland Trophy candidate for the nation's best interior lineman.

2000-03: (with Arizona) Entered the NFL coaching ranks with the Arizona Cardinals, where he assisted with the offensive line (2001-03) after spending one season (2000) as the team's offensive quality control coach...Arizona posted the NFL's sixth-ranked third-down conversion rate for rushes (52.4%) during Devlin's four-year stint assisting the Cardinals' offense.

NFL PLAYER (1993-99): An offensive lineman selected in the fifth round of the 1993 NFL Draft by the Buffalo Bills, Devlin played in 101 regular season games (27 starts) over seven years...Spent three seasons (1993-95) with the Bills and four seasons (1996-99) with the Cardinals, appearing in Super Bowl XXVIII as a rookie with Buffalo.

COLLEGE: Earned All-America honors at the University of Iowa and was a semifinalist for the Outland Trophy as the nation's top interior lineman in 1992...That year, he was also named Big Ten Offensive Lineman of the Year, in addition to being tabbed Big Ten MVP by the *Chicago Tribune*...Earned first-team All-America honors in 1991...Started at center for a 1990 Hawkeyes team that finished 8-4 and earned a trip to the Rose Bowl.

PERSONAL: Devlin's father, John, was a linebackers coach for the Houston Oilers in the 1980s...Mike played football for Cherokee (Marlton, NJ) HS...He and his wife, Julie, created several charitable endeavors, including The Devlin Football Camp, The John S. Devlin Golf Tournament and Devlin's Helping Hands, which benefit a number of organizations... The couple has four children: sons Zachary and Matthew, and daughters Hallie and Carlie.

DEVLIN WORKS WITH A MAULING UNIT

Alongside offensive line coach Joe D'Alessandris, Devlin, a 21-year NFL coaching veteran, helps guide an O-line unit that helped the Ravens' offense thrive in 2022.



RAVENS 2022 RUSHING NUMBERS TO RAVE ABOUT

- **2,720** Total rushing yards posted by the Ravens, marking the NFL's second most.
 - Rushing first downs (including TDs) by the Ravens, the league's most.
 - Yards per rushing attempt, marking the third most in the league.
 - **2.1** Yards before contact per rush, ranking third in the NFL.



KERRY DIXON ASSISTANT QUARTERBACKS COACH

COLLEGE: HAMPTON BORN: 5/16/92, HOUSTON, TX EXP. (NFL/RAVENS): 2/2



KERRY DIXON is in his second NFL season. He joined the Ravens in 2022 after 15 years as a collegiate assistant, most recently as wide receivers coach at Georgia Tech (2019-21). Dixon went to Georgia Tech from Toledo, where he served as the team's running backs coach in 2018. Prior to his Toledo arrival, Dixon spent three seasons (2015-17) as the wide receivers coach at Florida. Dixon's coaching career also includes successful stints as an assistant at Florida International (2014 – RBs), Florida Atlantic (2012-13 – RBs), Montana State (2010-11 – RBs), Stillman (2009 – offensive coordinator), Texas Southern (2008 – QBs) and Morgan State (2007 - QBs).

- As an assistant at Georgia Tech (2019-21), Dixon was instrumental in the Yellow Jackets' transition from an option-based offensive scheme to a pro-style spread attack...Helped develop several wide receivers, including Jaguars 2021 sixth-round draft pick Jalen Camp.
- Spent the 2018 season as Toledo's running backs coach, helping mentor three 500-yard rushers...The Rockets posted the Mid-American Conference's No. 2 rushing offense (223.6 ypg).
- Spent three seasons (2015-17) as the wide receivers coach at Florida, where he was named one of the nation's Top 25 recruiters by Rivals.com and mentored two of the first three freshmen to ever record 100-yard receiving games for the Gators (Antonio Callaway in 2015 & Tyrie Cleveland in 2016).

2022: (with Baltimore) Helped guide Baltimore's QBs during a season that saw three Ravens signal-callers start under center: Lamar Jackson, Tyler Huntley and Anthony Brown... Starting 12 games, Jackson completed 203-of-326 passes for 2,242 yards, 17 TDs and 7 INTs (91.1 rating) while adding 112 rushing attempts for 764 yards and 3 TDs...Huntley earned Pro Bowl honors for the first time in his career after seeing action in six games (four starts) and completing 75-of-112 passes for 658 yards, 2 TDs and 3 INTs (77.2 rating), while adding 43 rushing attempts for 137 yards and 1 TD.

2019-21: (with Georgia Tech) 2020: Served as wide receivers coach where he helped WR Jalen Camp, who had only 12 catches and no TDs prior to Dixon's arrival, lead the team with career highs in receptions (29), receiving yards (439) and TD catches (4). 2019: Mentored WR Ahmarean Brown, who tied Calvin Johnson's Georgia Tech record for TD receptions (7) by a freshman.

2018: (with Toledo) Served as RBs coach, helping Toledo earn a berth in the Makers Wanted Bahamas Bowl.

2015-17: (with Florida): During his three-year tenure as wide receivers coach, WR Antonio Callaway became the thirdfastest Gator to reach 1,000 career receiving yards (17 games).

2014: (with Florida International) Served as RBs coach.

2012-13: (with Florida Atlantic) Spent two seasons as the Owls' RBs coach.

2010-11: (with Montana State) Was the running backs coach for the Bobcats.

2009: (with Stillman) Served as offensive coordinator for one season at Stillman.

2008: (with Texas Southern) Guided the Tigers' guarterbacks. 2007: (with Morgan State) In his first season in collegiate athletics, mentored the Bears' quarterbacks.

2005-06: (with Booker T. Washington HS) Served as an assistant coach for his alma mater.

COLLEGE: Initially played QB his first two collegiate seasons for the Baylor Bears (2000-01)...Made two starts at QB for Baylor before transferring to Hampton University, where he would finish his career as QB for the Pirates (2002-03)...Was selected to play in the 2003 HBCU All-Star Game.

PERSONAL: Attended Booker T. Washington (Houston, TX) HS, where he earned All-Greater Houston Area honors in his senior year at QB...Dixon and his wife, Robin, have three daughters, Charlee (13), Rylee (5) and Reneé (3), and a son, Kerry III (6).

| COACHING E | COACHING BACKGROUND | | |
|------------|--|--|--|
| YEARS | COLLEGE/PRO TEAM POSITION | | |
| 2005-06 | Booker T. Washington (TX) HS Assistant Coach | | |
| 2007 | Morgan StateQuarterbacks | | |
| 2008 | Texas Southern | | |
| 2009 | StillmanOffensive Coordinator | | |
| 2010-11 | Montana StateRunning Backs | | |
| 2012-13 | Florida Atlantic | | |
| 2014 | Florida International | | |
| 2015-17 | FloridaWide Receivers | | |
| 2018 | ToledoRunning Backs | | |
| 2019-21 | Georgia Tech | | |
| 2022-23 | Baltimore Ravens | | |





SCOTT ELLIOTT

STRENGTH & CONDITIONING COORDINATOR

COLLEGE: EMPORIA STATE BORN: 10/3/84, LEAVENWORTH, KS EXP. (NFL/RAVENS): 5/5



SCOTT ELLIOTT is in his fifth year with the Ravens. In his current role as strength & conditioning coordinator, he oversees the strength and conditioning program that helps prepare players for the rigors of each NFL season. Before being named the strength & conditioning coordinator in February 2023, he joined the organization in 2019 as a coaching analyst - performance.

Elliott guides all speed, strength training and recovery initiatives, working closely with the team's athletic training department. His focus includes player injury prevention, recovery and energy system training in an effort to maximize performance. **2021:** Named the assistant strength and conditioning coach. **2019:** Named a coaching analyst - performance.

2011-18: (with The Summitt) Owned a full-service performance training facility in Lawrence, KS where he trained Olympic, NBA and Euro League athletes during their offseason. The 20,000 sq ft facility housed a climbing wall, state-of-the-art cardio, strength training equipment, Olympic size boxing gym and health services (supplement consultation, A.R.T.). Elliott was a strength coach for Next Level Sports Performance, a specialized program within the Summitt.


2008-10: (with Masterplan Group International Sports Agency) Served as a player rep and worked in the agency's football operations department, before transitioning to a basketball operations role.

2007-08: (with University of Colorado Boulder) Worked as the strength and conditioning coach for the Buffaloes' men's lacrosse program for one season.

COLLEGE: Graduated with cum laude honors from Emporia State (Emporia, KS) University, where he played basketball on scholarship...Earned a master of exercise science with a concentration in performance enhancement and injury prevention from Pennsylvania Western University...Prior to Emporia State, also played collegiate basketball at Barton County Community College.

PERSONAL: Attended Immaculata (Leavenworth, KS) HS, where he was a four-year letterman in basketball and earned All-State honors and League MVP as a senior... Is the co-founder of John Brown Underground, a craft cocktail speakeasy bar in Lawrence, KS...Elliott and his wife, Danielle, married in 2021 in Greenport, Long Island, N.Y. and have one son (Von).

OFFSEASON WORKOUTS







GEORGE GODSEY

COLLEGE: GEORGIA TECH BORN: 1/1/79, WINSTON-SALEM, NC EXP. (NFL/RAVENS): 13/2



GEORGE GODSEY (pronounced GOD-see) is in his 13th NFL season and his second as the Ravens' tight ends coach. Godsey has been an NFL offensive coordinator for two NFL teams — the Miami Dolphins (2021), where he was a co-Offensive Coordinator, and the Houston Texans (2015-16). During his time in the NFL, he has held assistant positions with the Dolphins (2019-20), Detroit Lions (2017-18), Texans (2014) and New England Patriots (2011-13). Prior to joining the NFL ranks, Godsey began his coaching career at the collegiate level with the University of Central Florida (2004-10).

- In 2022, the Ravens' tight end unit ranked No. 2 in the NFL in receiving yards (1,418), receptions (127) and first downs (76).
- Godsey coached a Miami tight ends unit in 2021 that finished with a league-high 122 catches, while its 1,271 receiving yards were the league's fourth most.
- In 2020, Dolphins tight ends combined to post 91 receptions for 1,061 yards and tied the team's singleseason tight end mark with 11 receiving TDs.
- Worked with QB Matthew Stafford while with Detroit in 2018, who completed 66.1% (367-of-555) of his passes for 3,777 yards and 21 TDs.
- The Texans posted three consecutive winning seasons during Godsey's tenure (2014-16) and won the AFC South in both seasons (2015-16) he was offensive coordinator.
- Coached TE Rob Gronkowski from 2012-13 after one season (2011) as an offensive assistant with New England...In 2011, helped guide the Patriots to the AFC's No. 1 seed and advance to Super Bowl XLVI, following a regular season in which the offense ranked among the league's best in several categories, including yards per game (428.0 – second), points per game (32.1 – third) and red zone efficiency (65.3% – second).

2022: (with Baltimore) Developed a tight ends unit that posted the second-most receiving yards (1,418), receptions (127) and first downs (76) in the league...TE Mark Andrews earned his third-career Pro Bowl nod, recording 73 receptions (tied for third most among NFL TEs), 847 yards (third most among NFL TEs) and 5 TDs (tied for seventh most among NFL TEs)... Rookie TE Isaiah Likely registered 3 TD (tied for most among NFL rookie TEs) while producing the most receptions (36), most TDs (3 - tied with Andrews) and second-most receiving yards (373) by a rookie TE in Ravens history.

2019-21: (with Miami) 2021: Promoted to co-offensive coordinator/tight ends...Guided a tight ends unit that finished with a league-high 122 catches, while its 1,271 receiving yards were the league's fourth most...TE Mike Gesicki enjoyed a career year, producing single-season bests in receptions (73) and receiving yards (780). 2020: Miami's tight ends combined to post 91 receptions for 1,061 yards and tied the team's single-season tight end mark with 11 receiving TDs...Gesicki led the way with 53 receptions for 703 yards (13.3 avg) and 6 TDs...His 703 yards ranked fourth among TEs in the NFL. 2019: Gesicki caught 5 TDs in the final six games of the season, tying for the second most in the NFL over that span...His 51 receptions and 570 receiving yards were both fifth among AFC tight ends.

2017-18: (with Detroit) Godsey was a defensive assistant responsible for special projects in 2017 and was promoted to quarterbacks coach in 2018. **2018:** Worked with QB Matthew Stafford, who completed 66.1% (367-of-555) of his passes for 3,777 yards and 21 TDs despite two of his top receivers — Marvin Jones Jr. and Golden Tate — combining to play in just 16 games for Detroit. **2017:** Served as a defensive assistant responsible for special projects, helping the Lions finish third in the NFL in total takeaways (32), fourth in INTs (19) and second in FRs (13).

2014-16: (with Houston) Served as quarterbacks coach in 2014 before earning a promotion to offensive coordinator in

| COACHING BACKGROUND | | | |
|---------------------|----------------------|--------------------------------------|--|
| YEARS | COLLEGE/PRO TEAM | POSITION | |
| 2004 | Central Florida | Graduate Assistant | |
| 2005-08 | Central Florida | Quarterbacks | |
| 2009-10 | Central Florida | Running Backs | |
| 2011 | New England Patriots | Offensive Assistant | |
| 2012-13 | New England Patriots | Tight Ends | |
| 2014 | Houston Texans | Quarterbacks | |
| 2015-16 | Houston Texans | Offensive Coordinator | |
| 2017 | Detroit Lions | Defensive Assistant/Special Projects | |
| 2018 | Detroit Lions | Quarterbacks | |
| 2019-20 | Miami Dolphins | Tight Ends | |
| 2021 | Miami Dolphins | Co-Offensive Coordinator/Tight Ends | |
| 2022-23 | Baltimore Ravens | Tight Ends | |



GEORGE GODSEY

2015...Houston posted three consecutive winning seasons during his tenure and won the AFC South in both seasons (2015-16) he was the offensive coordinator. **2016**: Houston won the AFC South and an AFC Wild Card game against Oakland in QB Brock Osweiler's first full season as an NFL starter...Houston finished with the league's eighth-best rushing attack (116.2 ypg). **2015**: The Texans became the first NFL team since 1950 to make the playoffs with four different starting QBs winning at least one regular season game...WR DeAndre Hopkins finished third in the NFL with 1,521 receiving yards, while his 11 receiving TDs tied for seventh. **2014**: Led a unit that featured QB Ryan Fitzpatrick, who started 12 games and posted then-single-season career highs in passer rating (95.3) and completion percentage (63.1).

2011-13: (with New England) Coached tight ends from 2012-13, after spending 2011 as an offensive assistant. 2013: Despite playing just seven games in 2013 due to injury, TE Rob Gronkowski caught 39 passes for 592 yards (15.2 avg) and 4 TDs...His 15.2 yards per catch average was third among NFL tight ends that season. 2012: Under Godsey's tutelage, Gronkowski posted 55 receptions for 790 yards and 11 TDs...

His 11 TD grabs were the most among tight ends. **2011**: Joined the NFL ranks as an offensive assistant, helping New England win the AFC and advance to Super Bowl XLVI...The Pats' offense ranked among the league's best in several categories, including yards per game (428.0 – second), points per game (32.1 – third) and red zone TD efficiency (65.3% – second).

2004-10: (with Central Florida) Served in a variety of roles with the Knights...Began his coaching career as a graduate assistant (2004) before being promoted to quarterbacks coach (2005-08) and then moving to running backs coach in 2009...Central Florida played in three bowl games and won two conference titles in Godsey's tenure.

COLLEGE: Was a standout QB at Georgia Tech from 1998-2001, finishing as the school's all-time record holder in completion percentage (63.3) and passer rating (143.6).

PERSONAL: Played one season in the Arena Football League for the Tampa Bay Storm, which won ArenaBowl XVII...A Tampa, FL, native, Godsey comes from a strong football family...His older brother, Greg, played at Air Force, and his younger brother, Gary, played at Notre Dame.

TERRIFIC TIGHT ENDS

The Ravens' stellar tight ends group includes Mark Andrews, who, in 2022, earned his third-career Pro Bowl nod, after registering the third-most receiving yards (847) and tying for the third-most receptions (73) among NFL TEs. In 2021, Andrews posted single-season franchise records in both receptions (107) and receiving yards (1,361), while adding 9 TD catches, en route to his second-career Pro Bowl nod and a first-team All-Pro honor. His 1,361 receiving yards that year also rank third most by a TE in league history and were sixth overall in the NFL during 2021.



MOST RECEIVING YARDS BY A TIGHT END (Single Season / NFL History)

| Rk. | Tight End (Year) | Rec. | Yards | Avg. | TDs |
|-----|----------------------|------|-------|------|-----|
| 1. | Travis Kelce (2020) | 105 | 1,416 | 13.5 | 11 |
| 2. | George Kittle (2018) | 88 | 1,377 | 15.6 | 5 |
| 3. | Mark Andrews (2021) | 107 | 1,361 | 12.7 | 9 |
| 4. | Travis Kelce (2022) | 110 | 1,338 | 12.2 | 12 |
| 5. | Travis Kelce (2018) | 103 | 1,336 | 13.0 | 10 |

MOST RECEIVING YARDS BY A TIGHT END (2021 Season)

| Rk. | Tight End (Team) | Rec. | Yards | Avg. | TDs |
|-----|-----------------------|------|-------|------|-----|
| 1. | Mark Andrews (Bal.) | 107 | 1,361 | 12.7 | 9 |
| 2. | Travis Kelce (KC) | 92 | 1,125 | 12.2 | 9 |
| 3. | Kyle Pitts (Atl.) | 68 | 1,026 | 15.1 | 1 |
| 4. | George Kittle (SF) | 71 | 910 | 12.8 | 6 |
| 5. | Dallas Goedert (Phi.) | 56 | 830 | 14.8 | 4 |



CHRIS HEWITT PASS GAME COORDINATOR / SECONDARY

COLLEGE: CINCINNATI BORN: 7/22/74, KINGSTON, JAMAICA EXP. (NFL/RAVENS): 15/12 (3 PLAYING, 12 COACHING)



CHRIS HEWITT enters his ninth season leading Baltimore's secondary. He joined the Rayens as an assistant special teams coach in 2012, a post he held for two years, before earning a promotion to assistant secondary coach in 2014. Hewitt has led Baltimore's secondary since the 2015 campaign, helping the team consistently earn standout defensive rankings. Prior to his Baltimore arrival. Hewitt spent time coaching at the collegiate level, including one year (2003) as Notre Dame's assistant strength and conditioning coach and an eight-year stint (2004-11) at Rutgers.

- With Hewitt at the helm of the secondary (since 2015), Baltimore's defense has ranked at or near the top of the NFL in several categories, including points allowed per game (second – 20.0), yards allowed per game (first – 324.7) and third-down conversion percentage (second - 35.9)...The secondary has also contributed to the NFL's sixth-ranked opponent completion percentage (62.3) and sixth-best opponent passer rating (86.7).
- · Hewitt has coached several Pro Bowl DBs since 2015, when he started leading Baltimore's group, including Marlon Humphrey (2019-20 & 2022), Marcus Peters (2019), Earl Thomas III (2019) and Eric Weddle (2016-18).
- Baltimore boasted a Top 5 defense in multiple categories in 2022, including the NFL's No. 3 unit in points allowed per game (18.5)...The Ravens were also third in defensive red zone TD percentage (46.4) and finished fourth on third down (34.9%)...Baltimore tied (Tampa Bay) for the NFL's ninth-fewest vards allowed per game (324.3). while permitting the second-fewest total TDs (32, tied with Buf. & Cin.) and fewest scores of 20-plus yards (5, tied with Cin.).
- In 2020, the Ravens earned their third-straight playoff berth with the help of Hewitt's sixth-ranked pass defense (221.0 ypg)...Baltimore allowed the NFL's second-fewest points per game (18.9), seventh-fewest yards per game (329.8), owned the second-ranked third-down defense (34.0%) and produced a league-high 25 FFs.

- In 2019, Baltimore achieved a franchise-best 14-2 record and earned its second-straight AFC North title...The defense allowed the NFL's third-fewest points per game (17.6), ranked fourth in yards per game (300.6), was No. 6 vs. the pass (207.2 ypg) and recorded the NFL's secondbest defensive passer rating (77.5).
- In 2018, the Ravens were the top-overall defense, allowing an NFL-best 292.9 yards per game...Against the pass. Baltimore ranked fifth, allowing 210.0 yards per game, while its 80.6 defensive passer rating stood second...Baltimore also permitted the league's secondfewest points per game (17.9) and finished third in thirddown defense (34.1).

2012-22: (with Baltimore) 2022: Helped guide the NFL's No. 3 unit in points allowed per game (18.5) and defensive red zone TD percentage (46.4)...Baltimore also finished fourth on third down (34.9%) and tied (TB) for the NFL's ninth-fewest vards allowed per game (324.3)...The defense permitted the NFL's second-fewest total TDs (32, tied with Buf. & Cin.) and fewest scores of 20-plus yards (5, tied with Cin.)...CB Marlon Humphrey made his third-career Pro Bowl after finishing as one of two DBs (L'Jarius Sneed) to record at least 3 INTs and 3 sacks...S Kyle Hamilton earned PFWA All-Rookie honors after joining L'Jarius Sneed and Derwin James as one of three DBs to post at least 5 QBHs and 5 PD. 2021: Coached a secondary that contributed to the Ravens' No. 3 third-down defense (34.8%)...Helped guide rookie DB Brandon Stephens, who saw action in all 17 contests (11 starts) and posted the most tackles (74) by a Ravens' rookie defensive back since S Matt Elam in 2013 (76)...Stephens' 74 tackles stand as the third most by a rookie defensive back in Ravens franchise history, trailing only Elam in 2013 and S Ed Reed in 2012 (80). **2020:** The Ravens earned their third-straight playoff berth with the help of Hewitt's sixth-ranked pass defense (221.0) ypg)...Baltimore allowed the NFL's second-fewest points per game (18.9), seventh fewest yards per game (329.8) per game, owned the second-ranked third-down defense (34.0%) and produced a league-high 25 FFs...Humphrey made his second-straight Pro Bowl after leading the NFL with a

COACHING BACKGROUND

| YEARS | COLLEGE/PRO TEAM | POSITION |
|---------|------------------|--|
| 2003 | Notre Dame | .Strength and Conditioning Assistant |
| 2004 | Rutgers | .Graduate Assistant |
| 2005-07 | Rutgers | .Director of Speed and Skill Development |
| 2008-09 | Rutgers | .Cornerbacks |
| 2010-11 | Rutgers | .Running Backs |
| 2012-13 | Baltimore Ravens | .Assistant Special Teams |
| 2014 | Baltimore Ravens | .Assistant Secondary |
| 2015-19 | Baltimore Ravens | .Defensive Backs |
| 2020 | Baltimore Ravens | .Pass Defense Coordinator |
| 2021-23 | Baltimore Ravens | .Pass Game Coordinator/Secondary |
| | | |



CHRIS HEWITT

Ravens' single-season record 8 FFs and tallying a team-high 11 PD...CB Marcus Peters tied (two players) to produce the NFL's third-most takeaways (4 INTs & 2 FRs)...S Chuck Clark tallied 96 tackles, 2 FFs, 3 FRs, 1.5 sacks 1 INT and 1 D-TD. 2019: Baltimore achieved a franchise-best 14-2 record and earned its second-straight AFC North title...The defense allowed the NFL's third-fewest points per game (17.6), ranked fourth in yards per game (300.6), was No. 6 vs. the pass (207.2) ypg) and recorded the NFL's second-best defensive passer rating (77.5)...Scored 6 defensive TDs in 2019, including 5 by defensive backs, tied (with '06 and '08) for the second most in franchise history (2004 - 7) and also tied (TB) for the most in the NFL...Three members of the secondary earned Pro Bowl honors: CB Marlon Humphrey (first), CB Marcus Peters (third) and S Earl Thomas III (seventh). 2018: Ravens defense ranked No. 1 (292.9 ypg)...Baltimore, the AFC North division champions, also permitted the league's second-fewest points per game (17.9), just behind Chicago (17.7)...Pass defense ranked fifth, allowing 210.0 yards per game, while the team's 80.6 defensive passer rating was second in the NFL and its 34.1% third-down conversion percentage ranked third...S Eric Weddle was voted to his third-consecutive Pro Bowl. 2017: The Ravens' pass defense finished 10th (213.8) ypg), and Baltimore led the NFL in INTs (22) for the secondstraight year...The Ravens ranked No. 1 with a +17 turnover differential...Baltimore also produced the second-most defensive touchdowns (5, tied, Det. & Phi.) and recorded 3 shutouts on the season, the most by a team since 2003 (NE)...S Eric Weddle tallied a team-high 6 INTs en route to earning his second-straight (fifth overall) Pro Bowl selection. 2016: The Ravens' defense ranked seventh overall (322.1 ypg), making Baltimore one of three teams (Den. & Sea.) to finish ranked in the NFL's Top 10 in each season from 2014-16...Baltimore's ninth-ranked pass defense (232.8 ypg) tied (KC & SD) to produce the NFL's most INTs (18)...S Eric Weddle earned Pro Bowl honors, registering a team-high 4 INTs (tied with LB C.J. Mosley) and career-high 13 PD. 2015: Baltimore's eighth-ranked defense (337.4 ypg) allowed a league-best 183.3 passing yards per game in the season's second half and helped permit the NFL's second-fewest total net yards (291.1 ypg) during that span (final eight games). **2014**: Even while battling injuries throughout the season (six DBs were placed on Injured Reserve), the Ravens' secondary helped Baltimore's "D" allow the NFL's sixth-fewest points (18.9) ppg) and eighth-fewest yards per game (336.9). **2013**: WR/RS Tandon Doss led the NFL in punt return average (15.6)...The Ravens were second in kickoff return average (26.4) and third in punt return average (14.2), posting an NFL-high 12 punt returns of 20-plus yards. 2012: Pro Bowl RS Jacoby Jones led the NFL in KOR average (30.7) and posted a league-best 2 KOR-TDs...Jones tied a league-record with 3 kick return TDs (108- and 105-yard KORs and 63-yard PR) and set a Super Bowl record with 290 combined yards, including an NFLpostseason-record 108-yard KOR-TD.

2004-11: (with Rutgers) 2010-11: Was the Scarlet Knights' RBs coach and mentored RB Jawan Jamison, who joined Ray Rice in becoming just the third freshman in Rutgers history

to rush for 200 yards in a game. **2008-09**: Rutgers ranked second in the Big East in pass defense in 2008 (191.3 ypg) and 2009 (204.5 ypg). **2005-07**: Was director of speed and skill development...Aided by Hewitt's training, Rice set all-time school rushing records with 910 attempts for 4,926 yards, 49 TDs and a 90-yard long gain...Rice became the first player in Rutgers history to rush for 1,000-plus yards in three seasons (2005-07). **2004**: Joined Rutgers' staff as a graduate assistant.

2003: (with Notre Dame) Served as the assistant strength and conditioning coach.

NFL PLAYER: (1997-99 with New Orleans) Signed with the Saints as a rookie free agent in 1997 and played in 39 games (four starts)...Played defensive back, serving primarily on special teams...Totaled 29 tackles (22 solo) from scrimmage, 3 sacks, 1 PD, 1 FF and 1 FR...Recorded 7 special teams tackles (6 solo) for the Saints' kickoff coverage team that ranked fifth in the NFL in average opponent starting field position (23.8-yard line) in 1998...Was named the NFC Special Teams Player of the Week in Week 12 vs. Seattle (11/16/97) after blocking a punt that led to a crucial field goal.

COLLEGE: Was a four-year letterman at Cincinnati and a two-time All-Conference USA selection (1995-96) as a DB... Played for John Harbaugh, who was the Bearcats' special teams, TEs, OLBs and RBs coach (1989-94) and assistant head coach (1995-96), and longtime Ravens special teams coordinator Jerry Rosburg, who was the team's LBs, special teams and secondary coach (1992-95)...Totaled 80 tackles and 2 INTs in his senior season...Earned a bachelor's degree in criminal justice.

PERSONAL: Participated in the NFL's Minority Coaching Fellowship Program, completing training camp stints with the Ravens (2006 & 2008), Eagles (2005) and Browns (2001)... Played football, basketball and track at Dwight Morrow (Englewood, NJ) HS...Was born in Kingston, Jamaica before moving to New Jersey when he was 5 years old...Chris and his wife, Tanisha, have three daughters (Azia, Briana and Christina) and a son (Christopher, Jr.).

RAVENS RANKINGS UNDER CHRIS HEWITT

With Chris Hewitt at the helm of the secondary (since 2015), Baltimore's defense has ranked at or near the top of the NFL in several categories.

| 1 | 2 | 2 |
|---------------|-----------------------|-------------|
| YARDS ALLOWED | POINTS ALLOWED | THIRD-DOWN |
| PER GAME | PER GAME | DEFENSE |
| 324.7 | 20.0 | 35.9 |
| 4 | 6 | 6 |
| OPP. PASS YDS | OPP. COMPLETION | OPP. PASSER |
| PER ATTEMPT | PERCENTAGE | RATING |
| 6.9 | 62.3 | 86.7 |



GREG LEWIS WIDE RECEIVERS COACH

COLLEGE: ILLINOIS BORN: 2/12/80, CHICAGO, IL EXP. (NFL/RAVENS): 17/1 (8 PLAYING, 9 COACHING)



GREG LEWIS enters his ninth season as an NFL coach, most recently working with the Chiefs' running backs (2021-22) and wide receivers (2017-20). His professional coaching career also includes stops as wide receivers coach in Philadelphia (2016) and as an offensive assistant in New Orleans (2015). Prior to coaching in the pros, Lewis spent three seasons coaching wide receivers at the University of Pittsburgh (2014), San Jose State (2013) and the University of San Diego (2012). He enjoyed an eight-year NFL playing career (2003-10) with Philadelphia (2003-08) and Minnesota (2009-10).

- In Kansas City (2017-22), Lewis assisted on offenses that helped the organization win six straight AFC West titles (2017-22), three conference championships (2019-20 & 2022) and two Super Bowls (2019 & 2022).
- From 2017-20, Lewis guided a Chiefs' wide receivers corps that averaged the third-most yards per reception (14.0) and posted the fourth-most receiving TDs (83) and fifth-most yards after catch (4,200).
- Coached WR Tyreek Hill from 2017-20, who, during that span, posted the NFL's fifth-most receiving yards (4,798) and second-most receiving TDs (41), en route to four consecutive Pro Bowls (2017-20) and two first-team All-Pro honors (2016 & 2018).
- In 2020, Lewis coached WR Tyreek Hill to an All-Pro and Pro Bowl level that saw him tie the Chiefs' singleseason record for receiving TDs (15), while tallying the NFL's eighth-most receiving yards (1,276).

2017-22: (with Kansas City) 2022: Kansas City's rushing attack tied (Chi. & Min.) for the NFL's seventh-most rushing TDs (18) and posted the league's eighth-highest yards-percarry average (4.7)...Guided the development of RB Isiah Pacheco, who finished fourth in rushing yards (830) and second in rushing TDs (5) among rookies...Chiefs notched 158 rushing yards and 1 TD on 26 carries (6.1 avg.) in their 38-35 Super Bowl LVII victory over the Eagles. 2021: Guided a rushing attack that posted the NFL's No. 7 yards-per-carry average (4.5), which also converted third-down rushes into first downs at the NFL's second-highest clip (69.8%)...RB Darrel Williams posted a season of career highs, including 588 rushing yards and 6 rushing TDs, as well as 452 receiving

yards and 2 receiving TDs...RB Clyde Edwards-Helaire recorded 517 rushing yards and 4 rushing TDs, while adding 19 catches for 129 yards and 2 receiving TDs...Edwards-Helaire and Williams formed one of three NFL tandems (also Denver's Melvin Gordon and Javonte Williams & Green Bay's A.J. Dillon and Aaron Jones) to each produce at least 500 rushing yards, 4 rushing TDs and multiple TD grabs. 2020: Lewis' receivers contributed to an offense that boasted the NFL's most receiving yards (5,005) and yards after the catch (2,461), while recording the third-most (tied, Buf. & Sea.) TD grabs (40)...Coached WR Tyreek Hill to an All-Pro and Pro Bowl level that saw him tie the Chiefs' singleseason record for receiving TDs (15), while tallying the NFL's eighth-most receiving yards (1,276)...The Chiefs finished as AFC Champions for the second-straight year. 2019: Kansas City's WRs posted a 14.9 yards-per-reception average (sixth), 1,046 yards after the catch (third) and 21 receiving TDs (third)...Mentored rookie WR Mecole Hardman, who ranked No. 1 in the NFL in yards per reception (20.7, min. 20 receptions)...KC defeated San Francisco, 31-20, in Super Bowl LIV. 2018: Chiefs wideouts recorded the NFL's thirdhighest yards-per-reception average (14.4) and secondmost TD grabs (25) for the league's highest-scoring (35.3 ppg) and best total offense (425.6 ypg)...Coached third-year Hill to a single-season franchise-record 1,479 receiving yards with 12 TDs, which both ranked fourth in the NFL. **2017**: Kansas City's WRs averaged 13.8 yards per reception (sixth) and a league-high 5.8 yards after the catch for the NFL's fifth-best total offense (375.4 ypg).

2016: (with Philadelphia) Led a group of Eagles' wideouts that produced 1,839 receiving yards and 8 TDs on 170 receptions.

2015: (with New Orleans) In his first full-time pro coaching gig, assisted on an offense that put together an NFL-high 460 receptions and 5,205 receiving yards, including the league's second-most yards after catch (2,538)...New Orleans WRs hauled in 66.1% of targets, ranking No. 2 in the NFL...WR Brandin Cooks posted 84 receptions for 1,138 yards and a career-high 9 TDs, while former Raven WR Willie Snead IV notched a career-high 72 receptions for 895 yards and 4 TDs.

| YEARS | COLLEGE/PRO TEAM | | |
|---------|---------------------|---------------------|--|
| 2012 | San Diego | Wide Receivers | |
| 2013 | San Jose State | Wide Receivers | |
| 2014 | Pittsburgh | Wide Receivers | |
| 2015 | New Orleans Saints | Offensive Assistant | |
| 2016 | Philadelphia Eagles | Wide Receivers | |
| 2017-20 | Kansas City Chiefs | | |
| 2021-22 | Kansas City Chiefs | | |
| 2023 | Baltimore Ravens | • | |



GREG LEWIS

2014: (with University of Pittsburgh) Tutored WR Tyler Boyd, who ranked second in the Atlantic Coast Conference with 1,261 yards, earning a first-team All-ACC honors...Boyd left the Panthers as the school's all-time leader in receptions (254) and receiving yards (3,361) before being selected by the Cincinnati Bengals in the second round (55th overall) of the 2016 NFL Draft.

2013: (with San Jose State) WR Chandler Jones was a first-team All-Mountain West selection after posting 79 receptions for 1,356 yards (17.2 avg.) and a single-season school-record 15 TDs...WR Tyler Winston finished with 58 receptions for 858 yards and 5 TDs, including an FBS freshman-high four 100-yard receiving games, en route to being named Mountain West Freshman of the Year.

2012: (with University of San Diego) San Diego's Lewis-led group of wideouts totaled 2,287 yards, 182 receptions (12.6 avg.) and 21 TDs...The Toreros finished 8-3 overall, including 7-1 in the Pioneer Football League, winning their second-consecutive league championship.

NFL Player: (2003-10) Enjoyed an eight-year NFL playing career with the Philadelphia Eagles (2003-08) and Minnesota Vikings (2009-10)...In 116 career games (29 starts), totaled 152 receptions for 1,992 yards (13.1 avg.) and 8 TDs...His time with the Eagles was highlighted by a 30-yard fourth quarter TD reception in Super Bowl XXXIX...Most notable achievement in Minnesota came in his first game with the

Vikings (9/27/09), making a 32-yard tightrope catch in the back of the end zone with two seconds left to lift Minnesota past the San Francisco 49ers, 27-24...The catch went on to earn Lewis a share of the ESPY Award for "Best Play" with then-Vikings QB Brett Favre.

COLLEGE: Appeared in 44 games over four years (1999-2002) as a standout walk-on for the University of Illinois, tallying 103 receptions for 1,456 yards (14.1 avg.) and 12 TDs...As a junior in 2001, helped the Fighting Illini to a 12-2 record, the Big Ten championship and a berth in the Sugar Bowl...Earned his degree in speech communications from Illinois in 2002.

PERSONAL: Was a Philadelphia Eagles Bill Walsh Minority Coaching Fellow during training camp and preseason in 2012...The Chicago native prepped at Rich South (Richton Park, IL) HS, where his No. 8 jersey was retired in 2004...He and his wife, Tamika, have four children.

"Greg has contributed to championship-level offenses and is a proven and creative game-planner. His vast experience as a coach and a player will be a significant asset to our wide receivers room. A leader and effective instructor of the craft, Greg has a proven track record of developing talent and maximizing his units' production."

Head Coach John Harbaugh

BALTIMORE'S 2023 WIDEOUT OUTLOOK



Baltimore's 2023 first-round selection (22nd overall) **WR Zay Flowers** played in 48 games (37 starts) during his four-year career at Boston College (2019-22), recording 200 receptions for 3,056 yards (15.3 avg.) and 29 TDs. He finished his collegiate career as BC's all-time leader in receptions (200), receiving yards (3,056) and receiving TDs (29).



The Ravens signed Super Bowl Champion (2021), three-time Pro Bowler (2014-16) and two-time *AP* second-team All-Pro (2015-16) **WR Odell Beckham Jr.** on April 9, 2023. Beckham Jr. has appeared in 96 career games (91 starts), recording 531 catches for 7,367 yards (13.9 avg.) and 56 TDs. He owns five 1,000-yard seasons (2014-16 & 2018-19).



WR Devin Duvernay saw action in 14 games (13 starts) in 2022, producing career highs in all major receiving categories, including receptions (37), yards (407) and TDs (3), while adding 12 carries for 84 yards and 1 TD. Duvernay and RB Nyheim Hines finished as the only NFL players with a rushing TD, receiving TD and special teams TD.



WR Rashod Bateman, Baltimore's 2021 first-round (27th overall) draft selection, saw action in six games (five starts) in 2022 before being placed on Injured Reserve (11/7) with a foot injury that sidelined him for the remainder of the season. He registered a 55-yard TD grab and career-long 75-yard TD grab prior to his Week 8 injury.



TEE MARTIN QUARTERBACKS COACH

COLLEGE: TENNESSEE Born: 7/25/78, Mobile, Al Exp. (NFL/Ravens): 6/3 (3 Playing, 3 Coaching)



TEE MARTIN is in his third season with Baltimore and first as the Ravens' quarterbacks coach, following two years (2021-22) guiding wide receivers. He joined the Ravens after 15 seasons coaching primarily in the collegiate ranks, including at his alma mater, the University of Tennessee (2019-20), where he tutored wide receivers and also served as passing game coordinator and assistant head coach. As a standout quarterback and two-year starter at Tennessee (1998-99), Martin led the Vols to a 22-3 record and a victory in the first-ever BCS National Championship (1998).

- Throughout his career, Martin has helped mentor and develop a number of successful NFL wide receivers, including Nelson Agholor, Marquise Brown, Devin Duvernay, Randall Cobb, Demarcus Robinson, JuJu Smith-Schuster and Robert Woods.
- Named 247Sports' National Recruiter of the Year in 2016 as a member of the USC Trojans' staff.
- Was a semifinalist for the Broyles Award, which annually honors the best assistant coach in college football, during the 2017 season at USC.

2021-22: (with Baltimore) 2022: Helped guide WR Devin Duvernay to career highs in receptions (37), receiving yards (407) and TDs (3). 2021: WR Marquise Brown (1,008), alongside TE Mark Andrews (1,361), became the second Ravens tandem to eclipse 1,000 receiving yards in a season, joining WRs Michael Jackson (1,201) and Derrick Alexander (1,099) in 1996.

2019-20: (with University of Tennessee) 2020: Mentored WRs in the COVID-19-shortened season. 2019: Helped spark increased production in total offense, passing yards, rushing yards, scoring and third-down conversions.

2012-18: (with USC) Guided WRs JuJu Smith-Schuster (2014-16) and Nelson Agholor (2012-14). 2017: Helped lead USC to a No. 13 NCAA ranking, Pac-12 Championship and Cotton Bowl berth...Was a semifinalist for the Broyles Award, which

CUVCHING BYCKGBUIND

2023

annually honors the best assistant coach in college football. **2016**: Helped lead the Trojans to a Rose Bowl victory over Penn State...Named *247Sports*' National Recruiter of the Year. **2014**: Agholor led the team with 104 receptions for 1,313 yards and 12 TDs, before becoming a 2015 first-round pick by the Eagles. **2012**: Tutored future NFL WR Robert Woods.

2010-11: (with Kentucky) **2010**: Mentored Pro Bowl WR Randall Cobb, who was a first-team All-American as a junior before being drafted in the second round by the Packers.

2009: (with New Mexico) QBs coach for one season.

2007-08: (with two high schools) **2008:** Was the offensive coordinator/QBs coach for North Atlanta HS. **2007:** Served as North Cobb HS's passing game coordinator/QBs coach.

2006: (with Morehouse College) Entered the coaching ranks as Morehouse's passing game coordinator.

PRO PLAYER: (2000-03) Played three seasons in the NFL, two with Pittsburgh (2000-01), who selected him in the fifth round of the 2000 Draft, and one with the Raiders (2003)...Spent one training camp (2002) with the Eagles...Also played in the Canadian Football League with Winnipeg (2004-05) and one season (2002) with the Rhein Fire of the NFL Europe League.

COLLEGE: Started for two years at quarterback for the University of Tennessee after serving as Peyton Manning's backup during his freshman and sophomore seasons...Ended his career 22-3 as the starter...Led the Vols to a victory in the first-ever BCS National Championship (1998)...Earned All-SEC honors in 1999, while leading Tennessee to a 9-3 record and a second-consecutive Fiesta Bowl appearance...Earned a bachelor's degree in sport management from Tennessee.

PERSONAL: Martin attended Williamson (Mobile, AL) HS... He and his wife, Toya, are the parents of Kaden (19), Cannon (11) and twins A'Yadra and Amari (23)...Kaden plays baseball at Miami (FL)...Amari, who played WR at Clemson, was selected by the Packers in the third round of the 2021 NFL Draft...Toya is a recording artist.

| CUACHING DA | บทบบทบ | |
|-------------|---------------------|--|
| YEARS | COLLEGE/PRO TEAM | POSITION |
| 2006 | Morehouse College | .Passing Game Coordinator |
| 2007 | North Cobb HS | .Passing Game Coordinator/QBs |
| 2008 | North Atlanta HS | .Offensive Coordinator/QBs |
| 2009 | New Mexico | .Quarterbacks |
| 2010 | Kentucky | .Wide Receivers |
| 2011 | Kentucky | .Passing Game Coordinator/WRs |
| 2012-13 | Southern California | .Wide Receivers |
| 2014-15 | Southern California | .Passing Game Coordinator/WRs |
| 2016-18 | Southern California | .Offensive Coordinator/WRs |
| 2019-20 | Tennessee | .Asst. Head Coach/Passing Game Coor./WRs |
| 2021-22 | Baltimore Ravens | .Wide Receivers |





ZACH ORR INSIDE LINEBACKERS COACH

COLLEGE: NORTH TEXAS BORN: 9/9/92, DESOTO, TX EXP. (NFL/RAVENS): 10/9 (3 PLAYING, 7 COACHING)



ZACH ORR is in his second season as the Ravens' inside linebackers coach. Prior to rejoining Baltimore, Orr spent one season (2021) as the Jacksonville Jaguars' outside linebackers coach. He has served in various roles on Baltimore's coaching staff since he transitioned to coaching in 2016 following his retirement from the NFL due to a congenital neck/spine condition. Orr was originally signed as a rookie free agent ILB by the Ravens in 2014.

- In 2022, Ravens ILBs Patrick Queen and Roquan Smith were one of only two sets of LB teammates to record at least 60 tackles, 1 sack and 1 INT after Week 9 when Smith was aquired by Baltimore (Houston – Christian Kirksey & Christian Harris). Queen registered a careerand team-high 117 tackles along with career highs in sacks (5) QBHs (14), INTs (2) and PD (6).
- Under Orr's tutelage, Jaguars OLB Josh Allen became the NFL's only player in 2021 to register a FR, INT and sack in the same game, earning AFC Defensive Player of the Week honors (Week 9 vs. Bills).
- In 2020, the Ravens allowed the NFL's second-fewest points per game (18.9) and produced the No. 2 third-down defense (34.0%), also registering a league-high 25 FFs.
- The 2019 Ravens allowed the NFL's third-fewest points (17.6) and fourth-fewest net yards (300.6) per game...
 The Ravens notched the league's fifth-ranked run "D" (93.4 ypg) and were sixth against the pass (207.2 ypg).
- The Ravens were the NFL's No. 1-ranked defense in 2018, allowing an NFL-low 292.9 yards per game as well as the league's second-fewest points per game (17.9).
- Orr worked with a Ravens' defensive unit that led the league in both takeaways (34) and INTs (22) in 2017.

2022: (with Baltimore) 2022: The Ravens' inside linebackers unit helped Baltimore's "D" rank in the Top 5 in multiple categories, including No. 3 in points allowed per game (18.5) ...ILB Roquan Smith, acquired midseason by the Ravens, registered 86 tackles, 2 sacks, 1 INT and 3 PD in nine games for Baltimore en route to his first Pro Bowl and first-team All-Pro honors...ILB Patrick Queen set career highs in tackles (117), sacks (5) QBHs (14), INTs (2) and PD (6).

2021: (with Jacksonville) **2021:** The Jaguars finished in the AFC's Top 10 in total defense (353.1 ypg) and pass defense (227.9 ypg), while also producing the fourth-most QBHs (81) in franchise history...OLB Josh Allen registered 71 tackles, a team-high 7.5 sacks and career-high 12 TFL.

2017-20: (with Baltimore) 2020: Baltimore was among the NFL's Top 10 defensive units, ranking seventh in total defense (329.8 ypg). 2019: Named coaching analyst...Ravens produced a franchise-best 14-2 record, winning a second-straight AFC North title...OLB Matthew Judon led the team with a thencareer-high 9.5 sacks, earning his first trip to the Pro Bowl. 2018: Ravens were the NFL's No. 1 defensive unit (292.9 ypg) and among the best in several other key defensive categories: third in third-down defense (34.1), fourth in rushing yards allowed (82.9 ypg) and fifth in passing yards permitted (210.0 ypg). 2017: Helped coach a defensive unit that featured OLB Terrell Suggs, who earned his seventh Pro Bowl nod and led the team with 11 sacks...Named coaching and personnel assistant.

NFL PLAYER: (2014-16) Originally signed with the Ravens in 2014 as an undrafted rookie free agent from North Texas... Orr played in 46 career games (2014-16), posting 163 tackles, 1 sack, 8 TFL, 6 PD, 3 INTs, 1 FF and 2 FRs...In 2016, appeared in 15 games (all starts), tallying career highs in tackles (133), TFL (6), PD (5), INTs (3), FRs (2) and FFs (1), en route to earning *AP* second-team All-Pro honors.

COLLEGE: Graduated from the University of North Texas where he played in 46 career games, posting 365 tackles (then-third most in school history), 5 sacks, 25 TFL, 3 INTs, 4 FFs and 9 FRs during his four-year career (2010-13)...Received first- (2013) and second-team (2012) All-Conference USA accolades... Graduated with a degree in kinesiology in 2013.

PERSONAL: Attended DeSoto (TX) HS, where he recorded over 100 tackles in eight games during an injury-limited senior season...Posted 157 tackles, 24 TFL, 11 sacks, 1 INT and 3 FRs as a junior in 2008...His father, Terry Orr, was a tight end for the now-Washington Commanders from 1986-93, while his younger brother, Chris, is a former NFL linebacker who currently plays for the New Jersey Generals of the USFL... His older brother, Terrance, is the offensive coordinator at Hebron (Carrollton, TX) HS, and his younger brother, Nick, played college football at TCU from 2014-17.

| COACHING BACKGROUND | | |
|---------------------|----------------------|----------------------------------|
| YEARS | COLLEGE/PRO TEAM | POSITION |
| 2017-18 | Baltimore Ravens | Coaching and Personnel Assistant |
| 2019-20 | Baltimore Ravens | Coaching Analyst |
| 2021 | Jacksonville Jaguars | Outside Linebackers |
| 2022-23 | Baltimore Ravens | Inside Linebackers |





CHUCK SMITH OUTSIDE LINEBACKERS COACH

COLLEGE: TENNESSEE BORN: 12/21/69, ATHENS, GA EXP. (NFL/RAVENS): 11/1 (9 PLAYING, 2 COACHING)



CHUCK SMITH was hired as the Ravens' outside linebackers coach in 2023. He brings extensive and diverse experiences as a dominant pass rusher in his playing days (1992-2000), a defensive assistant at the collegiate and pro level and as a private pass rush trainer. He has regularly worked with draft eligible prospects and as a training camp consultant for several NFL teams, including the Ravens in 2008. Smith also served as the New York Jets' pass rush specialist in 2009, the University of Tennessee's defensive line coach in 2010 and a Cincinnati Bengals' Bill Walsh Coaching Fellow during their 2015 training camp.

- Has 20 years of experience developing and operating a pass rush training program that has been utilized by many professional and collegiate players and coaches.
- Directed field drills and hosted film sessions at OLB Von Miller's annual Pass Rush Summit...The summit's 2022 attendees included DT Calais Campbell, DE Maxx Crosby, DE Dee Ford, OLB Justin Houston, DE Chandler Jones, DE Cameron Jordan and DE George Karlaftis.
- Has trained Pro Bowl and All-Pro players, including DT Aaron Donald, DE Carlos Dunlap, DT Albert Haynesworth, DE Robert Mathis and DE Osi Umenyiora.
- Served as a pass rush specialist for a 2009 Jets' defense that ranked No. 1 in several categories, including yards allowed per game (252.3), points allowed per game (14.8), first downs allowed per game (14.8) and opponent third-down conversion percentage (31.5%).

2010: (with University of Tennessee) Coached the defensive line at his alma mater...Tennessee's defense permitted 25.1 points per game and 382.2 yards per game...DT Malik Jackson recorded 48 tackles (29 solo), 5 sacks and a teamhigh 11 TFL, earning *AP* second-team All-SEC honors.

2009: (with New York Jets) Served as a pass rush specialist with a Jets team that reached the AFC Championship game...The Jets' defense ranked No. 1 in several categories, including yards allowed per game (252.3), points allowed per game (14.8) and opponent third-down conversion percentage (31.5%).

NFL Player: (1992-2000) Became a second-round draft pick (51st overall) of the Atlanta Falcons in 1992...Spent eight years (1992-99) with Atlanta and one year (2000) with the Carolina Panthers, helping the Falcons reach Super Bowl XXXIII in 1998...Appearing in 125 games (89 starts), tallied 322 tackles, 58.5 sacks, 20 FFs, 12 FRs, 3 INTs and 2 defensive TDs (1 INT and 1 FR)...The three-time NFC Defensive Player of the Week and 1997 second-team All-Pro once produced a five-sack game and currently ranks third on the Falcons' all-time sacks chart.

COLLEGE: Played collegiately at Tennessee (1990-91), where his team won the 1990 SEC Championship and defeated Virginia in the Sugar Bowl...Was named a unanimous 1991 All-Conference performer after leading the SEC in sacks as a senior for the Fiesta Bowl-bound Volunteers...Was also named MVP of the Senior Bowl following that season... Played two years (1988-89) of junior college football at Northeastern Oklahoma A&M prior to earning a scholarship at Tennessee.

PERSONAL: Was a Cincinnati Bengals' Bill Walsh Coaching Fellow during the 2015 training camp...Nicknamed "Dr Rush"... Was taken under the wing of Hall of Famer and Tennessee alum Reggie White, who often worked out at Tennessee's facilities during the offseason...Following his playing days, took internships at Atlanta radio stations and worked on CNN's "Nancy Grace" show before hosting several shows on Atlanta-based radio stations...Has been active in the community, serving on the executive board of the Boy Scouts of America, the advisory board of the Gwinnett County (GA) School system, the Gwinnett Medical Center Concussion advisory board and the athletic board at the University of Tennessee...The Georgia native prepped at Athens' Clarke Central HS...Smith has two sons, Chuck IV and Maddox, and one daughter, Giovani...Chuck IV is a DE at Wofford College, while Maddox is a WR commit for Gardner-Webb University.

| COACHING BACKGROUND | | | |
|---------------------|------------------|----------------------|--|
| YEARS | COLLEGE/PRO TEAM | POSITION | |
| 2009 | Tennessee | Defensive Line | |
| 2010 | New York Jets | Pass Rush Specialist | |
| 2023 | Baltimore Ravens | | |

"Chuck is a proven and highly-respected pass rush coach who many pro and collegiate players have sought guidance from. He brings unique insight, experience and passion to the Ravens, and we're confident that he'll have a great impact on our outside linebackers group."

- Head Coach John Harbaugh





WILLIE TAGGART RUNNING BACKS COACH

COLLEGE: WESTERN KENTUCKY Born: 8/27/76, Bradenton, Fl Exp. (NFL/RAVENS): 1/1



WILLIE TAGGART is a 24-year coaching veteran at the collegiate level and now enters his first NFL season as the Ravens' running backs coach. Prior to his 2023 Baltimore arrival, Taggart held head coach titles at five Division I programs (Florida Atlantic – 2020-22; Florida State – 2018-19; Oregon – 2017; South Florida – 2013-16; Western Kentucky – 2010-12). He also previously served as Stanford's running backs coach (2007-09) and in various offensive roles for his alma mater, Western Kentucky (1999-2006).

- As a head coach, Taggart guided Florida Atlantic to the 2020 Montgomery Bowl and South Florida to the 2015 Miami Beach Bowl.
- In 2016, Taggart led a 10-2 South Florida team that finished the season ranked (No. 19) for the first time in school history.

2020-22: (with Florida Atlantic) Finished his Florida Atlantic tenure with a 15-18 overall record. **2020:** Was undefeated (4-0) at home, 4-2 in Conference USA play and 5-4 overall, earning a Montgomery Bowl berth.

2018-19: (with Florida State) Tallied a 9-12 record over two seasons leading Florida State's program.

2017: (with Oregon) Led Oregon to a 7-5 record.

2013-16: (with South Florida) Amassed a 24-25 overall record at the helm of South Florida's program. 2016: Led the Bulls to a 10-2 record and No. 19 final ranking, marking the second time in program history UCF was ranked at the end of the regular season...Taggart's offense averaged 43.6 points per game, marking the country's fourth-best figure, while his team's 291.8 rushing yards per game ranked fifth in the nation...His offense broke 33 USF program records, including scoring, total TDs, total yards, rushing yards, yards per play, yards per rush and points per game...Coached the American Athletic Conference Offensive Player of the Year (QB Quinton Flowers) and a program-record 10 All-Conference selections. 2015: Finished 8-5 in the regular season, earning an invitation to the Miami Beach Bowl.

2010-12: (with Western Kentucky) Returned to his alma mater, posting a 16-20 record as the Hilltoppers' head coach. 2012: Guided Western Kentucky to a bowl-eligible 7-5 record. 2011: Led WKU to victories in seven of its last eight games, finishing with a 7-5 overall record. 2010: Broke WKU's 26-game losing streak with a victory in his first season.

2007-09: (with Stanford) Served under head coach Jim Harbaugh as Stanford's running backs coach. 2009: Helped tutor Doak Walker Award winner, Jim Brown Trophy recipient, Pac-10 Offensive Player of the Year, consensus first-team All-American and Heisman runner-up Toby Gerhart...Gerhart led all RBs in the nation in rushing yards (1,871), rushing TDs (28) and points scored (172), while setting several Pac-10 and school records. 2008: Gerhart averaged 5.4 yards per carry, notching 15 rushing TDs and a then-school record 1,136 rushing yards.

1999-2006: (with Western Kentucky) Held various titles as an offensive assistant at his alma mater. **2002:** Helped direct an offense that posted a school-record 432 points, 5,749 total yards and 263 first downs, culminating in a NCAA Division I-AA National Championship.

COLLEGE: Was recruited by Jim Harbaugh to play for Jim's father, Jack, at Western Kentucky...Started at QB all four years (1995-98), setting many school records...Left the university holding the NCAA Division I record for rushing yards by a QB (3,997)...Two-time (1997-98) finalist for the prestigious Walter Payton Award – an annual honor given to the top offensive player in I-AA football...His jersey number was retired by Western Kentucky in 1999...Graduated with a bachelor's degree in social sciences in 1998.

PERSONAL: Produced a decorated prep career at Manatee (Bradenton, FL) HS, where he led the Hurricanes to a 5A state title as a junior and was a first-team All-State and All-Conference selection as a senior, after directing Manatee to the state championship game for a second-straight year... He and his wife, Taneshia, have two sons, Willie Jr. and Jackson, and one daughter, Morgan.

| YEARS | COLLEGE/PRO TEAM | POSITION |
|---------|------------------|---------------------------------------|
| 1999 | Western Kentucky | Wide Receivers |
| 2000 | Western Kentucky | Quarterbacks |
| 2001-02 | Western Kentucky | Co-Offensive Coordinator/Quarterbacks |
| 2003-06 | Western Kentucky | Assistant Head Coach/Quarterbacks |
| 2007-09 | Stanford | |
| 2010-12 | Western Kentucky | Head Coach |
| 2013-16 | South Florida | |
| 2017 | Oregon | |
| 2018-19 | Florida State | |
| 2020-22 | Florida Atlantic | Head Coach |
| 2023 | Baltimore Ravens | Running Backs |



T.J. WEIST (pronounced WEEST) joined the Ravens as a coaching analyst in 2018 and is in his fourth year working with the special teams unit. Baltimore is the first NFL stop for Weist, whose coaching career spans three decades, several colleges and includes stints at Connecticut (2013) and South Florida (2016) in which he was appointed interim head coach.

- In the annual special teams DVOA (Defense-adjusted Value Over Average) ratings from Football Outsiders, a popular metric for analyzing and comparing each play to the league average based on a number of variables, Baltimore's special teams finished ninth in Weist's first year with the group (2019) and has posted a Top 3 mark each season since, with a No. 3 ranking in 2022, No. 1 ranking in 2021 and No. 2 ranking in 2020.
- Guided NFL WRs Derrick Alexander, Desmond Howard and Amani Toomer at Michigan; Antwaan Randle El and Courtney Roby at Indiana; Armon Binns, Chris Moore (Titans) and Kenbrell Thompkins at Cincinnati; Geremy Davis at UConn; Rodney Adams and Marquez Valdes-Scantling (Chiefs) at USF.

2018-22: (with Baltimore) 2022: K Justin Tucker scored a franchise-record and career-high 142 points, while making an NFL-high 37 FGs, en route to his sixth-career Pro Bowl... WR Devin Duvernay was selected as the AFC Pro Bowl return specialist, and LS Nick Moore was named a second-team All-Pro. 2021: Tucker led the league in FG% (94.6) and connected on an NFL-record 66-yard game-winner at Det. (9/26)...Duvernay finished atop the NFL in PR average (13.8) and ranked No. 7 in KOR average (24.1)...Tucker and Duvernay earned Pro Bowl and first-team All-Pro honors. 2020: Ravens ranked No. 2 with a 26.7 KOR average and No. 4 in opponent average starting field position (24.2) on KORs...LS Morgan Cox and Tucker each earned Pro Bowl honors for the second-straight season. 2019: Ravens posted

a franchise-best 14-2 record and their second-straight AFC North title...Tucker – 28-of-29 (96.6%) FGAs – and Cox earned Pro Bowl honors. **2018:** Ravens won the AFC North...Weist provided support for the offensive staff, completed opponent tendency reports and assisted with running backs.

2016: (with South Florida) Hired as co-offensive coordinator/wide receivers coach by Willie Taggart...Was named interim head coach for the 2016 Birmingham Bowl, where South Florida defeated South Carolina, 46-39, in OT.

2015: **(with Michigan)** Under Jim Harbaugh, was the Wolverines' senior offensive assistant for one season.

2013: **(with Connecticut)** Spent one season with the Huskies, becoming interim head coach midway through the campaign.

2010-12: (with Cincinnati) Spent three seasons as the Bearcats' wide receivers coach.

2002-09: (with Western Kentucky) Held several positions after being hired by Jack Harbaugh in 2002, a season in which he coached wide receivers and running backs for the Division I-AA National Champions.

1994-2001: (with multiple colleges) Spent time guiding mostly WRs in college, including at Indiana from 1997-2001, serving on the same staff as John Harbaugh in his first season.


1990-93: (with Michigan) Earned his first official coaching role under head coach Gary Moeller...Guided wide receivers.

1988-89: (with Alabama) Began his coaching career as a graduate assistant coach at his alma mater.

COLLEGE: Played WR for Alabama (1984-87), graduating in 1988 with a B.S. in health and physical education and 1989 with a master's degree in exercise physiology.

PERSONAL: Attended All Saints (Bay City, MI) HS...T.J. and his wife, Karen, have a son, James (15), and twin daughters, Karrington and Samantha (8).

| COACHING E | BACKGROUND College/pro team | POSITION |
|------------|--------------------------------|---|
| 1988-89 | Alabama | Graduate Assistant - Wide Receivers |
| 1990-93 | Michigan | Wide Receivers |
| 1994-95 | Southern Illinois | Tight Ends/Wide Receivers |
| 1996 | Tulsa | Wide Receivers |
| 1997-2001 | Indiana | Wide Receivers |
| 2002 | Western Kentucky | Running Backs/Wide Receivers |
| 2003-06 | Western Kentucky | Offensive Coordinator - Wide Receivers |
| 2007-09 | | Asst. Head Coach/Pass Game Coor./WRs |
| 2010-12 | Cincinnati | |
| 2013 | Connecticut | Interim Head Coach/Offensive Coordinator |
| 2015 | Michigan | Senior Offensive Analyst |
| 2016 | South Florida | Interim Head Coach/Co-Offensive Coor./WRs |
| 2018 | Baltimore Ravens | Coaching Analyst |
| 2019-20 | Baltimore Ravens | |
| 2021-23 | Baltimore Ravens | |
| | | |





KEITH WILLIAMS ASSISTANT WIDE RECEIVERS COACH

COLLEGE: SAN DIEGO STATE BORN: 6/18/71, LIMA, OH EXP. (NFL/RAVENS): 3/3



KEITH WILLIAMS is in his third season with the Ravens and first as the assistant wide receivers coach, after joining the team in 2021 as the pass game specialist. Williams has extensive experience guiding wide receivers, a group he worked with for 18 years at the collegiate level and for several years as a personal coach. At the pro level, he's also served as the wide receivers coach for the San Antonio Commanders of the AAF (2019) and spent 2008 in a minority coaching internship program with the San Diego Chargers.

- Has worked as a personal wide receivers coach for a number of top NFL wideouts, including Pro Bowlers Tyreek Hill and Davante Adams.
- As Baltimore's pass game specialist in 2021, his first season as an NFL assistant, Williams helped scheme a passing attack that made the league's biggest improvement (+61.8 ypg) from 2020.

2021-22: (with Baltimore) 2022: Helped guide WR Devin Duvernay to career highs in receptions (37), receiving yards (407) and receiving TDs (3). 2021: As pass game specialist, helped scheme a passing attack that made the league's biggest improvement (+61.8 ypg) from the previous season... WR Marquise Brown (1,008) and TE Mark Andrews (1,361), became the second Ravens tandem to eclipse 1,000 receiving yards in a season, joining WRs Michael Jackson (1,201) and Derrick Alexander (1,099) in 1996.

2019: (with San Antonio of the AAF) Coached wide receivers, aiding the development of NFL WR Greg Ward...Ward credits Williams for helping guide his transition from QB to WR.

2015-17: (with Nebraska) Mentored the Cornhuskers' wide receivers under head coach Mike Riley. 2015: Under Williams' leadership, Nebraska's wideouts flourished, with the group combining for more than 200 receptions, nearly 2,800 yards and 23 TDs...Nebraska ranked in the Top 3 in the Big Ten in passing offense, scoring offense, total offense and third-down conversions.

2012-14: (with Tulane) Spent three seasons as Tulane's wide receivers coach. 2014: Added out-of-state recruiting duties. 2013: Tulane's WRs combined for 156 receptions, totaling

1,877 yards (12.0 avg.) and 18 TDs. **2012**: The Green Wave's receiving corps combined for 186 receptions, 2,656 receiving yards and 19 TD grabs...Helped guide WR Ryan Grant, who was later selected by Washington in the fifth round (142nd overall) of the 2014 Draft, to a conference-high 1,149 receiving yards.

2009-11: (with Fresno State) Guided three of his wideouts (Jalen Sanders – 2011, Jamel Hamler – 2010 & Seyi Ajirotutu –2009) to All-WAC honors...The Bulldogs made two bowl appearances (2009-10) in Williams' three seasons.

2005-08: (with San Jose City College) Was SJCC's offensive coordinator and coached the wide receivers for four years.

2001-04: (with San Jose State) Coached wide receivers for four years. **2001:** WR Edell Shepherd set Spartans single-season records in receptions (83 – surpassed), receiving yards (1,500 – stands) and TD grabs (14 – surpassed).

2000: (with Solano College) Started his coaching career at Solano College in Northern California.

PRO PLAYER (1994-96): Signed an NFL rookie free agent contract with Washington in 1994...Played for the Frankfurt Galaxy of the World League in the spring of 1995 and then joined the Saskatchewan Roughriders of the Canadian Football League (1995-96).

COLLEGE: Played wide receiver for San Diego State (1991-93)...Was part of the Aztecs' 1991 Freedom Bowl team... Was also a member of the SDSU track & field team, finishing with a bronze medal (10.31) in the 100M at the WAC Outdoor Track & Field Championships...Earned his bachelor's in Public Administration from San Diego State in 1996.

PERSONAL: Born in Lima, OH, Williams grew up in Stockton, CA, and attended Tokay (Lodi, CA) HS, where he excelled in both football (wideout and safety) and track & field, earning All-San Joaquin County Section honors in both sports...He holds the 100M (10.44) and 200M (21.2) records at Tokay... Keith and his wife, Ayana, have a son, Keyan, who played WR at Ball State, Nebraska and Fresno State and is the wide receivers coach at Missouri Southern, and daughter, Kaya, who is a soccer player at Jacksonville University.

| CUVCHING | BACKGROUND | |
|----------|-----------------------------|--------------------------------------|
| YEARS | | POSITION |
| 2000 | Solano College | Wide Receivers |
| 2001-04 | San Jose State | Wide Receivers |
| 2005-08 | San Jose City College | Offensive Coordinator/Wide Receivers |
| 2009-11 | Fresno State | Wide Receivers |
| 2012-14 | Tulane | Wide Receivers |
| 2015-17 | Nebraska | Wide Receivers |
| 2019 | San Antonio Commanders (AAF |) Wide Receivers |
| 2021-22 | Baltimore Ravens | |
| 2023 | Baltimore Ravens | Assistant Wide Receivers |





DENNARD WILSON DEFENSIVE BACKS COACH

COLLEGE: MARYLAND Born: 3/21/82, Upper Marlboro, MD Exp. (NFL/Ravens): 16/1 (4 Personnel, 12 Coaching)



DENNARD WILSON enters his 12th year as an NFL coach and ninth leading defensive backs at the pro level. He most recently spent two seasons with the Philadelphia Eagles, where he served as defensive passing game coordinator/ defensive backs (2022) and a defensive backs coach (2021). Before serving on the Eagles' staff, Wilson spent four years with the New York Jets (2017-20). Wilson first entered the NFL coaching ranks with the St. Louis Rams (2012-16) following a four-year stint as a pro scout with the Chicago Bears (2008-11). He was also a graduate assistant at the University of Maryland (2007-08) and worked as a defensive backs coach and passing game coordinator at DeMatha Catholic (Hyattsville, MD) HS (2004-06).

- Has played an important role in the development of several standout NFL DBs, including Jamal Adams, James Bradberry, Marcus Maye and Darius Slay.
- Mentored a group that helped Philadelphia establish the NFL's No. 1 pass defense (179.8 ypg), en route to a Super Bowl LVII appearance in 2022.
- Spent four years with the Jets (2017-20) as the passing game coordinator/defensive backs coach (2019-20) and defensive backs coach (2017-18), guiding S Marcus Maye to a career year in 2020 (single-season best 88 tackles, 4 TFL, 2 sacks, 2 INTs, 2 FFs, 1 FR and 11 PD) and S Jamal Adams to two consecutive Pro Bowls (2018-19).
- Coached at both his Maryland-based high school (DeMatha Catholic) and college (University of Maryland) alma maters.

2021-22: (with Philadelphia) 2022: Mentored a group that helped Philadelphia establish the NFL's No. 1 pass defense (179.8 ypg), en route to a Super Bowl LVII appearance in 2022...The Eagles also permitted the NFL's third-best opponent passer rating (81.6) and posted the league's fourth-most takeaways (27 – 17 INTs & 10 FRs)...The Eagles' Wilson-led secondary included CB James Bradberry and Pro Bowler CB Darius Slay, who finished as the NFL's only CB tandem to each produce at least 14 PD and 3 INTs in 2022...Bradberry, a second-team All-Pro, posted the NFL's third-lowest passer rating allowed (55.9) and third-most PD (17) among players targeted at least 50 times. 2021: Led a secondary that was highlighted by CB Darius Slay, who was named to the Pro Bowl after pacing the team with 9 PD, 5 takeaways (3 INTs & 2 FRs) and an NFL-best 3 defensive TDs...CB Avonte Maddox finished as the only NFL CB with at least 5 TFL and multiple FFs (2)...Philadelphia tied NE for the NFL's second-fewest completions of 20-plus yards allowed.

2017-20: (with New York Jets) 2020: Guided S Marcus Maye to a career year that saw him record single-season highs in all major defensive categories, including tackles (88 – 52 solo), TFL (4), sacks (2), INTs (2), FFs (2) FRs (1) and PD (11). 2019: Guided the Jets' seventh-ranked pass defense (323.1 ypg), while overseeing the development of first-team All-Pro and Pro Bowl S Jamal Adams, who was voted Curtis Martin Team MVP by his teammates for the second-straight year... Adams led all NFL DBs with a then-career-high 6.5 sacks. 2018: Tutored a DBs room that helped the Jets' defense rank No. 8 in opponent completion percentage (63.1%) and No. 6 in opponent third-down conversion percentage on pass attempts (31.6%)...Coached Adams to his first-career Pro

| COACHING BACKGROUND | | | | |
|---------------------|--------------------------|--|--|--|
| YEARS | COLLEGE/PRO TEAM | POSITION | | |
| 2004-06 | DeMatha Catholic (MD) HS | DBs/Passing Game Coordinator | | |
| 2007-08 | Maryland | Graduate Assistant | | |
| 2008-11 | Chicago Bears | Pro Scout | | |
| 2012-14 | St. Louis Rams | Defensive Quality Control | | |
| 2015-16 | LA/St. Louis Rams | Defensive Backs | | |
| 2017-18 | New York Jets | Defensive Backs | | |
| 2019-20 | New York Jets | Passing Game Coordinator/DBs | | |
| 2021 | Philadelphia Eagles | Defensive Backs | | |
| 2022 | Philadelphia Eagles | Defensive Passing Game Coordinator/DBs | | |
| 2023 | Baltimore Ravens | Defensive Backs | | |

"Dennard joining our defensive coaching staff is a strong addition to our team, and he will help us continue to develop our players and scheme in the strongest possible way. Dennard is a proven coach who has brought the best out of his units consistently throughout his NFL career. His history of working with defensive backs at the highest level will bring a wealth of knowledge and experience to our room. We're excited to welcome Dennard to the Ravens and know he's looking forward to coming home to Maryland."

- Head Coach John Harbaugh



DENNARD WILSON

Bowl nod, following a season in which he posted a career-best 115 tackles (86 solo), which ranked No. 3 among DBs... Adams also registered 9 TFL, 3.5 sacks, 1 INT, 3 FFs (career high), 1 FR and 12 PD (career high). 2017: Helped integrate the Jets' first- and second-round picks, Adams and Maye, who became the first pair of rookie safeties in league history to start all 16 games...Adams earned PFWA All-Rookie honors...The Jets' 59.0% opponent completion percentage ranked eighth.

2012-16: (with Los Angeles/St. Louis Rams) 2016: Mentored a group of DBs that help LA post the No. 9 overall defense (337.0 ypg) and No. 9 third-down defense (37.3%). 2015: Led a DBs unit that helped the Rams' defense rank No. 6 in third-down conversion percentage (34.7%), No. 3 in fourth-down conversion percentage (26.7%), No. 2 in red zone efficiency (41.7%) and No. 3 in goal-to-go efficiency (52.4%). 2014: Served in a defensive quality control position for a team that permitted the fourth-fewest first downs per game (18.8) and zero fourth-down conversions (on 10 tries), while ranking No. 4 in red zone efficiency (46.2%). 2013: Assisted on a defense that permitted the third-fewest yards-percarry average (3.7) and notched the NFL's third-most sacks (53). 2014: Transitioned to pro coaching, helping the Rams' defense record an NFL-high 52 sacks.

2008-11: (with Chicago) Served in a personnel role as a proscout for the Bears.

2007-08: (with Maryland) Was a graduate assistant at alma mater, the University of Maryland.

2004-06: (with DeMatha Catholic HS) Worked as defensive backs coach/passing game coordinator at alma mater, DeMatha Catholic (MD) HS...DeMatha posted a perfect 12-0 record in 2006, winning the WCAC title.

COLLEGE: Was a four-year letterman and three-year starter at CB and S for the Maryland Terrapins, appearing in 42 games (30 starts) from 2000-03...Totaled 158 career tackles and was an honorable mention All-ACC performer as a senior captain after leading the Terrapins with 12 PD in 2003...Was part of a 2001 ACC Championship squad.

PERSONAL: Signed with Washington as an undrafted free agent in 2004, landing on the team's practice squad before suffering a season-ending injury...Received his degree in communications from Maryland...Prepped at DeMatha Catholic (Hyattsville, MD) HS, where he'd later accept a coaching position...Wilson and his wife, Taihitia, have a daughter, Riley, and a son, Reece.

BALTIMORE'S 2023 DEFENSIVE BACK OUTLOOK



Since entering the NFL (2017-22), **CB Marlon Humphrey**'s 71 PD are the NFL's sixth most, trailing only James Bradberry (89), Darius Slay (85), Marshon Lattimore (78), Jalen Ramsey (78) and Xavien Howard (77). Humphrey is one of three players (also Ray Lewis and Ed Reed) to register double-digit INTs (12) and double-digit FFs (13) in a Ravens career.



S Marcus Williams saw action in 10 games (all starts) in 2022, leading the defense with a career-high 4 INTs and 8 PD, while adding 61 tackles, 2 TFL and 1 FR. He's produced at least 50 tackles and 2 INTs in each of his first six seasons (2017-22), joining Tyrann Mathieu, Jordan Poyer and Justin Simmons as the only players to reach those marks each year from 2017-22.



S Kyle Hamilton made four starts in 16 appearances during his 2022 rookie campaign, registering 55 tackles, 2 sacks, 5 PD and 1 FF. He joined L'Jarius Sneed and Derwin James as the NFL's only DBs to post at least 5 QBHs and 5 PD, while becoming the first Ravens rookie DB since S Omar Brown (2012) to notch a sack.



Baltimore signed **CB Rock Ya-Sin** on May 3, 2023. Ya-Sin, originally a second-round selection by the Colts (34th overall) in the 2019 NFL Draft, appeared in 52 games (38 starts) over his four-year career before joining the Ravens, totaling 181 tackles (152 solo), 2 TFL, 2 INTs, 2 FFs, 2 FRs and 27 PD. He produced a career-high 3 PD and his first-career QBH in a 2022 contest vs. Arizona (9/18).

COACHING STAFF




DANNY BREYER
OFFENSIVE QUALITY CONTROL

COLLEGE: AKRON BORN: 6/2/90, CINCINNATI, OH

EXP. [NFL/RAVENS]: 7/1

Danny Breyer is in his first season in Baltimore as an offensive quality control coach. He joins the Ravens after three seasons with the Atlanta Falcons as an offensive assistant (2020-21) and run game specialist (2022). He previously served as Tampa Bay Buccaneers' analytics assistant (2016) before being promoted to a defensive assistant coach (2017-18), working on staff with Ravens offensive coordinator Todd Monken from 2016-17. He also worked with the Miami Dolphins

coaching staff during OTAs in 2015. Before entering the NFL ranks, he was assistant to the head coach/assistant director of player personnel at Indiana (2013). Breyer earned a bachelor's degree in history from Akron while working as a defensive undergraduate assistant at Illinois (2009-10) and Akron (2010-11) before rejoining the Zips as a graduate assistant in 2012 and 2014 and earning his master's degree.



MATT ROBINSON DEFENSIVE QUALITY CONTROL

COLLEGE: MARYLAND BORN: 12/31/91, COLUMBIA, MD

EXP. [NFL/RAVENS]: 3/3

Matt Robinson is in his third season in Baltimore and first as a defensive quality control coach, primarily working with the defensive front. He originally joined the Ravens in 2021 as a coaching fellow, working with the defensive staff and specifically, assisting with the outside linebackers, before helping the defensive backs in 2022. Prior to his Baltimore arrival, Robinson spent two seasons as a defensive assistant at the University of Maryland, initially joining his alma mater as a graduate

assistant in 2019 before earning a promotion to defensive quality control in 2020. He first entered the coaching ranks as a defensive graduate assistant with the University of Connecticut, a post he held for two seasons (2017-18). Robinson played five seasons (2010-14) for the Terrapins, seeing time at both defensive back and linebacker. He signed with the Jacksonville Jaguars as an undrafted rookie free agent in 2015 but suffered a hamstring injury during training camp. Robinson earned a bachelor's degree in criminal justice and a master's degree in supply chain management from Maryland.




DANIEL STERN
DEFENSIVE QUALITY CONTROL

COLLEGE: YALE BORN: 1/11/94, BALTIMORE, MD

EXP. [NFL/RAVENS]: 8/8

Daniel Stern is in his eighth season in Baltimore and first as a defensive quality control coach. Stern works closely with the inside linebackers, as well as assists with the playbook, call-sheet, opponent analysis and self-scouting. He also is responsible for scripting situational periods of practice and advising head coach John Harbaugh on in-game clock/game management and coaches' challenges. Since 2019, Stern has been responsible for studying game management, situational football

and the NFL playing rules/officiating, advising Harbaugh and the team in these areas. Preceding his defensive coaching responsibilities, Stern was a football research coach before being promoted to the offensive staff where he assisted with the wide receivers, running backs and tight ends. He also managed the coaching research internship program. Stern earned his B.A. from Yale University, where he spent three seasons as an undergraduate assistant to the football team – assisting with coaches' video, opponent game breakdowns and football operations – as well as doing independent coursework in football strategy research. Stern grew up in Baltimore (Park School) and coached youth football while in high school.



TRAVIS SWITZER
OFFENSIVE QUALITY CONTROL

COLLEGE: AKRON

BORN: 11/10/92. LANCASTER. PA

EXP. [NFL/RAVENS]: 7/7

Travis Switzer is in his seventh season in Baltimore and first as offensive quality control. In his new role with the Ravens, Switzer works primarily with the tight ends. After earning an invitation to the Miami Dolphins' rookie minicamp as an offensive lineman in 2015, Switzer soon transitioned into the coaching ranks. He originally joined the Ravens in an administrative – performance role for the 2017 season. From 2019-20, Switzer served as an offensive coaching analyst in Baltimore, where he helped guide the wide receivers group, before being promoted to

offensive quality control coach in 2021, where he worked closely with the tight ends. Switzer played four seasons (2011-14) along the offensive line — with 36-consecutive starts at center — for the Akron Zips, for whom he was an Academic All-MAC selection (2014) and a two-time offensive recipient of the Harry "Doc" Smith Award (2013-14), which recognizes the most outstanding player of each class. He earned a bachelor's degree in sports management from Akron.

COACHING STAFF



SCOTT COHEN
DIRECTOR OF FOOTBALL RESEARCH

COLLEGE: DICKINSON BORN: 1/28/69, PHILADELPHIA, PA

EXP. [NFL/RAVENS]: 32/9

Scott Cohen is in his 32nd NFL season – and ninth with Baltimore's coaching staff – after spending 24 years in NFL player personnel. As director of football research, Cohen provides weekly reports to the coaching staff for opponent preparation, in addition to self-scouting, opponent-related research projects and top team/NFL trends. He also evaluates and streamlines different technologies with sport science and analytics as they relate to the coaching staff. Prior to his Baltimore arrival, Cohen served as the Buccaneers' senior personnel advisor (2013-14), Jets' assistant general manager

(2008-12), Eagles' director of pro personnel (2001-07) and Jaguars' assistant director of pro scouting (1999-2000). Cohen, who entered the NFL with Washington's scouting department in 1992, worked in the Eagles' personnel department during several years while John Harbaugh was on the Philly coaching staff. Scott and his wife, Linda, have two children, Hannah and Andrew.



MEGAN MCLAUGHLIN DIRECTOR OF FOOTBALL INFORMATION

COLLEGE: ST. MARY'S COLLEGE BORN: 4/28/76, DESTREHAN, LA

EXP. [NFL/RAVENS]: 22/19

In her 19th year with the Ravens, Megan McLaughlin was promoted to director of football information in 2020. She supports the coaching staff in all of its daily operations. Among her many duties, McLaughlin manages the updates for the players' iPad playbooks, making sure they have the latest information, including daily schedules and gameplans from the coaches. McLaughlin previously served as the administrative assistant to player personnel for the Saints (1999-2001), and she was also an office manager for the University of Florida football team (2002-04). McLaughlin

was a student manager for football and women's lacrosse at Notre Dame (1995-98). She earned a bachelor's degree from St. Mary's College in Notre Dame, IN.



MEGAN ROSBURG ASSISTANT TO THE HEAD COACH

COLLEGE: AMERICAN BORN: 1/9/93, CINCINNATI, OH

EXP. [NFL/RAVENS]: 2/2

Megan Rosburg assists head coach John Harbaugh in all areas, including football operations, scheduling, communications and staff management. Additionally, she assists on defense, working with the defensive line and outside linebackers. While earning her bachelor's degree in business administration from American University in 2014, she served as captain of the volleyball team, helping lead the Eagles to three Patriot League Championships and the program's first-ever Sweet 16 appearance in the NCAA Division I Tournament (2014). A local phenom, Rosburg prepped at

River Hill (Clarksville, MD) HS, where she was named 2010-11's Gatorade Maryland Volleyball Player of the Year, recognizing her outstanding athletic excellence, high standards of academic achievement and exemplary character demonstrated on and off the court. Her brother, Jerad, is a professional hockey player in the NHL, while her sister, Margaret, is a nurse and former volleyball player at St. Louis University. Megan's father is former Ravens special teams coordinator/associate head coach Jerry Rosburg.

RAVENS COACHING TREE

2023 NFL & NCAA HEAD COACHES WHO SPENT TIME COACHING IN RAVENS ORGANIZATION

Head Coach (Team)

Kirk Ferentz (Iowa)

Last Position Held w/ Ravens (Years)

Asst. Head Coach/Offense (1996-98)

Thomas Hammock (N. Illinois) Running Backs (2014-18)

X Other former Ravens assistants who became head coaches include Jim Caldwell (Lions), David Culley (Texans), Jack Del Rio (Jaguars/Raiders), Vic Fangio (Broncos), Pat Hill (Fresno State), Hue Jackson (Raiders/Browns), Gary Kubiak (Broncos), Marvin Lewis (Bengals), Eric Mangini (NY Jets/Browns), Rick Neuheisel (UCLA), Mike Nolan (49ers), Chuck Pagano (Colts), Mike Pettine (Browns), Rex Ryan (Jets/Bills), Jim Schwartz (Lions), David Shaw (Stanford), Mike Singletary (49ers), Mike Smith (Falcons) and Ken Whisenhunt (Cardinals/Titans).

COACHING STAFF



JAMES URBAN
SENIOR FOOTBALL ANALYST/GAME PLANNING

COLLEGE: WASHINGTON & LEE BORN: 12/1/73, SPRINGFIELD, IL

EXP. [NFL/RAVENS]: 20/6

EXP. [NFL/RAVENS]: 17/16

James Urban, a 20-year NFL coaching veteran, spent the previous five seasons (2018-22) as the Ravens' quarterbacks coach, guiding a room led by 2019 unanimous NFL MVP Lamar Jackson for nearly his entire Baltimore tenure. That special 2019 season, Jackson became the only QB in NFL history to produce at least 3,000 passing yards (3,127) and 1,000 rushing yards (1,206), while recording an NFL-best and Ravens single-season record 36 TD passes. Prior to arriving in Baltimore (2018), Urban served seven seasons (2011-17) as Cincinnati's wide receivers coach. He entered the

NFL ranks with the Eagles in 2004, where his seven-year stint (2004-10) included two seasons as quarterbacks coach (2009-10). Urban played wide receiver and kick returner at Washington and Lee University (1992-95), earning a bachelor's degree in English. He also holds a master's degree in communications from Clarion (PA) University. A native of Mechanicsburg, PA, Urban played football at Trinity (Camp Hill, PA) HS and was inducted as part of the school's inaugural Hall of Fame class in 2015. He and his wife, Patrice, have two daughters, Brielle and Cassidy, and a son, Jameson.



CRAIG VER STEEG
SENIOR FOOTBALL ANALYST/GAME PLANNING

OLLEGE: USC BORN: 9/11/60, REDONDO BEACH, CA

Craig Ver Steeg, who owns 40 years of overall coaching experience, is in his 16th year on Baltimore's staff. As one of John Harbaugh's original coaching hires (2008), Ver Steeg has assisted Ravens' offenses in numerous capacities, including as a senior offensive assistant during their 2012 Super Bowl XLVII campaign. Most recently, Ver Steeg enjoyed a five-year (2018-22) stint leading Baltimore's running backs, implementing a ground game that ranked amongst the Top 3 in rushing yards each season, and in 2020, produced the third-most rushing yards in a 16-game NFL season (3,071). From

2018-21, Baltimore rushed for 100-plus yards in 43 consecutive games, tying for the longest streak in NFL history (Pit. 43 – 1974-77). Prior to entering the NFL ranks with Baltimore in 2008, Ver Steeg coached collegiately for 23 years, launching his career as a graduate assistant at USC (1984-85), where he earned his undergraduate degree from in 1983 and received his master's degree in education from in 1986. A native of Redondo Beach, CA, Ver Steeg played defensive back and wrestled all four years at Redondo Union (Redondo Beach, CA) HS, later assisting with the football program (1980-82) while studying just 20 miles north at USC. He and his wife, Lisa, have a son, Ian (20), who's a sophomore wide receiver at Wake Forest.

STRENGTH & CONDITIONING / PERFORMANCE



KAELYN BUSKEY
Assistant Strength &
Conditioning Coach
Joined Ravens: 2022



RON SHRIFT
Strength & Conditioning
Coach
Joined Ravens: 2017



Football Performance
Coordinator
Joined Ravens: 2017



ANTHONY WATSON
Strength & Conditioning
Coach
Joined Ravens: 2019

RAVENS COACHING CONSULTANT, ANALYSTS & FELLOWS



SAM KOCH Consultant



NOAH RILEYCoaching Analyst



ADAM SCHRACK Coaching Analyst



BRENDAN CLARKDefensive Coaching Fellow



MARIANNA SALAS
Coaching Research Fellow

ALL-TIME RAVENS COACHES

| NAME | LAST POSITION HELD | NAME | LAST POSITION HELD |
|-------------------|--|--------------------------------|--|
| ROY ANDERSON | . Defensive Asst./Secondary, 2009-11 | TEE MARTIN | . Quarterbacks, 2021-23 |
| RICHARD ANGULO | | DON "WINK" MARTINDALE | |
| | . Asst. Strength & Conditioning, 2002 | JOHN MATSKO | |
| TERYL AUSTIN | | GREG MATTISON | |
| MAXIE BAUGHAN | . Asst. Strength & Conditioning, 2012-18 | JESSE MINTER ANDY MOELLER | |
| BRIAN BILLICK | | TED MONACHINO | |
| ANDY BISCHOFF | | TODD MONKEN | |
| DANNY BREYER | | WILBERT MONTGOMERY | . Running Backs, 2008-13 |
| | . Senior Defensive Assistant, 2006-16 | MARTY MORNHINWEG | |
| | . Asst. D-Line/Quality Control, 2009-12, 2021 | | . Asst. Strength & Conditioning, 1999-2001 |
| JACOB BURNEY | . Special Teams/Specialists, 2008-23 | TONY NATHAN | . Running Backs, 2006-07 . Offensive Coor./Quarterbacks, 2005-07 |
| | . Asst. Strength & Conditioning, 2022-23 | MIKE NOLAN | |
| JIM CALDWELL | | SCOTT O'BRIEN | |
| CAM CAMERON | | ZACH ORR | . Inside Linebackers, 2017-20, 2022-23 |
| MARK CARRIER | | RYAN OSBORN | |
| JUAN CASTILLO | | CHUCK PAGANO | |
| MATT CAVANAUGH | | BRIAN PARIANI DEAN PEES | |
| JOE CULLEN | | JAY PETERSON | |
| | . Asst. HC/Pass Coordinator/WRs, 2019-20 | MIKE PETTINE | . Outside Linebackers, 2002-08 |
| JOE D'ALESSANDRIS | . Offensive Line, 2017-23 | RUSS PURNELL | |
| BILLY DELORBE | | ALVIN REYNOLDS | |
| JACK DEL RIO | | | . Asst. Strength & Conditioning, 2002-07 |
| RICK DENNISON | | MATT ROBINSON | |
| MIKE DEVLIN | | | Dir. of Strength & Conditioning, 2008-16. Offensive Coordinator, 2006-07, 2017-22. |
| | . Asst. Strength & Conditioning, 2008-11 | | Sp. Teams Coor./Assoc. Head Coach, 2008-18 |
| | . Strength & Conditioning Coordinator, 2019-23 | | Football Performance Coordinator, 2017-23 |
| BOBBY ENGRAM | | | . Asst. Head Coach/Def. Coor., 1999-2008 |
| LESTER ERB | | ROB RYAN | |
| VIC FANGIO | | | . Senior Offensive Assistant, 2009-10 . Head Strength & Conditioning, 2016-22 |
| | . Special Teams Assistant, 2005-07 | JIM SCHWARTZ | |
| | . Asst. Head Coach/Offense, 1996-98 | | . Quality Control/Special Teams, 1996-97 |
| JEDD FISCH | . Asst. Quarterbacks Coach, 2004-07 | STEVE SHAFER | . Asst. Head Coach/Secondary, 1999-2001 |
| JEFF FITZGERALD | | DAVID SHAW | |
| | Offensive Line/Asst. Head Coach, 2005-07 | MIKE SHEPPARD | |
| LESLIE FRAZIER | Strength and Conditioning, 1999-2007 | RON SHRIFT | . Strength & Conditioning, 2017-23 . Quality Control/Special Teams, 1998 |
| | Special Teams Coordinator, 2006-07 | | Strength and Conditioning, 1996-98 |
| GEORGE GODSEY | | MATT SIMON | |
| THOMAS HAMMOCK | | MIKE SINGLETARY | |
| | Offensive Quality Control, 2013-14 | CHUCK SMITH | |
| JOHN HARBAUGH | · | MIKE SMITH | . Linebackers, 1999-2002 . Secondary/Asst. Head Coach, 2013-14 |
| DONNIE HENDERSON | • | | . Defensive Quality Control, 2022-23 |
| | . Pass Game Coordinator/Secondary, 2012-23 | DON STROCK | |
| PAT HILL | | | . Offensive Quality Control, 2021-23 |
| | . Special Teams Coordinator, 2016-23 | WILLIE TAGGART | • |
| JIM HOSTLER | | BENNIE THOMPSON DENNIS THURMAN | · |
| MILT JACKSON | | MARC TRESTMAN | • • |
| MIKE JOHNSON | . Wide Receivers, 2006-07 | | Sr. Football Analyst/Game Planning, 2018-23 |
| GARY KUBIAK | . Offensive Coordinator, 2014 | CRAIG VER STEEG | . Sr. Football Analyst/Game Planning, 2008-23 |
| AL LAVAN | 9 | TODD WASHINGTON | |
| ROB LEONARD | | ANTHONY WATSON | G . |
| GREG LEWIS | . Wide Receivers, 2023 . Defensive Coordinator, 1996-2001 | ANTHONY WEAVER MATT WEISS | |
| STERLING LUCAS | | T.J. WEIST | |
| D'ANTON LYNN | | KEN WHISENHUNT | • |
| JOHNNIE LYNN | . Secondary, 2004-05 | DREW WILKINS | . Outside Linebackers, 2014-21 |
| MARWAN MAALOUF | | KEITH WILLIAMS | |
| | Defensive Coordinator, 2015-20, 2022-23 | DENNARD WILSON | |
| RICHARD MANN | | PHIL ZACHARIAS | . Detensive Assistant, 2002-04 . Special Teams Coordinator, 2002-05 |
| TED MARCHIBRODA | | JIM ZORN | |
| | | | |



OZZIE NEWSOME EXECUTIVE VICE PRESIDENT

COLLEGE: ALABAMA BORN: 3/16/56, MUSCLE SHOALS, AL EXP. (NFL/RAVENS): 46/28 (13 PLAYING, 33 FRONT OFFICE)



OZZIE NEWSOME's legacy is unlike any the game of football has produced. Simply put, "The Wizard" will forever remain in a class of his own.

Flourishing at every point of his football career, Newsome has not just followed a successful path, he has blazed the trail. Known throughout all of sports as a premier leader, Newsome is a Hall of Fame player, the architect of Baltimore's Super Bowl XXXV and Super Bowl XLVII championship teams and an elite personnel evaluator who became the NFL's first African American general manager in 2002.

(In 2019, Newsome's longtime top lieutenant, Eric DeCosta, took over as the Ravens' EVP & GM. However, Newsome maintains a significant role within the organization as its executive vice president.)

"If Ozzie wasn't already in the Hall of Fame as a tight end, they would be putting him in as a general manager," Hall of Fame GM Bill Polian stated.

"Ozzie is special as a person," head coach John Harbaugh states. "Obviously, he's great at what he does – that's proven. He's been great at everything that he's done. If you look at his history, he's a Hall of Famer; he's in every Hall of Fame there is and still counting. For me, it goes beyond that; it goes to who he is as a person – the type of husband he is, the type of father he is, the type of friend he is, confidant, advisor, just all-around good person with a great heart and a strong faith."

Newsome's remarkable football journey began in Leighton, AL, where he first stepped onto the gridiron with the hope of playing college football. That dream turned into a reality when he became a standout at Alabama under Bear Bryant from 1974-77. "Coach Bryant helped me grow up," states Newsome, who has a sideline portrait of the legendary coach and mentor on his office wall. "He pushed me further than I thought I could go, both on and off the field."

In 1978, Cleveland selected Newsome in the first round (23rd

overall) of the NFL Draft. Playing 13 years for the Browns, he authored the most productive career for a tight end in the game's history. A three-time Pro Bowler, his 662 receptions for 7,980 yards and 47 TDs stood as NFL records by a TE until Hall of Famer Shannon Sharpe surpassed those marks in 2001 (HOFer Tony Gonzalez now owns the catches and receiving yards marks, while Antonio Gates holds the TDs record).

Following his storied playing days, Ozzie joined Cleveland's front office. His initial non-player position came as an assignment scout in 1991. Two years later, he was promoted to a comprehensive role - assistant to the head coach/ offense/pro personnel. "I had to find out which direction my career would go," Newsome explains. "Art [Modell] gave me the opportunity to work with the coaches, and I enjoyed that. At the same time, I increased my experience with the personnel department and decided that's where I wanted my career to head."

In 1994, Newsome was named the Browns' director of pro personnel. Although he continued to help on the field, Ozzie provided detailed studies on other NFL players and recommended which players the Browns should try to acquire. When the franchise moved to Baltimore in 1996, Mr. Modell invited Newsome and promoted him to vice president of player personnel. From that point, Ozzie's reputation as a supreme talent assessor grew quickly.

In the Ravens' first-ever draft, Newsome tabbed T Jonathan Ogden and LB Ray Lewis (fourth and 26th selections, respectively). Combining to produce an amazing 24 Pro Bowl honors. Odden became the first Rayens' draft choice elected into the Pro Football Hall of Fame (2013), while Lewis was enshrined in 2018. Fittingly, the duo joined Newsome, who was inducted into the Hall as a Brown in 1999.

Another top Newsome draft pick, S Ed Reed (2002), received a gold jacket in 2019, giving the Ravens three first-ballot Hall of Famers – all selected by "The Wizard."

OZZIE NEWSOME CAREER SNAPSHOT

- NFL's First African American General Manager (promoted in 2002)
- Architect of the Ravens' 2000 Super Bowl XXXV & 2012 Super Bowl XLVII Title Teams
- NFL Executive of the Year (2000)
- Pro Football Hall of Fame (Class of 1999)
- State of Alabama Hall of Fame (Class of 1995)
- National Football Foundation College Hall of Fame and NCAA Hall of Fame (Class of 1994)
- 13-Year NFL Tight End with the Cleveland Browns (1978-90)
- Three-Time NFL Pro Bowler (1981, 1984-85)
- Four-Time Cleveland Touchdown Club Offensive Player of the Year (1978, 1981, 1983-84)
- Current Member of Two Major NFL Policy-Making Groups: Competition Committee and Player Care Foundation Board



OZZIE NEWSOME

"He and I have always been very different in a lot of ways, but so aligned. It's a special relationship in my life. I've learned a lot of football, but honestly, just a lot more about being a good person. So, I am extremely happy that Ozzie is going to play such a significant role moving forward for this organization."

Ravens EVP & GM Eric DeCosta on Ozzie Newsome

Starting with Ogden and Lewis, Newsome consistently compiled impressive draft classes for the Ravens. In the team's first 23 drafts (1996-2018) - all led by Newsome -Baltimore tabbed 24 first-rounders who have earned a total of 66 Pro Bowl honors. And when the Ravens had a high pick, they didn't miss. Of the eight players chosen in the Top 10 by Baltimore, five (Ogden, OLB Peter Boulware, CB Chris McAlister, RB Jamal Lewis, the 2003 NFL Offensive Player of the Year, and OLB Terrell Suggs, the 2011 NFL Defensive Player of the Year) earned Pro Bowl accolades. Additionally, Baltimore picked in the bottom half of the first round with

uncanny success: Lewis was twice named the NFL Defensive Player of the Year; TE Todd Heap (31st) went to two Pro Bowls as a Raven: Reed (24th) was chosen an All-Star nine times and earned NFL Defensive Player of the Year in 2004; QB Joe Flacco (18th) was named Super Bowl XLVII MVP, leading the Ravens to their second World Championship in 2012; LB C.J. Mosley (17th) became the first Rayens rookie to garner Pro Bowl honors following an exceptional 2014 season (and again in 2016-18); and twotime Pro Bowler QB Lamar Jackson (32nd) was named the second-ever unanimous NFL MVP in 2019.

Amazingly, in the Ravens' brief history with Newsome at the helm, he drafted 25 players who earned Pro Bowl honors. When including 2006 Pro Bowl LB Bart Scott, Pro Bowl K Justin Tucker (2013, 2016 & 2019-22), Pro Bowl LS Morgan Cox (2015-16 & 2019-20) and Pro Bowl FB Patrick Ricard (2019-22), who signed as rookie free agents in 2002, 2012, 2010 and 2017, respectively. Baltimore produced 29 homegrown Pro Bowlers under Newsome's leadership.

In addition to his knack for evaluating talent on the field, Ozzie has also mastered the ability to develop and share insight with scouts who work under him. Over time, Newsome developed the Ravens' methodical and disciplined draft process, one that's foundation is laid years in advance. Now led by DeCosta, the "process" includes 30 members of the scouting department, but also has feedback from Ravens coaches. Much of Baltimore's staff has been with the team since the franchise started in 1996 or has graduated from

began with the Ravens as young assistants and grew into evaluators with more input. (The term "20/20" refers to hiring "20-year-olds for \$20,000." "Actually, the guys started when they were a little older than 20 and for more than \$20,000, but that's what we call them," Newsome adds.)

DeCosta and Newsome, who is on the NFL's Competition Committee and the NFL Player Care Foundation Board. encourage all scouts and coaches to have strong opinions, noting specifically that they want to hear what everyone in the room has to say. Because of this philosophy, one of the biggest strengths of the Ravens' personnel team is that "we

respect and listen to each other."

"We've been fortunate to have guys who cut their teeth right here in Baltimore, and our methods and philosophies have become engrained," Newsome affirms. "We have had great guys with Phil Savage, 'Shack' [James Harris], George Kokinis, Eric DeCosta and other people who were helping these young scouts along the way. I think that's the secret. It's the way we do things, and the way these guys gravitate to the process of the Baltimore Ravens."

With leadership from Newsome, Baltimore also fosters an environment that breeds standout coaches. By bringing in individuals who embrace the "Raven Way," Baltimore creates a synergy that manufactures success among scouts, coaches and players. As a result, the Ravens have had many assistants move on to become or return as head coaches, both on the collegiate and NFL level: Jim Caldwell (Lions), David Culley (Texans), Jack Del Rio (Jaguars/Raiders), Vic Fangio (Broncos), Kirk Ferentz (Iowa), Thomas Hammock (Northern Illinois), Pat Hill (Fresno State), Hue Jackson

(Raiders/Browns), Gary Kubiak (Broncos), Marvin Lewis (Bengals), Eric Mangini (Browns/Jets), Rick Neuheisel (UCLA), Mike Nolan (49ers), Chuck Pagano (Colts), Mike Pettine (Browns), Rex Ryan (Jets/Bills), Jim Schwartz (Lions), David Shaw (Stanford), Mike Singletary (49ers), Mike Smith (Falcons) and Ken Whisenhunt (Cardinals/Titans).

"[Ravens] guys love to play the game, and those are the guys you surround yourself with," states Ryan, who worked with Newsome from 1999-2008. "That's why you have a chance to be successful [in Baltimore]."

NEWSOME'S FIRST-ROUND PICKS

| Year | Name | Pick | Pro Bowls |
|---------|----------------------|---------|-------------|
| 1996 | T Jonathan Ogden*@ | 4 | 11 |
| 1996 | LB Ray Lewis*##+@ | 26 | 13 |
| 1997 | LB Peter Boulware*- | 4 | 4 |
| 1998 | CB Duane Starks* | 10 | • |
| 1999 | CB Chris McAlister* | 10 | 3 |
| 2000 | RB Jamal Lewis*~ | 5 | 1 |
| 2000 | WR Travis Taylor | 10 | • |
| 2001 | TE Todd Heap* | 31 | 2 |
| 2002 | S Ed Reed*#@ | 24 | 9 |
| 2003 | OLB Terrell Suggs*-# | 10 | 7 |
| 2003 | QB Kyle Boller | 19 | |
| 2005 | WR Mark Clayton* | 22 | |
| 2006 | DT Haloti Ngata* | 12 | 5 |
| 2007 | G Ben Grubbs* | 29 | 2 |
| 2008 | QB Joe Flacco^+ | 18 | |
| 2009 | T Michael Oher* | 23 | |
| 2011 | CB Jimmy Smith | 27 | |
| 2013 | S Matt Elam | 32 | |
| 2014 | LB C.J. Mosley* | 17 | 4 |
| 2015 | WR Breshad Perriman | 26 | |
| 2016 | T Ronnie Stanley | 6 | 1 |
| 2017 | CB Marlon Humphrey | 16 | 3 |
| 2018 | TE Hayden Hurst | 25 | |
| 2018 | QB Lamar Jackson= | 32 | 2 |
| + Super | Rowl MVP @ Pro Foot | hall Ha | II of Famer |

- @ Pro Football Hall of Famer + Super Bowl MVP # NFL Defensive Player of the Year
- = NFL MVP
- ~ NFL Offensive Player of the Year - NFL Defensive Rookie of the Year
- * All-Rookie Team performer that season
- ^ *NFL.com* Rookie of the Year (fan vote)

the "20/20 Club," a group that consists of members who

OZZIE NEWSOME

NFL PLAYER: 1978-90: (with Cleveland) Newsome retired after 13 years as a premier NFL tight end...Entering 2023, his 662 receptions and his 7,980 receiving yards both rank ninth most all time by a TE (each mark also stands as the most ever by any player in Browns history)...Newsome also caught 47 career TD passes, fourth most in Browns annals...Ended his career as the fourth-leading NFL receiver of all time... Earned three Pro Bowls (1981, 1984-85) and was a four-time winner of the Cleveland Touchdown Club's Offensive Player of the Year award (1978, 1981 and 1983-84)...His streak of 150-consecutive games played with a catch by a TE is the second longest in NFL history (Tony Gonzalez, 211)...Winner of the 1990 Byron "Whizzer" White Award as the NFL's top community volunteer...Newsome, who was named to the All-NFL team of the 1980's (second team), consistently received All-AFC and All-NFL honors throughout his career...He was a 1978 No. 1 draft choice (23rd overall), along with LB Clay Matthews (12th), and the two are among an elite group of Browns to play for three decades...The others are Gene Hickerson (1958-60, 62-73), Dick Schafrath (1959-71) and Don Cockroft (1968-80)...Until former Ravens TE Shannon Sharpe broke his records in 2001, Newsome's pro career was the most productive of any TE in NFL history...Was inducted into the Pro Football Hall of Fame in 1999...Calvin Hill (Dal., Was. & Cle.), a close friend, introduced Newsome at the ceremony.

COLLEGE: Newsome graduated from Alabama with a degree in recreation administration...During his four-year career with the Crimson Tide, he posted 102 receptions for 2,070 yards and 16 TDs...Newsome also helped Alabama capture three SEC Championships...As a senior in 1977, he was named team captain and the Southeastern Conference's Lineman of the Year...Newsome also earned All-American honors at WR...He was inducted into the College Football Hall of Fame (South Bend, IN) in 1994.

PERSONAL: Attended Colbert County (Leighton, AL) HS... Winner of the 1990 Byron "Whizzer" White Award as the NFL's top community volunteer, he is widely known for his willingness to help those in need...In 2021, in partnership with the Black College Football Hall of Fame, the NFL created the annual Ozzie Newsome General Manager Forum... Also in 2021, Ravens owner Steve Bisciotti and his wife, Renee, honored Newsome by making a \$4 million gift in his name to Maryland's four Historically Black Colleges and Universities (HBCUs)...Through The Stephen and Renee



Ozzie Newsome (right) was inducted into the Pro Football Hall of Fame in 1999 and introduced by close friend Calvin Hill.

Bisciotti Foundation, the \$4 million donation created the Ozzie Newsome Scholars Program, which funds scholarships for Baltimore City Public Schools graduates who attend an HBCU in Maryland...In 2017, Newsome was honored with the Achievement in Professional & Educational Excellence (APEX) Award from the Earl G. Graves School of Business and Management Honors Program at Morgan State University... In 2014, Newsome received the Leadership Award for career achievement at the John Mackey Awards banquet...In 2012, was honored with the Maxwell Football Club's Francis J. "Reds" Bagnell Award for outstanding contribution to the game of football...In 2007, along with Tony Dungy, Herm Edwards and Lovie Smith, Newsome received the Fritz Pollard Alliance's Johnnie Cochran Salute to Excellence Award, which honors African Americans in the NFL who make the biggest impact on the field and in the front office...Newsome was also honored with the award in 2009, 2011 and 2012... Additionally, in 2007, he received the FPA's Paul "Tank" Younger Award, acknowledging his dedication and achievement in building a successful organization... Newsome has gained induction into nine Halls of Fame: Pro Football Hall of Fame in Canton, OH (1999), National Football Foundation College Hall of Fame (1994), NCAA Hall of Fame (1994), State of Alabama Hall of Fame (1995), National High School Hall of Fame (2014), National Federation of State High School Associations Hall of Fame (2014), Colbert County High School (Leighton, AL) Hometown Hall of Fame (2012), Little League Baseball Hall of Fame (2008) and the Baltimore Sun Business and Civic Hall of Fame (2020)...An avid golfer, Ozzie's dream foursome would include Bear Bryant, Tiger Woods, Michael Jordan and himself...Newsome and his wife, Gloria, live in Cockeysville, MD...Their son, Michael Ryan, graduated from Alabama.

RAVENS HONORS UNDER NEWSOME

Under Ozzie Newsome's guidance, the Ravens produced five all-time *AP* Player of the Year honors and one *AP* NFL MVP. Baltimore also had two players earn Defensive ROY, two garner Super Bowl MVP honors and three enshrined in the Pro Football Hall of Fame. All of these standout players (below) are Newsome draft picks.

57

| Draft Pick (Year) Major Accolade | |
|---|----|
| Jonathan Ogden (1996)Pro Football Hall of Fame (2013) | |
| Ray Lewis (1996)Pro Football Hall of Fame (2018) | |
| 2000 & 2003 Defensive POY | |
| Super Bowl XXXV MVP | |
| Peter Boulware (1997)1997 Defensive Rookie of the Ye | ar |
| Jamal Lewis (2000)2003 Offensive POY | |

| Draft Pick (Year) | Major Accolade |
|----------------------|----------------------------------|
| Ed Reed (2002) | Pro Football Hall of Fame (2019) |
| | 2004 Defensive POY |
| Terrell Suggs (2003) | 2003 Defensive ROY |
| | 2011 Defensive POY |
| Joe Flacco (2008) | Super Bowl XLVII MVP |
| Lamar Jackson (2018) | 2019 NFL MVP |



PAT MORIARTY

SR. ADVISOR TO THE GENERAL MANAGER

COLLEGE: GEORGIA TECH BORN: 5/19/55, CLEVELAND, OH EXP. (NFL/RAVENS): 31/28 (1 PLAYING, 30 FRONT OFFICE)



PAT MORIARTY has been a key part of the franchise since 1994. A longtime member of the personnel staff, Moriarty was one of the NFL's original "capologists." He oversees the management and strategic planning of the Baltimore salary cap. He has negotiated hundreds of player contracts and works closely with Nick Matteo on the team's salary cap administration, roster management and the day-today operations of the player personnel department. Over the course of 28 years, Moriarty has negotiated player contracts totaling over \$1 billion. He has worked on the contracts for over 150 draft choices, as well as numerous free agents. He also analyzes draft-day trades each spring. Moriarty works closely with GM Eric DeCosta in many areas, including helping to coordinate the budgets of the scouting, coaching, equipment, football video, training, and strength and conditioning departments. In 2008, Moriarty was part of an eight-member committee to select head coach John Harbaugh.

1996-2023: (with Baltimore) 2022: Named Sr. Advisor to the GM. 2020: Re-negotiated the contract of Pro Bowl CB Marlon Humphrey, who signed a five-year extension. 2019: Renegotiated the contracts of Pro Bowlers G Marshal Yanda and DT Brandon Williams. 2018: Signed all 12 draft picks and free agent WRs Michael Crabtree and John Brown, as well as restricted free agent WR Willie Snead IV. 2017: Negotiated a multi-year contract extension for DT Brandon Williams and signed free agents CB Brandon Carr and S Tony Jefferson. both of whom started every game in '17. 2016: Negotiated a multi-year contract extension for Super Bowl XLVII MVP Joe Flacco and signed free agents WR Mike Wallace, TE Benjamin Watson and S Eric Weddle, who earned two trips to the Pro Bowl as a Raven. 2015: Negotiated a contract extension for CB Jimmy Smith and P Sam Koch. 2013-14: Re-signed a number of key Ravens free agents, including RB Justin Forsett, who earned his first Pro Bowl, and Pro Bowl WR Steve Smith Sr. to multi-year deals ('14)...Re-signed Flacco to a six-year contract and signed free agents DL Chris Canty and OLB Elvis Dumervil to multi-year deals ('13). 2010-12: Extended the contracts of defensive starters S Bernard Pollard and CB Lardarius Webb ('12) and negotiated a longterm deal for Koch ('11)...Ravens traded for and then signed Pro Bowl WR Anguan Boldin ('10) and signed standout free agent DE Cory Redding. 2008-09: In 2009, team re-signed LB Ray Lewis to finish his career in Baltimore and added quality free agent veterans, including six-time Pro Bowl C Matt Birk, K Billy Cundiff, CB Domonique Foxworth and CB/RS Chris Carr, to improve the roster...In 2008, Ravens signed Pro Bowl special teamer Brendon Ayanbadejo. 2005-07: Ravens traded for QB Steve McNair in 2006, and in 2007, for RB Willis McGahee, who earned his first Pro Bowl with Baltimore...Moriarty also re-negotiated the contracts of two key Ravens defensive

players: NT Kelly Gregg and Pro Bowl S Ed Reed...Also resigned OLB Jarret Johnson and Pro Bowl LB Bart Scott... In free agency, Moriarty negotiated the contracts for key additions DE Trevor Pryce, WR Derrick Mason and CB Samari Rolle...Named VP of football administration in '05. 1997-2004: Re-negotiated the contracts of several other pivotal players, including Pro Bowler TE Todd Heap and Hall of Famers LB Ray Lewis and T Jonathan Ogden, allowing the team to remain competitive while staying within the confines of the salary cap. 1996: When the franchise moved to Baltimore, Moriarty was named the organization's chief financial officer.

1994-95: (with Cleveland) Joined the Browns' front office in 1994 as the director of business operations.

1982-93: Was involved in commercial banking in the Cleveland area. **1988-93:** Worked for Key Bank in Cleveland in the corporate lending division.

NFL PLAYER (1979-81): 1980-81: Spent NFL training camps with Browns and Dolphins. **1979:** Moriarty's NFL career began as a rookie free agent RB for the Cleveland Browns in 1979... Scored 2 TDs and also played on special teams.

COLLEGE/PERSONAL: Earned a bachelor's degree in industrial management from Georgia Tech, where he was a three-year starter at RB...Later earned his master's degree (1993) in business administration from John Carroll University... Earned All-State honors in both football and track at Benedictine (Cleveland, OH) HS and was inducted into the school's Athletic Hall of Fame in 2002...Brother, Tom, played five years in the NFL as a DB, four with Atlanta and one with Pittsburgh... Moriarty, who is on the NFL Management Council's Working Club Executive Committee for the 17th-straight year, is a graduate of the University of Baltimore School of Law...Has been a guest speaker at numerous events, including Loyola University, Univ. of Maryland Law School, Univ. of Maryland Business School and the Univ. of Baltimore School of Law, where he spoke on sports and entertainment law...Moriarty joined the Board of the Claire Marie Foundation, which provides clarity and hope in the fight against adolescent and young adult melanoma through awareness, education and prevention...He is also on the Board of Advisors for the Univ. of Baltimore School of Law...Has participated in the annual Ravens' event, A Purple Evening (football sessions for women), speaking on the NFL's salary cap...He and his wife, Lynn, are the parents of son, Kevin, owner and operator of Pure Water Maryland, who played midfield on the 2012 NCAA National Championship Loyola University lacrosse team, and daughters, Laura, an Estate Manager for Jason Blum, founder and CEO of Blumhouse Productions, a film and television production company in Los Angeles, and Katherine, who married her husband, Conor Barr in the 2022 offseason...Kevin and his wife, Katharine, have a son, Trevor (1).

JOE HORTIZ is in his 26th season with the Rayens and fifth as director of player personnel. Hortiz works closely with George Kokinis, the team's other director of player personnel, to oversee all aspects of college and pro scouting for Baltimore. The pair serve as GM Eric DeCosta's chief personnel evaluators. Baltimore recorded a franchise-best 14-2 season in 2019, earning its second-straight AFC North title. Including the year 2019 MVP Lamar Jackson was selected (2018), Hortiz spent 10 seasons (2009-18) as the Ravens' director of college scouting. He was responsible for all aspects of the college process, coordinating the schedules and cross-checking duties of the area and national scouts. Hortiz also managed the team's draft preparation and the evaluation and ranking process of hundreds of NFL draft-eligible prospects. Hortiz, who joined the organization in 1998, spent eight years as a scout for Baltimore, covering the Northeast and Southeast regions before becoming a national scout for three seasons (2006-08). In 2007, the Ravens selected Auburn G Ben Grubbs (29th overall), who was scouted by the fellow Auburn alum Hortiz and became a Pro Bowler in 2011. A graduate of the Ravens' "20/20 Club" (see chart on page 63), Hortiz originally joined Baltimore as a personnel assistant in 1998.

1998-2023: (with Baltimore) 2023: In the first round, the Ravens chose WR Zay Flowers (No. 22, Boston College)...Undrafted free agent FB Patrick Ricard ('17) earned his fourth-straight Pro Bowl following the '22 season. 2022: Selected S Kyle Hamilton (No. 14, Notre Dame) and C Tyler Linderbaum (No. 25, Iowa) in the first round...Linderbaum started all 17 games at center and earned PFWA All-Rookie Team honors. 2021: WR Rashod Bateman (No. 27) and OLB Odafe Oweh (No. 31) both made an impact as rookies, while Oweh earned AFC Def. Player of the Week (Week 2) and was named to the PFWA All-Rookie Team. 2020: Ravens selected LSU LB Patrick Queen in the first round, and he later went on to earn 2020 All-Rookie Team honors. 2019: Several Ravens draft picks earned their first Pro Bowl honors during Baltimore's franchise-best 14-2 season: TE Mark Andrews ('18 draft), T Orlando Brown Jr. ('18), CB Marlon Humphrey ('17), Jackson ('18), OLB Matthew Judon ('16) and T Ronnie Stanley ('16). 2018: Jackson (No. 32 overall) was selected in the first round...Brown Jr. and Andrews (both third round) played all 16 games, while Andrews set a franchise record for most receiving yards (552) by a rookie TE in a season. 2017: Baltimore selected Humphrey with the 16th-overall pick, and as a rookie, he tallied 34 tackles (30 solo) 2 INTs and 11 PD. 2016: Ravens have had significant contributions from the draft class, including starts from Stanley (first round), G/T Alex Lewis (fourth), CB Tavon Young (fourth) and Judon (fifth), who signed a multi-year contract with NE following the 2020 season. 2015: TE Nick Boyle (fifth round) played all 16 games, helping lead a young TEs group...Fourth-rounder OLB Za'Darius Smith earned a lucrative deal with the Packers following 2018 season and made his first Pro Bowl in '19. 2014: First-rounder

LB C.J. Mosley (17th overall) became first-ever Ravens rookie to earn Pro Bowl honors (the four-time Pro Bowler was also named in 2016, 2017 and 2018)...Mosley became the highest paid inside LB in the NFL when he signed with the Jets in the '19 offseason. **2013**: Ravens selected four players, including NT Brandon Williams, who spent nine seasons as the key cog in the middle of the Ravens' D-line (2013-21)...Draft picks C Ryan Jensen, FB Kyle Juszczyk and T Rick Wagner, each of whom developed into premier NFL players at their respective positions, earned multi-year contracts with other NFL clubs. 2012: Ravens drafted Alabama OLB Courtney Upshaw (second round), Iowa State G Kelechi Osemele (second) and Temple RB Bernard Pierce (third), all of whom helped the Ravens win Super Bowl XLVII...Osemele is a two-time Pro Bowler (2016-17) and named first-team All-Pro in 2016. 2011: Selected CB Jimmy Smith (Colorado) and WR Torrey Smith (Maryland) in the first two rounds...Torrey set team rookie receiving records in catches (50), yards (841) and TDs (7)...Jimmy spent 11 seasons in the Baltimore defensive backfield...OLB Pernell McPhee (fifth) and QB Tyrod Taylor (sixth) were also selected. 2010: Ravens drafted key contributors TEs Ed Dickson (third round) and Dennis Pitta (fourth), DE Art Jones (fifth) and WR/RS David Reed (fifth), who had the NFL's longest KOR (103 yards), setting a then-franchise record in 2010. 2009: Promoted to director of college scouting after eight years as an area scout...In Hortiz's first draft as head of college scouting, Baltimore selected All-Rookie Team performer T Michael Oher (Mississippi) with the 23rd-overall selection and CB/RS Lardarius Webb (Nicholls State). 2008: Scouted players across the country, with a primary focus on the eastern half, where seven of 10 Ravens draft picks, including Super Bowl XLVII MVP QB Joe Flacco, were selected in the '08 NFL Draft. 2007: Team's first-round draft pick G Ben Grubbs was selected from Hortiz's focus area and attended his alma mater (Auburn). 2006: Promoted to national scout... Covered the eastern half of the country, including the Big East, Big Ten, MAC, ACC, SEC and Conference USA. 2003-05: Served as Ravens Southeast area scout and covered the SEC, ACC and C-USA. 2001-02: Scouted the Northeast. 1998-2000: Worked with the pro and college scouting staffs as a football personnel assistant...Responsibilities included assisting then-GM Ozzie Newsome and Sr. VP of football administration Pat Moriarty, who manages the salary cap, and performing "the box" workout across the country for three spring seasons.

COLLEGE/PERSONAL: Joe and his wife, Jennifer, have four boys, Joey (16), Jack (15), Jameson (12) and Julian (10)... While earning his B.S. in accounting from Auburn, Joe was an undergraduate assistant coach for Terry Bowden and the Tigers' football team from 1995-97...Worked with both the QBs and WRs and coached the scout team LBs and secondary... Also coordinated Auburn's summer football camps...Jennifer is also an Auburn alum...Son of Joe and Marlene Hortiz, Joe attended Salesianum (Wilmington, DE) HS.



GEORGE KOKINIS DIRECTOR OF PLAYER PERSONNEL

COLLEGE: HOBART BORN: 2/27/67, WETHERSFIELD, CT EXP. (NFL/RAVENS): 33/27



Now in his 33rd NFL season, **GEORGE KOKINIS** is one of the longest-tenured Ravens in Baltimore's player personnel department. Kokinis is one of GM Eric DeCosta's chief personnel evaluators and works closely with Joe Hortiz to oversee all aspects of college and pro scouting for Baltimore. Kokinis began his NFL career with the Cleveland Browns in 1991, moving with the franchise to Baltimore in 1996. After advancing through the scouting ranks in the early seasons, Kokinis was named the Ravens' director of pro personnel in 2003 and spent six seasons at the post. He was hired to be the Cleveland Browns' general manager in 2009. As a longtime member of Ozzie Newsome's staff, Kokinis returned to the franchise in 2010, bringing a wealth of player personnel experience and knowledge back to Baltimore.

2010-23: (with Baltimore): 2019: The personnel department made 139 roster transactions that aided in a franchise-best 14-2 season for the Ravens, who earned their second-straight AFC North title...Named director of player personnel by new general manager Eric DeCosta following the draft... Under DeCosta's leadership, Kokinis and Joe Hortiz, the team's two directors, oversee all college and pro scouting efforts. 2010: Re-joined the team as the Ravens' senior personnel assistant.

2009: (with Cleveland) **2009:** Named the Browns' general manager on Jan. 26, 2009.

1996-2008: (with Baltimore) **2003-08:** Kokinis became the team's director of pro personnel in 2003, overseeing all aspects of the pro football personnel department...In his six years as director, his role included assisting evaluating free agent talent, monitoring waiver wire transactions, and handling contract negotiations for later-round draft picks.

2000-02: Promoted to the Ravens' assistant director of propersonnel in 2000, the year Baltimore won Super Bowl XXXV... Conducted the advance scouting of Ravens opponents and provided reports to the coaches. 1996-99: Was the Ravens' Northeast area scout for four years before moving over to propersonnel...Was among the group of Browns' staffers invited by Art Modell to move to Baltimore with the franchise.

1991-95: (with Cleveland) Began his NFL scouting career with the Browns in 1991 after serving an internship in the team's operations department.

COLLEGE/PERSONAL: Graduated from Hobart College with a B.A. in psychology and earned his master's degree in sports management at the University of Richmond (1991), while working as a graduate assistant coach for the Spiders' baseball team...He played both football and baseball during his collegiate career, earning ECAC Baseball Player of the Year honors in 1989 as a pitcher for the Statesmen, and was selected to represent the conference in a New York vs. New Jersey All-Star Game played at Yankee Stadium...Kokinis was a two-sport athlete at Wethersfield (CT) HS...George and his wife, Elizabeth, have a daughter, Marissa, a 2021 Vasaar College graduate, and twins, Peter, a freshman at Washington College, and Ella, a freshman at Northwestern.

"George has been with us from the beginning. We've worked together for over 20 years. Not only is he one of the best player evaluators and personnel guys in the league, but he is one of my top trusted advisers and friends. I value his substantial football knowledge and his recommendations in helping build our team. Plain and simple, George helps us win football games."

- EVP & GM Eric DeCosta

RAVENS HOMEGROWN PRO BOWLERS **Pro Bowls Pro Bowls** Year Drafted (Rd.) Name Year Drafted (Rd.) Name 1996 (1st) LB Ray Lewis 13 2020 (3rd) **RS Devin Duvernay** 2 1996 (1st) T Jonathan Ogden 11 2001 (1st) TE Todd Heap 2 2002 (1st) S Ed Reed 9 2018 (1st) QB Lamar Jackson 2 2 2007 (3rd) G Marshal Yanda 8 2016 (5th) **OLB Matthew Judon** 2003 (1st) **OLB Terrell Suggs** 7 1996 (5th) WR/RS Jermaine Lewis 2 2006 (1st) FB Le'Ron McClain 2 DT Haloti Ngata 5 2007 (4th) 2012 (RFA) K Justin Tucker # 6 2000 (6th) **OLB Adalius Thomas** 2 G Ben Grubbs **OLB Peter Boulware** 4 2007 (1st) 1997 (1st) 2015 (RFA) LS Morgan Cox # 4 2020 (RFA) QB Tyler Huntley # 2014 (1st) LB C.J. Moslev 4 2013 (4th) FB Kyle Juszczyk 1 **CB Chris McAlister** 3 2006 (6th) P Sam Koch 1999 (1st) **RB Jamal Lewis** FB Patrick Ricard # 4 2000 (1st) 2017 (RFA) **TE Mark Andrews** 3 2002 (RFA) LB Bart Scott # 2018 (3rd) 2017 (1st) **CB Marlon Humphrey** 2016 (1st) T Ronnie Stanley 2008 (2nd) **RB Ray Rice** 3 2013 (3rd) **DT Brandon Williams** 2018 (3rd) T Orlando Brown Jr. # Undrafted rookie free agent; Bold indicates 2022 Pro Bowler



NICK MATTED VICE PRESIDENT OF FOOTBALL ADMINISTRATION

COLLEGE: PENN / RUTGERS LAW SCHOOL BORN: 8/26/84, RAMSEY, NJ EXP. (NFL/RAVENS): 15/5



NICK MATTEO, who is in his fifth season in Baltimore, oversees all areas of football administration, including day-to-day salary cap management, and all roster transactions. Since joining the club in 2019, Matteo has negotiated the contracts of all 43 draft picks, plus several free agents, and has worked on the extensions for a number of key Ravens, including the recent contract extensions of QB Lamar Jackson, LB Roquan Smith, K Justin Tucker, and TE Mark Andrews. He is the Ravens' key liaison with the NFL Management Council and NFL Players Association. During the 2020-21 seasons, Matteo worked with former Ravens president Dick Cass and other senior staff members to navigate the League's COVID-19 protocols as the Infection Control Officer (ICO). Matteo was the Ravens' main communicator with the League office regarding COVID-19 pandemic matters and helped create the Ravens' Infectious Disease Emergency Response (IDER) plan.

2019-23: (with Baltimore) 2023: Negotiated contract for free agent WR Odell Beckham Jr. and assisted GM Eric DeCosta on extensions for QB Lamar Jackson and LB Roquan Smith. 2022: Negotiated the contract for free agents S Marcus Williams and T Morgan Moses as well as the extension of K Justin Tucker. 2021: Promoted to Vice President of Football Administration...Oversaw the contract negotiations for free agent G Kevin Zeitler, OLB Tyus Bowser and the extension of TE Mark Andrews. 2020: Negotiated contract extensions for LT Ronnie Stanley, S Chuck Clark and P Sam Koch. 2019: Handled negotiations for the contracts of CB Marcus Peters and FB Pat Ricard...Hired by new GM Eric DeCosta to be the team's Director of Football Administration.

2010-18: (with National Football League) Served in several roles in the NFL Management Council for nine years, eventually becoming the NFL's Senior Director of Labor Operations...Matteo was the main contact for all NFL club executives on various subjects, including player contracts, salary cap matters, and collective bargaining agreement issues...Contributed to the drafting and negotiation of the 2011-2020 NFL Collective Bargaining Agreement...Acted as a liaison between labor operations and other NFL departments including legal and football operations...Worked as a game operations monitor at preseason, regular season, and postseason games.

COLLEGE/PERSONAL: Matteo holds four degrees, first obtaining a B.A. from the University of Pennsylvania, where he was also a member of the varsity wrestling team...He later earned his MBA and a masters in sports administration at Ohio University before graduating from Rutgers Law School...A member of the New Jersey State Bar Association, he has also earned a certificate in business analytics from Penn's Wharton Business School and a certificate in machine learning from MIT...In both 2020 and 2021, Matteo was named to *The Athletic*'s "NFL 40 Under 40" list, which highlights rising stars across the league under the age of 40...He is a past member of the NFL Management Council Working Group Club Executive Committee...Matteo is also the president of the Board of Directors of the Pennsylvania Regional Training Center in Philadelphia, an organization that operates under USA Wrestling...He is also a longtime board member of Penn Wrestling's Grapplers Club...A native of Ramsey, NJ, Matteo is a graduate of Bergen Catholic (Oradell, NJ) HS...Nick married his wife, Allie, in 2022.

SUCCESS ACROSS THE BOARD

- 1st Jonathan Ogden ('96), Ray Lewis ('96), Peter Boulware ('97), Chris McAlister ('99), Jamal Lewis ('00), Todd Heap ('01), Ed Reed ('02), Terrell Suggs ('03), Haloti Ngata ('06), Ben Grubbs ('07), Joe Flacco ('08), Michael Oher ('09), Jimmy Smith ('11), C.J. Mosley ('14), Ronnie Stanley ('16), Marlon Humphrey ('17), Lamar Jackson ('18), Marquise Brown ('19), Patrick Queen ('20), Rashod Bateman ('21), Odafe Oweh ('21), Kyle Hamilton ('22), Tyler Linderbaum ('22)
- 2nd Jamie Sharper ('97), Anthony Weaver ('02), Ray Rice ('08), Paul Kruger ('09), Torrey Smith ('11), Courtney Upshaw ('12), Kelechi Osemele ('12), Tyus Bowser ('17), J.K. Dobbins ('20)
- 3rd Casey Rabach ('01), Marshal Yanda ('07), Lardarius Webb ('09), Brandon Williams ('13), Orlando Brown Jr. ('18), Mark Andrews ('18), Devin Duvernay ('20), Justin Madubuike ('20)
- 4th Edwin Mulitalo ('99), Brandon Stokley ('99), Edgerton Hartwell ('01), Jarret Johnson ('03), Le'Ron McClain ('07), Dennis Pitta ('10), Kyle Juszczyk ('13), Za'Darius Smith ('15), Tavon Young ('16), Anthony Averett ('18), Isaiah Likely ('22)
- 5th Jermaine Lewis ('96), Dawan Landry ('06), Arthur Jones ('10), Pernell McPhee ('11), Rick Wagner ('13), Nick Boyle ('15), Matthew Judon ('16), Broderick Washington ('20)
- 6th Adalius Thomas ('00), Chester Taylor ('02), Sam Koch ('06), Tyrod Taylor ('11), Ryan Jensen ('13), Darren Waller ('15), Chuck Clark ('17), Bradley Bozeman ('18), DeShon Elliott ('18)
- 7th DeAngelo Tyson ('12), Michael Campanaro ('14), Zach Sieler ('18), Geno Stone ('20)
- Rookie Mike Flynn ('97), Priest Holmes ('97), Will Demps ('02), Bart Scott ('02), Ma'ake Kemoeatu ('02), Jameel McClain ('08), Dannell Ellerbe ('09), Morgan Cox ('10), Josh Bynes ('11), Justin Tucker ('12), James Hurst ('14), Zach Orr ('14), Patrick Onwuasor ('16), Michael Pierce ('16), Matt Skura ('16), Patrick Ricard ('17), Chris Board ('18), Gus Edwards ('18), Patrick Mekari ('19), Tyler Huntley ('20)



VINCENT NEWSOME SENIOR PLAYER PERSONNEL EXECUTIVE

COLLEGE: WASHINGTON
BORN: 1/22/61, BRAINTREE, ENGLAND
EXP. (NFL/RAVENS): 41/28 (10 PLAYING, 31 SCOUTING)



VINCENT NEWSOME is in his 28th season with the franchise. his 31st campaign in personnel and his 41st year overall in the NFL. He spent 10 years as an NFL safety on two teams before moving into the scouting ranks. As the senior player personnel executive, Newsome is involved in all of the team's personnel matters. He works with Eric DeCosta, Joe Hortiz and George Kokinis, assisting on all matters related to football operations and player personnel. Newsome's responsibilities entail analyzing NFL rosters, reviewing the waiver wire daily and evaluating each year's free agency market. Newsome also is tasked with evaluating Ravens players, advance scouting of Ravens opponents, assisting with free agent workouts and communicating with player agents. He also scouts the annual college All-Star games and visits some schools in the fall. In 2008, he served on the eight-member committee to interview and select Ravens head coach John Harbaugh. Newsome originally joined the franchise's personnel department in 1993 (while in Cleveland) and is one of the longest-tenured scouts in the organization.

1996-2023: (with Baltimore) 2021: Ravens signed free agent G Kevin Zeitler and selected eight draft picks, including WR Rashod Bateman and OLB Odafe Oweh in the first round of the draft. 2020: DE Calais Campbell was acquired via trade, while DE Derek Wolfe signed as a free agent to strengthen the defense...Campbell earned his sixth Pro Bowl nod... First-rounder LB Patrick Queen earned All-Rookie team honors and led the team with 105 tackles. 2019: Ravens signed Pro Bowlers ST Justin Bethel, RB Mark Ingram and S Earl Thomas...Ingram and Thomas earned Pro Bowl honors in their first season in Baltimore...Named senior player personnel executive prior to the season. 2018: Ravens bolstered offense by signing three veteran WRs: John Brown, Michael Crabtree and Willie Snead IV. 2014-17: Ravens signed key free agents CB Brandon Carr, RB Justin Forsett, S Tony Jefferson, WR Steve Smith Sr., WR Mike Wallace, TE Benjamin Watson, and S Eric Weddle, adding valuable depth to the roster...Weddle (2016-18) and Forsett (2014) earned Pro Bowl honors as Rayens, 2013: Was selected to attend the NFL's Career Development Symposium for upper management personnel at the Wharton School of Business in Philadelphia...Ravens continued to build following Super Bowl XLVII victory, acquiring Pro Bowl OLB Elvis Dumervil and DE Chris Canty. 2012: Ravens acquired

key free agent WR/RS Jacoby Jones ('12), who earned his first Pro Bowl in 2012 and helped the Ravens win Super Bowl XLVII. 2010: Ravens traded for Pro Bowl WR Anguan Boldin. who provided solid leadership and was a key contributor in the Super Bowl run. **2009**: Named the Ravens' director of pro personnel...Newsome's first evaluation and acquisition was free agent C Matt Birk (six-time Pro Bowler). 2003-08: Was the team's assistant director of pro personnel for six years, handling advance scouting of Ravens opponents, as well as evaluating talent in the CFL...Newsome conducted free agent workouts during the regular season and assisted the college scouting staff by evaluating talent for the NFL Draft...Baltimore secured a number of key free agents, including three-time Pro Bowl special teamer Brendon Ayanbadejo. 2000-02: Was the Ravens' western college supervisor, covering players from California to Wisconsin. 1996-99: Became the Ravens' West area scout upon the team's move to Baltimore...Over the years, key acquisitions from Newsome's scouting areas have had success and are recognized league-wide, including Hall of Famer T Jonathan Ogden and Pro Bowlers CB Chris McAlister, TE Todd Heap and OLB Terrell Suggs, the 2003 Defensive Rookie of the Year and 2011 NFL Defensive Player of the Year.

1993-95: (with Cleveland) Spent three years as a special assignment scout evaluating skill positions nationally... Joined the Browns' personnel department after retiring from the NFL after a 10-year playing career in the spring of 1993.

NFL PLAYER (1983-92): Was a standout safety for the Los Angeles Rams and Cleveland Browns...Finished his 10-year career with 763 tackles (526 solo), 4 sacks, 62 PD, 17 INTs, 7 FFs and 9 FRs...Led the Rams in tackles his last two seasons... Was honored by his Rams teammates in 1989 with the Ed Block Courage Award after missing 10 games with a neck injury...In 1985, was both the Rams' Special Teams Player of the Year and a *Sports Illustrated* All-Pro at safety...Was originally a fourth-round draft selection by the Rams in 1983.

COLLEGE/PERSONAL: Earned honorable mention All-America honors as a DB his senior year at Washington...Led the secondary with 69 tackles, recording 4 INTs...Was president of Alpha Phi Alpha fraternity and majored in psychology... Attended Vacaville (CA) HS, where he was a three-sport athlete (football, basketball and track)...Vincent and his wife, Tasha, have three daughters, Candace, Emerald and Victoria.

MOST SUPER BOWL TITLES SINCE 2000 SEASON

The Baltimore Ravens have won two Super Bowl titles during their first 26 seasons, capturing the Lombardi Trophy in 2000 and 2012. Baltimore is just one of six NFL franchises to win multiple World Championships since 2000.

| Titles | Team |
|--------|-----------------------------|
| 6 | New England Patriots |
| 2 | Baltimore Ravens |
| | |

2 Baltimore Ravens 2 Kansas City Chiefs 2 New York Giants

2 Pittsburgh Steelers2 Tampa Bay Buccaneers

Seasons 2001, '03, '04, '14, '16, '18

2000, 2012 2019, 2022 2007, 2011 2005, 2008

2001, 2020







DAVID BLACKBURN DIRECTOR OF COLLEGE SCOUTING

COLLEGE: DEPAUW BORN: 5/26/82, INDIANAPOLIS, IN EXP. (NFL/RAVENS): 17/17



DAVID BLACKBURN, who is in his 17th season in Baltimore, was promoted to director of college scouting in 2022 and oversees the college scouting process for the Ravens. Since he joined the team in 2007, Blackburn has worked his way up the scouting ranks, starting out as a player personnel assistant, then advancing to area scout and finally national scout the past two years (2020-21). Prior to his national scout appointment, Blackburn spent seven years covering schools from the Pac-12, Mountain West, Sun Belt and Big Sky conferences. During that time, as part of the Ravens' scouting process, Blackburn performed cross-checking player evaluations from other scouting areas, evaluating, viewing tape and ranking those prospects considered "draftable" by the Ravens.

2007-23: (with Baltimore) 2022: Promoted to director of college scouting following the draft, 2020-21: Served as a national scout for the Ravens and evaluated players across the country...QB Tyler Huntley, who (Utah) signed as an undrafted free agent in 2020, earned the backup spot behind Lamar Jackson, and has earned eight starts at QB over the last three seasons. 2018-19: Ravens signed versatile OL Patrick Mekari (Cal), who made the team as an undrafted free agent in 2019 and earned a contract extension after the '21 season. 2014-15: Ravens selected TE Crockett Gillmore (Colorado State, 2014) and RB Javorius Allen (USC, 2015) from his area. 2013: Ravens drafted C Ryan Jensen, who became a full-time starter in '17 and signed a multi-year contract with Tampa Bay after the 2017 season...Named West area scout. 2012: Named an area scout following the draft. 2007-11: After joining the team as a player personnel assistant in

2007, Blackburn served a number of roles within the team's scouting department, including preparing advance scouting reports of upcoming opponents, analyzing free agent prospects for pro personnel, scouting draftable collegiate players at multiple schools and helping coordinate inseason free agent player workouts/visits.

2006: (with Butler University) Graduate assistant coach for the Bulldogs' defensive backs.

COLLEGE/PERSONAL: David graduated from DePauw with a degree in economics and minor in history in 2004...Was a four-year starter and captain (senior year) at cornerback for the Tigers, becoming the school's only four-time All-SCAC (Southern Collegiate Athletic Conference) selection...He still holds the program's career record for passes defended (interceptions and breakups) with 50 and is tied for 11th in school history with 11 career INTs...In 2021, David was inducted into DePauw's Athletics Hall of Fame as part of the 2020 class...He was also a 2018 DePauw Young Alumni Award recipient...In 2005, David was named to the SCAC's 15th Anniversary Football Team...He earned a spot in the Management Fellows Program for business and entrepreneurship at DePauw and has served on both the DePauw Alumni Association Board of Directors and the DePauw Board of Visitors... Was a captain at safety for Ben Davis (Indianapolis, IN) HS...Ben Davis was undefeated (15-0) and won the 5A State Championship during Blackburn's senior year...Also played baseball (four years) and basketball (two years) in high school...David and his wife, Kishia, have two sons, David III (7) and Khyris (2), and daughter, Aubree (5).

THE "20/20 CLUB"

The Ravens' "20/20 Club" includes members of the team's personnel staff who started with the Ravens as young assistants and grew into evaluators with more input. The term "20/20" refers to hiring 20-year-olds for \$20,000. According to executive vice president Ozzie Newsome: "The guys actually started when they were a little older than 20 and for more than \$20,000, but that's what we call them."



"20/20 CLUB" GRADUATES (Includes Current Personnel Staff)

| Name | Joined Ravens | Current Title | Name | Joined Ravens | Current Title |
|----------------|----------------------|--------------------------------|-----------------|----------------------|-----------------------|
| George Kokinis | 1991 (with Browns) | Director of Player Personnel | Brandon Berning | 2015 | Midwest/SW Area Scout |
| Eric DeCosta | 1996 | EVP/General Manager | Joey Cleary | 2015 | Southeast Area Scout |
| Joe Hortiz | 1998 | Director of Player Personnel | Corey Frazier | 2017 | West Coast Area Scout |
| Mark Azevedo | 2005 | Asst. Dir. of Player Personnel | "Q" Attenoukon | 2017 | Area Scout |
| David Blackbur | n 2007 | Director of College Scouting | Patrick McDono | ugh 2018 | Northeast Area Scout |
| Andrew Raphae | el 2013 | National Scout | Chas Stallard | 2018 | Southwest Area Scout |



MARK AZEVEDO

ASST. DIRECTOR OF PLAYER PERSONNEL

COLLEGE: COLBY BORN: 2/17/82, PLYMOUTH, MA EXP. (NFL/RAVENS): 19/19



MARK AZEVEDO, who is in his 19th year with Baltimore, was promoted to assistant director of player personnel in 2022. Azevedo works closely on all scouting efforts with directors of player personnel Joe Hortiz and George Kokinis, both on the college and pro sides. Azevedo spent six years as the Ravens' Northeast area scout, covering schools from the ACC, AAC, Big Ten, Big 12, Ivy League, MAC, MEAC and SEC. Following each year's draft, Azevedo coordinates the post-draft free agent signing process. For 16-consecutive years, at least one undrafted Ravens rookie free agent earned a spot on the opening-day roster (2004-19). Azevedo also helps evaluate prospects on the eastern half of the country, scouting and ranking those considered "draftable" by the Ravens.

2005-23: (with Baltimore) 2022: Promoted to assistant director of player personnel. 2020: Promoted to assistant director of college & pro personnel, 2019: Ravens posted a franchise-best 14-2 record and a second-straight AFC North title...Evaluated prospects on the eastern half of the country as assigned...Named player personnel coordinator following the draft, 2017: Ravens drafted S Chuck Clark and signed DL/FB Pat Ricard as a RFA...The two played 15 and 16 games, respectively, as rookies, and Ricard earned Pro Bowl honors as a fullback in 2019 and 2020. 2016: Team signed 2019 starting C Matt Skura as an undrafted rookie free agent. 2015: Ravens drafted TE Nick Boyle, who earned a contract extension in '19 and has become one of the NFL's best blocking tight ends, in the fifth round, 2013: Named team's Northeast area scout. 2012: Following the draft, was elevated to cover the Southeast area, including the SEC and ACC, among other southern conferences. 2010: Named an

area scout and assisted with the evaluation of college talent in the Southeast, Southwest and Midwest regions. **2009**: Named a pro scout...Also served as one of two advance scouts (with then-assistant director of pro & college personnel Chad Alexander, now with the Jets) for seasonal opponents. **2007-08**: Worked on team advance reports for the pro personnel department...Also evaluated talent from 20 colleges covering the East Coast from Maine to Virginia...Assisted Sr. VP of football operations Pat Moriarty in studying player contracts and salaries...Helped track and evaluate upcoming free agents...Coordinated pre-draft player visits. **2006**: Advanced the opponents' special teams units. **2005**: Joined Ravens as a player personnel assistant.

2004: (with Springfield College) Graduate assistant coach for the FBs...Assisted with recruiting in Florida, Massachusetts and Pennsylvania.

2003: **(with Colby College)** Worked with the football staff as a student with graduate assistant responsibilities.

COLLEGE/PERSONAL: A four-year contributor at TE for Colby College...Won the Paul "Ginger" Frazier award after his senior season...Graduated with a degree in American studies and minor in administrative science in 2004... Attended Silver Lake Regional (Kingston, MA) HS, where he was captain of the football team his senior year, earning two letters...Also earned one letter in track...Mark and his wife, Meghan, who worked in the Ravens' front office for three years, have two sons, Mason (8) and Logan (5)...The family resides in Severna Park, MD.

RAVENS ROOKIE FREE AGENT SUCCESS

The Ravens have recruited and signed a number of undrafted rookie free agent gems in their 27 seasons (1996-2022):

| | | | Ravens | | | | Ravens |
|-----------------|-----------------|-------------|---------|----------|------------------|--------------------|--------|
| Position | Player | Year Signed | GP/GS | Position | Player | Year Signed | GP/GS |
| RB | Priest Holmes | 1997 | 48/19 | S | Brynden Trawick | 2013 | 38/1 |
| С | Mike Flynn | 1997 | 133/115 | Т Т | James Hurst | 2014 | 90/44 |
| DE | Marques Douglas | 2000 | 55/32 | LB | Zachary Orr | 2014 | 46/15 |
| FB | Alan Ricard | 2000 | 55/32 | LB | Patrick Onwuasor | 2016 | 57/32 |
| S | Will Demps | 2002 | 57/46 | DT | Michael Pierce | 2016 | 63/33 |
| DT | Ma'ake Kemoeatu | 2002 | 76/34 | G/C | Matt Skura | 2016 | 54/51 |
| LB | Bart Scott | 2002 | 109/58 | 1 | | | - , - |
| LB | Jameel McClain | 2008 | 87/55 | FB/DL | Patrick Ricard | 2017 | 87/46 |
| LB | Dannell Ellerbe | 2009 | 46/14 | LB | Chris Board | 2018 | 63/2 |
| LS | Morgan Cox | 2010 | 165/0 | RB | Gus Edwards | 2018 | 52/17 |
| K | Justin Tucker | 2012 | 178/0 | G/C | Patrick Mekari | 2019 | 54/29 |
| WR | Marlon Brown | 2013 | 38/15 | QB | Tyler Huntley | 2020 | 15/8 |

Quick Hit: LB Bart Scott ('06), K Justin Tucker ('13, '16, '19, '20, '21, '22), LS Morgan Cox ('15, '16, '19, '20), FB/DL Patrick Ricard ('19, '20, '21, '22) and QB Tyler Huntley ('22) have earned at least one trip to the Pro Bowl while with the Ravens.



ANDREW RAPHAEL was promoted to national scout following the 2021 NFL Draft. He spent five seasons as the Ravens' Southeast area scout, covering schools from Florida to North Carolina, also spanning Tennessee and Alabama. Raphael evaluated and graded four of the Ravens' seven recent first-round draft picks: S Kyle Hamilton (Notre Dame), No. 14 overall in 2022, LB Patrick Queen (LSU), No. 28 overall in 2020, TE Hayden Hurst (South Carolina), No. 25 in 2018, and CB Marlon Humphrey (Alabama), No. 16 in 2017. After joining the Ravens in 2013, Raphael handled a host of projects within the personnel department, such as evaluating practice squad players, organizing local college workouts, and assessing free agent prospects. He has also assisted with many aspects of the draft process, including helping coordinate the team's 30 pre-draft visits, communicating the Ravens' selection to the league representative during the draft and helping assistant director of player personnel Mark Azevedo with the post-draft free agency signing process.

2013-23: (with Baltimore) 2023: Evaluated and graded four of the team's six draft picks: WR Zay Flowers, LB Trenton Simpson, DE Tavius Robinson and T Andrew Vorhees. 2022: Evaluated four of the Ravens 11 draft picks: S Kyle Hamilton, OLB David Ojabo, CB Jalyn Armour-Davis and

TE Isaiah Likely. **2021:** Promoted to national scout following the draft. **2020:** Ravens selected first-round (No. 28 overall) pick LB Patrick Queen (LSU) and third-rounder G Tyre Phillips (Mississipi State) from Raphael's focus area. **2019:** Evaluated and reported on the team's third-round pick, OLB Jaylon Ferguson (Louisiana Tech). **2017:** Ravens drafted CB Marlon Humphrey (Alabama) and Tim Williams (Alabama) from Raphael's focus area in the first and third rounds, respectively. **2016:** Named Southeast area scout. **2014-15:** Promoted to player personnel assistant after the 2014 NFL draft...Served in a number of roles, including preparation of advance scouting reports for upcoming opponents. **2013:** Joined the Ravens as a player personnel intern.

2011-12: (with Boston College) Named assistant recruiting coordinator, working on film evaluation and organizing official and unofficial visits.

COLLEGE/PERSONAL: Worked as student assistant to the national recruiting coordinator at the University of Miami during the 2010 season...Graduated with a dual degree in communication and sports administration from Miami... Raphael, who attended W.T. Clarke (Westbury, NY) HS, resides in Miami, FL.



BOBBY VEGA, who is in his sixth year with the Ravens, was promoted to national scout in 2023. Vega, who re-joined the Ravens in 2018, originally worked for the organization in 2004 as a player personnel intern, but then spent 13 years in the Cleveland Browns' personnel department. Before rejoining Baltimore, Vega was the Browns' director of college scouting for two seasons (2016-17).

2018-23: (with Baltimore) 2023: Scouted Ravens sixth-round pick G/T Malaesala Aumvae-Laulu (Oregon)...Promoted to national scout following the draft. 2022: Ravens selected S Kyle Hamilton (Notre Dame, 1st round), C Tyler Linderbaum (Iowa, 1st round) and OLB David Ojabo (Michigan, 2nd round), three players Vega scouted. 2021: Drafted FB/TE Ben Mason (Michigan). 2020: Scouted Ravens draft picks RB J.K. Dobbins and LB Malik Harrison (Ohio State). 2018: Re-joined the Ravens as East area scout following the NFL Draft.

2005-17: (with Cleveland) Hired by Cleveland in 2005 as a scouting assistant, eventually working his way up through the ranks as an area scout, first evaluating players from small schools, then at the larger universities in the Mid-Atlantic... Vega was a national scout for Cleveland for three seasons (2013-15) before being named director.

2004: (with Baltimore) Spent training camp with the Ravens as an intern with the player personnel department.

COLLEGE/PERSONAL: Was a four-year starter at The College of Wooster, originally as a running back, but then switched to linebacker for his final three seasons...Bobby was a communications major at Wooster...Grew up in Connecticut and attended Pomfret School (Pomfret, CT) HS...Resides in Solon, OH, with his wife, Dee, and daughters, Emry and Siena.



HOUEGNON "O" ATTENOUKON AREA SCOUT

COLLEGE: DAVIDSON BORN: 6/13/91, BALTIMORE, MD EXP. (NFL/RAVENS): 7/7



HOUEGNON "Q" ATTENOUKON, who is in his seventh season with Baltimore, was promoted to area scout following the 2022 NFL Draft. He had been a pro & college scout for the Ravens for two seasons. Attenoukon has served in a number of roles, including recording and charting player participation during practice, preparing Division I college profiles for scout visitations and monitoring league-wide performances.

2017-23: (with Baltimore) **2022:** Promoted to area scout following the draft and focuses on the Mid-Atlantic and other areas as tasked. **2020-21:** Spent two seasons as pro & college scout. **2017:** Joined Ravens as a player personnel assistant.

2013-16: Was a teacher and an assistant football coach for his alma mater, The Gilman School...Also coached basketball and track and served on the school's alumni board.

COLLEGE/PERSONAL: Attenoukon played wide receiver and ran track & field at Davidson College, earning a psychology degree in 2013...He was also honored as a Presidential Scholar (2009-13)...Attended The Gilman School in Baltimore, where he excelled in football, basketball and track & field..."Q" and his wife, Kate, were married in June, 2021.



BRANDON BERNING MIDWEST / SOUTHWEST AREA SCOUT

COLLEGE: WISCONSIN-LA CROSSE BORN: 4/17/88, DODGEVILLE, WI EXP. (NFL/RAVENS): 10/9



BRANDON BERNING, who is in his ninth year with the Ravens, covers schools in the Big Ten, Big 12, SEC, MAC and Missouri Valley. Berning entered the NFL as a scouting intern in 2014 with the New York Giants before joining the Ravens following the 2015 NFL Draft as a player personnel assistant. He has served in numerous roles within personnel in Baltimore, including preparing advance scouting reports on upcoming opponents, assessing free agent prospects, organizing local college workouts, and helping coordinate the team's 30 pre-draft visits. Berning's other roles in the draft process were communicating the Ravens' selection to the league representative during the draft and assisting Mark Azevedo with the post-draft free agency signing process.

2015-23: (with Baltimore) 2022: Evaluated and graded S Kyle Hamilton, C Tyler Linderbaum, OLB David Ojabo, T Daniel Faalele, TE Charlie Kolar and RB Tyler Badie. 2021: Ravens drafted WR Rashod Bateman (Minnesota) in the first round. 2020: S Geno Stone (Iowa) was drafted from Berning's focus area. 2019: WR Marquise Brown (Oklahoma), RB Justice Hill (Oklahoma St.) and G Ben Powers (Oklahoma) were selected in the draft. 2018: Ravens selected Oklahoma's T

Orlando Brown Jr. and TE Mark Andrews from his region... Both players earned significant playing time as rookies. **2017**: Promoted to Midwest/Southwest area scout. **2016**: Served in a number of roles, including assessing free agent prospects, preparing advance scouting reports on upcoming opponents and organizing local college workouts. **2015**: Joined the Ravens as a player personnel assistant following the 2015 NFL Draft.

2014: **(with New York Giants)** Spent his first season working in the NFL as a scouting intern with the New York Giants.

2012-13 (Wisconsin) Named a recruiting assistant at Wisconsin while earning his masters degree in educational leadership with a focus on athletic administration.

COLLEGE/PERSONAL: Worked as a football operations assistant while at Wisconsin-La Crosse, assisting with recruiting...Berning, a two-sport (football and basketball) athlete at Dodgeville (WI) HS, resides in Dodgeville, WI, with his wife, Amanda, and their son, Levi (4).

RAVENS DRAFT PRAISE

"I find myself saying this every year, but good players seem to find the Ravens in each draft."

— Dane Brugler, The Athletic

"[The Ravens] have always done a great job of putting themselves in position to nab blue-chip players that may fall down the board, particularly, in the first round."

— Bucky Brooks, NFL.com



JOEY CLEARY SOUTHEAST AREA SCOUT

COLLEGE: BOWDOIN Born: 8/30/91, Boston, Ma Exp. (NFL/Ravens): 9/9



Now in his ninth year with Baltimore, **JOEY CLEARY** was named the team's Southeast area scout in 2021. Cleary has covered a number of schools in different regions, spending the 2020 season as Baltimore's West area scout and 2019 as Northeast area scout. The Boston native originally joined the Ravens as a player personnel assistant in 2015. Prior to becoming an area scout, Cleary served in numerous roles within the team's player personnel department, including preparing advance scouting reports on upcoming opponents, assessing free agent prospects, organizing local college workouts, and helping coordinate the team's 30 pre-draft visits. Cleary's other roles in the draft process were communicating the Ravens' selection to the league representative during the draft and assisting Mark Azevedo with the post-draft free agency signing process.

2015-23 (with Baltimore) 2021: Evaluated and graded draft choices CB Jalyn Armour-Davis and TE Isaiah Likely. 2021: Switched to the Southeast region following the draft. 2020: Named West area scout and covered schools from the Pac-

12, Mountain West, Sun Belt and Big Sky conferences. 2019: Named by general manager Eric DeCosta as the team's Northeast area scout following the draft. 2018: Promoted to college and pro scout and scouted both collegiate players and pro players for the Ravens. 2016-17: Served in a number of roles, including assessing free agent prospects, preparing advance scouting reports on upcoming opponents and organizing local college workouts. 2015: Joined the NFL ranks with the Ravens as a player personnel assistant.

2014 (with Princeton) Worked with the Princeton football team assisting with recruiting evaluations and player visits.

COLLEGE/PERSONAL: Graduated from Bowdoin in 2014 with a degree in history...Earned the 2014 NESCAC Defensive Player of the Year award as a senior captain at linebacker for the Polar Bears football team...Was a two-sport (lacrosse and football) standout at Winchester (Winchester, MA) HS... Played midfielder in lacrosse and safety/wide receiver for the football team.



COREY FRAZIER WEST COAST AREA SCOUT

COLLEGE: RICE BORN: 6/17/91, CHICAGO, IL EXP. (NFL/RAVENS): 8/7



COREY FRAZIER was promoted to West Coast area scout following the 2021 NFL Draft. He had been a pro scout for the Ravens for two seasons. Frazier has served in a number of roles in his five seasons in Baltimore, including assessing free agent prospects and preparing advance scouting reports on upcoming opponents.

2017-23: (with Baltimore) 2023: Scouted '23 draft picks CB Kyu Blu Kelly (Stanford), G/T Malaesala Aumavae-Laulu (Oregon) and T Andrew Vorhees (USC). 2022: Evaluated and graded Ravens first-round pick S Kyle Hamilton (Notre Dame) as part of the Ravens' cross-check process. 2021: Promoted to West Coast area scout following the draft. 2019-20: spent two seasons as pro scout. 2017: Joined Ravens as a player personnel assistant.

2016: (with Vanderbilt) Worked as an advance scout for the Commodores' football team.

2015: (with Denver) Spent one season interning with the Super Bowl 50 Champion Broncos in their scouting department.

2014: (with Rice) Started his career with his alma mater in a quality control role, working primarily with the WRs.

COLLEGE/PERSONAL: Corey, whose father, Leslie, is a longtime NFL defensive coordinator, former Vikings head coach and former Ravens secondary coach, played safety at Rice University and was a two-time Dave Campbell All-Texas selection...Corey earned an economics degree in 2013...Attended Eden Prairie (MN) HS and was an All-State selection in 2008...His team won the Minnesota High School State Championship in 2007.

PRO BOWL

RAVENS NUMBERS TO RAVE ABOUT



PATRICK MCDONOUGH NORTHEAST AREA SCOUT

COLLEGE: NOTRE DAME BORN: 5/10/94, CHARLOTTE, NC EXP. (NFL/RAVENS): 7/6



Now in his sixth season in Baltimore, **PATRICK McDoNough** was promoted to Northeast area scout following the 2022 NFL Draft. He had been a pro & college scout for the Ravens for two seasons after originally joining the team full-time as a player personnel assistant.

2018-23: (with Baltimore) 2023: Ravens selected WR Zay Flowers (No. 22 overall, Boston College) from his focus area. 2022: Promoted to Northeast area scout following the draft. 2020-21: Spent two seasons as a pro & college scout. 2019: Earned a full-time role as player personnel assistant. 2018: Joined Ravens as an intern.

2017: (with Philadelphia) Spent one season interning with the Super Bowl LI Champion Eagles as a scouting assistant.

COLLEGE/PERSONAL: Patrick, whose father, Terry, is a former Ravens scout and a longtime NFL player personnel expert with multiple teams, graduated from Notre Dame with a degree in finance in 2016...While in South Bend, Patrick was a recruiting assistant for the football program...Initially gained experience in the Ravens' scouting department during the summer of 2014 while he was in college...McDonough attended Charlotte Catholic (NC) HS, where he excelled in soccer.



CHAS STALLARD SOUTHWEST AREA SCOUT

COLLEGE: CENTRAL OKLAHOMA Born: 7/25/94, Cleveland, OK Exp. (NFL/Ravens): 6/6



CHAS STALLARD, who's in his sixth season with the Ravens, was promoted to Southwest area scout following the 2021 NFL Draft. Since joining the team in 2018, Stallard has supported the personnel department in a number of areas, including preparing advance scouting reports on upcoming opponents, assessing free agents and collegiate prospects and coordinating free agent workouts.

2018-23: (with Baltimore) 2022: Evaluated and graded draft pick CB Damarion Williams (Houston, 4th round). 2021: Promoted to Southwest area scout following the draft. 2020: Named pro & college scout after the NFL draft. 2018: Joined the Ravens as a player personnel assistant.

COLLEGE/PERSONAL: Graduated Cum Laude from Central Oklahoma with a marketing degree in 2016, followed by an MBA from the school in 2020...He was named Central Oklahoma's Male Athlete of the Year and honored with the Athletics Presidential Award (2017)....As a quarterback, Stallard finished his Bronchos' career with school records in career and season passing yards, career and season TD passes, career and season total yards and career and season total TDs...Following graduation, he stayed at his alma mater as a graduate assistant coach, primarily working with the DBs...Chas was named class valedictorian at Cleveland (OK) HS, where he also was an All-Metro performer in football, but also excelled in baseball, basketball and track & field... Chas is married to his wife, Taylor.

RAVENS DRAFT PRAISE

"What the Ravens do better than anyone, and this was under Ozzie [Newsome] and is now under [Eric] DeCosta – they let the draft come to them. They don't let plans laid out beforehand prevent them from doing the right thing. They just take the best quy. I've seen it over and over again."

— Albert Breer, The MMQB

"If [the 2022] draft class pans out the way I think it will, DeCosta could have two of the best draft classes of the past 20 years since 2018 (the last being Lamar Jackson, Orlando Brown Jr., Mark Andrews, Hayden Hurst, Bradley Bozeman)."

— Conor Orr, The MMQB

"Eric DeCosta works hard and does a great job. He's been with this organization for a long time. ... Eric helped build a Super Bowl winner, all under the leadership of Ozzie Newsome, who is a Hall of Fame player and a Hall of Fame GM."

— Mel Kiper Jr., ESPN



KEVIN WEIDL SOUTHEAST / MIDWEST AREA SCOUT

COLLEGE: INDIANA UNIVERSITY OF PENNSYLVANIA Born: 9/4/82, Pittsburgh, Pa

EXP. (NFL/RAVENS): 7/7



KEVIN WEIDL was named the team's Southeast/Southwest area scout following the 2017 NFL Draft. Weidl covers schools in the SEC, Big 12 and ACC, among other southern conferences. The Ravens have recently secured notable talent from the Southeast/Southwest area, including 2014, 2017, 2018, 2019 and 2020 first-round draft picks in LB C.J. Mosley (Alabama, 2014), CB Marlon Humphrey (Alabama, 2017), TE Hayden Hurst (South Carolina, 2018), WR Marquise Brown (Oklahoma, 2019) and LB Patrick Queen (LSU, 2020). Prior to joining the Ravens, Weidl spent 10 years (2008-17) working for ESPN Scouts Inc., where he evaluated and wrote scouting reports on NFL Draft prospects, also making several appearances as a scouting analyst on various ESPN networks.

2017-23: (with Baltimore) 2022: Scouted fourth-round pick TE Isaiah Likely (Costal Carolina). 2021: Ravens drafted DB Brandon Stephens (SMU) and WR Tylan Wallace (Oklahoma St.) from Weidl's region. 2020: Scouted Ravens third-round draft picks DL Justin Madubuike (Texas A&M) and WRs Devin Duvernay (Texas) and James Proche (SMU), sixth round. 2018-19: Team selected four players from Oklahoma in the last two drafts: WR Marquise Brown and G Ben Powers (2019) and T Orlando Brown Jr. and TE Mark Andrews (2018)...Brown Jr. and Andrews each earned their first Pro Bowl honors in 2019 (and Brown Jr. again in 2020)...

TE Hayden Hurst (South Carolina), the team's first-overall pick in 2018, was also selected from Weidl's focus area. **2017**: Joined the Ravens following the draft...Scouts players in the Southeast and Southwest regions of the country.

2008-17: (with ESPN Scouts Inc.) Served as an NFL Draft Analyst and evaluated prospects for the website...Worked as an in-studio college football and NFL draft analyst...Also served as a sideline analyst for broadcasts on ESPN, the SEC Network and ESPNU.

2007: (with New York Jets) Spent training camp with the New York Jets as an intern with the pro personnel department.

COLLEGE/PERSONAL: Was a three-year starter (2004-06) at quarterback at Indiana University of Pennsylvania, where he held a 26-6 record...Finished his career ranked third in school history in passing TDs (50), fifth in passing yards (5,594) and fourth in passer rating (131.26)...Earned a bachelor's degree in communications media with a minor in business administration...Older brother, Andy, worked as a scout with the Ravens from 2005-16 and is now the assistant general manager of the Pittsburgh Steelers...Younger brother, Casey, is a scouting coordinator with the Steelers... Grew up in Pittsburgh and attended Mt. Lebanon (Pittsburgh, PA) HS...Kevin and his wife, Annie, were married in 2023... The couple resides in Charlotte, NC.

ALL-PRO DRAFT CHOICES

Over the past 27 seasons, led by Ozzie Newsome and Eric DeCosta, Baltimore has drafted a league-high 17 players who have earned *AP* first-team All-Pro honors since 1996. Including undrafted rookies LS Morgan Cox and K Justin Tucker, the Ravens have produced 19 "homegrown" *AP* first-team All-Pro selections since their 1996 inception.

MOST DRAFT CHOICES TO EARN AP FIRST-TEAM ALL-PRO (1996-22 / Since Ravens Inception)

| 1. | Baltimore Ravens |
|----|----------------------|
| 2. | New England Patriots |
| 3. | San Francisco 49ers |
| 4. | Carolina Panthers |
| | Dallas Cowboys |
| | Kansas City Chiefs |
| | Tennessee Titans |



RAVENS ALL-PRO DRAFT CHOICES

Mark Andrews (1)
Devin Duvernay (1)
Marlon Humphrey (1)
Lamar Jackson (1)
Jamal Lewis (1)
Jermaine Lewis (1)

Ray Lewis (7) Chris McAlister (1) Le'Ron McClain (1) Haloti Ngata (2) Jonathan Ogden (4) Kelechi Osemele* (1) Ed Reed (5)
Ronnie Stanley (1)
Terrell Suggs (1)
Adalius Thomas (1)
Marshal Yanda (2)
(1st-Team APs) (* w/ Oak.)

PLAYER PERSONNEL STAFF



JAMEEL MCCLAIN
DIRECTOR OF PLAYER ENGAGEMENT

COLLEGE: SYRACUSE BORN: 7/25/85, PHILADELPHIA, PA

EXP. (NFL/RAVENS): 14/13 (7 PLAYING, 7 FRONT OFFICE)

Jameel McClain was promoted to director of player engagement in 2019, two years after he returned to the Ravens (2017) as the department's assistant director. He works closely with players, helping them transition to the pro level and supporting them along their journey. McClain, who played seven years in the NFL, originally signed with the Ravens as a rookie free agent in 2008 and later helped the team win Super Bowl XLVII in 2012. After six seasons in Baltimore, he played for the New York Giants (2014) in his final pro campaign. McClain played defensive end at Syracuse and was a double major in communications/rhetorical studies and sociology. Throughout his NFL career, he has been active in the community, particularly working with The Salvation Army and hosting his annual "53 Families Dinner" in Baltimore each Thanksgiving. Jameel and his wife, Keisha, have a son, Sir Jameson (2).



DAVID MCDONALD
DIRECTOR OF RESEARCH AND DEVELOPMENT

COLLEGE: SOUTHERN MISSISSIPPI

BORN: 11/24/86, NEW ORLEANS, LA

EXP. (NFL/RAVENS): 13/9

David McDonald was promoted to director of research and development in 2019, after four years serving as the organization's football systems developer. He leads all software development aspects of the Ravens' player personnel department. Additionally, McDonald heads the research team that creates special projects, builds information databases and develops the analytics utilized in Baltimore's player evaluation process. Prior to joining the Ravens, McDonald spent four years as a football systems developer for the Atlanta Falcons. He earned a B.S. in computer science from the University of Southern Mississippi. David and his wife, Cori, have a newborn son Theodore.



SARAH SNYDER
DIRECTOR OF SPORTS NUTRITION

COLLEGE: SANTA CLARA

BORN: 9/3/82, BOULDER, CO

EXP. [NFL/RAVENS]: 8/S

Sarah Snyder, who's in her eighth year in the NFL, joined the Ravens in 2019. She works with players, coaches, trainers, and doctors by directing all team nutrition with the objective of promoting and educating nutrition's influence on health and performance. Snyder serves as the president of the newly-created Professional Football Registered Dietitian Society (PFRDS). From 2016-18, Snyder worked for the Detroit Lions to implement their performance/nutrition program. Prior to that, she developed sports nutrition programs for EXOS in Arizona, in addition to the University of Florida and University of Michigan, where she worked with football, basketball and hockey players. Over the past 11 years, Snyder has assisted numerous NFL players, helping guide their nutrition and creating plans to support each player on an individual basis. Snyder attended Santa Clara University, where she earned a B.S. in combined science and served as a student athletic trainer. She later received a master's in human food and nutrition from Florida State, where she was also a graduate assistant strength and conditioning coach.



PLAYER PERSONNEL STAFF



TJ AJIBOLA Football Operations **Assistant** Joined Ravens: 2019



STEVE CLAGETT Director of Learning & **Development** Joined Ravens: 2021



MAGGIE Domanowski **Administrative Assistant** to Player Personnel Joined Ravens: 2005



SOPHIE CORTESE Football Administration/ **Salary Cap Analyst** Joined Ravens: 2023



TRAVIS HAWKINS Scout Joined Ravens: 2021



DARRIUS HEYWARD-BEY Player Personnel Assistant Joined Ravens: 2021



JENN HOFFMAN Chief of Staff to the **General Manager** Joined Ravens: 2019



COREY KRAWIEC Manager, Player Evaluation & Analytics Joined Ravens: 2013



MICHELLE MOREAU **Sports Nutrition Fellow** Joined Ravens: 2023



JAMES ONCEA **Football Systems** Developer Joined Ravens: 2021



TERRELL PARKER Scouting & Salary Cap Analyst Joined Ravens: 2020



DR. LORI ROBINSON **Player Engagement** Manager Joined Ravens: 2021



ANDREW ROGAN Coaching/Scouting Analyst Joined Ravens: 2021



JOHNNY SHELTON Team Chaplin Joined Ravens: 2013



VALARIE WIDEMAN **Player Services** Manager Joined Ravens: 1999



DERRICK YAM Manager of Data & **Decision Science** Joined Ravens: 2019



O.J. BRIGANCE SENIOR ADVISOR TO PLAYER ENGAGEMENT

COLLEGE: RICE Born: 9/29/69, Houston, TX Exp. (NFL/Ravens): 27/21 (7 Playing, 20 Front Office)



O.J. BRIGANCE, a former Ravens and Baltimore Stallions (CFL) LB, is the Rayens' senior advisor to player engagement. Brigance, who has three championship rings – two Super Bowl rings with the Ravens (2000 and 2012) and a CFL Grey Cup ring with the Baltimore Stallions (1995) - has been an inspiration to the entire Ravens organization for his perseverance and courage while fighting Lou Gehrig's Disease (Amyotrophic Lateral Sclerosis) the past 15 years. In June 2014, Brigance was honored by the Pro Football Writers Association with the George Halas Award, given to the NFL player, coach or staff member who has overcome the most adversity to succeed. The NFL has saluted Brigance many times, earning the Best Overall Player Development Program award for two-straight years (2005-06) and also receiving the Most Outstanding Internship Program Award in 2005. In 2007, the NFL once again honored Brigance's program, this time with the Outstanding Continuing Education Program Award. In 2008, the Ed Block Courage Award Foundation also saluted O.J. with its Johnny Unitas Tops in Courage Award for his strength in his battle against ALS. Brigance played seven years for three NFL teams (Miami, Baltimore and St. Louis) before joining the Ravens' front office in 2004.

2004-23: (with Baltimore) Supports the player engagement team in assisting all Ravens players with each phase of their careers...Brigance has made significant contributions to the Ravens' player development program, including organizing a number of player internships in high school football programs, financial institutions and real estate groups...The life skills programs 0.J. provided to the players have been highly effective...Brigance's wife, Chanda, has also been very active with the organization, having spent a number of years as the Lady Ravens group facilitator... She coordinated the involvement of the players' and coaches' spouses and significant others with team-related events, including the Ravens' Family Food Drive and other charity functions and team-building activities...After being diagnosed with ALS (2007), Brigance has chosen to make the most of the opportunity by raising money and awareness for the fight against the disease...He established his own foundation, the Brigance Brigade Foundation (brigancebrigade.org), whose mission is to equip, encourage and empower people living with ALS...O.J. was the honorary chair of the Johns Hopkins University Packard Center for ALS Research's annual Fiesta 5K run six times (2008-13), helping raise over \$1 million in those six years...The Ravens organization supported O.J. each year, drawing the entire Ravens team in 2008 to run in the race...Brigance Brigade hosted the 11th annual 5.7K race in Baltimore in 2023 helping to support people living with ALS. 2013: Brigance published a book, Strength of a Champion, sharing his incredible story. 2008: Brigance earned an Emmy Award as the host of the team's weekly

TV show, *Ravens Report.* **2005**: Lady Ravens participated in the team's Hurricane Katrina relief collection...Chanda has also organized seminars for the group on benefits, financial education and empowerment.

NFL/PRO PLAYER: 2001-02: (with St. Louis) Brigance retired from the NFL after a two-year stint with the Rams.

2000: (with Baltimore) Significant special teams contributor on the Ravens' first Super Bowl championship squad...Was second on team with 25 special teams tackles and led Ravens with 10 special teams stops in the postseason, including the very first special teams tackle in Super Bowl XXXV.

1996-99: (with Miami) Entered the NFL with the Miami Dolphins as a free agent...Was voted team captain twice in four seasons...His Dolphins teammates also selected him as the Ed Block Courage Award recipient in 1999...Brigance was involved in a number of different community organizations, including Habitat for Humanity, Cystic Fibrosis Foundation and the Daily Food Bank. 1999: Honored with the NFLPA's Unsung Hero Award.

1994-95: (with Baltimore Stallions) Helped the CFL team earn a Grey Cup Championship in 1995.

1991-93: (with British Columbia Lions) Brigance's professional football career began in the CFL with the British Columbia Lions...Spent three seasons with the Lions (1991-93) and was named an All-Conference LB.

COLLEGE/PERSONAL: Graduated from Rice with a degree in managerial studies in 1992...Four-year letterman and three-year starter at LB...Brigance, who served on the board of directors for Aunt Hattie's Place, a home for young men, received the NFL's Winston/Shell Award in 2005, which is given annually to the player development director who demonstrates commitment and dedication in developing unique and innovative ideas and solutions to advance the NFL's player engagement mission...O.J. also served on the board of directors for Unified Community Connections.



O.J. and Chanda Brigance created the Brigance Brigade Foundation. Its mission is to equip, encourage, and empower people living with ALS.









In 2021, following 25 seasons as the Ravens' head team physician, DR. ANDREW TUCKER was hired in a full-time capacity to serve as the organization's chief medical officer. He has worked closely with Baltimore players since the team's 1996 inception, and prior to that, spent five years as the Cleveland Browns' team physician.

Dr. Tucker has accrued over 30 years of experience providing primary medical care to professional, collegiate, scholastic and recreational athletes - most recently serving as medical director of the MedStar Health Sports Medicine program at MedStar Union Memorial Hospital.

Reporting to EVP & GM Eric DeCosta for all matters related to player care, Dr. Tucker oversees day-to-day player wellness. Even with his CMO position for the Ravens, he maintains his clinical practice at MedStar.

In addition to his role as the Ravens' CMO, Dr. Tucker has served on several NFL medical committees and most recently was Chair of the NFL Medical Committee, while he's also a past president of the NFL Physicians' Society.

Dr. Tucker's clinical research includes cardiovascular health and screening in athletes and sports concussion in pediatric and adult athletes. He is published in multiple medical journals and has written book chapters on a variety of sports health topics, including concussion, pre-participation examinations, and musculoskeletal injuries and disorders.

Prior to joining MedStar in 2004, Dr. Tucker was the director of primary care sports medicine at the University of Maryland Medical Center and an assistant professor for the Department of Family Medicine at the University of Maryland School of Medicine (1996-2004).

He has also served as a staff physician in the Department of Orthopedics at the Cleveland Clinic Foundation and as an assistant clinical professor at Case Western Reserve University in Cleveland.

After receiving his medical degree from Southern Illinois University, he completed two fellowships in sports medicine.

Andrew and his wife, Sheldon, have three children: daughters, Caroline and Sally, and a son, Drew.



JON DUBÉ heads the Ravens' football video operations department, working with VP Mark Bienvenu, director Collin Ferguson, and coordinators Da'Vonta Ealy and Austin Marshall. The group works with the coaching and scouting staffs to provide footage of practices/games and opponent and college footage from the NFL's (C.G.E.) Club Game Exchange Network. Dubé's team also maintains A/V technology throughout the Ravens' training facility, including in the player meeting rooms and draft room. Additionally, Dubé has provided leadership by serving on the NFL Video Directors Committee, working closely with NFL Game Operations, League I.T., NFL Films and the Competition Committee. Throughout his 41-year career, he has helped guide and implement the NFL's cutting-edge gameday technology and video rules/regulations.

1996-2023: (with Baltimore) **2023:** Is serving his 13th-straight season on the NFL Video Directors Committee. 2017: Was named the 2017 Collegiate Sports Video Association's NFL Hall of Fame Award winner...Dubé was chosen out of a group of past and present NFL video directors for his hard work and dedication to further the role and recognition of NFL video directors, becoming the first active video director to receive

the award. 2014: Promoted to senior director of football video operations. 2012: Earned his second Super Bowl ring following the team's victory over the 49ers in Super Bowl XLVII. 2004: Transitioned the team into digital video, which provided the coaches easier access to the video data...Through their computer software, coaches are able to create their own cut-ups of practices and games, making the process more streamlined. 2000: Provided tape for the coaching staff and players of the Super Bowl XXXV Championship team. 1996: Was invited by owner Art Modell to join the team in the move to Baltimore as the team's director of football video operations.

1983-1995: (with Cleveland) 1985: Was named the assistant film/video director for the Browns. 1983: Joined the Browns in the facilities and field maintenance department.

PERSONAL: Jon and his wife, Diane, have two sons: Brian, who served two tours for the U.S. Army and now works for a tactical supply firm, and Jacob, who is a social media marketing coordinator for Line Ski's...The Dubés also have two Scottish Terriers (Harper and Leia)...The family opened The Forney House Bed and Breakfast Tea Room and Gift Shop in downtown Hanover, PA, in the spring of 2021.

KENICO HINES was promoted to head equipment manager in 2021 and enters his 12th season with the Ravens. With 16 total years of experience working in the NFL, Hines leads a department comprised of senior assistant equipment manager Tom Wood, assistant equipment manager Scott Rotier, equipment coordinators Jordan Brown and Jeremy Tunstall and sewing manager Ebony Short, who manages five seamstresses.

Having accrued 26 years of equipment experience between the NFL and collegiate level, Hines is a certified member of A.E.M.A (Athletic Equipment Managers Association). He's also a member of the Professional Football Equipment Managers Society (PFEMS), where he leads its scholarship committee and serves on the trade show committee.

2012-23: (with Baltimore) 2021: Was promoted to head equipment manager. 2012: Joined the Ravens as an assistant equipment manager and was part of Baltimore's Super Bowl XLVII championship team.

2004-11: (with Western Michigan) Spent eight seasons

working for the Broncos as the team's football equipment coordinator.

2003: (with Chicago) Worked for one season as the Bears' assistant equipment manager.

2001-02: (with New York Jets) Worked two seasons as the Jets' equipment assistant.

2000: (with Chicago) First entered the NFL as a season-long equipment intern with the Bears.

COLLEGE/PERSONAL: Attended Indiana State University, where he received a bachelor's degree in communication, with a minor in sport studies...Hines is currently working towards a master's degree in coaching sports performance from the University of Western Michigan...Kenico is the proud father of six children: Jamia, Deasia, Patrick (who interned with the Ravens' equipment department in the summer of 2019), Kyra (who attends Southern Indiana University), Trini (who attends Western Kentucky University) and Jeren (a 2022 & 2023 Ravens training camp equipment intern)...He is also a grandfather to Rowan Gillis (Jamia's daughter).



ADRIAN DIXON enters his second season as the Ravens' head certified athletic trainer after being hired by the organization in February 2022. Entering this 12th NFL season overall, he previously spent six years (2016-21) working for the Tennessee Titans, most recently serving as the director of physical therapy and sports rehabilitation. Working closely with Ravens CMO Dr. Andrew Tucker, their staff is comprised of Ron Medlin, Kevin Domboski, Michael Blankenship, Chris Marroquin, Michael Thomas and Cross Klemko.

2022-23: (with Baltimore): 2022: Was named head certified athletic trainer by EVP & GM Eric DeCosta in February.

2016-21: (with Tennessee): 2021: Was named the 2021 Tim Davey Assistant Athletic Trainer of the Year...The award is presented annually at the NFL Combine PFATS meeting and is emblematic of the commitment, dedication and high level of integrity that the late Tim Davey (a longtime Jets trainer and NFL operations executive) brought to the profession of athletic training...In July, was promoted to the Titans' director of physical therapy and sports rehabilitation... Named co-director of the PFATS Research Committee. 2016: Joined Tennessee as its rehab coordinator/assistant

athletic trainer...In his role, he designed and managed the rehabilitation and treatment programs for injured players, also overseeing their progression back onto the field.

2014-15: (with Tampa Bay): Served as an assistant athletic trainer/physical therapist. **2015:** Named to the Professional Football Athletic Trainers Society's Research Committee

2013: **(with Houston)**: Took part in a season-long athletic training internship with the Texans.

2007-08: (with Tampa Bay): Took part in a year-long athletic training internship with the Buccaneers.

2005: (with Chicago): Originally entered the NFL ranks as a summer athletic training intern with the Bears.

COLLEGE/PERSONAL: Earned a Doctorate Degree in Physical Therapy from Florida A&M University in 2013...Also holds a Master of Science Degree with Emphasis in Sports Administration, plus two Bachelor of Science Degrees in Exercise Science and Athletic Training/Sports Medicine, from Florida State University...A native of Tampa, FL, Dixon and his wife, Myrlande, have two daughters (Amelia and Anabelle) and a son (Amir).

FOOTBALL OPERATIONS

MICHELLE ANDRES, who joined the Ravens in 2006, is in her 18th season with the team after being promoted to senior vice president of Ravens Media in 2015. She leads the franchise's digital media, productions, and strategy and analytics departments.

Andres is responsible for digital fan engagement, including social media, mobile, web, online sales, email, photography and television programming. She also oversees fan-centric digital technology like VR, AR, AI, CTV/OTT and more.

Lastly, Andres leads business intelligence initiatives, including fan demographics, business analytics and CRM.

Prior to working for the Ravens, Andres spent nine seasons with the NBA's Orlando Magic – seven in public relations

overseeing corporate communications and government relations and two leading the franchise's newly-formed interactive marketing department.

Andres was a lecturer at Georgetown University's Sports Industry Management Graduate Program for four years (2013-16), teaching sports digital media and enhanced consumer engagement.

A native of Gainesville, FL, Andres earned her master's degree in political campaign management from the University of Florida and her bachelor's degree in political science from Furman University.



BRAD DOWNS, who is in his 22nd season with the Ravens, was elevated to senior vice president of marketing in 2020. Downs leads the team's advertising, branding, game entertainment, fan development, promotions and partnership activation efforts.

Under Downs' guidance, the team's youth initiatives were revamped, led by the creation of RISE, a first-of-its-kind youth football platform to encourage participation in the sport and engage with youth through high school football players. Most recently, the Ravens and Under Armour partnered with Frederick County Public Schools (FCPS) to provide grant funding and uniforms for the development of high school girls' flag football programs in the fall of 2023.

The organization is widely recognized as a leader in fan engagement, due in large part to the continued success of its *Purple* fan club for women, in addition to numerous fan affinity programs that cultivate excitement and create topnotch experiences.

The Ravens' gameday experience has consistently ranked among the NFL's best, with 2021's overall game entertainment

ranking landing at No. 2 in the league, according to the NFL's annual Voice of the Fan Survey. Downs oversees the Ravens' premier pre-game destination, RavensWalk, which has ranked No. 1 in the league for pre-game entertainment outside the stadium, as well as other categories that, in 2021, ranked in the Top 3: team/fan rituals (1), entertainment during breaks (3), pre-game on-field entertainment (3) and halftime entertainment (3).

Prior to joining the Ravens, Downs was a regional marketing manager with Adelphia Business Solutions, where a key part of his role was leading the naming rights partnership of Adelphia Coliseum when it was the name of the Tennessee Titans' home stadium.

In 2016, Downs was named one of *Baltimore Business Journal's* "40 Under 40" honorees, and in 2017, he was inducted into the Sport Management Hall of Fame at his alma mater, Robert Morris University.

Downs also serves on the board of the Ravens Foundation, Inc. and The Family Tree in Baltimore. He and his wife, Amy, have two sons, Zachary (9) and Carter (7).



BRANDON ETHERIDGE SENIOR VICE PRESIDENT / GENERAL COUNSEL

COLLEGE: YALE / HARVARD LAW SCHOOL BORN: 6/5/85, BALTIMORE, MD EXP. (NFL/RAVENS): 10/8



BRANDON ETHERIDGE is in his eighth season as the Ravens' general counsel, following a 2021 promotion to senior vice president. He is responsible for oversight of all legal. compliance and risk management matters for the Ravens. Etheridge also leads the organization's government affairs efforts and plays a significant role in the Ravens' social justice reform work, helping strengthen governmental, law enforcement and community relations. He is a member of the Maryland and D.C. Bar Associations.

Etheridge was instrumental in helping complete the new 2023 stadium lease agreement between the Maryland Stadium Authority (MSA) and the Ravens that extended the team's commitment to remain in Baltimore and support investment in M&T Bank Stadium through the end of the 2037 NFL season, with two five-year options to extend.

In 2019, Etheridge advised on legal matters during the threeyear, \$120 million M&T Bank Stadium improvements project, also coordinating with the Department of Homeland Security to help the stadium secure SAFETY Act designation. In 2018, he was instrumental in the administration and initial distribution of funds for the Ravens' Social Justice Fund.

From 2014-16, Etheridge was part of the NFL Management Council, providing counsel to teams on matters like the

Collective Bargaining Agreement, player contracts, discipline and healthcare. He also represented clubs in arbitration proceedings and advised on employment matters.

Prior to his time at the NFL, Etheridge worked from 2011-14 for the international law firm of Covington & Burling in Washington, D.C. He represented numerous clients in the sports industry, including the NFL.

Etheridge earned his Bachelor of Arts in Political Science from Yale University, where he was also a two-time letterman as an OLB/DE. He then attended Harvard Law School, where he earned a J.D. in 2011. Born in Baltimore and raised in Maryland's Prince George's and Howard Counties, for much of his youth, he attended the McDonogh School, which is located just a few miles from the Ravens' training facility.

In 2014, Etheridge was named to Forbes' "30 Under 30" list as one of the "Sports World's Brightest Young Stars," and in 2018, he was honored as a member of the Baltimore Business Journal's "40 Under 40" class.

Etheridge serves on the Board of Trustees for the Baltimore Community Foundation and the McDonogh School. During the COVID-19 pandemic, he was selected by Maryland Attorney General Brian Frosh to serve on the Attorney General's COVID-19 Access to Justice Task Force.



JEFF GOERING SENIOR VICE PRESIDENT / CHIEF FINANCIAL OFFICER

COLLEGE: ROCKHURST (KANSAS CITY, MO) BORN: 12/29/67. TULSA. OK

EXP. (NFL/RAVENS): 25/25

JEFF GOERING, who joined the club in 1999, oversees the preparing financial feasibility studies, market assessments and economic impact analyses for proposed new or expanded sports venues. He received his Master of Science in sports management

from the University of Massachusetts in 1998. During that time, he also served as a consultant in the evaluation and preparation of Boston Red Sox salary arbitration cases.

Goering spent a year in the Philippines as a community development volunteer for the Presbyterian Church, USA, in 1995-96. He received a B.S. in business administration from Rockhurst (Kansas City, MO) University.

Jeff, who previously served on the board of the Ravens Foundation, earned his CPA certificate in 1992. He and his wife, Sheryl, have two daughters, Olivia (22) and Carly (20), and a son, Daniel (17).

Ravens' finance and information technology departments. He also works with the team's insurance and risk management matters. In terms of financial operations, Goering leads the strategic planning, budgeting, financial reporting, tax and audit processes. He also serves as the primary financial liaison with the Maryland Stadium Authority, working with various stadium contractors and event promoters. In overseeing the I.T. department, he focuses on matters such as hardware/ software applications and network security/infrastructure.

Prior to being named SVP of finance in 2015, Goering served as the Ravens' VP of finance/chief financial officer (2008-14). He was elevated to senior director of finance in 2004 after spending five years as the organization's controller.

Previously, as a PricewaterhouseCoopers senior consultant in Dallas, Goering worked with many sports entities,



BAKER KOPPELMAN

SENIOR VICE PRESIDENT OF TICKET SALES & OPERATIONS

COLLEGE: GUILFORD (GREENSBORO, NC) BORN: 2/7/67, BALTIMORE, MD EXP. (NFL/RAVENS): 28/28



BAKER KOPPELMAN has been with the Ravens since their 1996 inception. He oversees the team's PSL, season ticket and hospitality sales, ticket operations, ticket distribution, customer service, club level concierge service, upper level programming and retail sales, and he assists with attracting events to M&T Bank Stadium. In relation to his roles, Koppelman contributes to internal committees tasked with reviewing and improving overall fan experience.

Koppelman has worked in professional sports ticketing operations since 1987, selling Baltimore Orioles tickets at Memorial Stadium during the summer while earning his sports management and economics degrees at Guilford College (Greensboro, NC), where he graduated in 1990.

He worked his way to a full-time position with the Orioles in 1991, helping manage the stadium box office and contributing with the seating relocation from Memorial Stadium to Oriole Park at Camden Yards in 1992. He then spent a season with the San Diego Padres in 1995, before returning to his hometown to join the Ravens prior to their inaugural 1996 season.

Koppelman has helped M&T Bank Stadium and the Ravens host a Metallica concert (May 2017), Beyonce's World

Formation Tour (June 2016), Billy Joel and One Direction concerts (both July 2015), Jay-Z and Beyonce's On the Run Tour (July 2014), and The Legends of The Summer Tour, featuring Justin Timberlake and Jay-Z (August 2013). Baltimore also hosted a U2 concert in June 2011, Monster Jam in June of 2011-13, a Kenny Chesney concert in 2008, international soccer matches between Chelsea and AC Milan (2009), Manchester City and Inter Milan (2010), Tottenham and Liverpool (2012), and Arsenal and Everton (2022), and the CONCACAF Gold Cup (2013 and 2015). M&T Bank Stadium has also hosted several premier college football games, including the annual Army-Navy showdown on four occasions (2000, 2007, 2014, 2016) and six NCAA Lacrosse Final Four tournaments (2003, 2004, 2007, 2010, 2011, 2014).

Koppelman is a graduate of St. Paul's School (Baltimore) and was inducted into its Athletic Hall of Fame in 2016 for his contributions as a team manager (football, wrestling and basketball) and a four-year member of the varsity baseball team. He is also a board member of the Baltimore chapter of the American Heart Association. Baker's wife, Reba, is the Ravens' senior director of finance.



ELIZABETH MEARMAN SVP OF PEOPLE, CULTURE & INCLUSION

COLLEGE: MARYLAND, BALTIMORE COUNTY (UMBC) BORN: 5/25, BALTIMORE, MD EXP. (NFL/RAVENS): 20/20



ELIZABETH MEARMAN joined the Ravens in 2004 and was promoted to senior vice president in 2020. Originally hired as the organization's first-ever director of human resources, Mearman designed, developed and implemented many of the HR methods currently in use for the team. In 2023, she led rebranding efforts to create the Ravens' People, Culture and Inclusion Department, further strengthening diversity, equity and empowerment for the organization's hiring and employee engagement practices.

For the past 19 years, Mearman has been responsible for onboarding, benefits administration, performance management, compensation management, emplovee relations, organizational development and employee satisfaction. In 2020, she was tasked with leading the Ravens' internal DEIB efforts to enhance team dynamics, productivity and innovation within the organization.

Mearman also serves on the Board of the Ravens Foundation, and since 2014, has been the lead contact with the Ravens' charitable partner, The One Love Foundation. She also serves on the Regional Advisory Board in Baltimore for One Love.

Additionally, Mearman partnered with several other NFL teams to implement the first-of-their-kind NFL human resources meetings. The event has become an annual gathering where HR leaders from nearly every team meet to discuss HR strategy, develop best practices and tackle issues that are unique to professional sports.

In 2019, Mearman and her team created/hosted the first-ever HBCU Career Combine, and in 2021, they took the Combine virtual when eight NFL teams participated to provide students from HBCU's a look into the world of working in sports.

Prior to the joining the Ravens, Mearman worked five years as an HR manager for the Allegis Group, a private staffing firm in Baltimore, MD. She holds her bachelor's degree in psychology from UMBC and her PHR.

Mearman lives in Millersville with her husband, Joe, their two children, Taylor (5) and Joseph (2), and their three rescue dogs, Sammi, Charlie and Frankie.

KEVIN ROCHLITZ joined the Ravens in 2003 and was named senior vice president/chief sales officer in 2019. He leads the Ravens' corporate sales department, which includes national and regional partnerships, broadcasting contracts – including WBAL-TV, WBAL Radio and 98Rock – and M&T Bank Stadium suite sales.

Most recently, Rochlitz led the 2023 negotiations for the new 15-year M&T Bank strategic partnership and stadium naming rights extension.

Among other contracts completed by Rochlitz are partnerships with MedStar Health, Safeway, Visa, Coca-Cola, MillerCoors, Anheuser-Busch, Verizon, Southwest Airlines, Maryland Lottery and McCormick. He also led negotiations with sports gaming partners Caesars/Horseshoe Casino, BetMGM and Draft Kings. Additionally, at M&T Bank Stadium, he created and sold the Talon Pub, as well as the club level bars.

In 2022, Rochlitz led the sale of the Advance Business Systems Suite Level at M&T Bank Stadium, while in 2014, he guided a sales team that completed a 10-year, \$60 million partnership extension with M&T Bank, including the continuation of the stadium naming rights and several community-focused programs. In 2012, Rochlitz coordinated a partnership with Under Armour, which led to the team's training facility being named the Under Armour Performance Center.

Rochlitz also spent five years as senior VP of sales for Mandalay Sports and Entertainment/Mandalay Pictures, owners of the Dayton Dragons and Frisco Rough Riders. He coordinated the new stadium construction and sold naming rights for each venue (Fifth Third Field in Dayton, Ohio, and Dr Pepper Ballpark in Frisco, Texas). From 1996-97, he was one of the youngest assistant athletic directors in NCAA Division I-A for the University of Miami.

Rochlitz serves on the Syracuse University Sports Management Advisory Board and on the Maryland SPCA Advisory Board. He is also a member of the Signal 13 Foundation with the Baltimore City Police Department.

Named a Baltimore Smart CEO Executive of the Year in 2016, Rochlitz was also chosen to participate in the Leadership Baltimore County program from 2015-16. In 2011, he was selected by the U.S. Department of Defense and Secretary Robert Gates to join the Joint Civilian Orientation Conference to better understand and promote the U.S. military.

Rochlitz earned a degree in marketing from the University of Wyoming, where he sits on the Business Advisory Board. In May of 2021, he was named the Distinguished Alum for the university's College of Business. Rochlitz and his wife, Melissa, have a daughter, Riley (20), who is in her junior year at Wyoming.

RAVENS AND M&T BANK PARTNERSHIP

In April 2023, M&T Bank and the Ravens reached an agreement to extend their strategic partnership for another 10 years beyond the current contract, which was set to expire after the 2027 season. The announcement comes almost 20 years to the day after the organizations entered a partnership that has always been about more than putting the bank's name on the stadium. Since first announcing their partnership in 2003, M&T and the Ravens have worked together with numerous business, community and elected leaders to strengthen communities throughout the Baltimore region. That commitment will continue as part of the organizations' partnership extension and include additional investments in providing financial education programs to Greater Baltimore students each year.





M&T Bank's Touchdown for Teachers program recognizes local Baltimore-area teachers for outstanding service to their schools and communities. Three finalists are chosen annually based on their involvement in the school or community, degree of positive impact and their demonstrated commitment to education.



CHAD STEELE, who is in his 22nd season with the Ravens, oversees the public and community relations departments. Steele is the organization's primary contact and spokesman for the team's communications efforts, and he directs strategic efforts promoting brand communication endeavors in coordination with football and business operations.

Steele and the Ravens' public relations department are three-time recipients of the Pete Rozelle Award (2010, 2012 & 2016), a prestigious annual honor that is voted on by the 300-member Pro Football Writers of America and given to the NFL P.R. staff that consistently strives for excellence in its dealings and relationships with the media. (The Ravens have also been finalists seven other times during Steele's tenure.)

Steele has been invited to assist the NFL's PR operations at six Super Bowls and currently serves as chairperson of the NFL's Football Publicity Committee. He was the first person ever chosen by the league office as a conference PR director for two-consecutive Pro Bowls in Honolulu, HI.

Originally a 1998 season-long intern with the Ravens, he rejoined the team in 2002 following three seasons with the San Francisco 49ers' media relations department. Steele also worked two training camp internships with the Carolina Panthers (1996-97).

Steele, who was selected to attend Stanford University's Executive Education Program for NFL Managers in 2005, was also asked by the NFL league office, along with veteran NFL players and team player development directors, to lead discussions on media professionalism with the 2007 NFL draft class. In May 2016, he was chosen by the University of Maryland to be the keynote speaker at its Communications School graduation.

Steele serves on the boards of the Irvine Nature Center, Sutton Scholars, Sacred Heart School Advancement Fund and the Stevenson University Brown School of Business and Leadership.

Steele, who is a 1997 graduate of Winthrop University (business administration), led the Eagles' basketball team as co-captain. He and his wife, Wendy, have a daughter, Dylan (13), and a son, Colton (9).



RICH TAMAYO is in his eighth season with the Ravens after being promoted to senior vice president of stadium operations and guest experience in 2022, following the retirement of longtime executive Roy Sommerhof. Originally hired as the Ravens' first-ever director of guest experience in 2016, Tamayo oversees all aspects of M&T Bank Stadium, including gameday parking and transportation, security, quest services, custodial services, catering, medical services and stadium maintenance.

While serving as the Ravens' director of guest experience, Tamayo was responsible for creating and developing standard-bearing initiatives that ensure the best experiences for fans on gameday.

Under Tamayo's leadership, the Ravens partnered with the Disney Institute to roll out the "Common Purpose and Quality Standards" program to over 2,500 gameday employees. He helped lead the hiring, onboarding and managing of both full-time and gameday team members, while also overseeing the service relationship of all operating partners at M&T Bank Stadium.

During his time in that role, Tamayo was responsible for the creation of the first comprehensive and all-inclusive employee Rewards/Recognition Program. He also created the "Welcome to the Flock" and "Season Kickoff" trainings to greet new and returning gameday team members each year. (Both programs are now considered NFL best practices.) Additionally, Tamayo is a valued contributor to the NFL's Guest Services and Security Committee.

Impressively, in 2019, Tamavo and his team were rated the NFL's No. 1 gameday staff by the league's annual Voice of the Fan survey.

Prior to joining the Ravens, Tamayo spent 14 years working for Disney, holding several positions that focused on maximizing guest experience initiatives.

A native of Queens, NY, Tamayo earned a B.A. in social science from State University at Stony Brook. He and his wife, Ashley, have one son (Zak) and three daughters (Madison, Reagan & McKinley).



Following 18 years as the Ravens' team president, DICK CASS retired on April 1, 2022. Throughout his impressive career. Cass made an indelible impression while overseeing all business areas for the Ravens, including finances, budgeting, non-football personnel, corporate sales, operations, communications and business ventures.

When Steve Bisciotti became the team's majority owner in 2004, his first hire was Cass as president. For the nearly two decades after, Cass provided a wealth of business knowledge, legal and negotiating expertise, philanthropic principles, and a calm and consistent leadership style.

Under his direction, Cass helped create the organizational culture for which the Ravens are known today. Most recently, he led the organization through challenges created by the COVID-19 pandemic and worked at the forefront of the team's social justice reform efforts, engaging local and federal legislators to enact policy change. With roots deeply entrenched throughout the Baltimore community, Cass has overseen countless initiatives with the goal of creating better opportunities and circumstances for those most in need. An impactful presence on the board of the Ravens Foundation, Inc., Cass has also served on boards for the Greater Baltimore Committee, Kennedy Krieger Institute and Baltimore Community Foundation.

Understanding the value of creating a world-class gameday experience for Ravens fans, Cass spearheaded multiple M&T Bank Stadium improvement/enhancement projects, reaching investment levels over \$200 million. Through these efforts, the Ravens have consistently ranked among the NFL's best in gameday experience, as recognized by the annual Voice of the Fan survey. Cass also led the construction and subsequent expansion, at a total cost of more than \$90 million, of the Ravens' Under Armour Performance Center, which continues as one of the NFL's best training facilities.

From 2004-21, Cass helped guide Ravens teams that won five AFC North titles, clinched 10 postseason berths, appeared in three AFC Championship games and won one Super Bowl (XLVII in 2012). During his tenure, Baltimore produced the NFL's fifth-best overall winning percentage (.586), including the league's third-best mark at home (.713).

In 2023, Cass was inducted into the Baltimore Sun's Business and Civic Hall of Fame, honoring the achievements of leaders who have spent their careers working to transform and improve Maryland.

Prior to joining the Ravens, Cass spent 31 years (1972-2003) as a partner at D.C.-based law firm Wilmer, Cutler and Pickering. He served as chairman of the firm's Business Transactions Section and was a member of its Management Committee. Some of his significant contributions to WC&P included: counsel to the Independent Commission of the US Olympics Committee (2003); counsel to the owner of the NBA's Charlotte Hornets during the team's relocation to New Orleans (2002); counsel to Steve Bisciotti in the purchase of the Ravens from the Modell family (2000 and 2004); counsel to the estate of Jack Kent Cooke in the sale of the Washington Commanders to Daniel Snyder (1999); counsel to Dallas Cowboys owner Jerry Jones in the acquisition of the team and Texas Stadium (1980s); and advisor to the NFL in connection with the Collective Bargaining Agreement that brought free agency and a salary cap to the NFL (1992-93).

Born in Washington D.C., Cass graduated Phi Beta Kappa from Princeton in 1968 before graduating from Yale Law School in 1971. He and his wife, Heather, have two children: a daughter, Courtney (Ryland Sumner), and son, Willy (Madelaine), and three grandchildren.

DICK CASS' LASTING IMPACT



Dick Cass (far right) watches practice with owner Steve Bisciotti (left) and EVP Ozzie Newsome (middle). For 18 years, Cass oversaw all business areas for the organization, including finances, budgeting, non-football personnel, corporate sales, operations, communications and business ventures.



Throughout his time with the Ravens, Dick Cass led the organization's commitment to making a positive impact on the Baltimore community. Many of the Ravens' outreach initiatives, including multiple playground builds (above) for local children, were spearheaded by Cass.



THERESA ABATO
VICE PRESIDENT OF SUITE SALES & SERVICE

COLLEGE: COLLEGE OF NOTRE DAME BORN: 2/26, BALTIMORE, MD

EXP. [NFL/RAVENS]: 26/26

For 26 NFL seasons, Theresa Abato has been responsible for all aspects of the Ravens' private suite business, including sales, client relations and operations for both Ravens games and third-party events. She manages suite inventory/ticketing, sets revenue/expense budgets and oversees the contracts and fulfillment for 133 suites. Abato, along with her suites team of Hayward Caswell, Jillian Magnotta and Chris Lisle, are committed to reinforcing the first-class standards of the Ravens. Since M&T Bank Stadium's 1998 opening, Abato has been charged with creating and executing the valuable amenities and experiences suite owners receive. She has been instrumental in growing the suite business from 95 season-owned in 1998 to 133 full-season current suite relationships.



MARK BIENVENU
VICE PRESIDENT OF FOOTBALL VIDEO OPERATIONS

COLLEGE: WISCONSIN-PLATTEVILLE BORN: 10/8/71, ROCKFORD, IL

EXP. [NFL/RAVENS]: 26/24

Mark Bienvenu is in his 24th season with the Ravens. He helps lead the video department, whose primary responsibility is to capture and manage footage of the team's practices and games. The video captured by Bienvenu and his team is used by coaches, players and the personnel department for analytical and strategic purposes. Additionally, the video department oversees classroom technology to allow for effective player and coach meeting sessions. Their team also assists the personnel department with video analysis of college and other professional football leagues, which includes managing thousands of hours of video footage and data. Bienvenu joined the franchise in 2000 after working for the Chicago Bears for two years as the assistant video director. Following his stint in Chicago, he spent four years at Avid Sports — a pioneer in developing digital video tools for sports organizations — in multiple sales and support roles. Bienvenu joined the startup as an original member of the LLC that has since become XOS Digital/Catapult, a leader in digital analytical technology. Upon his arrival at the Ravens, he assisted with the transition from analog videotape to a digital video network, which has become the industry standard. Bienvenu graduated from the University of Wisconsin-Platteville with a degree in broadcast technology management. He resides with his wife, Jo, and dogs, Louie and Artie, in Finksburg, MD. Bienvenu is also the proud stepfather of Christopher (Media, PA) and Nicholas Boggs (Durham, NC).



AARON CLINE
VICE PRESIDENT OF CORPORATE SALES & SUITES

COLLEGE: RANDOLPH-MACON BORN: 8/1/74, CONCORD, NH

EXP. (NFL/RAVENS): 13/13

Aaron Cline is in his 13th season with the Ravens, leading the corporate sales team in securing national and local partnerships. Cline and his team are responsible for acquiring partners on signage at M&T Bank Stadium, suite sales, Ravens digital assets, TV & Radio, events and activations. He has captured new business sales and managed many of the Ravens' key partnerships, including BetMGM, Ford, Frito-Lay, Maryland Lottery, MedStar Health, MolsonCoors, Wawa and others. Prior to joining the Ravens, Cline began his career working in financial services at Legg Mason in Baltimore, followed by a stint with Deutsche Bank Alex. Brown. In 2002, he transitioned into sales at WZBA-FM, and ultimately, into corporate sales with the Baltimore Orioles. He began his Ravens career in 2011 following a year at the Mid-Atlantic Sports Network. Cline is a Board Trustee for the Multiple Sclerosis Society DC/MD Chapter, and previously served on the Board of Directors for Special Olympics Maryland. The Towson, MD, native attended The Boys' Latin School of Maryland. He and his wife, Dana, reside in Timonium, MD, with their three daughters, Kaylee (12), Natalie (10) and Jamie (3).



JOHN CLINE
VICE PRESIDENT OF STADIUM OPERATIONS

EDUCATION: EAST STROUDSBURG BORN: 11/20, YORK, PA

EXP. [NFL/RAVENS]: 26/26

John Cline is in his 26th season with the Ravens. A Shrewsbury, PA native, Cline has spent his entire career at the Camden Yards Sports Complex. After completing an internship with the Maryland Stadium Authority in 1997, he was hired by the Ravens in July 1998. Cline helped open M&T Bank Stadium by providing countless tours to stadium partners to familiarize gameday team members with the new facility. Along with set-up and break-down of gameday executions, Cline staffed and managed the Ravens' Guest Services locations. After the terrorist attacks on 9/11/01, Cline was asked to manage the security implementation at M&T Bank Stadium. Working with local, state and federal security partners, measures were implemented and have been updated accordingly under Cline's direction for the last two decades. Cline was an integral part in M&T Bank Stadium being LEED-Certified in November 2013. It marked the first existing stadium, at the time, in the U.S. to receive this U.S. Green Building Council Award. M&T Bank Stadium received DHS Safety Act Designation in April 2020 and was recently awarded the National Center for Spectator Sports Safety and Security (NCS4) 2022 Facility of Merit Award by the National Football League's Security Directors. In addition to the security footprint, Cline is responsible for leading all gameday and stadium event logistics. Cline and his wife, Dana, have two children, Connor (14) and Kennedy (12).



JIM COLLER VICE PRESIDENT OF FINANCE

COLLEGE: PENN STATE

BORN: 11/30/71, PHILADELPHIA, PA

EXP. [NFL/RAVENS]: 25/25

Jim Coller is in his 25th season with the Ravens. During his time with the organization, Jim has served a variety of roles for the finance department, with responsibilities that have included overseeing day-to-day accounting functions of the team, assisting in the systematization of key financial activities, coordinating third-party audits and serving as a liaison with various team partners. Jim is a proud Penn State Nittany Lion alum, and worked as an auditor with KPMG LLP in his native Philadelphia before joining the Ravens. When he is not playing with numbers, Jim enjoys spending time with his family, coaching youth sports and volunteering as treasurer on the PTO board of the local elementary school. He and his wife, Hope, reside in Hanover, PA, with their two boys, Alex and Evan, and dog, Bailey.



HEATHER DARNEY
VICE PRESIDENT OF COMMUNITY RELATIONS / EXECUTIVE DIRECTOR, RAVENS FOUNDATION

LLEGE: TOWSON BORN: 5/19, BALTIMORE, MD

EXP. [NFL/RAVENS]: 13/13

A Towson University graduate and Baltimore native, Heather Darney is in her 13th season with the Ravens. After working for the Baltimore Orioles for four years in special event management, she joined the Ravens in 2011 to provide oversight of the team's philanthropic initiatives. In her role as vice president of community relations, Darney is responsible for developing, implementing and administering the team's overall strategic charitable outreach efforts. This includes orchestrating over 300 player appearances annually that include hospital and school visits, food, toy and book drives, and fitness, education and literacy events. Additionally, Darney continues to serve as the executive director of the Ravens Foundation, Inc., where she manages and directs all fundraising, grant programs and initiatives executed by the team's charitable arm. Through this dual role, Darney annually manages the distribution of millions of dollars in combined contributions to over 2,000 nonprofit organizations throughout the Baltimore area. In 2019, Darney was named one of *Baltimore Business Journal*'s "40 Under 40" honorees. Darney and her husband, Ed, have two daughters, Ava (9) and Julia (6).



JOAN FENNEKOHL
VICE PRESIDENT OF TEAM TRAVEL

COLLEGE: MILLERSVILLE BORN: 5/4, COATESVILLE, PA

EXP. (NFL/RAVENS): 24/24

Joan (Sieracki) Fennekohl is in her 24th season with the Ravens. She oversees all aspects of team travel, including contracting with hotels, charter aircrafts and buses. Additionally, Fennekohl is responsible for all logistical details related to team travel, including aircraft manifests, catering, hotel room assignments and itineraries. She also oversees the team's commercial travel, which includes events such as the NFL Combine, college pro days, the player offseason program and training camp. A two-time Super Bowl champion, Fennekohl was part of the Ravens' operations team during both their 2000 and 2012 championship victories. Prior to joining the Ravens, her extensive travel background includes work as a corporate travel agent as well as a customer service agent and supervisor for various airlines at BWI Airport. Fennekohl graduated from Millersville University with a bachelor's degree in communications. She resides in Baltimore with her husband, Eric.



SIMON GELAN VICE PRESIDENT OF OPERATIONS

COLLEGE: MORGAN STATE BORN: 3/19/83, COLLEGE PARK, MD

EXP. [NFL/RAVENS]: 14/2

Simon Gelan returned to the Baltimore Ravens for his second stint with the club after rejoining the team in July 2022. He is responsible for directing the day-to-day operations of the team, including at the Under Armour Performance Center, summer training camp and minicamps, team travel, grounds, facility maintenance and catering for the players, coaches and staff. Gelan previously spent three years as the director of team logistics and business process liaison for the Chicago Bears, where his responsibilities included home game operations, team travel, budgeting and master planning. Gelan also spent nine years with the Cleveland Browns in numerous roles, most recently as the director of football operations. In his first stint with Baltimore, Gelan worked for one season in the operations department. Prior to that, he spent time with the Chicago Bears and San Francisco 49ers in their respective equipment departments. A native of College Park, MD, Gelan is a graduate of Morgan State University. He and his wife, Lywanda, have two daughters, Camille and Savannah.



PATRICK GLEASON
VICE PRESIDENT OF PUBLIC RELATIONS

COLLEGE: COLORADO BORN: 7/21/82, DENVER, CO

EXP. (NFL/RAVENS): 19/19

Patrick Gleason is in his 19th season with the Ravens, serving as the primary point of contact for player and assistant coach interview requests. He is responsible for the development and execution of all football publicity efforts, also working closely with the organization's digital media, broadcasting and marketing departments. Additionally, Gleason plays a significant role in organizational messaging and communication to Ravens stakeholders. He is part of a Ravens' staff that has earned three (2010, 2012 & 2016) Pete Rozelle Awards, an honor given by the Professional Football Writers of America to the NFL PR team that strives for excellence in its relationships with the media. (The Ravens have also been finalists six other times during his tenure.) Gleason has been invited by the NFL to help direct PR efforts for five Pro Bowls. He originally joined the franchise as an intern in 2005 after graduating from the University of Colorado, where he spent four years working in the sports information office. Gleason currently sits on the board of the Ravens Foundation, Inc. He and his wife, Erin, have two sons, Jackson (5) and Cullen (1).



KATE KASABULA
VICE PRESIDENT OF CLIENT SERVICES

COLLEGE: DUKE BORN: 3/12, BALTIMORE, MD EXP. [NFL/RAVENS]: 21/21

Kate (Kaiser) Kasabula is in her 21st season with the Ravens. She oversees a team that ensures the execution and fulfillment of all corporate partnerships, totaling over 150 contracts. Kasabula and her team serve as liaisons between partners and internal departments to fulfill assets such as media, hospitality, signage and promotions. During her time with the Ravens, Kasabula has served in various roles within the corporate sales department, both in sales service and as an account executive, and she was a staff member during the Ravens' 2012 Super Bowl season. Prior to the Ravens, she attended Duke University, where she played on the women's lacrosse team. At Duke, Kasabula was a four-time All-American, a Tewaaraton Trophy finalist, given annually to the most outstanding college lacrosse player, and an ACC 50th Anniversary Team selection. Additionally, she earned a silver medal with the United States Women's World Cup Lacrosse Team in 2005. Prior to her collegiate endeavors, Kasabula attended Notre Dame Prep in Towson, MD, and was inducted into its Athletic Hall of Fame in 2010. She was also honored by the US Lacrosse Baltimore Chapter and was inducted into its Hall of Fame in 2014. Kasabula and her husband, Brian, have two children, Connor (10) and Caroline (8).



ASHEESH KINRA
VICE PRESIDENT OF INFORMATION TECHNOLOGY

EDUCATION: CTREC BORN: 10/16/78, BANGALORE, INDIA EXP. (NFL/RAVENS): 18/3

Asheesh Kinra is in his third season with the Ravens after joining the team in June 2021. Prior to moving to Baltimore, he served for 12 years as the vice president of information technology for the Washington Commanders. In that role, he worked with both the Commanders' business and football departments helping to ensure their IT systems were efficient and productive. He also led the rebrand process to acquire the domain and update all technology to the new brand name for the then-Washington Football Team. Kinra also managed IT for team owner Daniel Snyder's ancillary businesses. In addition to his time with Washington, he has worked in law firms, software security companies, an IT consultant company assisting biotechnology, real estate and financial firms. In June 2022, Kinra attended Stanford University's "NFL League of Leaders," an executive education program that brings together 40 leaders from both the clubs and the league office to accelerate the leadership development of the NFL's senior-level talent at Stanford Graduate School of Business. He currently lives in downtown Baltimore.



JAY O'BRIEN
VICE PRESIDENT OF BROADCASTING & GAMEDAY PRODUCTIONS

COLLEGE: LOYOLA (BALTIMORE) BORN: 2/11/83, HELMETTA, NJ EXP. (NFL/RAVENS): 20/20

Jay O'Brien leads Ravens Productions, an award-winning team responsible for all brand video and audio, including social and digital video content, in-stadium game presentation, television shows, preseason game broadcasts, podcasts and gameday radio. He also serves as executive producer of the Ravens' gameday production, which has been recognized by the NFL's Voice of the Fan survey as the league's top video board content for the past three seasons. O'Brien was the Ravens' lead to debut the team's Mixed Reality Raven in partnership with The Famous Group in 2019 and received the 2020 Sports Business Award for Best in Sports Technology. He also played lead roles in the Ravens' pioneering partnerships with Skycam and Intel True View to enhance the team's fan experience. O'Brien and Ravens Productions received the team's first-ever national Sports Emmys Award for Outstanding Long Feature for their NFL Network co-production of "The Gift of Gaba" in 2021. O'Brien has earned 22 regional Emmy Awards, and in 2017, the Baltimore Business Journal named him to its "40 Under 40" list. He serves on the board of the Ravens Foundation, earned an undergraduate degree in journalism from Loyola College and a master's in business administration from Towson and the University of Baltimore. O'Brien and his wife, Alex, have a daughter, Siena (8), and a son, Shea (6).



CRAIG SINGLETERRY VICE PRESIDENT OF SECURITY

COLLEGE: CCBC ESSEX

BORN: 12/13/63, BALTIMORE, MD

EXP. [NFL/RAVENS]: 18/18

Craig Singleterry oversees all security-related matters for the organization, including ownership, players, coaches and staff. He is responsible for security measures taken at the team hotels, serves as a personal security escort, directs security at the team's training facility and provides personal safety/security outside of work-related functions. Singleterry also provides education on the NFL's personal conduct policy, as well as training and best practices related to state, traffic and weapons laws. Prior to joining the Ravens, Singleterry spent 21 years with the Baltimore City Police Department, with his first five years in patrol before serving five years with the northeast district drug and vice unit. In his final 11 years with the BPD, Singleterry worked with the Police Athletic League, or "PAL," where he oversaw three centers that each supported over 200 Baltimore City youth ranging in ages from six to 16. The PAL centers offer after school and summer drop-in programs that place an emphasis on sports, community and education services and mentorship. Born and raised in Baltimore, Singleterry grew up in East Baltimore and attended Eastern High School. Devoted to his work in the community, he has hosted a coat drive at Baltimore's Helping Up Mission for the last 12 years around Thanksgiving. Singleterry and his wife, Sandy, have been married for 36 years. The couple has two children: a son, Craig Jr. (36), and a daughter, Ashley (32).



CODY WILLIAMSVICE PRESIDENT OF STRATEGY & ANALYTICS

COLLEGE: DELAWARE BORN: 3/21/87, GLEN COVE, NY

EXP. (NFL/RAVENS): 12/12

Cody Williams is in his 12th season with the Ravens and leads a business intelligence team that is responsible for data analytics, insights and strategy for all business functions of the organization. In working closely with internal stakeholders, Williams helps identify and implement data-driven strategies that help achieve business goals. He originally joined the Ravens as a digital media intern in 2012 and is proud to have been a member of the organization during its Super Bowl XLVII championship run. Williams and his wife, Aubrey, have three sons, Connor (5), Keegan (3) and Charlie (1).

MEDICAL TEAM



DR. ANDREW TUCKER Chief Medical Officer Head Team Physician (Bio on p. 73)



DR. LEIGH ANN CURL Head Orthopedic Surgeon MedStar Health



DR. SEAN CURTIN Associate Team Physician MedStar Health



DR. FRANK DAWSON Associate Team Physician MedStar Health



DR. JAMES DREESE Associate Team Physician MedStar Health



DR. RICHARD LEVINE Associate Team Physician MedStar Health



DR. ALAN SOKOLOFF
Team
Chiropractor



DR. DAVID BALLENGER
Team
Chiropractor

85



DR. PAUL PETTAY Manual Therapy Specialist



T.J. A'BECKET Ticket Operations & Distribution Sr. Manager



BRENT AIREY Senior Animator



ANNELIESE AKINS Graphic Design Manager



RODNEY ALLEN Director of Security



DAN AMPTHOR Groundskeeper



TRICIA AOKI Client Services Manager



JEFF ATKINSON Cinematographer



TIM BANCELLS Client Services Manager



JAPHET BAUTISTA Staff Accountant



JAIDA BAYTON Sr. Client Services Coordinator



WILL BEATSON Business Development



CORRINE BEIL Staff Accountant



TREY BENNETT **Director of Sales**



DR.TRICIA BENT-GOODLEY Team Clinician



NICK BERRY Sr. Client Services Coordinator



JILLIAN BLACK Director of People Operations



MICHAEL BLANKENSHIP Assistant Certified Athletic Trainer/ Physical Therapist



ADAM BLENCKSTONE Ticket Sales Manager



JERRY BOLLING Team Services Manager



KATIE BOLLINGER Manager, Marketing & Fan Development



JORDAN BONNER People, Culture & Inclusion Manager -**Employee Experience**



KEVIN BOYLE Systems Administrator



MATT BREVET Director of Production



DANTE BRILEY Security Manager



DENNY BROTHERS Team Services Assistant



CLIFTON BROWN Staff Writer



JORDAN BROWN Equipment Coordinator



AVON BRYANT Assistant Manager of Team Services



RYAN BURNS Sr. Manager, Sales



DAVID CAMAK **Team Services** Assistant



HAYWARD CASWELL Sr. Manager, Suite Services & Operations



MATT CAVRAK Sports Turf Specialist



DAVON CHARLES
People, Culture &
Inclusion Manager



CASSIE CHERIGO Social Media Manager/Digital Host



TYLER CHERIGO Strategic Partnership Designer



BOBBY CHESNEY
Team Services
Assistant



JASMINE CHIAZOR People, Culture & Inclusion Manager -Talent Acquisition



MATT CLARK Assistant Groundskeeper



DANA CLINE Director of Payables



EVAN COHENSr. Manager,
Stadium Operations



DAN CONDON Sr. Director of Sales



EDDIE COUGHLAN

Director of
Photography



TYRIQUE COX
Business Data
Analyst - Media



PHIL CUNNINGHAM

Director of
Post-Production



JACK DANA Sr. Manager, Production & Media Assets



DENARD DAVIS
Team Services
Assistant



CAMRYN DELUCIE
Ticket Operations
Coordinator



LISA DIXON
Sr. Dir. of Special
Events/Special Asst.
to the Owner



KEVIN DOMBOSKI Associate Head Athletic Trainer



GARRETT DOWNING
Social Media Director/
Digital Host



DA'VONTA EALY
Football Video
Operations Coordinator



BOB ELLER Senior Advisor



COLLIN FERGUSON
Director of Football
Video Operations



KIM FERGUSON
Sr. Director, Activation
& Fan Development



BRYAN FILKINS Director, Fields & Grounds - UAPC



FRANK FORNOFF Security Manager



TINA GALDIERI Cheer Coordinator



MICHELE GEIMAN Seamstress



DAVID GHOSTLAW Legal Coordinator



JEROME GILMORE Team Services Assistant



QUAN GRIFFIN Team Services Assistant



STEVE GROFF Director of Broadcast **Technical Operations**



MEGAN GRONDZKI Retail Sr. Manager



COLLEEN HELAK Director of **Guest Experience**



DAVE HERINGER Sr. Social Media **Graphic Designer**



PHIL HOFFMANN Team Photographer



PATTI HOLTERY Sr. Payroll Specialist



KAYLIE HOMBERG Event Coordinator



DAN HOROWITZ Public Relations Coordinator



SHAWN HUBBARD Team Photographer



ERIC HUBBS Ticket Sales & **Hospitality Services** Manager



LAURA HUMPHREYS Sr. Manager, Marketing & Activation



CHRIS INOUYE Sr. Director of Retail



KEITH JACKSON Motion Designer



PETER JACOBSEN Customer Service & ADA Seating Coordinator



MARCUS JENKINS Ticket Sales Representative



RAVEN JONES Ticket Services Manager



SEAN KAUFFMAN Head Groundskeeper -M&T Bank Stadium



REGGIE KELLER Customer Service & **Perch Coordinator**



MATT KEMPEL Sr. Client Services Manager



EMMA KLEIN Ticket Sales Representative



CROSS KLEMKO Assistant Athletic Trainer



MATT KLUG Sr. Manager, **Facilities Operations**



JAROD KNOPP **Assistant Head** Groundskeeper



REBA KOPPELMAN Sr. Director of Finance



BETSY LAMB Customer Service Assistant



DAVE LANG Sr. Director of Digital Strategy & Innovation



SHELBY LASSO Producer/Editor & Digital Host

88



KELLY LEKAS Receptionist



RICHARD LINTKER Sr. Director, Ticket Sales & Hospitality



CHRIS LISLE Specialist, Suite Services & Operations



KEN LISSE Senior Designer



MATT LITTLE Sr. Manager, Legacy Engagement



RICKY LOPEZ Senior Cloud Engineer



JOSH LUKIN Sr. Director, Brand Strategy & Advertising



CONOR LYNCH CRM Administrator



JILLIAN MAGNOTTA Suites & Services Manager



ILSA MARDEN Sr. Director, Entertainment & Events



JESSICA MARKISON Sr. Director of Compliance & Risk Management



CHRIS MARROQUIN Asst. Athletic Trainer/ **Physical Therapist**



AUSTIN MARSHALL Football Video **Operations Coordinator**



ERNESTINE MARTIN Seamstress



KEITH MATHEWS Sr. Director of Facilities Maintenance



ADAM MAZALEWSKI Sr. Director, Ticket Operations



KAREN McGEE People Team Coordinator



MARLON McLEAN **Facilities Manager**



REBECCA MEAGHER **Data Visualization** Engineer



RON MEDLIN Sr. Assistant Athletic Trainer



DREW MEYER Sr. Community **Relations Coordinator**



RYAN MINK **Editorial Director**



NICK MODISETT Cinematographer



TIM MURPHY Sr. Coordinator. Stadium Operations



ADAM NEUMAN Chief of Staff, Special Advisor to the President



Jamel Nesbit **Team Services** Assistant



BRYSON NEVERDON Editor, Video Content & **Podcasts**



KIM NIGGEL Medical Services Assistant



TORY NYMICK Entertainment Marketing Manager



FAYOKEMI OJO Business Data Analyst -Generalist

89



ASHLEY OLIVER Social Media Coordinator



KRISTIE OSBORNE Media Asset Manager



STEVE OWENS Security Manager



JEREMY PARKS Sr. Database Architect



DAN PARSONS Sr. Manager, Team Operations



ELLI PELTONEN Director, **Ticket Services**



P.J. PETEL Sr. Manager, Fields & Grounds



ROBERT PHILLIPS Help Desk Analyst



ETHAN POLLOCK **Team Services** Assistant



NICK PREVAS Graphic Design Manager



JOEY PULONE Team Photographer



LAUREN PURDY Digital Web Coordinator



WILL RANNEY Sports Turf Specialist



BUD REINECKE Director of Team Services



MARISOL RENNER Director of **Publications**



RACHEL RICHARDS Public Relations Coordinator



KORI RICHARDSON **Team Services** Assistant



YAJAIRA RIVAS Marketing & Fan Development Coordinator



JAKE ROSE Digital Designer



SCOTT ROTIER Assistant Equipment Manager



ELIZABETH ROYSE Seamstress



ADAM RUDEL Sr. Manager, Marketing & Football Outreach



DAVID SAUNDERS Data Engineer



KENDRA SHAPANUS Seamstress



RON SHAPIRO Special Advisor to the Owner



MOE SHOOTS Sr. Manager of Events



EBONY SHORT Sewing Manager



GWEN SIECK Corporate Sales & Media Manager



NAJUMA SIMON Seamstress



CHANEL SMITH Sr. Digital Strategy & **Innovation Coordinator**



CHRISTIAN SMITH Sr. Network Administrator



CHRISTIAN SMITH Team Services Assistant



MIKE SOTKA Security Manager



RYAN STANGO Sr. Coordinator of **Guest Experience**



JASON STEVENS Team Services Assistant



BILLY STEWART Groundskeeper



JOHN SWANN Team Services Assistant



CARLETTA SWEENEY Guest Experience Manager



JUSTIN SYHARATH Sports Turf **Specialist**



KELLY TALLANT Community Relations Sr. Manager



JULIE TAMBUSSI Sr. Director of People, Culture & Inclusion



FRANK THOMAS **Team Services** Assistant



MIKE THOMAS Asst. Athletic Trainer/ **Physical Therapist**



BRETT TILLEY Client Services Coordinator



HALEY TIMPLE Producer/ Editor



ROB TUNE Event Manager, Stadium Operations



JEREMY TUNSTALL Equipment Coordinator



TOM VALENTE Director of **Public Relations**



BRIANA VAUGHN Community Relations Manager



CHRIS WACK Sr. Manager, Corporate Sales



JOBIE WALDT Director of Stadium Operations



ADAM WEBSTER Team Services Assistant



GENEVIEVE WEIKERT Manager, Fan Insights & Analytics



JOSH WESTERVELT **Team Services** Assistant



BRANDON WILLIAMS Mascot Program Manager



TOM WOOD Senior **Equipment Manager**



JAWAN YANCEY Team Services Assistant



JOHN ZIEMANN Marching Band President




RAVENS STAFF NOT PICTURED:

Toks Arowojolu, Associate Legal Counsel Camille Cippolone, Historical Curator Bryan Corvera, Manager, Advertising & Media Ross Luciano, Vice President of Security

Also, please note, headshots for Coaching and Player Personnel staff without a bio appear earlier in the media guide.

UNDER ARMOUR PERFORMANCE CENTER





The Ravens moved into their Owings Mills, MD, training facility in mid-October of 2004. The building, which was named the Under Armour Performance Center in June of 2012, features a brick and stone exterior. The fieldhouse is 83,962 square feet and includes a strength-training area and a full-size indoor practice field. The facility's outdoor practice fields and fieldhouse sit on 32 acres. Almost all of the project's physical



construction was provided by Baltimore-area companies and workers.

When the 2016 season concluded, the Ravens launched a \$45 million project to upgrade and expand the Under Armour Performance Center. The massive construction undertaking was fully completed in the summer of 2018.

Over an 18-month project, the Ravens demolished the facility's original one-story north wing, which housed much of the organization's business operations. A new two-story wing was constructed, increasing the area from 9,095 square feet to 23,000 square feet. That expansion created more space for the business side while also providing additional room to enhance the football team's facilities, including the players' locker room, team auditorium, position meeting rooms, scouting/ coaching offices and cafeteria.

The Ravens have held training camp at their facility since 2011, and part of the recent renovation project included purchasing more land that surrounds the UAPC. The added space is used for parking and allows the organization to safely host nearly 2,000 fans per day during training camp. In all, there are 775 parking spaces at the facility (525 paved and 250 grass spots).



The Under Armour Performance Center's new north wing (middle right) achieved the prestigious LEED Gold level certification, further recognizing the Ravens' commitment/ dedication to sustainability and environmental stewardship.



 $The\ Under\ Armour\ Performance\ Center's\ total\ building\ measures\ 232,864\ sq.\ feet.$



The Under Armour Performance Center's practice fields and new north wing.



In the spring of 2018, the Ravens renovated player meeting rooms and the team's locker room (new version shown above) as part of the facility's recent overall expansion.

UNDER ARMOUR PERFORMANCE CENTER

The facility includes an updated full-service kitchen/cafeteria, player support functions, basketball and racquetball courts, TV/radio studios, plus state-of-the-art requirements for NFL training. Also included at the facility are executive offices, meeting rooms, three outdoor fields and media areas that offer high-speed Internet capability.



"Everything a team needs to help prepare it to win is available to us. Steve [Bisciotti] delivered a first-class, state-of-the-art training facility and office complex." - Ravens Executive Vice President Ozzie Newsome



The Ravens' have a world-class weight room and conditioning and recovery center, providing players everything they need to train at peak performance.



The Ravens have three Bermuda grass fields on the grounds of their training complex at the Under Armour Performance Center in Owings Mills.



The Under Armour Performance Center houses a state-of-the-art production studio the team utilizes for in-house digital and TV broadcasting purposes.



The Ravens' indoor facility has a full, 100-yard field made of Shaw Sports Turf that the team uses for offseason training purposes or when the weather becomes inclement.









Next One Up was featured as a Community Showcase group on RavensWalk before a Ravens game in 2022.



2022 Ravens Scholars

The Ravens Foundation, Inc. is committed to improving, encouraging and enabling the healthy development of youth in Maryland. The foundation focuses on programs that help youth and their families with various needs, including housing, hunger, education, athletics and mentoring.

Charitable Partners – The Ravens Foundation recognizes and gives financial and volunteer support to several Baltimore-area charitable partners, including Leveling the Playing Field, Next One Up and Reading Partners.

Ravens Youth Football Grant – Alongside Under Armour, the Ravens Foundation provides grants for new football equipment and apparel for football teams in Maryland. Packages include jerseys, cleats, field equipment or heat and hydration support for all teams within the program. Since its launch 13 years ago, the grant has awarded apparel to over 10,000 area children.

Ravens PLAY 60 Grant – Now in its 17th year, the Ravens' PLAY 60 Grant has supported 267 programs and more than 44,000 youth with over \$1.6 million in funding to encourage physical fitness and nutrition education among youth.

Ravens Scholars – For 14 consecutive years, the Ravens have recognized at least five outstanding high school seniors by awarding a \$5,000 renewable scholarship (\$20,000 over four years) to support each scholar's respective college education. Since 2010, the team has committed over \$1.3 million in scholarship funding.

COMMUNITY IMPACT

In 2022, the Ravens supported a number of local causes and organizations through financial and in-kind donations, including:

\$13.6 MILLION CONTRIBUTED to Social Justice efforts (since 2016)

\$5.7 MILLION COMMITTED to Maryland High School students through the Ravens Foundation and Ozzie Newsome scholarship programs (since 2007)

\$4.4 MILLION COMMITTED by the Ravens in support of domestic violence and sexual assault awareness (since 2014)

\$1.6 MILLION DONATED to local nonprofits through the PLAY 60 Grant (since 2007)

1,189,826 MEALS DONATED to the Maryland Food Bank through fundraising and collection efforts (2022)

625,000+ BOOKS DISTRIBUTED to children through the Ravens' Book Mobile program (since 2016)

12,963 TICKETS DONATED to local nonprofits, first responders and active / retired military (2022)

500 COATS DONATED along with cold-weather items to men at the Helping Up Mission Shelter (2022)

PARTNER SUPPORT

In 2022, the Baltimore Ravens worked alongside 24 different sponsors to plan 73 unique activations impacting and supporting the extended Baltimore community. The Ravens work closely with partners to increase corporate and community awareness of the Ravens Foundation, player foundations and local charitable organizations. Through a wide variety of activities and events, the Ravens and various partners make a positive impact in the Maryland area while strengthening ties between the team, their partners and the community. Below, S Kyle Hamilton presented the 2023 Touchdown for Teachers award, presented by the Ravens and M&T Bank, to Keisha Nandalal from Fountain Green Elementary School. The award recognizes and honors local teachers for their leadership, dedication and commitment to education and for outstanding service to their schools, students and community.







On May 19, the Baltimore Ravens hosted their annual organization-wide volunteer day to establish new educational and recreational spaces at Baltimore City's Morrell Park Elementary/Middle School.

There were 225 Ravens organization volunteers, including 43 players and the entire 2023 rookie class, who joined representatives from KABOOM!, Heart of America, Baltimore City Public Schools and Baltimore City Recreation and Parks to build a state-of-the-art playground and provide significant upgrades at Morrell Park Elementary/Middle School and Morrell Park Community Center.

Throughout the day, volunteers flocked together to construct a brand new KABOOM! playground inspired by the school's students' drawings of their "dream playspaces," transform the recreation center's computer lab by adding new furniture and graphics, beautify outdoor landscaping and school grounds and organize the school's library while also donating 750 new books.




















BALTIMORE RAVENS BOYS & GIRLS CLUB

Ravens president Sashi Brown announced the combined (Stephen & Renee Bisciotti Foundation and Baltimore Ravens) \$20 million donation toward the creation of the Baltimore Ravens Boys & Girls Club at Hilton Recreation Center. The team is partnering with The Boys & Girls Club of Metropolitan Baltimore (BGCMB), Baltimore City Recreation and Parks, Ravens Legend Torrey Smith's LEVEL 82, Green Street Academy and the surrounding community on this endeavor. Plans for the club include a multipurpose athletic field with sports lighting, a teen center, activity and games spaces and tutoring spaces. BGCMB will also provide youth programs that focus on academic success, character and leadership development, the arts, health and wellness, workforce readiness and more.



FEMALE LEADERSHIP CONFERENCE

The Ravens annually host their L.I.F.T. (Leading and Inspiring Females to Thrive) Conference, a leadership seminar for female student-athletes from local high schools. Freshmen, sophomores and juniors are invited to participate in a day of leadership workshops, guest speakers and a team-building workout at the Ravens Under Armour Performance Center. Student-athletes who serve as both an "untitled leader" and "unsung hero" for their sports programs can apply through the team's website to be considered for the event. The program is designed to empower the next generation of female student-athletes and develop their leadership skills both on and off the field. In 2023, students heard from head coach John Harbaugh and NFL Network reporter Stacey Dales.





YOUTH FOOTBALL

Ravens RISE is the team's football outreach program that provides all youth and high school athletes opportunities to "Play Like A Raven." The program offers football clinics and 7-on-7 tournaments throughout the state, Ravens home game ticket donations, monetary donations to area football programs, opportunities to play at M&T Bank Stadium and recognitions including High School Coach of the Week and Year as well as Team Mom of the Year. The Ravens also have made monetary and time investments in Girls Flag Football including hosting annual football clinics and supporting Frederick County Public Schools with grant funding to create girls flag as an official high school sport.



PLAY 60

Each year, the Ravens continue their commitment to prioritizing and promoting healthy nutrition and active lifestyles among today's youth through the NFL PLAY 60 Campaign. The team delivered virtual and in-person programming through instructional fitness activities and insight. Traditionally, through special partnerships with the American Dairy Association North East, Carroll County Project ACES (Active Children Excel in School) and Baltimore and Howard County Public School Systems, the team delivered the PLAY 60 message to more than 199,000+ local youth across the Baltimore metro area. In April, the Ravens recognized 60 local students at the UAPC for going above and beyond through the PLAY 60 rewards program.







BALTIMORE RAVENS LEADERSHIP INSTITUTE

The Baltimore Ravens and T. Rowe Price partnered once again to facilitate the High School Leadership Institute. In its fourth year, the program continued its mission to develop and empower high school students to become collaborative leaders. The program works with ADDO, a leadership organization, to encourage students to learn valuable leadership lessons, introduce them to local industry leaders, expose them to leadership insights and equip them with tools needed to make an impactful difference in their communities. The 2022 programing included over 100 students from Baltimore County, Baltimore City and other select Baltimore-area high schools as they participated in a customized and unique leadership experience.

| TReschor | LEADERSHIP | INSTITUTE | NICE SCROOL | TReschor | LEADERSHIP | INSTITUTE | NICE SCROOL | TReschor | TRESCHOR

MILITARY APPRECIATION

In association with the NFL's Salute to Service Campaign, the Ravens honor veterans and active duty members of the military all year in many ways, including welcoming military members at training camp and practices, hosting an annual youth football camp for children of military members, hosting families from Tragedy Assistance Program for Survivors (TAPS) at the Under Armour Performance Center (UAPC) through the team's annual Flags with the Flock event (right) and showing support through care packages, letters and daily communication. At each home game, the Ravens honor groups that include military representatives, first responders, veterans and/or wounded warriors through the CSX Seats for Service program.



SOCIAL JUSTICE EFFORTS

Since 2016, the Ravens have donated over \$13.6 million to local organizations promoting social justice while encouraging players to be at the forefront of change. In addition, in the summer of 2021, the Stephen and Renee Bisciotti Foundation honored Ozzie Newsome by donating \$4 million to Maryland's four Historically Black Colleges and Universities (HBCU) to fund scholarships for Baltimore City Public Schools graduates. A gift of \$1 million was presented to each of Maryland's four HBCUs: Bowie State University, Coppin State University, Morgan State University and the University of Maryland Eastern Shore. In June of 2022, the inaugural class of scholars (right) were welcomed to the UAPC to watch a mini camp practice before joining Steve Bisciotti and Ozzie Newsome for lunch.



HOLIDAY HAPPENINGS

Thanks to Ravens players, thousands of families annually receive support, including food and gifts, during the holidays. The 2022 food distributions and meal services featured the support of 45 players, including Gus Edwards, Tyler Linderbaum, Marlon Humphrey, Odafe Oweh and Broderick Washington. In December, the Baltimore Ravens and Calais Campbell hosted the team's 17th Annual Holiday Helpers event. Campbell treated students from Bridges Baltimore to a holiday shopping spree alongside fellow teammates. Students were joined by 29 players including Justin Madubuike, Ronnie Stanley and Brandon Stephens who all served as personal shoppers. In addition, 31 players led their own/participated in shopping sprees for local, deserving youth including Mark Andrews, Rashod Bateman and Roquan Smith.







THE ALL-ACCESS HOME OF **BALTIMORE RAVENS CONTENT AND THE EXCLUSIVE HOME OF RAVENS WIRED**









RAVENS P DCAST

APPLE |SPOTIFY | GOOGLE | iHEART OVERCAST | POCKET CASTS

BALTIMORERAVENS.COM/PODCAST

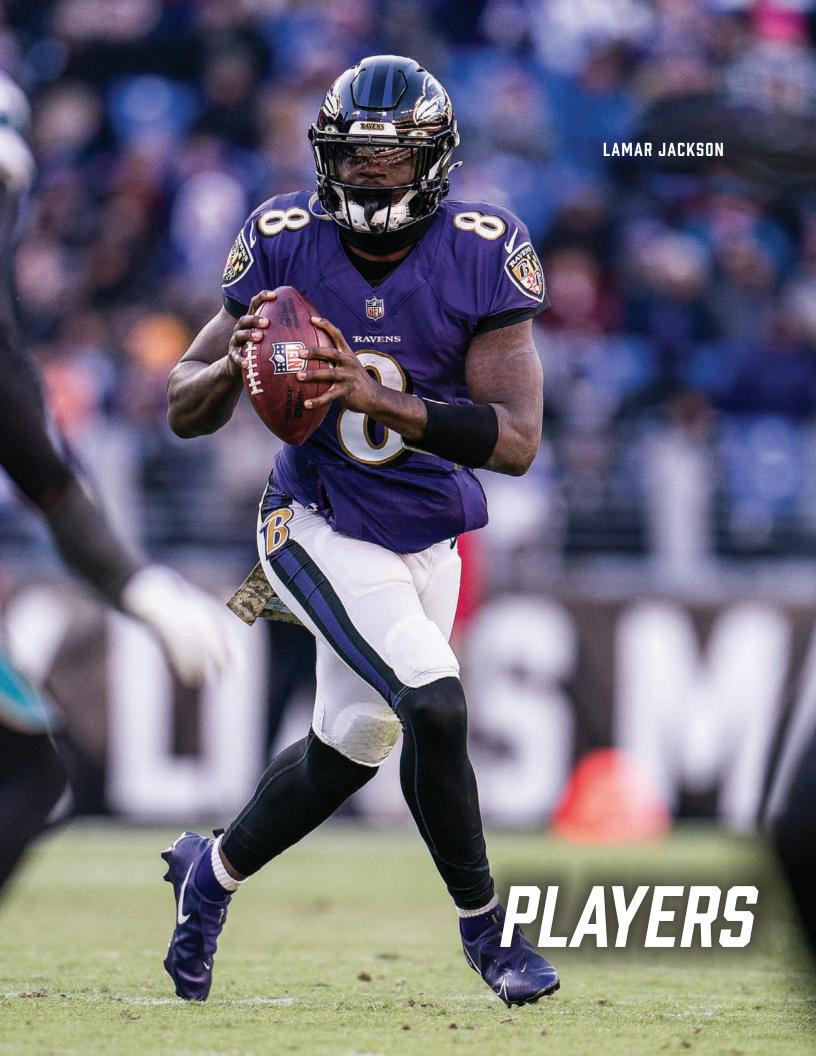




ALL YEAR ROUND, TEAM INSIDERS RYAN MINK AND GARRETT DOWNING HANG **OUT WITH PLAYERS AND FRONT OFFICE** MEMBERS TO DISCUSS ALL THINGS RAVENS.



HEAR FROM BALTIMORE RAVENS PLAYERS, COACHES AND FRONT OFFICE MEMBERS DURING PRESS CONFERENCES. LOCKER ROOM INTERVIEWS AND OTHER MEDIA AVAILABILITIES.



— KEY TRANSACTIONS —

- Signed a one-year contract with the Ravens on 3/24/23
- Signed a two-year contract with the Patriots on 3/19/21
- Signed a one-year contract with the Raiders on 3/20/20
- Originally selected by the Philadelphia Eagles in the first round (20th overall) of the 2015 NFL Draft

— CAREER HIGHLIGHTS —

- Has appeared in 118 games (95 starts), posting 340 receptions for 4,246 yards (12.5 avg.) and 31 TDs over his eight-year career with the Patriots (2021-22) Raiders (2020) and Eagles (2015-19)
- With the Raiders in 2020, posted the second-highest yardsper-reception average (18.7 yards) and second-most TD receptions of 20+ yards (6) by any NFL player
- Totaled the second-most receptions (165), third-most receiving yards (1,867) and third-most receiving TDs (15) by an Eagles' player from 2017-19
- Recorded 84 yards on a team-high 9 receptions to help the Eagles claim their first Super Bowl (LII) victory in franchise history vs. NE (2/4/18)...Caught 3 consecutive passes for 3 first downs (10, 18, 10 yards) during the fourth-quarter drive that resulted in the game-winning TD...Tied (WR Terrell Owens and RB Keith Byars – twice) for the second-most receptions in Eagles playoff history, trailing only TE Brent Celek's 10 receptions at. Ari (1/18/09)
- Tied for the eighth-most receiving TDs (8) by any NFL player in 2017, which included a streak of three consecutive games with at least 1 TD from Weeks 5-7 (vs. Ari, at Car. and vs. Was.)

- PERSONAL -

- Was born in Nigeria before his family moved to the United States when he was 5 years old
- Father, Felix, played high school level soccer in Nigeria
- Won a little league Super Bowl at Raymond James Stadium, home of the Tampa Bay Buccaneers
- Growing up, enjoyed watching NFL players RB LaDainian Tomlinson, QB Brett Favre, WR Reggie Wayne, WR Larry Fitzgerald and WR Santana Moss
- Ravens quarterbacks coach Tee Martin was Agholor's wide receivers coach at USC
- Enjoys doing Pilates and incorporates it into his workout regiment
- Started Our Kids, Our Responsibility, a foundation that upholds the idea that it takes a village to raise children
- Lived with his Godmother, Leslie Berlin, in high school, whom he considers a mentor

- Is an avid Seinfeld fan
- Enjoys cooking food, especially different cuts of steak and Italian sauces...Believes he makes a delicious Bolognese
- Favorite actors are Denzel Washington, Matthew McConaughey and Will Smith
- Received his favorite piece of advice from former Raiders interim head coach (and current Packers assistant head coach and special teams coordinator) Rich Bisaccia: "You must be so confident that you can be self-critical."
- Pronunciation: AGG-uh-lore

2022: (NEW ENGLAND PATRIOTS – 16/7)

- Appeared in all 16 games (seven starts), collecting 362 yards and 2 receiving TDs on 31 receptions (11.7 avg.)
- Totaled 65 yards on 6 receptions (10.8 avg.), including a 34-yard TD reception on the opening drive, at Min. (11/24)...Was one of five NE players to record at least 60 receiving yards (joining TE Hunter Henry, WR Jakobi Meyers, WR DeVante Parker and RB Rhamondre Stevenson), marking the most players on one team to reach that figure in single contest all season...The five players with at least 60 receiving yards also set a Patriots record since data became available in 2000
- Registered a team-high 46 receiving yards on 3 receptions (15.3 avg.) at GB (10/2)...Posted a 27-yard grab on the opening drive and a 21-yard catch on a fourth-quarter TD drive
- Posted 6 receptions for a team-high 110 yards, including a season-long 44-yard TD catch, in the 17-14 win at Pit. (9/18)...This was his first 100-yard receiving output as a Patriot and the seventh of his career

2021: (NEW ENGLAND PATRIOTS – 15/13, 1/1)

- Appeared in 15 games (13 starts) in his first season in New England, posting 37 receptions for 473 receiving yards (12.8 avg.) and 3 TDs...Tied WR Kendrick Bourne for the team lead in receptions of 25-plus yards (6)
- Posted 1 catch for 18 yards as a starter in the Wild Card Playoff at Buf. (1/15/22)
- Registered 40 receiving yards on 5 receptions (8.0 avg.), including a 19-yard score, in the 25-0 shutout win at Atl. (11/18)
- Posted 60 yards on 3 receptions (20.0 avg.) in the 27-24 victory at LAC (10/31)...His season-long 44-yard catch on the team's opening drive created a red zone opportunity that led to a TD

- Notched 2 receptions for 51 yards, including a 26-yard gain and a 25-yard TD, in the 54-13 victory vs. NYJ (10/24)...His opening-drive TD grab was thrown by WR Kendrick Bourne on a double-pass trick play
- Tallied 3 receptions for 55 yards, including a 30-yarder that brought the Patriots into red zone territory, at TB (10/3)
- Registered a team-high 72 receiving yards on 5 receptions (14.4 avg.), including a 7-yard TD catch from QB Mac Jones, in the season opener vs. Miami (9/12)...It marked his first TD reception as a Patriot and the first-career TD pass thrown by Jones

2020: (LAS VEGAS RAIDERS – 16/13)

- Played in all 16 games (13 starts), totaling 48 receptions and single-season career highs in receiving yards (896) and receiving TDs (8, tied)...Posted the second-highest yards-per-reception average (18.7 yards) and second-most TD receptions of 20+ yards (6) by any NFL player...Recorded his first season with multiple 100-yard performances (3), while finishing as the only Raider with multiple 50-yard receptions (3)...Contributed to a Raiders passing attack that averaged the fifth-most yards per reception (11.9) and ranked No. 7 in yards after the catch per reception (5.6)
- Totaled a career-high 155 receiving yards on 5 receptions (31.0 avg.), including a career-long 85-yard TD reception, vs. Miami (12/26)...His TD also marked the NFL season's second-longest reception (WR Jerry Jeudy – 92 yards)
- Notched 5 receptions for a team-high 100 yards and 1 TD vs. Ind. (12/13)
- Posted a season-high 6 receptions for 88 yards (14.7 avg.) and 1 TD vs. KC (11/22)
- Recorded the fourth 100-yard receiving game of his career and a TD for the third-consecutive game, which tied for the longest streak of his career, vs. TB (10/25)...His 105 receiving yards on 5 catches paced the team...Collected a 28-yard catch and 20-yard TD reception on the team's opening drive
- Scored a 59-yard TD in the 40-32 victory at KC (10/11), ending the Chiefs' four-game winning streak to begin the season...The Raiders scored 2 TDs of at least 50 yards in a game for the first time since the 1996 season
- Caught the 7-yard TD pass from QB Derek Carr that helped Carr set the record for most TD passes in a Raiders career (151) vs. Buf. (10/4)...Finished with 4 catches for 44 yards and 1 TD
- Caught a 23-yard TD in the 34-30 win at Car. (9/13)...The scoring grab was his first reception as a Raider and the franchise's first TD since relocating to Las Vegas

2019: (PHILADELPHIA EAGLES – 11/10, 0/0)

 Appeared in 11 games (10 starts), totaling 363 receiving yards and 3 receiving TDs on 39 catches (9.3 avg.) in his last season with Philadelphia...Contributed on an offense that ranked No. 3 in red zone efficiency (66.7%) and No. 4 in both first downs per game (22.1) and third-down conversion percentage (45.4%)

- Was inactive for five of the final six games of the regular season and the Wild Card Playoff vs. Sea. (1/5/20)
- Matched his single-game career high with 8 receptions and 2 TDs, totaling 50 receiving yards (6.3 avg.), vs. Det. (9/22)...Became the fifth player in Eagles history to log at least 8 receptions and 1 TD in back-to-back games (Hall of Famer Terrell Owens 2005, Irving Fryar 1996, Mike Quick 1985 and Bud Grant 1952)
- Registered 8 receptions for a team- and season-high 107 yards (13.4 avg.) and 1 TD at Atl. (9/15), the third 100-yard receiving game of his career...His season-long 43-yard fourth-down reception brought Philly into the red zone, keeping alive its late-game comeback attempt

2018: (PHILADELPHIA EAGLES – 16/16, 2/2)

- Started all 16 regular season games for the first time in his career, tallying 736 yards and 4 TDs on 64 receptions (11.5 avg.) for an Eagles' passing attack that ranked No. 7 (267.2 ypg)...Led the team with 8 receptions of 25-plus yards and 4 receptions of 50-plus yards...Totaled 38 yards on 4 receptions (9.5 avg.) and 12 yards on 1 carry in his two postseason starts
- Posted the first multi-score game of his career after recording 2 TDs and 40 yards on 5 receptions (8.0 avg.) in the regular season finale, a 24-0 shutout victory at Was. (12/30)...Collected 5-of-6 targets, helping Philadelphia register a season-high 85.3% (29-of-34) receptions-to-targets ratio
- Recorded a season-high 116 yards on 5 receptions (23.2 avg.), including an 83-yard TD reception, in a 32-20 win vs. Hou. (12/23)...His 83-yard score was the then-longest of his career and the longest receiving TD by an Eagle since WR DeSean Jackson caught a 91-yard TD at Dal. (12/12/10)
- Registered 5 receptions for 83 yards, including a game-long 51-yard grab, vs. Dal. (11/11)
- Led the team with 91 yards on 3 receptions (30.3 avg.), including a game-long 58-yard reception that led to an Eagles red zone TD on the very next play, in the 34-13 win vs. NYG (10/11)...Also registered a 32-yard grab, notching his first outing of the season with multiple 25-yard gains
- Matched his single-game career high with 8 receptions for 88 yards (11.1 avg.) and 1 TD at TB (9/16)...Became the first player in Eagles history to record at least 8 receptions in each of the team's first two games of a season
- Completed his first-career pass attempt for 15 yards and also posted a 16-yard rush in the season opener, an 18-12 win vs. Atl. (9/6)...By adding 33 receiving yards on 8 receptions, became the second Eagles player (RB Keith Byars 12/23/90 vs. Dal.) since the 1970 AFL-NFL merger to record at least 15 yards passing, rushing and receiving in a single game

2017: (PHILADELPHIA EAGLES - 16/10, 3/3)

- Played in all 16 regular season games (10 starts), finishing with 768 yards and 8 TDs on 62 receptions (12.4 avg.) for a Philadelphia offense that ranked first in red zone TD percentage (65.5%), third in points scored per game (28.6) and fourth in first downs per game (21.1), helping the Eagles capture a 13-3 record and its first-ever Super Bowl (LII) Championship...Led the team with nine 20-plus yard receptions, including two 50-plus yard TDs...Joined TE Zach Ertz & WR Alshon Jeffery to form the sixth single-team triad in NFL history and the first in Eagles history to each tally at least 50 receptions, 700 receiving yards and 8 receiving TDs in the same season...Appeared in the three postseason games during the Eagles' Super Bowl run, recording 167 yards on 15 receptions (11.1 avg.)
- Recorded 84 yards on a team-high 9 receptions to help the Eagles claim their first Super Bowl (LII) victory in franchise history vs. NE (2/4/18)...Caught 3 consecutive passes for 3 first downs (10, 18, 10 yards) during the fourth-quarter drive that resulted in the game-winning TD...Tied (WR Terrell Owens and RB Keith Byars – twice) for the second-most receptions in Eagles playoff history, trailing only TE Brent Celek's 10 receptions at. Ari (1/18/09)
- Collected 3 receptions for 59 yards in the 38-7 NFC Championship victory vs. Min. (1/21/18), helping the Eagles advance to their third Super Bowl in franchise history...Philadelphia's 31-point margin of victory marked its most lopsided in playoff history (since tied)
- Caught 3 passes for 24 yards (8.0 avg.) and made his postseason debut in a 15-10 Wild Card Playoff victory vs. Atl. (1/13/18)
- Tallied 64 yards and 1 TD on 8 receptions (8.0 avg.) in the 43-35 win at LAR (12/10)
- Posted a team-high 7 receptions for 59 yards and 1 TD in the 34-29 win at NYG (12/17)
- Registered a team-high 8 receptions for 64 yards in the 43-35 win at LAR (12/10), helping the Eagles produce their most total yards (455) and first downs (29) of the season...The Eagles' 43 points scored also marked their most in a road contest since 2013 (49 11/3/13 at Oak.)
- Posted a team-high and season-best 141 yards and 1 TD on 7 receptions (20.1 avg.) at Sea. (12/3), helping Philadelphia record a season-high 327 passing yards...Produced a careerhigh 3 receptions of 25-plus yards...Became the first Eagle to produce at least 140 receiving yards and 1 TD in a single game since WR Jordan Matthews vs. Ari. (12/20/15)
- Tallied a 15-yard TD reception, finishing with 3 catches for 32 yards and a score, in the 31-3 win vs. Chi. (11/26)
- Collected 4 receptions for 45 yards and 1 TD in the 34-24 win vs. Was. (10/23), marking a career-long three game streak of TD performances (since tied)
- Posted 4 receptions for 55 yards and 1 TD a 24-yarder in the 28-23 win at Car. (10/12)...Recorded a TD in back-toback games for the first time in his career

- Tallied 4 receptions for a team-high 93 yards and 1 TD in the 34-7 win vs. Ari. (10/8)...His 72-yard TD marked the then-longest of his career and the longest by an Eagle all season...Passed the line to gain on two third-and-long attempts, helping Philadelphia convert a season-high 64.3% (9-of-14) of third-down tries
- Collected a 9-yard TD reception at KC (9/17), marking his second score in as many weeks
- Recorded 6 receptions for 86 yards and 1 TD a then-careerlong 58-yarder on the team's first possession – in the 30-17 season-opening win at Was. (9/10)

2016: (PHILADELPHIA EAGLES – 15/14)

- Played in 15 games (14 starts) and recorded 365 yards and 2 TDs on 36 receptions (10.1 avg.), while adding 14 yards on 5 carries...Also produced 5 KORs for 92 yards
- Led the team with 47 yards on 2 receptions (23.5 avg.), including a season-long 40-yard TD catch, in the 24-19 win vs. NYG (12/22)...Also posted 2 KORs for a career-high 38 yards
- Posted 42 yards on 4 receptions at Chi. (9/19), marking backto-back games of 40+ yards and 4+ receptions to open the season
- Totaled a season-high 57 yards on 4 receptions (14.3 avg.), including a 35-yard TD reception, in the season opening 29-10 victory vs. Cle. (9/11)

2015: (PHILADELPHIA EAGLES – 13/12)

- Appeared in 13 games (12 starts) in his rookie season, totaling 283 receiving yards and 1 TD on 23 receptions (12.3 avg.)...Was inactive and missed Weeks 6-9 due to an ankle iniury
- Caught his first-career TD on a 53-yard pass from QB Sam Bradford in a 23-20 victory vs. Buf. (12/13)...The reception marked the longest TD catch by an Eagles rookie since WR Hank Baskett in 2006 (89 yards – 12/31/06 vs. Atl.)
- Registered 3 receptions for a season-high 64 yards at Was. (10/4)
- Posted his first-career reception for 5 yards in his NFL debut at Atl. (9/14)

— COLLEGE —

- Played three seasons (2012-14) at USC, finishing with 2,565 receiving yards and 20 TDs on 178 receptions (14.4 avg.), becoming the 12th player in program history to amass 2,000 career receiving yards...Added 37 PRs for 540 yards and a school-record 4 PR TDs, as well as 24 KORs for 443 yards...Left USC ranked No. 8 in career receptions (179) and seventh in PR yards (540)
- Led the team with 104 receptions (which then ranked third in USC single-season history) for 1,313 yards (12.6 avg.) and 12 TDs as a senior in 2014, earning AP third-team All-American and first-team All-Pac-12 honors...Became the first player in USC history to post consecutive 200-yard receiving games (at Washington State – 11/1/14 & vs. California – 11/13/14)

- Started 14 games as a sophomore in 2013, posting 56 receptions for 918 yards and 6 TDs, while averaging 19.1 yards per punt return which set a single-season USC record and ranked second-best in the nation...Was second-team All-Pac-12 as a return specialist and honorable mention All-Pac-12 as a receiver
- In 13 games played a true freshman in 2012, posted 19 catches for 340 yards and 2 TDs, while adding 5 KORs for 121 yards
- Majored in communications at USC

- HIGH SCHOOL -

 Attended Berkeley Prep (Tampa, FL) HS, where he posted 4,732 rushing yards, 921 receiving yards, 12 INTs and 8 KOR TDs in his high school career

- Earned All-America honors as a senior RB, WR, CB and safety...Posted 212 carries for 1,983 yards (9.4 avg.) and 28 TDs, while adding 10 receptions for 117 yards (11.7 avg.) and 2 TDs...Tallied 35 tackles and 3 INTs on defense, while returning 8 punts for 256 yards (32.0 avg.) on special teams
- As a junior in 2010, posted 1,440 total yards of offense, 3 INTs on defense and 323 return yards on special teams, earning All-State, All-County and All-League honors
- As a sophomore in 2009, recorded 970 rushing yards and 15 rushing TDs, while adding 14 receptions for 239 yards (17.1 avg.) and 3 TDs...Posted 31 tackles and 4 INTs on defense
- Registered 1,400 all-purpose yards and 5 INTs as a freshman in 2008
- Also played basketball at Berkeley



— AGHOLOR'S COMMUNITY IMPACT —

- Hosts the Nelson Agholor football skills camp for over 100 children in elementary and middle school in his hometown of Tampa, FL
- Started Our Kids, Our Responsibility, a foundation that upholds the idea that it takes a village to raise children
- Hosted a backpack drive for children in Tampa, FL (2022)
- Visited a STEM after-school program at Widener (Philadelphia, PA) HS, hosted by the Philadelphia Eagles and Variety (2018)
- Hosted a women's empowerment panel called Girl's Got Next for 50 high school students in Philadelphia...Panelists included journalist Jemele Hill, Skai Blue Media founder and CEO Rakia Reynolds, and Fox Sports South reporter Olivia Gibbs (2018)
- Partnered with Steppingstone Scholars to donate 100 backpacks to Philadelphia students (2018)

| | NELSON AGHOLOR'S NFL REGULAR SEASON RUSHING/RECEIVING STATISTICS | | | | | | | | | | | | |
|--------|--|-----|----|-----|-------|------|-----|----|-----|------|------|----|----|
| | RECEIVING RUSHING | | | | | | | | | | | | |
| DATE | TEAM | GP | GS | NO. | YDS. | AVG. | LG | TD | NO. | YDS. | AVG. | LG | TD |
| 2015 | Eagles | 13 | 12 | 23 | 283 | 12.3 | 53t | 1 | 0 | 0 | 0.0 | 0 | 0 |
| 2016 | Eagles | 15 | 14 | 36 | 365 | 10.1 | 40t | 2 | 5 | 14 | 2.8 | 5 | 0 |
| 2017 | Eagles | 16 | 10 | 62 | 768 | 12.4 | 72t | 8 | 1 | 7 | 7.0 | 7 | 0 |
| 2018 | Eagles | 16 | 16 | 64 | 736 | 11.5 | 83t | 4 | 3 | 32 | 10.7 | 16 | 0 |
| 2019 | Eagles | 11 | 10 | 39 | 363 | 9.3 | 43 | 3 | 2 | 7 | 3.5 | 16 | 0 |
| 2020 | Raiders | 16 | 13 | 48 | 896 | 18.7 | 85t | 8 | 0 | 0 | 0.0 | 0 | 0 |
| 2021 | Patriots | 15 | 13 | 37 | 473 | 12.8 | 44 | 3 | 3 | 11 | 3.7 | 6 | 0 |
| 2022 | Patriots | 16 | 7 | 31 | 362 | 11.7 | 44t | 2 | 0 | 0 | 0.0 | 0 | 0 |
| NFL TO | TALS | 118 | 95 | 340 | 4,246 | 12.5 | 85T | 31 | 14 | 71 | 5.1 | 16 | 0 |

| NELSON AGHOLOR'S NFL POSTSEASON RUSHING/RECEIVING STATISTICS | | | | | | | | | | | | | |
|--|----------|----|----|-----|------|------|----|----|-----|------|------|----|----|
| RECEIVING RUSHING | | | | | | | | | | | | | |
| DATE | TEAM | GP | GS | NO. | YDS. | AVG. | LG | TD | NO. | YDS. | AVG. | LG | TD |
| 2017 | Eagles | 3 | 3 | 15 | 167 | 11.1 | 42 | 0 | 4 | 29 | 7.3 | 21 | 0 |
| 2018 | Eagles | 2 | 2 | 4 | 38 | 9.5 | 13 | 0 | 1 | 12 | 12.0 | 12 | 0 |
| 2019 | Eagles | 0 | 0 | 0 | 0 | 0.0 | 0 | 0 | 0 | 0 | 0.0 | 0 | 0 |
| 2021 | Patriots | 1 | 1 | 1 | 18 | 18.0 | 18 | 0 | 0 | 0 | 0.0 | 0 | 0 |
| NFL TO | TALS | 6 | 6 | 20 | 223 | 11.2 | 42 | 0 | 5 | 41 | 8.2 | 21 | 0 |

| | NELSON AGHOLOR'S NFL REGULAR SEASON RETURN STATISTICS | | | | | | | | | | | |
|--------|---|------|--------------|------|----|----|-----|----|------|------|----|----|
| | | | PUNT RETURNS | | | | | | | | | |
| DATE | TEAM | RET. | YDS. | AVG. | LG | TD | NO. | FC | YDS. | AVG. | LG | TD |
| 2015 | Eagles | 0 | 0 | 0.0 | 0 | 0 | 0 | 0 | 0 | 0.0 | 0 | 0 |
| 2016 | Eagles | 5 | 92 | 18.4 | 27 | 0 | 0 | 0 | 0 | 0.0 | 0 | 0 |
| 2017 | Eagles | 0 | 0 | 0.0 | 0 | 0 | 0 | 0 | 0 | 0.0 | 0 | 0 |
| 2018 | Eagles | 0 | 0 | 0.0 | 0 | 0 | 1 | 0 | 0 | 0.0 | 0 | 0 |
| 2019 | Eagles | 0 | 0 | 0.0 | 0 | 0 | 2 | 0 | 7 | 3.5 | 4 | 0 |
| 2020 | Raiders | 0 | 0 | 0.0 | 0 | 0 | 0 | 0 | 0 | 0.0 | 0 | 0 |
| 2021 | Patriots | 0 | 0 | 0.0 | 0 | 0 | 0 | 0 | 0 | 0.0 | 0 | 0 |
| 2022 | Patriots | 0 | 0 | 0.0 | 0 | 0 | 0 | 0 | 0 | 0.0 | 0 | 0 |
| NFL TO | TALS | 5 | 92 | 18.4 | 27 | 0 | 3 | 0 | 7 | 2.3 | 4 | 0 |

| | NELSON AGHOLOR'S NFL POSTSEASON RETURN STATISTICS | | | | | | | | | | | |
|------------------------------|---|------|------|------|----|----|-----|----|------|------|----|----|
| KICKOFF RETURNS PUNT RETURNS | | | | | | | | | | | | |
| DATE | TEAM | RET. | YDS. | AVG. | LG | TD | NO. | FC | YDS. | AVG. | LG | TD |
| 2017 | Eagles | 0 | 0 | 0.0 | 0 | 0 | 0 | 0 | 0 | 0.0 | 0 | 0 |
| 2018 | Eagles | 0 | 0 | 0.0 | 0 | 0 | 0 | 0 | 0 | 0.0 | 0 | 0 |
| 2019 | Eagles | 0 | 0 | 0.0 | 0 | 0 | 0 | 0 | 0 | 0.0 | 0 | 0 |
| 2021 | Patriots | 0 | 0 | 0.0 | 0 | 0 | 0 | 0 | 0 | 0.0 | 0 | 0 |
| NFL TO | TALS | 0 | 0 | 0.0 | 0 | 0 | 0 | 0 | 0 | 0.0 | 0 | 0 |

NELSON AGHOLOR'S SINGLE-GAME HIGHS: RUSHING/RECEIVING

2 at Buffalo Bills, Oct 27, 2019 **Kickoff Returns** 2 vs. New York Giants, Dec 22, 2016 **Rush Attempts** ...1 more at 2. **Rushing Yards** 16 vs. Atlanta Falcons, Sep 06, 2018 **Longest Runs** 16 at Buffalo Bills, Oct 27, 2019 **Kickoff Return Yards** 38 vs. New York Giants, Dec 22, 2016 ...1 more at 16. **Longest Kickoff Return** 27 at Baltimore Ravens, Dec 18, 2016 8 vs. Detroit Lions, Sep 22, 2019 **Punt Return Yards** 7 vs. New York Jets, Oct 06, 2019 **Receptions** ...4 more at 8. 4 vs. New York Jets, Oct 06, 2019 **Longest Punt Return** 155 vs. Miami Dolphins, Dec 26, 2020 **Punt Returns** 2 vs. New York Jets, Oct 06, 2019 **Receiving Yards** 31.0 vs. Miami Dolphins, Dec 26, 2020 2 vs. Detroit Lions, Sep 22, 2019 **Receiving Average Most TDs Longest Receptions** 85t vs. Miami Dolphins, Dec 26, 2020 ...2 more at 2. **Receiving TDs** 2 vs. Detroit Lions, Sep 22, 2019 **Miscellaneous Tackles** 2 vs. Minnesota Vikings, Oct 23, 2016 ...1 more at 2.

All-Purpose Yards 155 vs. Miami Dolphins, Dec 26, 2020

NELSON AGHOLOR'S SINGLE-GAME HIGHS - POSTSEASON: RUSHING/RECEIVING

Rush Attempts 2 vs. Atlanta Falcons, Jan 13, 2018 **Receiving Yards** 84 at New England Patriots, Feb 04, 2018 20 vs. Atlanta Falcons, Jan 13, 2018 **Rushing Yards Receiving Average** 19.7 vs. Minnesota Vikings, Jan 21, 2018 **Longest Runs** 21 vs. Atlanta Falcons, Jan 13, 2018 **Longest Receptions** 42 vs. Minnesota Vikings, Jan 21, 2018 **Receptions** 9 at New England Patriots, Feb 04, 2018 **All-Purpose Yards** 93 at New England Patriots, Feb 04, 2018

NELSON AGHOLOR'S 100-YARD RECEIVING GAMES (7): REGULAR SEASON

| DATE | TEAM | NO. | YDS. | AVG. | LG | TD |
|----------|-------------|-----|------|------|-----|----|
| 12/03/17 | at Seahawks | 7 | 141 | 20.1 | 51 | 1 |
| 12/23/18 | TEXANS | 5 | 116 | 23.2 | 83t | 1 |
| 09/15/19 | at Falcons | 8 | 107 | 13.4 | 43 | 1 |
| 10/25/20 | BUCCANEERS | 5 | 107 | 21.4 | 44 | 1 |
| 12/13/20 | COLTS | 5 | 100 | 20.0 | 36 | 1 |
| 12/26/20 | DOLPHINS | 5 | 155 | 31.0 | 85t | 1 |
| 09/18/22 | at Steelers | 6 | 110 | 18.3 | 44t | 1 |

NELSON AGHOLOR'S 2022 GXG REGULAR-SEASON STATISTICS (PATRIOTS)

RECEIVING RUSHING DATE OPPONENT **SCORE** P/S NO. AVG. LG TD NO. AVG. LG TD W/L 09/11 9.3 0.0 at Dolphins 3 28 17 0 0 0 0 0 7-20 09/18 at Steelers Ρ 6 110 18.3 44t 0 0 0.0 0 0 W 17-14 1 09/25 Ravens S 2 41 20.5 28 0 0 0 0.0 0 0 L 26-37 S 3 0 0 10/02 at Packers 46 15.3 27 0 0 0.0 0 L 24-27+ 0 S 0 0 0 0 0.0 0 0 W 29-0 10/09 Lions 0.0 0 10/16 at Browns ON INACTIVE LIST W 38-15 Ρ 0 0 0 10/24 Bears 0 0.0 0 0 0 0.0 0 L 14-33 10/30 Ρ 1 2 2.0 2 0 0 0 0.0 0 0 W 22-17 at Jets 11/06 Colts Ρ 0 0 0.0 0 0 0 0 0.0 0 0 W 26-3 S 2 W 10-3 11/20 18 9.0 11 0 0 0 0.0 0 0 Jets Р 0 0 11/24 at Vikings 6 65 10.8 34t 1 0 0.0 0 L 26-33 Ρ 12/01 Bills 2 17 8.5 11 0 0 0 0.0 0 0 L 10-24 S 12/12 at Cardinals 5 32 6.4 13 0 0 0 0.0 0 0 W 27-13 12/18 S 3.0 0 0 0.0 0 0 24-30 at Raiders 1 3 3 0 L Ρ 0 12/24 Bengals 0 0 0.0 0 0 0 0.0 0 0 L 18-22 S 0 0 0 0 0 W Dolphins 0 0.0 0 0 0.0 01/01 23-21 01/08 at Bills Ρ 0 0 0.0 0 0 0 0 0.0 0 0 L 23-35 2 **2022 TOTALS** 16-7 31 362 11.7 44T 0 0 0.0 0 0 8-9





— KEY TRANSACTIONS —

- Signed a four-year contract extension (through 2025) with the Ravens on 9/6/21
- Mark Andrews was selected by the Ravens in the third round (86th overall) of the 2018 NFL Draft...Was the second of two third-round picks (Oklahoma teammate T Orlando Brown Jr., 83rd) by the Ravens

— HONORS —

- Associated Press first-team All-Pro (2021)
- Three-time Pro Bowler (2019, 2021-22)
- PFWA AII-NFL (2021)
- PFWA AII-AFC (2021)
- Team MVP, as voted by local media (2021)
- Media Good Guy, as voted by local media (2021)
- Ed Block Courage Award (2020)

— CAREER HIGHLIGHTS —

- Ranks in the Top 5 all time in each of Baltimore's major receiving categories over the course of a Ravens career, including receptions (fourth, 336), yards (third, 4,313) and TDs (second, 34)
- His 31 receiving TDs since 2019 are the second most by an NFL TE over that span
- Owns the two longest regular season receptions by TE in Ravens history, registering a 68-yard catch at LAC (12/22/18) and a record 74-yarder vs. Oak. (11/25/18)
- Started in all 15 games in which he appeared in 2022, producing team highs in all major receiving categories, including receptions (73 tying for third most among NFL TEs), yards (847 third most among NFL TEs) and TDs (5 tying for seventh most among NFL TEs), en route to his third-career Pro Bowl...Also climbed to No. 3 in career receiving yards (4,313) and No. 2 in career receiving TDs (34) on the Ravens' all-time charts, while surpassing WR Mark Clayton for the most career 100-yard receiving games in franchise history (10)
- Played in all 17 games (nine starts) in 2021, totaling single-season franchise records in both receptions (107) and receiving yards (1,361)...Added 9 TD catches, en route to his second-career Pro Bowl nod and helping the Ravens produce the NFL's sixth-ranked offense (378.8 ypg)...Led NFL tight ends in all major receiving categories, including yards (1,361), receptions (107), TDs (9 tied), first downs (75), 20-plus yard catches (20) and contested catches (18)

- On 12/26/21 at Cin., posted a team-high 8 catches for 125 yards and 1 TD...Recorded his third-straight game with at least 100 receiving yards and 1 TD grab, tying Jimmy Graham (2013) for the longest such streak by a TE in NFL history...It marked his fifth game reaching the century mark in 2021, setting a new Ravens' single-season record for most games with 100-plus receiving yards
- On 12/19/21 vs. GB, tallied 10 catches for a game-high 136 receiving yards and 2 TDs on 13 targets...All 10 of his receptions moved the sticks, marking the most first-down grabs by all players in 2021 and in Ravens' single-game history...With his performance, became the 13th Raven and first TE in franchise history to produce 1,000 receiving yards in a season...Also became the second tight end ever with at least 10 catches, 100 receiving yards and a TD reception in consecutive games, joining Travis Kelce (Week 11 and Week 13, 2018)
- On 10/11/21 vs. Ind., set career highs in receptions (11) and receiving yards (147), also tying a career high with 2 TD catches and setting a personal best with 2 two-point conversions...His 147 receiving yards set a Ravens' singlegame record by a TE, while his 11 receptions tied a previous single-game high for a Baltimore TE (Dennis Pitta in 2016)...Also became the first player since the 1970 merger to have 2 receiving TDs and 2 two-point conversions in a game
- In 2020, totaled 58 receptions for 701 yards and 7 receiving TDs for the NFL's seventh-best scoring offense (29.3 ppg) and fourth-best third-down offense (48.8%)...Helped block for the NFL's No. 1 rushing attack (191.9 ypg), which produced the third-most yards (3,071) ever in a 16-game NFL season
- Finished 2019 with team highs in receptions (64), receiving yards (852) and receiving TDs (10), helping Baltimore produce the NFL's No. 1 scoring offense (33.2 ppg)...The Ravens became the first team in NFL history to average at least 200 rushing (206.0) and 200 net passing yards (201.6) per game
- Helped set new single-season franchise records for total TDs (64), points (531), rushing yards (3,296) and total net yards (6,521) in 2019
- In 2019, produced the single-season franchise record for TD catches (10) by a TE...His 10 receiving TDs tied (LAR's Cooper Kupp) for No. 2 in the NFL and ranked No. 1 among all TEs
- Is one of three Ravens ever to post at least 10 receiving TDs in a season (Torrey Smith, 11 in 2014; Michael Jackson, 14 in 1996), doing so in 2019
- On 12/1/19 vs. SF, scored Baltimore's 48th total TD of the season, setting a new franchise record (12/1/19)
- Became the first Ravens TE to post back-to-back 100-yard receiving games in the victory vs. Ari. (9/15/19)

- Posted then-career highs in receiving yards (108) and receptions (8) to help the Ravens produce franchise-records in yards (643) and points (59) in the season-opening 59-10 victory at Mia. (9/8/19)
- In 2018, became the Ravens' record holder for most receptions (34) and receiving yards (552) in a season by a rookie TE, passing Maxx Williams (32 for 268 in 2015)
- Andrews' 552 receiving yards in 2018 ranked No. 1 among all NFL rookie TEs...His 34 receptions stood third

- PERSONAL -

- Was diagnosed with Type 1 diabetes and wears an insulin pump, except when he plays football...Passionate spokesperson for those with diabetes and educating youth about its effects and ways to overcome them
- Father, Paul, and brother, Jack, are urologists, while his sister, Annie, is a dentist...Mother, Martha, and another brother, Charlie, both work in real estate

2022: (BALTIMORE RAVENS – 15/15, 1/1)

- Started in all 15 games in which he appeared, producing team highs in all major receiving categories, including receptions (73 tying for third most among NFL TEs), yards (847 third most among NFL TEs) and TDs (5 tying for seventh most among NFL TEs), en route to his third-career Pro Bowl...Also climbed to No. 3 in career receiving yards (4,313) and No. 2 in career receiving TDs (34) on the Ravens' all-time charts, while surpassing WR Mark Clayton for the most career 100-yard receiving games in franchise history (10)
- Recorded team and single-game postseason career highs in receptions (5) and receiving yards (73), with 3 of his catches yielding first downs, in the Wild Card Playoff at Cin. (1/15/23)
- Led the team with 9 catches and 100 yards vs. Pit. (1/1/23), marking his third 100-yard outing of the season and the 10th of his career...Surpassed WR Mark Clayton for the most 100-yard receiving games (10) in Ravens history
- Posted 4 receptions for a team-high 53 yards in the 10-9 win vs. Den. (12/4)...Also drew a 17-yard pass interference penalty that brought Baltimore to Denver's 37-yard line and registered fourth-down 1-yard conversion on a direct snap during its game-winning 16-play, 91-yard TD drive
- Posted 6 receptions for 63 yards in the 13-3 win vs. Car. (11/20)...Eclipsed 4,000 career receiving yards in the contest, becoming the third Raven (TE Todd Heap and WR Derrick Mason) to reach that mark, while joining a group of four other TEs since the 1970 AFL-NFL merger (Antonio Gates, Jimmy Graham, Rob Gronkowski & Kellen Winslow Sr.) to tally 4,000 receiving yards and 30 TD receptions within the first five years of a career
- Posted a game-high 7 catches for 106 yards and 1 TD at NYG (10/16)...Tied WR Mark Clayton for the most 100-yard receiving games (nine) in Ravens history and surpassed WR Derrick Mason for the most games (24) with at least 50 receiving yards and 1 TD in franchise history

- Recorded a team-high 8 catches for 89 yards and 1 TD in the 19-17 victory vs. Cin. (10/9)...Also notched his 23rd-career game with at least 50 receiving yards and 1 TD, tying WR Derrick Mason for the most games reaching those marks in Ravens history
- Recorded a team-high 89 receiving yards and 2 TDs on 8 receptions, scoring both TDs in the red zone, in the 37-26 win at NE (9/25)...It marked his 12th-straight game with 50 receiving yards...In his seventh-career multi-TD performance, the second most by a Raven (Todd Heap 9), Andrews also surpassed WR Torrey Smith for the second-most TD receptions (31) in team history (Heap 41)
- Posted a team-high 9 receptions for 104 yards and 1 TD vs. Mia. (9/18), marking his eighth-career 100-yard performance...Notched his 30th-career TD reception on a 1-yard grab, joining Mike Ditka (32), Antonio Gates (43), Tony Gonzalez (30), Jimmy Graham (51), Rob Gronkowski (54) and Kellen Winslow Sr. (35) as one of seven TEs in NFL history to reach that figure in the first five seasons of a career...Also moved into third place in career receiving yards (3,559) and receiving TDs (30) on Baltimore's all-time charts
- Recorded a team-high 5 receptions for 52 yards in the 24-9 victory at NYJ (9/11), extending his streak of 50-yard games to 10...Became just the sixth NFL TE since the 1970 merger to produce at least 50 receiving yards in 10 straight games

2021: (BALTIMORE RAVENS – 17/9)

- Played in all 17 games (nine starts), totaling single-season franchise records in both receptions (107) and receiving yards (1,361)...Added 9 TD catches, en route to his second-career Pro Bowl nod and helping the Ravens produce the NFL's sixth-ranked offense (378.8 ypg)...Led NFL tight ends in all major receiving categories, including yards (1,361), receptions (107), TDs (9 tied), first downs (75), 20-plus yard catches (20) and contested catches (18)
- Posted a team-high 8 receptions for 85 yards in the season finale vs. Pit. (1/9/22)...Surpassed Derrick Mason's franchise single-season receptions record (103 in 2007), finishing with 107...Notched at least 85 receiving yards for the fifthconsecutive game, marking the longest streak by a tight end in NFL history
- Recorded 6 catches for a team-high 89 yards vs. LAR (1/2/22), setting a new Ravens' single-season record for receiving yards (1,276) and surpassing WR Michael Jackson's previous franchise mark of 1,201 in 1996
- Posted a team-high 8 catches for 125 yards and 1 TD at Cin. (12/26)...Recorded his third-straight game with at least 100 receiving yards and 1 TD grab, tying Jimmy Graham (2013) for the longest such streak by a TE in NFL history...It marked his fifth game reaching the century mark in 2021, setting a new Ravens' single-season record for most games with 100-plus receiving yards

- Tallied 10 catches for a game-high 136 receiving yards and 2 TDs on 13 targets vs. GB (12/19)...All 10 of his receptions moved the sticks, marking the most first-down grabs by a player this season and in Ravens single-game history...With his performance, became the 13th Raven and first TE in franchise history to produce 1,000 receiving yards in a season...Also became the second tight end ever with at least 10 catches, 100 receiving yards and a TD reception in consecutive games, joining Travis Kelce (Week 11 and Week 13, 2018)
- Posted a career-high-tying 11 receptions for 115 yards and 1 TD at Cle. (12/12), marking his third 100-yard outing of the season and the fifth of his career...Became the Ravens' single-season record holder for most receiving yards (926) by a TE, surpassing Todd Heap's previous record (855 in 2005)
- Recorded 4 receptions for 50 yards at Pit. (12/5)...With 3 first-down receptions, he posted his 45th chain-moving grab of the season, setting a new record by a Ravens' TE
- Posted 4 receptions for 65 yards and 1 TD in the 16-10 win vs. Cle. (11/28)...Eclipsed 50 receptions, 700 receiving yards and 5 receiving TDs for the third-consecutive season, also becoming the fourth Raven in franchise history to reach 25 career TD catches
- Registered a team-high 8 catches for 73 yards, with 5 first-down grabs, in the 16-13 win at Chi. (11/21)...Eclipsed 50 receptions for the third-consecutive season and surpassed WR Travis Taylor (2,758) for the seventh-most receiving yards in franchise history (2,801)
- Recorded 6 catches for 63 yards and 1 TD at Mia. (11/11)...
 Ended the contest with 204 career receptions, becoming the second-fastest Raven (54 games) to eclipse the 200 mark (Ray Rice 51 games)
- Tallied a game-high 68 receiving yards and 1 TD on 5 catches in the 34-6 win vs. LAC (10/17)...Reeled in a team-long 21yard reception to set up RB Le'Veon Bell's 2-yard TD run
- Set career highs in receptions (11) and receiving yards (147), also tying a career high with 2 TD catches and setting a personal best with 2 two-point conversion catches, in the 31-25 win vs. Ind. (10/11)... His 147 receiving yards set a Ravens' single-game record by a TE, while his 11 receptions tied a previous single-game high for a Baltimore TE (Dennis Pitta in 2016)... Became the first NFL player since the 1970 merger to have 2 receiving TDs and 2 two-point conversions in a game... Also joined WR Marquise Brown to form the first tandem in Ravens history with 100 receiving yards and 2 TD grabs, respectively, in the same game
- Recorded 5 receptions for 67 yards in the 23-7 win at Den. (10/3)...All 5 of his catches moved the chains
- Posted 5 receptions for a game-high 106 receiving yards, including a 41-yard grab, in the 19-17 win at Det. (9/26)...In the contest, Andrews collected his 169th-career catch, surpassing TE Todd Heap (168) for the most receptions by a TE in his first four seasons as a Raven

 Caught all 5 targets for 57 yards, while adding major contributions as a blocker for the Ravens' 251-yard rushing attack in the 36-35 win vs. KC (9/19)...Baltimore converted 6-of-11 (54.5%) third downs and scored a TD on all four red zone opportunities

2020: (BALTIMORE RAVENS – 14/2, 2/1)

- Totaled 58 receptions for 701 yards and 7 receiving TDs for the NFL's seventh-best scoring offense (29.3 ppg) and fourthbest third-down offense (48.8%)...Became the first TE in Ravens history to produce multiple seasons (2019-20) with at least 700 receiving yards and 7 receiving TDs...Helped block for the NFL's No. 1 rushing attack (191.9 ypg), which produced the third-most yards (3,071) ever in a 16-game NFL season
- Recorded a postseason career-high 4 receptions for 41 yards in the 20-13 Wild Card Playoff win at Ten. (1/10/21)...Also helped the Ravens convert on 7-of-13 (54%) third downs
- Recorded 27 receiving yards on 4 catches in the 38-3 win at Cin. (1/3/21), becoming the first Ravens TE to produce multiple seasons (2019) with 700-plus receiving yards and at least 7 TDs...Helped the Ravens convert on 11-of-17 (65%) third downs and register their fifth-consecutive victory to earn the franchise's third-straight playoff berth
- Tallied a team-high 76 yards on 6 receptions, including 2 that gained 20-plus yards, in the 27-13 win vs. NYG (12/27)
- Caught all 5 of his targets for 66 yards and 1 TD in the 40-14 win vs. Jax. (12/20)... His 3-yard TD reception was his 20th-career TD catch, surpassing WR Torrey Smith (19) for the most by an original Raven in his first three seasons
- Recorded a team-high 5 receptions for 78 yards in the 47-42 win at Cle. (12/14)...All five of his receptions went for first downs, producing three (for 32 yards) on the Ravens' final possession leading to up the game-winning 55-yard FG by K Justin Tucker
- Recorded a season-high 93 receiving yards, including a 31-yard TD, on 5 catches, all of which resulted in a first down, vs. Ten. (11/22)...The score marked his 19th-career receiving TD, tying WR Torrey Smith for the most by a Ravens' draft pick in his first three NFL seasons
- Led the team with a season-high 7 receptions for 61 yards at NE (11/15)...Collected a 13-yard reception on Baltimore's 94-yard TD drive in the second quarter and tallied 2 key receptions during the Ravens' third-quarter TD drive to make it a one-score deficit
- Posted 6 receptions for 56 yards and 1 TD in the 27-3 win vs. Cin. (10/11)...Successfully converted 3 third-down catches, including a 5-yard TD reception on Baltimore's 15-play TD drive in the first quarter
- Recorded 3 receptions for 57 yards and 2 TDs, marking his fourth-career multi-score game, in the 31-17 win at Was. (10/4)
- Registered 2 TD catches for the third time in his career in the season-opening win vs. Cle. (9/13)...Finished with 5 receptions for 58 yards (11.6 avg.), including a long of 21

2019: (BALTIMORE RAVENS - 15/4, 1/0)

- Finished 2019 with team highs in receptions (64), receiving yards (852) and receiving TDs (10), helping Baltimore produce the NFL's No. 1 scoring offense (33.2 ppg)...Ravens became the first team in league history to average at least 200 rushing (206.0) and 200 net passing yards (201.6) per game in a season
- Helped the Ravens set new single-season franchise records for total TDs (64), points (531), rushing yards (3,296) and total net yards (6,521)
- His 10 receiving TDs tied (LAR's Cooper Kupp) for second in the NFL and ranked No. 1 among all TEs...The 10 TDs are also a single-season record by a Ravens' TE
- Posted 93 yards and 2 TDs on 6 receptions, extending his franchise record for single-season TDs by a TE (10) in the 31-15 win at Cle. (12/22)...Helped clinch the franchise's firstever No. 1 playoff seed...Became one of only three Ravens to post at least 10 receiving TDs in a season (Torrey Smith, 11 in 2014, Michael Jackson, 14 in 1996)
- Finished with 52 receiving yards on 4 receptions and recorded his eighth TD catch of the year, setting a new single-season franchise record by a TE, in the 42-21 victory vs. NYJ (12/12)
- Posted a game-high 50 receiving yards on 3 receptions, including a 20-yard TD catch, in the 20-17 win vs. SF (12/1)...
 His TD tied the Ravens' single-season franchise record for TD receptions by a TE (7, shared with Dennis Pitta, 2012, and Todd Heap, 2005) and marked Baltimore's 48th total TD of the season, setting a new franchise record
- Tallied 4 catches for 75 yards, including an 18-yard TD, in the 41-7 victory vs. Hou. (11/17)
- Led the Ravens in receptions (6) for 53 yards and scored a career-high 2 TDs in the 49-13 win at Cin. (11/10)
- Posted 4 receptions for 31 yards, including a 9-yard TD strike from QB Lamar Jackson, vs. Cle. (9/29)...Tied a single-season career-high by catching his third TD of 2019
- With 8 catches for 112 yards and 1 TD, became the first Ravens TE ever to post back-to-back 100-yard receiving games in the 23-17 win vs. Ari. (9/15)...Has produced two of the 10 all-time 100-yard receiving games by a Ravens' TE
- Posted then-career highs in receiving yards (108) and receptions (8) to help the Ravens produce a franchise-record 643 yards of offense in the season-opening, 59-10 victory at Mia. (9/8)...His 3-yard TD connection with QB Robert Griffin III helped Baltimore set a franchise record for most points scored in a game (59)

2018: (BALTIMORE RAVENS – 16/3, 1/0)

 Set the record for most receiving yards (552) and receptions (34) in a season by a Ravens' rookie tight end...Added 3 receiving TDs

- Finished No. 1 among all NFL rookie TEs in receiving yards (553), helping the Ravens produce a then-single-season team-record 5,999 total yards
- Recorded 4 receptions for 54 yards including a 28-yard catch to set up a K Justin Tucker FG in the first quarter — in the 26-24 win vs. Cle. (12/30)
- Posted a career-high 83 receiving yards on 2 catches, including a 68-yard TD grab, in the 22-10 win at LAC (12/22)...Andrews owns the two longest regular season receptions by a Ravens' tight end, registering a record 74-yarder vs. Oak. in Week 12 (11/25)
- Hauled in a 74-yard reception in the 34-17 win vs. Oak. (11/25)...Marked the longest catch ever in regular season play by a Ravens' tight end...His reception is also the longest by a rookie TE in 2018 and second longest by a rookie TE since 1992 (Tyji Armstrong, 81t)...Became the Ravens' record holder for most receiving yards in a season by a rookie TE, passing Maxx Williams (268 in 2015)
- Produced the second TD of his career on an 8-yard reception vs. NO (10/21)...Also provided a key block on WR John Brown's 56-yard reception in the second quarter
- Posted 2 catches for 59 receiving yards, marking the thenmost single-game receiving yards by a rookie TE in Ravens history, in the 27-14 win vs. Den. (9/23)...Both catches (29 and 30 yards) helped set up scoring drives for Baltimore
- Made his first-career start and caught his first-career TD (1 yard), registering 3 catches for 17 yards at Cin. (9/13)
- Played his first-career NFL game, posting 3 catches for 31 yards in the 47-3 season-opening win vs. Buf. (9/9)

— COLLEGE —

- Finished his career as Oklahoma's all-time leader in receiving yards (1,765) by a tight end, also producing 112 catches and 22 TDs
- Finished his OU career ranking sixth overall in TD receptions (22), 11th in 100-yard games (3), 11th in receiving yards (1,765) and 16th (second among TEs) with 112 receptions
- Posted 62 catches for 958 yards and 8 TDs, en route to winning the 2017 John Mackey Award (nation's top TE) and being named a unanimous first-team All-American
- Helped lead the Sooners to appearances in the 2018 CFP Semifinal (Rose Bowl), the 2017 Sugar Bowl and the 2016 Orange Bowl
- Awarded first-team All-Big 12 honors (2015-17) and academic All-Big 12 honors (first team, 2015-16, second team, 2017)

- HIGH SCHOOL -

- Prepped at Desert Mountain (Scottsdale, AZ) HS, where he was a three-year starter and posted 68 receptions for 1,122 yards and 17 TDs as a senior TE in 2013
- Tallied 81 catches for 1,494 yards and 21 TDs as a junior
- Made 58 catches for 1,058 yards and 10 TDs as a sophomore

— ANDREWS' COMMUNITY IMPACT —

- Is a spokesperson for and heavily involved with Juvenile Diabetes Research Foundation...When Andrews was nine years old, he was diagnosed with Type 1 diabetes, and ever since, has used his platform to inspire others battling the condition and help raise awareness
- Participated in Shrimp and Gifts holiday shopping event to benefit at-risk youth in Baltimore (2021-22)
- Distributed coats and cold-weather gear to individuals at the Helping Up Mission addiction and homeless shelter (2022)
- Participated in Tandem Diabetes Care's World Diabetes Day event at M&T Bank Stadium, answering questions and interacting with youth living with T1D (2022)
- Partnered with Rockin' Protein to host an event at the Boys and Girls Club of Metro Baltimore which included making a \$5,000 donation (2022)
- Participated in My Cause, My Cleats to benefit The Juvenile Diabetes Research Foundation and raise awareness about Type 1 diabetes (2020, 2022)
- Attended annual Juvenile Diabetes Research Foundation Walk in Mesa, AZ (2022)
- Participated in Flags with the Flock, a wooden flag building activity alongside military families of Tragedy Assistance Program for Survivors (2022)
- Recipient of Ravens' 2020 Ed Block Courage Award, which is presented to the player who exemplifies a commitment to principles
 of sportsmanship and courage, also recognizing a player's efforts on the field and his ability to overcome adversity and inspire
- Participated in "Mask on Maryland" Public Service Announcement (2020)
- Participated in the Ravens' virtual celebration video for students in the Class of 2020
- Supported former teammate Hayden Hurst at the Hayden Hurst Family Foundation Fundraiser at Harryman House, benefitting mental health awareness in adolescents and teenagers (2019)
- Raised money for Type 1 diabetes research through the JDRF One Walk, the same cause he championed for the NFL's "My Cause, My Cleats" initiative the previous season (2019)
- Participated in and hosted a live session for the Children with Diabetes Friends For Life conference (2018-19)
- Joined teammates to sign autographs and play games during the Ravens' A Purple Evening, the team's annual event dedicated to female fans (2018)
- Participated in the team's KaBoom! community playground build in the Douglass Homes neighborhood alongside teammates, Ravens staff and volunteers (2018)

| | | I | MARK AN | IDREWS' I | NFL REGULA | R SEASON | RUSHING | /RECEIVIN | IG STATIS | TICS | | | |
|--------|--------|----|---------|-----------|------------|----------|---------|-----------|-----------|------|-------|----|----|
| | | | | | RECI | IVING | | | | RUS | SHING | | |
| DATE | TEAM | GP | GS | NO. | YDS. | AVG. | LG | TD | NO. | YDS. | AVG. | LG | TD |
| 2018 | Ravens | 16 | 3 | 34 | 552 | 16.2 | 74 | 3 | 0 | 0 | 0.0 | 0 | 0 |
| 2019 | Ravens | 15 | 4 | 64 | 852 | 13.3 | 51 | 10 | 0 | 0 | 0.0 | 0 | 0 |
| 2020 | Ravens | 14 | 2 | 58 | 701 | 12.1 | 39 | 7 | 0 | 0 | 0.0 | 0 | 0 |
| 2021 | Ravens | 17 | 9 | 107 | 1,361 | 12.7 | 43 | 9 | 1 | 0 | 0.0 | 0 | 0 |
| 2022 | Ravens | 15 | 15 | 73 | 847 | 11.6 | 36 | 5 | 3 | 8 | 2.7 | 4 | 0 |
| NFL TO | TALS | 77 | 33 | 336 | 4,313 | 12.8 | 74 | 34 | 4 | 8 | 2.0 | 4 | 0 |

| | | | MARK | <i>ANDREWS</i> | ' NFL POST | SEASON RI | USHING/R | ECEIVING | STATISTI | CS . | | | |
|--------|--------|----|------|----------------|------------|-----------|----------|----------|----------|------|-------|----|----|
| | | | | | REC | EIVING | | | | RU | SHING | | |
| DATE | TEAM | GP | GS | NO. | YDS. | AVG. | LG | TD | NO. | YDS. | AVG. | LG | TD |
| 2018 | Ravens | 1 | 0 | 3 | 31 | 10.3 | 13 | 0 | 0 | 0 | 0.0 | 0 | 0 |
| 2019 | Ravens | 1 | 0 | 4 | 39 | 9.8 | 16 | 0 | 0 | 0 | 0.0 | 0 | 0 |
| 2020 | Ravens | 2 | 1 | 8 | 69 | 8.6 | 17 | 0 | 0 | 0 | 0.0 | 0 | 0 |
| 2022 | Ravens | 1 | 1 | 5 | 73 | 14.6 | 29 | 0 | 1 | 0 | 0.0 | 0 | 0 |
| NFL TO | TALS | 5 | 2 | 20 | 212 | 10.6 | 29 | 0 | 1 | 0 | 0.0 | 0 | 0 |

MARK ANDREWS' SINGLE-GAME HIGHS: RUSHING/RECEIVING

Rush Attempts Longest Runs Receptions

1 vs. Pittsburgh Steelers, Jan 09, 2022 4 vs. Cleveland Browns, Oct 23, 2022 11 at Cleveland Browns, Dec 12, 2021

...1 more at 11.

Receiving Yards Receiving Average

147 vs. Indianapolis Colts, Oct 11, 2021 21.8 at Detroit Lions, Sep 26, 2021

Longest Receptions Receiving TDs

All-Purpose Yards

Most TDs

74 vs. Oakland Raiders, Nov 25, 2018 2 at New England Patriots, Sep 25, 2022

...6 more at 2.

147 vs. Indianapolis Colts, Oct 11, 2021 2 at New England Patriots, Sep 25, 2022

...6 more at 2.

3 vs. Cleveland Browns, Nov 28, 2021 **Miscellaneous Tackles**

MARK ANDREWS' SINGLE-GAME HIGHS - POSTSEASON: RECEIVING

Receptions Receiving Yards Receiving Average 5 at Cincinnati Bengals, Jan 15, 2023 73 at Cincinnati Bengals, Jan 15, 2023 14.6 at Cincinnati Bengals, Jan 15, 2023 **Longest Receptions All-Purpose Yards**

29 at Cincinnati Bengals, Jan 15, 2023 41 at Tennessee Titans, Jan 10, 2021

MARK ANDREWS' 100-YARD RECEIVING GAMES (10): REGULAR SEASON

| DATE | TEAM | NO. | YDS. | AVG. | LG | TD |
|----------|-------------|-----|------|------|----|----|
| 09/08/19 | at Dolphins | 8 | 108 | 13.5 | 39 | 1 |
| 09/15/19 | CARDINALS | 8 | 112 | 14.0 | 28 | 1 |
| 09/26/21 | at Lions | 5 | 109 | 21.8 | 41 | 0 |
| 10/11/21 | COLTS | 11 | 147 | 13.4 | 28 | 2 |
| 12/12/21 | at Browns | 11 | 115 | 10.5 | 32 | 1 |
| 12/19/21 | PACKERS | 10 | 136 | 13.6 | 43 | 2 |
| 12/26/21 | at Bengals | 8 | 125 | 15.6 | 28 | 1 |
| 09/18/22 | DOLPHINS | 9 | 104 | 11.6 | 25 | 1 |
| 10/16/22 | at Giants | 7 | 106 | 15.1 | 18 | 1 |
| 01/01/23 | STEELERS | 9 | 100 | 11.1 | 19 | 0 |

MARK ANDREWS' 2022 GXG REGULAR-SEASON STATISTICS (RAVENS)

| | | | | REC | EIVING | | | | RUS | SHING | | | | |
|---------|---------------|-------|-----|------|--------|----|------------|------|------|-------|----|----|------|-------|
| DATE | OPPONENT | P/S | NO. | YDS. | AVG. | LG | TD | NO. | YDS. | AVG. | LG | TD | W/L | SCORE |
| 09/11 | at Jets | S | 5 | 52 | 10.4 | 17 | 0 | 0 | 0 | 0.0 | 0 | 0 | W | 24-9 |
| 09/18 | Dolphins | S | 9 | 104 | 11.6 | 25 | 1 | 1 | 3 | 3.0 | 3 | 0 | L | 38-42 |
| 09/25 | at Patriots | S | 8 | 89 | 11.1 | 25 | 2 | 0 | 0 | 0.0 | 0 | 0 | W | 37-26 |
| 10/02 | Bills | S | 2 | 15 | 7.5 | 9 | 0 | 0 | 0 | 0.0 | 0 | 0 | L | 20-23 |
| 10/09 | Bengals | S | 8 | 89 | 11.1 | 20 | 1 | 0 | 0 | 0.0 | 0 | 0 | W | 19-17 |
| 10/16 | at Giants | S | 7 | 106 | 15.1 | 18 | 1 | 0 | 0 | 0.0 | 0 | 0 | L | 20-24 |
| 10/23 | Browns | S | 0 | 0 | 0.0 | 0 | 0 | 1 | 4 | 4.0 | 4 | 0 | W | 23-20 |
| 10/27 | at Buccaneers | S | 3 | 33 | 11.0 | 22 | 0 | 0 | 0 | 0.0 | 0 | 0 | W | 27-22 |
| 11/07 | at Saints | | | | | 10 | I INACTIVE | LIST | | | | | W | 27-13 |
| 11/20 | Panthers | S | 6 | 63 | 10.5 | 16 | 0 | 0 | 0 | 0.0 | 0 | 0 | W | 13-3 |
| 11/27 | at Jaguars | S | 4 | 50 | 12.5 | 25 | 0 | 0 | 0 | 0.0 | 0 | 0 | L | 27-28 |
| 12/04 | Broncos | S | 4 | 53 | 13.3 | 22 | 0 | 1 | 1 | 1.0 | 1 | 0 | W | 10-9 |
| 12/11 | at Steelers | S | 2 | 17 | 8.5 | 10 | 0 | 0 | 0 | 0.0 | 0 | 0 | W | 16-14 |
| 12/17 | at Browns | S | 3 | 31 | 10.3 | 19 | 0 | 0 | 0 | 0.0 | 0 | 0 | L | 3-13 |
| 12/24 | Falcons | S | 3 | 45 | 15.0 | 36 | 0 | 0 | 0 | 0.0 | 0 | 0 | W | 17-9 |
| 01/01 | Steelers | S | 9 | 100 | 11.1 | 19 | 0 | 0 | 0 | 0.0 | 0 | 0 | L | 13-16 |
| 01/08 | at Bengals | | | | | 10 | INACTIVE | LIST | | | | | L | 16-27 |
| 2022 TO | TALS | 15-15 | 73 | 847 | 11.6 | 36 | 5 | 3 | 8 | 2.7 | 4 | 0 | 10-7 | |

MARK ANDREWS' 2022 GXG POSTSEASON STATISTICS [RAVENS]

| | | | | | EIVING | | | | RU: | SHING | | | | |
|---------|------------|-----|-----|------|--------|----|----|-----|------|-------|----|----|-----|-------|
| DATE | OPPONENT | P/S | NO. | YDS. | AVG. | LG | TD | NO. | YDS. | AVG. | LG | TD | W/L | SCORE |
| 01/15 | at Bengals | S | 5 | 73 | 14.6 | 29 | 0 | 1 | 0 | 0.0 | 0 | 0 | L | 17-24 |
| 2022 TO | PIATC | 1.1 | 5 | 73 | 14 6 | 29 | Λ | 1 | Λ | 0.0 | n | n | 0-1 | |

— KEY TRANSACTIONS —

- Placed on Injured Reserve (hip) on 11/26/22
- Jalyn Armour-Davis was selected by the Ravens in the fourth round (119th overall) of the 2022 NFL Draft...Was the second of six Ravens' draft picks (T Daniel Faalele, 110th; TE Charlie Kolar, 128th; P Jordan Stout, 130th; TE Isaiah Likely, 139th and CB Damarion Williams, 141st) in the round

— CAREER HIGHLIGHTS —

- Played in four games (one start) in 2022, recording 5 tackles,
 1 TFL and 1 PD, before suffering a season-ending hip injury
- Made his NFL debut, seeing action on both defense (1 tackle) and special teams (1 ST tackle) in the 24-9 season-opening win at NYJ (9/11/22)...Baltimore's defense limited New York to 2-of-14 (14.3%) on third down

- PERSONAL -

- Growing up in Mobile, AL, each year he would go watch the Senior Bowl practices and game with dreams to one day participate in the event
- Played WR and CB in high school and credits his time spent as a receiver for understanding better how to play in the defensive secondary
- Married his wife, Ahlea, in March 2019...The couple have one daughter, Hazel (3)
- Graduated from Alabama with a degree in sports marketing

2022: (BALTIMORE RAVENS – 4/1, 0/0, INJURED RESERVE)

- Played in four games (one start) in 2022, recording 5 tackles,
 1 TFL and 1 PD, before suffering a season-ending hip injury
- Made his NFL debut, seeing action on both defense (1 tackle) and special teams (1 ST tackle) in the 24-9 season-opening win at NYJ (9/11)...Baltimore's defense limited New York to 2-of-14 (14.3%) on third down

— COLLEGE —

- Played in 29 career games (11 starts) at Alabama, where he recorded 36 tackles (22 solo), 3 INTs and 6 PD for the Crimson Tide
- Earned second-team All-SEC honors in 2021 after becoming a starting cornerback and recording a team-high (tied) 3 INTs
- Was part of an Alabama defense that helped the Crimson Tide finish 13-2 in 2021, en route to earning a berth in the College Football Playoff National Championship game
- Played as a reserve in 2020, when Alabama finished 13-0 and won the College Football Playoff National Championship game, defeating Ohio State

- HIGH SCHOOL -

- Prepped at St. Paul's Episcopal (Mobile, AL) HS, where he played football, basketball and ran track
- Cited basketball as his first love, but quickly transitioned to football after realizing it was his best opportunity at earning a scholarship
- Named a 2017 U.S. Army All-American despite missing several games due to a knee injury as a senior...Helped St. Paul's to a 14-1 record and the program's third Class 5A State Championship in his four years on varsity
- Earned first-team All-State honors as a junior CB, recording 31 tackles and 3 INTs, adding 4 TDs on offense (3 receiving and 1 rushing) and returning kicks on special teams
- Also lettered in track and placed first in the Class 5A State Championship in the 100 meters (10.87) and triple jump (44'5.5)...Set personal bests of 10.72 in the 100 and 22.77 in the 200
- Began his high school career as a WR before switching to CB his sophomore year and helping his team to a 16-0 record



— ARMOUR-DAVIS' COMMUNITY IMPACT —

- Partnered with the United Way of Central Maryland to adopt and provide holiday gifts to a family in need (2022)
- Joined teammates and Ravens president, Sashi Brown, for the ribbon cutting ceremony of the new Ravens-themed playground in Northwest Regional Park (2022)
- Participated in the Baltimore Ravens' annual organization-wide volunteer day to establish new educational spaces at Baltimore
 City's Franklin Square Elementary/Middle School (2022)...Fully funded by the Ravens Foundation, Inc., the \$200,000
 investment project featured multiple renovations with the goal to provide inspiring and engaging learning spaces in Baltimore
 City...The event was coordinated in partnership with Heart of America, a national nonprofit focused on educational equity
 through space transformation and resource distribution

5 JALYN ARMOUR-DAVIS

| | | | JAL | YN AI | RMI | OUF | R-DA | VIS' N | IFL F | REGUL | AR SI | EASC | IN DE | FEN: | SIVE | STA | TIS | TICS | | | | | | | | | |
|--------|--------|----|-----|-------|-----|-----|------|--------|-------|-------|-------|------|-------|------|------|-----|-----|------|------|-----|----|---|----|----|----|-----|---|
| | | | | | | | T/ | ACKLES | S | | | ı | NTERC | EPTI | ONS | | | FUM | BLES | ; | | | ST | | | MIS | C |
| DATE | TEAM | GP | GS | TK | S | Α | TFL | YDS | SK | YDS | QBH | NO | YDS | LG | TD | PD | FF | FR | TD | YDS | TK | S | Α | FF | FR | S | Α |
| 2022 | Ravens | 4 | 1 | 5 | 3 | 2 | 1 | 3 | 0.0 | 0.0 | 0 | 0 | 0 | 0 | 0 | 1 | 0 | 0 | 0 | 0 | 1 | 1 | 0 | 0 | 0 | 0 | 0 |
| NFL TO | TALS | 4 | 1 | 5 | 3 | 2 | 1 | 3 | 0.0 | 0.0 | 0 | 0 | 0 | 0 | 0 | 1 | 0 | 0 | 0 | 0 | 1 | 1 | 0 | 0 | 0 | 0 | 0 |

| | | | JAI | LYN | AR | MO | UR-C | IAVIS | ' NFI | L POS | TSEA | SON | DEFE | NSI | /E S | TATI | STIC | :S | | | | | | | | | |
|--------|--------|----|-----|-----|----|----|------|-------|-------|-------|------|-----|-------|------|------|------|------|-----|------|-----|----|---|----|----|----|-----|----|
| | | | | | | | T/ | CKLE | S | | | I | NTERC | EPTI | ONS | | | FUM | BLES | | | | ST | | | MIS | 3C |
| DATE | TEAM | GP | GS | TK | S | Α | TFL | YDS | SK | YDS | QBH | NO | YDS | LG | TD | PD | FF | FR | TD | YDS | TK | S | Α | FF | FR | S | Α |
| 2022 | Ravens | 0 | 0 | 0 | 0 | 0 | 0 | 0 | 0.0 | 0.0 | 0 | 0 | 0 | 0 | 0 | 0 | 0 | 0 | 0 | 0 | 0 | 0 | 0 | 0 | 0 | 0 | 0 |
| NFL TO | TALS | 0 | 0 | 0 | 0 | 0 | 0 | 0 | 0.0 | 0.0 | 0 | 0 | 0 | 0 | 0 | 0 | 0 | 0 | 0 | 0 | 0 | 0 | 0 | 0 | 0 | 0 | 0 |

JALYN ARMOUR-DAVIS' SINGLE-GAME HIGHS: DEFENSIVE

Total Tackles3 vs. Miami Dolphins, Sep 18, 2022Passes Defensed1 vs. Miami Dolphins, Sep 18, 2022Solo Tackles2 vs. Miami Dolphins, Sep 18, 2022Tackles For Loss1 vs. Miami Dolphins, Sep 18, 2022

JALYN ARMOUR-DAVIS' 2022 GXG REGULAR-SEASON STATISTICS (RAVENS)

| | | | | | | T. | ACKLI | S | | | IN | ITERC | EPTI | ONS | | | FUMI | BLES | 6 | | | ST | | | MIS | SC | | |
|---------|---------------|-----|----|---|---|-----|-------|-----|-----|-----|----|-------|------|--------|------|----|------|------|-----|----|---|----|----|----|-----|----|------|-------|
| DATE | OPPONENT | P/S | TK | S | Α | SK | YDS | TFL | YDS | QBH | NO | YDS | LG | TD | PD | FF | FR | TD | YDS | TK | S | Α | FF | FR | S | Α | W/L | SCORE |
| 09/11 | at Jets | Р | 1 | 0 | 1 | 0.0 | 0.0 | 0 | 0 | 0 | 0 | 0 | 0 | 0 | 0 | 0 | 0 | 0 | 0 | 1 | 1 | 0 | 0 | 0 | 0 | 0 | W | 24-9 |
| 09/18 | Dolphins | Р | 3 | 2 | 1 | 0.0 | 0.0 | 1 | 3 | 0 | 0 | 0 | 0 | 0 | 1 | 0 | 0 | 0 | 0 | 0 | 0 | 0 | 0 | 0 | 0 | 0 | L | 38-42 |
| 09/25 | at Patriots | S | 1 | 1 | 0 | 0.0 | 0.0 | 0 | 0 | 0 | 0 | 0 | 0 | 0 | 0 | 0 | 0 | 0 | 0 | 0 | 0 | 0 | 0 | 0 | 0 | 0 | W | 37-26 |
| 10/02 | Bills | | | | | | | | | | | ON II | NACT | TIVE I | LIST | | | | | | | | | | | | L | 20-23 |
| 10/09 | Bengals | | | | | | | | | | | ON II | NACT | TIVE I | LIST | | | | | | | | | | | | W | 19-17 |
| 10/16 | at Giants | | | | | | | | | | | ON II | NAC1 | TIVE I | LIST | | | | | | | | | | | | L | 20-24 |
| 10/23 | Browns | | | | | | | | | | | ON II | NAC1 | TIVE I | LIST | | | | | | | | | | | | W | 23-20 |
| 10/27 | at Buccaneers | | | | | | | | | | | | INAC | TIVE | | | | | | | | | | | | | W | 27-22 |
| 11/07 | at Saints | Р | 0 | 0 | 0 | 0.0 | 0.0 | 0 | 0 | 0 | 0 | 0 | 0 | 0 | 0 | 0 | 0 | 0 | 0 | 0 | 0 | 0 | 0 | 0 | 0 | 0 | W | 27-13 |
| 11/20 | Panthers | | | | | | | | | | | ON II | NACT | TIVE I | LIST | | | | | | | | | | | | W | 13-3 |
| 11/27 | at Jaguars | | | | | | | | | | | INJU | RED | RESE | RVE | | | | | | | | | | | | L | 27-28 |
| 12/04 | Broncos | | | | | | | | | | | INJU | RED | RESE | RVE | | | | | | | | | | | | W | 10-9 |
| 12/11 | at Steelers | | | | | | | | | | | INJU | RED | RESE | RVE | | | | | | | | | | | | W | 16-14 |
| 12/17 | at Browns | | | | | | | | | | | INJU | RED | RESE | RVE | | | | | | | | | | | | L | 3-13 |
| 12/24 | Falcons | | | | | | | | | | | INJU | RED | RESE | RVE | | | | | | | | | | | | W | 17-9 |
| 01/01 | Steelers | | | | | | | | | | | INJU | RED | RESE | RVE | | | | | | | | | | | | L | 13-16 |
| 01/08 | at Bengals | | | | | | | | | | | INJU | RED | RESE | RVE | | | | | | | | | | | | L | 16-27 |
| 2022 TO | TALS | 4-1 | 5 | 3 | 2 | 0.0 | 0.0 | 1 | 3 | Λ | 0 | n | n | n | 1 | n | n | n | Λ | 1 | 1 | n | n | n | n | n | 10-7 | |

JALYN ARMOUR-DAVIS' 2022 GXG POSTSEASON STATISTICS (RAVENS)

| | | | | | | TACKI | .ES | | | II. | NTERC | EPT | IONS | ; | | FUM | BLES | 5 | | | ST | | | MIS | C | | |
|---------|------------|-----|----|---|------|-------|-----|-----|-----|-----|-------|------|------|------|----|-----|------|-----|----|---|----|----|----|-----|---|-----|-------|
| DATE | OPPONENT | P/S | TK | S | A S | K YDS | TFL | YDS | QBH | NO | YDS | LG | TD | PD | FF | FR | TD | YDS | TK | S | Α | FF | FR | S | Α | W/L | SCORE |
| 01/15 | at Bengals | | | | | | | | | | INJU | IRED | RESI | ERVE | | | | | | | | | | | | L | 17-24 |
| 2022 TO | TALS | | 0 | 0 | 0 0. | 0 0.0 | 0 | 0 | 0 | 0 | 0 | 0 | 0 | 0 | 0 | 0 | 0 | 0 | 0 | 0 | 0 | 0 | 0 | 0 | 0 | 0-1 | |



— KEY TRANSACTIONS —

- Placed on Injured Reserve (foot) on 11/7/22
- Returned from Injured Reserve on 10/16/21
- Placed on Injured Reserve (groin) on 9/1/21
- Rashod Bateman was selected by the Ravens in the first round (27th overall) of the 2021 NFL Draft...Was the first of two Ravens' draft picks (OLB Odafe Oweh, 31st overall) in the round...Declared for the draft following his junior season at Minnesota

— CAREER HIGHLIGHTS —

- Saw action in 12 games (four starts) during his 2021 rookie campaign after missing the first five weeks of the season with a groin injury...Totaled 46 receptions for 515 yards and 1 TD, helping the Ravens produce the NFL's sixth-ranked offense (378.8 ypg)...His 42.9 receiving ypg average ranks second on the Ravens' all-time rookie chart, trailing only Torrey Smith's 52.6 ypg average in 2011
- On 12/12/21 at Cle., posted a then-career-high 7 receptions for 103 yards, marking his first-career 100-yard outing...
 Made a 30-plus-yard grab on both of Baltimore's TD drives

- PERSONAL -

- Following the 2020 murder of George Floyd, changed his jersey number from 13 to 0, which he explained represented zero tolerance for racism
- Now wears No. 7, which is his mother's favorite number...
 Wore No. 12 as a rookie in 2021
- Is committed to using his NFL platform to advocate for social justice reform and to help end racism
- Looks up to and tries to emulate his game after NFL wideouts Odell Beckham Jr. and D.K. Metcalf

2022: (BALTIMORE RAVENS – 6/5, 0/0, INJURED RESERVE)

- Saw action in six games (five starts), before being placed on Injured Reserve (11/7) with a foot injury that sidelined him for the remainder of the season...Recorded 15 catches for 285 yards and 2 TDs...Registered a 55-yard TD grab and career-long 75-yard TD grab prior to his Week 8 injury
- Tallied 4 catches for a career-high 108 yards, including a career-long 75-yard TD reception, vs. Mia. (9/18)...Recorded his second-career 100-yard game and his second 50-yard TD in as many weeks (9/11 at NYJ), becoming the first Raven in franchise history to post a TD reception of that distance in each of the team's first two games of a season
- Reeled in a career-long 55-yard TD grab to put Baltimore ahead 23-3 in the third quarter of its 24-9 season-opening victory at NYJ (9/11)

2021: (BALTIMORE RAVENS – 12/4)

- Saw action in 12 games (four starts) during his rookie campaign after missing the first five weeks of the season with a groin injury...Totaled 46 receptions for 515 yards and 1 TD, helping the Ravens produce the NFL's sixth-ranked offense (378.8 ypg)...His 42.9 receiving ypg average ranks second on the Ravens' all-time rookie chart, trailing only Torrey Smith's 52.6 ypg average in 2011
- Posted 58 yards on 7 receptions, tying his single-game career high in catches, vs. LAR (1/2/22)
- Registered 4 catches for 26 yards and his first-career touchdown at Cin. (12/26)...His 37 receptions and 25 first down grabs mark the most by a Ravens' rookie through the first 10 games of a career
- Posted a career-high 7 receptions for 103 yards, marking his first-career 100-yard outing, at Cle. (12/12)...Made a 30plus-yard grab on both of Baltimore's TD drives
- Caught all 4 of his targets for 31 yards in the 16-10 win vs. Cle. (11/28)...Surpassed Marquise Brown (2018) for the most receptions (25) and first down grabs (18) by a Raven through the first six games of a career
- Caught 6 passes for a team-high 80 yards, including 4 first-down grabs, at Mia. (11/11)...Bateman's 15 first-down receptions are the most by a rookie Raven through four career games, while his 18 total receptions tied (Marquise Brown 2019) for the most
- Caught 5 passes for 52 yards, with 4 first-down receptions, in the 34-31 OT win vs. Min. (11/7)...His 11 first down grabs (on 12 overall receptions) are the most by a Raven through three career games in franchise history
- Recorded a then-career-high 80 receiving yards on 3 catches, including a 35-yarder, vs. Cin. (10/24)...All of his receptions yielded first downs and were 20-plus yard gains
- Made his NFL debut, finishing with 4 catches for 29 yards, with each reception moving the chains, in the 34-6 win vs. LAC (10/17)

— COLLEGE —

- Recorded 147 receptions for 2,395 yards (both are the sixthhighest career totals in Minnesota history) and 19 TDs (fifth most in school history)
- Averaged 77.3 receiving yards per game and a 16.3 yardsper-catch clip during his 31-game career
- Posted 10 100-yard receiving games, which stand as the fourth most in Minnesota history
- Caught at least one pass in all 31 games in which he played, marking the fifth-longest streak in school history

7 RASHOD BATEMAN

- In 2019, when he finished as a Biletnikoff Award (nation's top WR) finalist, registered 60 catches for 1,219 yards (second most in a Minnesota season and a Gophers' sophomore record)...Also tallied a career-high 11 receiving TDs in 2019, tying for the third most by a Gopher in a single season and marking a sophomore record
- Earned the following honors throughout his collegiate career: third-team All-Big Ten (2020), first-team All-Big Ten (2019), third-team All-American by the Associated Press (2019), Biletnikoff Award finalist (2019), Big Ten Richter-Howard Receiver of the Year (2019), Minnesota's team MVP (2019), Minnesota's Outstanding Offensive Freshman (2018), Big Ten Freshman of the Week (2018)
- Majored in youth studies while attending Minnesota

— HIGH SCHOOL —

- Prepped at Tift County (Tifton, GA) HS, where he finished his career with 139 catches for 2,364 receiving yards and 26 TDs
- As a senior, set school single-season receiving records with 83 catches for 1,539 yards and 21 TDs, earning first-team All-State honors
- Also lettered in basketball and received multiple Division I college scholarship offers

0

0.0



NFL TOTALS

— BATEMAN'S COMMUNITY IMPACT —

- Attended the Ravens High School Football Showdown at South River High School to interact with and give encouragement to student athletes (2022)
- Joined teammates to decorate cookies and celebrate the holidays with the families at the Ronald McDonald House of Maryland (2022)
- Joined teammates to sign autographs and play games during the Ravens' A Purple Evening, the team's annual event dedicated to female fans (2022)
- Joined the Dunkin' Community Cruiser to distribute coffee and donuts to teachers at City Springs Elementary/Middle School in Baltimore City (2022)
- Participated in the Baltimore Ravens' annual organization-wide volunteer day to establish new educational spaces at Baltimore
 City's Franklin Square Elementary/Middle School (2022)...Fully funded by the Ravens Foundation, Inc., the \$200,000
 investment project featured multiple renovations with the goal to provide inspiring and engaging learning spaces in Baltimore
 City...The event was coordinated in partnership with Heart of America, a national nonprofit focused on educational equity
 through space transformation and resource distribution
- Joined teammates to converse and take photos with fans during the Ravens' NFL Draft Party (2022)
- Participated in Shrimp and Gifts holiday shopping event to benefit at-risk youth in Baltimore (2021)

| | | R | ASHOD B. | ATEMAN'S | NFL REGU | LAR SEASO | N RUSHIN | G/RECEIV | ING STATI | STICS | | | |
|--------|--------|----|----------|----------|------------|-----------|----------|----------|-----------|-------|-------|----|----|
| | | | | | REC | CEIVING | | | | RU | SHING | | |
| DATE | TEAM | GP | GS | NO. | YDS. | AVG. | LG | TD | NO. | YDS. | AVG. | LG | TD |
| 2021 | Ravens | 12 | 4 | 46 | 515 | 11.2 | 36 | 1 | 0 | 0 | 0.0 | 0 | 0 |
| 2022 | Ravens | 6 | 5 | 15 | 285 | 19.0 | 75t | 2 | 0 | 0 | 0.0 | 0 | 0 |
| NFL TO | TALS | 18 | 9 | 61 | 800 | 13.1 | 75T | 3 | 0 | 0 | 0.0 | 0 | 0 |
| | | | RASHOD | BATEMAN | N'S NFL PO | STSEASON | RUSHING/ | RECEIVIN | G STATIS1 | TCS | | | |
| | | | | | REC | EIVING | | | | RUS | SHING | | |
| DATE | TEAM | GP | GS | NO. | YDS. | AVG. | LG | TD | NO. | YDS. | AVG. | LG | TD |
| 2022 | Ravens | 0 | 0 | 0 | 0 | 0.0 | 0 | 0 | 0 | 0 | 0.0 | 0 | 0 |

RASHOD BATEMAN'S SINGLE-GAME HIGHS: RECEIVING

0.0

0

7 vs. Los Angeles Rams, Jan 02, 2022 1 vs. Miami Dolphins, Sep 18, 2022 **Receptions Receiving TDs** ...2 more at 1. ...1 more at 7. 108 vs. Miami Dolphins, Sep 18, 2022 **All-Purpose Yards** 108 vs. Miami Dolphins, Sep 18, 2022 **Receiving Yards Receiving Average** 27.0 vs. Miami Dolphins, Sep 18, 2022 **Most TDs** 1 vs. Miami Dolphins, Sep 18, 2022 **Longest Receptions** 75t vs. Miami Dolphins, Sep 18, 2022 ...2 more at 1.

7 RASHOD BATEMAN

RASHOD BATEMAN'S 100-YARD RECEIVING GAMES (2): REGULAR SEASON

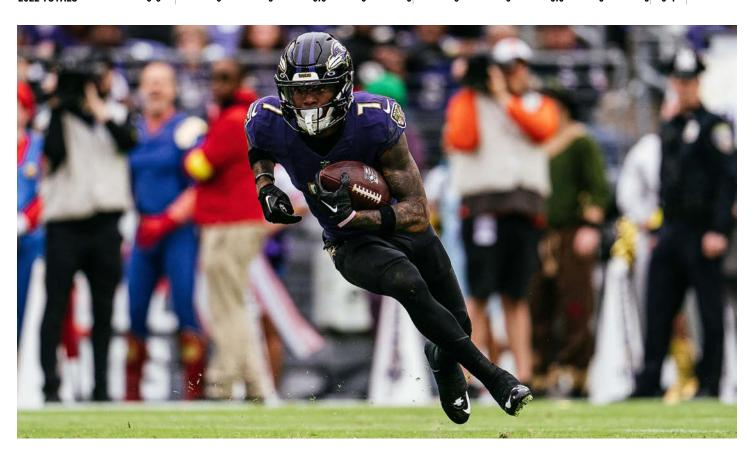
| DATE | TEAM | NO. | YDS. | AVG. | LG | TD |
|----------|-----------|-----|------|------|-----|----|
| 12/12/21 | at Browns | 7 | 103 | 14.7 | 36 | 0 |
| 09/18/22 | DOLPHINS | 4 | 108 | 27.0 | 75t | 1 |

RASHOD BATEMAN'S 2022 GXG REGULAR-SEASON STATISTICS (RAVENS)

| | | | | REC | EIVING | | | | RUS | SHING | | | | |
|---------|---------------|-----|-----|------|--------|-----|----------|-------|------|-------|----|----|------|-------|
| DATE | OPPONENT | P/S | NO. | YDS. | AVG. | LG | TD | NO. | YDS. | AVG. | LG | TD | W/L | SCORE |
| 09/11 | at Jets | S | 2 | 59 | 29.5 | 55t | 1 | 0 | 0 | 0.0 | 0 | 0 | W | 24-9 |
| 09/18 | Dolphins | P | 4 | 108 | 27.0 | 75t | 1 | 0 | 0 | 0.0 | 0 | 0 | L | 38-42 |
| 09/25 | at Patriots | S | 2 | 59 | 29.5 | 35 | 0 | 0 | 0 | 0.0 | 0 | 0 | W | 37-26 |
| 10/02 | Bills | S | 3 | 17 | 5.7 | 13 | 0 | 0 | 0 | 0.0 | 0 | 0 | L | 20-23 |
| 10/09 | Bengals | | | | | ON | INACTIVE | ELIST | | | | | W | 19-17 |
| 10/16 | at Giants | | | | | ON | INACTIVE | ELIST | | | | | L | 20-24 |
| 10/23 | Browns | S | 4 | 42 | 10.5 | 26 | 0 | 0 | 0 | 0.0 | 0 | 0 | W | 23-20 |
| 10/27 | at Buccaneers | S | 0 | 0 | 0.0 | 0 | 0 | 0 | 0 | 0.0 | 0 | 0 | W | 27-22 |
| 11/07 | at Saints | | | | | INJ | URED RES | SERVE | | | | | W | 27-13 |
| 11/20 | Panthers | | | | | INJ | URED RES | SERVE | | | | | W | 13-3 |
| 11/27 | at Jaguars | | | | | INJ | URED RES | SERVE | | | | | L | 27-28 |
| 12/04 | Broncos | | | | | INJ | URED RES | SERVE | | | | | W | 10-9 |
| 12/11 | at Steelers | | | | | INJ | URED RES | SERVE | | | | | W | 16-14 |
| 12/17 | at Browns | | | | | INJ | URED RES | SERVE | | | | | L | 3-13 |
| 12/24 | Falcons | | | | | INJ | URED RES | SERVE | | | | | W | 17-9 |
| 01/01 | Steelers | | | | | INJ | URED RES | SERVE | | | | | L | 13-16 |
| 01/08 | at Bengals | | | | | INJ | URED RES | SERVE | | | | | L | 16-27 |
| 2022 TO | TALS | 6-5 | 15 | 285 | 19.0 | 75T | 2 | 0 | 0 | 0.0 | 0 | 0 | 10-7 | |

RASHOD BATEMAN'S 2022 GXG POSTSEASON STATISTICS (RAVENS)

| | | | | REC | EIVING | | | | RU | SHING | | | | |
|---------|------------|-----|-----|------|--------|----|----------|-------|------|-------|----|----|-----|-------|
| DATE | OPPONENT | P/S | NO. | YDS. | AVG. | LG | TD | NO. | YDS. | AVG. | LG | TD | W/L | SCORE |
| 01/15 | at Bengals | | | | | IN | JURED RE | SERVE | | | | | L | 17-24 |
| 2022 TO | TALS | 0-0 | 0 | 0 | 0.0 | 0 | 0 | 0 | 0 | 0.0 | 0 | 0 | 0-1 | |



— KEY TRANSACTIONS —

- Signed a one-year contract with the Ravens on 4/13/23
- Signed with the Rams on 11/11/21
- Released by the Browns on 11/5/21
- Placed on Injured Reserve (knee) on 10/26/20
- Placed on Injured Reserve (ankle) on 10/9/17
- Acquired by the Browns from the New York Giants, along with OLB Olivier Vernon on 3/13/19, in exchange for S Jabrill Peppers, G Kevin Zeitler and 2019 first- and third-round picks
- Signed a five-year contract extension (through 2023) with the Giants on 8/27/18
- Selected by the New York Giants in the first round (12th overall) of the 2014 NFL Draft

— HONORS —

- Three-time Pro Bowler (2014-16)
- Two-time AP second-team All-Pro (2015-16)
- Two-time *PFWA* first-team All-NFC (2015-16)
- NFC Offensive Player of the Week (Week 6, 2016)
- 2015 ESPY Winner for "Best Play" after the iconic onehanded 43-yard TD catch vs. Dal (11/23)
- AP and PFWA Offensive Rookie of the Year (2014)
- PFWA All-Rookie Team (2014)
- Two-time Offensive Rookie of the Month (December 2014, November 2014)
- Game-worn jersey vs. Dal (11/23/14) is on display at the Pro Football Hall of Fame

— CAREER HIGHLIGHTS —

- Has appeared in 96 career games (91 starts), recording 531 catches for 7,367 yards (13.9 avg.) and 56 TDs...Also has 23 rushing attempts for 170 yards (7.4 avg.) and 1 TD...In five postseason contests with the Giants (one) and Rams (four), recorded 25 receptions for 316 yards (12.6 avg.) and 2 TDs
- Entering 2023, owns the 10th-best career receiving-yardsper-game average (76.7) by any player in NFL history
- After beginning the 2021 season with the Cleveland Browns, signed with the Los Angeles Rams in Week 10...He went on to help the team earn a victory in Super Bowl LVI...Recorded 21 catches for 288 yards (12.6 avg.) and 2 TDs in four games during that postseason run...Before suffering a knee injury in the second quarter of Super Bowl LVI, tallied 2 receptions for 52 yards (26.0 avg.) and the game's first TD

- Has eclipsed 1,000 receiving yards in five of his eight seasons and became the fifth player in NFL history to record at least 1,000 receiving yards in each of his first three seasons joining WRs Mike Evans (2014-16), A.J. Green (2011-13), Randy Moss (1998-2000) and John Jefferson (1978-80) a feat that was later achieved by WRs Justin Jefferson (2020-22) and Michael Thomas (2016-18) ...Only Beckham Jr., Jefferson and Thomas have recorded at least 80 receptions and 1,000 receiving yards in each of their first three seasons
- Is the fastest player in NFL history to reach 200 career receptions and 4,000 career receiving yards (42 games), a mark that has since been tied by WR Justin Jefferson
- Is the first player in the Super Bowl era with two seasons of 1,000+ receiving yards in 12 or fewer games (2018 – 12 games at 1,052 yards and 2014 – 12 games at 1,305 yards)
- Ranks second in Giants franchise history in receiving yards (5,476), while standing fourth in both receiving TDs (44) and receptions (390)
- Recorded 288 catches, 4,122 receiving yards and an NFL-high (tied, Antonio Brown) 35 TD receptions over his first three NFL seasons (2014-16)...Finished among the Top 10 in receptions (ninth, eight and third), receiving yards (10th, fifth and third) and receiving TDs (fourth, fourth and fifth) each of those seasons
- In just 12 games played as a rookie in 2014, posted 91 receptions for 1,305 receiving yards (14.3 avg.) and 12 TDs, earning AP and PFWA Offensive Rookie of the Year honors and his first-career Pro Bowl nod...His 108.8 receiving yardsper-game average is the best rookie figure in NFL history and was the highest among all league pass catchers that season
- Is one of three players in NFL history (Cooper Kupp 15 games from 2021-22 and Michael Irvin nine games in 1995) to post at least nine consecutive games with 90+ receiving yards (2014)

— PERSONAL —

- Father, Odell Beckham Sr., played running back at LSU (1989-92) where he was roommates with Shaguille O'Neal
- Mother, Heather Van Norman, was a six-time All-American track runner at LSU (1991-93), helping lead the Lady Tigers to five national championships...Later coached for track and field programs at Rice University, Georgia Tech, Tulane and Nicholls State University
- Has two younger siblings: brother, Kordell, who attends Tyler Junior College and sister, Jasmine, who attends Arizona State University
- Son, Zydn, was born in February of 2022...Zydn broke the news through a photo on Instagram that his father was signing with the Ravens in April of 2023

- Partnered with Bloomingdale's to launch his "13 x twenty" clothing collection in 2016...The collection focused on athleisure menswear, including t-shirts, hoodies, sweatpants and jackets
- In 2015, became the youngest player to ever appear on the cover of Madden NFL 16
- Played soccer growing up and considers English player David Beckham his childhood idol
- Has worn the Nos. 3 and 13 throughout his career to honor his father who wore No. 33 at LSU
- Majored in human movement fitness at LSU
- Donated \$500,000 of his jersey sales profit in September 2016 to support the rebuilding efforts in his home state, Louisiana, after Hurricane Harvey...Also donated \$100,000 to Americanes and Samaritan's Purse for hurricane relief

2022: (NOT ON AN NFL ROSTER)

 Spent the season recovering from a torn ACL suffered during Super Bowl LVI

2021: (LA RAMS / CLEVELAND BROWNS – 14/13, 4/4)

- Played in 14 regular season games (13 starts) for both Cleveland and Los Angeles, recording 44 receptions for 537 yards (12.2 avg.) and 5 TDs...Registered all 5 TD grabs in eight games played as a member of the Rams...During his postseason run with the Rams, he recorded 21 catches for 288 yards (12.6 avg.) and 2 TDs, starting all four games
- Before suffering a knee injury in the second quarter of Super Bowl LVI vs. Cin. (2/13/22), tallied 2 receptions for 52 yards, including a 17-yard TD grab for game's first TD
- Caught 9 passes for 113 yards (12.5 avg.) in the NFC Championship vs. SF (1/30/22), including a key first down that kept a fourth-quarter drive alive and helped set up the game-tying FG...It marked his first 100-yard playoff performance
- Scored his first-career playoff TD in the Wild Card Playoff vs. Ari. (1/17/22)
- Recorded his first TD as a Ram, while adding 81 yards on 5 receptions (16.2 avg.) at GB (11/28)
- Signed with the Rams in Week 10 and played in the remaining eight games (seven starts) of the season
- Posted 77 receiving yards on 5 receptions (15.4 avg.) in his first game of the season vs. Chi. (9/26)
- Started the 2021 season in Cleveland, starting all six games in which he appeared

2020: (CLEVELAND BROWNS – 7/7, 0/0, INJURED RESERVE)

- Appeared in and started in seven games for Cleveland, posting 319 yards and 3 TDs on 23 receptions (13.9 avg.), while adding 72 yards and 1 TD on 3 carries, including a career-long 50-yarder
- Placed on Injured Reserve (knee) on 10/26 after an injury suffered in the first quarter at Cin. (10/25)

- Registered 154 scrimmage yards (81 receiving and 73 rushing) and 3 TDs (2 receiving and 1 rushing) in the 49-38 victory at Dal. (10/4)...His career-long 50-yard TD run occurred in the fourth quarter, helping Cleveland secure the victory...Became the third WR in NFL history to record 70 receiving yards, 70 rushing yards and 3 scrimmage TDs in a single game (also Javon Walker 11/5/06 at Pit. & Joey Galloway 11/12/95 at Jax.)
- Totaled 74 yards and his first receiving TD of the season vs. Cin. (9/17)

2019: (CLEVELAND BROWNS – 16/15)

- Posted 1,035 yards and 4 TDs on 74 receptions (14.0 avg.) in his first season with the Browns...Paired with WR Jarvis Landry (1,174 receiving yards) to become the first WR duo in Browns history to each surpass 1,000 receiving yards in a season...Six years earlier, Beckham (1,152 receiving yards) and Landry (1,193 receiving yards) became the first pair of LSU WRs with 1,000 receiving yards in the same season
- Surpassed 1,000 receiving yards for the fifth time in his career after totaling 81 yards and 1 TD on 3 receptions (27.0 avg.) in the season finale vs. Cin. (12/29)
- Posted a season-high 8 receptions for 66 yards (8.3 avg.) at Ari. (12/15)
- Tallied 6 receptions for 84 yards and his second TD of the season vs. Mia. (11/24)
- Posted 5 catches for a team-high 87 receiving yards at Den. (11/3)...Became the third-fastest player to eclipse 6,000 career receiving yards, doing so in his 67th NFL appearance (Hall of Famer Lance Alworth, 62 & Julio Jones, 64)
- Caught 6 passes for a game-high 101 yards (16.8 avg.) vs. Sea. (10/13)
- Posted a season-high 161 receiving yards (including a careerlong 89-yard TD reception) in his return to MetLife Stadium vs. NYJ (9/16)
- Totaled 71 yards on 7 receptions (10.1 avg.) in his Browns debut vs. Ten. (9/8)

2018: (NEW YORK GIANTS – 12/12)

- Totaled a team-high 1,052 receiving yards and 6 TD receptions on 77 catches (13.7 avg.), while adding 2 passing TDs in 12 games played during his final season with the Giants...Was inactive for the final four games of the season due to a quad injury...Became the first player since Eddie Kaw and Benny Boynton (1924) to post multiple games in a single season with a TD pass and a TD reception...Also became the first non-QB with multiple passing TDs in a season since WR Antwaan Randle EI (2010)
- Caught 3 passes for 35 yards and 1 TD, while also throwing a 49-yard TD pass to WR Russell Shepard vs. Chi. (12/2)...Became the first player since Eddie Kaw and Benny Boynton (1924) to post multiple games in a single season with a TD pass and a TD reception...Also became the first non-QB with multiple passing TDs in a season since WR Antwaan Randle El (2010)

- Recorded 73 yards and 2 TDs on 4 receptions (18.3 avg.) in the 27-23 win at SF (11/12)...It marked his first multi-TD performance of the season
- Collected 8 receptions for a game-high 136 yards vs. Was. (10/28)
- Posted 8 receptions for a season-high 143 yards (17.9 avg.) and 1 TD on Monday Night Football at Atl. (10/22)...Notched a season-long 51-yard grab
- Caught 8 receptions for 131 yards (16.4 avg.) and 1 TD, while completing a 57-yard TD pass to RB Saquon Barkley at Car. (10/7)...Became the second player in NFL history to record at least 100 receiving yards, 1 TD grab, 50 passing yards and 1 passing TD (WR David Patten 10/21/01 at Ind.
- Surpassed WR Lionel Taylor (319) for most receptions by a player through his first 50 career games (337) after posting 9 catches for 109 yards in the 27-22 victory at Hou. (9/23)...This mark was later surpassed by Michael Thomas (346)
- Posted 111 yards on a season-high 11 receptions (10.1 avg.) in the season opener vs. Jax. (9/9)

2017: (NEW YORK GIANTS – 4/2, INJURED RESERVE)

- Played in four games (two starts), tallying 25 receptions for 302 yards (12.1 avg.) and 3 TDs
- Placed on Injured Reserve (ankle) on 10/9 after leaving with an injury in the fourth quarter vs. LAC (10/8)...Before leaving the game due to injury, caught 5 passes for 97 yards (19.4 avg.) and 1 TD
- Tallied 7 receptions for 90 yards (12.9 avg.) at TB (10/1)
- Recorded a season-high 9 receptions for 79 yards and 2 TDs, with both scores occurring in the fourth quarter, vs. Phi. (9/24)...His 10th-career multi-TD game put him ahead of Joe Morrison and Homer Jones for the most in Giants history...Became the fastest player (now tied with WR Michael Thomas) to 300 career receptions (45)

2016: (NEW YORK GIANTS - 16/16, 1/1)

- Started all 16 games for the first time in his career, leading the Giants in receptions (101), receiving yards (1,367) and receiving TDs (10)...Was named to the Pro Bowl for the third-consecutive season, becoming the first Giants player to achieve that honor in each of the first three seasons of a career since Hall of Fame LB Lawrence Taylor (1981-83)...His receiving yards and receptions ranked third in the NFL, while his receiving TDs were fifth...His 101 receptions were also the second most in single-season franchise history, behind only WR Steve Smith's 107 catches in 2009...His 13.5 yardsper-touch average was the highest among all NFL players in 2016
- Posted 28 yards on 4 receptions (7.0 avg.) in his playoff debut, the Wild Card Playoff vs. GB (1/8/17)

- Posted a team-high 150 receiving yards on a season-high 11 catches (13.6 avg.) vs. Phi. (12/22), marking his fourth game of the season hitting the century mark...His 19th-career 100-yard receiving outing also tied WR Randy Moss for the thenmost by a player in the first three seasons of an NFL career (since surpassed by WR Justin Jefferson 24)
- Caught 4 passes for 94 yards, including the game-winning 61-yard TD, in the 10-7 victory vs. Dallas (12/11)
- Totaled 100 receiving yards on 10 receptions (10.0 avg.) at Pit. (12/4), surpassing 1,000 receiving yards for the thirdconsecutive season
- Recorded a single-game career-high 222 receiving yards and 2 TDs on 8 receptions (27.8 avg.), including second-half TDs of 74 and 66 yards, vs. Bal. (10/16)...Earned NFC Offensive Player of the Week honors for his performance...It marked the second-highest single-game receiving output posted by a player in 2016 (WR Julio Jones, 300)
- Posted a team-high 121 receiving yards on 7 receptions (17.3 avg.) vs. Was. (9/25), becoming the fastest player to reach 200 receptions in NFL history (30 games)
- Appeared in every offensive snap and posted 73 yards on 4 receptions (18.3 avg.) in the season opener at Dal. (9/11)

2015: (NEW YORK GIANTS – 15/15)

- Started in all 15 games in which he appeared, posting a single-season career-high 1,450 receiving yards and 13 TDs on 96 receptions (15.1 avg.), earning his second-career Pro Bowl nod...Finished second in NYG single-season history in receptions and receiving yards, while tying Homer Jones' (1967) franchise-record for the most TD grabs
- Registered 6 receptions for 76 yards and 1 TD vs. Car. (12/20), marking his fifth-consecutive game with a receiving score and his ninth in the previous seven contests
- Tallied a season-high 166 receiving yards and 2 TDs on 7 receptions (23.7 avg.) at Mia. (12/14), including an 84-yard TD reception...This marked his sixth-consecutive game with at least 100 receiving yards (Giants record), including his fourth-straight 100-yard performance with a TD and third-straight with 130 receiving yards and a TD...No other NFL player had more than four consecutive games with at least 100 receiving yards in 2015
- Collected 6 passes for a game-high 149 yards and 1 TD, including a 72-yard score, vs. NYJ (12/6)
- Posted a season-high 9 receptions for 142 yards (15.8 avg.) and 1 TD at Was. (12/6), surpassing 1,000 receiving yards for the second year in a row
- Totaled a team-high 104 receiving yards on 4 receptions (26.0 avg.), including an 87-yard TD reception, vs. NE (11/15), tying for the third-longest reception by any NFL player that season
- Recorded a team-high 130 receiving yards and a career-high 3 TDs on 8 receptions (16.3 avg.) in a victory at NO (11/1)
- Posted 7 receptions for a team-high 121 yards and 1 TD vs. SF (10/11)

• Caught 7 passes for 146 yards (20.9 avg.) and 1 TD in the home opener vs. Atl. (9/20)...Notched his 100th-career reception in his 14th game played, setting an NFL record

2014: (NEW YORK GIANTS – 12/11)

- Appeared in 12 games (11 starts) during his rookie campaign, finishing with franchise rookie records and 2014 NFL rookie highs in all major receiving categories, including receptions (91), yards (1,305) and TDs (12)...Averaged a league-high 108.8 receiving yards per game, marking the best rookie average in NFL single-season history and the 16th highest mark by any player...Totaled seven 100-yard receiving games, the most by a rookie since Houston's Bill Groman had nine in 1960 (since tied by WR Justin Jefferson) and registered an NFL-record four games with double-digit receptions...Named AP Offensive Rookie of the Year and NFL Offensive Rookie of the Month in both November and December, while also becoming the first rookie WR in Giants history ever selected to the Pro Bowl
- Posted a season-high 185 receiving yards and 1 TD on 12 receptions (15.4 avg.) in the regular season finale vs. Phi. (12/28), marking the highest single-game rookie receiving output in NYG history...Notched his fourth-straight game with at least 100 receiving yards and 1 receiving TD, marking an NFL rookie record
- Collected 8 catches for a team-high 148 yards and 2 TDs at STL (12/21), marking his second-straight game with 100 receiving yards and multiple TD grabs...Broke Bill Swiacki's franchise rookie record for TD receptions (10), which had stood since 1948
- Led the team with 12 receptions, 143 receiving yards and a career-high 3 TD grabs vs. Was. (12/14)...Became the first rookie in NFL history to tally at least 12 receptions, 140 receiving yards and 3 TD catches in a single game
- Totaled a team-high 146 yards and 2 TDs on 10 catches (14.6 avg.) vs. Dal. (11/23)...Despite defensive pass interference, made a leaping, one-handed 43-yard TD grab that is considered by many as the best catch of all time...The catch was named the Bridgestone Performance Play of the Year, as voted on by NFL fans...In December of 2014, his game-worn jersey was put on display The Pro Football Hall of Fame

- Notched a team-high 11 receptions for 130 yards and 1 TD at Ten. (12/7)...Added a 9-yard run, a pass attempt and 4 PRs for 49 yards, becoming the first Giants player since 1994 (RB David Meggett) to register a reception, rush, pass attempt and PR
- Posted a team-high 10 receptions for 146 yards and 2 TDs vs. Dal. (11/23), marking his first game with double-digit receptions
- Tallied 8 catches for a team-high 156 yards vs. Ind. (11/9), marking his first-career 100-yard game
- Recorded his first multi-TD game after scoring 2 TDs on 4 receptions that totaled 34 yards at Dal. (10/19)
- Made his NFL debut vs. Atl. (10/5), posting 4 receptions for 44 yards (11.0 avg.) and 1 TD...His 15-yard TD with just over 10 minutes remaining made him the first player since WR Don Herrmann (9/21/69) to score a game-winning, fourthquarter TD for the Giants in an NFL debut

— COLLEGE —

- Appeared in 40 games over three seasons (2011-13) at LSU, posting 143 receptions for 2,340 yards (16.4 avg.) and 12 receiving TDs...On special teams, added 62 PRs for 557 yards (9.0 avg.) and 2 TDs, as well as 42 KORs for 1,044 yards (24.9 avg.)
- As a junior in 2013, claimed the Hornung Award, recognizing college football's most versatile player, while also earning first-team All-America honors after setting an LSU record and finishing No. 2 in SEC single-season history with 2,315 allpurpose yards...Posted 57 receptions for 1,117 yards and 8 TDs, while adding 845 yards on 32 KORs
- Finished first on the team in receiving yards (713), second in receptions (43) and third in receiving TDs (2) over 13 games (12 starts) as a sophomore in 2012
- Started in the 2012 BCS National Championship game after earning freshman All-SEC honors in 2011...Finished with 41 receptions for 475 yards and 2 TDs

— HIGH SCHOOL —

- Prepped at Isidore Newman (New Orleans, LA) HS, where he played WR, RB and DB
- As a senior, registered 50 catches for 1,010 receiving yards and 19 TDs, joining WR Cooper Manning as the only players in school history to record 1,000 receiving yards in a season...Also rushed for 331 yards and 6 TDs, passed for 90 vards and 1 TD and averaged 30.0 yards per punt return
- As a junior, caught 45 passes for 743 yards and 10 TDs, while adding 3 rushing TDs
- Also lettered in basketball and track



— BECKHAM JR.'S COMMUNITY IMPACT —

- Hosts the annual Odell Beckham Jr. Youth Football ProCamp for kids...His 2023 summer youth football camp will take place on July 23 at Gilman School in Baltimore
- Participated in Lamar Jackson's "Funday with LJ" event in Pompano Beach, FL, providing a day full of football and fun for families in the area (2023)
- Spent the day with children at the Carver Ranches Boys & Girls Club in Broward County, Florida, for Fanatics' "Merch Madness: Fan Gear Giveaway," as part of the company's Global Volunteer Day...The event involved distribution of over 300,000 pieces of licensed apparel to underserved youth and their families in markets across the nation...Former QB Tom Brady and Grammy Award winner DJ Khaled, among others, were also on hand (2023)
- Participated in a viral video with other NFL stars to underscore the importance of the Black Lives Matter movement (2020)
- Hosted a Make a Wish visit almost every home game weekend during his time with the Giants and Browns, inviting a child and their family to join him for a Saturday walk-through at the team's practice facility, along with a catch after practice, followed by an on-field honor during the game (2016-19)
- Participated in the NFL's My Cause My Cleats initiative, wearing customized cleats representing Berea Animal Rescue Friends (ARF), a 9-year-old Jayro Ponce who lost his battle with cancer and the Make A Wish Foundation of New Jersey (2016-19)
- Served as an ambassador for NFL Academy in London for high school student athletes...The academy opened in September 2019 and gives student athletes aged 16-18 in the UK a chance to play American football and work in the sport in various capacities (2019)
- Donated a supply of 100 fleece blankets to Lutheran Metropolitan Ministry, Ohio's largest homeless shelter, during his stint with the Browns (2019)
- After their football program was dissolved in 2010, Chaney High School (Youngstown, OH) brought back football in 2019...To help celebrate their return, Beckham surprised the whole team after a practice and donated cleats for the entire program (2019)
- Attended Brandon Marshall's Paddle Battle hosted by Marshall's foundation, Project 375...100% of the ticket proceeds went towards PROJECT PREVENT, an initiative that provides onsite behavioral & mental support to children (2017)
- Dressed as Santa Claus at the Giants' annual Jingle Jam holiday party for 600 New Jersey foster children...Each child received winter coats, clothes and athletic equipment, while enjoying a night of dancing and various activities (2016)
- Visited McGuire Air Force Base (NJ) to thank the members of the military for their service on behalf of our country (2016)

| | | 001 | ELL BECK | (HAM JR. | S NFL REGL | ILAR SEAS | ON RUSHII | IG/RECEI | VING STAT | TISTICS | | | |
|--------|--------|-----|----------|----------|------------|----------------|-----------|----------|-----------|---------|-------|-----|----|
| | | | | | REC | EIVING | | | | RU | SHING | | |
| DATE | TEAM | GP | GS | NO. | YDS. | AVG. | LG | TD | NO. | YDS. | AVG. | LG | TD |
| 2014 | Giants | 12 | 11 | 91 | 1,305 | 14.3 | 80t | 12 | 7 | 35 | 5.0 | 13 | 0 |
| 2015 | Giants | 15 | 15 | 96 | 1,450 | 15.1 | 87t | 13 | 1 | 3 | 3.0 | 3 | 0 |
| 2016 | Giants | 16 | 16 | 101 | 1,367 | 13.5 | 75t | 10 | 1 | 9 | 9.0 | 9 | 0 |
| 2017 | Giants | 4 | 2 | 25 | 302 | 12.1 | 48t | 3 | 1 | 8 | 8.0 | 8 | 0 |
| 2018 | Giants | 12 | 12 | 77 | 1,052 | 13.7 | 51 | 6 | 5 | 19 | 3.8 | 11 | 0 |
| 2019 | Browns | 16 | 15 | 74 | 1,035 | 14.0 | 89t | 4 | 3 | 10 | 3.3 | 11 | 0 |
| 2020 | Browns | 7 | 7 | 23 | 319 | 13.9 | 43t | 3 | 3 | 72 | 24.0 | 50t | 1 |
| 2021 | Browns | 6 | 6 | 17 | 232 | 13.6 | 26 | 0 | 2 | 14 | 7.0 | 10 | 0 |
| | | | | | Went fron | n Cleveland to | L.A. Rams | | | | | | |
| 2021 | Rams | 8 | 7 | 27 | 305 | 11.3 | 54t | 5 | 0 | 0 | 0.0 | 0 | 0 |
| 2021 | TOTAL | 14 | 13 | 44 | 537 | 12.2 | 54t | | | 14 | 7.0 | 10 | 0 |
| NFL TO | TALS | 96 | 91 | 531 | 7,367 | 13.9 | 89T | 56 | 23 | 170 | 7.4 | 50T | 1 |

| | | l | ODELL BE | CKHAM JI | R.'S NFL PO | ISTSEASON | RUSHING | /RECEIVI | NG STATIS | TICS | | | |
|--------|--------|----|----------|----------|-------------|-----------|---------|----------|-----------|------|------|----|----|
| | | | | | | | RU | SHING | | | | | |
| DATE | TEAM | GP | GS | NO. | YDS. | AVG. | LG | TD | NO. | YDS. | AVG. | LG | TD |
| 2016 | Giants | 1 | 1 | 4 | 28 | 7.0 | 11 | 0 | 0 | 0 | 0.0 | 0 | 0 |
| 2020 | Browns | 0 | 0 | 0 | 0 | 0.0 | 0 | 0 | 0 | 0 | 0.0 | 0 | 0 |
| 2021 | Rams | 4 | 4 | 21 | 288 | 13.7 | 35 | 2 | 0 | 0 | 0.0 | 0 | 0 |
| NFL TO | TALS | 5 | 5 | 25 | 316 | 12.6 | 35 | 2 | 0 | 0 | 0.0 | 0 | 0 |

| | | ٥ | DELL BECK | HAM JR.'S | NFL REGU | LAR SEAS | ON RETURN | I STATIST | ICS | | | |
|--------|--------|------|-----------|-----------|--------------|---------------|-----------|-----------|-----------|------|----|----|
| | | | KICKOFF | RETURNS | | | | | PUNT RETU | RNS | | |
| DATE | TEAM | RET. | YDS. | AVG. | LG | TD | NO. | FC | YDS. | AVG. | LG | TD |
| 2014 | Giants | 0 | 0 | 0.0 | 0 | 0 | 21 | 11 | 171 | 8.1 | 25 | 0 |
| 2015 | Giants | 0 | 0 | 0.0 | 0 | 0 | 2 | 2 | 26 | 13.0 | 21 | 0 |
| 2016 | Giants | 0 | 0 | 0.0 | 0 | 0 | 10 | 6 | 66 | 6.6 | 19 | 0 |
| 2017 | Giants | 1 | 20 | 20.0 | 20 | 0 | 0 | 0 | 0 | 0.0 | 0 | 0 |
| 2018 | Giants | 1 | 26 | 26.0 | 26 | 0 | 8 | 2 | 34 | 4.3 | 16 | 0 |
| 2019 | Browns | 0 | 0 | 0.0 | 0 | 0 | 1 | 0 | -6 | -6.0 | 0 | 0 |
| 2020 | Browns | 0 | 0 | 0.0 | 0 | 0 | 0 | 0 | 0 | 0.0 | 0 | 0 |
| 2021 | Browns | 0 | 0 | 0.0 | 0 | 0 | 0 | 0 | 0 | 0.0 | 0 | 0 |
| | | | | Went | from Clevela | and to L.A. R | ams. | | | | | |
| 2021 | Rams | 0 | 0 | 0.0 | 0 | 0 | 0 | 0 | 0 | 0.0 | 0 | 0 |
| 2021 | TOTAL | | | 0.0 | | | | | | 0.0 | | 0 |
| NFL TO | TALS | 2 | 46 | 23.0 | 26 | 0 | 42 | 21 | 291 | 6.9 | 25 | 0 |

| | | | ODELL BE | CKHAM JR.' | S NFL PO | STSEASON | I RETURN S | TATISTIC! | 5 | | | |
|--------|--------|------|----------|------------|----------|----------|------------|-----------|-----------|------|----|----|
| | | | KICKOFF | RETURNS | | | | | PUNT RETU | RNS | | |
| DATE | TEAM | RET. | YDS. | AVG. | LG | TD | NO. | FC | YDS. | AVG. | LG | TD |
| 2016 | Giants | 2 | 48 | 24.0 | 24 | 0 | 0 | 0 | 0 | 0.0 | 0 | 0 |
| 2020 | Browns | 0 | 0 | 0.0 | 0 | 0 | 0 | 0 | 0 | 0.0 | 0 | 0 |
| 2021 | Rams | 0 | 0 | 0.0 | 0 | 0 | 0 | 0 | 0 | 0.0 | 0 | 0 |
| NFL TO | TALS | 2 | 48 | 24.0 | 24 | 0 | 0 | 0 | 0 | 0.0 | 0 | 0 |

ODELL BECKHAM JR.'S SINGLE-GAME HIGHS: RUSHING/RECEIVING

Rush Attempts

Rushing Yards Longest Runs Rushing TDs Receptions

Receiving Yards Receiving Average Longest Receptions Receiving TDs

All-Purpose Yards Kickoff Returns

Receptions
Receiving Yards
Receiving Average
Longest Receptions
Receiving TDs

2 at Dallas Cowboys, Oct 04, 2020 ...1 more at 2.
73 at Dallas Cowboys, Oct 04, 2020

50t at Dallas Cowboys, Oct 04, 2020 1 at Dallas Cowboys, Oct 04, 2020 12 vs. Philadelphia Eagles, Dec 28, 2014 ...1 more at 12.

222 vs. Baltimore Ravens, Oct 16, 2016 27.8 vs. Baltimore Ravens, Oct 16, 2016 89t at New York Jets, Sep 16, 2019

3 at New Orleans Saints, Nov 01, 2015 ...1 more at 3.

222 vs. Baltimore Ravens, Oct 16, 2016 1 at Carolina Panthers, Oct 07, 2018 ...1 more at 1. Kickoff Return Yards Longest Kickoff Return Fair Catches Punt Return Yards

Longest Punt Return
Punt Returns

Punt Return Average Special Teams Tackles Most TDs

Miscellaneous Tackles

26 at Carolina Panthers, Oct 07, 2018
26 at Carolina Panthers, Oct 07, 2018
4 vs. Dallas Cowboys, Dec 11, 2016
49 at Tennessee Titans, Dec 07, 2014
25 vs. San Francisco 49ers, Nov 16, 2014
5 at Jacksonville Jaguars, Nov 30, 2014
13.0 vs. San Francisco 49ers, Nov 16, 2014
1 vs. Washington Redskins, Dec 14, 2014
3 at Dallas Cowboys, Oct 04, 2020

...2 more at 3.

1 at Baltimore Ravens, Jan 02, 2022 ...10 more at 1.

ODELL BECKHAM JR.'S SINGLE-GAME HIGHS - POSTSEASON: RUSHING/RECEIVING

121

9 vs. San Francisco 49ers, Jan 30, 2022 113 vs. San Francisco 49ers, Jan 30, 2022 13.5 vs. Arizona Cardinals, Jan 17, 2022 35 at Cincinnati Bengals, Feb 13, 2022 1 at Cincinnati Bengals, Feb 13, 2022 ...1 more at 1. All-Purpose Yards Kickoff Returns Kickoff Return Yards Longest Kickoff Return

Most TDs

113 vs. San Francisco 49ers, Jan 30, 2022 2 at Green Bay Packers, Jan 08, 2017 48 at Green Bay Packers, Jan 08, 2017 24 at Green Bay Packers, Jan 08, 2017 ...1 more at 24.

1 at Cincinnati Bengals, Feb 13, 20221 more at 1.

ODELL BECKHAM JR.'S 100-YARD RECEIVING GAMES (26): REGULAR SEASON

| DATE | TEAM | NO. | YDS. | AVG. | LG | TD |
|----------|---------------|-----|------|------|-----|----|
| 11/03/14 | COLTS | 8 | 156 | 19.5 | 59 | 0 |
| 11/09/14 | at Seahawks | 7 | 108 | 15.4 | 44 | 0 |
| 11/23/14 | COWBOYS | 10 | 146 | 14.6 | 43t | 2 |
| 12/07/14 | at Titans | 11 | 130 | 11.8 | 50 | 1 |
| 12/14/14 | COMMANDERS | 12 | 143 | 11.9 | 35t | 3 |
| 12/21/14 | at Rams | 8 | 148 | 18.5 | 80t | 2 |
| 12/28/14 | EAGLES | 12 | 185 | 15.4 | 63t | 1 |
| 09/20/15 | FALCONS | 7 | 146 | 20.9 | 67t | 1 |
| 10/11/15 | 49ERS | 7 | 121 | 17.3 | 49 | 1 |
| 11/01/15 | at Saints | 8 | 130 | 16.3 | 50t | 3 |
| 11/08/15 | at Buccaneers | 9 | 105 | 11.7 | 24 | 0 |
| 11/15/15 | PATRIOTS | 4 | 104 | 26.0 | 87t | 1 |
| 11/29/15 | at Commanders | 9 | 142 | 15.8 | 31 | 1 |
| 12/06/15 | JETS | 6 | 149 | 24.8 | 72t | 1 |
| 12/14/15 | at Dolphins | 7 | 166 | 23.7 | 84t | 2 |
| 09/25/16 | COMMANDERS | 7 | 121 | 17.3 | 26 | 0 |
| 10/16/16 | RAVENS | 8 | 222 | 27.8 | 75t | 2 |
| 12/04/16 | at Steelers | 10 | 100 | 10.0 | 25 | 0 |
| 12/22/16 | at Eagles | 11 | 150 | 13.6 | 33 | 0 |
| 09/09/18 | JAGUARS | 11 | 111 | 10.1 | 24 | 0 |
| 09/23/18 | at Texans | 9 | 109 | 12.1 | 30 | 0 |
| 10/07/18 | at Panthers | 8 | 131 | 16.4 | 33t | 1 |
| 10/22/18 | at Falcons | 8 | 143 | 17.9 | 51 | 1 |
| 10/28/18 | COMMANDERS | 8 | 136 | 17.0 | 44 | 0 |
| 09/16/19 | at Jets | 6 | 161 | 26.8 | 89t | 1 |
| 10/13/19 | SEAHAWKS | 6 | 101 | 16.8 | 41 | 0 |

ODELL BECKHAM JR.'S 100-YARD RECEIVING GAMES [1]: POSTSEASON

| DATE | TEAM | NO. | YDS. | AVG. | LG | TD |
|----------|-------|-----|------|------|----|----|
| 01/30/22 | 49ERS | 9 | 113 | 12.6 | 29 | 0 |



TRANSACTIONS: Tarik Black re-signed with the Ravens on 4/19/23...Signed to the Ravens' practice squad on 1/3/23...Released by the Jets on 12/7/22...Released by the Jets and signed to their practice squad on 8/31/22...Signed a Reserve/Future contract with the Jets on 1/10/22...Activated from the Jets' practice squad (standard elevation) on 11/9/22 (at Buf.)...Signed to the Jets' practice squad on 12/6/21...Released by the Colts on 11/22/21...Waived by the Colts and signed to their practice squad on 8/31/21...Signed with the Colts as an undrafted rookie free agent on 5/6/21.

PRO: **2022 (BALTIMORE & NYJ – 0/0, 0/0)** Spent Week 18 and the AFC Wild Card Playoff with Baltimore following his release from the Jets...Was on the Jets' practice squad Weeks 1-13. **2021 (NYJ & INDIANAPOLIS – 1/0)** Spent time on the Colts' and Jets' practice squads, while also appearing in one game with the Jets...Recorded 1 reception for 10 yards in his NFL debut at Buf. (1/9/22).

COLLEGE: Appeared in 29 games (10 starts) at Texas (2020) and Michigan (2017-19), totaling 50 receptions for 747 yards and 3 TDs...In 2020, saw action in eight games (one start) with the Longhorns, notching 10 receptions for 240 yards and 1 TD...As a junior at Michigan (2019), played in 12 games (five starts), registering single-season career highs in receptions (323) and receiving yards (323), while also adding 1 TD grab...Appeared in six games (one start) for the Wolverines in 2008, tallying 4 for receptions for 35 yards...Started all three games in which he appeared as a true freshman at Michigan in 2017, posting 11 receptions for 149 yards and 1 TD.

HIGH SCHOOL/PERSONAL: Prepped at Cheshire (CT) Academy, where he posted 2,239 receiving yards and 31 TD grabs, en route to All-America and All-State honors during his career... Was named to the All-New England Class A squad all four years... Ranked as the No. 1 player in Connecticut by 247Sports... Recorded 40 receptions for 703 yards and 11 TD, while rushing for 150 yards, as a senior... Competed in the 2017 U.S. Army All-American Bowl... Registered 30 catches for 610 yards and 8 TDs as a junior... Caught 57 passes for 926 yards and 12 TDs as a sophomore... Hosted a skills camp at Cheshire Academy in the summer of 2022.



— BLACK'S COMMUNITY IMPACT —

- Attended WR Donovan People-Jones' football camp in Detroit, MI (2022-23), and WR Michael Strachan's football camp in Grand Bahama (2023)
- Hosted the Tarik Black youth skills camp in his home state of Connecticut (2022)

| | | | TARIK B | LACK'S N | FL REGULAI | R SEASON I | RUSHING/ | RECEIVIN | G STATIST | ICS | | | |
|--------|--------|----|---------|----------|------------|----------------|-------------|----------|-----------|------|-------|----|----|
| | | | | | REC | EIVING | | | | RU: | SHING | | |
| DATE | TEAM | GP | GS | NO. | YDS. | AVG. | LG | TD | NO. | YDS. | AVG. | LG | TD |
| 2021 | Colts | 0 | 0 | 0 | 0 | 0.0 | 0 | 0 | 0 | 0 | 0.0 | 0 | 0 |
| | | | , | | Went from | Indianapolis | to N.Y. Jet | s. | | | | | |
| 2021 | Jets | 1 | 0 | 1 | 10 | 10.0 | 10 | 0 | 0 | 0 | 0.0 | 0 | 0 |
| 2021 | TOTAL | 1 | 0 | 1 | 10 | 10.0 | 10 | 0 | 0 | 0 | 0.0 | 0 | 0 |
| 2022 | Jets | 0 | 0 | 0 | 0 | 0.0 | 0 | 0 | 0 | 0 | 0.0 | 0 | 0 |
| | | | , | | Went fro | m N.Y. Jets to | Baltimore | . ' | | | | | |
| 2022 | Ravens | 0 | 0 | 0 | 0 | 0.0 | 0 | 0 | 0 | 0 | 0.0 | 0 | 0 |
| 2022 | TOTAL | 0 | 0 | 0 | 0 | 0.0 | 0 | 0 | 0 | 0 | 0.0 | 0 | 0 |
| NFL TO | TALS | 1 | 0 | 1 | 10 | 10.0 | 10 | 0 | 0 | 0 | 0.0 | 0 | 0 |

| | | | TARIK | (BLACK'S | NFL POSTS | SEASON RU | SHING/RE | CEIVING | STATISTIC | S | | | |
|--------|--------|----|-------|-----------|-----------|-----------|----------|---------|-----------|------|------|----|----|
| | | | | | | | RU | SHING | | | | | |
| DATE | TEAM | GP | GS | NO. | YDS. | AVG. | LG | TD | NO. | YDS. | AVG. | LG | TD |
| 2022 | Ravens | 0 | 0 | 0 | 0 | 0.0 | 0 | 0 | 0 | 0 | 0.0 | 0 | 0 |
| NFL TO | TALS | 0 | 0 | 0 | 0 | 0.0 | 0 | 0 | 0 | 0 | 0.0 | 0 | 0 |

TARIK BLACK'S SINGLE-GAME HIGHS: RECEIVING

Receptions Receiving Yards 1 at Buffalo Bills, Jan 09, 2022 10 at Buffalo Bills, Jan 09, 2022 Longest Receptions All-Purpose Yards

10 at Buffalo Bills, Jan 09, 2022 10 at Buffalo Bills, Jan 09, 2022

81 TARIK BLACK

TARIK BLACK'S 2022 GXG REGULAR-SEASON STATISTICS (JETS/RAVENS)

RECEIVING RUSHING DATE OPPONENT AVG. AVG. LG TD W/L SCORE TD 09/11 DID NOT PLAY Ravens 9-24 09/25 Bengals PRACTICE SQUAD 12-27 L 10/02 at Steelers PRACTICE SQUAD W 24-20 Dolphins W 10/09 PRACTICE SQUAD 40-17 at Packers PRACTICE SQUAD W 27-10 10/16 10/23 at Broncos PRACTICE SQUAD W 16-9 PRACTICE SQUAD 10/30 **Patriots** L 17-22 11/06 Bills PRACTICE SQUAD W 20-17 11/20 at Patriots PRACTICE SQUAD L 3-10 Bears PRACTICE SQUAD W 31-10 11/27 12/04 at Vikings PRACTICE SOUAD L 22-27 at Bills NOT ON ROSTER 12/11 L 12-20 12/18 NOT ON ROSTER 17-20 Lions L 12/22 **Jaguars** NOT ON ROSTER L 3-19 01/01 at Seahawks NOT ON ROSTER L 6-23 Went from Jets to Ravens. 01/08 at Bengals PRACTICE SQUAD 16-27 **2022 TOTALS** 0-0 0.0 0.0 0 0 6-10

TARIK BLACK'S 2022 GXG POSTSEASON STATISTICS (RAVENS)

| | | | | REC | EIVING | | | | RU: | SHING | | | | |
|---------|------------|-----|-----|------|--------|----|-----------|------|------|-------|----|----|-----|-------|
| DATE | OPPONENT | P/S | NO. | YDS. | AVG. | LG | TD | NO. | YDS. | AVG. | LG | TD | W/L | SCORE |
| 01/15 | at Bengals | | | | | PF | RACTICE S | QUAD | | | | | L | 17-24 |
| 2022 TO | P I A T | 0-0 | 0 | 0 | 0.0 | 0 | 0 | 0 | 0 | 0.0 | 0 | 0 | 0-1 | |



— KEY TRANSACTIONS —

- Signed with the Ravens on 5/24/23
- Signed a two-year contract with the Bears on 3/20/21
- Signed with the Cardinals on 9/8/20
- Released by the Texans on 9/4/20
- Re-signed (three-year deal) with the Texans on 3/11/19
- Re-signed (one-year deal) with the Texans on 3/14/18
- Signed to the Texans' active roster off the Patriots' practice squad on 11/1/17
- Signed to the Patriots' practice squad on 9/4/17
- Released by the Titans on 9/2/17
- Drafted by the Tennessee Titans in the fourth round (100th overall) of the 2015 NFL Draft

— HONORS —

• AFC Special Teams Player of the Week (Week 15, 2019)

— CAREER HIGHLIGHTS —

- Has played in 117 career games (42 starts) with the Titans (2015-16), Texans (2017-19), Cardinals (2020) and Bears (2021-22), posting 166 tackles (98 solo), 15 TFL, 8.5 sacks, 1 INT, 8 PD, 1 FF and 1 FR...Also owns 1 safety and 2 blocked FGAs
- Tied his career high in solo tackles (3) and recorded his first multi-TFL performance (2), while also posting 1 sack, 1 QBH and 1 safety, vs. NYG (1/2/22)...Forced a safety with 54 seconds to go in the first half, stopping RB Devontae Booker in his own end zone...Chicago's six straight seasons with a safety marked the NFL's longest active streak...Contributed on a unit that permitted a season-low 3 points, 4 completions, 9.1% (1-of-11) opponent third-down conversion percentage and -6 passing yards, which marked the Bears' first negative output since 1985 (-22 yards 11/24/85 vs. Atl.)
- Blocked a 45-yard FGA at Ten. (12/15/19) and a 54-yard FGA at TB (12/21/19), becoming the first NFL player since Olivier Vernon (Weeks 8-9 in 2012) to block a FGA in back-to-back weeks and joining DE J.J. Watt (2 blocked FGAs in 2013) as the only players in Texans history to block multiple FGAs in a single season...Also named AFC Special Teams Player of the Week after his performance at TB
- Became the fourth Titan since 2000 (CB Cortland Finnegan 2006, DE Antwan Odom 2004 & DE Carlos Hall 2002) to record at least 1 sack and 1 FF in an NFL debut (at TB 9/13/15)

— PERSONAL —

- Teammates with ILB Roquan Smith in Chicago for two seasons (2021-22)
- Raised by his older sister, Dalila Newman, and her husband, Ray Jones...Also spent time in foster care
- As a teenager, lived with the Haney family on Two Legends Farm in Chesapeake City, MD...Angelo's assistant basketball coach, Matt Haney, offered his players a quiet place to study, and Blackson's weekend visit to catch up on schoolwork at the Haney's property turned into a long-term stay...Angelo's sister, who was raising him at the time, agreed that the Haney's environment would keep Angelo out of trouble, in school and on track to accomplish something with his athletic ability
- Has one son
- Grew up rooting for the Baltimore Ravens

2022: (CHICAGO BEARS – 15/4)

- Played in 15 games (four starts), registering 22 tackles (10 solo), including 1 TFL, and 1 PD for a defensive unit that posted the league's sixth best fourth-down percentage (40%)
- Registered 3 tackles (2 solo) at Det. (1/1/23)
- Posted 1 solo tackle in the victory at NE (10/24), helping the defense permit a season-low 70 rushing yards and 12 total first downs, while limiting New England to 190 passing yards and registering a season-high 4 takeaways (3 INTs & 1 FR)
- Logged 1 tackle vs. Was. (10/13)...Contributed on a defense that held the Commanders to just 214 total yards (184 rushing & 86 passing) and 2-of-11 (18.2%) on third down, each of which marked the fewest allowed by Chicago all season
- Tied a career high with 5 tackles (3 solo) at NYG (10/2), helping the defense permit a season-low 9 completions, 71 passing yards and 44.3 passer rating
- Recorded 2 tackles (1 solo) and 1 PD, which led to a fourth quarter INT from ILB Roquan Smith and set up a gamewinning 30-yard FG from Cairo Santos, vs. Hou. (9/25)
- Posted a pair of tackles, including 1 TFL, at GB (9/18)

2021: (CHICAGO BEARS – 17/8)

- Appeared in all 17 games (eight starts), recording a career-best 43 tackles (24 solo), including 3 TFL, 2.5 sacks, 9 QBHs, 2 PD and his first-career INT...Helped the Bears rank No. 6 in total defense (316.7 ypg) and No. 3 in pass defense (191.6 ypg), while posting the league's highest sacks per opponent pass attempt ratio (10.3%)
- Registered 1 sack in the season finale at Min. (1/9/22), marking his first career consecutive performance notching a sack

94 ANGELO BLACKSON

- Tied his career high in solo tackles (3) and recorded his first multi-TFL performance (2), while also posting 1 sack, 1 QBH and 1 safety, vs. NYG (1/2/22)...Forced a safety with 54 seconds to go in the first half, stopping RB Devontae Booker in his own end zone...Chicago's six straight seasons with a safety marked the NFL's longest active streak...Contributed to a unit that permitted a season-low 3 points, 4 completions, 9.1% (1-of-11) opponent third-down conversion percentage and -6 passing yards, which marked the Bears' first negative output since 1985 (-22 yards 11/24/85 vs. Atl.)
- Registered 3 tackles (1 solo) for a defense that held QB Kirk Cousins to a season-low 87 passing yards vs. Min. (12/20)
- Posted 4 tackles (3 solo) at GB (12/12)
- Recorded 4 tackles (2 solo) vs. Ari. (12/5)...Helped limit the Cardinals to 257 total net yards (137 rushing & 120 passing), Arizona's second-lowest output of the season
- Logged 3 solo tackles and helped limit the Ravens to a season-low 299 yards (123 rushing & 176 passing), vs. Bal. (11/21)
- Posted a career-high 5 tackles (2 solo) and added 1 QBH for the second-consecutive game vs. Det. (10/3)
- Tied his career high in tackles (5), while adding a half-sack and 1 QBH at Cle. (9/26)
- Registered his first-career INT, picking off QB Joe Burrow in the fourth quarter, while also recording 3 tackles, 1 QBH and 1 PD in the victory vs. Cin. (9/19)...Chicago's defense notched a season-high 3 INTs and were credited with forcing Burrow's first-career game with 3 INTs

2020: (ARIZONA CARDINALS - 16/9)

- Played in all 16 games (nine starts), recording 24 tackles (5 solo) and 2.5 sacks, while setting new career highs with 4 TFL and 8 QBHs...Helped the Cardinals post the NFL's No. 3 red zone defense (51.8%)
- Posted a half-sack vs. SF (12/26)
- Logged 4 tackles (2 solo), including a fourth-down goal-line TFL, and 2 QBHs vs. LAR (12/6)
- Registered 3 tackles (1 solo), including 1 TFL, 1 sack and 1 QBH on Thursday Night Football at Sea. (11/19)...Sacked QB Russell Wilson for a 6-yard loss on the first play from scrimmage
- Posted a career-high 5 tackles (3 solo), including 1 TFL, in the victory vs. Buf. (11/15)...Contributed on a defense that permitted a season-low 73 rushing yards
- Collected 2 tackles in the 38-10 victory at Dal. (10/19), helping hand the Cowboys their largest margin of defeat all season (28 points)
- Recorded 2 tackles, including 1 TFL, 1 sack and 2 QBHs in his Cardinals debut and the season-opening victory at SF (9/13)...The Cardinals held the defending NFC Champions to just 2-of-11 (18%) third-down conversions and 1-of-4 (25%) in red zone efficiency

2019: (HOUSTON TEXANS – 15/15, 2/2)

- Started all 15 games he appeared in, totaling 20 tackles (11 solo), including 2 TFL, 1 QBH and 2 blocked FGAs...Also started both postseason contests, logging 4 tackles (3 solo)
- Recorded 1 solo tackle in the Divisional Round at KC (1/12/20)
- Posted 3 tackles (2 solo) in the Wild Card OT victory vs. Buf. (1/4/20)
- Named AFC Special Teams Player of the Week after posting a season-high 4 tackles (2 solo) and blocking a 54-yard FGA at TB (12/21)...Became the first NFL player since Olivier Vernon (Weeks 8-9 in 2012) to block a FG in back-to-back weeks and joined J.J. Watt (2 blocked FGs in 2013) as the only players in Texans history to block multiple field goals in a single season
- Blocked a 45-yard FGA in the first quarter and registered 2 tackles in the 24-21 victory at Ten. (12/15)
- Recorded 2 solo tackles, including 1 TFL, vs. Oak. (10/27)...The defense permitted a season-low 15 first downs in the victory
- Logged 3 tackles (2 solo), including 1 TFL, vs. Jax. (9/15), contributing on a defense that permitted a season-low 23.1% (2-of-13) third-down conversion rate

2018: (HOUSTON TEXANS – 16/4, 1/0)

- Appeared in all 16 games (four starts), recording 24 tackles (18 solo), including 1 TFL, 2 QBHs, a career-high 3 PD and his first-career FR for a defense that ranked No. 3 against the run (82.7 ypg) and tied for the NFL's fifth-fewest first downs per game (18.6)...Made his postseason debut vs. Ind. (1/5/19)
- Posted 3 tackles (2 solo) and his first-career FR from a J.J. Watt FF, setting up a 45-yard TD pass two plays later, at NYJ (12/15)
- Recorded 1 tackle in the 29-13 win vs. Cle. (12/2), helping the Texans secure their franchise-record ninth-consecutive victory
- Logged his first sack as a Texan by taking down QB Eli Manning for a 7-yard loss, while adding 3 solo tackles, including 1 TFL, and 1 QBH vs. NYG (9/23)
- Registered 3 tackles (2 solo) and 1 PD on a tipped pass from Tom Brady that led to an INT by Tyrann Mathieu at the Pats' 17-yard line vs. NE (9/9)

2017: (HOUSTON TEXANS / NE PATRIOTS – 9/1)

- Appeared in the final nine games (one start) with the Texans after starting the season on the Patriots' practice squad, recording 9 tackles (8 solo), 1 QBH and 1 PD...The Texans finished with the league's No. 5 third-down defense (35.3%)
- Started the season finale and recorded his first QBH of the season at Ind. (12/31)
- Recorded 2 solo tackles for the second-consecutive week vs. SF (12/10), helping the defense permit a season-low 2-of-11 (18.2%) third-down conversions
- Posted a pair of tackles (1 solo) and 1 PD at LAR (11/12)

94 ANGELO BLACKSON

 Made his Texans debut, seeing action on defense and special teams vs. Ind. (11/5)

2016: (TENNEESEE TITANS – 13/1)

- Appeared in 13 games (one start), totaling 9 tackles (4 solo), including 2 TFL, 2 QBHs and 1 PD...Contributed on a Titans defense that allowed just 88.3 rushing yards per game, the NFL's second-best mark
- Made his first-career start, recording 1 tackle vs. Ind. (11/20)...The Titans held the Colts to a season-low 76 rushing yards
- Registered 1 tackle and his first-career PD vs. Jax. (10/27)...The Titans held the Jaguars to a season-low (tied) 48 rushing yards
- Recorded 2 tackles (1 solo) and 1 TFL vs. Ind. (10/23)
- Posted back-to-back games with 2 tackles (1 solo) to open the season, at Det. (9/18) and vs. Min. (9/11), while adding 1 TFL in the season opener against the Vikings

2015: (TENNEESEE TITANS – 16/0)

- Appeared in all 16 games as a rookie, registering 15 tackles (8 solo), 2 TFL, 2.5 sacks, 3 QBHs and 1 FF for a defense that ranked No. 7 against the pass (229.9 ypg) and No. 8 in yards allowed per rush attempt (3.9)
- Registered 1 tackle and a half-sack at NE (12/20)
- Posted 3 tackles (1 solo), including 1 TFL, 1 sack and 1 QBH at NO (11/8)...The defense held the Saints to just 61 rushing yards, marking the second-fewest rushing yards allowed by Tennessee all season
- Totaled 3 solo tackles, including 1 TFL, 1 sack, 1 QBH and 1 FF in his NFL debut at TB (9/13), helping the defense permit a season-low 21.4% (3-of-14) third-down conversion rate...Became the fourth Titan since 2000 (CB Cortland Finnegan 2006, DE Antwan Odom 2004 & DE Carlos Hall 2002) to record at least 1 sack and 1 FF in an NFL debut (at TB 9/13/15)

— COLLEGE —

- Played in 52 games (18 starts) over four seasons (2011-14) at Auburn, totaling 65 tackles (32 solo), including 17 TFL, 4.5 sacks, 2 PD, 3 FFs, 1 FR and 4 blocked kicks (2 FGAs, 1 punt & 1 PAT)...Was on the field for the famous "Kick 6" play during the 2013 Iron Bowl, lining up on the defensive front and serving as a blocker during the game-winning FG-TD return vs. Alabama
- Played in 13 games (12 starts) as a senior in 2014, totaling 17 tackles (12 solo), including 5.5 TFL, 3 sacks and 1 blocked PAT
- Appeared in 14 games (six starts) as a junior in 2013, totaling 16 tackles (6 solo), including 3 TFL, a half-sack and 1 FF for a team that won the SEC and made it to the BCS National Championship Game
- Appeared in 12 games (all starts) as a sophomore in 2012, registering a career-high 26 tackles (12 solo), including 7 TFL, 1 sack, 2 PD, 2 FFs, 1 FR and 2 blocked FGAs
- Played in all 13 games as a freshman in 2011, recording 6 tackles (2 solo), including 1.5 TFL, and 1 blocked punt
- Graduated with a degree in sociology from Auburn in December of 2014

- HIGH SCHOOL -

- Attended Red Lion Christian Academy (Bear, DE), where he starred at DT and punted, while also playing on the basketball team
- During his senior season, posted 40 tackles, including 3 sacks, 3 FFs, 2 PD and 1 FR in just seven games...Collected 56 tackles, including 11 TFL, and 7 sacks as a junior...Also totaled 40 punts, including a 52-yard punt, for an average of 36.1 yards per punt
- Earned Prep Star All-East Region honors and was selected to play in the National Underclassmen Combine and All-World Gridiron Classic following his senior season



— BLACKSON'S COMMUNITY IMPACT —

• Hosted the Angelo Blackson Foundation Summer Kids Play Day (2021)

| | | | ANG | ELO I | BLA | CKS | ON'S | NFL | REGL | JLAR | SEAS | ON D | EFEN | ISIVI | E 51 | ATIS | STIC | S | | | | | | | | | |
|--------|-----------|----|-----|-------|-----|-----|------|---------|-------|---------|--------------|-------|-------|-------|------|------|------|-----|------|----|----|---|----|---|---|-----|---|
| | | | | | | | TAC | KLES | | | | IN | ITERC | EPTI | ONS | | | FUM | BLES | | | | ST | | | MIS | C |
| DATE | TEAM | GP | TFL | YDS | SK | YDS | QBH | NO | YDS | LG | TD | PD | FF | FR | TD | YDS | TK | S | Α | FF | FR | S | Α | | | | |
| 2015 | Titans | 16 | 0 | 15 | 8 | 7 | 2 | 14 | 2.5 | 17.5 | 3 | 0 | 0 | 0 | 0 | 0 | 1 | 0 | 0 | 0 | 0 | 0 | 0 | 0 | 0 | 0 | 0 |
| 2016 | Titans | 13 | 1 | 9 | 4 | 5 | 2 | 4 | 0.0 | 0.0 | 2 | 0 | 0 | 0 | 0 | 1 | 0 | 0 | 0 | 0 | 0 | 0 | 0 | 0 | 0 | 0 | 0 |
| 2017 | Patriots | 0 | 0 | 0 | 0 | 0 | 0 | 0 | 0.0 | 0.0 | 0 | 0 | 0 | 0 | 0 | 0 | 0 | 0 | 0 | 0 | 0 | 0 | 0 | 0 | 0 | 0 | 0 |
| | | | | | | | We | nt froi | n Nev | v Engla | nd to | Houst | on. | | | | | | | | | | | | | | |
| 2017 | Texans | 9 | 0 | 0 | 0.0 | 0.0 | 1 | 0 | 0 | 0 | 0 | 1 | 0 | 0 | 0 | 0 | 0 | 0 | 0 | 0 | 0 | 0 | 0 | | | | |
| 2017 | TOTAL | 9 | 1 | 9 | 8 | 1 | 0 | 0 | 0.0 | 0.0 | 1 | 0 | 0 | 0 | 0 | 1 | 0 | 0 | 0 | 0 | 0 | 0 | 0 | 0 | 0 | 0 | 0 |
| 2018 | Texans | 16 | 4 | 24 | 18 | 6 | 1 | 7 | 1.0 | 7.0 | 2 | 0 | 0 | 0 | 0 | 3 | 0 | 1 | 0 | 0 | 0 | 0 | 0 | 0 | 0 | 0 | 0 |
| 2019 | Texans | 15 | 15 | 20 | 11 | 9 | 2 | 11 | 0.0 | 0.0 | 1 | 0 | 0 | 0 | 0 | 0 | 0 | 0 | 0 | 0 | 0 | 0 | 0 | 0 | 0 | 0 | 0 |
| 2020 | Cardinals | 16 | 9 | 24 | 15 | 9 | 4 | 14 | 2.5 | 15.5 | 8 | 0 | 0 | 0 | 0 | 0 | 0 | 0 | 0 | 0 | 0 | 0 | 0 | 0 | 0 | 0 | 0 |
| 2021 | Bears | 17 | 8 | 43 | 24 | 19 | 3 | 16 | 2.5 | 19.5 | 9 | 1 | 6 | 6 | 0 | 2 | 0 | 0 | 0 | 0 | 0 | 0 | 0 | 0 | 0 | 0 | 0 |
| 2022 | Bears | 15 | 4 | 22 | 10 | 12 | 1 | 2 | 0.0 | 0.0 | 1 | 0 | 0 | 0 | 0 | 1 | 0 | 0 | 0 | 0 | 0 | 0 | 0 | 0 | 0 | 0 | 0 |
| NFL TO | TALS | 27 | 1 | 6 | 6 | 0 | 8 | 1 | 1 | 0 | 0 | 0 | 0 | 0 | 0 | 0 | 0 | 0 | | | | | | | | | |

94 ANGELO BLACKSON

| | | | A | NGE | LO . | BLA | ACKS | ON'S | NFL | POST | SEAS | ON D | EFEN | SIVE | ST. | ATIS | TICS | ; | | | | | | | | | |
|--------|------------------------------|----|----|-----|------|-----|------|------|-----|------|------|------|-------|------|-----|------|------|-----|------|----|---|---|----|----|---|-----|---|
| | TACKLES | | | | | | | | | | | ı | NTERC | EPTI | ONS | | | FUM | BLES | | | | ST | | | MIS | C |
| DATE | TEAM | GS | TK | S | Α | TFL | YDS | SK | YDS | QBH | NO | YDS | LG | TD | PD | FF | FR | TD | YDS | TK | S | Α | FF | FR | S | Α | |
| 2018 | Texans | 0 | 0 | 0 | 0 | 0 | 0 | 0.0 | 0.0 | 0 | 0 | 0 | 0 | 0 | 0 | 0 | 0 | 0 | 0 | 0 | 0 | 0 | 0 | 0 | 0 | 0 | |
| 2019 | 118 Texans 1 119 Texans 2 | | | | 3 | 1 | 0 | 0 | 0.0 | 0.0 | 0 | 0 | 0 | 0 | 0 | 0 | 0 | 0 | 0 | 0 | 0 | 0 | 0 | 0 | 0 | 0 | 0 |
| NFL TO | TALS | 3 | 2 | 4 | 3 | 1 | 0 | 0 | 0.0 | 0.0 | 0 | 0 | 0 | 0 | 0 | 0 | 0 | 0 | 0 | 0 | 0 | 0 | 0 | 0 | 0 | 0 | 0 |

ANGELO BLACKSON'S SINGLE-GAME HIGHS: DEFENSIVE

Fumble Recoveries

Interception Return Yards

Tackles For Loss

Interceptions

Safeties

1 at New York Jets, Dec 15, 2018

2 vs. New York Giants, Jan 02, 2022

1 vs. Cincinnati Bengals, Sep 19, 2021

6 vs. Cincinnati Bengals, Sep 19, 2021

1 vs. New York Giants, Jan 02, 2022

Total Tackles 5 at New York Giants, Oct 02, 2022

...3 more at 5.

Solo Tackles 3 vs. New York Giants, Jan 02, 2022

...5 more at 3.

Sacks 1.0 at Minnesota Vikings, Jan 09, 2022

...6 more at 1.0.

Passes Defensed 1 vs. Houston Texans, Sep 25, 2022

...7 more at 1.

Forced Fumbles 1 at Tampa Bay Buccaneers, Sep 13, 2015

ANGELO BLACKSON'S SINGLE-GAME HIGHS - POSTSEASON: DEFENSIVE

Total Tackles 3 vs. Buffalo Bills, Jan 04, 2020 **Solo Tackles** 2 vs. Buffalo Bills, Jan 04, 2020

ANGELO BLACKSON'S 2022 GXG REGULAR-SEASON STATISTICS (BEARS)

| | | TACKLES INTERCEPTIONS FUMBLES ST MISC | | | | | | | | | | | | | | | | | | | | | | | | | | |
|---------|-------------|---------------------------------------|----|----|----|-----|-----|-----|-----|-----|----|-------|-------------|-------|----|----|----|----|-----|----|---|---|----|----|---|---|------|-------|
| DATE | OPPONENT | P/S | TK | S | Α | SK | YDS | TFL | YDS | QBH | NO | YDS | LG | TD | PD | FF | FR | TD | YDS | TK | S | Α | FF | FR | S | Α | W/L | SCORE |
| 09/11 | 49ers | S | 0 | 0 | 0 | 0.0 | 0.0 | 0 | 0 | 0 | 0 | 0 | 0 | 0 | 0 | 0 | 0 | 0 | 0 | 0 | 0 | 0 | 0 | 0 | 0 | 0 | W | 19-10 |
| 09/18 | at Packers | S | 2 | 1 | 1 | 0.0 | 0.0 | 1 | 2 | 0 | 0 | 0 | 0 | 0 | 0 | 0 | 0 | 0 | 0 | 0 | 0 | 0 | 0 | 0 | 0 | 0 | L | 10-27 |
| 09/25 | Texans | S | 2 | 1 | 1 | 0.0 | 0.0 | 0 | 0 | 0 | 0 | 0 | 0 | 0 | 1 | 0 | 0 | 0 | 0 | 0 | 0 | 0 | 0 | 0 | 0 | 0 | W | 23-20 |
| 10/02 | at Giants | Р | 5 | 2 | 3 | 0.0 | 0.0 | 0 | 0 | 0 | 0 | 0 | 0 | 0 | 0 | 0 | 0 | 0 | 0 | 0 | 0 | 0 | 0 | 0 | 0 | 0 | L | 12-20 |
| 10/09 | at Vikings | Р | 1 | 0 | 1 | 0.0 | 0.0 | 0 | 0 | 0 | 0 | 0 | 0 | 0 | 0 | 0 | 0 | 0 | 0 | 0 | 0 | 0 | 0 | 0 | 0 | 0 | L | 22-29 |
| 10/13 | Commanders | Р | 1 | 1 | 0 | 0.0 | 0.0 | 0 | 0 | 0 | 0 | 0 | 0 | 0 | 0 | 0 | 0 | 0 | 0 | 0 | 0 | 0 | 0 | 0 | 0 | 0 | L | 7-12 |
| 10/24 | at Patriots | Р | 1 | 1 | 0 | 0.0 | 0.0 | 0 | 0 | 0 | 0 | 0 | 0 | 0 | 0 | 0 | 0 | 0 | 0 | 0 | 0 | 0 | 0 | 0 | 0 | 0 | W | 33-14 |
| 10/30 | at Cowboys | Р | 2 | 0 | 2 | 0.0 | 0.0 | 0 | 0 | 0 | 0 | 0 | 0 | 0 | 0 | 0 | 0 | 0 | 0 | 0 | 0 | 0 | 0 | 0 | 0 | 0 | L | 29-49 |
| 11/06 | Dolphins | Р | 1 | 1 | 0 | 0.0 | 0.0 | 0 | 0 | 1 | 0 | 0 | 0 | 0 | 0 | 0 | 0 | 0 | 0 | 0 | 0 | 0 | 0 | 0 | 0 | 0 | L | 32-35 |
| 11/13 | Lions | Р | 2 | 1 | 1 | 0.0 | 0.0 | 0 | 0 | 0 | 0 | 0 | 0 | 0 | 0 | 0 | 0 | 0 | 0 | 0 | 0 | 0 | 0 | 0 | 0 | 0 | L | 30-31 |
| 11/20 | at Falcons | Р | 0 | 0 | 0 | 0.0 | 0.0 | 0 | 0 | 0 | 0 | 0 | 0 | 0 | 0 | 0 | 0 | 0 | 0 | 0 | 0 | 0 | 0 | 0 | 0 | 0 | L | 24-27 |
| 11/27 | at Jets | Р | 1 | 0 | 1 | 0.0 | 0.0 | 0 | 0 | 0 | 0 | 0 | 0 | 0 | 0 | 0 | 0 | 0 | 0 | 0 | 0 | 0 | 0 | 0 | 0 | 0 | L | 10-31 |
| 12/04 | Packers | Р | 0 | 0 | 0 | 0.0 | 0.0 | 0 | 0 | 0 | 0 | 0 | 0 | 0 | 0 | 0 | 0 | 0 | 0 | 0 | 0 | 0 | 0 | 0 | 0 | 0 | L | 19-28 |
| 12/18 | Eagles | Р | 1 | 0 | 1 | 0.0 | 0.0 | 0 | 0 | 0 | 0 | 0 | 0 | 0 | 0 | 0 | 0 | 0 | 0 | 0 | 0 | 0 | 0 | 0 | 0 | 0 | L | 20-25 |
| 12/24 | Bills | | | | | | | | | | | IN | ACT | IVE | | | | | | | | | | | | | L | 13-35 |
| 01/01 | at Lions | S | 3 | 2 | 1 | 0.0 | 0.0 | 0 | 0 | 0 | 0 | 0 | 0 | 0 | 0 | 0 | 0 | 0 | 0 | 0 | 0 | 0 | 0 | 0 | 0 | 0 | L | 10-41 |
| 01/08 | Vikings | | | | | | | | | | (| NI NC | ACTI | VE LI | ST | | | | | | | | | , | | | L | 13-29 |
| 2022 TO | TALS | 15-4 | 22 | 10 | 12 | 0.0 | 0.0 | 1 | 2 | 1 | 0 | 0 | 0 | 0 | 1 | 0 | 0 | 0 | 0 | 0 | 0 | 0 | 0 | 0 | 0 | 0 | 3-14 | |

128

— KEY TRANSACTIONS —

- Activated off the Physically Unable to Perform (PUP) list to the active roster on 11/1/22
- Designated for return from the Physically Unable to Perform (PUP) list on 10/12/22
- Placed on Physically Unable to Perform (PUP) on 8/26/22
- Re-signed (four-year deal) with the Ravens on 3/16/21
- Tyus Bowser was selected by the Ravens in the second round (47th overall) of the 2017 NFL Draft

— HONORS —

Pepsi Rookie of the Week (Week 2, 2017)

— CAREER HIGHLIGHTS —

- In 2021, Bowser set new single-season career highs in tackles (56), TFL (8), sacks (7), QBHs (15) and FFs (2) for the NFL's No. 1 run defense (84.5 ypg)
- Posted a 33-yard FR-TD the first TD of his career in the 49-13 win at Cin. (11/10/19)
- Registered his first-career INT (returned for 27 yards) and tallied 1 sack vs. Cle. (9/17/17)

— PERSONAL —

- Played shooting guard on the Houston basketball team during the 2013-14 and 2014-15 seasons
- Said that his basketball background has helped with his ability to play coverage linebacker
- Graduated with a degree in retailing & consumer science

2022: (BALTIMORE RAVENS – 9/4, 1/0)

- Played in nine games (four starts), tallying 13 tackles, 2 sacks, 1 FF and 2 PD after being activated from PUP on 11/1/22...Helped Baltimore's defense rank in the Top 5 in four categories: No. 3 in points allowed per game (18.5), No. 3 in defensive red zone TD% (46.4), No. 3 in rushing yards per game (92.1) and No. 4 in third-down efficiency (34.9%)
- Recorded 3 tackles, 1 sack (-9 yards) and 3 QBHs at Cin. in the Wild Card Playoff (1/15), helping hold the Bengals to 234 total yards
- Tallied a fourth-quarter sack (-5 yards), helping force a
 Pittsburgh FGA that was blocked by Calais Campbell in the
 16-14 win at Pit. (12/11)...Baltimore's defense held
 Pittsburgh to 65 rushing yards (3.3 avg.), while adding 3 INTs
 to tie a season high (Week 3 New England)
- Registered 1 tackle and 1 third-down PD in the 10-9 win vs. Den. (12/4)...Baltimore's defense limited Denver to 272 total yards and 2-of-12 (16.7%) on third down, also conceding zero trips inside the red zone for the first time this season

- Notched 3 tackles (2 solo), including his first sack and FF (recovered by CB Marcus Peters) of the season on a third-quarter strip-sack that led to Baltimore's initial TD at Jax. (11/27)...Baltimore limited Jacksonville to 38 rushing yards on 20 carries, marking its fourth-consecutive game holding opponents under 50 rushing yards
- Made his season debut in the 27-13 win at NO (11/7) after missing the first eight games of the season recovering from a torn Achilles he suffered in the 2021 season finale...Saw action on 34 defensive snaps, posting 1 QBH...Baltimore's defense limited New Orleans — which entered the contest averaging 141.3 rushing yards per game — to 48 yards rushing on 15 attempts (3.2 avg.)

2021: (BALTIMORE RAVENS – 17/17)

- Started all 17 games, tallying career highs in tackles (56), TFL (8), sacks (7), QBHs (15) and FFs (2) for the NFL's No. 1 run defense (84.5 ypg)
- Recorded 6 tackles, including 2 TFL, before leaving the game late in the fourth quarter with an Achilles injury vs. Pit. (1/9/22)...Produced the second multi-TFL game of his career (2 at Den. 10/3/21)
- Recorded 2 tackles, 1 sack, 1 QBH and 1 FF vs. LAR (1/2)...His FF came on a strip-sack of QB Matthew Stafford and was recovered by OLB Justin Houston
- Posted 3 tackles and 1 PD vs. Cle. (12/12), as Baltimore's defense held the Browns to 0 points and just 95 yards in the second half
- Tallied 4 tackles, 1 sack, 3 QBHs and 1 PD in the 16-10 win vs. Cle. (11/28), as Baltimore limited the Browns to a seasonlow 40 rushing yards...Recorded a sack in his secondconsecutive game and set a new single-season career-high mark in sacks (5.5)
- Recorded 5 tackles, 2 sacks, including a game-sealing takedown of QB Andy Dalton as time expired, 1 TFL, 2 QBHs, 1PD and 1 FF in the 16-13 win vs. Chi. (11/21)...It was his third-career multi-sack performance and marked the first game of his career in which he's notched multiple sacks and a FF
- Notched 5 tackles, 1 TFL, 1 QBH and 1 PD in the 34-31 OT win vs. Min. (11/7)...In the second half/OT, Baltimore held the Vikings to 114 total yards and 1-of-6 (16.7%) on third down
- Registered a career-high 6 tackles in the 31-25 win vs. Ind. (10/11), as Baltimore limited Indianapolis to 1-of-4 (25%) in the red zone
- Posted 3 tackles, 2 sacks, 2 TFL and 2 QBH in the 23-7 win at Den. (10/3), as Baltimore's defense pitched a second-half shutout and limited the Broncos to a season-low 256 total yards

 Registered 4 tackles on defense, while adding 1 ST tackle in the 36-35 win vs. KC (9/19)...Baltimore limited Kansas City to 1-of-6 (16.7%) on third down

2020: (BALTIMORE RAVENS – 16/2, 2/0)

- Produced career highs with 34 tackles, 4 TFL, 14 QBHs, 3 INTs and 5 PD, while adding 2 sacks for the NFL's No. 2 scoring defense (18.9 ppg) and No. 2 third-down defense (34.0%)
- Recorded 2 tackles on defense and added 1 special teams stop in the 20-13 Wild Card Playoff win at Ten. (1/10/21)...Baltimore limited Tennessee to 4-of-12 (33%) on third down and held Derrick Henry to 40 rushing yards on 18 carries (2.2 ypc)
- Registered 3 solo tackles, 1 TFL and 1 QBH in the 38-3 win at Cin. (1/3/21), helping limit the Bengals' passing attack to 48 yards, marking the fewest net passing yards allowed in Ravens single-game franchise history...The defense held starting QB Brandon Allen to a passer rating of 0.0, marking the third time in franchise history that feat has been accomplished (Nathan Peterman 9/9/18; Eli Manning 12/12/04)...Baltimore registered its fifth-consecutive victory to earn the franchise's third-straight playoff berth
- Notched 3 tackles (1 solo) and his third INT of the season notching three in four games in the 47-42 win at Cle. (12/14)...Returned the pick 17 yards to the Cleveland 1-yard line, allowing RB J.K. Dobbins to jolt into the end zone on the next play
- Registered 3 tackles, a career-high 3 QBHs and a red zone INT at Pit. (12/2)...It marked his second-consecutive game with a takeaway...Also helped stop Pittsburgh short of the end zone on 3-of-4 goal-to-go possessions
- Made 2 tackles and secured his second-career INT, returning it 25 yards to the Titans' 22-yard line, vs. Ten. (11/22)...His takeaway led to a 30-yard FG by K Justin Tucker, giving Baltimore its first points of the game
- Tallied 4 tackles (2 solo) and 1 QBH in the 27-3 win vs. Cin (10/11)...The Ravens finished with 15 QBHs
- Produced 1 sack for the second-consecutive game, marking his first career back-to-back performance with a sack, in the 33-16 win at Hou. (9/20)...Also helped limit the Texans' offense to 5-of-14 (36%) on third down, en route to Baltimore's 14th-consecutive regular season victory
- Collected a fourth-down sack (-14 yards), 2 solo tackles, 1 QB hit and 1 PD in the season-opening victory vs. Cle. (9/13)...Baltimore's defense limited Cleveland to 0-for-3 on fourth down and 3-of-12 (25%) on third down

2019: (BALTIMORE RAVENS – 16/0, 1/0)

Totaled 20 tackles, 5 sacks (-35 yards), 2 PD, 1 FF and 1 FR-TD in 2019, helping Baltimore's defense rank No. 3 in points (17.6) and No. 4 in yards (300.6) allowed per game...The Ravens' 6 defensive TDs tied (TB) for No. 1 in the NFL

- Posted a strip-sack (-11 yards) of QB Sam Darnold, whose fumble was recovered by DE Jihad Ward and led to WR Marquise Brown's 24-yard TD on the ensuing possession, in the 42-21 win vs. NYJ (12/12)
- Totaled 3 tackles, including a career-high 2 sacks (-10 yards), helping limit the Texans to 232 total yards in the 41-7 victory vs. Hou. (11/17)
- Picked up a QB Ryan Finley fumble forced by FB/DL Pat Ricard and ran to the end zone for a 33-yard score – the first TD of his career – in the 49-13 win at Cin. (11/10)
- Recorded a career-high 3 tackles in the victory at Sea. (10/20)
- Registered his second sack (-9 yards) of the season for a defense that held the Bengals to 250 yards in the 23-17 victory vs. Cin. (10/13)
- Part of a defense that allowed just 269 total yards in the 26-23 OT victory at Pit. (10/6)
- Sacked QB Baker Mayfield (-5 yards) vs. Cle. (9/29)
- Part of a defense that limited the Cardinals to 20 rushing yards and 2-of-11 (18%) on third down vs. Ari. (9/15)
- Recorded 1 tackle and 1 QBH for a defense that allowed just 200 yards of offense in the Week 1 victory at Mia. (9/8)

2018: (BALTIMORE RAVENS – 15/0, 1/0)

- Produced 6 special teams tackles, also tallying 5 tackles from scrimmage and a half-sack for the league's No. 1 overall (292.9 ypg) and No. 2 scoring (17.9 ppg) defense
- Registered a half-sack (-2 yards), helping the Ravens hold the Bengals to 255 total yards – including 48 rushing – in the 24-21 win vs. Cin. (11/18)
- Recorded 1 tackle and a TFL for a defense that registered 6 sacks, 2 INTs and limited the Bills to just 153 yards of offense in the 47-3 season-opening win vs. Buf. (9/9)

2017: (BALTIMORE RAVENS – 16/0)

- Totaled 9 tackles (7 solo), 3 sacks (-13 yards), 1 INT (returned 27 yards) and 3 PD for a unit that led the league in both takeaways (34) and INTs (22)...Saw action in all 16 games as a rookie
- Recorded the third QB drop of his career, sacking Ben Roethlisberger (-6 yards) at Pit. (12/10)
- Recorded 1 sack (-5 yards) for a defense that posted a shutout and allowed a season-low 196 yards in a 40-0 win vs. Mia. (10/26)
- Registered his first-career INT (returned for 27 yards) and registered 1 sack vs. Cle. (9/17)...lt marked the 17th time in Ravens history that a defender posted at least 1 sack and 1 INT in a game...Additionally, Bowser and S Dawan Landry (12/24/06 vs. Pit.) are the only Ravens rookies to accomplish the feat...Earned Pepsi Rookie of the Week honors
- Posted his first-career tackle for a defense that forced 5 turnovers (4 INTs and 1 FR) and posted the 11th shutout in team history in the 20-0, season-opening win at Cin. (9/10)

— COLLEGE —

- Played in 48 games (23 starts) during his four-year career at Houston, recording 136 tackles (70 solo), 21.5 sacks (-144 yards), 27.5 TFL, 2 INTs, 8 PD, 3 FFs and 2 FRs
- Finished his career ranked seventh on the Houston's all-time sacks list (21.5 sacks)
- Recorded the second-most TFL (12) and tied for the most sacks (8.5) despite missing five games as a senior in 2016...Was named second-team American Athletic Conference and second-team All-AAC by *Phil Steele* his senior year

- HIGH SCHOOL -

 Prepped at John Tyler (Tyler, TX) HS, where he was named the 16-4A District Defensive MVP, ETSN 4A co-Defensive Player of the Year and AP Class 4A first-team All-State for his senior campaign that included 59 tackles and 24 sacks

— BOWSER'S COMMUNITY IMPACT —

- Participated in the Baltimore Ravens' annual organization-wide volunteer day to build a state-of-the-art playground and provide significant upgrades at Morrell Park Elementary/Middle School and Recreation Center in Baltimore City (2023)...The construction and renovation project marks a \$200,000 community investment fully funded by the Ravens Foundation, Inc., in partnership with KABOOM!, Heart of America, Baltimore City Public Schools and Baltimore City Recreation and Park
- Provided 400 students at Franklin Square Elementary School in Baltimore City Space Learning Lunchboxes (2022)
- Participated in Ravens annual Holiday Helpers event at Target to shop for holiday gifts with Baltimore youth in need (2022)
- Distributed coats and cold-weather gear to individuals at the Helping Up Mission addiction and homeless shelter (2022)
- Joined Jameel McClain's 53 Families Thanksgiving event to serve a warm meal to families in need during the holiday (2017-18, 2022)
- Joined teammates to distribute Thanksgiving turkeys and sides to community members in Baltimore (2021-22)
- Joined the Ravens' bookmobile to distribute books to students at The Mount Royal School in Baltimore City (2022)
- Joined teammates to sign autographs and play games during the Ravens' A Purple Evening (2019 and 2022)
- Participated in the Baltimore Ravens' annual organization-wide volunteer day to establish new educational spaces at Baltimore
 City's Franklin Square Elementary/Middle School (2022)...Fully funded by the Ravens Foundation, Inc., the \$200,000
 investment project featured multiple renovations with the goal to provide inspiring and engaging learning spaces in Baltimore
 City...The event was coordinated in partnership with Heart of America, a national nonprofit focused on educational equity
 through space transformation and resource distribution
- Annually hosts his Tyus Bowser Football Camp each June in Tyler, Texas
- Spoke to students of Boys to Men leadership program (2022)
- Participated in virtual programming for the Ravens' annual Beach Bash fan convention (2020)
- Joined teammates to converse and play games (virtually) during the Ravens' A Purple Evening, the team's annual event dedicated to female fans (2020)
- Participated as a celebrity bowler in Anthony Levine Sr.'s Celebrity Bowling Night to benefit his 4every1 Foundation (2019)
- Participated in the organization-wide day of service, Caw to Action a celebration of the NFL's Huddle for 100 initiative (2019)
- Participated in Anthony Levine Sr.'s 10th Annual Home Run Derby & Softball Game with Ravens teammates (2019)
- Assisted with director of player engagement Jameel McClain's 53 Families Foundation Football & Fitness Clinic (2019)
- Participated in the Ravens' Signature Project with M&T Bank to renovate the facility and visit with children at the Webster Kendrick Boys & Girls Club in Baltimore (2019)
- Participated in the team's KaBoom! playground build in the Douglass Homes neighborhood alongside teammates, Ravens staff and volunteers (2018)...Also joined in refurbishing a Boys & Girls Club in Northwest Baltimore (2019)
- Has twice (2018-19) attended the Ravens' annual Beach Bash fan convention in Ocean City. MD
- Joined the 2017 rookie class at the Helping Up Mission addiction and homeless shelter in Baltimore City, visiting with and serving dinner to members of the community
- Participated in the Ravens' "Sip' N Paint" event for breast cancer survivors and those still undergoing treatment (2017)
- Joined teammates as a celebrity shopper during former teammate Benjamin Watson's Big BENefit Holiday Shopping Event (2017)

| | | | T | YUS I | BOV | VSEI | 7'S N | IFL R | EGUL, | AR SEA | ASON | DEF | ENSI | /E S | TAT | ISTI | CS | | | | | | | | | | |
|--------|--------|----|----|-------|-----|------|-------|-------|-------|--------|------|-----|-------|------|------|------|----|-----|------|-----|----|----|----|----|----|-----|----|
| | | | | | | | T/ | ACKLE | S | | | II | NTERC | EPT | IONS | | | FUM | BLES | ; | | , | ST | | | MIS | 3C |
| DATE | TEAM | GP | GS | TK | S | Α | TFL | YDS | SK | YDS | QBH | NO | YDS | LG | TD | PD | FF | FR | TD | YDS | TK | S | Α | FF | FR | S | Α |
| 2017 | Ravens | 16 | 0 | 9 | 7 | 2 | 3 | 13 | 3.0 | 13.0 | 4 | 1 | 27 | 27 | 0 | 3 | 0 | 0 | 0 | 0 | 2 | 2 | 0 | 0 | 0 | 0 | 0 |
| 2018 | Ravens | 15 | 0 | 5 | 2 | 3 | 1 | 25 | 0.5 | 2.0 | 1 | 0 | 0 | 0 | 0 | 0 | 0 | 0 | 0 | 0 | 6 | 4 | 2 | 0 | 0 | 0 | 0 |
| 2019 | Ravens | 16 | 0 | 20 | 16 | 4 | 3 | 24 | 5.0 | 35.0 | 10 | 0 | 0 | 0 | 0 | 2 | 1 | 1 | 1 | 33 | 4 | 4 | 0 | 0 | 0 | 0 | 0 |
| 2020 | Ravens | 16 | 2 | 34 | 17 | 17 | 4 | 26 | 2.0 | 23.0 | 14 | 3 | 53 | 25 | 0 | 5 | 0 | 0 | 0 | 0 | 0 | 0 | 0 | 0 | 0 | 0 | 0 |
| 2021 | Ravens | 17 | 17 | 56 | 31 | 25 | 8 | 46 | 7.0 | 56.0 | 15 | 0 | 0 | 0 | 0 | 4 | 2 | 0 | 0 | 0 | 3 | 2 | 1 | 0 | 0 | 0 | 0 |
| 2022 | Ravens | 9 | 4 | 13 | 8 | 5 | 3 | 8 | 2.0 | 8.0 | 4 | 0 | 0 | 0 | 0 | 2 | 1 | 0 | 0 | 0 | 0 | 0 | 0 | 0 | 0 | 0 | 0 |
| NFL TO | TALS | 89 | 23 | 137 | 81 | 56 | 22 | 142 | 19.5 | 137.0 | 48 | 4 | 80 | 27 | 0 | 16 | 4 | 1 | 1 | 33 | 15 | 12 | 3 | 0 | 0 | 0 | 0 |

| | | | | TYL | IS E | 30V | NSER | 'S NF | L PO | ISTSE | ASON | DEF | ENSI | VE S | TAT | ISTIL | :S | | | | | | | | | | |
|--------|--------|----|----|-----|------|-----|------|-------|------|-------|------|-----|-------|------|-----|-------|----|-----|------|-----|----|---|----|----|----|-----|---|
| | | | | | | | T/ | CKLES | S | | | ı | NTERC | EPTI | ONS | | | FUM | BLES | ; | | | ST | | | MIS | C |
| DATE | TEAM | GP | GS | TK | S | Α | TFL | YDS | SK | YDS | QBH | NO | YDS | LG | TD | PD | FF | FR | TD | YDS | TK | S | Α | FF | FR | S | Α |
| 2018 | Ravens | 1 | 0 | 0 | 0 | 0 | 0 | 0 | 0.0 | 0.0 | 1 | 0 | 0 | 0 | 0 | 0 | 0 | 0 | 0 | 0 | 0 | 0 | 0 | 0 | 0 | 0 | 0 |
| 2019 | Ravens | 1 | 0 | 0 | 0 | 0 | 0 | 0 | 0.0 | 0.0 | 0 | 0 | 0 | 0 | 0 | 1 | 0 | 0 | 0 | 0 | 0 | 0 | 0 | 0 | 0 | 0 | 0 |
| 2020 | Ravens | 2 | 0 | 3 | 2 | 1 | 1 | 2 | 0.0 | 0.0 | 0 | 0 | 0 | 0 | 0 | 1 | 0 | 0 | 0 | 0 | 1 | 1 | 0 | 0 | 0 | 0 | 0 |
| 2022 | Ravens | 1 | 0 | 3 | 2 | 1 | 1 | 9 | 1.0 | 9.0 | 3 | 0 | 0 | 0 | 0 | 0 | 0 | 0 | 0 | 0 | 0 | 0 | 0 | 0 | 0 | 0 | 0 |
| NFL TO | TALS | 5 | 0 | 6 | 4 | 2 | 2 | 11 | 1.0 | 9.0 | 4 | 0 | 0 | 0 | 0 | 2 | 0 | 0 | 0 | 0 | 1 | 1 | 0 | 0 | 0 | 0 | 0 |

TYUS BOWSER'S SINGLE-GAME HIGHS: DEFENSIVE

Total Tackles 6 vs. Pittsburgh Steelers, Jan 09, 2022

...2 more at 6.

Solo Tackles 5 vs. Pittsburgh Steelers, Jan 09, 2022 Sacks 2.0 at Chicago Bears, Nov 21, 2021

...2 more at 2.0.

Passes Defensed 1 vs. Atlanta Falcons, Dec 24, 2022

...15 more at 1.

Forced Fumbles 1 at Jacksonville Jaguars, Nov 27, 2022

...3 more at 1.

Fumble Recoveries 1 at Cincinnati Bengals, Nov 10, 2019 **Tackles For Loss** 2 vs. Pittsburgh Steelers, Jan 09, 2022

...1 more at 2.

Interceptions 1 at Cleveland Browns, Dec 14, 2020

...3 more at 1.

Interception Return Yards 27 vs. Cleveland Browns, Sep 17, 2017 **Special Teams Tackles** 1 at Miami Dolphins, Nov 11, 2021

...14 more at 1.

Longest Opponent's Fumble Return 33 at Cincinnati Bengals, Nov 10, 2019

TYUS BOWSER'S SINGLE-GAME HIGHS - POSTSEASON: DEFENSIVE

Total Tackles 3 at Cincinnati Bengals, Jan 15, 2023

Solo Tackles 2 at Cincinnati Bengals, Jan 15, 2023 Sacks

1.0 at Cincinnati Bengals, Jan 15, 2023

Passes Defensed 1 at Buffalo Bills, Jan 16, 2021

...1 more at 1.

Tackles For Loss 1 at Cincinnati Bengals, Jan 15, 2023

...1 more at 1.

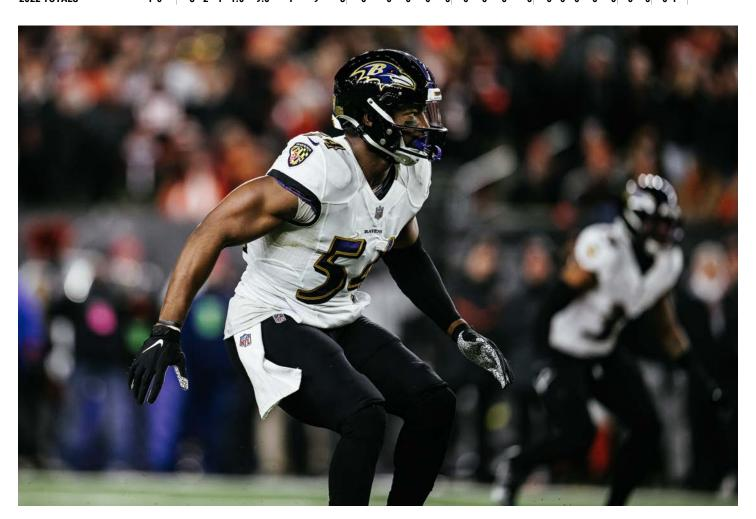
Special Teams Tackles 1 at Tennessee Titans, Jan 10, 2021

TYUS BOWSER'S 2022 GXG REGULAR-SEASON STATISTICS (RAVENS)

| | | | | • • | | | | | | J/10 / | | | | | | | | | _ | ., | , | | | | | | | | |
|---------|---------------|-----|----|-----|---|-----|-------|-----|-----|--------|---|-----|------|------|------|----|----|-----|------|-----|----|---|----|----|----|-----|---|------|-------|
| | | | | | | T. | ACKLE | S | | | | INT | ERCE | EPTI | ONS | | F | UME | BLES | | | | ST | | | MIS | C | | |
| DATE | OPPONENT | P/S | TK | S | Α | SK | YDS | TFL | YDS | QBH | N | 0 Y | DS | LG | TD | PD | FF | FR | TD | YDS | TK | S | Α | FF | FR | S | Α | W/L | SCORE |
| 09/11 | at Jets | | | | | | | | | | | | RESI | ERVE | D/Pl | JP | | | | | | | | | | | | W | 24-9 |
| 09/18 | Dolphins | | | | | | | | | | | | RESI | ERVE | D/Pl | JP | | | | | | | | | | | | L | 38-42 |
| 09/25 | at Patriots | | | | | | | | | | | | RESI | ERVE | D/Pl | JP | | | | | | | | | | | | W | 37-26 |
| 10/02 | Bills | | | | | | | | | | | | RESI | ERVE | D/Pl | JP | | | | | | | | | | | | L | 20-23 |
| 10/09 | Bengals | | | | | | | | | | | | RESI | ERVE | D/Pl | JP | | | | | | | | | | | | W | 19-17 |
| 10/16 | at Giants | | | | | | | | | | | | RESI | ERVE | D/Pl | JP | | | | | | | | | | | | L | 20-24 |
| 10/23 | Browns | | | | | | | | | | | | RESI | ERVE | D/Pl | JP | | | | | | | | | | | | W | 23-20 |
| 10/27 | at Buccaneers | | | | | | | | | | | | RESI | ERVE | D/Pl | JP | | | | | | | | | | | | W | 27-22 |
| 11/07 | at Saints | Р | 0 | 0 | 0 | 0.0 | 0.0 | 0 | 0 | 1 | | 0 | 0 | 0 | 0 | 0 | 0 | 0 | 0 | 0 | 0 | 0 | 0 | 0 | 0 | 0 | 0 | W | 27-13 |
| 11/20 | Panthers | Р | 2 | 1 | 1 | 0.0 | 0.0 | 0 | 0 | 0 | | 0 | 0 | 0 | 0 | 0 | 0 | 0 | 0 | 0 | 0 | 0 | 0 | 0 | 0 | 0 | 0 | W | 13-3 |
| 11/27 | at Jaguars | Р | 3 | 2 | 1 | 1.0 | 3.0 | 1 | 2 | 1 | | 0 | 0 | 0 | 0 | 0 | 1 | 0 | 0 | 0 | 0 | 0 | 0 | 0 | 0 | 0 | 0 | L | 27-28 |
| 12/04 | Broncos | S | 1 | 1 | 0 | 0.0 | 0.0 | 0 | 0 | 0 | | 0 | 0 | 0 | 0 | 1 | 0 | 0 | 0 | 0 | 0 | 0 | 0 | 0 | 0 | 0 | 0 | W | 10-9 |
| 12/11 | at Steelers | S | 2 | 2 | 0 | 1.0 | 5.0 | 1 | 5 | 1 | | 0 | 0 | 0 | 0 | 0 | 0 | 0 | 0 | 0 | 0 | 0 | 0 | 0 | 0 | 0 | 0 | W | 16-14 |
| 12/17 | at Browns | S | 2 | 1 | 1 | 0.0 | 0.0 | 1 | 1 | 0 | | 0 | 0 | 0 | 0 | 0 | 0 | 0 | 0 | 0 | 0 | 0 | 0 | 0 | 0 | 0 | 0 | L | 3-13 |
| 12/24 | Falcons | S | 3 | 1 | 2 | 0.0 | 0.0 | 0 | 0 | 0 | | 0 | 0 | 0 | 0 | 1 | 0 | 0 | 0 | 0 | 0 | 0 | 0 | 0 | 0 | 0 | 0 | W | 17-9 |
| 01/01 | Steelers | Р | 0 | 0 | 0 | 0.0 | 0.0 | 0 | 0 | 1 | | 0 | 0 | 0 | 0 | 0 | 0 | 0 | 0 | 0 | 0 | 0 | 0 | 0 | 0 | 0 | 0 | L | 13-16 |
| 01/08 | at Bengals | Р | 0 | 0 | 0 | 0.0 | 0.0 | 0 | 0 | 0 | | 0 | 0 | 0 | 0 | 0 | 0 | 0 | 0 | 0 | 0 | 0 | 0 | 0 | 0 | 0 | 0 | L | 16-27 |
| 2022 TO | TALS | 9-4 | 13 | 8 | 5 | 2.0 | 8.0 | 3 | 8 | 4 | | 0 | 0 | 0 | 0 | 2 | 1 | 0 | 0 | 0 | 0 | 0 | 0 | 0 | 0 | 0 | 0 | 10-7 | |

TYUS BOWSER'S 2022 GXG POSTSEASON STATISTICS (RAVENS)

| | | | | | | Т | ACKL | ES | | | II. | NTERC | EPT | ONS | | | FUM | BLES | 3 | | | ST | | | MIS | C | | |
|---------|------------|-----|----|---|---|-----|------|-----|-----|-----|-----|-------|-----|-----|----|----|-----|------|-----|----|---|----|----|----|-----|---|-----|-------|
| DATE | OPPONENT | P/S | TK | S | Α | SK | YDS | TFL | YDS | QBH | NO | YDS | LG | TD | PD | FF | FR | TD | YDS | TK | S | Α | FF | FR | S | Α | W/L | SCORE |
| 01/15 | at Bengals | Р | 3 | 2 | 1 | 1.0 | 9.0 | 1 | 9 | 3 | 0 | 0 | 0 | 0 | 0 | 0 | 0 | 0 | 0 | 0 | 0 | 0 | 0 | 0 | 0 | 0 | L | 17-24 |
| 2022 TO | ZΙΔΤ | 1-0 | 3 | 2 | 1 | 1 0 | 9 0 | 1 | 9 | 3 | n | n | n | n | n | Λ | n | n | n | n | n | U | Λ | n | Λ | n | 0-1 | |



TRANSACTIONS: Shemar Bridges signed a Reserve/Future contract with Baltimore on 1/16/23...Re-signed to the practice squad on 11/30/22...Waived (injured) by Baltimore and reverted to Injured Reserve on 8/31/22...Signed with the Ravens as an undrafted rookie free agent on 5/6/22.

PRO: 2022 (BALTIMORE – 0/0, 0/0) Re-signed to Baltimore's practice squad on 11/30 after being waived injured on 8/31...Joined the Ravens' practice squad prior to their Week 14 matchup vs. Den. (12/4), where he remained for the rest of the season.

COLLEGE: Appeared in 16 career games at Fort Valley State, recording 98 receptions for 1,358 yards and 7 TDs...Recorded five 100-yard receiving games...Appeared in four games in 2021, recording 28 receptions for 292 yards and 1 TD, later earning an invitation to play in the 2022 HBCU Legacy Bowl in New Orleans...Played in two games in 2020, recording 13 receptions for 301 yards and 2 TDs...In 2019, appeared in 10 games and posted 51 receptions for 765 yards and 4 TDs...Earned second-team All-Southern Intercollegiate Athletic Conference honors...Saw action in two games in 2018...In 2017, played in four games and recorded 1 reception for 9 yards...Redshirted his true freshman season at Tusculum University in 2016...Graduated from FVSU in December 2021 with a degree in liberal arts.

HIGH SCHOOL/PERSONAL: Prepped at Potter's House Christian Academy (Jacksonville, FL) where he tallied 36 receptions for 449 yards (18.7 avg.) and 5 TDs as a junior...Helped lead his team to 2015 NACA championship...Majored in sport management with a minor in business at Tusculum before transferring to Fort Valley State...Nickname is "Show," which is short for "Showtime"...Stepfather is Damian Swain, who played WR for the Ravens during their 2001 training camp...First name is pronounced: sha-MARR.



— BRIDGES' COMMUNITY IMPACT —

- Joined teammates to decorate cookies and interact with the families at the Ronald McDonald House of Maryland (2022)
- Interacted with more than 100 high school female athletes at the Ravens first annual Girls Flag Football Clinic
- Participated in the Baltimore Ravens' annual organization-wide volunteer day to establish new educational spaces at Baltimore
 City's Franklin Square Elementary/Middle School (2022)...Fully funded by the Ravens Foundation, Inc., the \$200,000
 investment project featured multiple renovations with the goal to provide inspiring and engaging learning spaces in Baltimore
 City...The event was coordinated in partnership with Heart of America, a national nonprofit focused on educational equity
 through space transformation and resource distribution
- Assisted with director of player engagement Jameel McClain's 53 Families Foundation Football & Fitness Clinic (2022)

| | | : | SHEMAR | BRIDGES' I | NFL REGUL | AR SEASON | I RUSHING | S/RECEIVI | NG STATIS | TICS | | | |
|--------|--------|----|--------|------------|------------|-----------|-----------|-----------|-----------|------------|-------|----|----|
| | | | | | REC | EIVING | | | | RU: | SHING | | |
| DATE | TEAM | GP | GS | NO. | YDS. | AVG. | LG | TD | NO. | YDS. | AVG. | LG | TD |
| 2022 | Ravens | 0 | 0 | 0 | 0 | 0.0 | 0 | 0 | 0 | 0 | 0.0 | 0 | 0 |
| NFL TO | TALS | 0 | 0 | 0 | 0 | 0.0 | 0 | 0 | 0 | 0 | 0.0 | 0 | 0 |
| | | | SHEMA | R BRIDGES | S' NFL POS | TSEASON R | USHING/R | ECEIVING | STATISTI | C S | | | |
| | | | | | REC | EIVING | | | | RU | SHING | | |
| DATE | TEAM | GP | GS | NO. | YDS. | AVG. | LG | TD | NO. | YDS. | AVG. | LG | TD |
| 2022 | Ravens | 0 | 0 | 0 | 0 | 0.0 | 0 | 0 | 0 | 0 | 0.0 | 0 | 0 |
| NFL TO | TALS | 0 | 0 | 0 | 0 | 0.0 | 0 | 0 | 0 | 0 | 0.0 | 0 | 0 |

85 SHEMAR BRIDGES

SHEMAR BRIDGES' 2022 GXG REGULAR-SEASON STATISTICS (RAVENS)

RECEIVING RUSHING DATE OPPONENT AVG. TD W/L SCORE LG 09/11 NOT ON ROSTER at Jets W 24-9 09/18 Dolphins NOT ON ROSTER 38-42 L 09/25 at Patriots NOT ON ROSTER W 37-26 NOT ON ROSTER 10/02 Bills L 20-23 NOT ON ROSTER W 19-17 10/09 Bengals 10/16 at Giants NOT ON ROSTER L 20-24 NOT ON ROSTER 10/23 Browns W 23-20 10/27 at Buccaneers NOT ON ROSTER W 27-22 NOT ON ROSTER 11/07 at Saints W 27-13 11/20 **Panthers** NOT ON ROSTER W 13-3 11/27 at Jaguars NOT ON ROSTER L 27-28 PRACTICE SQUAD 12/04 **Broncos** W 10-9 16-14 12/11 at Steelers PRACTICE SQUAD W 12/17 at Browns PRACTICE SQUAD L 3-13 **Falcons** PRACTICE SQUAD W 17-9 12/24 PRACTICE SQUAD 01/01 Steelers L 13-16 01/08 at Bengals PRACTICE SQUAD 16-27 **2022 TOTALS** 0-0 0.0 0 0.0 0 0 10-7

SHEMAR BRIDGES' 2022 GXG POSTSEASON STATISTICS (RAVENS)

| | | | | REC | EIVING | | | | RU | SHING | | | | |
|---------|------------|-----|-----|------|--------|----|-----------|------|------|-------|----|----|-----|-------|
| DATE | OPPONENT | P/S | NO. | YDS. | AVG. | LG | TD | NO. | YDS. | AVG. | LG | TD | W/L | SCORE |
| 01/15 | at Bengals | | | | | PI | RACTICE S | QUAD | | | | | L | 17-24 |
| 2022 TO | OTALS. | 0-0 | 0 | 0 | 0.0 | 0 | 0 | 0 | 0 | 0.0 | 0 | 0 | 0-1 | |



TRANSACTIONS: Anthony Brown signed from Baltimore's practice squad to the 53-man roster on 12/31/22...Activated from the practice squad (standard elevation) on 12/11/22 (at Pit.), 12/17/22 (at Cle.) and 12/24/22 (vs. Atl.)...Waived by Baltimore on 8/30/22 and signed to the team's practice squad on 8/31/22...Signed with the Ravens as an undrafted rookie free agent on 5/6/22.

PRO: 2022 (BALTIMORE – 2/1, 0/0) Filled in for QBs Lamar Jackson and Tyle Huntley, seeing action in two games and making his first-career start in a Week 18 matchup at Cin. (1/8/23)...Completed 22-of-49 passes (44.9%) for 302 yards and 2 INTs on the season...His 286 passing yards at Cin. (1/8/23) marked the most in the first start of a career by QB in Ravens history...Earned three call-ups (Weeks 14-16) from the practice squad prior to his elevation to the 53-man roster on 12/31...Completed 19-of-44 passes for 286 yards and 2 INTs in his first-career start at Cin. (1/8/23)...His 286 passing yards are the most in the first start of a career by a QB in franchise history, while also standing as the third-highest single-game total by a Ravens rookie (Kyle Boller, 10/19/03 at Cin. – 302 & Joe Flacco, 12/28/08 vs. Jax. – 297)...Made his NFL debut, replacing an injured Tyler Huntley (concussion) in the third quarter to close out Baltimore's 16-14 victory at Pit. (12/11)...Completed 3-of-5 passes for 16 yards.

COLLEGE: Saw action in 44 games (42 starts) over his five-year collegiate career, which included two years (2020-21) at Oregon and three years (2017-19) at Boston College... Completed 638-of-1,093 passes for 7,891 yards, 60 TDs and 27 INTs, while adding 287 carries for 1,121 rushing yards and 15 TDs...Started all 14 games for Oregon in 2021, leading the Ducks to a 10-win season and appearances in the Pac-12 Championship Game and Valero Alamo Bowl...Posted career highs across the board, completing 250-of-390 passes (64.1%) for 2,989 yards and 18 TDs, while adding 151 carries for 658 yards and 9 TDs...Led the Pac-12 with 3,647 yards of total offense, while his 9 rushing TDs tied for first among Pac-12 QBs, and his 658 rushing yards ranked second among the group... Earned several honors, including being named a Johnny Unitas Golden Arm Award finalist and Davey O'Brien National Quarterback Award semifinalist...Was also named Pac-12 Player of the Week following a performance vs. Oregon State in which he completed 23-of-28 passes (82.1%) for 275 yards and 2 TDs, while also rushing for 83 yards and 1 TD...Appeared in Oregon's final two games of the pandemic-shortened 2020 season, completing 15-of-23 passes for 164 yards and 2 TDs, while adding 40 rushing yards and 2 TDs...Helped the Ducks defeat USC to secure a second-straight Pac-12 title and saw extended action in the Fiesta Bowl against lowa State...Started the first six games of the 2019 season for Boston College before suffering a season-ending injury...Completed 81of-137 passes for 1,250 yards and 9 TDs, while adding 128 rushing yards and 2 TDs...With a 12-yard TD catch vs. Kansas, became one of four FBS players with a passing, rushing and receiving TD on the season... Started all 12 games for Boston College in 2018, completing 158-of-285 passes for 2,121 yards, 20 TDs and 9 INTs, while adding 85 rushing yards and 1 TD...Was named ACC Quarterback of the Week after leading the team to a win over Wake Forest and becoming the first B.C. QB to pass for 300 vards and 5 TDs without an INT since Doug Flutie (1984)...Also earned ACC Quarterback of the Week honors after completing 16-of-22 passes for 179 yards and 1 TD in a win over Louisville...With a 9-yard TD catch vs. Temple, became one of two FBS players with a passing, rushing and receiving TD on the season...In 2017, became the second B.C. freshman QB to start a season opener in school history...Started the first 10 games of the year before suffering a season-ending knee injury...Completed 134-of-258 passes for 1,367 yards, 11 TDs and 9 INTs, while adding 210 rushing yards and 1 TD...Had a breakout performance in the 41-10 victory at Virginia, completing 19-of-24 passes for 275 yards and 3 TDs, en route to being named ACC Rookie of the Week...With a 25-yard TD reception vs. Virginia Tech, became one of two FBS players with a passing, rushing and receiving TD on the season...Graduated with two bachelor's degrees: communications and applied physical & human development.

HIGH SCHOOL/PERSONAL: Prepped at St. John Vianney (Holmdel, NJ) HS, where he amassed a 21-2 record as a two-year starter and totaled 4,496 passing yards and 58 TD passes throughout his career...As a senior (2015), recorded 2,298 passing yards and 33 passing TDs, while adding 604 rushing yards and 9 TDs, leading the Lancers to a school-record 11 wins, back-to-back division titles for the first time in school history and the NJSIAA Non-Public Group III Championship for the first time in 33 years...Was named *NJ.com*'s Shore Conference Football Player of the Year, Shore Coaches' Class A Central Offensive Player of the Year and *Shore Sports Network's* Offensive Player of the Year...Also earned first-team All-Metro, All-State and All-Shore Conference honors...As a junior, completed 161-of-206 passes for a Shore Conference-leading 2,198 yards and 25 TDs, earning All-Shore honors...Was a semifinalist at Elite 11, a ΩB competition run by former Ravens Super Bowl-winning QB Trent Dilfer.

12 ANTHONY BROWN



— BROWN'S COMMUNITY IMPACT —

- Participated in Ravens annual Holiday Helpers event at Target to shop for gifts with Baltimore youth (2022)
- Joined Jameel McClain's 53 Families Thanksgiving event to serve a warm meal to families during the holiday season (2022)
- Helped socialize dogs and make dog toys with Warrior Canine Connection at the Under Armour Performance Center (2022)
- Joined teammates and Ravens President, Sashi Brown, for the ribbon cutting ceremony of the new Ravens-themed playground in Northwest Regional Park (2022)
- Participated in the organization-wide day of service, Caw to Action a celebration of the NFL's Huddle for 100 initiative (2022)
- Participated in the Baltimore Ravens' annual organization-wide volunteer day to establish new educational spaces at Baltimore City's Franklin Square Elementary/Middle School (2022)
- Assisted with director of player engagement Jameel McClain's 53 Families Foundation Football & Fitness Clinic (2022)

| | | | ANTHOI | YY BRU | WN'5 N | IFL REG | JULAR | SEASUI | N PAS | iSING/ | KUSH | ING 5 | TATI5 | TICS | | | | | |
|--------|--------|----|--------|--------|--------|---------|-------|--------|-------|--------|------|-------|--------|------|-----|------|-------|----|----|
| | | | | | | | | PASS | ING | | | | | | | RU | SHING | | |
| DATE | TEAM | GP | GS | ATT. | CMP. | PCT. | YDS | AVG. | TD | INT. | LG | SK | LST | RATE | NO. | YDS. | AVG. | LG | TD |
| 2022 | Ravens | 2 | 1 | 49 | 22 | 44.9 | 302 | 6.2 | 0 | 2 | 47 | 5 | 14 | 48.2 | 3 | -5 | -1.7 | 0 | 0 |
| TOTALS | 3 | 2 | 1 | 49 | 22 | 44.9 | 302 | 6.2 | 0 | 2 | 47 | 5 | 14 | 48.2 | 3 | -5 | -1.7 | 0 | 0 |
| | | | | | | | | | | | | | | | | | | | |
| | | | ANTH | IONY B | ROWN'S | 5 NFL P | USTSE | ASON I | PASSI | NG/RU | SHIN | G STA | TISTIL | :5 | | | | | |
| | | | | | | | | PASS | ING | | | | | | | RU | SHING | | |
| DATE | TEAM | GP | GS | ATT. | CMP. | PCT. | YDS | AVG. | TD | INT. | LG | SK | LST | RATE | NO. | YDS. | AVG. | LG | TD |
| 2022 | Ravens | 0 | 0 | 0 | 0 | 0.0 | 0 | 0.0 | 0 | 0 | 0 | 0 | 0 | 0.0 | 0 | 0 | 0.0 | 0 | 0 |
| TOTALS | 3 | 0 | 0 | 0 | 0 | 0.0 | 0 | 0.0 | 0 | 0 | 0 | 0 | 0 | 0.0 | 0 | 0 | 0.0 | 0 | 0 |

ANTHONY BROWN'S SINGLE-GAME HIGHS: QUARTERBACK

Pass Attempts
Pass Completions
Yards Passing
Long Passes

44 at Cincinnati Bengals, Jan 08, 2023 19 at Cincinnati Bengals, Jan 08, 2023 286 at Cincinnati Bengals, Jan 08, 2023 47 at Cincinnati Bengals, Jan 08, 2023

Completion Percentage Passer Rating Rush Attempts 43.2 at Cincinnati Bengals, Jan 08, 2023 46.2 at Cincinnati Bengals, Jan 08, 2023 3 at Pittsburgh Steelers, Dec 11, 2022

ANTHONY BROWN'S 2022 GXG REGULAR-SEASON STATISTICS (RAVENS)

| | | | | | | | P | ASSING | | | | | | | RUSHIN | IG | | | |
|---------|---------------|-----|-----|-----|-----|------|-----|--------|--------|--------|--------|-------|------|-----|--------|----|----|------|-------|
| DATE | OPPONENT | P/S | ATT | CMP | YDS | PCT | Y/A | Y/C | TD | INT | LG | SK/YD | RATE | ATT | YDS | LG | TD | W/L | SCORE |
| 09/11 | at Jets | | | | | | | F | PRACTI | CE SQ | UAD | | | | | | | W | 24-9 |
| 09/18 | Dolphins | | | | | | | F | PRACTI | CE SQ | UAD | | | | | | | L | 38-42 |
| 09/25 | at Patriots | | | | | | | F | PRACTI | CE SQ | UAD | | | | | | | W | 37-26 |
| 10/02 | Bills | | | | | | | F | PRACTI | CE SQ | UAD | | | | | | | L | 20-23 |
| 10/09 | Bengals | | | | | | | F | PRACTI | CE SQ | UAD | | | | | | | W | 19-17 |
| 10/16 | at Giants | | | | | | | F | PRACTI | CE SQ | UAD | | | | | | | L | 20-24 |
| 10/23 | Browns | | | | | | | F | PRACTI | CE SQ | UAD | | | | | | | W | 23-20 |
| 10/27 | at Buccaneers | | | | | | | F | PRACTI | CE SQ | UAD | | | | | | | W | 27-22 |
| 11/07 | at Saints | | | | | | | F | PRACTI | CE SQ | UAD | | | | | | | W | 27-13 |
| 11/20 | Panthers | | | | | | | F | PRACTI | CE SQ | UAD | | | | | | | W | 13-3 |
| 11/27 | at Jaguars | | | | | | | F | PRACTI | CE SQ | UAD | | | | | | | L | 27-28 |
| 12/04 | Broncos | | | | | | | F | PRACTI | CE SQ | UAD | | | | | | | W | 10-9 |
| 12/11 | at Steelers | Р | 5 | 3 | 16 | 60.0 | 3.2 | 5.3 | 0 | 0 | 7 | 1/4 | 65.4 | 3 | -5 | -1 | 0 | W | 16-14 |
| 12/17 | at Browns | | | | | | | DID NO | T PLA | 10N) Y | N-INJU | RY) | | | | | | L | 3-13 |
| 12/24 | Falcons | | | | | | | DID NO | T PLA | 10N) Y | N-INJU | RY) | | | | | | W | 17-9 |
| 01/01 | Steelers | | | | | | | DID NO | T PLA | 10N) Y | N-INJU | RY) | | | | | | L | 13-16 |
| 01/08 | at Bengals | S | 44 | 19 | 286 | 43.2 | 6.5 | 15.1 | 0 | 2 | 47 | 4/10 | 46.2 | 0 | 0 | 0 | 0 | L | 16-27 |
| 2022 TO | TALS | 2-1 | 49 | 22 | 302 | 44.9 | 6.2 | 13.7 | 0 | 2 | 47 | 5/14 | 48.2 | 3 | -5 | -1 | 0 | 10-7 | |

ANTHONY BROWN'S 2022 GXG POSTSEASON STATISTICS (RAVENS)

| | | | | | | | P.A | ASSING | | | | | | | RUSHIN | IG | | | |
|---------|------------|-----|-----|-----|-----|-----|-----|--------|-------|--------|--------|-------|------|-----|--------|----|----|-----|-------|
| DATE | OPPONENT | P/S | ATT | CMP | YDS | PCT | Y/A | Y/C | TD | INT | LG | SK/YD | RATE | ATT | YDS | LG | TD | W/L | SCORE |
| 01/15 | at Bengals | | | | | | | DID N | OT PL | AY (NO | N-INJl | JRY) | | | | | | L | 17-24 |
| 2022 TO | TALS | 0-0 | 0 | 0 | 0 | 0.0 | 0.0 | 0.0 | 0 | 0 | 0 | 0/0 | 0.0 | 0 | 0 | 0 | 0 | 0-1 | |

— KEY TRANSACTIONS —

- Activated from Injured Reserve/Designated for Return on 11/20/21
- Designated to return from Injured Reserve on 11/8/21
- Placed on Injured Reserve (knee) on 10/12/21
- Ben Cleveland was selected by the Ravens in the third round (94th overall) of the 2021 NFL Draft...Was the first of two Ravens' picks (CB Brandon Stephens, 104th) in the round

— CAREER HIGHLIGHTS —

- Saw action in nine games (one start) in 2022, helping block for the NFL's No. 2 rush offense (160.2 ypg), which produced the league's most rushes (88) of 10+ vards and most games (12) with 150+ rushing yards
- In 2021, saw action in 12 games (four starts) at LG during his rookie campaign, blocking for the NFL's sixth-ranked offense (378.8 ypg) and third-best rushing attack (145.8 ypg)

- PERSONAL -

- Brother, Ryan, played baseball at Georgia Southern
- Enjoys hunting, bowfishing, landscaping and collects pocketknives
- Aspires to one day learn how to play guitar, in hopes of performing "Simple Man" by Lynyrd Skynrd

2022: (BALTIMORE RAVENS – 9/1, 1/0)

• Saw action in nine games (one start), helping block for the NFL's No. 2 rush offense (160.2 ypg), which produced the league's most rushes (88) of 10+ yards and most games (12) with 150+ rushing yards

2021: (BALTIMORE RAVENS – 12/4)

- Saw action in 12 games (four starts) at LG during his rookie campaign, blocking for the NFL's sixth-ranked offense (378.8) ypg) and third-best rushing attack (145.8 ypg)
- Started at LG, helping pave the way for a rushing attack that totaled 249 yards and a season-high 6.9 vpc average vs. Pit. (1/9/22)
- Started at LG at Cin. (12/26), helping protect QB Josh Johnson, whose 304 passing yards were the most by a Ravens' QB in his first start with the team...Johnson was sacked just once, finishing 28-of-40 for 2 TDs and 1 INT

- Made his first-career start at LG and blocked on all 70 offensive snaps vs. GB (12/19)...Blocked for an offense that produced 215 passing yards and 143 rushing yards, while allowing only 1 sack...Helped QB Tyler Huntley become one of seven NFL QBs since 1960 to throw for 200 yards/2 TDs and rush for 70 yards/2 TDs in a single game
- Saw action at LG, helping block for a ground game that extended its 100-yard rushing streak to an NFL-record-tying 43 straight games, in the win at Den. (10/3)...Also protected QB Lamar Jackson, who passed for 316 yards and 1 TD
- Saw action on 26 snaps at LG and split time with Ben Powers in the 19-17 win at Det. (9/26)...Also protected in field-goal formation during K Justin Tucker's game-winning and NFLrecord 66-vard kick
- Made his NFL debut, seeing action at LG and helping block for a rushing attack that produced 251 vards in the 36-35 win vs KC (9/19)...Baltimore eclipsed 100 rushing yards for the 41st-consecutive game, as the offense converted 6-of-11 (54.5%) third downs and scored a TD on all four red zone opportunities

— COLLEGE —

- Played in 45 career games (25 starts) at Georgia, where in 2020 he developed into one of the SEC's top offensive linemen
- In his first full season as a starter (2020) for the Bulldogs, started all nine regular season games at RG, seeing action on 82% of UGA's offensive snaps
- Earned several collegiate honors, including second-team All-America by The Athletic (2020), third-team All-America by the Associated Press (2020), first-team All-SEC by the Associated Press (2020) and three-time SEC Offensive Lineman of the Week (2019-20)
- Majored in social justice at Georgia

— HIGH SCHOOL —

- Prepped at Stephens County (Toccoa, GA) HS, where he earned All-District and All-State honors as a senior and helped lead his team to the playoffs in all four years of his high school career
- Earned U.S. Army All-American (2016) and MaxPreps secondteam All-American honors in 2015...Also lettered in baseball



— CLEVELAND'S COMMUNITY IMPACT —

- Visited Bay Brooke Middle School to recognize 50 students who participated in the United Way's On Track 4 Success program (2022)
- Participated in Shrimp and Gifts holiday shopping event to benefit at-risk youth in Baltimore (2021)

66 BEN CLEVELAND

| | | | | BEN CLEVELAND'S NFL REGULAR SEASON STATISTICS |
|--------|--------|----|----|---|
| DATE | TEAM | GP | GS | |
| 2021 | Ravens | 12 | 4 | |
| 2022 | Ravens | 9 | 1 | |
| NFL TO | ΓALS | 21 | 5 | |

| | | | | BEN CLEVELAND'S NFL POSTSEASON STATISTICS |
|--------|--------|----|----|---|
| DATE | TEAM | GP | GS | |
| 2022 | Ravens | 1 | 0 | |
| NFL TO | TALS | 1 | 0 | |

BEN CLEVELAND'S 2022 GXG REGULAR-SEASON STATISTICS (RAVENS)

| DATE | OPPONENT | P/S | | W/L | SCORE |
|-------------|---------------|-----|------------------|------|-------|
| 09/11 | at Jets | Р | | W | 24-9 |
| 09/18 | Dolphins | Р | | L | 38-42 |
| 09/25 | at Patriots | Р | | W | 37-26 |
| 10/02 | Bills | Р | | L | 20-23 |
| 10/09 | Bengals | | INACTIVE | W | 19-17 |
| 10/16 | at Giants | | INACTIVE | L | 20-24 |
| 10/23 | Browns | | INACTIVE | W | 23-20 |
| 10/27 | at Buccaneers | | INACTIVE | W | 27-22 |
| 11/07 | at Saints | | ON INACTIVE LIST | W | 27-13 |
| 11/20 | Panthers | | ON INACTIVE LIST | W | 13-3 |
| 11/27 | at Jaguars | Р | | L | 27-28 |
| 12/04 | Broncos | Р | | W | 10-9 |
| 12/11 | at Steelers | Р | | W | 16-14 |
| 12/17 | at Browns | | INACTIVE | L | 3-13 |
| 12/24 | Falcons | | INACTIVE | W | 17-9 |
| 01/01 | Steelers | Р | | L | 13-16 |
| 01/08 | at Bengals | S | | L | 16-27 |
| 2022 TOTALS | | 9-1 | | 10-7 | |

BEN CLEVELAND'S 2022 GXG POSTSEASON STATISTICS (RAVENS)

| OPPONENT | P/S | W/L | S |
|------------|-----|-----|---|
| at Bengals | Р | L | 1 |
| 2 TOTALS | 1-0 | 0-1 | |



— KEY TRANSACTIONS —

- Activated from Injured Reserve/Designated for Return on 12/10/22
- Designated to return from Injured Reserve on 11/30/22
- Placed on Injured Reserve (knee) on 10/22/22
- Placed on Injured Reserve (knee) on 8/30/21
- J.K. Dobbins was selected by the Ravens in the second round (55th overall) of the 2020 NFL Draft...Declared for the draft following his junior season at Ohio State

— CAREER HIGHLIGHTS —

- Started in all eight games in which he appeared in 2022, producing 520 rushing yards and 2 TDs on 92 carries, tying (Khalil Herbert) for the highest yards-per-carry avg. (5.7) among NFL RBs (min. 90 attempts)...Also added 7 receptions for 42 yards and 1 TD through...Spearheaded the NFL's No. 2 rush offense (160.2 ypg), which produced the league's most rushes (88) of 10+ yards and most games (12) with 150+ rushing yards
- Saw action in 15 games (one start) in his rookie campaign (2020), producing 805 rushing yards (second most by a rookie in franchise history) and a Ravens' rookie-record 9 TDs (all rushing)...Added 18 receptions for 120 yards
- Ended the 2020 regular season with a six-game streak of 50plus rushing yards and a rushing TD, which is tied (with Eric Dickerson, Ryan Grant & Franco Harris) for the longest rookie streak of its kind since the 1970 merger
- In 2020, his 6.0 rushing average led all NFL RBs and marked the second-highest (Alvin Kamara – 6.1 in 2017) rookie average since the 1970 merger (min. 100 carries)

- PERSONAL -

- Full name is J'Kaylin Dobbins
- His late father, Lawrence, also attended La Grange (TX) HS, where he was a standout football and track athlete, winning the '98 Texas Class 3A 100-meter championship...His father ran track at Lincoln University, where his 4x100 meter relay team finished second in the 1999 national championships
- In 2019, Dobbins was named recipient of the Earl Campbell
 Tyler Rose Award as the nation's Offensive Player of the
 Year, honoring the top offensive player in Division I football
 who also exhibits the "enduring characteristics that define
 Earl Campbell: integrity, performance, teamwork,
 sportsmanship, drive, community and tenacity; specifically,
 tenacity to persist and determination to overcome adversity
 and injury in pursuit of reaching goals"
- Majored in consumer and family financial services

2022: (BALTIMORE RAVENS – 8/8, 1/1, INJURED RESERVE)

- Started in all eight games in which he appeared, producing 520 rushing yards and 2 TDs on 92 carries, tying (Khalil Herbert) for the highest yards-per-carry avg. (5.7) among NFL RBs (min. 90 attempts)...Also added 7 receptions for 42 yards and 1 TD through...Spearheaded the NFL's No. 2 rush offense (160.2 ypg), which produced the league's most rushes (88) of 10+ yards and most games (12) with 150+ rushing yards
- Recorded a team-high 13 carries for 62 rushing yards (4.8 avg.), while adding 4 receptions for 43 yards, including a 2-yard TD grab, in the Wild Card Playoff at Cin. (1/15/23)
- Registered a team-high 93 rushing yards on 17 carries (5.5 avg.) vs. Pit. (1/1/23)...Tied a career high with eight rushes of 5+ yards and four rushes of 10+ yards
- Recorded 13 carries for a team- and season-high 125 rushing yards (9.6 avg.) at Cle. (12/17), marking his secondconsecutive game reaching the century mark
- Posted a season-high 120 rushing yards on 15 carries (8.0 avg.) in the 16-14 victory at Pit. (12/11), leading a ground game that totaled 215 yards on 42 carries (5.1 avg.)...Accounted for all 48 yards, including a season-long 44-yard rush and a 4-yard rushing TD, on a two-play scoring drive following a Pittsburgh 17-yard punt...Eclipsed 1,000 career rushing yards in the contest
- Recorded 44 rushing yards on 8 carries (5.5 avg.), with 30 of those yards coming after contact, in the 19-17 victory vs. Cin. (10/9)...Contributed to a Ravens' rushing attack that eclipsed 150 ground yards for the fourth-consecutive game
- Posted 41 rushing yards and 1 TD on 13 carries, while adding 4 receptions for 22 yards, including a 1-yard grab on a shovel pass from QB Lamar Jackson for his first-career TD reception, vs. Buf. (10/2)...Notched his second-career multi-TD game and helped spark a rushing attack that eclipsed 150 yards (162) on the ground for the third-consecutive game
- Appeared in his first game since the 2020 season, recording 23 yards on 7 carries in the 37-26 win at NE (9/25)... Contributed to Baltimore's then-season-high 188 rushing yards

2021: (BALTIMORE RAVENS – 0/0, INJURED RESERVE)

• Missed the 2021 season after suffering a season-ending knee injury in the preseason (at Was. on 8/28)

VETERANS

27 J.K. DOBBINS

2020: (BALTIMORE RAVENS – 15/1, 2/1)

- Saw action in 15 games (one start), producing 805 rushing yards (second most by a rookie in franchise history) and a Ravens' rookie-record 9 TDs (all rushing)...Was a key contributor for Baltimore's No.-1 ranked rushing attack (191.9 ypg), which produced the third-most yards (3,071) ever in a 16-game NFL season...The Ravens owned the seventh-best scoring offense (29.3 ppg) and fourth-best third-down offense (48.8%)...Baltimore also tallied a franchise-record 24 rushing TDs...Added 18 receptions for 120 yards...His 6.0 rushing average led all NFL RBs and marked the second-highest (Alvin Kamara 6.1 in 2017) rookie average since the 1970 merger (min. 100 carries)
- Ended the regular season with a six-game streak of 50-plus rushing yards and a rushing TD, which ties (Eric Dickerson, Ryan Grant & Franco Harris) for the longest rookie streak of its kind since the 1970 merger
- Contributed 43 yards and 1 rushing TD on 9 carries for a
 Baltimore rushing attack that totaled a postseason franchiserecord 236 rushing yards and a 6.7 yards-per-carry mark in
 the 20-13 Wild Card Playoff win at Ten. (1/10/21)...His
 seven-straight games with a rushing TD (including
 postseason) marked the second-longest rookie streak in NFL
 history (Maurice Jones-Drew eight)...Dobbins also became
 the Ravens' second rookie RB in franchise history to record a
 postseason rushing TD (Jamal Lewis 2000)
- Led a franchise record-setting 404-yard single-game rushing output with 160 yards and 2 TDs on 13 carries in the 38-3 win at Cin. (1/3/21)...With his eighth and ninth touchdown scores of the season, Dobbins surpassed Marquise Brown (2019), Marlon Brown (2013) and Torrey Smith (2011), who each had 7 receiving TDs in their rookie campaigns, for the most total TDs by a Ravens' rookie...Dobbins' 72-yard TD-scamper was the longest-ever rushing TD by a Ravens' rookie and the longest rushing TD by an NFL rookie since 2018 (three players)...Baltimore registered its fifth-consecutive victory to earn the franchise's third-straight playoff berth
- Registered 77 rushing yards and 1 TD on 11 carries (7.0 avg) in the 27-13 win vs. NYG (12/27)...With his seventh rushing TD of the season, Dobbins set the record for most rushing TDs by a rookie in Ravens franchise history...His five-consecutive performances of at least 50 rushing yards and a rushing TD rank second (tied) among NFL rookies dating back to 1970
- Totaled 14 carries for 64 yards and 1 TD, while adding a 17-yard reception in the 40-14 win vs. Jax. (12/20)... Eclipsed 50 rushing yards and notched a rushing TD for the fourth-consecutive game, setting a Ravens rookie record...With the rushing TD, Dobbins tied RB Jamal Lewis (6 in 2000) for the most rushing TDs by a rookie in Ravens single-season history
- Recorded 53 rushing yards and 1 TD on 13 carries in the 47-42 win at Cle. (12/14)...Capitalized on a Tyus Bowser INT, rushing it in for a score from 1-yard line on the next play...Also muscled in a two-point conversion to put Baltimore ahead by 7 with under 2:00 left in the game

- Tallied 71 rushing yards and 1 TD on 11 carries (6.5 avg) for a ground attack that produced a season-high 294 yards (the fourth most in single-game franchise history) vs. Dal. (12/8)
- Produced a team-high 70 rushing yards on 15 carries, including a 1-yard TD burst, vs. Ten. (11/22)...Was on the receiving end of the 2-point conversion following his TD, giving Baltimore a 14-7 lead in the second guarter
- Spearheaded Baltimore's 265-yard rushing output with 113 rushing yards on 15 carries (7.5 avg) against the league's second-ranked run defense entering the game (68.8 yards) vs. Pit. (11/1)...Baltimore's 265 rushing yards were the most the Ravens have had in a game vs. Pittsburgh and the most the Steelers have allowed since 1993 (267 vs. Seattle)
- Broke a game-long 44-yard rush late in the fourth quarter, permitting the Ravens to line up in victory formation in the 33-16 win at Hou. (9/20)...Was a key member of a Baltimore rushing attack that totaled 230 yards
- Rushed 7 times for 22 yards and 2 TDs in the season-opening win vs. Cle. (9/13)...Became the first Ravens rookie to tally 2 rushing TDs in his NFL debut...Capped the Ravens' second 99-yard TD drive in team history with a 3-yard TD run

— COLLEGE —

- Posted 4,459 rushing yards and 38 TDs on 725 carries (6.2 avg.) in three seasons at Ohio State...Added 645 receiving yards and 5 TDs on 71 receptions during his tenure
- Became the first Ohio State player to rush for 1,000 yards as a freshman, sophomore and junior
- Finished his career as the school's second-leading rusher of all time (Archie Griffin – 5,589 yards)
- Averaged 106.2 rushing yards per game and totaled 5,104 all-purpose yards throughout his career, with both ranking second in school history
- Averaged 6.2 yards per carry during his career (second best in school history), while his 43 total TDs tie for fifth most (J.T. Barrett)
- Posted 19 100-yard rushing performances (Ohio State finished 18-1 in those games)
- Earned the Earl Campbell Tyler Rose Award winner as the nation's Offensive Player of the Year (2019), First-team All-American by the *FWAA* (2019), First-team All-Big Ten by coaches and media (2019), Doak Walker Award finalist (2019), Second-team All-Big Ten by coaches and media (2017-18) and Freshman All-American by ESPN (2017)

- HIGH SCHOOL -

- Prepped at La Grange (TX) HS, where he was a consensus four-star recruit, ranked Top 50 nationally among all players and was named a U.S. Army All-American
- Recorded 2,740 rushing yards and 35 TDs as a junior, en route to earning Class 4A All-State honors by the Associated Press and Texas Sports Writers Association
- Posted 2,243 yards and 37 TDs as a sophomore
- Helped La Grange to two state playoff appearances

27 J.K. DOBBINS



— DOBBINS' COMMUNITY IMPACT —

Partnered with the United Way of Central Maryland to adopt and provide holiday gifts to a family in need (2022)

| | | | J.K. DO | BBINS' NF | L REGULAR | SEASON R | USHING/RI | ECEIVING | STATISTIL | CS . | | | |
|-------------------|--------|----|---------|-----------|-----------|----------|-----------|----------|-----------|------|------|----|----|
| RUSHING RECEIVING | | | | | | | | | | | | | |
| DATE | TEAM | GP | GS | NO. | YDS. | AVG. | LG | TD | NO. | YDS. | AVG. | LG | TD |
| 2020 | Ravens | 15 | 1 | 134 | 805 | 6.0 | 72t | 9 | 18 | 120 | 6.7 | 19 | 0 |
| 2021 | Ravens | 0 | 0 | 0 | 0 | 0.0 | 0 | 0 | 0 | 0 | 0.0 | 0 | 0 |
| 2022 | Ravens | 8 | 8 | 92 | 520 | 5.7 | 44 | 2 | 7 | 42 | 6.0 | 20 | 1 |
| NFL TO | TALS | 23 | 9 | 226 | 1,325 | 5.9 | 72T | 11 | 25 | 162 | 6.5 | 20 | 1 |

| | | | J.K. | DOBBINS' | NFL POSTS | EASON RUS | HING/REL | CEIVING S | TATISTICS | | | | |
|-------------------|--------|----|------|----------|-----------|-----------|----------|-----------|-----------|------|------|----|----|
| RUSHING RECEIVING | | | | | | | | | | | | | |
| DATE | TEAM | GP | GS | NO. | YDS. | AVG. | LG | TD | NO. | YDS. | AVG. | LG | TD |
| 2020 | Ravens | 2 | 1 | 19 | 85 | 4.5 | 13 | 1 | 4 | 45 | 11.3 | 31 | 0 |
| 2022 | Ravens | 1 | 1 | 13 | 62 | 4.8 | 15 | 0 | 4 | 43 | 10.8 | 27 | 1 |
| NFL TO | TALS | 3 | 2 | 32 | 147 | 4.6 | 15 | 1 | 8 | 88 | 11.0 | 31 | 1 |

J.K. DOBBINS' SINGLE-GAME HIGHS: RUSHING/RECEIVING

Rush Attempts Rushing Yards Rushing Average Longest Runs Rushing TDs 17 vs. Pittsburgh Steelers, Jan 01, 2023 160 at Cincinnati Bengals, Jan 03, 2021 12.3 at Cincinnati Bengals, Jan 03, 2021 72t at Cincinnati Bengals, Jan 03, 2021 2 at Cincinnati Bengals, Jan 03, 2021

...1 more at 2.

Receptions 4 vs. Buffalo Bills, Oct 02, 2022

...1 more at 4.

Receiving Yards Receiving Average Longest Receptions All-Purpose Yards Most TDs 38 vs. Kansas City Chiefs, Sep 28, 2020 9.5 vs. Kansas City Chiefs, Sep 28, 2020 20 vs. Buffalo Bills, Oct 02, 2022 160 at Cincinnati Bengals, Jan 03, 2021 2 vs. Buffalo Bills, Oct 02, 2022

...2 more at 2.

J.K. Dobbins' Single-game Highs - Postseason: Rushing/Receiving

Rush Attempts Rushing Yards Rushing Average 13 at Cincinnati Bengals, Jan 15, 2023 62 at Cincinnati Bengals, Jan 15, 2023 4.8 at Tennessee Titans, Jan 10, 2021

...1 more at 4.8.

Longest Runs15 at Cincinnati Bengals, Jan 15, 2023Rushing TDs1 at Tennessee Titans, Jan 10, 2021Receptions4 at Cincinnati Bengals, Jan 15, 2023

Receiving Yards Receiving Average Longest Receptions All-Purpose Yards Most TDs 51 at Buffalo Bills, Jan 16, 2021 17.0 at Buffalo Bills, Jan 16, 2021 31 at Buffalo Bills, Jan 16, 2021 105 at Cincinnati Bengals, Jan 15, 2023 1 at Cincinnati Bengals, Jan 15, 2023

...1 more at 1.

J.K. DOBBINS' 100-YARD RUSHING GAMES (4): REGULAR SEASON

| DATE | TEAM | ATT. | YDS. | AVG. | LG | TD |
|----------|-------------|------|------|------|-----|----|
| 11/01/20 | STEELERS | 15 | 113 | 7.5 | 28 | 0 |
| 01/03/21 | at Bengals | 13 | 160 | 12.3 | 72t | 2 |
| 12/11/22 | at Steelers | 15 | 120 | 8.0 | 44 | 1 |
| 12/17/22 | at Browns | 13 | 125 | 9.6 | 37 | 0 |

27 J.K. DOBBINS

J.K. DOBBINS' 2022 GXG REGULAR-SEASON STATISTICS (RAVENS)

RUSHING RECEIVING DATE OPPONENT P/S NO. AVG. TD AVG. LG TD W/L SCORE 09/11 ON INACTIVE LIST at Jets W 24-9 09/18 Dolphins ON INACTIVE LIST 38-42 L 09/25 at Patriots S 23 3.3 0 17 8.5 11 0 W 37-26 S 13 41 3.2 22 5.5 20 10/02 Bills 16 1 L 20-23 S 8 44 5.5 17 0 0 0.0 0 0 W 19-17 10/09 Bengals 0 10/16 at Giants S 15 2.1 0 0.0 0 0 L 20-24 Browns INJURED RESERVE 10/23 W 23-20 10/27 at Buccaneers INJURED RESERVE W 27-22 W 11/07 at Saints INJURED RESERVE 27-13 11/20 **Panthers** INJURED RESERVE W 13-3 11/27 at Jaguars INJURED RESERVE L 27-28 INJURED RESERVE - DESIGNATED FOR RETURN 12/04 Broncos W 10-9 12/11 at Steelers 15 120 8.0 44 0.0 W 16-14 S 1 0 0 0 12/17 at Browns S 13 125 9.6 37 0 3 3.0 3 L 3-13 **Falcons** S 12 59 4.9 14 0 0 0 0.0 0 0 W 17-9 12/24 13-16 S 17 93 22 0 0 01/01 Steelers 5.5 0 0 0 0.0 L 01/08 at Bengals ON INACTIVE LIST 16-27 5.7 42 1 10-7 **2022 TOTALS** 8-8 92 520 44 2 6.0 20

J.K. Dobbins' 2022 GXG Postseason Statistics (Ravens)

| | | | | RU | SHING | | | | REC | EIVING | | | | |
|---------|------------|-----|-----|------|-------|----|----|-----|------|--------|----|----|-----|-------|
| DATE | OPPONENT | P/S | NO. | YDS. | AVG. | LG | TD | NO. | YDS. | AVG. | LG | TD | W/L | SCORE |
| 01/15 | at Bengals | S | 13 | 62 | 4.8 | 15 | 0 | 4 | 43 | 10.8 | 27 | 1 | L | 17-24 |
| 2022 TO | TALS | 1-1 | 13 | 62 | 4.8 | 15 | 0 | 4 | 43 | 10.8 | 27 | 1 | 0-1 | |



- Placed on Injured Reserve (foot) on 12/20/22
- Devin Duvernay was selected by the Ravens in the third round (92nd overall) of the 2020 NFL Draft...Was the second of four Ravens' picks (DE Justin Madubuike, LB Malik Harrison and G Tyre Phillips) in the round

- HONORS -

- Associated Press first-team All-Pro (2021)
- Two-time Pro Bowler (2021-22)
- PFWA AII-NFL (2021)
- PFWA AII-AFC (2021)

— CAREER HIGHLIGHTS —

- Is the only player in Ravens franchise history with a rushing TD, receiving TD and KOR-TD
- In 2022, saw action in 14 games (13 starts) prior to his 12/20 Injured Reserve (foot) designation...En route to his second-career Pro Bowl nod, finished as the NFL's only player with at least 15 KORs and 15 PRs to rank in the Top 10 in both yards-per-KOR average (26.5 No. 10) and yards-per-PR avg. (11.9 No. 5)...Helped Baltimore's special teams rank No. 3 in Football Outsiders' DVOA rating...Also registered the first opening-kick TD return in Ravens franchise history vs. Mia. (9/18)...Produced career highs in all major receiving categories, including receptions (37), yards (407) and TDs (3), while adding 12 carries for 84 yards and 1 TD...Joined RB Nyheim Hines as one of two NFL players with a rushing TD, receiving TD and special teams TD
- Registered a 103-yard KOR-TD to open the game vs. Mia. (9/18/22), marking the second KOR-TD of his career and the first time in franchise history that Baltimore returned the game's opening kickoff for a TD...Became the first player to register multiple receiving TDs (2 in Week 1 at NYJ) and a KOR-TD in the first two games of a season since Hall of Famer Bobby Mitchell accomplished the feat in 1962
- Posted then-career highs in receptions (4, tied), receiving yards (54) and TD grabs (2) in the 24-9 victory at NYJ (9/11/22)...His 25-yard TD in the second quarter marked the longest scoring grab of his career
- In 2021, finished as the NFL's only returner to rank in the Top 10 in both punt return average (13.8 first) and kickoff return average (24.1 seventh), en route to earning his first career Pro Bowl nod...Tallied the NFL's second-most PR yards (360), eighth-most KOR yards (676) and fifth-most total return yards (1,036), helping Baltimore's special teams rank No. 1 in Football Outsiders' DVOA rating...Also produced career highs in recpetions (33) receiving yards (272) and receiving TDs (2), while adding 50 rushing yards on 7 carries

- Played in all 16 games (three starts) as a rookie in 2020, returning 21 kicks for 578 yards and 1 TD, while adding 4 punt returns for 46 yards...Became the fifth Ravens rookie and the youngest Raven (23 years, 16 days) in franchise history to register a KOR-TD...The Ravens posted a 26.7 KOR average, ranking as the NFL's second-best mark...Also tallied 20 receptions for 201 yards and 4 rushes for 70 yards as part of the NFL's No. 1 rushing attack (191.1 ypg)
- Registered a 93-yard KOR-TD in Week 3 vs. KC (9/28/20), marking 1 of only 7 NFL KOR-TDs in 2020...Became the fifth Ravens rookie and the youngest Raven (23 years, 16 days) in franchise history to have a KOR-TD

- PERSONAL -

- His twin brother, Donovan, was a DB for the Longhorns and transferred to Northwestern State
- Is a first cousin of Arizona Cardinals QB Kyler Murray
- Uncle, Calvin Murray, played baseball at Texas...Uncle, Kevin Murray, played QB at Texas A&M in the 1980, while another uncle, Charles Murray, played WR at North Texas in the late 1970s...Uncle, Vince Murray, played DB at Tulsa in 2017 and suited up for the Salina Liberty of the Champions Indoor Football league
- Graduated from the University of Texas with a degree in sport management and a minor in business
- Last name is pronounced: D00-ver-nay

2022: (RAVENS – 14/13, 0/0, INJURED RESERVE)

- Saw action in 14 games (13 starts) prior to his 12/20 Injured Reserve (foot) designation...En route to his second-career Pro Bowl nod, finished as the NFL's only player with at least 15 KORs and 15 PRs to rank in the Top 10 in both yards-per-KOR average (26.5 No. 10) and yards-per-PR avg. (11.9 No. 5)...Helped Baltimore's special teams rank No. 3 in Football Outsiders' DVOA rating...Also registered the first opening-kick TD return in Ravens franchise history vs. Mia. (9/18)...Produced career highs in all major receiving categories, including receptions (37), yards (407) and TDs (3), while adding 12 carries for 84 yards and 1 TD...Joined RB Nyheim Hines as one of two NFL players with a rushing TD, receiving TD and special teams TD
- Recorded a career-high 6 receptions for 34 yards in the 10-9 win vs. Den (12/4)
- Totaled a single-game best 163 all-purpose yards (33 rushing, 31 receiving, 72 KORs and 27 PRs) and his first-career rushing TD (15 yards) in the 27-22 win at TB (10/27)...Became the first player in franchise history to post a KOR-TD, receiving TD and rushing TD in a Ravens career
- Recorded a season-long 31-yard reception and career-long 46-yard PR in the 23-20 win vs. Cle. (10/23)

- Registered a then-career-high 5 receptions for 54 yards and 24 rushing yards on 3 carries – for a single-game best 78 scrimmage yards – in the 19-17 victory vs. Cin. (10/9)...Also turned a ricocheted shotgun snap and subsequent FR into a 12-yard gain
- Tallied a team-high 51 receiving yards on 4 catches vs. Buf. (10/2)...Secured a 21-yard, juggling, tip-toe grab on a second-and-19 to cross midfield, helping lead to a K Justin Tucker 51-yard FG to put Baltimore ahead 20-3
- Recorded a career-long 43-yard PR and was the beneficiary
 of his own long return on the ensuing possession, hauling in
 a contested 4-yard TD grab, in the 37-26 win at NE (9/25)...lt
 marked Duvernay's third-straight game with a TD, joining WR
 Davante Adams, WR Cooper Kupp and RB James Robinson
 as the NFL's only four position players with a TD scored in
 each of the first three games of the season
- Registered a 103-yard KOR-TD to open the game vs. Mia. (9/18), marking the second KOR-TD of his career and the first time in franchise history that Baltimore returned the game's opening kickoff for a TD...Became the first player to register multiple receiving TDs (2 in Week 1 at NYJ) and a KOR-TD in the first two games of a season since Hall of Famer Bobby Mitchell accomplished the feat in 1962
- Posted then-career highs in receptions (4, tied), receiving yards (54) and TD grabs (2) in the 24-9 victory at NYJ (9/11)...His 25-yard TD in the second quarter marked the longest scoring grab of his career

2021: (BALTIMORE RAVENS – 16/7)

- Finished as the NFL's only returner to rank in the Top 10 in both punt return average (13.8 first) and kickoff return average (24.1 seventh), en route to earning his first career Pro Bowl nod...Tallied the NFL's second-most PR yards (360), eighth-most KOR yards (676) and fifth-most total return yards (1,036), helping Baltimore's special teams rank No. 1 in Football Outsiders' DVOA rating...Also produced career highs in recpetions (33) receiving yards (272) and receiving TDs (2), while adding 50 rushing yards on 7 carries
- Matched his previous career high with 4 receptions, totaling 37 yards, in the 16-3 win at Chi. (11/21)...Added 50 KOR yards and 19 PR yards in the contest, as he eclipsed 100 allpurpose yards (106) for the third time this season
- Recorded 2 grabs for 8 yards, including a spectacular one-handed 5-yard TD reception, in the 34-31 OT win vs. Min. (11/7)...The TD capped Baltimore's 18-play, 82-yard drive that ate up 10:17 of the clock in the third quarter...It marked Baltimore's longest time of possession on a TD drive since at least 2000 (when drive-level data became available)
- Returned 3 punts for 44 yards (14.7 avg) and 2 KORs for 70 yards (35.0 avg), including a season-long 47-yarder, in the 34-6 win vs. LAC (10/17)...Became the NFL's first returner with a 40-yard PR (42) and KOR (47) in 2021...Also added an 11-yard rush and 2 receptions for 15 yards in the contest
- Posted career highs in receptions (4) and receiving yards (46), while adding 111 KR yards on 5 attempts (22.2 avg) in the 31-25 win vs. Ind. (10/11)

- Recorded 3 punt returns for 64 yards (21.3 avg), including a career-long 42-yarder that set up a Baltimore FG just before halftime, in the 23-7 win at Den. (10/3)...Also added 3 receptions for 31 yards in the contest
- Capped an 8-play, 65-yard drive with a 19-yard TD reception, marking his first-career TD grab, in the 19-17 win at Det. (9/26)...Added 2 punt returns for 21 yards, including a 29-yarder
- Recorded his second-career TD, recovering and then returning RB Ty'Son Williams' first quarter fumble for a 2yard TD, in the 36-35 win vs. KC (9/19)...His first-overall TD also came against Kansas City (93-yard KOR) in 2020
- Caught 1 pass for 6 yards, while adding 4 punt returns for a career-high 67 yards, including a 30-yarder, at LV (9/13)...His 67 punt return yards were the most in Week 1, and his 30yard return was the NFL's longest on Kickoff Weekend

2020: (BALTIMORE RAVENS – 16/3, 2/0)

- Played in all 16 games (three starts) in his rookie campaign, seeing action on special teams (as the primary kick returner) and offense...Returned 21 kicks for 578 yards and 1 TD, while adding 4 punt returns for 46 yards...The Ravens posted a 26.7 KOR average, ranking as the NFL's second-best mark....Registered a 93-yard KOR-TD in Week 3 vs. KC, marking 1 of only 7 NFL KOR-TDs in 2020...Became the fifth Ravens rookie and the youngest Raven (23 years, 16 days) in franchise history to have a KOR-TD...Also tallied 20 receptions for 201 yards and 4 rushes for 70 yards as part of the NFL's No. 1 rushing attack (191.1 ypg)
- Made his postseason debut in the 20-13 Wild Card Playoff win at Ten. (1/10/21)...Served as Baltimore's primary punt returner (3 fair catches) and kick returner, totaling 1 KOR for 20 yards
- Recorded a career-high 39-yard reception on third-and-14 vs. Pit (11/1)...The drive would culminate in a go-ahead TD reception by WR Marquise Brown...Duvernay became the third Ravens WR and first Ravens rookie WR to produce a run and catch of at least 35 yards respectively in the same season
- Set career-high marks with 3 receptions and 31 yards in the 30-28 win at Phi. (10/18)...His 17-yard reception came on Baltimore's 9-play, 47-yard opening drive that resulted in a TE Nick Boyle TD
- Ran an end-around reverse for a career-high 42 yards in the 27-3 win vs. Cin. (10/11)...Teamed with RB J.K. Dobbins to become the first Ravens rookie tandem to each record a 30plus-yard rush in a single game
- Returned a kickoff 93 yards for a TD, shrinking the deficit to 3 points in the second quarter vs. KC (9/28)...Duvernay became the fifth Ravens rookie and the youngest Raven (23 years, 16 days) in franchise history to register a KOR-TD
- Made his NFL debut, recording his first-career reception for a 12-yard gain, in the season-opening win vs. Cle. (9/13)...Contributed on special teams with 2 KORs for 64 yards, including a long of 38 yards

— COLLEGE —

- Finished his Texas career with 176 receptions for 2,468 yards (14.0 ypc) and 16 TDs in 52 games (30 starts)
- Led all Big 12 WRs in receptions (106), receptions per game (8.2), receiving yards (1,341) and receiving yards per game (106.6) in 2019...Ranked third in receiving TDs (9)
- Became the 10th 2,000-yard career receiver in Longhorns' history after a 9-catch, 107-yard performance at lowa State
- As a true freshman, tallied three-consecutive games with a TD reception, which stands as the seventh-longest streak in school history
- Earned first-team All-Big 12 (2019) and honorable mention Big 12 Offensive Player of the Year honors (2019)...Was a Earl Campbell Tyler Rose Award semifinalist (2019), two-time Big 12 Offensive Player of the Week (2019) and three-time Academic All-Big 12 selection (2017-19)

- HIGH SCHOOL -

- Prepped at Sachse (TX) HS, where he totaled 170 receptions for 2,906 yards and 36 TDs...Added 105 rushes for 1,077 yards and 11 TDs over his last three seasons...Also recorded 2 KOR-TDs over that span
- Named All-American, a two-time All-State selection, three-time All-District honoree...In 2015, was first-team 6A All-State by the Associated Press and Texas Sports Writers Association, first-team All-USA Texas by USA Today and first-team All-District 11-6A
- Rated the No. 41 player nationally (No. 4 WR) and No. 3 WR in Texas by Scout.com (also ranked No. 42 nationally (No. 3 WR) and No. 6 WR in Texas by ESPN)
- Won the 2015 100m 6A state championship in track and field with a time of 10.27 seconds



— DUVERNAY'S COMMUNITY IMPACT —

- Joined and supported teammate Brandon Stephens' inaugural Rolling with Santa Holiday event (2022)
- Joined teammates to distribute Thanksgiving turkeys and sides to community members in Baltimore (2022)
- Joined teammates to sign autographs and play games during the Ravens' A Purple Evening, the team's annual event dedicated to female fans (2022)
- Participated in the Ravens' "Sip' N Paint" event for breast cancer survivors and those still undergoing treatment (2021)
- Joined team medical partner MedStar as part of their "Acts of Kindness" program to provide giveaways and coffee to medical professionals at Union Memorial Hospital (2021)

| | DEVIN DUVERNAY'S NFL REGULAR SEASON RUSHING/RECEIVING STATISTICS | | | | | | | | | | | | | | |
|-------------------|--|----|----|-----|------|------|----|----|-----|------|------|----|----|--|--|
| RECEIVING RUSHING | | | | | | | | | | | | | | | |
| DATE | TEAM | GP | GS | NO. | YDS. | AVG. | LG | TD | NO. | YDS. | AVG. | LG | TD | | |
| 2020 | Ravens | 16 | 3 | 20 | 201 | 10.1 | 39 | 0 | 4 | 70 | 17.5 | 42 | 0 | | |
| 2021 | Ravens | 16 | 7 | 33 | 272 | 8.2 | 21 | 2 | 7 | 50 | 7.1 | 19 | 0 | | |
| 2022 | Ravens | 14 | 13 | 37 | 407 | 11.0 | 31 | 3 | 12 | 84 | 7.0 | 18 | 1 | | |
| NFL TO | ΓALS | 46 | 23 | 90 | 880 | 9.8 | 39 | 5 | 23 | 204 | 8.9 | 42 | 1 | | |

| | DEVIN DUVERNAY'S NFL POSTSEASON RUSHING/RECEIVING STATISTICS | | | | | | | | | | | | | | |
|-------------------|--|----|----|----------|------|------|----------|----|-----|------|------|----|----|--|--|
| RECEIVING RUSHING | | | | | | | | | | | | | | | |
| DATE | TEAM | GP | GS | NO. | YDS. | AVG. | LG | TD | NO. | YDS. | AVG. | LG | TD | | |
| 2020 | Ravens | 2 | 0 | 0 | 0 | 0.0 | 0 | 0 | 0 | 0 | 0.0 | 0 | 0 | | |
| 2022 | Ravens | 0 | 0 | 0 | 0 | 0.0 | 0 | 0 | 0 | 0 | 0.0 | 0 | 0 | | |
| NEI TO | PALC | 2 | n | <u> </u> | 0 | 0.0 | <u> </u> | n | 0 | 0 | 0.0 | n | n | | |

| | DEVIN DUVERNAY'S NFL REGULAR SEASON RETURN STATISTICS | | | | | | | | | | | | | | |
|--------|---|------|-------|------|------|----|-----|----|------|------|----|----|--|--|--|
| | KICKOFF RETURNS PUNT RETURNS | | | | | | | | | | | | | | |
| DATE | TEAM | RET. | YDS. | AVG. | LG | TD | NO. | FC | YDS. | AVG. | LG | TD | | | |
| 2020 | Ravens | 21 | 578 | 27.5 | 93t | 1 | 4 | 2 | 46 | 11.5 | 19 | 0 | | | |
| 2021 | Ravens | 28 | 676 | 24.1 | 47 | 0 | 26 | 24 | 360 | 13.8 | 42 | 0 | | | |
| 2022 | Ravens | 15 | 383 | 25.5 | 103t | 1 | 16 | 18 | 190 | 11.9 | 46 | 0 | | | |
| NFL TO | TALS | 64 | 1.637 | 25.6 | 103T | 2 | 46 | 44 | 596 | 13.0 | 46 | 0 | | | |

| | DEVIN DUVERNAY'S NFL POSTSEASON RETURN STATISTICS | | | | | | | | | | | | | | |
|--------|---|------|------|------|----|----|-----|----|------|------|----|----|--|--|--|
| | KICKOFF RETURNS PUNT RETURNS | | | | | | | | | | | | | | |
| DATE | TEAM | RET. | YDS. | AVG. | LG | TD | NO. | FC | YDS. | AVG. | LG | TD | | | |
| 2020 | Ravens | 1 | 20 | 20.0 | 20 | 0 | 0 | 4 | 0 | 0.0 | 0 | 0 | | | |
| 2022 | Ravens | 0 | 0 | 0.0 | 0 | 0 | 0 | 0 | 0 | 0.0 | 0 | 0 | | | |
| NFL TO | TALS | 1 | 20 | 20.0 | 20 | 0 | 0 | 4 | 0 | 0.0 | 0 | 0 | | | |

| | DEVIN DUVERNAY'S NFL REGULAR SEASON SPECIAL TEAMS STATISTICS | | | | | | | | | | | | | |
|--------|--|----|----|----|---|---|----|----|--|--|--|--|--|--|
| DATE | TEAM | GP | GS | TK | S | A | FF | FR | | | | | | |
| 2020 | Ravens | 16 | 3 | 0 | 0 | 0 | 0 | 0 | | | | | | |
| 2021 | Ravens | 16 | 7 | 0 | 0 | 0 | 0 | 1 | | | | | | |
| 2022 | Ravens | 14 | 13 | 0 | 0 | 0 | 0 | 1 | | | | | | |
| NFL TO | TALS | 46 | 23 | 0 | 0 | 0 | 0 | 2 | | | | | | |
| | DEVIN DUVERNAY'S NFL POSTSEASON SPECIAL TEAMS STATISTICS | | | | | | | | | | | | | |
| DATE | TEAM | GP | GS | TK | S | A | FF | FR | | | | | | |

ADDITIONAL STATS: 1 FR-TD vs. KC (9/19/21)

2

0

U

0

DEVIN DUVERNAY'S SINGLE-GAME HIGHS: RUSHING/RECEIVING

0

Rush Attempts Rushing Yards Longest Runs Rushing TDs Receptions Receiving Yards

2020

2022

NFL TOTALS

Ravens

Ravens

Receiving Average Receiving TDs All-Purpose Yards

Longest Receptions Kickoff Returns

Kickoff Return Yards

3 vs. Cincinnati Bengals, Oct 09, 2022 42 vs. Cincinnati Bengals, Oct 11, 2020 42 vs. Cincinnati Bengals, Oct 11, 2020 1 at Tampa Bay Buccaneers, Oct 27, 2022 6 vs. Denver Broncos, Dec 04, 2022 54 vs. Cincinnati Bengals, Oct 09, 2022 ...1 more at 54. 15.0 at New England Patriots, Nov 15, 2020

39 vs. Pittsburgh Steelers, Nov 01, 2020 2 at New York Jets, Sep 11, 2022 163 at Tampa Bay Buccaneers, Oct 27, 2022 5 vs. Pittsburgh Steelers, Jan 09, 2022

...1 more at 5.

119 vs. Kansas City Chiefs, Sep 28, 2020

Longest Kickoff Return Kickoff Return TDs Fair Catches Punt Return Yards Longest Punt Return Punt Returns Punt Return Average Kickoff Return Average Most TDs

U

0

Miscellaneous Tackles Longest Own Fumble Return

103t vs. Miami Dolphins, Sep 18, 2022 1 vs. Kansas City Chiefs, Sep 28, 2020 5 vs. Pittsburgh Steelers, Jan 09, 2022 67 at Las Vegas Raiders, Sep 13, 2021 46 vs. Cleveland Browns, Oct 23, 2022 4 at Las Vegas Raiders, Sep 13, 2021 21.3 at Denver Broncos, Oct 03, 2021 26.3 vs. Green Bay Packers, Dec 19, 2021 2 at New York Jets, Sep 11, 2022 1 vs. Tennessee Titans, Nov 22, 2020 12 vs. Cincinnati Bengals, Oct 09, 2022

0

0

0

0

DEVIN DUVERNAY'S SINGLE-GAME HIGHS - POSTSEASON: RUSHING/RECEIVING

All-Purpose Yards Kickoff Returns Kickoff Return Yards 20 at Tennessee Titans, Jan 10, 2021 1 at Tennessee Titans, Jan 10, 2021 20 at Tennessee Titans, Jan 10, 2021

Longest Kickoff Return Fair Catches Special Teams Tackles 20 at Tennessee Titans, Jan 10, 2021 3 at Tennessee Titans, Jan 10, 2021 1 at Tennessee Titans, Jan 10, 2021

DEVIN DUVERNAY'S 2022 GXG REGULAR-SEASON STATISTICS (RAVENS)

| | | | | | ,, | | | | | | | | | |
|---------|---------------|-------|-----|------|--------|-----|-----------|-------|------|-------|----|----|------|-------|
| | | | | REC | EIVING | | | | RU | SHING | | | | |
| DATE | OPPONENT | P/S | NO. | YDS. | AVG. | LG | TD | NO. | YDS. | AVG. | LG | TD | W/L | SCORE |
| 09/11 | at Jets | S | 4 | 54 | 13.5 | 25t | 2 | 0 | 0 | 0.0 | 0 | 0 | W | 24-9 |
| 09/18 | Dolphins | S | 2 | 42 | 21.0 | 26 | 0 | 0 | 0 | 0.0 | 0 | 0 | L | 38-42 |
| 09/25 | at Patriots | S | 2 | 25 | 12.5 | 21 | 1 | 2 | -2 | -1.0 | 2 | 0 | W | 37-26 |
| 10/02 | Bills | S | 4 | 51 | 12.8 | 21 | 0 | 0 | 0 | 0.0 | 0 | 0 | L | 20-23 |
| 10/09 | Bengals | S | 5 | 54 | 10.8 | 21 | 0 | 3 | 24 | 8.0 | 12 | 0 | W | 19-17 |
| 10/16 | at Giants | S | 1 | 14 | 14.0 | 14 | 0 | 0 | 0 | 0.0 | 0 | 0 | L | 20-24 |
| 10/23 | Browns | S | 2 | 42 | 21.0 | 31 | 0 | 0 | 0 | 0.0 | 0 | 0 | W | 23-20 |
| 10/27 | at Buccaneers | S | 4 | 31 | 7.8 | 13 | 0 | 2 | 33 | 16.5 | 18 | 1 | W | 27-22 |
| 11/07 | at Saints | S | 1 | 5 | 5.0 | 5 | 0 | 0 | 0 | 0.0 | 0 | 0 | W | 27-13 |
| 11/20 | Panthers | S | 1 | 3 | 3.0 | 3 | 0 | 1 | 4 | 4.0 | 4 | 0 | W | 13-3 |
| 11/27 | at Jaguars | S | 3 | 23 | 7.7 | 11 | 0 | 2 | 16 | 8.0 | 9 | 0 | L | 27-28 |
| 12/04 | Broncos | S | 6 | 34 | 5.7 | 13 | 0 | 2 | 9 | 4.5 | 10 | 0 | W | 10-9 |
| 12/11 | at Steelers | S | 0 | 0 | 0.0 | 0 | 0 | 0 | 0 | 0.0 | 0 | 0 | W | 16-14 |
| 12/17 | at Browns | Р | 2 | 29 | 14.5 | 19 | 0 | 0 | 0 | 0.0 | 0 | 0 | L | 3-13 |
| 12/24 | Falcons | | | | | IN. | JURED RES | SERVE | | | | | W | 17-9 |
| 01/01 | Steelers | | | | | IN. | JURED RES | SERVE | | | | | L | 13-16 |
| 01/08 | at Bengals | | | | | IN. | JURED RES | SERVE | | | | | L | 16-27 |
| 2022 TO | OTALS | 14-13 | 37 | 407 | 11.0 | 31 | 3 | 12 | 84 | 7.0 | 18 | 1 | 10-7 | |

DEVIN DUVERNAY'S 2022 GXG POSTSEASON STATISTICS (RAVENS)

| | | | | REC | EIVING | | | | RU: | SHING | | | | |
|---------|------------|-----|-----|------|--------|----|----------|-------|------|-------|----|----|-----|-------|
| DATE | OPPONENT | P/S | NO. | YDS. | AVG. | LG | TD | NO. | YDS. | AVG. | LG | TD | W/L | SCORE |
| 01/15 | at Bengals | | | | | IN | JURED RE | SERVE | | | | | L | 17-24 |
| 2022 TO | TALS | 0-0 | 0 | 0 | 0.0 | 0 | 0 | 0 | 0 | 0.0 | 0 | 0 | 0-1 | |

DEVIN DUVERNAY'S 2022 GXG REGULAR-SEASON STATISTICS (RAVENS)

ST

| DATE | OPPONENT | P/S | TK | S | Α | FF | FR | W/L/T | SCORE |
|---------|---------------|-------|----|---|-----------------|----|----|-------|-------|
| 09/11 | at Jets | S | 0 | 0 | 0 | 0 | 0 | W | 24-9 |
| 09/18 | Dolphins | S | 0 | 0 | 0 | 0 | 0 | L | 38-42 |
| 09/25 | at Patriots | S | 0 | 0 | 0 | 0 | 0 | W | 37-26 |
| 10/02 | Bills | S | 0 | 0 | 0 | 0 | 0 | L | 20-23 |
| 10/09 | Bengals | S | 0 | 0 | 0 | 0 | 0 | W | 19-17 |
| 10/16 | at Giants | S | 0 | 0 | 0 | 0 | 0 | L | 20-24 |
| 10/23 | Browns | S | 0 | 0 | 0 | 0 | 0 | W | 23-20 |
| 10/27 | at Buccaneers | S | 0 | 0 | 0 | 0 | 0 | W | 27-22 |
| 11/07 | at Saints | S | 0 | 0 | 0 | 0 | 0 | W | 27-13 |
| 11/20 | Panthers | S | 0 | 0 | 0 | 0 | 0 | W | 13-3 |
| 11/27 | at Jaguars | S | 0 | 0 | 0 | 0 | 0 | L | 27-28 |
| 12/04 | Broncos | S | 0 | 0 | 0 | 0 | 0 | W | 10-9 |
| 12/11 | at Steelers | S | 0 | 0 | 0 | 0 | 0 | W | 16-14 |
| 12/17 | at Browns | Р | 0 | 0 | 0 | 0 | 1 | L | 3-13 |
| 12/24 | Falcons | | | | INJURED RESERVE | | | W | 17-9 |
| 01/01 | Steelers | | | | INJURED RESERVE | | | L | 13-16 |
| 01/08 | at Bengals | | | | INJURED RESERVE | | | L | 16-27 |
| 2022 TO | TALS | 14-13 | 0 | 0 | 0 | 0 | 1 | 10-7 | |

DEVIN DUVERNAY'S 2022 GXG POSTSEASON STATISTICS (RAVENS)

ST

| DATE | OPPONENT | P/S | TK | S | A | FF | FR ' | W/L | SCORE |
|---------|------------|-----|----|--------|------------|----|------|-----|-------|
| 01/15 | at Bengals | | | INJURE | ED RESERVE | | | L | 17-24 |
| 2022 TO | OTALS | | 0 | 0 | 0 | 0 | 0 | 0-1 | |

DEVIN DUVERNAY'S 2022 GXG REGULAR-SEASON STATISTICS (RAVENS)

| | | | | KICKO | FF RETURNS | ; | | | | PUNT RET | URNS | | | | |
|---------|---------------|-------|-----|-------|------------|------|---------|---------|----|----------|------|----|----|------|-------|
| DATE | OPPONENT | P/S | RET | YDS | AVG | LG | TD | NO | FC | YDS | AVG | LG | TD | W/L | SCORE |
| 09/11 | at Jets | S | 0 | 0 | 0.0 | 0 | 0 | 2 | 2 | 17 | 8.5 | 9 | 0 | W | 24-9 |
| 09/18 | Dolphins | S | 1 | 103 | 103.0 | 103t | 1 | 1 | 0 | 5 | 5.0 | 5 | 0 | L | 38-42 |
| 09/25 | at Patriots | S | 1 | 25 | 25.0 | 25 | 0 | 2 | 0 | 55 | 27.5 | 43 | 0 | W | 37-26 |
| 10/02 | Bills | S | 2 | 40 | 20.0 | 28 | 0 | 0 | 1 | 0 | 0.0 | 0 | 0 | L | 20-23 |
| 10/09 | Bengals | S | 1 | 15 | 15.0 | 15 | 0 | 1 | 1 | 4 | 4.0 | 4 | 0 | W | 19-17 |
| 10/16 | at Giants | S | 0 | 0 | 0.0 | 0 | 0 | 1 | 3 | 12 | 12.0 | 12 | 0 | L | 20-24 |
| 10/23 | Browns | S | 0 | 0 | 0.0 | 0 | 0 | 1 | 0 | 46 | 46.0 | 46 | 0 | W | 23-20 |
| 10/27 | at Buccaneers | S | 3 | 72 | 24.0 | 33 | 0 | 3 | 0 | 27 | 9.0 | 13 | 0 | W | 27-22 |
| 11/07 | at Saints | S | 0 | 0 | 0.0 | 0 | 0 | 0 | 3 | 0 | 0.0 | 0 | 0 | W | 27-13 |
| 11/20 | Panthers | S | 0 | 0 | 0.0 | 0 | 0 | 2 | 3 | 5 | 2.5 | 5 | 0 | W | 13-3 |
| 11/27 | at Jaguars | S | 1 | 6 | 6.0 | 6 | 0 | 0 | 0 | 0 | 0.0 | 0 | 0 | L | 27-28 |
| 12/04 | Broncos | S | 3 | 62 | 20.7 | 23 | 0 | 1 | 3 | 3 | 3.0 | 3 | 0 | W | 10-9 |
| 12/11 | at Steelers | S | 1 | 19 | 19.0 | 19 | 0 | 1 | 0 | 9 | 9.0 | 9 | 0 | W | 16-14 |
| 12/17 | at Browns | Р | 2 | 41 | 20.5 | 21 | 0 | 1 | 2 | 7 | 7.0 | 7 | 0 | L | 3-13 |
| 12/24 | Falcons | | | | | | INJURED | RESERVE | | | | | | W | 17-9 |
| 01/01 | Steelers | | | | | | INJURED | RESERVE | | | | | | L | 13-16 |
| 01/08 | at Bengals | | | | | | INJURED | RESERVE | | | | | | L | 16-27 |
| 2022 TO | TALS | 14-13 | 15 | 383 | 25.5 | 103T | 1 | 16 | 18 | 190 | 11.9 | 46 | 0 | 10-7 | |

DEVIN DUVERNAY'S 2022 GXG POSTSEASON STATISTICS (RAVENS)

| | | | | KICKOFF | RETURNS | | | | | PUNT RETI | JRNS | | | | |
|---------|------------|-----|-----|---------|---------|----|--------|-----------|----|-----------|------|----|----|-----|-------|
| DATE | OPPONENT | P/S | RET | YDS | AVG | LG | TD | NO | FC | YDS | AVG | LG | TD | W/L | SCORE |
| 01/15 | at Bengals | | | | | | INJURE | D RESERVE | Ē | | | | | L | 17-24 |
| 2022 TO | TALS | 0-0 | 0 | 0 | 0.0 | 0 | 0 | 0 | 0 | 0 | 0.0 | 0 | 0 | 0-1 | |

- Activated from Reserve/Physically Unable to Perform (PUP) on 10/22/22
- Placed on Reserve/Physically Unable to Perform (PUP) on 8/26/22
- Placed on Injured Reserve (knee) on 9/10/21
- Signed a two-year extension (through 2023) with the Ravens on 6/7/21
- Activated from the Ravens' practice squad on 10/13/18
- Signed to Baltimore's practice squad on 9/2/18
- Signed with Baltimore as a rookie free agent on 5/4/18

— CAREER HIGHLIGHTS —

- Owns the most rushing TDs (13) and rushing yards (2,585) by an undrafted player in Ravens franchise history
- Is one of only two players in league history to start their career with three-straight seasons (2018-20) of 700-plus rushing yards and at least 5 yards per carry, along with All-Pro Nick Chubb
- Surpassed 700 rushing yards (723) in 2020 alongside QB Lamar Jackson (1,005) and RB J.K. Dobbins (805)...The 2020 Ravens joined the 2019 Ravens and 2011 Panthers as the only teams ever with three 700-yard rushers...The 2022 Bears have since joined that prestigious group
- In 2020, recorded a career-high 723 rushing yards and 6 TDs on 144 attempts for the NFL's No. 1 ranked rushing attack (191.9 ypg), which produced the third-most yards (3,071) ever in a 16-game NFL season...Also added a career-high 9 receptions for 129 yards...Baltimore tallied a franchise-record 24 rushing TDs, also producing the NFL's seventh-best scoring offense (29.3 ppg) and fourth-best third-down offense (48.8%)
- In 2019, rushed for 711 yards and 2 TDs on 133 attempts for the NFL's No. 1 scoring offense (33.2 ppg) and helped set new single-season franchise records for total TDs (64), points (531), rushing yards (3,296) and total net yards (6,521)...The Ravens became the first team in NFL history to to average at least 200 rushing (206.0) and 200 net passing (201.6) yards per game in a season
- Rushed for a career-high 130 yards on 21 attempts and helped the Ravens set a new NFL single-season record for rushing yards (3,296) in the 28-10 victory vs. Pit. (12/29/19)
- As a rookie In 2018, posted a team-high 718 rushing yards and 2 TDs on 137 carries for the NFL's second-ranked rushing attack (152.6 ypg)
- In 2018, despite not playing until Week 6, finished fifth in the NFL in rushing yards by a rookie RB (second among undrafted players behind Denver's Phillip Lindsay)

- Rushed for over 100 yards, finishing with 118 on 23 carries (5.1 avg.) in the 34-17 win vs. Oak. (11/25/18)...Became the second rookie in franchise history to have back-to-back 100yard rushing games (Jamal Lewis, 2000, Weeks 12-13)
- Rushed for 115 yards and his first-career TD on 17 carries in the 24-21 win vs. Cin. (11/18/18)...Added a successful 2point conversion run that tied the score...Edwards' 115 rushing yards were the most ever by a Ravens' rookie who signed as an undrafted free agent...Edwards and QB Lamar Jackson (119) became the first rookie RB-QB teammates to each rush for 100 yards in a game in NFL history

— PERSONAL —

- Born in the middle of the Liberian Civil War, Edwards and his family fled the violence to find a better life in the U.S.
- During the 2020 offseason, began his rapping career under the moniker "Gusto"
- Earned a bachelor's degree from Miami, and while at Rutgers, was a graduate student in the adult & continuing education program

2022: (BALTIMORE RAVENS – 9/4, 1/0)

- Appeared in nine games (four starts), registering 87 carries for 433 yards (5.0 avg.) and 3 TDs as an essential component to Baltimore's No. 2-ranked rush offense (160.2 ypg), which produced the league's most rushes (88) of 10+ yards and most games (12) with 150+ rushing yards
- Posted a season-high 99 rushing yards on 11 attempts (9.0 avg.) for a Ravens ground game that registered 184 yards in the 17-9 victory vs. Atl. (12/24)
- Tallied a team-high 65 rushing yards in 11 attempts (5.9 avg.) for a Baltimore rushing attack that totaled a season-high 231 rushing yards on 33 attempts (7.0 avg.) in the 27-22 win at TB (10/27)...The Ravens extended their streak of consecutive games with at least 150 rushing yards to seven
- Produced 16 rushes for 66 yards and 2 TDs in his first game back since the 2020 season, leading a Baltimore rushing attack that recorded its sixth-consecutive game with at least 150 rushing yards (160) in the 23-20 win vs. Cle. (10/23)...Posted his second-career (also 12/14/20 at Cle.) multi-score game

2021: (BALTIMORE RAVENS – 0/0, INJURED RESERVE)

 Spent the entire 2021 campaign on Injured Reserve (knee), after sustaining the injury in practice just before the Week 1 game at LV

2020: (BALTIMORE RAVENS – 16/6, 2/1)

- Recorded a career-high 723 rushing yards and 6 TDs on 144 attempts for the NFL's No. 1 ranked rushing attack (191.9 ypg), which produced the third-most yards (3,071) ever in a 16-game NFL season... Surpassed 700 rushing yards alongside QB Lamar Jackson and RB J.K. Dobbins, as the 2020 Ravens joined the 2019 Ravens and 2011 Panthers as the only teams ever with three 700-yard rushers in an NFL season... Also added a career-high 9 receptions for 129 yards... Baltimore tallied a franchise-record 24 rushing TDs, also producing the NFL's seventh-best scoring offense (29.3 ppg) and fourth-best third-down offense (48.8%)
- Posted 38 rushing yards on 8 carries as part of a Baltimore rushing attack that totaled a postseason franchise-record 236 rushing yards and a 6.7 yards-per-carry mark in the 20-13 Wild Card Playoff win at Ten. (1/10/21)
- Posted 60 rushing yards on 12 carries as part of the Ravens'
 404-yard rushing attack in the 38-3 win at Cin. (1/3/21)...The
 404 rushing yards set a franchise single-game high, also
 standing as the fourth most in an NFL game since 1950 and
 the second most since the 1970 merger...Baltimore
 registered its fifth-consecutive victory to earn the franchise's
 third-straight playoff berth
- Recorded a team-high 85 rushing yards on 15 attempts, while adding 37 receiving yards on 2 receptions in the 27-13 win vs. NYG (12/27)...Led the Ravens' 249-yard rushing output, as Baltimore eclipsed 200 rushing yards for an NFL-high fifth time this season
- Tallied 49 yards and 2 TDs on 7 carries in the 47-42 win at Cle. (12/14)...The two-rushing-TD performance marked the first multi-score game of his career...Also teamed with QB Lamar Jackson to become the first duo in Ravens history to register 2+ rushing touchdowns in the same game
- Tallied a season-high 101 rushing yards on 7 carries (14.4 avg) for a ground attack that produced a season-high 294 yards (the fourth most in single-game franchise history) vs. Dal. (12/8)
- Capitalized on a Baltimore takeaway (DB/LB Anthony Levine FR) with a 1-yard TD run at Pit. (12/2)
- Produced 42 rushing yards on 7 careers (6.0 avg), adding a career-long 31-yard reception at NE (11/15)...Moved the sticks on a third-down carry in the first quarter and a key fourth-down carry in the third quarter, leading to a WR Willie Snead IV TD reception that made it a one-score deficit
- Capped off a 10-play, 54-yard drive with a 1-yard TD run in the third quarter to give Baltimore a lead it never relinquished in the 24-10 win at Ind. (11/8)...Baltimore scored 17 unanswered in the second half to capture the victory and set an NFL record with its 31st-straight game scoring at least 20 points
- Contributed to Baltimore's 265-yard rushing output with 87 rushing yards and 1 TD against the league's second-ranked run defense entering the game (68.8 yards) vs. Pit. (11/1)...Baltimore's 265 rushing yards were the most the Ravens have had in a game vs. Pittsburgh and the most the Steelers have allowed since 1993 (267 vs. Seattle)

- Tallied 26 rushing yards and his first rushing TD of the season in the 30-28 win at Phi. (10/18)
- Tallied a game-high 73 rushing yards on 10 carries as a key member of a Baltimore rushing attack that totaled 230 yards in the 33-16 win at Hou. (9/20)

2019: (BALTIMORE RAVENS – 16/1, 1/0)

- Rushed for 711 yards and 2 TDs for the NFL's No. 1 scoring offense (33.2 ppg)...Helped set new single-season franchise records for total TDs (64), points (531), rushing yards (3,296) and total net yards (6,521)
- The Ravens became the first team in NFL history to average at least 200 rushing (206.0) and 200 net passing (201.6) yards per game in a season
- Rushed for a career-high 130 yards on 21 attempts and helped the Ravens set a new NFL single-season record for rushing yards (3,296) in the victory vs. Pit. (12/29)...Marked the fifth 100-yard rushing game of his career
- Totaled 35 yards on 5 carries, helping set a new singleseason franchise record for rushing yards vs. NYJ (12/12)
- Contributed 55 yards on 14 carries as part of the Ravens' 480 yards of offense (including a season-high 285 rushing) in the win at LAR (11/25)
- Contributed 112 rushing yards and 1 TD on 8 attempts as part
 of the Ravens' 256 rushing yards in the 41-7 victory vs. Hou.
 (11/17)...His 63-yard TD marked a career long and is the
 Ravens' longest rush of the season
- Recorded 27 yards and 1 TD on 7 carries to help Baltimore produce 210 rushing yards in the 37-20 victory vs. NE (11/3)...His 12-yard score marked his first TD of the season and the third of his career
- Gained 35 yards on 8 carries as part of Baltimore's 199 total rushing yards in the 30-16 win at Sea. (10/20)
- Posted 34 yards on 6 carries, helping Baltimore produce 497 yards of offense in the 23-17 victory vs. Cin. (10/13)
- Tallied 56 rushing yards on 17 carries, contributing to 643 yards of total offense and 59 points scored (both franchise records) in the 59-10, season-opening victory at Mia. (9/8)

2018: (BALTIMORE RAVENS – 11/6, 1/1)

- Posted a team-high 718 rushing yards and 2 TDs on 137 carries for the NFL's second-ranked rushing attack (152.6 ypg)...Baltimore finished with the then-second-most rushing yards (2,441) in franchise single-season history...Despite not playing until Week 6, finished fifth in the NFL in rushing yards by a rookie running back (second among undrafted players behind Denver's Phillip Lindsay)
- Contributed 76 of the team's 296 rushing yards in the 26-24 win vs. Cle. (12/30)...The 296 yards set a season high and stand as the third most in franchise single-game history
- Led the team with 92 rushing yards on 14 carries, adding a 13-yard catch, in the 22-10 win at LAC (12/22)...Baltimore rushed for at least 150 yards in the sixth-consecutive game

- Produced a game-high 104 yards on 19 carries in the win vs. TB (12/16)...With 242 rushing yards, Baltimore rushed for over 190 yards in its fifth-straight game, marking the NFL's first such occurrence by a team since 1976 (Steelers)
- Recorded 16 carries for 67 yards at KC (12/9), contributing to the Ravens' 194 rushing yards...Baltimore became the first team since 2003 (Denver) to rush for at least 190 yards in four-consecutive games
- Led the team with 21 carries for 82 yards in the 26-16 win at Atl. (12/2), helping the Ravens rush for 207 yards...Marked the first time in franchise history Baltimore rushed for at least 200 yards in three-consecutive games
- For the second-straight week, rushed for over 100 yards, finishing with 118 on 23 carries (5.1 avg.) in the 34-17 win vs. Oak. (11/25)...Became the second rookie in franchise history to have back-to-back 100-yard rushing games (Jamal Lewis, 2000, Weeks 12-13)...Edwards became the sixth undrafted rookie in the NFL's common draft era to produce 100-plus rushing yards in consecutive games
- Rushed for 115 yards and his first-career TD on 17 carries in the 24-21 win vs. Cin. (11/18)...Added a successful 2-point conversion run that tied the score at 21 late in the third quarter...Edwards' 115 rushing yards are the most ever by a Ravens' rookie who signed as an undrafted free agent...Edwards and QB Lamar Jackson (119) became the first rookie RB-QB teammates to each rush for 100 yards in a game in NFL history

— COLLEGE —

- Spent the first four years (2013-16) of his career playing for the Miami Hurricanes and then transferred to Rutgers as a fifth-year senior in 2017
- Starting all 12 games at Rutgers in 2017, split the Homer Hazel Award for the team's MVP with Sebastian Joseph...Rushed for 512 yards in conference play, the most by a Scarlet Knight in a season since Rutgers joined the Big Ten Conference
- Saw action in 11 games as a redshirt junior (2016) at Miami, totaling 290 rushing yards and 1 TD on 59 carries
- Received a medical redshirt in 2015 after sustaining a season-ending foot injury in a scrimmage

— HIGH SCHOOL —

- Prepped at Tottenville (Staten Island, NY) HS, where he led his team to the playoffs by rushing for 868 yards and 11 TDs as a senior
- Was a three-star recruit by ESPN, 247Sports, Rivals and Scout... Rated as nation's No. 1 fullback by Rivals...Rated No. 40 nationally among running backs by 247Sports and No. 46 by Scout





— EDWARDS' COMMUNITY IMPACT —

- Partnered with the United Way of Central Maryland to adopt and provide holiday gifts to a family in need (2022)
- Visited the Boys and Girls Club to interact with students and pass out holiday gifts (2022)
- Visited Bay Brooke Middle School to recognize 50 students apart of the United Way's On Track 4 Success program (2022)
- Supported local Baltimore County students with a shopping spree and back-to-school backpacks filled with supplies at Dick's Sporting Goods (2021-22)
- Participated in the Baltimore Ravens' annual organization-wide volunteer day to establish new educational spaces at Baltimore City's Franklin Square Elementary/Middle School (2022)
- Hosted annual Gus Edwards Fun Day at his alma mater in Staten Island, New York (2022)
- Participated in annual Play Like a Raven Football Clinic, hosted at M&T Bank Stadium (2022)
- Hosted a bike giveaway alongside his Gus the Bus Foundation to support students and their attendance efforts at his childhood elementary school in Staten Island, NY (2021)
- Partnered with UnitedHealthcare to help beautify the school grounds of Cradlerock (Columbia, MD) Elementary School...Spent an afternoon painting, weeding and rejuvenating a basketball court (2021)
- Attended the Ravens' annual Holiday Helpers event at Target to shop for gifts with Baltimore youth in need (2019)
- Held a Q&A session with students alongside Bright Future Mental Health Services (2019)
- Joined teammates to sign autographs and play games during the Ravens' A Purple Evening, the team's annual event dedicated to female fans (2019)
- Participated in the organization-wide day of service, Caw to Action a celebration of the NFL's Huddle for 100 initiative (2019)
- Participated in Anthony Levine Sr.'s 10th Annual Home Run Derby & Softball Game with Ravens teammates (2019)
- Assisted with director of player engagement Jameel McClain's 53 Families Foundation Football & Fitness Clinic (2019)
- Participated in the Ravens' Signature Project with M&T Bank to renovate the facility and visit with children at the Webster Kendrick Boys & Girls Club in Baltimore (2019)
- Participated in the Ravens' Hometown Huddle for a day of play at the UA House in downtown Baltimore to promote the Ravens' PLAY 60 message (2018)

| | | | GUS ED\ | NARDS' N | FL REGULAH | R SEASON F | RUSHING/R | ECEIVING | STATIST | ICS | | | |
|--------|--------|----|---------|----------|------------|------------|-----------|----------|---------|------|--------|----|----|
| | | | | | RU | SHING | | | | REC | EIVING | | |
| DATE | TEAM | GP | GS | NO. | YDS. | AVG. | LG | TD | NO. | YDS. | AVG. | LG | TD |
| 2018 | Ravens | 11 | 6 | 137 | 718 | 5.2 | 43 | 2 | 2 | 20 | 10.0 | 13 | 0 |
| 2019 | Ravens | 16 | 1 | 133 | 711 | 5.3 | 63t | 2 | 7 | 45 | 6.4 | 10 | 0 |
| 2020 | Ravens | 16 | 6 | 144 | 723 | 5.0 | 36 | 6 | 9 | 129 | 14.3 | 34 | 0 |
| 2021 | Ravens | 0 | 0 | 0 | 0 | 0.0 | 0 | 0 | 0 | 0 | 0.0 | 0 | 0 |
| 2022 | Ravens | 9 | 4 | 87 | 433 | 5.0 | 37 | 3 | 0 | 0 | 0.0 | 0 | 0 |
| NFL TO | TALS | 52 | 17 | 501 | 2,585 | 5.2 | 63T | 13 | 18 | 194 | 10.8 | 34 | 0 |

| | | | GUS E | DWARDS' | NFL POSTS | SEASON RU | SHING/RE | CEIVING | STATISTIC | S | | | |
|--------|--------|----|-------|------------|-----------|------------|----------|---------|-----------|------|--------|----|----|
| | | | | | RU | SHING | | | | REC | EIVING | | |
| DATE | TEAM | GP | GS | NO. | YDS. | AVG. | LG | TD | NO. | YDS. | AVG. | LG | TD |
| 2018 | Ravens | 1 | 1 | 8 | 23 | 2.9 | 5 | 0 | 0 | 0 | 0.0 | 0 | 0 |
| 2019 | Ravens | 1 | 0 | 3 | 20 | 6.7 | 19 | 0 | 0 | 0 | 0.0 | 0 | 0 |
| 2020 | Ravens | 2 | 1 | 18 | 80 | 4.4 | 12 | 0 | 0 | 0 | 0.0 | 0 | 0 |
| 2022 | Ravens | 1 | 0 | 12 | 39 | 3.3 | 9 | 0 | 1 | 13 | 13.0 | 13 | 0 |
| NEI TO | PIAT | 5 | 2 | A 1 | 162 | <i>4</i> n | 10 | n | 1 | 13 | 13.0 | 13 | n |

| | | | GUS I | EDWARDS' NFL REGULAR | SEASON SPECIAL TEA | MS STATISTICS | | |
|--------|--------|----|-------|----------------------|--------------------|---------------|----|----|
| DATE | TEAM | GP | GS | TK | S | Α | FF | FR |
| 2018 | Ravens | 11 | 6 | 0 | 0 | 0 | 0 | 0 |
| 2019 | Ravens | 16 | 1 | 2 | 2 | 0 | 0 | 0 |
| 2020 | Ravens | 16 | 6 | 0 | 0 | 0 | 0 | 0 |
| 2021 | Ravens | 0 | 0 | 0 | 0 | 0 | 0 | 0 |
| 2022 | Ravens | 9 | 4 | 0 | 0 | 0 | 0 | 0 |
| NFL TO | TALS | 52 | 17 | 2 | 2 | 0 | 0 | 0 |

| | | | GUS EDV | VARDS' NFL POSTSEAS | ON SPECIAL TEAM | IS STATISTICS | | |
|--------|--------|----|---------|---------------------|-----------------|---------------|----|----|
| DATE | TEAM | GP | GS | TK | S | A | FF | FR |
| 2018 | Ravens | 1 | 1 | 0 | 0 | 0 | 0 | 0 |
| 2019 | Ravens | 1 | 0 | 0 | 0 | 0 | 0 | 0 |
| 2020 | Ravens | 2 | 1 | 0 | 0 | 0 | 0 | 0 |
| 2022 | Ravens | 1 | 0 | 0 | 0 | 0 | 0 | 0 |
| NFL TO | TALS | 5 | 2 | 0 | 0 | 0 | 0 | 0 |

GUS EDWARDS' SINGLE-GAME HIGHS: RUSHING/RECEIVING

Rush Attempts Rushing Yards Rushing Average Longest Runs Rushing TDs

23 vs. Oakland Raiders, Nov 25, 2018 130 vs. Pittsburgh Steelers, Dec 29, 2019 14.4 vs. Dallas Cowboys, Dec 08, 2020 63t vs. Houston Texans, Nov 17, 2019 2 vs. Cleveland Browns, Oct 23, 2022

...1 more at 2.

Receptions 2 vs. New York Giants, Dec 27, 2020

...3 more at 2.

Receiving Yards Longest Receptions All-Purpose Yards Special Teams Tackles Most TDs

Miscellaneous Tackles

37 vs. New York Giants. Dec 27, 2020 34 vs. Jacksonville Jaquars. Dec 20, 2020 132 vs. Pittsburgh Steelers, Dec 29, 2019 2 at Pittsburgh Steelers, Oct 06, 2019 2 vs. Cleveland Browns, Oct 23, 2022

...1 more at 2.

1 at Indianapolis Colts, Nov 08, 2020

...2 more at 1.

GUS EDWARDS' SINGLE-GAME HIGHS - POSTSEASON: RUSHING/RECEIVING

Rush Attempts Rushing Yards Rushing Average 12 at Cincinnati Bengals, Jan 15, 2023 42 at Buffalo Bills, Jan 16, 2021 4.8 at Tennessee Titans, Jan 10, 2021

Longest Runs Longest Receptions All-Purpose Yards

19 vs. Tennessee Titans, Jan 11, 2020 13 at Cincinnati Bengals, Jan 15, 2023 52 at Cincinnati Bengals, Jan 15, 2023

GUS EDWARDS' 100-YARD RUSHING GAMES [6]: REGULAR SEASON

| DATE | TEAM | ATT. | YDS. | AVG. | LG | TD |
|----------|------------|------|------|------|-----|----|
| 11/18/18 | BENGALS | 17 | 115 | 6.8 | 17 | 1 |
| 11/25/18 | RAIDERS | 23 | 118 | 5.1 | 19 | 0 |
| 12/16/18 | BUCCANEERS | 19 | 104 | 5.5 | 26 | 1 |
| 11/17/19 | TEXANS | 8 | 112 | 14.0 | 63t | 1 |
| 12/29/19 | STEELERS | 21 | 130 | 6.2 | 38 | 0 |
| 12/08/20 | COWBOYS | 7 | 101 | 14.4 | 36 | 0 |

GUS EDWARDS' 2022 GXG REGULAR-SEASON STATISTICS (RAVENS)

RUSHING RECEIVING OPPONENT P/S W/L SCORE DATE LG TD TD 09/11 at Jets RESERVED/PUP W 24-9 09/18 Dolphins RESERVED/PUP Τ 38-42 09/25 at Patriots RESERVED/PUP W 37-26 10/02 Bills RESERVED/PUP L 20-23 RESERVED/PUP 10/09 Bengals W 19-17 RESERVED/PUP 10/16 at Giants L 20-24 10/23 Browns S 16 66 4.1 12 0 0 0.0 0 0 W 23-20 W 10/27 at Buccaneers Р 11 65 5.9 22 0 0 0 0.0 0 0 27-22 ON INACTIVE LIST W 11/07 at Saints 27-13 11/20 **Panthers** ON INACTIVE LIST W 13-3 S 16 52 3.3 0 0.0 0 0 27-28 11/27 at Jaguars 16 1 12/04 S 12 0 W 10-9 Broncos 6 2.0 0.0 0 Ρ 66 16 0 N 0 W 16-14 12/11 at Steelers 13 5.1 0 0 0.0 Ρ 12/17 at Browns 7 55 7.9 25 0 0 0 0.0 0 0 L 3-13 12/24 Falcons Ρ 11 99 9.0 37 0 0 0 0.0 0 0 W 17-9 Р 2 01/01 Steelers 3 2 0.7 0 0 0 0 0 L 13-16 0.0 01/08 at Bengals S 4 16 4.0 11 0 0 0 0.0 0 0 16-27 **2022 TOTALS** 9-4 87 433 5.0 37 3 0.0 0 10-7

GUS EDWARDS' 2022 GXG POSTSEASON STATISTICS (RAVENS)

| | | | | KU | SHING | | | | KEU | EIVING | | | |
|---------|------------|-----|-----|------|-------|----|----|-----|------|--------|----|-------|---------|
| DATE | OPPONENT | P/S | NO. | YDS. | AVG. | LG | TD | NO. | YDS. | AVG. | LG | TD W/ | L SCORE |
| 01/15 | at Bengals | Р | 12 | 39 | 3.3 | 9 | 0 | 1 | 13 | 13.0 | 13 | 0 L | 17-24 |
| 2022 TO | TALS | 1-0 | 12 | 39 | 3.3 | 9 | 0 | 1 | 13 | 13.0 | 13 | 0 0- | 1 |

 Daniel Faalele was selected by the Ravens in the fourth round (110th overall) of the 2022 NFL Draft...Was the first of six Ravens' draft picks (CB Jalyn Armour-Davis, 119th; TE Charlie Kolar, 128th; P Jordan Stout, 130th; TE Isaiah Likely, 139th and CB Damarion Williams, 141st) in the round

— CAREER HIGHLIGHTS —

- Appeared in 16 games (one start) as a rookie in 2022, seeing action on 170 offensive snaps (16%) and 71 special teams snaps (18%)
- Filled in for injured LTs Ronnie Stanley and Patrick Mekari, making his first-career start, vs. Buf. (10/2/22)...Helped protect QB Lamar Jackson and secure running lanes for a ground game that totaled 162 yards and 1 TD
- Saw his first significant action on the offensive line (54 snaps), filling in at LT for the injured OL Patrick Mekari (ankle), in the 37-26 win at NE (9/25/22)...Blocked on an Oline that helped Baltimore rush for a season-high 188 yards and 1 TD on 26 carries (7.2 avg.)...Protected QB Lamar Jackson, who produced the second game in NFL history (also QB Randall Cunningham in 1990) with 4 passing TDs, 100 rushing vards and 1 rushing TD

- PERSONAL -

- Grew up in Melbourne, Australia, where he originally played basketball and rugby when he was younger...Moved to the U.S. (Bradenton, FL) to attend IMG Academy and began playing football in 2016
- Was originally discovered as a football prospect by a University of Hawaii coaching staffer who was recruiting in Australia...Faalele later participated in a "satellite football camp" in Australia that was organized by Michigan head coach Jim Harbaugh, the brother of Ravens head coach John
- In 2019, was featured in GO Australia as one of "Australia's 50 Greatest Living Athletes"
- Has one younger brother (Taylor), who currently attends IMG Academy and is a defensive lineman
- Was roommates with Ravens WR Rashod Bateman while they were teammates at Minnesota
- Graduated with a degree in business and marketing...Enjoys building computers in his spare time
- Last name pronounced: FAH-ah-LAY-lay

2022: (BALTIMORE RAVENS – 16/1, 1/0)

- Appeared in 16 games (one start) as a rookie, seeing action on 170 offensive snaps (16%) and 71 special teams snaps (18%)...Made his first-career start vs. Buf. (10/2)
- Filled in for injured LTs Ronnie Stanley and Patrick Mekari, making his first-career start, vs. Buf. (10/2)...Helped protect QB Lamar Jackson and secure running lanes for a ground game that totaled 162 yards and 1 TD
- Saw his first significant action on the offensive line (54 snaps), filling in at LT for the injured OL Patrick Mekari (ankle), in the 37-26 win at NE (9/25)...Blocked on an O-line that helped Baltimore rush for a season-high 188 yards and 1 TD on 26 carries (7.2 avg.)...Protected QB Lamar Jackson, who produced the second game in NFL history (also QB Randall Cunningham in 1990) with 4 passing TDs, 100 rushing yards and 1 rushing TD

— COLLEGE —

- Starting 31 of 34 career games, helped Minnesota produce a 23-11 record in contests in which he played
- Scored a 2-yard rushing TD against West Virginia in the Guaranteed Rate Bowl, which was his last collegiate game
- As a senior in 2021, helped the Gophers to a 9-4 record by blocking for an offense that totaled 4,681 yards and 25.5 ppg
- As a sophomore in 2019, helped block for an offense that registered 5,616 yards (third most in school history), for a school-record 3,293 passing yards and 443 points scored (second most in school history)5
- His college honors include: Senior Bowl invitation (2022); first-team All-Big Ten by the coaches (2021); second-team All-Big Ten by the *Associated Press* (2021); third-team All-Big Ten by the media (2021); Polynesian College Football Player of the Year Finalist (2021); Academic All-Big Ten (2020-21); honorable mention All-Big Ten (2018-19); Minnesota's Outstanding Offensive Freshman (2018)

- HIGH SCHOOL -

- Attended IMG Academy (Bradenton, FL) from 2016-17, when he first learned to play competitive football
- In 2017, helped IMG produce an undefeated season by anchoring an offense that averaged 27.8 points and 177 rushing yards per game
- In 2016, only practiced with the team as he became acclimated to the sport of football

77 DANIEL FAALELE

— FAALELE'S COMMUNITY IMPACT —

- Participated in the Baltimore Ravens' annual organization-wide volunteer day to build a state-of-the-art playground and provide significant upgrades at Morrell Park Elementary/Middle School and Recreation Center in Baltimore City (2023)...The construction and renovation project marks a \$200,000 community investment fully funded by the Ravens Foundation, Inc., in partnership with KABOOM!, Heart of America, Baltimore City Public Schools and Baltimore City Recreation and Park
- Joined teammates and Ravens President, Sashi Brown, for the ribbon cutting ceremony of the new Ravens-themed playground in Northwest Regional Park (2022)
- Participated in the Baltimore Ravens' annual organization-wide volunteer day to establish new educational spaces at Baltimore
 City's Franklin Square Elementary/Middle School (2022)...Fully funded by the Ravens Foundation, Inc., the \$200,000
 investment project featured multiple renovations with the goal to provide inspiring and engaging learning spaces in Baltimore
 City...The event was coordinated in partnership with Heart of America, a national nonprofit focused on educational equity
 through space transformation and resource distribution

| | | | | DANIEL FAALELE'S NFL REGULAR SEASON STATISTICS |
|---------|--------|----|----|--|
| | | | | DANIEL FAALELE 3 NFL REDULAR SEASUN STATISTIES |
| DATE | TEAM | GP | GS | |
| 2022 | Ravens | 16 | 1 | |
| NFL TO | TALS | 16 | 1 | |
| | | | | |
| | | | | DANIEL FAALELE'S NFL POSTSEASON STATISTICS |
| D.4.T.F | TEAN | | | |
| DATE | TEAM | GP | GS | |
| 2022 | Ravens | 1 | 0 | |
| NFL TO | TALS | 1 | 0 | |

DANIEL FAALELE'S 2022 GXG REGULAR-SEASON STATISTICS (RAVENS)

| DATE | OPPONENT | P/S | | W/L | SCORE |
|---------|---------------|------|------------------|------|-------|
| 09/11 | at Jets | | ON INACTIVE LIST | W | 24-9 |
| 09/18 | Dolphins | Р | | L | 38-42 |
| 09/25 | at Patriots | Р | | W | 37-26 |
| 10/02 | Bills | S | | L | 20-23 |
| 10/09 | Bengals | Р | | W | 19-17 |
| 10/16 | at Giants | Р | | L | 20-24 |
| 10/23 | Browns | Р | | W | 23-20 |
| 10/27 | at Buccaneers | Р | | W | 27-22 |
| 11/07 | at Saints | Р | | W | 27-13 |
| 11/20 | Panthers | Р | | W | 13-3 |
| 11/27 | at Jaguars | Р | | L | 27-28 |
| 12/04 | Broncos | Р | | W | 10-9 |
| 12/11 | at Steelers | Р | | W | 16-14 |
| 12/17 | at Browns | Р | | L | 3-13 |
| 12/24 | Falcons | Р | | W | 17-9 |
| 01/01 | Steelers | Р | | L | 13-16 |
| 01/08 | at Bengals | Р | | L | 16-27 |
| 2022 TC | TALS | 16-1 | | 10-7 | |

DANIEL FAALELE'S 2022 GXG POSTSEASON STATISTICS [RAVENS]

| OPPONENT | P/S | W/L | S |
|------------|-----|-----|---|
| at Bengals | Р | L | 1 |
| 2 TOTALS | 1-0 | 0-1 | |

 Kyle Hamilton was selected by the Ravens in the first round (14th overall) of the 2022 NFL Draft...Was the first of two Ravens' draft picks (C Tyler Linderbaum, 25th overall) in the round...Declared for the draft following his junior season at Notre Dame

— HONORS —

• PFWA All-Rookie Team (2022)

— CAREER HIGHLIGHTS —

- Made four starts in 16 appearances during his rookie season in 2022, registering 55 tackles, 2 sacks, 5 PD and 1 FF...Led the special teams unit with 7 tackles...Helped Baltimore's defense rank in the Top 5 in four categories: No. 3 in points allowed per game (18.5), No. 3 in defensive red zone TD% (46.4), No. 3 in rushing yards per game (92.1) and No. 4 in third-down efficiency (34.9%)
- Tallied a team-high 9 tackles (5 solo) and 1 FF (which he recovered) at Cin. in the Wild Card Playoff (1/15/23)...Became the first player in Ravens history to record at least 1 FF and 1 FR in a playoff debut, helping hold the Bengals to 234 total yards
- Tallied a career-high 8 tackles (6 solo), 1 sack (-7 yards), 2
 TFL and 1 PD in his first-career start at Cle. (12/17/22)...
 Baltimore's defense limited Cleveland to 5-of-15 (33.3%) on
 third down and a 1-of-4 (25%) red zone TD efficiency

— PERSONAL —

- Father (Derrick) was a third-round draft pick by the New Jersey Nets in the 1988 after playing collegiately at Southern Mississippi...Derrick then played in several European basketball leagues, which is why Kyle was born in Greece...The family also lived in Italy, Israel and Russia for short periods before moving to Atlanta when Kyle was 3 years old
- Older brother (Tyler) played basketball at Penn and William & Mary...He currently works in marketing for Athletes First
- Is an avid golfer who has a 10 handicap
- Was one of four hosts of "Inside The Garage," a podcast produced with Notre Dame roommates Cam Hart, K.J. Wallace and Conor Ratigan
- Is a big fan of the rapper Drake and LeBron James
- Majored in marketing/marketing management at Notre Dame

2022: (BALTIMORE RAVENS – 16/4, 1/1)

- Made four starts in 16 appearances during his rookie season, registering 55 tackles, 2 sacks, 5 PD and 1 FF...Led the special teams unit with 7 tackles...Helped Baltimore's defense rank in the Top 5 in four categories: No. 3 in points allowed per game (18.5), No. 3 in defensive red zone TD% (46.4), No. 3 in rushing yards per game (92.1) and No. 4 in third-down efficiency (34.9%)
- Tallied a team-high 9 tackles (5 solo) and 1 FF (which he recovered) at Cin. in the Wild Card Playoff (1/15/23)...Became the first player in Ravens history to record at least 1 FF and 1 FR in a playoff debut, helping hold the Bengals to 234 total yards
- Tallied 6 tackles (5 solo) and 1 QBH to help force a thirddown incompletion vs. Pit. (1/1/23)
- Tallied a career-high 8 tackles (6 solo), 1 sack (-7 yards), 2
 TFL and 1 PD in his first-career start at Cle. (12/17)...
 Baltimore's defense limited Cleveland to 5-of-15 (33.3%) on
 third down and a 1-of-4 (25%) red zone TD efficiency
- Recorded 4 tackles (all solo), 1 TFL and 1 QBH before exiting
 the game with a knee injury in the third quarter of the 13-3
 win vs. Car. (11/20)...Baltimore's defense permitted season
 lows in points (3), total yards (205), rushing yards (36) and
 yards per play (3.8), while registering 4 sacks and 3
 takeaways (2 INTs & 1 FR)
- Tallied 5 tackles (all solo) and 1 ST tackle in the 27-13 win at NO (11/7)...Baltimore's defense limited New Orleans – which entered averaging 141.3 rushing yards per game – to 48 yards rushing on 15 attempts (3.2 avg.)
- Posted 3 tackles (2 solo), including his first-career sack (-8 yards), while adding 1 ST tackle in the 23-20 win vs. Cle. (10/23)...Baltimore's defense limited the Browns to 2-of-11 (18.2%) on third down...Became the first Ravens rookie defensive back since S Omar Brown (2012) to notch a sack
- Recorded his first-career FF (recovered by CB Marcus Peters) to halt a fourth-quarter drive in the 37-26 win at NE (9/25)...Baltimore's defense forced 4 turnovers (3 in the fourth quarter) for the first time since 2017 (12/17 at Cle.) and limited New England to 2-of-9 (22.2%) on third down
- Notched 3 solo tackles in his NFL debut in the 24-9 seasonopening win at NYJ (9/11)...Saw action on 42 defensive snaps, helping Baltimore's defense limit New York to 2-of-14 (14.3%) on third down

14 KYLE HAMILTON

— COLLEGE —

- Recorded 139 total tackles (97 solo), 8 INTs (1 returned for a TD) and 16 PD in 31 career games for the Irish
- Served as a team captain during his junior season (2021), playing in seven games and recording 35 tackles (19 solo), 3 INTs and 4 PD...Led a defense that allowed the nation's 15th-fewest points per game (19.7) and tied (UTSA) to produce the 10th-most takeaways (26)
- In 2020, helped lead Notre Dame to the College Football Playoff in a Rose Bowl berth against Alabama...Produced a career-high 63 tackles on the season, adding 1 INT and 6 PD
- Tallied a career-high 4 INTs as a freshman in 2019, helping Notre Dame tie for the nation's fourth-most takeaways (28)
- His college honors include: first-team All-American by AFCA (2021): first-team All-American by FWAA (2020-21): secondteam All-American by the Associated Press (2021): first-team All-American by Phil Steele (2020-21); first-team All-Independent by Phil Steele (2021); Bednarik Award Finalist (2021); Jim Thorpe Award Semifinalist (2021); Athlon Defensive Player of the Week (2021, Week 3); Walter Camp Defensive Player of the Week (2021, Week 3); Bednarik Award Player of the Week (2021, Week 3); Lott IMPACT Trophy Player of the Week (2021, Week 1); second-team All-American by AFCA (2020); second-team All-American by Walter Camp (2020); second-team All-American by The Athletic (2020); third-team All-American by the Associated Press (2020); first-team All-ACC by the coaches (2020); firstteam All-ACC by the Associated Press (2020); first-team All-ACC by Phil Steele (2020); Bednarik Award Semifinalist (2020): Freshman All-American by The Athletic (2019): Co-Defensive Newcomer of the Year by *Echoes* (2019)

- HIGH SCHOOL -

- Prepped at Marist (Atlanta, GA) HS, where he lettered three times playing safety and WR
- Recorded 75 tackles (42 solo) and 6 INTs on defense, also posting 41 receptions for 942 receiving yards and 7 TDs
- As a senior in 2018, garnered first-team All-Region 7-AAAA honors from *The Atlanta Journal Constitution...* Was also named the publication's Special Teams Player of the Year for his standout punt and kickoff return efforts (313 combined return yards, including a 97-yard KOR-TD) and 2 blocked kicks
- Was a 2018 finalist for the American Family Insurance Defensive Player of the Year award and was chosen to participate in the 2019 U.S. Army All-American Bowl in San Antonio
- Also lettered in basketball and received D-I scholarship offers to play the sport



— HAMILTON'S COMMUNITY IMPACT —

- Surprised 2023 Touchdown for Teachers award recipient, Keisha Nandalal of Fountain Green Elementary School, with a school visit congratulatory meet & greet (2023)
- Participated in Trading Places, meeting fans and serving as a grounds crew member for Southwest Airlines at BWI Thurgood Marshall Airport (2022)
- Joined teammates to sign autographs and play games during the Ravens' A Purple Evening, the team's annual event dedicated to female fans (2022)
- Joined teammates and Ravens President, Sashi Brown, for the ribbon cutting ceremony of the new Ravens-themed playground in Northwest Regional Park (2022)
- Participated in the Baltimore Ravens' annual organization-wide volunteer day to establish new educational spaces at Baltimore
 City's Franklin Square Elementary/Middle School (2022)...Fully funded by the Ravens Foundation, Inc., the \$200,000
 investment projectfeatured multiple renovations with the goal to provide inspiring and engaging learning spaces in Baltimore
 City...The event was coordinated in partnership with Heart of America, a national nonprofit focused on educational equity
 through space transformation and resource distribution

| | | | KY | LE I | HAM | IILTL | JN'S . | NFL F | REGU | LAR S | EASO | IN DE | FEN: | SIVE | STA | ATIS | TICS | ; | | | | | | | | | |
|--------|--------|----|----|------|-----|-------|--------|-------|------|-------|------|-------|-------|------|-----|------|------|-----|------|-----|----|---|----|----|----|-----|---|
| | | | | | | | TA | CKLES | | | | II | ITERC | EPTI | ONS | | | FUM | BLES | | | | ST | | | MIS | C |
| DATE | TEAM | GP | GS | TK | S | Α | TFL | YDS | SK | YDS | QBH | NO | YDS | LG | TD | PD | FF | FR | TD | YDS | TK | S | Α | FF | FR | S | Α |
| 2022 | Ravens | 16 | 4 | 55 | 41 | 14 | 4 | 20 | 2.0 | 15.0 | 5 | 0 | 0 | 0 | 0 | 5 | 1 | 0 | 0 | 0 | 7 | 5 | 2 | 0 | 0 | 0 | 0 |
| NFL TO | TALS | 16 | 4 | 55 | 41 | 14 | 4 | 20 | 2.0 | 15.0 | 5 | 0 | 0 | 0 | 0 | 5 | 1 | 0 | 0 | 0 | 7 | 5 | 2 | 0 | 0 | 0 | 0 |

14 KYLE HAMILTON

| | | | | KYL | E H | IAM | ILTO | N'S N | FL P | osts | EASOI | V DE | FENS | IVE S | STAT | TISTI | CS | | | | | | | | | | |
|--------|--------|----|----|-----|-----|-----|------|-------|------|------|-------|------|-------|-------|------|-------|----|------------|------|-----|----|---|----|----|----|-----|---|
| | | | | | | | T/ | CKLES | S | | | ı | NTERC | EPTI | ONS | | | FUM | BLES | ; | | | ST | | | MIS | C |
| DATE | TEAM | GP | GS | TK | S | Α | TFL | YDS | SK | YDS | QBH | NO | YDS | LG | TD | PD | FF | FR | TD | YDS | TK | S | Α | FF | FR | S | Α |
| 2022 | Ravens | 1 | 1 | 9 | 5 | 4 | 0 | 0 | 0.0 | 0.0 | 0 | 0 | 0 | 0 | 0 | 0 | 1 | 1 | 0 | 0 | 0 | 0 | 0 | 0 | 0 | 0 | 0 |
| NFL TO | TALS | 1 | 1 | 9 | 5 | 4 | 0 | 0 | 0.0 | 0.0 | 0 | 0 | 0 | 0 | 0 | 0 | 1 | 1 | 0 | 0 | 0 | 0 | 0 | 0 | 0 | 0 | 0 |

KYLE HAMILTON'S SINGLE-GAME HIGHS: DEFENSIVE

Total Tackles8 at Cleveland Browns, Dec 17, 2022Solo Tackles6 at Cleveland Browns, Dec 17, 2022Sacks1.0 at Cleveland Browns, Dec 17, 2022

Tackles For Loss Special Teams Tackles

Forced Fumbles

1 at New England Patriots, Sep 25, 2022 2 at Cleveland Browns, Dec 17, 2022 2 at Pittsburgh Steelers, Dec 11, 2022

...1 more at 1.0.

Passes Defensed 1 at Cincinnati Bengals, Jan 08, 2023

...4 more at 1.

KYLE HAMILTON'S SINGLE-GAME HIGHS - POSTSEASON: DEFENSIVE

Total Tackles9 at Cincinnati Bengals, Jan 15, 2023Forced Fumbles1 at Cincinnati Bengals, Jan 15, 2023Solo Tackles5 at Cincinnati Bengals, Jan 15, 2023Fumble Recoveries1 at Cincinnati Bengals, Jan 15, 2023

KYLE HAMILTON'S 2022 GXG REGULAR-SEASON STATISTICS (RAVENS)

| | | | | | | TA | CKLES | ; | | | IN | ITERC | EPTI | ONS | | - | FUM | BLES | 3 | | ; | ST | | | MIS | C | | |
|---------|---------------|------|----|----|----|-----|-------|-----|-----|-----|----|--------|------|-------|----|----|-----|------|-----|----|---|----|----|----|-----|---|------|-------|
| DATE | OPPONENT | P/S | TK | S | Α | SK | YDS | TFL | YDS | QBH | NO | YDS | LG | TD | PD | FF | FR | TD | YDS | TK | S | Α | FF | FR | S | Α | W/L | SCORE |
| 09/11 | at Jets | Р | 3 | 3 | 0 | 0.0 | 0.0 | 0 | 0 | 0 | 0 | 0 | 0 | 0 | 0 | 0 | 0 | 0 | 0 | 0 | 0 | 0 | 0 | 0 | 0 | 0 | W | 24-9 |
| 09/18 | Dolphins | Р | 4 | 1 | 3 | 0.0 | 0.0 | 0 | 0 | 0 | 0 | 0 | 0 | 0 | 1 | 0 | 0 | 0 | 0 | 0 | 0 | 0 | 0 | 0 | 0 | 0 | L | 38-42 |
| 09/25 | at Patriots | Р | 2 | 2 | 0 | 0.0 | 0.0 | 0 | 0 | 0 | 0 | 0 | 0 | 0 | 0 | 1 | 0 | 0 | 0 | 1 | 0 | 1 | 0 | 0 | 0 | 0 | W | 37-26 |
| 10/02 | Bills | Р | 0 | 0 | 0 | 0.0 | 0.0 | 0 | 0 | 0 | 0 | 0 | 0 | 0 | 0 | 0 | 0 | 0 | 0 | 0 | 0 | 0 | 0 | 0 | 0 | 0 | L | 20-23 |
| 10/09 | Bengals | Р | 0 | 0 | 0 | 0.0 | 0.0 | 0 | 0 | 0 | 0 | 0 | 0 | 0 | 0 | 0 | 0 | 0 | 0 | 0 | 0 | 0 | 0 | 0 | 0 | 0 | W | 19-17 |
| 10/16 | at Giants | Р | 2 | 0 | 2 | 0.0 | 0.0 | 0 | 0 | 0 | 0 | 0 | 0 | 0 | 0 | 0 | 0 | 0 | 0 | 0 | 0 | 0 | 0 | 0 | 0 | 0 | L | 20-24 |
| 10/23 | Browns | Р | 3 | 2 | 1 | 1.0 | 8.0 | 1 | 8 | 1 | 0 | 0 | 0 | 0 | 0 | 0 | 0 | 0 | 0 | 1 | 1 | 0 | 0 | 0 | 0 | 0 | W | 23-20 |
| 10/27 | at Buccaneers | Р | 2 | 2 | 0 | 0.0 | 0.0 | 0 | 0 | 1 | 0 | 0 | 0 | 0 | 1 | 0 | 0 | 0 | 0 | 1 | 0 | 1 | 0 | 0 | 0 | 0 | W | 27-22 |
| 11/07 | at Saints | Р | 5 | 5 | 0 | 0.0 | 0.0 | 0 | 0 | 0 | 0 | 0 | 0 | 0 | 0 | 0 | 0 | 0 | 0 | 1 | 1 | 0 | 0 | 0 | 0 | 0 | W | 27-13 |
| 11/20 | Panthers | Р | 4 | 4 | 0 | 0.0 | 0.0 | 1 | 0 | 1 | 0 | 0 | 0 | 0 | 0 | 0 | 0 | 0 | 0 | 0 | 0 | 0 | 0 | 0 | 0 | 0 | W | 13-3 |
| 11/27 | at Jaguars | | | | | | | | | | (| ON INA | CTI | VE LI | ST | | | | | | | | | | | | L | 27-28 |
| 12/04 | Broncos | Р | 5 | 4 | 1 | 0.0 | 0.0 | 0 | 0 | 0 | 0 | 0 | 0 | 0 | 0 | 0 | 0 | 0 | 0 | 0 | 0 | 0 | 0 | 0 | 0 | 0 | W | 10-9 |
| 12/11 | at Steelers | Р | 4 | 3 | 1 | 0.0 | 0.0 | 0 | 0 | 0 | 0 | 0 | 0 | 0 | 0 | 0 | 0 | 0 | 0 | 2 | 2 | 0 | 0 | 0 | 0 | 0 | W | 16-14 |
| 12/17 | at Browns | S | 8 | 6 | 2 | 1.0 | 7.0 | 2 | 12 | 1 | 0 | 0 | 0 | 0 | 1 | 0 | 0 | 0 | 0 | 0 | 0 | 0 | 0 | 0 | 0 | 0 | L | 3-13 |
| 12/24 | Falcons | S | 3 | 1 | 2 | 0.0 | 0.0 | 0 | 0 | 0 | 0 | 0 | 0 | 0 | 1 | 0 | 0 | 0 | 0 | 0 | 0 | 0 | 0 | 0 | 0 | 0 | W | 17-9 |
| 01/01 | Steelers | S | 6 | 5 | 1 | 0.0 | 0.0 | 0 | 0 | 1 | 0 | 0 | 0 | 0 | 0 | 0 | 0 | 0 | 0 | 0 | 0 | 0 | 0 | 0 | 0 | 0 | L | 13-16 |
| 01/08 | at Bengals | S | 4 | 3 | 1 | 0.0 | 0.0 | 0 | 0 | 0 | 0 | 0 | 0 | 0 | 1 | 0 | 0 | 0 | 0 | 1 | 1 | 0 | 0 | 0 | 0 | 0 | L | 16-27 |
| 2022 TO | TALS | 16-4 | 55 | 41 | 14 | 2.0 | 15.0 | 4 | 20 | 5 | 0 | 0 | 0 | 0 | 5 | 1 | 0 | 0 | 0 | 7 | 5 | 2 | 0 | 0 | 0 | 0 | 10-7 | |

KYLE HAMILTON'S 2022 GXG POSTSEASON STATISTICS (RAVENS)

| | | | | | | Т | ACKL | ES | | | II | NTERC | EPT | IONS | ; | | FUM | BLES | 3 | | | ST | | | MIS | C | | |
|---------|------------|-----|----|---|---|-----|------|-----|-----|-----|----|-------|-----|------|----|----|-----|------|-----|----|---|----|----|----|-----|---|-----|-------|
| DATE | OPPONENT | P/S | TK | S | Α | SK | YDS | TFL | YDS | QBH | NO | YDS | LG | TD | PD | FF | FR | TD | YDS | TK | S | Α | FF | FR | S | Α | W/L | SCORE |
| 01/15 | at Bengals | S | 9 | 5 | 4 | 0.0 | 0.0 | 0 | 0 | 0 | 0 | 0 | 0 | 0 | 0 | 1 | 1 | 0 | 0 | 0 | 0 | 0 | 0 | 0 | 0 | 0 | L | 17-24 |
| 2022 TO | TALC | 1_1 | 0 | 5 | 1 | 0.0 | 0.0 | | | Λ | | Λ | _ | 0 | Λ | 1 | 1 | Λ | Λ | _ | Λ | Λ | Λ. | Λ | Λ. | Λ | 0_1 | |



- Activated from Reserve/Non-Football Injury (NFI) list on 11/27/21
- Designated to return from NFI on 11/22/21
- Placed on Reserve/Non-Football Injury (NFI) list on 11/1/21
- Malik Harrison was selected by the Ravens in the third round (98th overall) of the 2020 NFL Draft...Was the third of four Ravens' picks (DT Justin Madubuike, WR Devin Duvernay and G Tyre Phillips) selected in the round

— CAREER HIGHLIGHTS —

- Saw action in 14 games (five starts) in 2021, producing 18 tackles and 2 TFL for the NFL's No. 1 run defense (84.5 ypg)...Added 7 special teams tackles, helping Baltimore's unit rank No. 1 in Football Outsiders' DVOA rating
- Saw action in 16 games (six starts) during his rookie campaign in 2020, totaling 36 tackles (21 solo), 1 TFL and 1 PD on defense, while adding 7 special teams tackles...Helped Baltimore's defense rank No. 2 in both points allowed (18.9) and third-down efficiency (34.0%)
- Notched a then-career-high 6 tackles (3 solo) and game-high 5 ST tackles (3 solo) in the 24-10 win at Ind. (11/8/20)... Baltimore's defense pitched a second-half shutout to help secure the team's 10th-consecutive road victory
- Started in his NFL debut, registering 4 solo tackles and 1 PD in the season-opening win vs. Cle. (9/13/20)...Baltimore's defense limited Cleveland to 0-for-3 on fourth down and 3of-12 (25%) on third down

- PERSONAL -

- Grew up just 15 minutes from Ohio State University, in Walnut Ridge, OH
- Majored in human development and family science

2022: (BALTIMORE RAVENS – 17/8, 1/0)

- Made eight starts in 17 games, notching 27 tackles on defense and 4 tackles on special teams...Blocked a fourth-quarter 60-yard FGA to preserve Baltimore's lead 23-20 lead vs. Cle. (10/23)...Helped Baltimore's defense rank in the Top 5 in four categories: No. 3 in points allowed per game (18.5), No. 3 in defensive red zone TD% (46.4), No. 3 in rushing yards per game (92.1) and No. 4 in third-down efficiency (34.9%)
- Blocked a 60-yard Cleveland FGA with 2:09 remaining in the game to help preserve Baltimore's 23-30 lead in the victory vs. Cle. (10/23)...Baltimore's defense limited the Browns to 2-of-11 (18.2%) on third down.
- Matched his single-game high in solo tackles (4) in the 24-9 season-opening win at NYJ (9/11)...Baltimore's defense limited New York to 2-of-14 (14.3%) on third down

2021: (BALTIMORE RAVENS – 14/5)

- Saw action in 14 games (five starts), producing 18 tackles and 2 TFL for the NFL's No. 1 run defense (84.5 ypg)...Added 7 special teams tackles, helping Baltimore's unit rank No. 1 in Football Outsiders' DVOA rating
- Registered 3 tackles and 1 ST stop in the 34-6 win vs. LAC, as Baltimore's defense posted a second-half shutout and limited the Chargers to a season-low 208 total yards and 6 points
- Posted 5 tackles and 1 TFL in the 23-7 win at Den. (10/3), as Baltimore's defense pitched a second-half shutout and limited the Broncos to a season-low 256 total yards

2020: (BALTIMORE RAVENS - 16/7, 2/1)

- Saw action in 16 games (six starts) during his rookie campaign, totaling 36 tackles (21 solo), 1 TFL and 1 PD on defense, while adding 7 special teams tackles...Helped Baltimore's defense rank No. 2 in both points allowed (18.9) and third-down efficiency (34.0%)
- Started at LB and made his postseason debut in the 20-13 Wild Card Round win at Ten. (1/10/21)...Recorded 2 tackles on defense and assisted on 1 special teams stop...Baltimore limited Tennessee to 4-of-12 (33%) on third down and held Derrick Henry to 40 rushing yards on 18 carries (2.2 ypc)
- Notched a then-career-high 6 defensive tackles (3 solo) and game-high 5 ST tackles (3 solo) in the 24-10 win at Ind. (11/8)...Baltimore's defense pitched a second-half shutout to help secure the team's 10th-consecutive road victory
- Started in his NFL debut, registering 4 solo tackles and 1 PD in the season-opening win vs. Cle. (9/13)...Baltimore's defense limited Cleveland to 0-for-3 on fourth down and 3of-12 (25%) on third down

— COLLEGE —

- Totaled 205 tackles (136 solo), 29 TFL, 10 sacks, 1 INT, 3 FRs and 9 PD at Ohio State
- Played in 52 games (28 starts) over four seasons
- Helped Ohio State reach three-consecutive outright Big Ten championships (2017-19)
- Led the team in tackles as a senior (75) and junior (81)
- Collected 16.5 TFL in his senior campaign...Only Andy Katzenmoyer (23, 1996), Ryan Shazier (17, 2012 and 22.5, 2013) and Matt Wilhelm (19.5, 2002) had more TFL from the LB position in Buckeyes' single-season history
- Was named first-team All-Big Ten by coaches (2019), thirdteam All-American by the AP (2019), honorable mention All-Big Ten by coaches and media (2018) and OSU Scholar Athlete (2016)

40 MALIK HARRISON

- HIGH SCHOOL -

- Prepped at Walnut Ridge (Columbus, OH) HS, where he was a three-year starting QB and rotated between safety and LB on defense...Also saw action as a punter
- Boasted a superb senior year in which he passed for 1,161 yards and 8 TDs, also rushing for 897 yards and 15 scores... Added 40 tackles and 5 sacks on defense
- Also led Walnut Ridge to its first basketball state title since 1971 during the 2014-15 season...Won an impromptu team slam dunk contest
- Competed in the long jump, high jump and broke the school record as a member of the 4x200 meter relay team



— HARRISON'S COMMUNITY IMPACT -

- Participated in Trading Places, meeting fans and serving as a grounds crew member for Southwest Airlines at BWI Thurgood Marshall Airport (2022)
- Distributed coats and cold-weather gear to individuals at the Helping Up Mission addiction and homeless shelter (2022)
- Joined Jameel McClain's 53 Families Thanksgiving event to serve a warm meal to families in need during the holiday (2022)
- Attended the Ravens High School Football Showdown at City Polytechnic High School to interact and give encouragement to both male and female student athletes (2022)
- Joined teammates to sign autographs and play games during the Ravens' A Purple Evening, the team's annual event dedicated to female fans (2022)
- Participated in the Baltimore Ravens' annual organization-wide volunteer day to establish new educational spaces at Baltimore City's Franklin Square Elementary/Middle School (2022)...Fully funded by the Ravens Foundation, Inc., the \$200,000 investment project featured multiple renovations with the goal to provide inspiring and engaging learning spaces in Baltimore City...The event was coordinated in partnership with Heart of America, a national nonprofit focused on educational equity through space transformation and resource distribution
- Surprised students in attendance at the CIAA Sports Clinic (2022)
- Attended Playground Groundbreaking of new Ravens-themed playground in Owings Mills (2022)
- Joined teammates to converse and take photos with fans during the Ravens' NFL Draft Party (2022)
- Assisted with director of player engagement Jameel McClain's 53 Families Foundation Football & Fitness Clinic (2022)
- Hosted a free youth football camp for children in his hometown of Columbus, OH, at his alma mater, Walnut Ridge HS (2021)
- Supported teammate Anthony Levine Sr.'s sixth annual 4Every1 Foundation Turkey Drive by distributing turkeys and sides to families in need (2021)

| | | | MA | LIK | HAF | RRIS | ON'S | NFL | REGL | JLAR | SEAS | ON D | EFEI | VSIV | E 51 | ATI | STIC | S | | | | | | | | | |
|--------|--------|----|----|-----|-----|------|--------|-------|--------|------|------|------|-------|-------|-------|-----|------|-----|------|-----|----|---|----|----|----|-----|---|
| | | | | | | | TA | CKLES | | | | II | NTERC | EPTI | ONS | | | FUM | BLES | 3 | | | ST | | | MIS | C |
| DATE | TEAM | GP | GS | TK | S | Α | TFL | YDS | SK | YDS | QBH | NO | YDS | LG | TD | PD | FF | FR | TD | YDS | TK | S | Α | FF | FR | S | Α |
| 2020 | Ravens | 16 | 7 | 36 | 21 | 15 | 1 | 1 | 0.0 | 0.0 | 0 | 0 | 0 | 0 | 0 | 1 | 0 | 0 | 0 | 0 | 8 | 5 | 3 | 0 | 0 | 0 | 0 |
| 2021 | Ravens | 14 | 5 | 18 | 11 | 7 | 2 | 3 | 0.0 | 0.0 | 0 | 0 | 0 | 0 | 0 | 0 | 0 | 0 | 0 | 0 | 7 | 3 | 4 | 0 | 0 | 0 | 0 |
| 2022 | Ravens | 17 | 8 | 27 | 19 | 8 | 1 | 5 | 0.0 | 0.0 | 0 | 0 | 0 | 0 | 0 | 0 | 0 | 0 | 0 | 0 | 4 | 1 | 3 | 0 | 0 | 0 | 0 |
| NFL TO | TALS | 47 | 20 | 81 | 51 | 30 | 4 | 9 | 0.0 | 0.0 | 0 | 0 | 0 | 0 | 0 | 1 | 0 | 0 | 0 | 0 | 19 | 9 | 10 | 0 | 0 | 0 | 0 |
| | | | | | | | uo o i | UO AU | - L DC | OTO | ACOL | LDE | TNO | U/E (| - T 4 | LOT | 100 | | | | | | | | | | |

| | | | | MAL | IK I | HAF | RISO | N'S N | IFL F | POSTS | EASO | N DE | FENS | IVE | STA | TIST | ICS | | | | | | | | | | |
|--------|--------|----|----|-----|------|-----|------|--------|-------|-------|------|------|-------|------|-----|------|-----|-----|------|-----|----|---|----|----|----|-----|----|
| | | | | | | | T/ | ACKLES | S | | | ı | NTERC | EPTI | ONS | | | FUM | BLES | ; | | | ST | | | MIS | 3C |
| DATE | TEAM | GP | GS | TK | S | A | TFL | YDS | SK | YDS | QBH | NO | YDS | LG | TD | PD | FF | FR | TD | YDS | TK | S | Α | FF | FR | S | Α |
| 2020 | Ravens | 2 | 1 | 2 | 0 | 2 | 0 | 0 | 0.0 | 0.0 | 0 | 0 | 0 | 0 | 0 | 0 | 0 | 0 | 0 | 0 | 2 | 0 | 2 | 0 | 0 | 0 | 0 |
| 2022 | Ravens | 1 | 0 | 0 | 0 | 0 | 0 | 0 | 0.0 | 0.0 | 0 | 0 | 0 | 0 | 0 | 0 | 0 | 0 | 0 | 0 | 0 | 0 | 0 | 0 | 0 | 0 | 0 |
| NEL TO | TALS | 3 | 1 | 2 | n | 2 | n | 0 | 0.0 | 0.0 | n | n | 0 | 0 | 0 | n | 0 | 0 | n | n | 2 | n | 2 | 0 | n | 0 | O |

MALIK HARRISON'S SINGLE-GAME HIGHS: DEFENSIVE

Total Tackles 7 vs. Tennessee Titans, Nov 22, 2020 **Tackles For Loss** 1 at New York Giants, Oct 16, 2022

Solo Tackles 4 at Cleveland Browns, Dec 17, 2022 ...3 more at 1.

5 at Indianapolis Colts, Nov 08, 2020 ...3 more at 4. **Special Teams Tackles**

Passes Defensed 1 vs. Cleveland Browns, Sep 13, 2020

MALIK HARRISON'S SINGLE-GAME HIGHS - POSTSEASON: DEFENSIVE

Total Tackles 2 at Tennessee Titans, Jan 10, 2021 **Special Teams Tackles** 1 at Buffalo Bills, Jan 16, 2021

...1 more at 1.



40 MALIK HARRISON

MALIK HARRISON'S 2022 GXG REGULAR-SEASON STATISTICS (RAVENS)

| | | | | | | TA | ACKLE | S | | | IN | TERC | EPTI | ONS | | | FUMI | BLES | ; | | ; | ST | | | MIS | C | | |
|---------|---------------|------|----|----|---|-----|-------|-----|-----|-----|----|------|------|-----|----|----|------|------|-----|----|---|----|----|----|-----|---|------|-------|
| DATE | OPPONENT | P/S | TK | S | Α | SK | YDS | TFL | YDS | QBH | NO | YDS | LG | TD | PD | FF | FR | TD | YDS | TK | S | Α | FF | FR | S | Α | W/L | SCORE |
| 09/11 | at Jets | S | 5 | 4 | 1 | 0.0 | 0.0 | 0 | 0 | 0 | 0 | 0 | 0 | 0 | 0 | 0 | 0 | 0 | 0 | 0 | 0 | 0 | 0 | 0 | 0 | 0 | W | 24-9 |
| 09/18 | Dolphins | S | 1 | 0 | 1 | 0.0 | 0.0 | 0 | 0 | 0 | 0 | 0 | 0 | 0 | 0 | 0 | 0 | 0 | 0 | 0 | 0 | 0 | 0 | 0 | 0 | 0 | L | 38-42 |
| 09/25 | at Patriots | Р | 1 | 0 | 1 | 0.0 | 0.0 | 0 | 0 | 0 | 0 | 0 | 0 | 0 | 0 | 0 | 0 | 0 | 0 | 0 | 0 | 0 | 0 | 0 | 0 | 0 | W | 37-26 |
| 10/02 | Bills | Р | 0 | 0 | 0 | 0.0 | 0.0 | 0 | 0 | 0 | 0 | 0 | 0 | 0 | 0 | 0 | 0 | 0 | 0 | 1 | 0 | 1 | 0 | 0 | 0 | 0 | L | 20-23 |
| 10/09 | Bengals | Р | 4 | 3 | 1 | 0.0 | 0.0 | 0 | 0 | 0 | 0 | 0 | 0 | 0 | 0 | 0 | 0 | 0 | 0 | 0 | 0 | 0 | 0 | 0 | 0 | 0 | W | 19-17 |
| 10/16 | at Giants | S | 5 | 4 | 1 | 0.0 | 0.0 | 1 | 5 | 0 | 0 | 0 | 0 | 0 | 0 | 0 | 0 | 0 | 0 | 0 | 0 | 0 | 0 | 0 | 0 | 0 | L | 20-24 |
| 10/23 | Browns | S | 1 | 0 | 1 | 0.0 | 0.0 | 0 | 0 | 0 | 0 | 0 | 0 | 0 | 0 | 0 | 0 | 0 | 0 | 0 | 0 | 0 | 0 | 0 | 0 | 0 | W | 23-20 |
| 10/27 | at Buccaneers | S | 3 | 2 | 1 | 0.0 | 0.0 | 0 | 0 | 0 | 0 | 0 | 0 | 0 | 0 | 0 | 0 | 0 | 0 | 0 | 0 | 0 | 0 | 0 | 0 | 0 | W | 27-22 |
| 11/07 | at Saints | S | 2 | 2 | 0 | 0.0 | 0.0 | 0 | 0 | 0 | 0 | 0 | 0 | 0 | 0 | 0 | 0 | 0 | 0 | 0 | 0 | 0 | 0 | 0 | 0 | 0 | W | 27-13 |
| 11/20 | Panthers | S | 0 | 0 | 0 | 0.0 | 0.0 | 0 | 0 | 0 | 0 | 0 | 0 | 0 | 0 | 0 | 0 | 0 | 0 | 1 | 1 | 0 | 0 | 0 | 0 | 0 | W | 13-3 |
| 11/27 | at Jaguars | S | 1 | 0 | 1 | 0.0 | 0.0 | 0 | 0 | 0 | 0 | 0 | 0 | 0 | 0 | 0 | 0 | 0 | 0 | 0 | 0 | 0 | 0 | 0 | 0 | 0 | L | 27-28 |
| 12/04 | Broncos | Р | 0 | 0 | 0 | 0.0 | 0.0 | 0 | 0 | 0 | 0 | 0 | 0 | 0 | 0 | 0 | 0 | 0 | 0 | 0 | 0 | 0 | 0 | 0 | 0 | 0 | W | 10-9 |
| 12/11 | at Steelers | Р | 0 | 0 | 0 | 0.0 | 0.0 | 0 | 0 | 0 | 0 | 0 | 0 | 0 | 0 | 0 | 0 | 0 | 0 | 0 | 0 | 0 | 0 | 0 | 0 | 0 | W | 16-14 |
| 12/17 | at Browns | Р | 4 | 4 | 0 | 0.0 | 0.0 | 0 | 0 | 0 | 0 | 0 | 0 | 0 | 0 | 0 | 0 | 0 | 0 | 0 | 0 | 0 | 0 | 0 | 0 | 0 | L | 3-13 |
| 12/24 | Falcons | Р | 0 | 0 | 0 | 0.0 | 0.0 | 0 | 0 | 0 | 0 | 0 | 0 | 0 | 0 | 0 | 0 | 0 | 0 | 2 | 0 | 2 | 0 | 0 | 0 | 0 | W | 17-9 |
| 01/01 | Steelers | Р | 0 | 0 | 0 | 0.0 | 0.0 | 0 | 0 | 0 | 0 | 0 | 0 | 0 | 0 | 0 | 0 | 0 | 0 | 0 | 0 | 0 | 0 | 0 | 0 | 0 | L | 13-16 |
| 01/08 | at Bengals | Р | 0 | 0 | 0 | 0.0 | 0.0 | 0 | 0 | 0 | 0 | 0 | 0 | 0 | 0 | 0 | 0 | 0 | 0 | 0 | 0 | 0 | 0 | 0 | 0 | 0 | L | 16-27 |
| 2022 TO | TALS | 17-8 | 27 | 19 | 8 | 0.0 | 0.0 | 1 | 5 | 0 | 0 | 0 | 0 | 0 | 0 | 0 | 0 | 0 | 0 | 4 | 1 | 3 | 0 | 0 | 0 | 0 | 10-7 | |

MALIK HARRISON'S 2022 GXG POSTSEASON STATISTICS (RAVENS)

| | | | | | | Т | ACKL | ES | | | II | NTERC | EPT | ONS | | | FUM | BLES | 3 | | | ST | | | MIS | C | | |
|---------|------------|-----|----|---|---|-----|------|-----|-----|-----|----|-------|-----|-----|----|----|-----|------|-----|----|---|----|----|----|-----|---|-----|-------|
| DATE | OPPONENT | P/S | TK | S | Α | SK | YDS | TFL | YDS | QBH | NO | YDS | LG | TD | PD | FF | FR | TD | YDS | TK | S | Α | FF | FR | S | Α | W/L | SCORE |
| 01/15 | at Bengals | Р | 0 | 0 | 0 | 0.0 | 0.0 | 0 | 0 | 0 | 0 | 0 | 0 | 0 | 0 | 0 | 0 | 0 | 0 | 0 | 0 | 0 | 0 | 0 | 0 | 0 | L | 17-24 |
| 2022 TO | TALS | 1-0 | 0 | 0 | 0 | 0.0 | 0.0 | 0 | 0 | 0 | 0 | 0 | 0 | 0 | 0 | 0 | 0 | 0 | 0 | 0 | 0 | 0 | 0 | 0 | 0 | 0 | 0-1 | |



- Re-signed with the Ravens on 3/17/23
- Waived (injured) and reverted to IR (Achilles) on 9/7/21
- Originally selected by the Baltimore Ravens in the fourth round (113th overall) of the 2019 NFL Draft...Was the first of three Ravens' picks (G Ben Powers & CB Iman Marshall) in the round

— CAREER HIGHLIGHTS —

- Recorded a career-long 56-yard KOR to the Steelers' 40-yard line vs. Pit. (1/1/23)
- Appeared in 12 games in 2020, totaling a team-high 9 special teams tackles and producing 1 FF for a unit that allowed only 5.7 yards per punt return (fourth best in the NFL)...Also tallied 80 scrimmage yards on 12 carries and 5 catches, as Baltimore finished with the NFL's No. 1 ranked rushing attack (191.9 ypg), which produced the third-most yards (3,071) ever in a 16-game NFL season
- Scored his first-career TD on an 18-yard run in the 31-15 win at Cle. (12/22/19), helping clinch the franchise's first-ever No. 1 playoff seed
- Recorded a then-career-high 46-yard KOR in the 26-23 OT victory at Pit. (10/6/19)
- Posted 27 yards on 7 carries in his NFL debut in the 59-10 season-opening victory at Mia. (9/8/19)...Helped the Ravens set single-game franchise records in total net yards (643) and points (59)

- PERSONAL -

- Brother, Dax, was a first-round pick (31st overall) of the Cincinnati Bengals in the 2022 NFL Draft
- Is a barber who enjoys cutting hair for his friends
- Majored in finance at Oklahoma State

2022: (BALTIMORE RAVENS – 15/0, 1/0)

- Appeared in 15 games, contributing on offense with 49 carries for 262 yards (5.3 avg.) and 12 receptions for 58 yards, while adding 10 KORs for 247 yards, including a career-long 56-yarder vs. Pit. (1/1/23)...Added 6 ST tackles, which stood No. 2 on the team (Kyle Hamilton 7), helping Baltimore's special teams rank No. 3 in Football Outsiders' DVOA rating
- Recorded a career-long 56-yard KOR to the Steelers' 40-yard line vs. Pit. (1/1/23)
- Produced 45 rushing yards on 8 carries (5.6 avg), while adding 2 receptions for 12 yards before leaving the game with a hamstring injury late in the fourth quarter vs. Buf. (10/2)...Helped spark a rushing attack that eclipsed 150 yards (162) on the ground for the third-consecutive game

Produced a career-high 60 rushing yards on 6 carries as part
of Baltimore's season-high 188 ground yards in the 37-26 win
at NE (9/25)...Was a catalyst on Baltimore's third-quarter, 7play, 75-yard TD drive, posting a career-long 34-yard rush to
bring the offense inside the red zone

2021: (BALTIMORE RAVENS – 0/0, INJURED RESERVE)

• Spent the entire 2021 campaign on Injured Reserve (Achilles)

2020: (BALTIMORE RAVENS – 12/0, 2/0)

- Appeared in 12 games, totaling a team-high 9 special teams tackles and producing 1 FF for a unit that allowed only 5.7 yards per punt return (fourth best in the NFL)...Also tallied 80 scrimmage yards on 12 carries and 5 catches, as Baltimore finished with the NFL's No. 1 ranked rushing attack (191.9 ypg), which produced the third-most yards (3,071) ever in a 16-game NFL season
- Contributed primarily on special teams in the 20-13 Wild Card Playoff win at Ten. (1/10/21)
- Totaled a season-high 35 rushing yards, while adding 2 catches for 5 yards at Pit. (12/2)

2019: (BALTIMORE RAVENS – 16/0, 1/0)

- In his rookie season, totaled 225 rushing yards and 2 TDs on 58 carries for the league's No. 1 scoring offense (33.2 ppg)...Helped the Ravens set a new NFL single-season record for rushing yards (3,296)
- Added 70 receiving yards on 8 catches, helping Baltimore become the first team in NFL history to average at least 200 rushing (206.0) and 200 net passing (201.6) yards per game in a season
- Helped the Ravens set new single-season franchise records for total TDs (64), points (531), rushing yards (3,296) and total net yards (6,521)
- Rushed for 39 yards and 1 TD in the win vs. Pit. (12/29)
- Scored his first-career TD on an 18-yard run in the 31-15 win at Cle. (12/22), helping clinch the franchise's first-ever No. 1 playoff seed
- Registered 31 rushing yards on 5 carries, helping Baltimore produce 497 total yards in the 23-17 victory vs. Cin. (10/13)
- Recorded a career-high 46-yard KOR, also adding 7 rushing yards on 2 carries, in the 26-23 OT victory at Pit. (10/6)
- Posted 47 yards on 2 KORs and was part of an offense that produced 452 yards at KC (9/22)
- Posted 27 yards on 7 carries in his NFL debut in the 59-10, season-opening victory at Mia. (9/8)...Helped the Ravens set single-game franchise records in offense (643) and points (59)

— COLLEGE —

- Registered 3,539 rushing yards and 30 TDs on 632 carries (5.6 avg.) in three seasons at Oklahoma State
- One of only seven players in Oklahoma State history with multiple 1,000-yard rushing seasons
- Awarded first-team All-Big 12 by coaches (2018), second-team All-Big 12 by media (2018), third-team All-America by Athlon (2018), CoSIDA Academic All-America second team (2018), Big 12 Football Scholar-Athlete of the Year (2018), first-team Academic All-Big 12 (2017-18), first-team All-Big 12 by coaches and media (2017), Doak Walker Award Semifinalist (2017), Thurman Thomas Award as OSU's most outstanding offensive player (2017), CoSIDA Academic All-America first team (2017), first-team Freshman All-America by FWAA (2016), first-team Freshman All-America by USA Today (2016), Big 12 Newcomer of the Year (2016), Big 12 Offensive Freshman of the Year (2016) and second-team All-Big 12 by coaches (2016)

- HIGH SCHOOL -

- Prepped at Booker T. Washington (Tulsa, OK) HS, where he
 was an All-State selection and the 6A-II Offensive Player of
 the Year as a senior (2015)...Tallied 198 carries for 1,948
 vards and 32 TDs that season
- Also competed in track and field



— HILL'S COMMUNITY IMPACT —

- Partnered with the United Way of Central Maryland to adopt and provide holiday gifts to a family in need (2022)
- Joined Jameel McClain's 53 Families Thanksgiving event to serve a warm meal to families in need during the holiday (2022)
- Joined teammates to distribute Thanksgiving turkeys and sides to community members in Baltimore (2022)
- Joined teammates to sign autographs and play games during the Ravens' A Purple Evening, the team's annual event dedicated to female fans (2022)
- Supported children of service members at Fort Meade by participating in the Ravens' Salute to Service Military Kids Clinic (2019)
- Participated in the organization-wide day of service, Caw to Action a celebration of the NFL's Huddle for 100 initiative (2019)
- Participated in the Ravens' Signature Project with M&T Bank to renovate the facility and visit with children at the Webster Kendrick Boys & Girls Club in Baltimore (2019)

| | | | JUSTICE | HILL'S NA | L REGULAI | R SEASON F | RUSHING/F | RECEIVING | S STATIST | ICS | | | |
|--------|--------|----|---------|-----------|-----------|------------|-----------|-----------|-----------|------|--------|----|----|
| | | | | | RU | SHING | | | | REC | EIVING | | |
| DATE | TEAM | GP | GS | NO. | YDS. | AVG. | LG | TD | NO. | YDS. | AVG. | LG | TD |
| 2019 | Ravens | 16 | 0 | 58 | 225 | 3.9 | 18t | 2 | 8 | 70 | 8.8 | 14 | 0 |
| 2020 | Ravens | 12 | 0 | 12 | 60 | 5.0 | 19 | 0 | 5 | 20 | 4.0 | 8 | 0 |
| 2021 | Ravens | 0 | 0 | 0 | 0 | 0.0 | 0 | 0 | 0 | 0 | 0.0 | 0 | 0 |
| 2022 | Ravens | 15 | 0 | 49 | 262 | 5.3 | 34 | 0 | 12 | 58 | 4.8 | 15 | 0 |
| NFL TO | TALS | 43 | 0 | 119 | 547 | 4.6 | 34 | 2 | 25 | 148 | 5.9 | 15 | 0 |

| | | | JUSTI | CE HILL'S | NFL POSTS | EASON RUS | SHING/RE | CEIVING ! | STATISTICS | 5 | | | |
|--------|--------|----|-------|-----------|-----------|-----------|----------|-----------|------------|------|--------|----|----|
| | | | | | RUS | SHING | | | | REC | EIVING | | |
| DATE | TEAM | GP | GS | NO. | YDS. | AVG. | LG | TD | NO. | YDS. | AVG. | LG | TD |
| 2019 | Ravens | 1 | 0 | 0 | 0 | 0.0 | 0 | 0 | 4 | 26 | 6.5 | 14 | 0 |
| 2020 | Ravens | 2 | 0 | 0 | 0 | 0.0 | 0 | 0 | 0 | 0 | 0.0 | 0 | 0 |
| 2022 | Ravens | 1 | 0 | 0 | 0 | 0.0 | 0 | 0 | 2 | 10 | 5.0 | 9 | 0 |
| NEL TO | TALS | 4 | 0 | 0 | 0 | 0.0 | 0 | 0 | 6 | 36 | 6.0 | 14 | 0 |

| | | | JUSTICE | HILL'S NFL | REGULAR | SEASON I | RETURN ST | ATISTICS | | | | |
|--------|--------|------|---------|------------|---------|----------|-----------|----------|-----------|------|----|----|
| | | | KICKOFF | RETURNS | | | | | PUNT RETU | RNS | | |
| DATE | TEAM | RET. | YDS. | AVG. | LG | TD | NO. | FC | YDS. | AVG. | LG | TD |
| 2019 | Ravens | 12 | 227 | 18.9 | 46 | 0 | 0 | 0 | 0 | 0.0 | 0 | 0 |
| 2020 | Ravens | 0 | 0 | 0.0 | 0 | 0 | 0 | 0 | 0 | 0.0 | 0 | 0 |
| 2021 | Ravens | 0 | 0 | 0.0 | 0 | 0 | 0 | 0 | 0 | 0.0 | 0 | 0 |
| 2022 | Ravens | 10 | 247 | 24.7 | 56 | 0 | 0 | 0 | 0 | 0.0 | 0 | 0 |
| NFL TO | TALS | 22 | 474 | 21.5 | 56 | 0 | 0 | 0 | 0 | 0.0 | 0 | 0 |

| | | | JUSTI | CE HILL'S N | FL POSTSI | EASON RE | TURN STAT | ISTICS | | | | |
|--------|--------|------|---------|-------------|-----------|----------|-----------|--------|-----------|------|----|----|
| | | | KICKOFF | RETURNS | | | | | PUNT RETU | RNS | | |
| DATE | TEAM | RET. | YDS. | AVG. | LG | TD | NO. | FC | YDS. | AVG. | LG | TD |
| 2019 | Ravens | 0 | 0 | 0.0 | 0 | 0 | 0 | 0 | 0 | 0.0 | 0 | 0 |
| 2020 | Ravens | 0 | 0 | 0.0 | 0 | 0 | 0 | 0 | 0 | 0.0 | 0 | 0 |
| 2022 | Ravens | 3 | 65 | 21.7 | 29 | 0 | 0 | 0 | 0 | 0.0 | 0 | 0 |
| NFL TO | TALS | 3 | 65 | 21.7 | 29 | 0 | 0 | 0 | 0 | 0.0 | 0 | 0 |

| | | | JUSTICE HI | LL'S NFL REGULAR SI | EASON SPECIAL TEA | MS STATISTICS | | |
|--------|--------|----|------------|---------------------|-------------------|---------------|----|----|
| DATE | TEAM | GP | GS | TK | S | A | FF | FR |
| 2019 | Ravens | 16 | 0 | 0 | 0 | 0 | 0 | 0 |
| 2020 | Ravens | 12 | 0 | 9 | 6 | 3 | 1 | 0 |
| 2021 | Ravens | 0 | 0 | 0 | 0 | 0 | 0 | 0 |
| 2022 | Ravens | 15 | 0 | 6 | 6 | 0 | 0 | 0 |
| NFL TO | TALS | 43 | 0 | 15 | 12 | 3 | 1 | 0 |

| | | | JUSTIC | E HILL'S NFL POSTSEAS | ON SPECIAL TEAM | S STATISTICS | | |
|--------|--------|----|--------|-----------------------|-----------------|--------------|----|----|
| DATE | TEAM | GP | GS | TK | S | A | FF | FR |
| 2019 | Ravens | 1 | 0 | 0 | 0 | 0 | 0 | 0 |
| 2020 | Ravens | 2 | 0 | 0 | 0 | 0 | 0 | 0 |
| 2022 | Ravens | 1 | 0 | 1 | 1 | 0 | 1 | 0 |
| NFL TO | TALS | 4 | 0 | 1 | 1 | 0 | 1 | 0 |

JUSTICE HILL'S SINGLE-GAME HIGHS: RUSHING/RECEIVING

Rush Attempts Rushing Yards Rushing Average Longest Runs Rushing TDs

Receptions

Receiving Yards Receiving Average Longest Receptions

Receptions Receiving Yards Receiving Average Longest Receptions All-Purpose Yards 10 vs. Pittsburgh Steelers, Dec 29, 2019
60 at New England Patriots, Sep 25, 2022
5.6 vs. Buffalo Bills, Oct 02, 2022
34 at New England Patriots, Sep 25, 2022
1 vs. Pittsburgh Steelers, Dec 29, 2019
...1 more at 1.
3 vs. Carolina Panthers, Nov 20, 2022
...1 more at 3.
32 at Cleveland Browns, Dec 22, 2019

10.7 at Cleveland Browns, Dec 22, 2019

15 at Cleveland Browns, Dec 17, 2022

All-Purpose Yards Kickoff Returns Kickoff Return Yards Longest Kickoff Return Kickoff Return Average Special Teams Tackles Most TDs

Miscellaneous Tackles

85 at Cincinnati Bengals, Jan 08, 2023 3 vs. Atlanta Falcons, Dec 24, 2022 83 vs. Pittsburgh Steelers, Jan 01, 2023 56 vs. Pittsburgh Steelers, Jan 01, 2023 21.7 vs. Atlanta Falcons, Dec 24, 2022 3 at Indianapolis Colts, Nov 08, 2020 1 vs. Pittsburgh Steelers, Dec 29, 2019 ...1 more at 1. 1 vs. Dallas Cowboys, Dec 08, 2020

1 vs. Dallas Cowboys, Dec 08 ...1 more at 1.

JUSTICE HILL'S SINGLE-GAME HIGHS - POSTSEASON: RUSHING/RECEIVING

4 vs. Tennessee Titans, Jan 11, 2020 26 vs. Tennessee Titans, Jan 11, 2020 6.5 vs. Tennessee Titans, Jan 11, 2020 14 vs. Tennessee Titans, Jan 11, 2020 75 at Cincinnati Bengals, Jan 15, 2023 Kickoff Returns Kickoff Return Yards Longest Kickoff Return Kickoff Return Average 3 at Cincinnati Bengals, Jan 15, 2023 65 at Cincinnati Bengals, Jan 15, 2023 29 at Cincinnati Bengals, Jan 15, 2023 21.7 at Cincinnati Bengals, Jan 15, 2023

JUSTICE HILL'S SINGLE-GAME HIGHS: DEFENSIVE

Special Teams Tackles 3 at Indianapolis Colts, Nov 08, 2020

Special Teams Forced Fumbles

1 at Philadelphia Eagles, Oct 18, 2020

JUSTICE HILL'S 2022 GXG REGULAR-SEASON STATISTICS (RAVENS)

| | | | | RU | SHING | | | | REC | EIVING | | | | |
|---------|---------------|------|-----|------|-------|----|-----------|--------|------|--------|----|----|------|-------|
| DATE | OPPONENT | P/S | NO. | YDS. | AVG. | LG | TD | NO. | YDS. | AVG. | LG | TD | W/L | SCORE |
| 09/11 | at Jets | Р | 2 | 4 | 2.0 | 3 | 0 | 2 | 7 | 3.5 | 5 | 0 | W | 24-9 |
| 09/18 | Dolphins | Р | 3 | 16 | 5.3 | 13 | 0 | 0 | 0 | 0.0 | 0 | 0 | L | 38-42 |
| 09/25 | at Patriots | Р | 6 | 60 | 10.0 | 34 | 0 | 0 | 0 | 0.0 | 0 | 0 | W | 37-26 |
| 10/02 | Bills | Р | 8 | 45 | 5.6 | 14 | 0 | 2 | 12 | 6.0 | 10 | 0 | L | 20-23 |
| 10/09 | Bengals | | | | | 10 | N INACTIV | E LIST | | | | | W | 19-17 |
| 10/16 | at Giants | | | | | 10 | N INACTIV | E LIST | | | | | L | 20-24 |
| 10/23 | Browns | Р | 5 | 26 | 5.2 | 9 | 0 | 0 | 0 | 0.0 | 0 | 0 | W | 23-20 |
| 10/27 | at Buccaneers | Р | 4 | 28 | 7.0 | 12 | 0 | 0 | 0 | 0.0 | 0 | 0 | W | 27-22 |
| 11/07 | at Saints | Р | 4 | 11 | 2.8 | 9 | 0 | 1 | 8 | 8.0 | 8 | 0 | W | 27-13 |
| 11/20 | Panthers | Р | 7 | 30 | 4.3 | 11 | 0 | 3 | 8 | 2.7 | 7 | 0 | W | 13-3 |
| 11/27 | at Jaguars | Р | 1 | 3 | 3.0 | 3 | 0 | 0 | 0 | 0.0 | 0 | 0 | L | 27-28 |
| 12/04 | Broncos | Р | 1 | 2 | 2.0 | 2 | 0 | 2 | 4 | 2.0 | 5 | 0 | W | 10-9 |
| 12/11 | at Steelers | Р | 0 | 0 | 0.0 | 0 | 0 | 0 | 0 | 0.0 | 0 | 0 | W | 16-14 |
| 12/17 | at Browns | Р | 1 | 3 | 3.0 | 3 | 0 | 1 | 15 | 15.0 | 15 | 0 | L | 3-13 |
| 12/24 | Falcons | Р | 0 | 0 | 0.0 | 0 | 0 | 1 | 4 | 4.0 | 4 | 0 | W | 17-9 |
| 01/01 | Steelers | Р | 0 | 0 | 0.0 | 0 | 0 | 0 | 0 | 0.0 | 0 | 0 | L | 13-16 |
| 01/08 | at Bengals | Р | 7 | 34 | 4.9 | 12 | 0 | 0 | 0 | 0.0 | 0 | 0 | L | 16-27 |
| 2022 TO | TALS | 15-0 | 49 | 262 | 5.3 | 34 | 0 | 12 | 58 | 4.8 | 15 | 0 | 10-7 | |

JUSTICE HILL'S 2022 GXG POSTSEASON STATISTICS (RAVENS)

| | | | RU | SHING | | | | REC | EIVING | | | | |
|------------------|-----|-----|------|-------|----|----|-----|------|--------|----|------|-----|-------|
| DATE OPPONENT | P/S | NO. | YDS. | AVG. | LG | TD | NO. | YDS. | AVG. | LG | TD \ | N/L | SCORE |
| 01/15 at Bengals | Р | 0 | 0 | 0.0 | 0 | 0 | 2 | 10 | 5.0 | 9 | 0 | L | 17-24 |
| 2022 TOTALS | 1-0 | 0 | 0 | 0.0 | 0 | 0 | 2 | 10 | 5.0 | 9 | 0 (| 0-1 | |

JUSTICE HILL'S 2022 GXG REGULAR-SEASON STATISTICS (RAVENS)

ST OPPONENT P/S DATE FR W/L SCORE 09/11 at Jets 0 0 0 0 0 W 24-9 Ρ 09/18 **Dolphins** 0 0 0 L 38-42 1 1 09/25 at Patriots Ρ 0 0 0 W 37-26 1 1 Ρ 10/02 Bills 0 0 0 0 L 20-23 ON INACTIVE LIST 10/09 Bengals W 19-17 10/16 at Giants ON INACTIVE LIST L 20-24 Ρ 0 0 10/23 Browns 0 0 W 23-20 Ρ 10/27 at Buccaneers 0 0 0 0 0 W 27-22 11/07 at Saints Ρ 1 0 0 W 27-13 11/20 Panthers Р 0 0 0 W 13-3 Ρ 0 11/27 at Jaguars 0 0 0 0 L 27-28 12/04 Broncos Ρ 1 0 0 W 10-9 Р 0 W 16-14 12/11 at Steelers 0 0 0 0 12/17 at Browns Ρ 0 0 3-13 0 0 0 L 12/24 **Falcons** Ρ 0 0 0 0 0 W 17-9 Steelers Ρ 0 0 0 13-16 0 0 L 01/01 01/08 at Bengals Ρ 1 0 0 0 L 16-27 **2022 TOTALS** 15-0 6 0 0 10-7

JUSTICE HILL'S 2022 GXG POSTSEASON STATISTICS (RAVENS)

ST **OPPONENT** P/S FF SCORE FR W/L 01/15 at Bengals 1 1 0 1 0 L 17-24 **2022 TOTALS** 1-0 1 0 0 0-1

JUSTICE HILL'S 2022 GXG REGULAR-SEASON STATISTICS (RAVENS)

| | | | | KICKOFI | RETURNS | | | | ı | PUNT RETU | RNS | | | | |
|---------|---------------|------|-----|---------|---------|----|---------|-----------|----|-----------|-----|----|----|------|-------|
| DATE | OPPONENT | P/S | RET | YDS | AVG | LG | TD | NO | FC | YDS | AVG | LG | TD | W/L | SCORE |
| 09/11 | at Jets | Р | 0 | 0 | 0.0 | 0 | 0 | 0 | 0 | 0 | 0.0 | 0 | 0 | W | 24-9 |
| 09/18 | Dolphins | Р | 0 | 0 | 0.0 | 0 | 0 | 0 | 0 | 0 | 0.0 | 0 | 0 | L | 38-42 |
| 09/25 | at Patriots | Р | 0 | 0 | 0.0 | 0 | 0 | 0 | 0 | 0 | 0.0 | 0 | 0 | W | 37-26 |
| 10/02 | Bills | Р | 0 | 0 | 0.0 | 0 | 0 | 0 | 0 | 0 | 0.0 | 0 | 0 | L | 20-23 |
| 10/09 | Bengals | | | | | | ON INAC | TIVE LIST | | | | | | W | 19-17 |
| 10/16 | at Giants | | | | | | ON INAC | TIVE LIST | | | | | | L | 20-24 |
| 10/23 | Browns | Р | 0 | 0 | 0.0 | 0 | 0 | 0 | 0 | 0 | 0.0 | 0 | 0 | W | 23-20 |
| 10/27 | at Buccaneers | Р | 0 | 0 | 0.0 | 0 | 0 | 0 | 0 | 0 | 0.0 | 0 | 0 | W | 27-22 |
| 11/07 | at Saints | Р | 1 | 9 | 9.0 | 9 | 0 | 0 | 0 | 0 | 0.0 | 0 | 0 | W | 27-13 |
| 11/20 | Panthers | Р | 0 | 0 | 0.0 | 0 | 0 | 0 | 0 | 0 | 0.0 | 0 | 0 | W | 13-3 |
| 11/27 | at Jaguars | Р | 0 | 0 | 0.0 | 0 | 0 | 0 | 0 | 0 | 0.0 | 0 | 0 | L | 27-28 |
| 12/04 | Broncos | Р | 0 | 0 | 0.0 | 0 | 0 | 0 | 0 | 0 | 0.0 | 0 | 0 | W | 10-9 |
| 12/11 | at Steelers | Р | 2 | 39 | 19.5 | 22 | 0 | 0 | 0 | 0 | 0.0 | 0 | 0 | W | 16-14 |
| 12/17 | at Browns | Р | 0 | 0 | 0.0 | 0 | 0 | 0 | 0 | 0 | 0.0 | 0 | 0 | L | 3-13 |
| 12/24 | Falcons | Р | 3 | 65 | 21.7 | 24 | 0 | 0 | 0 | 0 | 0.0 | 0 | 0 | W | 17-9 |
| 01/01 | Steelers | Р | 2 | 83 | 41.5 | 56 | 0 | 0 | 0 | 0 | 0.0 | 0 | 0 | L | 13-16 |
| 01/08 | at Bengals | Р | 2 | 51 | 25.5 | 30 | 0 | 0 | 0 | 0 | 0.0 | 0 | 0 | L | 16-27 |
| 2022 TC | TALS | 15-0 | 10 | 247 | 24.7 | 56 | 0 | 0 | 0 | 0 | 0.0 | 0 | 0 | 10-7 | |

JUSTICE HILL'S 2022 GXG POSTSEASON STATISTICS [RAVENS]

| | | | | KICKOF | F RETURNS | | | | | PUNT RETI | JRNS | | | | |
|---------|------------|-----|-----|--------|-----------|----|----|----|----|-----------|------|----|----|-----|-------|
| DATE | OPPONENT | P/S | RET | YDS | AVG | LG | TD | NO | FC | YDS | AVG | LG | TD | W/L | SCORE |
| 01/15 | at Bengals | Р | 3 | 65 | 21.7 | 29 | 0 | 0 | 0 | 0 | 0.0 | 0 | 0 | L | 17-24 |
| 2022 TO | TALS | 1-0 | 3 | 65 | 21.7 | 29 | 0 | 0 | 0 | 0 | 0.0 | 0 | 0 | 0-1 | |



- Placed on Injured Reserve (pectoral) on 12/7/21
- Signed a five-year contract extension (through 2026) with the Ravens on 10/1/20
- Selected by the Ravens in the first round (16th overall) of the 2017 NFL Draft...Declared for the NFL Draft following his redshirt sophomore season

— HONORS —

- Three-time Pro Bowler (2019-20 & 2022)
- Associated Press first-team All-Pro (2019)
- Team MVP by Baltimore media (2018)

— CAREER HIGHLIGHTS —

- Since entering the NFL in 2017, Humphrey's 71 PD are the NFL's sixth most, trailing only James Bradberry (89), Darius Slay (85), Marshon Lattimore (78), Jalen Ramsey (78) and Xavien Howard (77)...Humphrey is one of three players (James Bradberry and Marshon Lattimore) with at least 10 PD each season from 2017-21
- His 13 FFs are the NFL's fourth most by an active DB, trailing Josh Norman (20), Vonn Bell (15) and Logan Ryan (14)
- Is one of three players (also Ray Lewis and Ed Reed) to register double-digit INTs (12) and double-digit FFs (13) in a Ravens' career
- Started all 17 games en route to his third Pro Bowl nod in 2022, registering 71 tackles, 1 FF and single-season careerbests in sacks (3) and INTs (3, tied w/ 2019)...Finished as one of two DBs (also L'Jarius Sneed) to record at least 3 INTs and 3 sacks in 2022...Recorded his first-career game with multiple takeaways (1 INT & 1 FR) vs. Car. (11/20)...Helped Baltimore's defense rank in the Top 5 in four categories: No. 3 in points allowed per game (18.5), No. 3 in defensive red zone TD% (46.4), No. 3 in rushing yards per game (92.1) and No. 4 in third-down efficiency (34.9%)
- Earning his second-straight Pro Bowl selection in 2020, started all 15 games in which he played, posting 82 tackles (70 solo), 2.5 sacks, 4 TFL, 4 QBHs, 11 PD, 1 INT and a league-leading 8 FFs (also a Ravens' single-season record)...Helped Baltimore's defense rank No. 2 in both points allowed (18.9) and third-down efficiency (34.0%), also leading the NFL in FFs (25)
- In 2020, led the NFL with a Ravens franchise record 8 FFs, tying for the second most by a DB in NFL single-season history...He became the first DB to register at least 8 FFs and a sack (2.5) in a single season (records kept since 2000)
- Broke OLB Terrell Suggs' single-season franchise record of 7 FFs (2011) after a 2-FF performance at Cle. (12/14/20)

- In 2019, totaled 65 tackles, 3 INTs (-14 yards), a team-leading 14 PD, 3 FRs (2 were returned for TDs) and 2 FFs, helping the Ravens' defense rank No. 3 in points (17.6) and No. 4 in yards (300.6) allowed per game...Baltimore's 6 defensive TDs tied (TB) for No. 1 in the NFL
- Owns the longest FR in Ravens history, a 70-yard FR-TD recorded in the 37-20 victory vs. NE (11/3/19)
- Picked up a game-sealing WR DK Metcalf fumble and ran 18 yards to score his first-career TD (10/20/19 at Sea.)
- In 2018, produced 37 tackles, 2 INTs and led the Ravens with 15 PD, earning team MVP honors by Baltimore media
- As a rookie in 2017, totaled 34 tackles, 2 INTs and finished second on the team with 11 PD for a unit that led the league in both takeaways (34) and INTs (22)
- Recorded his first-career INT (returned 15 yards) and tallied 3 tackles in a 23-0 win at GB (11/19)
- Earned his first-career start in the 30-17 win at Oak. (10/8)

- PERSONAL -

- Father, Bobby, was a first-team All-American RB at Alabama in 1986 and 1987, ranking third in Crimson Tide career rushing yards (3,420)...Bobby became a 1989 first-round draft pick of the Denver Broncos, where he played three seasons and earned 1990 Pro Bowl honors...Bobby also played for the Miami Dolphins in 1992
- Mother, Barbara, set Alabama-Birmingham's still-standing record in the outdoor 400 meters (53.30)
- Older brother, Maudrecus, played WR at Arkansas and UAB...Older sister, Breona, ran track at UAB...Younger sister, Brittley, was a standout hurdler at LSU
- During the 2019 offseason, earned his degree from Alabama, completing a pledge he made after declaring for the draft
- Spent much of the 2018, 2019 and 2021 offseasons serving as a volunteer track coach at Hoover (AL) HS

2022: (BALTIMORE RAVENS – 17/17, 1/1)

- Started all 17 games en route to his third Pro Bowl nod, registering 71 tackles, 1 FF and single-season career-bests in sacks (3) and INTs (3, tied w/ 2019)...Recorded his first-career game with multiple takeaways (1 INT & 1 FR) vs. Car. (11/20)...Helped Baltimore's defense rank in the Top 5 in four categories: No. 3 in points allowed per game (18.5), No. 3 in defensive red zone TD% (46.4), No. 3 in rushing yards per game (92.1) and No. 4 in third-down efficiency (34.9%)
- Recorded 6 tackles (all solo) at Cin. in the Wild Card Playoff (1/15), helping hold the Bengals to 234 total yards

- Posted 7 solo tackles and a FF (recovered by LB Patrick Queen) in the 17-9 win vs. Atl. (12/24)...Baltimore's defense held Atlanta to 5-of-14 (35.7%) on third down and 1-of-4 (25%) on fourth down, while allowing zero touchdowns on four red zone trips
- Recorded 6 solo tackles and 1 PD at Cle. (12/17)...
 Baltimore's defense limited Cleveland to 5-of-15 (33.3%) on third down and a 1-of-4 (25%) red zone TD efficiency
- Registered 7 tackles (5 solo) and 1 sack in the 10-9 win vs. Den. (12/4)...Posted a sack in back-to-back games for the second time in his career (2020 Weeks 5-6)...Baltimore's defense limited Denver to 272 total yards and 2-of-12 (16.7%) on third down, also conceding zero trips inside the red zone for the first time this season
- Tallied 6 tackles (3 solo), 1 sack (-5 yards) and 2 TFL marking his first-career game with multiple TFL at Jax. (11/27)...Baltimore's defense limited Jacksonville to 38 rushing yards on 20 carries, marking its fourth-consecutive game holding opponents under 50 rushing yards
- Tallied a fourth-quarter INT and FR (forced by CB Marcus Peters) marking his first-career multi-takeaway game in the 13-3 win vs. CAR (11/20)...Baltimore's defense permitted season lows in points (3), total yards (205), rushing yards (36) and yards per play (3.8), while registering 4 sacks and 3 takeaways (2 INTs & 1 FR)
- Notched his first sack (-9 yards) since 2020, while adding a team-high 7 tackles (5 solo) and 1 PD in the 27-13 win at NO (11/7)...Baltimore's defense limited New Orleans which entered the contest averaging 141.3 rushing yards per game to 48 yards rushing on 15 attempts (3.2 avg.)
- Recorded an INT on the second snap of the game and returned it a career-high 26 yards to set up Baltimore's first TD drive vs. Buf. (10/2)...Registered his second-straight game with a pick for the second time in his career (also W15-W16 of 2018)...Baltimore's defense limited the Bills who entered the contest No. 3 in scoring (30.3 ppg) and No. 1 on third down (61.0%) to 23 points and 4-of-11 (36.4%) on third-down conversion opportunities
- Registered 1 INT in the end zone that prevented a potential go-ahead TD, while adding 4 solo tackles, including a key fourth-down stop, in the 37-26 win at NE (9/25)...Baltimore's defense forced 4 turnovers (3 in the fourth quarter) for the first time since 2017 (12/17 at Cle.) and limited New England to 2-of-9 (22.2%) on third down
- Tallied 7 tackles (5 solo), 1 QBH and 1 FR in the 24-9 seasonopening win at NYJ (9/11)...Baltimore's defense limited New York to 2-of-14 (14.3%) on third down

2021: (BALTIMORE RAVENS – 12/12, INJURED RESERVE)

- Started all 12 games in which he appeared, posting 58 tackles (44 solo), 1 QBH, 1 INT, a team-high 13 PD and 1 FF before suffering a season-ending pectoral injury in Week 13 at Pittsburgh (12/5)
- Recorded 3 tackles before leaving the game late in the fourth quarter with a season-ending pec injury vs. Pit. (12/5)

- Tallied a team-high 8 tackles (tied with Patrick Queen) and 2 PD in the 16-10 win vs. Cle. (11/28)
- Recorded 5 tackles and 1 PD in the 16-13 win vs. Chi. (11/21), as Baltimore limited Chicago to 2-of-11 (18.2%) on third down
- Tallied a team-high 7 tackles, 1 QBH and season-high 2 PD vs. Mia. (11/11)...His 2 PD marked his second-straight game recording multiple PD this season
- Tallied a team-high 7 tackles (tied with Anthony Averett) and recorded his first INT and FF of the season vs. Cin. (10/24)...It marked the first time in Humphrey's career that he's had an INT and FF in the same game
- Posted 2 tackles and 1 PD in the 34-6 win vs. LAC, as Baltimore's defense posted a second-half shutout and limited the Chargers to a season-low 208 total yards and 6 points...His PD forced a turnover on downs, which later led to K Justin Tucker's 52-yard FG
- Registered 4 tackles and 1 PD in the 31-25 win vs. Ind. (10/11), as Baltimore limited the Colts to 1-of-4 (25%) in the red zone
- Registered 4 solo tackles and 1 PD in the 36-35 win vs. KC (9/19)...Baltimore limited the Chiefs to 1-of-6 (16.7%) on third down
- Produced a team-leading (tied, ILB Patrick Queen) 9 tackles and 1 PD at LV (9/13)...Helped hold the Raiders to 3-of-6 in red zone TD efficiency, limiting them to 1 FG, forcing 1 turnover on downs and making 1 INT (CB Anthony Averett) inside the 20

2020: (BALTIMORE RAVENS – 15/15, 2/2)

- Earning his second-straight Pro Bowl selection, started all 15 games in which he played, posting 82 tackles (70 solo), 2.5 sacks, 4 TFL, 4 QBHs, 11 PD, 1 INT and a league-leading 8 FFs (also a Ravens' single-season record)...Helped Baltimore's defense rank No. 2 in both points allowed (18.9) and third-down efficiency (34.0%), also leading the NFL in FFs (25)
- Registered 5 tackles (4 solo) and 1 PD in the 20-13 Wild Card Playoff win at Ten. (1/10/21)... Also helped limit the Titans to 4-of-12 (33%) on third down and 158 net passing yards
- Tallied a team-high 6 tackles (5 solo) and 3 PD, including a TD-saving breakup, in the 27-13 win vs. NYG (12/27)...Also helped limit the Giants to 1-of-10 (10%) on third down, matching the Ravens' eighth-best defensive third-down percentage in single-game franchise history
- Recorded 4 tackles (3 solo) and 2 FFs in the 47-42 win at Cle. (12/14)...Forcing his seventh and eighth fumbles of the season, Humphrey surpassed Terrell Suggs' 2011 campaign (7 FFs) for the most forced fumbles in Ravens single-season history...His 8 FFs tied an NFL record for the most FFs through a player's first 12 games played in a season (Charles Tillman in 2012 & Osi Umenviora in 2010)
- Registered 7 tackles (6 solo), 2 PD and a career-high 2 FFs at Pit. (12/2)...Also helped stop Pittsburgh short of the end zone on 3-of-4 goal-to-go possessions

- Collected a team-high 8 solo tackles and added 1 sack and 1
 FF in the 30-28 win at Phi. (10/18)...It marked his thirdconsecutive game with a FF, and he produced a leagueleading 4 FFs through the first six weeks of the NFL
 season...Became the first DB since Walter Thurmond (2015)
 to register back-to-back performances with at least 1 sack
 and 1 FF
- Recorded 5 tackles (4 solo), 1 sack and 1 FF in the 27-3 win vs. Cin. (10/11)...Registered back-to-back games with a FF for the first time in his career and became the NFL's first defensive back to tally 3 FFs during the 2020 season...Baltimore had five different DBs record at least 1 sack, marking the first time in NFL history that this feat has been accomplished
- Collected a career-high 9 tackles (8 solo) and 1 FF and helped limit Washington to 4-of-13 (31%) on third down in the 31-17 win at Was. (10/14)...Humphrey helped force a turnover in each of the Rayens' first three victories (1 INT and 2 FFs)
- Produced 7 tackles (6 solo), a half-sack and 1 FF that resulted in a 22-yard FR-TD by ILB L.J. Fort in the 33-16 win at Hou. (9/20)...Also helped limit the Texans' offense to 5-of-14 (36%) on third down, en route to Baltimore's 14thconsecutive regular season victory
- Picked off QB Baker Mayfield on the game's opening drive, marking his eighth-career INT, in the season-opening win vs. Cle. (9.13)...Helped hold Pro Bowl WRs Jarvis Landry and Odell Beckham Jr. to a combined 8 receptions for 83 yards...Baltimore's defense limited Cleveland to 0-for-3 on fourth down and 3-of-12 (25%) on third down

2019: (BALTIMORE RAVENS – 16/15, 1/1)

- Produced 65 tackles, 3 INTs, a team-leading 14 PD, 3 FRs (2 of which were returned for TDs) and 2 FFs, helping Baltimore's defense rank No. 3 in points (17.6) and No. 4 in yards (300.6) allowed per game...The Ravens' 6 defensive TDs tied (TB) for No. 1 in the NFL
- Posted 4 tackles and 1 INT in the 31-15 win at Cle. (12/22), helping clinch the franchise's first-ever No. 1 playoff seed
- Blocked a 49ers' FG attempt and registered a game-high 7 tackles in the 20-17 win vs. SF (12/1)
- Posted 6 tackles and his second FR-TD in as many games in the 37-20 victory vs. NE (11/3)...His 70-yard FR came after ILB Patrick Onwuasor forced a WR Julian Edelman fumble and is the longest FR in Ravens history
- Posted 5 tackles, including 1 TFL, and 1 FR in the 30-16 win at Sea. (10/20)...Late in the fourth quarter, he picked up a game-sealing WR DK Metcalf fumble and ran 18 yards to score his first-career TD
- Registered 1 tackle, 1 QBH, 1 INT (-14 return yards) and 2 PD for a defense that limited the Bengals to 250 yards in the 23-17 victory vs. Cin. (10/13)
- Forced a WR JuJu Smith-Schuster fumble and recovered the ball, helping set up K Justin Tucker's game-winning, 46-yard FG in the 26-23 OT win at Pit. (10/6)...Had 3 tackles for a defense that allowed 269 total yards

- Posted 2 PD and 1 tackle, helping limit WR Odell Beckham Jr. to just 2 catches for 20 yards vs. Cle. (9/29)
- Registered 6 tackles, including 1 TFL, and 1 PD for a defense that limited the Cardinals to 2-of-11 (18%) on third down in the win vs. Ari. (9/15)
- Posted 2 PD, 1 INT and 1 TFL for a defense that allowed just 200 yards in the 59-10, season-opening win at Mia. (9/8)

2018: (BALTIMORE RAVENS – 14/8, 1/1)

- Produced 37 tackles (31 solo), 2 INTs and led the team with 15 PD for the league's No. 1 overall (292.9 ypg) and No. 2 scoring (17.9 ppg) defense...Was voted team MVP by local reporters who cover the Ravens
- Posted 1 solo tackle for a defense that limited the Chargers to just 243 total yards in the Wild Card vs. LAC (1/6/19)
- Registered a game-sealing INT, with 1:31 remaining in the fourth quarter, to secure the Ravens' 22-10 win at LAC (12/22)...Produced 3 tackles and 2 PD for a defense that limited the Chargers to a season-low 198 total yards
- Produced 1 INT and a career-high 4 PD including a gamesealing fourth-and-4 stop late in the fourth quarter – for a defense that held the Buccaneers to 156 passing yards, in the 20-12 win vs. TB (12/16)
- Recorded 2 PD in the 26-16 win at Atl. (12/2), helping limit the Falcons to just 97 passing yards, which are the fewest by an Atlanta offense since 1999 (105 at SF)
- Posted a game-clinching, fourth-down PD with 1:43 remaining to help seal the 24-21 win vs. Cin. (11/18)
- Recorded 4 tackles (3 solo), including 1 TFL, 1 PD and his first-career FF for a defense that registered 10 TFL, 8 PD and 5 sacks at Cle. (10/7)
- Recorded 4 solo tackles for a defense that allowed the Steelers just 47 second-half yards in the 26-14 win at Pit. (9/30)...Pittsburgh was also 2-of-12 (17%) on third down
- Started at CB and tied a career high with 7 tackles (5 solo) at Cin. (9/13)

2017: (BALTIMORE RAVENS – 16/5)

- Totaled 34 tackles (30 solo), 2 INTs and finished second on the team with 11 PD for a unit that led the league in both takeaways (34) and INTs (22)
- Started at CB and posted 5 solo tackles at Pit. (12/10)
- Saw extensive time when subbing for an injured CB Jimmy Smith (Achilles)...Recorded a team-leading 7 tackles and 1 INT (returned 18 yards) in a 44-20 win vs. Det. (12/3)
- Recorded his first-career INT (returned 15 yards) and tallied 3 tackles for a defense that forced 5 turnovers, registered 6 sacks and posted its third shutout of the season in a 23-0 win at GB (11/19)...It marked just the third time in franchise history the Ravens recorded 6 sacks and forced 5 turnovers
- Registered 4 tackles and 1 PD for a defense that posted a shutout and allowed a season-low 196 yards in a 40-0 win vs. Mia. (10/26)

- Earned his first-career start and posted 3 tackles for a defense that produced 3 sacks and held the Raiders to 245 total yards in the 30-17 victory at Oak. (10/8)
- Recorded 4 solo tackles and spent time matched up one-onone with standout Steelers WR Antonio Brown, helping limit him to 4 catches for 34 yards vs. Pit. (10/1)
- Saw action on special teams and competed from scrimmage for a defense that forced 5 turnovers (4 INTs and 1 FR) and posted the 11th shutout in franchise history, at Cin. (9/10)

— COLLEGE —

- Started all 29 games in which he played, posting 81 tackles, 5 INTs (1 returned for a TD), 13 PD and 3 FFs
- During his two years as a starter, Alabama registered a 28-2 record, making two appearances in the CFP National Championship...Crimson Tide won the 2015 national title

- In 2016, helped the Alabama defense lead the nation in scoring (13.0 ppg) and rushing (63.9 ypg), while ranking second in total defense (261.8 ypg)...Was also selected firstteam All-American by the FWAA
- In 2015, was named to the Freshman All-SEC Team, posting 45 tackles, 3 INTs and 8 PD

— HIGH SCHOOL—

- Prepped at Hoover (Birmingham, AL) HS, where he was a three-time Alabama Sports Writers Association's first-team 6A All-State honoree
- Tallied 13 INTs and 31 PD during his career, helping lead Hoover to State Championships in 2012 and 2013
- Named the 2013 Birmingham News Metro Boys Track Athlete of the Year...Posted a top time of 6.89 seconds in the indoor 60-meter dash, 7.80 in the 60-meter hurdles and a 48.11 best in the 400-meter hurdles

— HUMPHREY'S COMMUNITY IMPACT —

- Participated in the Baltimore Ravens' annual organization-wide volunteer day to build a state-of-the-art playground and provide significant upgrades at Morrell Park Elementary/Middle School and Recreation Center in Baltimore City (2023)...The construction and renovation project marks a \$200,000 community investment fully funded by the Ravens Foundation, Inc., in partnership with KABOOM!, Heart of America, Baltimore City Public Schools and Baltimore City Recreation and Park
- Joined Jameel McClain's 53 Families Thanksgiving event to serve a warm meal to families in need during the holiday (2022)
- Joined teammates to sign autographs and play games during the Ravens' A Purple Evening, the team's annual event dedicated to female fans (2022)
- Attended the Ravens High School Football Showdown at South River High School to interact and give encouragement to both male and female student athletes (2022)
- Participated in the organization-wide day of service, Caw to Action a celebration of the NFL's Huddle for 100 initiative (2022)
- Joined Cigna to highlight health equity by visiting fans at a local barber shop and expressing the importance of health check-ups (2022)
- Participated in the Baltimore Ravens' annual organization-wide volunteer day to establish new educational spaces at Baltimore
 City's Franklin Square Elementary/Middle School (2022)...Fully funded by the Ravens Foundation, Inc., the \$200,000
 investment project featured multiple renovations with the goal to provide inspiring and engaging learning spaces in Baltimore
 City...The event was coordinated in partnership with Heart of America, a national nonprofit focused on educational equity
 through space transformation and resource distribution
- Surprised 2022 Touchdown for Teachers award recipient, Shayla Proctor of Deep Run Elementary, with a school visit congratulatory meet & greet (2022)
- Participated in Flags with the Flock, a wooden flag building creation activity alongside military families of Tragedy Assistance Program for Survivors (2022)
- Surprised local high school teams with a visit to the Ravens RISE High School Football Showdown game of the week on two occasions (2021)
- Distributed coats and cold-weather gear to individuals at the Helping Up Mission addiction and homeless shelter (2021)
- Purchased turkeys and sides with teammate Jimmy Smith for families in need around the Thanksgiving holiday (2021)
- Joined fellow teammate Pernell McPhee to provide Thanksgiving meals and turkeys for families at the YMCA at Weinberg (2020)
- Joined teammates to converse and play games (virtually) during the Ravens' A Purple Evening, the team's annual event dedicated to female fans (2020)
- Participated in live Q&A for the NFL's 2020 Draft-a-Thon virtual fundraiser (2020)
- Alongside teammates, participated in the St. John Baptist 5K Run, Walk and Roll/Walk for Bobbi Engram Foundation, hosted by tight ends coach Bobby Engram (2019)
- Alongside teammates, attended the inaugural Bradley and Nikki Bozeman Foundation Halloween Costume Party in support of the foundation's anti-bullying initiative (2019)
- Participated in the organization-wide day of service, Caw to Action a celebration of the NFL's Huddle for 100 initiative (2019)

- Hosted his Ball Speed and Agility Camp in his hometown of Hoover, AL (2019)
- Participated in Anthony Levine Sr.'s 10th Annual Home Run Derby & Softball Game with Ravens teammates (2019)
- Helped build HOPE kits with teammate Brandon Carr at the Under Armour Performance Center, which were sent to breast cancer patients at Johns Hopkins and MedStar Union Memorial Hospital (2018)
- Battled overseas military members in video game competitions in the Ravens' first Pros vs. Gl Joes tournament (2018)
- Attended the Ravens annual Holiday Helpers event at Target to shop for gifts with Baltimore youth in need (2018-19)
- Teamed up with the Ravens and Verizon Wireless to "Pass it Forward" by surprising customers at Safeway with gift cards (2018)
- Helped distribute coats and cold-weather gear to residents at the annual Helping Up Mission coat distribution (2018)
- Attended Jimmy Seafood's "Shrimp & Gifts" event as a celebrity shopper (2018)
- Participated in the team's KaBoom! playground build in the Douglass Homes neighborhood alongside teammates, Ravens staff and volunteers (2018)
- Joined the 2017 rookie class at the Helping Up Mission addiction and homeless shelter Baltimore City to visit and serve dinner to residents
- Participated in a police ride-along with law enforcement officials in West Baltimore to meet with local youth and discuss social justice topics (2017)
- Joined teammates to sign autographs and play games during the Ravens' A Purple Evening, the team's annual event dedicated to female fans (2017, 2019)
- Partnered with Jimmy's Famous Seafood for 9th Annual Toys for Tots Gala (2017)
- Supports current and former teammates' charitable endeavors including Anthony Levine Sr.'s Celebrity Bowling event (2017, 2019), Tony Jefferson's "Shop With A Jock" Shopping event, Matthew Judon's Karaoke and Lip Sync Party (2018) and Jameel McClain's 53 Families Thanksgiving event (2017-19)

| | | | MAR | LON | НИМ | PHR | EY'S | NFL | REGI | JLAR | SEAS | ON C | IEFEN | ISIV | E 51 | ATI | STIC | :5 | | | | | | | | | |
|--------|--------|----|-----|-----|-----|-----|------|------|------|------|------|------|-------|------|------|-----|------|------|------|-----|----|---|----|----|----|-----|---|
| | | | | | | | TAC | KLES | | | | II | NTERC | EPTI | ONS | | | FUMI | BLES | | | | ST | | | MIS | С |
| DATE | TEAM | GP | GS | TK | S | Α | TFL | YDS | SK | YDS | QBH | NO | YDS | LG | TD | PD | FF | FR | TD | YDS | TK | S | Α | FF | FR | S | Α |
| 2017 | Ravens | 16 | 5 | 34 | 30 | 4 | 1 | 5 | 0.0 | 0.0 | 0 | 2 | 33 | 18 | 0 | 11 | 0 | 0 | 0 | 0 | 0 | 0 | 0 | 0 | 0 | 0 | 0 |
| 2018 | Ravens | 14 | 8 | 37 | 31 | 6 | 3 | 6 | 0.0 | 0.0 | 0 | 2 | 0 | 0 | 0 | 15 | 1 | 0 | 0 | 0 | 0 | 0 | 0 | 0 | 0 | 0 | 0 |
| 2019 | Ravens | 16 | 15 | 65 | 53 | 12 | 4 | 7 | 0.0 | 0.0 | 1 | 3 | 14 | 14 | 0 | 14 | 2 | 3 | 2 | 91 | 0 | 0 | 0 | 0 | 0 | 0 | 0 |
| 2020 | Ravens | 15 | 15 | 82 | 70 | 12 | 4 | 44 | 2.5 | 14.5 | 4 | 1 | 8 | 8 | 0 | 11 | 8 | 0 | 0 | 0 | 0 | 0 | 0 | 0 | 0 | 0 | 0 |
| 2021 | Ravens | 12 | 12 | 58 | 44 | 14 | 0 | 0 | 0.0 | 0.0 | 1 | 1 | 0 | 0 | 0 | 13 | 1 | 0 | 0 | 0 | 0 | 0 | 0 | 0 | 0 | 0 | 0 |
| 2022 | Ravens | 17 | 17 | 71 | 53 | 18 | 3 | 19 | 3.0 | 14.0 | 4 | 3 | 26 | 26 | 0 | 7 | 1 | 2 | 0 | 0 | 0 | 0 | 0 | 0 | 0 | 0 | 0 |
| NFL TO | TALS | 90 | 72 | 347 | 281 | 66 | 15 | 81 | 5.5 | 28.5 | 10 | 12 | 81 | 26 | 0 | 71 | 13 | 5 | 2 | 91 | 0 | 0 | 0 | 0 | 0 | 0 | 0 |

| | | | М | ARL | ON F | HUM | 1PHR | EY'S | NFL | POST | SEASI | DN D | EFEN | SIVE | STA | ATIS | TIC | 3 | | | | | | | | | |
|--------|--------|----|----|-----|------|-----|------|-------|-----|------|-------|------|-------|------|-----|------|-----|-----|------|-----|----|---|----|----|----|-----|---|
| | | | | | | | TA | CKLES | ; | | | I | NTERC | EPTI | ONS | | | FUM | BLES | ; | | | ST | | | MIS | C |
| DATE | TEAM | GP | GS | TK | S | Α | TFL | YDS | SK | YDS | QBH | NO | YDS | LG | TD | PD | FF | FR | TD | YDS | TK | S | Α | FF | FR | S | Α |
| 2018 | Ravens | 1 | 1 | 1 | 1 | 0 | 0 | 0 | 0.0 | 0.0 | 0 | 0 | 0 | 0 | 0 | 0 | 0 | 0 | 0 | 0 | 0 | 0 | 0 | 0 | 0 | 0 | 0 |
| 2019 | Ravens | 1 | 1 | 2 | 2 | 0 | 0 | 0 | 0.0 | 0.0 | 0 | 0 | 0 | 0 | 0 | 0 | 0 | 0 | 0 | 0 | 0 | 0 | 0 | 0 | 0 | 0 | 0 |
| 2020 | Ravens | 2 | 2 | 7 | 5 | 2 | 0 | 0 | 0.0 | 0.0 | 0 | 0 | 0 | 0 | 0 | 1 | 0 | 0 | 0 | 0 | 0 | 0 | 0 | 0 | 0 | 0 | 0 |
| 2022 | Ravens | 1 | 1 | 6 | 6 | 0 | 0 | 0 | 0.0 | 0.0 | 0 | 0 | 0 | 0 | 0 | 0 | 0 | 0 | 0 | 0 | 0 | 0 | 0 | 0 | 0 | 0 | 0 |
| NFL TO | TALS | 5 | 5 | 16 | 14 | 2 | 0 | 0 | 0.0 | 0.0 | 0 | 0 | 0 | 0 | 0 | 1 | 0 | 0 | 0 | 0 | 0 | 0 | 0 | 0 | 0 | 0 | 0 |

MARLON HUMPHREY'S SINGLE-GAME HIGHS: DEFENSIVE

Total Tackles 9 at Las Vegas Raiders, Sep 13, 2021
...1 more at 9.

Solo Tackles 8 vs. Tennessee Titans, Nov 22, 2020

...2 more at 8.

Sacks 1.0 vs. Denver Broncos, Dec 04, 2022

...4 more at 1.0.

Passes Defensed 4 vs. Tampa Bay Buccaneers, Dec 16, 2018
Forced Fumbles 2 at Cleveland Browns, Dec 14, 2020

...1 more at 2.

Fumble Recoveries 1 at New York Jets, Sep 11, 2022

...3 more at 1.

Tackles For Loss2 at Jacksonville Jaguars, Nov 27, 2022Interceptions1 vs. Carolina Panthers, Nov 20, 2022

...11 more at 1.

Interception Return Yards 26 vs. Buffalo Bills, Oct 02, 2022
Safeties 1 at Cleveland Browns, Dec 14, 2020
Longest Opponent's Fumble Return 70 vs. New England Patriots, Nov 03, 2019

MARLON HUMPHREY'S SINGLE-GAME HIGHS - POSTSEASON: DEFENSIVE

Total Tackles 6 at Cincinnati Bengals, Jan 15, 2023 **Solo Tackles** 6 at Cincinnati Bengals, Jan 15, 2023 **Passes Defensed**


1 at Tennessee Titans, Jan 10, 2021

MARLON HUMPHREY'S 2022 GXG REGULAR-SEASON STATISTICS (RAVENS)

| | TACKLES | | | | | | | | | | | | | IONS | | | FUMI | BLES | ; | | 5 | T | | | MIS | C | | |
|---------|---------------|-------|----|----|----|-----|------|-----|-----|-----|----|-----|----|------|----|----|------|------|-----|----|---|-----|---|----|-----|---|------|-------|
| DATE | OPPONENT | P/S | TK | S | Α | SK | YDS | TFL | YDS | QBH | NO | YDS | LG | TD | PD | FF | FR | TD | YDS | TK | S | A F | F | FR | S | Α | W/L | SCORE |
| 09/11 | at Jets | S | 7 | 5 | 2 | 0.0 | 0.0 | 0 | 0 | 1 | 0 | 0 | 0 | 0 | 0 | 0 | 1 | 0 | 0 | 0 | 0 | 0 | 0 | 0 | 0 | 0 | W | 24-9 |
| 09/18 | Dolphins | S | 7 | 4 | 3 | 0.0 | 0.0 | 0 | 0 | 0 | 0 | 0 | 0 | 0 | 0 | 0 | 0 | 0 | 0 | 0 | 0 | 0 | 0 | 0 | 0 | 0 | L | 38-42 |
| 09/25 | at Patriots | S | 4 | 4 | 0 | 0.0 | 0.0 | 0 | 0 | 0 | 1 | 0 | 0 | 0 | 1 | 0 | 0 | 0 | 0 | 0 | 0 | 0 | 0 | 0 | 0 | 0 | W | 37-26 |
| 10/02 | Bills | S | 1 | 1 | 0 | 0.0 | 0.0 | 0 | 0 | 0 | 1 | 26 | 26 | 0 | 1 | 0 | 0 | 0 | 0 | 0 | 0 | 0 | 0 | 0 | 0 | 0 | L | 20-23 |
| 10/09 | Bengals | S | 3 | 3 | 0 | 0.0 | 0.0 | 0 | 0 | 0 | 0 | 0 | 0 | 0 | 0 | 0 | 0 | 0 | 0 | 0 | 0 | 0 | 0 | 0 | 0 | 0 | W | 19-17 |
| 10/16 | at Giants | S | 1 | 0 | 1 | 0.0 | 0.0 | 0 | 0 | 0 | 0 | 0 | 0 | 0 | 1 | 0 | 0 | 0 | 0 | 0 | 0 | 0 | 0 | 0 | 0 | 0 | L | 20-24 |
| 10/23 | Browns | S | 5 | 3 | 2 | 0.0 | 0.0 | 0 | 0 | 0 | 0 | 0 | 0 | 0 | 0 | 0 | 0 | 0 | 0 | 0 | 0 | 0 | 0 | 0 | 0 | 0 | W | 23-20 |
| 10/27 | at Buccaneers | S | 0 | 0 | 0 | 0.0 | 0.0 | 0 | 0 | 0 | 0 | 0 | 0 | 0 | 1 | 0 | 0 | 0 | 0 | 0 | 0 | 0 | 0 | 0 | 0 | 0 | W | 27-22 |
| 11/07 | at Saints | S | 7 | 5 | 2 | 1.0 | 9.0 | 1 | 9 | 1 | 0 | 0 | 0 | 0 | 1 | 0 | 0 | 0 | 0 | 0 | 0 | 0 | 0 | 0 | 0 | 0 | W | 27-13 |
| 11/20 | Panthers | S | 2 | 0 | 2 | 0.0 | 0.0 | 0 | 0 | 0 | 1 | 0 | 0 | 0 | 1 | 0 | 1 | 0 | 0 | 0 | 0 | 0 | 0 | 0 | 0 | 0 | W | 13-3 |
| 11/27 | at Jaguars | S | 6 | 3 | 3 | 1.0 | 5.0 | 2 | 10 | 1 | 0 | 0 | 0 | 0 | 0 | 0 | 0 | 0 | 0 | 0 | 0 | 0 | 0 | 0 | 0 | 0 | L | 27-28 |
| 12/04 | Broncos | S | 7 | 5 | 2 | 1.0 | 0.0 | 0 | 0 | 1 | 0 | 0 | 0 | 0 | 0 | 0 | 0 | 0 | 0 | 0 | 0 | 0 | 0 | 0 | 0 | 0 | W | 10-9 |
| 12/11 | at Steelers | S | 6 | 5 | 1 | 0.0 | 0.0 | 0 | 0 | 0 | 0 | 0 | 0 | 0 | 0 | 0 | 0 | 0 | 0 | 0 | 0 | 0 | 0 | 0 | 0 | 0 | W | 16-14 |
| 12/17 | at Browns | S | 6 | 6 | 0 | 0.0 | 0.0 | 0 | 0 | 0 | 0 | 0 | 0 | 0 | 1 | 0 | 0 | 0 | 0 | 0 | 0 | 0 | 0 | 0 | 0 | 0 | L | 3-13 |
| 12/24 | Falcons | S | 7 | 7 | 0 | 0.0 | 0.0 | 0 | 0 | 0 | 0 | 0 | 0 | 0 | 0 | 1 | 0 | 0 | 0 | 0 | 0 | 0 | 0 | 0 | 0 | 0 | W | 17-9 |
| 01/01 | Steelers | S | 0 | 0 | 0 | 0.0 | 0.0 | 0 | 0 | 0 | 0 | 0 | 0 | 0 | 0 | 0 | 0 | 0 | 0 | 0 | 0 | 0 | 0 | 0 | 0 | 0 | L | 13-16 |
| 01/08 | at Bengals | S | 2 | 2 | 0 | 0.0 | 0.0 | 0 | 0 | 0 | 0 | 0 | 0 | 0 | 0 | 0 | 0 | 0 | 0 | 0 | 0 | 0 | 0 | 0 | 0 | 0 | L | 16-27 |
| 2022 TO | TALS | 17-17 | 71 | 53 | 18 | 3.0 | 14.0 | 3 | 19 | 4 | 3 | 26 | 26 | 0 | 7 | 1 | 2 | 0 | 0 | 0 | 0 | 0 | 0 | 0 | 0 | 0 | 10-7 | |

MARLON HUMPHREY'S 2022 GXG POSTSEASON STATISTICS (RAVENS)

| | | | | | | Т | ACKLI | ES | | | II | NTERC | EPT | ONS | ; | | FUM | BLES | 3 | | | ST | | | MI | SC | | |
|---------|------------|-----|----|---|---|-----|-------|-----|-----|-----|----|-------|-----|-----|----|----|-----|------|-----|----|---|----|----|----|----|----|-----|-------|
| DATE | OPPONENT | P/S | TK | S | Α | SK | YDS | TFL | YDS | QBH | NO | YDS | LG | TD | PD | FF | FR | TD | YDS | TK | S | Α | FF | FR | S | A | W/L | SCORE |
| 01/15 | at Bengals | S | 6 | 6 | 0 | 0.0 | 0.0 | 0 | 0 | 0 | 0 | 0 | 0 | 0 | 0 | 0 | 0 | 0 | 0 | 0 | 0 | 0 | 0 | 0 | 0 | 0 | L | 17-24 |
| 2022 TO | TALS | 1-1 | 6 | 6 | 0 | 0.0 | 0.0 | 0 | 0 | 0 | 0 | 0 | 0 | 0 | 0 | 0 | 0 | 0 | 0 | 0 | 0 | 0 | 0 | 0 | 0 | 0 | 0-1 | |



- Re-signed with the Ravens on 4/24/23
- Signed a Reserve/Future contract with Baltimore on 1/18/21
- Was activated from the practice squad (COVID replacement elevation) on 12/2/20 at Pit., 12/20/20 vs. Jax. and (standard elevation) on 12/27/20 vs. NYG, 1/3/21 at Cin., 1/10/21 at Ten., 1/16/21 at Buf.
- Signed to the Ravens' practice squad on 9/6/20
- Waived by Baltimore on 9/5/20
- Signed with the Ravens as a undrafted rookie free agent on 4/30/20

— HONORS —

Pro Bowl (2022)

— CAREER HIGHLIGHTS —

- Saw action in six games (four starts) in relief of QB Lamar Jackson (knee) in 2022, completing 75-of-112 passes for 658 yards, 2 TDs and 3 INTs, while adding 43 rush attempts for 137 yards and 1 TD...Completed 17-of-29 passes for 226 yards, 2 TDs and 1 INT (92.0 rating), while adding 9 rushes 54 yards, including a game-long 35-yarder, in the Wild Card Playoff at Cin. (1/15/23)...Became the 10th NFL QB since the 1970 merger to post at least 200 passing yards and 50 rushing yards in the first postseason start of a career, joining Josh Allen, Daunte Culpepper, Daniel Jones, Colin Kaepernick, Joe Montana, Cam Newton, Tim Tebow, Deshaun Watson & Steve Young
- Filled in for QB Lamar Jackson, who left the game due to injury (knee) at the end of the first quarter in the 10-9 win vs. Den. (12/4/22)...Completed 27-of-32 passes for 187 yards, with 1 INT, while adding a team-high 41 rushing yards on 10 carries...Spearheaded his second-career fourth quarter game-winning drive, completing 8-of-8 passes for 50 yards, while adding 12 rushing yards and a 2-yard rushing TD to help seal the victory...Became the first backup QB since at least 2000 (when data became available) to spark a 90+ yard drive that resulted in a game-winning TD in the final minute of regulation
- Saw action in seven games (four starts) in relief of QB Lamar Jackson in 2021, completing 122-of-188 passes for 1,081 yards, 3 TDs and 4 INTs (76.6 rating)...Added 294 rushing yards and 2 TDs on 47 carries (6.3 avg)...Was instrumental in helping Baltimore produce the NFL's sixth-ranked offense (378.8 ypg) and third-best rushing attack (145.8 ypg)
- On 12/12/21 at Cle., filled in for QB Lamar Jackson following his second-quarter departure (ankle – did not return), completing 27-of-38 passes for a career-high 270 yards and his first-career TD (99.7 rating), while adding 45 rushing yards on 6 carries

- Made his first NFL start in place of QB Lamar Jackson (illness), completing 26-of-36 passes for 219 yards, while adding 40 yards on the ground, in the 16-13 win at Chi. (11/21/21)...Led a five-play, 72-yard game-winning drive with 1:33 remaining in the fourth quarter to help Baltimore secure its first-ever victory in Chicago...Huntley joined Chase Daniel (2013) and Robert Griffin III (2012) as the only QBs in NFL history to eclipse 200 passing yards and 40 rushing yards, while completing at least 70% of their passes in their first NFL start.
- Played in two regular season games and one postseason contest as a rookie in 2020...Completed 3-of-5 passes for 15 yards, while adding 23 rushing yards on 10 carries...Also filled in for QB Lamar Jackson (concussion) in the fourth quarter of the AFC Divisional Playoff at Buf. (1/16/21), completing 7-of-13 passes for 60 yards, while adding 32 yards rushing on 3 attempts

— PERSONAL —

 Played against Ravens QB Lamar Jackson in high school...In a battle of unbeaten teams in 2014, the two star quarterbacks combined for 8 TDs...Huntley's Hallandale Chargers eventually secured the victory

2022: (BALTIMORE RAVENS – 6/4, 1/1)

- Saw action in six games (four starts) in relief of QB Lamar Jackson (knee), completing 75-of-112 passes for 658 yards, 2 TDs and 3 INTs, while adding 43 rush attempts for 137 yards and 1 TD
- Completed 17-of-29 passes for 226 yards, 2 TDs and 1 INT (92.0 rating), while adding 9 rushes 54 yards, including a game-long 35-yarder, in the Wild Card Playoff at Cin. (1/15/23)...Became the 10th NFL QB since the 1970 merger to post at least 200 passing yards and 50 rushing yards in the first postseason start of a career, joining Josh Allen, Daunte Culpepper, Daniel Jones, Colin Kaepernick, Joe Montana, Cam Newton, Tim Tebow, Deshaun Watson & Steve Young
- Completed 9-of-17 passes for 115 yards, 1 TD and a 94.0 rating in the 17-9 victory vs. Atl. (12/24)...Also added 28 rushing yards on 6 attempts and rushed for a successful two-point conversion to extend Baltimore's lead to 14-0...Connected with WR Sammy Watkins for his longest completion (40 yards) of the season
- Made his first start of the season in the 16-14 victory at Pit. (12/11), completing 8-of-12 passes for 88 yards, while adding 9 carries for 31 yards on the ground...Left the game (concussion) in the third quarter and did not return

2 TYLER HUNTLEY

Filled in for QB Lamar Jackson, who left the game due to injury (knee) at the end of the first quarter in the 10-9 win vs. Den. (12/4)...Completed 27-of-32 passes for 187 yards, with 1 INT, while adding a team-high 41 rushing yards on 10 carries...Spearheaded his second-career fourth quarter game-winning drive, completing 8-of-8 passes for 50 yards, while adding 12 rushing yards and a 2-yard rushing TD to help seal the victory

2021: (BALTIMORE RAVENS – 7/4)

- Saw action in seven games (four starts) in relief of QB Lamar Jackson, completing 122-of-188 passes for 1,081 yards, 3 TDs and 4 INTs (76.6 rating)...Added 294 rushing yards and 2 TDs on 47 carries (6.3 avg)...Was instrumental in helping Baltimore produce the NFL's sixth-ranked offense (378.8 ypg) and third-best rushing attack (145.8 ypg)
- Completed 16-of-31 passes for 141 yards and 2 INTs, adding 12 carries for 72 yards in the season finale vs. Pit. (1/9/22)...Became the second quarterback in NFL history (joining Lamar Jackson) to record 40 rushing yards in each of the first four starts of an NFL career
- Completed 20-of-32 passes for 197 yards and 1 INT, while adding 54 rushing yards on 6 carries, vs. LAR (1/2/22)...Eclipsed 150 passing yards and 40 rushing yards in his fourth-consecutive appearance and third-straight start
- In his second-career start, completed 28-of-40 passes for 215 yards, 2 TDs and 0 INTs (99.5 rating), while also adding 2 rushing TDs (the first of his career) vs. GB (12/19)...Led Baltimore back from 14 down in the fourth quarter, setting up the Ravens' potential game-winning 2-point conversion attempt...Became one of seven NFL QBs since 1960 to throw for 200 yards/2 TDs and rush for 70 yards/2 TDs
- Filled in for QB Lamar Jackson following his second-quarter departure (ankle – did not return) at Cle. (12/12)...Completed 27-of-38 passes for a career-high 270 yards and his firstcareer TD (99.7 rating), while adding 45 rushing yards on 6 carries
- Made his first NFL start in place of QB Lamar Jackson (illness), completing 26-of-36 passes for 219 yards, while adding 40 yards on the ground, in the 16-13 win at Chi. (11/21)...Led a five-play, 72-yard game-winning drive with 1:33 remaining in the fourth quarter to help Baltimore secure its first-ever victory in Chicago...Huntley joined Chase Daniel (2013) and Robert Griffin III (2012) as the only QBs in NFL history to eclipse 200 passing yards and 40 rushing yards, while completing at least 70% of their passes, in their first NFL start.
- Made his season debut in relief of QB Lamar Jackson in the fourth quarter, in the 34-6 win vs. LAC (10/17)...Tallied 3 carries for 10 yards to close out the game

2020: (BALTIMORE RAVENS – 2/0, 1/0)

 Saw action in two regular season games as a rookie in relief of QB Lamar Jackson...Completed 3-of-5 passes for 15 yards, while adding 23 rushing yards on 10 carries...Also filled in for QB Lamar Jackson (concussion) in the fourth quarter of the AFC Divisional Playoff

- Completed 7-of-13 passes for 60 yards, while adding 32 yards rushing on 3 attempts, in relief of QB Lamar Jackson (concussion) in the Divisional Playoff at Buf. (1/16/21)
- Saw his first NFL action in relief of starter Lamar Jackson in the 40-14 win vs. Jax. (12/20)...Completed 2-of-4 passes for 7 yards, while adding 18 rushing yards on 4 carries before kneeling in victory formation

— COLLEGE —

- A first-team All-Pac-12 honoree in 2019, Huntley played in 37 career games (33 starts) for Utah...Was 23-10 as a starter, ranking third all time in career wins by a Utah QB
- Completed 574-of-854 passes for 7,351 yards, 46 TDs and 20 INTs, adding 1,146 rushing yards and 16 TDs...Set the school record for career completion percentage (67.2), while his 20 career 200-yard passing games rank fourth all time in Utah history...Was a two-time honorable mention Pac-12 All-Academic honoree (2017-18)
- During his 2019 senior season, was a finalist for the Johnny Unitas Golden Arm Award and the Manning Award, in addition to being a semifinalist for the Walter Camp Player of the Year Award, the Davey O'Brien Award and the Lombardi Award... Was named Co-Pac-12 Offensive Player of the Year and earned first-team All-Conference honors... Started all 14 games, going 220-of-301 passing for 3,092 yards, 19 TDs and just 4 INTs... Added 290 rushing yards and 5 ground scores... Finished the season ranked second (Joe Burrow) in the FBS and first in the Pac-12 in completion percentage (73.1), fifth in the FBS and first in the Pac-12 in passing efficiency (177.6) and third in the FBS and first in the Pac-12 in yards per pass attempt (10.3)... Was a two-time Pac-12 Offensive Player of the Week honoree
- As a junior in 2018, started nine games (6-3 record) before
 missing the last five with an injury...Was 150-of-234
 passing for 1,788 yards, 12 TDs and 6 INTs...At the time of
 his injury, was the team's second-leading rusher with 304
 yards and 4 TDs...Named Pac-12 Player of the Week for his
 341 yards passing (22-of-29) and 4 TDs, along with 33
 rushing yards and 1 TD, against USC
- As a sophomore in 2017, started 10 games (and missed three due to injury), going 6-4 en route to completing 199-of-312 passes for 2,411 yards, 15 TDs and 10 INTs...Ranked second on the team in rushing TDs (6) and rushing yards (537)...Posted career highs in both passing yards (341) and passing TDs (4) vs. San Jose State...Tallied a career-high 93 rushing yards vs. UCLA, while also throwing 4 TDs
- Played in four games as a true freshman (2016), going 5-of-7 passing for 60 yards...Added 9 rushes for 15 yards and 1 TD
- Graduated with a degree in sociology

- HIGH SCHOOL -

 While at Hallandale (Hallandale Beach, FL) HS, was named the 2015 Florida Gatorade Football Player of the Year, also garnering two-time (2014-15) All-Broward County honors at QB...Went 34-10 as a starter in four years, passing for 9,053 yards and 106 TDs

174

2 TYLER HUNTLEY

Was 237-of-387 passing for 3,636 yards, 42 TDs and just 10 INTs as a senior, leading Hallandale to a 10-3 record and 5A regional finals appearance for the first time in school history...Set a state record with 71 pass attempts against St. Thomas Aquinas, throwing for 468 yards in the game



— HUNTLEY'S COMMUNITY IMPACT —

- Distributed coats and cold-weather gear to individuals at the Helping Up Mission addiction and homeless shelter (2022)
- Joined teammates to distribute Thanksgiving turkeys and sides to community members in Baltimore (2022)
- Joined the Ravens' bookmobile to read books to students at The Mount Royal School in Baltimore City (2022)
- Joined and supported the 1st annual Marquise "Hollywood" Brown Day Football Clinic, interacting with and teaching football skills to more than 250 kids (2022)
- Participated in annual Play Like a Raven Football Clinic, hosted at M&T Bank Stadium (2022)
- Supported teammate Anthony Levine Sr.'s 4Every1 Foundation bowling event (2021)

| | | | TYLER | HUNTL | EY'S NI | FL REGI | ULAR SI | EASON | PASS | ING/RL | ISHIN | IG ST | ATIST | ICS | | | | | |
|--------|--------|----|-------|---------|---------|---------|---------|--------|------|---------|-------|-------|-------|------|-----|------|-------|----|----|
| | | | | | | | | PASSI | NG | | | | | | | RUS | SHING | | |
| DATE | TEAM | GP | GS | ATT. | CMP. | PCT. | YDS | AVG. | TD | INT. | LG | SK | LST | RATE | NO. | YDS. | AVG. | LG | TD |
| 2020 | Ravens | 2 | 0 | 5 | 3 | 60.0 | 15 | 3.0 | 0 | 0 | 8 | 0 | 0 | 64.6 | 10 | 23 | 2.3 | 19 | 0 |
| 2021 | Ravens | 7 | 4 | 188 | 122 | 64.9 | 1,081 | 5.8 | 3 | 4 | 43 | 18 | 107 | 76.6 | 47 | 294 | 6.3 | 21 | 2 |
| 2022 | Ravens | 6 | 4 | 112 | 75 | 67.0 | 658 | 5.9 | 2 | 3 | 40 | 7 | 34 | 77.2 | 43 | 137 | 3.2 | 14 | 1 |
| TOTALS | 3 | 15 | 8 | 305 | 200 | 65.6 | 1,754 | 5.8 | 5 | 7 | 43 | 25 | 141 | 76.6 | 100 | 454 | 4.5 | 21 | 3 |
| | | | TVI | CD UIIN | TI EV'E | NEI DI | 19TSFA | CUN DY | CCIN | c/Dilei | JIMIC | CTAT | TETIC | • | | | | | |

| | | | TYL | ER HUN | TLEY'5 | NFL P | JSTSE. | ASON P | A55II | NG/RU: | SHING | STA1 | ISTIC: | j | | | | | |
|--------|--------|----|-----|--------|--------|-------|--------|--------|-------|--------|-------|------|--------|------|-----|------|-------|----|----|
| | | | | | | | | PASS | SING | | | | | | | RUS | SHING | | |
| DATE | TEAM | GP | GS | ATT. | CMP. | PCT. | YDS | AVG. | TD | INT. | LG | SK | LST | RATE | NO. | YDS. | AVG. | LG | TD |
| 2020 | Ravens | 1 | 0 | 13 | 6 | 46.2 | 60 | 4.6 | 0 | 0 | 29 | 1 | 8 | 59.8 | 3 | 32 | 10.7 | 19 | 0 |
| 2022 | Ravens | 1 | 1 | 29 | 17 | 58.6 | 226 | 7.8 | 2 | 1 | 41t | 2 | 17 | 92.0 | 9 | 54 | 6.0 | 35 | 0 |
| TOTALS | 1 | 2 | 1 | 42 | 23 | 54.8 | 286 | 6.8 | 2 | 1 | 41T | 3 | 25 | 82.0 | 12 | 86 | 7.2 | 35 | 0 |

TYLER HUNTLEY'S SINGLE-GAME HIGHS: OUARTERBACK

| Pass Attempts |
|------------------------------|
| Pass Completions |
| Yards Passing |
| TD Passes |
| Long Passes |
| Completion Percentage |

40 vs. Green Bay Packers, Dec 19, 2021 28 vs. Green Bay Packers, Dec 19, 2021 270 at Cleveland Browns, Dec 12, 2021 2 vs. Green Bay Packers, Dec 19, 2021 43 vs. Green Bay Packers, Dec 19, 2021 84.4 vs. Denver Broncos, Dec 04, 2022 Passer Rating
Rush Attempts
Rushing Yards
Rushing Average
Longest Runs
Rushing TDs

100.0 at Cincinnati Bengals, Jan 03, 2021
13 vs. Green Bay Packers, Dec 19, 2021
73 vs. Green Bay Packers, Dec 19, 2021
6.0 vs. Pittsburgh Steelers, Jan 09, 2022
2 vs. Green Bay Packers, Dec 19, 2021

TYLER HUNTLEY'S SINGLE-GAME HIGHS - POSTSEASON: QUARTERBACK

Pass Attempts
Pass Completions
Yards Passing
TD Passes
Long Passes
Completion Percentage

29 at Cincinnati Bengals, Jan 15, 2023 17 at Cincinnati Bengals, Jan 15, 2023 226 at Cincinnati Bengals, Jan 15, 2023 2 at Cincinnati Bengals, Jan 15, 2023 41t at Cincinnati Bengals, Jan 15, 2023 58.6 at Cincinnati Bengals, Jan 15, 2023 Passer Rating Rush Attempts Rushing Yards Rushing Average Longest Runs 92.0 at Cincinnati Bengals, Jan 15, 2023 3 at Buffalo Bills, Jan 16, 2021 54 at Cincinnati Bengals, Jan 15, 2023 6.0 at Cincinnati Bengals, Jan 15, 2023 35 at Cincinnati Bengals, Jan 15, 2023

2 TYLER HUNTLEY

TYLER HUNTLEY'S 2022 GXG REGULAR-SEASON STATISTICS (RAVENS)

| | | | PASSING | | | | | | | | | RUSHING | | | | | | | |
|-------------|---------------|-----|---------|-----------------------------------|-----|------|-----|-------|--------|--------|--------|---------|------|-----|-------|----|-------|-------|-------|
| DATE | OPPONENT | P/S | ATT | CMP | YDS | PCT | Y/A | Y/C | TD | INT | LG | SK/YD | RATE | ATT | YDS | LG | TD | W/L | SCORE |
| 09/11 | at Jets | | | DID NOT PLAY (NON-INJURY) W 24 | | | | | | | | | | | | | | 24-9 | |
| 09/18 | Dolphins | | | DID NOT PLAY (NON-INJURY) L 38-4: | | | | | | | | | | | | | | 38-42 | |
| 09/25 | at Patriots | | | DID NOT PLAY (NON-INJURY) W 3 | | | | | | | | | | | | | 37-26 | | |
| 10/02 | Bills | | | DID NOT PLAY (NON-INJURY) | | | | | | | | | | | 20-23 | | | | |
| 10/09 | Bengals | | | DID NOT PLAY (NON-INJURY) | | | | | | | | | | | 19-17 | | | | |
| 10/16 | at Giants | | | DID NOT PLAY (NON-INJURY) L 20-2 | | | | | | | | | | | | | 20-24 | | |
| 10/23 | Browns | | | DID NOT PLAY (NON-INJURY) W 23-20 | | | | | | | | | | | | | | 23-20 | |
| 10/27 | at Buccaneers | | | DID NOT PLAY (NON-INJURY) W 27-22 | | | | | | | | | | | | | 27-22 | | |
| 11/07 | at Saints | | | | | | | DID N | OT PLA | AY (NO | N-INJL | IRY) | | | | | | W | 27-13 |
| 11/20 | Panthers | | | | | | | DID N | OT PLA | AY (NO | N-INJL | IRY) | | | | | | W | 13-3 |
| 11/27 | at Jaguars | Р | 0 | 0 | 0 | 0.0 | 0.0 | 0.0 | 0 | 0 | 0 | 0/0 | 0.0 | 0 | 0 | 0 | 0 | L | 27-28 |
| 12/04 | Broncos | Р | 32 | 27 | 187 | 84.4 | 5.8 | 6.9 | 0 | 1 | 22 | 2/6 | 78.0 | 10 | 41 | 14 | 1 | W | 10-9 |
| 12/11 | at Steelers | S | 12 | 8 | 88 | 66.7 | 7.3 | 11.0 | 0 | 0 | 25 | 1/6 | 88.2 | 9 | 31 | 11 | 0 | W | 16-14 |
| 12/17 | at Browns | S | 30 | 17 | 138 | 56.7 | 4.6 | 8.1 | 0 | 1 | 19 | 3/12 | 54.6 | 6 | 15 | 9 | 0 | L | 3-13 |
| 12/24 | Falcons | S | 17 | 9 | 115 | 52.9 | 6.8 | 12.8 | 1 | 0 | 40 | 0/0 | 94.0 | 11 | 26 | 8 | 0 | W | 17-9 |
| 01/01 | Steelers | S | 21 | 14 | 130 | 66.7 | 6.2 | 9.3 | 1 | 1 | 19 | 1/10 | 79.5 | 7 | 24 | 10 | 0 | L | 13-16 |
| 01/08 | at Bengals | | | | | | | (| ON INA | CTIVE | LIST | | , | | | | | L | 16-27 |
| 2022 TOTALS | | 6-4 | 112 | 75 | 658 | 67.0 | 5.9 | 8.8 | 2 | 3 | 40 | 7/34 | 77.2 | 43 | 137 | 14 | 1 | 10-7 | |

TYLER HUNTLEY'S 2022 GXG POSTSEASON STATISTICS (RAVENS)

| | | | | | | | P | ASSING | | | | RUSHING | | | | | | | | |
|-------------|------------|-----|-----|-----|-----|------|-----|--------|----|-----|-----|---------|------|-----|-----|----|----|-----|-------|--|
| DATE | OPPONENT | P/S | ATT | CMP | YDS | PCT | Y/A | Y/C | TD | INT | LG | SK/YD | RATE | ATT | YDS | LG | TD | W/L | SCORE | |
| 01/15 | at Bengals | S | 29 | 17 | 226 | 58.6 | 7.8 | 13.3 | 2 | 1 | 41t | 2/17 | 92.0 | 9 | 54 | 35 | 0 | L | 17-24 | |
| 2022 TOTALS | | 1-1 | 29 | 17 | 226 | 58.6 | 7.8 | 13.3 | 2 | 1 | 41T | 2/17 | 92.0 | 9 | 54 | 35 | 0 | 0-1 | | |



- Signed a Reserve/Future contract with Baltimore on 1/19/23
- Activated from the practice squad (standard elevation) on 12/24/22 (vs. Atl.), 1/1/23 (vs. Pit.) and 1/15/23 (at Cin.)
- Signed with Baltimore's practice squad on 10/10/22
- Released by the Cardinals on 10/4/22
- Originally selected by the Arizona Cardinals in the second round (62nd overall) of the 2019 NFL Draft

— CAREER HIGHLIGHTS —

- Appeared in five games with the Cardinals (three) and Ravens (two) in 2022, while also seeing action in Baltimore's postseason contest at Cin. (1/15/23)...Joined the Ravens' practice squad in Week 6 following his release from the Cardinals, earning two regular season and one postseason standard elevation call-ups...Notched 2 receptions for 21 yards with Arizona, while adding a 1-yard carry and 1 ST tackle with Baltimore
- Saw action in eight games, tallying a 13-yard reception, 2 ST tackles (one solo) and a 31-yard KOR for a 2021 Cardinals team that started 7-0 for the first time since 1974 and earned their first playoff berth since 2015...Arizona's offense ranked No. 1 in completion percentage (70.2%) and tied (the Chargers) for the league's fifth-best third-down conversion percentage (45.2%)
- Appeared in 13 games (two starts) for the Cardinals in 2020, totaling a career-high 21 receptions for 224 yards and 2 TDs, while adding 2 KORs for 30 yards...Contributed on a Cardinals' offense that posted the NFL's No. 6 offense (384.6 ypg) and tied (Tennessee) for the league's fourth most first downs per game (23.8)
- Appeared in 15 games (one start) as a rookie with the Cardinals in 2019, producing 9 receptions for 189 yards and 1 TD, while adding 4 rushes for 15 yards, 5 KORs for 105 yards and 3 ST tackles (1 solo)
- Posted his first-career multi-TD performance, registering 4 receptions for 47 yards and 2 TDs at Det. (9/27/20)...Caught 3 passes for 43 yards on the first-quarter TD drive that ended with his 13-yard, over-the-shoulder catch in the end zone...Added a 4-yard TD reception to give Arizona the lead late in the third quarter
- Recorded 3 receptions for 78 yards, including a 55-yard catch-and-run to the Buccaneers' 32-yard line in the third quarter for an offense that produced a season-high 342 passing yards at TB (11/10/19)...Was one of two rookies in 2019 (also WR A.J. Brown) to post a 50-yard reception in consecutive games, becoming the first Cardinals rookie to do so since WR Anquan Boldin in 2003

 Caught an 88-yard TD pass – marking the first score of his career – from QB Kyler Murray with 4:53 remaining in the fourth quarter vs. SF (10/31/19)...lt marked the third-longest rookie-to-rookie TD play in Cardinals history and the longest rookie-to-rookie TD pass in the NFL since 1971...lt also represented the then-seventh-longest offensive TD and theneighth-longest pass play in team history

— PERSONAL —

- Is of Italian heritage
- Enjoys cooking
- Decided to try learning Spanish as a rookie with Arizona
- Looked up to WR Steve Smith Sr., even wearing No. 89 as a rookie to pay homage
- Became just the second player (also RB Marcel Shipp) and first draft pick – in Cardinals history to play collegiately at UMass
- Brother Joey is a wide receiver at Duquesne University
- Became a certified sports performance specialist in 2020 after taking a 2.5-month long online course through Exos, a Phoenix-based sports performance facility
- Dream is to open up his own sports training complex

2022: (BALTIMORE RAVENS – 5/0, 1/0)

 Appeared in five games with the Cardinals (three) and Ravens (two), while also seeing action in Baltimore's postseason contest at Cin. (1/15/23)...Joined the Ravens' practice squad in Week 6 following his release from the Cardinals, earning two regular season and one postseason standard elevation call-ups...Notched 2 receptions for 21 yards with Arizona, while adding a 1-yard carry and 1 ST tackle with Baltimore

2021: (ARIZONA CARDINALS – 8/0, 0/0)

• Saw action in eight games, tallying a 13-yard reception, 2 ST tackles (one solo) and a 31-yard KOR for a Cardinals team that started 7-0 for the first time since 1974 and earned their first playoff berth since 2015...Arizona's offense ranked No. 1 in completion percentage (70.2%) and tied (the Chargers) for the league's fifth-best third-down conversion percentage (45.2%)

2020: (ARIZONA CARDINALS – 13/2)

Appeared in 13 games (two starts), totaling a career-high 21 receptions for 224 yards and 2 TDs, while adding 2 KORs for 30 yards...Contributed on a Cardinals' unit that posted the NFL's No. 6 total offense (384.6 ypg) and tied (Tennessee) for the league's fourth most first downs per game (23.8)

- Matched a single-game high with 4 receptions for 33 yards, including a 19-yarder on the Cardinals' first offensive play of the game at NE (11/29)
- Recorded a 14-yard reception to the Cardinals' 39-yard line with 27 seconds remaining in regulation on Arizona's gamewinning fourth-quarter TD drive vs. Buf. (11/15)
- Finished with 2 receptions for 30 yards on an offense that totaled 496 yards, including 369 through the air, and 28 first downs in the win at NYJ (10/11)...Posted a 24-yard reception on third-and-15, extending the Cardinals' secondquarter TD drive
- Posted his first-career multi-TD performance, registering 4 receptions for 47 yards and 2 TDs at Det. (9/27)...Caught 3 passes for 43 yards on the first-quarter TD drive that ended with his 13-yard, over-the-shoulder catch in the end zone...Added a 4-yard TD reception to give Arizona the lead late in the third quarter
- Registered 2 receptions for a season-high 67 yards, including a season-long 54-yarder to Washington's 23-yard line in the win vs. Was. (9/20)

2019: (ARIZONA CARDINALS – 15/1)

- Appeared in 15 games (one start) as a rookie, producing 9 receptions for 189 yards and 1 TD, while adding 4 rushes for 15 yards, 5 KORs for 105 yards and 3 ST tackles (1 solo)
- Recorded 3 receptions for 78 yards, including a 55-yard catch-and-run to the Buccaneers' 32-yard line in the third quarter for an offense that produced a season-high 342 passing yards at TB (11/10)...Was one of two rookies in 2019 (also WR A.J. Brown) to post a 50-yard reception in consecutive games, becoming the first Cardinals rookie to do so since WR Anguan Boldin in 2003
- Caught an 88-yard TD pass marking the first score of his career – from QB Kyler Murray with 4:53 remaining in the fourth quarter vs. SF (10/31)...It marked the third-longest rookie-to-rookie TD play in Cardinals history and the longest rookie-to-rookie TD pass in the NFL since 1971...It also represented the then-seventh-longest offensive TD and theneighth-longest pass play in team records
- Posted 11 rushing yards on 2 carries for an Arizona rushing attack that gained a season-high 266 ground yards at Cin. (10/6), marking its largest rushing output since 11/27/11 at STL (268)...The Cardinals' season-high 514 total yards (248 passing & 266 rushing) marked their most since 12/6/15 at STL (524)
- Tallied a 19-yard KOR and 2 ST tackles (1 solo) on punt coverage vs. Sea. (9/29)...Stopped WR Tyler Lockett for a 3yard loss at the Seahawks' 9-yard line on a third-quarter PR
- Returned 4 KOs for a career-high 86 yards, including a career-long 32-yarder to the Cardinals' 32-yard line to open the second half in his NFL debut vs. Det. (9/8)...Joined fellow draft picks QB Kyler Murray, WR KeeSean Johnson and CB Byron Murphy to mark the first time since the 1970 AFL-NFL merger that the Cardinals had rookies start on both sides of the ball in a season opener

— COLLEGE —

- Played in 45 games (40 starts) at Massachusetts from 2015-18, where he recorded 231 receptions for a programrecord 3,526 yards (15.2 avg) and 30 TDs, while producing 40 carries for 342 yards (8.6 avg.) and 2 TDs...Added 23 KORs for 443 yards and returned 9 punts for 77 yards...Totaled 12 games with 100-plus receiving yards, including three against Top 25 opponents (219 against No. 5 Georgia, 174 against No. 21 USF and 158 against No. 21 Mississippi State)
- As a senior in 2018, named a Biletnikoff Award finalist and consensus first-team All-American after posting an FBS-leading and single-season school-record 1,698 receiving yards and 13 TDs (tied for fifth in the nation) on 102 catches (second in the nation), while adding 11 rushes for 79 yards (7.2 avg.) and 1 TD...Ranked second among FBS WRs with 152.7 all-purpose yards per game...Capped off his college career with a prolific output vs. No. 5 Georgia, gaining 219 yards and scoring two TDs on 15 receptions...His 219 receiving yards are the second most all time...Totaled a single-game program-record 303 receiving yards and 2 TDs on 9 receptions vs. Liberty, becoming the first FBS player with at least 300 yards on fewer than 10 catches
- In 12 games (all starts) as a junior in 2017, led the Minutemen in all receiving categories, including receptions (65), yards (1,020) and TDs (10), while 14 rushes for 135 yards (9.6 avg.) and 1 TD en route to second-team All-ECAC and first-team All-Independent honors (*Phil Steele*)...Was one of only 10 players across FBS with at least 3 TDs of 65-plus yards: Georgia Southern (68 yards), Mississippi State (69 yards) and Maine (69 yards)
- Saw action in 12 games (10 starts) as a sophomore in 2016, recording 62 receptions for 801 yards and 7 TDs, while adding 100 rushing yards on 12 carries (8.3 avg.) en route to first-team All-Independent honors (Phil Steele)
- In 10 games played (one start) as a true freshman in 2015, returned 17 KOs for 315 yards, caught 2 passes for 7 yards and rushed 3 times for 28 yards
- Majored in mechanical engineering at UMass, graduating in 3.5 years with a degree in mathematics

- HIGH SCHOOL -

- Prepped at Mayfield (OH) HS, where he was a standout athlete in football and track & field
- Ran for over 1,600 yards and scored 25 total TDs as a senior in 2014, leading Mayfield to the OHSAA Division II state semifinals against a Cleveland Browns CB Denzel Ward-led Nordonia team
- Clocked the nation's fastest indoor 60-meter time (6.72 seconds) as a senior in 2015
- Received FBS Division I scholarship offers from just Air Force and Massachusetts

— ISABELLA'S COMMUNITY IMPACT —

- Participated in the Baltimore Ravens' annual organization-wide volunteer day to build a state-of-the-art playground and provide significant upgrades at Morrell Park Elementary/Middle School and Recreation Center in Baltimore City (2023)...The construction and renovation project marks a \$200,000 community investment fully funded by the Ravens Foundation, Inc., in partnership with KABOOM!, Heart of America, Baltimore City Public Schools and Baltimore City Recreation and Park
- Participated in Ravens annual Holiday Helpers event at Target to shop for holiday gifts with Baltimore youth in need (2022)
- Distributed coats and cold-weather gear to individuals at the Helping Up Mission addiction and homeless shelter (2022)
- Gifted brand new Adidas cleats to the seniors on the Mayfield (OH) High School football team (2019)

| | | | ANDY ISA | BELLA'S I | NFL REGUL | AR SEASON | RUSHING | /RECEIVIN | NG STATIS | TICS | | | | | |
|--------|-----------|----|----------|-----------|-----------|----------------------|------------|-----------|--------------|------|-------|----|----|--|--|
| | | | | | REC | CEIVING | | | | RU | SHING | | | | |
| DATE | TEAM | GP | GS | NO. | YDS. | AVG. | LG | TD | NO. | YDS. | AVG. | LG | TD | | |
| 2019 | Cardinals | 15 | 1 | 9 | 189 | 21.0 | 88t | 1 | 4 | 15 | 3.8 | 6 | 0 | | |
| 2020 | Cardinals | 13 | 2 | 21 | 224 | 10.7 | 54 | 2 | 1 | -6 | -6.0 | -6 | 0 | | |
| 2021 | Cardinals | 8 | 0 | 1 | 13 | 13.0 | 13 | 0 | 0 | 0 | 0.0 | 0 | 0 | | |
| 2022 | Cardinals | 3 | 0 | 2 | 21 | 10.5 | 11 | 0 | 0 | 0 | 0.0 | 0 | 0 | | |
| | | | ' | | Went from | om Arizona to | Baltimore. | | | | | | | | |
| 2022 | Ravens | 2 | 0 | 0 | 0 | 0.0 | 0 | 0 | 1 | 1 | 1.0 | 1 | 0 | | |
| 2022 | TOTAL | 5 | 0 | 2 | 21 | 10.5 | 11 | 0 | 1 | 1 | 1.0 | 1 | 0 | | |
| NFL TO | TALS | 41 | 3 | 33 | 447 | 13.5 | 88T | 3 | 3 6 10 1.7 6 | | | | | | |

| | | | ANDY I | SABELLA' | S NFL POST | rseason Ri | JSHING/R | ECEIVING | STATISTIL | CS | | | | |
|--------|-------------------|----|--------|----------|------------|------------|----------|----------|-----------|------|------|----|----|--|
| | RECEIVING RUSHING | | | | | | | | | | | | | |
| DATE | TEAM | GP | GS | NO. | YDS. | AVG. | LG | TD | NO. | YDS. | AVG. | LG | TD | |
| 2021 | Cardinals | 0 | 0 | 0 | 0 | 0.0 | 0 | 0 | 0 | 0 | 0.0 | 0 | 0 | |
| 2022 | Ravens | 1 | 0 | 0 | 0 | 0.0 | 0 | 0 | 0 0 0.0 0 | | | | | |
| NFL TO | TALS | 1 | 0 | 0 | 0 | 0.0 | 0 | 0 | 0 | 0 | 0.0 | 0 | 0 | |

| | ANDY ISABELLA'S NFL REGULAR SEASON RETURN STATISTICS | | | | | | | | | | | | |
|--|--|---|-----|------|--------------|--------------|------|---|---|-----|---|---|--|
| | KICKOFF RETURNS PUNT RETURNS | | | | | | | | | | | | |
| DATE | | | | | | | | | | | | | |
| 2019 | Cardinals | 5 | 105 | 21.0 | 32 | 0 | 0 | 0 | 0 | 0.0 | 0 | 0 | |
| 2020 | Cardinals | 2 | 30 | 15.0 | 15 | 0 | 1 | 4 | 1 | 1.0 | 1 | 0 | |
| 2021 | Cardinals | 1 | 31 | 31.0 | 31 | 0 | 0 | 0 | 0 | 0.0 | 0 | 0 | |
| 2022 | Cardinals | 0 | 0 | 0.0 | 0 | 0 | 0 | 0 | 0 | 0.0 | 0 | 0 | |
| | | | | Went | t from Arizo | na to Baltim | ore. | | | | | | |
| 2022 | Ravens | 0 | 0 | 0.0 | 0 | 0 | 0 | 0 | 0 | 0.0 | 0 | 0 | |
| 2022 | TOTAL | | | 0.0 | | | | | | 0.0 | | 0 | |
| NFL TOTALS 8 166 20.8 32 0 1 4 1 1.0 1 0 | | | | | | | | | | | | | |

| | | | ANDY IS | SABELLA'S I | NFL POST | SEASON R | ETURN STA | TISTICS | | | | | | |
|--------|------------------------------|------|---------|-------------|----------|----------|-----------|-------------|------|------|----|----|--|--|
| | KICKOFF RETURNS PUNT RETURNS | | | | | | | | | | | | | |
| DATE | TEAM | RET. | YDS. | AVG. | LG | TD | NO. | FC | YDS. | AVG. | LG | TD | | |
| 2021 | Cardinals | 0 | 0 | 0.0 | 0 | 0 | 0 | 0 | 0 | 0.0 | 0 | 0 | | |
| 2022 | Ravens | 0 | 0 | 0.0 | 0 | 0 | 0 | 0 | 0 | 0.0 | 0 | 0 | | |
| NFL TO | TALS | 0 | 0 | 0.0 | 0 | 0 | 0 | 0 0 0 0.0 0 | | | | | | |

| ANDY ISABELLA'S NFL REGULAR SEASON SPECIAL TEAMS STATISTICS | | | | | | | | | | | | | |
|---|-----------|----|----|-----------------|-------------------|---|----|----|--|--|--|--|--|
| DATE | TEAM | GP | GS | TK | S | A | FF | FR | | | | | |
| 2019 | Cardinals | 15 | 1 | 3 | 1 | 2 | 0 | 0 | | | | | |
| 2020 | Cardinals | 13 | 2 | 0 | 0 | 0 | 0 | 1 | | | | | |
| 2021 | Cardinals | 8 | 0 | 2 | 1 | 1 | 0 | 0 | | | | | |
| 2022 | Cardinals | 3 | 0 | 0 | 0 | 0 | 0 | 0 | | | | | |
| | | | | Went from Arize | ona to Baltimore. | | | | | | | | |
| 2022 | Ravens | 2 | 0 | 1 | 1 | 0 | 0 | 0 | | | | | |
| 2022 | TOTAL | 5 | 0 | 1 | 1 | 0 | 0 | 0 | | | | | |
| NFL TO | TALS | 41 | 3 | 6 | 3 | 3 | 0 | 1 | | | | | |

| | ANDY ISABELLA'S NFL POSTSEASON SPECIAL TEAMS STATISTICS | | | | | | | | | | | | | |
|--------|---|----|----|----|---|---|----|----|--|--|--|--|--|--|
| DATE | TEAM | GP | GS | TK | S | A | FF | FR | | | | | | |
| 2021 | Cardinals | 0 | 0 | 0 | 0 | 0 | 0 | 0 | | | | | | |
| 2022 | Ravens | 1 | 0 | 0 | 0 | 0 | 0 | 0 | | | | | | |
| NFL TO | TALS | 1 | 0 | 0 | 0 | 0 | 0 | 0 | | | | | | |

ANDY ISABELLA'S SINGLE-GAME HIGHS: RUSHING/RECEIVING

Rush Attempts Rushing Yards Longest Runs Receptions

Receiving Yards Receiving Average Longest Receptions Receiving TDs All-Purpose Yards Kickoff Returns 2 at Cincinnati Bengals, Oct 06, 2019 11 at Cincinnati Bengals, Oct 06, 2019 6 at Cincinnati Bengals, Oct 06, 2019 4 at New England Patriots, Nov 29, 2020 ...1 more at 4.

88 vs. San Francisco 49ers, Oct 31, 2019 26.0 at Tampa Bay Buccaneers, Nov 10, 2019 88t vs. San Francisco 49ers, Oct 31, 2019 2 vs. Detroit Lions, Sep 27, 2020 88 vs. San Francisco 49ers, Oct 31, 2019 4 vs. Detroit Lions, Sep 08, 2019 Kickoff Return Yards
Longest Kickoff Return 32
Fair Catches 2 v

Fair Catches
Punt Return Yards
Longest Punt Return
Punt Returns

Kickoff Return Average Special Teams Tackles Most TDs

Miscellaneous Tackles

86 vs. Detroit Lions, Sep 08, 2019 32 vs. Detroit Lions, Sep 08, 2019

2 vs. Washington Football Team, Sep 20, 2020 1 vs. Washington Football Team, Sep 20, 2020 1 vs. Washington Football Team, Sep 20, 2020 1 vs. Washington Football Team, Sep 20, 2020

21.5 vs. Detroit Lions, Sep 08, 2019 2 vs. Seattle Seahawks, Sep 29, 2019 2 vs. Detroit Lions, Sep 27, 2020 1 vs. Seattle Seahawks, Oct 25, 2020

ANDY ISABELLA'S 2022 GXG REGULAR-SEASON STATISTICS (CARDINALS/RAVENS)

RECEIVING RUSHING DATE **OPPONENT** P/S NO. AVG. LG NO. LG TD W/L SCORE TD AVG. 09/11 10.0 Chiefs 10 10 n 0 0 0.0 0 0 L 21-44 W 09/18 at Raiders **GAME INACTIVE** 29-23+ 09/25 Ρ 11.0 11 0 0.0 0 0 L 12-20 Rams 1 11 0 10/02 at Panthers P n 0 0.0 n 0 0.0 0 0 W 26-16 NOT ON ROSTER 10/09 **Eagles** L 17-20 Went from Cardinals to Ravens. 10/16 at Giants PRACTICE SQUAD L 20-24 W 10/23 **Browns** PRACTICE SQUAD 23-20 10/27 at Buccaneers PRACTICE SOUAD W 27-22 11/07 at Saints PRACTICE SQUAD W 27-13 W 11/20 **Panthers** PRACTICE SQUAD 13-3 11/27 at Jaguars PRACTICE SOUAD L 27-28 12/04 **Broncos** PRACTICE SQUAD W 10-9 PRACTICE SQUAD W 16-14 12/11 at Steelers 12/17 at Browns PRACTICE SQUAD 3-13 L 12/24 **Falcons** Р 0 0 0.0 0 0 0 0 0.0 0 0 W 17-9 01/01 Steelers Ρ 0 0 0 L 0 0.0 0 1 1.0 1 13-16 1 01/08 PRACTICE SQUAD at Bengals 16-27 **2022 TOTALS** 5-0 2 21 10.5 11 0 1.0 1 0 9-8 + - Overtime

ANDY ISABELLA'S 2022 GXG POSTSEASON STATISTICS (RAVENS)

| | | | RECEIVING RUSHING | | | | | | | | | | | |
|---------|------------|-----|-------------------|------|------|----|----|-----|------|------|----|----|-----|-------|
| DATE | OPPONENT | P/S | NO. | YDS. | AVG. | LG | TD | NO. | YDS. | AVG. | LG | TD | W/L | SCORE |
| 01/15 | at Bengals | Р | 0 | 0 | 0.0 | 0 | 0 | 0 | 0 | 0.0 | 0 | 0 | L | 17-24 |
| 2022 TO | 2 IATO | 1-0 | 0 | 0 | 0.0 | 0 | n | 0 | 0 | 0.0 | 0 | n | 0-1 | |

ANDY ISABELLA'S 2022 GXG REGULAR-SEASON STATISTICS (CARDINALS/RAVENS)


ST

| DATE | OPPONENT | P/S | TK | S | Α | FF | FR | W/L | SCORE | | | | | |
|-------------|---------------|-----|----|--------|----------------------|------|----|-----|--------|--|--|--|--|--|
| 09/11 | Chiefs | Р | 0 | 0 | 0 | 0 | 0 | L | 21-44 | | | | | |
| 09/18 | at Raiders | | | | GAME INACTIVE | | | W | 29-23+ | | | | | |
| 09/25 | Rams | Р | 0 | 0 | 0 | 0 | 0 | L | 12-20 | | | | | |
| 10/02 | at Panthers | Р | 0 | 0 | 0 | 0 | 0 | W | 26-16 | | | | | |
| 10/09 | Eagles | | | | NOT ON ROSTER | | | L | 17-20 | | | | | |
| | | | | Went f | rom Cardinals to Rav | ens. | | | | | | | | |
| 10/16 | at Giants | | | | PRACTICE SQUAD | | | L | 20-24 | | | | | |
| 10/23 | Browns | | | | PRACTICE SQUAD | | | W | 23-20 | | | | | |
| 10/27 | at Buccaneers | | | | PRACTICE SQUAD | | | W | 27-22 | | | | | |
| 11/07 | at Saints | | | | PRACTICE SQUAD | | | W | 27-13 | | | | | |
| 11/20 | Panthers | | | | PRACTICE SQUAD | | | W | 13-3 | | | | | |
| 11/27 | at Jaguars | | | | PRACTICE SQUAD | | | L | 27-28 | | | | | |
| 12/04 | Broncos | | | | PRACTICE SQUAD | | | W | 10-9 | | | | | |
| 12/11 | at Steelers | | | | PRACTICE SQUAD | | | W | 16-14 | | | | | |
| 12/17 | at Browns | | | | PRACTICE SQUAD | | | L | 3-13 | | | | | |
| 12/24 | Falcons | Р | 1 | 1 | 0 | 0 | 0 | W | 17-9 | | | | | |
| 01/01 | Steelers | Р | 0 | 0 | 0 | 0 | 0 | L | 13-16 | | | | | |
| 01/08 | at Bengals | | | | PRACTICE SQUAD | | | L 1 | | | | | | |
| 2022 TO | TALS | 5-0 | 1 | 1 | 0 | 0 | 0 | | | | | | | |
| + - Overtin | ne | ' | | | | | ' | | | | | | | |

ANDY ISABELLA'S 2022 GXG POSTSEASON STATISTICS (RAVENS)

ST

| DATE | OPPONENT | P/S | TK | S | A | FF | FR W/L | SCORE |
|---------|------------|-----|----|---|---|----|--------|-------|
| 01/15 | at Bengals | Р | 0 | 0 | 0 | 0 | 0 L | 17-24 |
| 2022 TO | TALS | 1-0 | 0 | 0 | 0 | 0 | 0 0-1 | |



- Signed a five-year contract extension (through 2027) with the Baltimore Ravens
- Lamar Jackson was selected by the Ravens in the first round (32nd overall) of the 2018 NFL Draft

- HONORS -

- Two-time Pro Bowler (2019, 2021)
- Associated Press and PFWA NFL MVP (2019)
- PFWA Offensive Player of the Year (2019)
- Associated Press first-team All-Pro (2019)
- Ranked the league's No. 1 player, as voted by his peers, on the NFL Network's Top 100 List (2020)
- PFWA All-NFL Team (2019)
- FedEx Air Player of the Year (2019)
- Team MVP, as voted by local media (2019)
- NFL 101 Awards' AFC Offensive Player of the Year (2019)
- Maxwell FB Club's Bert Bell Pro Player of the Year (2019)
- Pro Bowl Offensive MVP (2019)
- Two-time AFC Offensive Player of the Month (November 2019, September 2022)
- Eight-time AFC Offensive Player of the Week (Week 5, 2021; Week 14, 2020; Week 1, 2020; Week 15, 2019; Week 12, 2019; Week 10, 2019; Week 9, 2019; Week 1, 2019)
- Three-time FedEx Air NFL Player of the Week (Week 12, 2019; Week 10, 2019; Week 1, 2019)
- FedEx Ground NFL Player of the Week (Week 6, 2019)
- NFL Offensive Rookie of the Month (December 2018)

— CAREER HIGHLIGHTS —

- Baltimore is 45-16 in the regular season with Jackson as its starter...Since his first NFL start (Week 11 of 2018), his 45 wins rank fifth, trailing only Patrick Mahomes (54), Josh Allen (50), Aaron Rodgers (49) and Tom Brady (48)
- Ranks fifth all time in rushing yards (4,437) among NFL QBs, and is one of six QBs in NFL history to notch at least 10,000 passing yards and 4,000 rushing yards in a career
- Has 12 career performances with 100+ rushing yards, ranking as the most by a QB in NFL history
- Jackson is the only QB in NFL history with four 700-yard rushing seasons (2019-22)
- Jackson has 18 career games with 2-plus passing TDs & 50-plus rushing yards, joining Josh Allen, Russell Wilson, Steve Young, Michael Vick, Randall Cunningham and Cam Newton as the only players with 10-plus such games since 1950

- Is the only QB in NFL history with multiple 3+ passing TD and 100+ rushing yard performances (9/25/22 at NE, 9/18/22 vs. Mia., 11/7/21 vs. Min. & 12/22/19 at Cle.)
- Compiled a 38-12 in his first 50 QB starts, tying Tom Brady (38) and Danny White (38) for the third-most wins by a QB in the first 50 starts of an NFL career, trailing only Patrick Mahomes (40) and Hall of Famer Ken Stabler (40)
- Started in 12 games in 2022, completing 203-of-326 passes for 2,242 yards, 17 TDs and 7 INTs (91.1 rating), while adding 112 carries for 764 yards (6.8 avg.) and 3 TDs...Became the first player in NFL history to record 100 passing yards and 4,000 rushing yards in any five-year span of a career...Also surpassed Hall of Famer Steve Young (4,437) for the fifthmost rushing yards (4,308) by a QB in NFL history... Spearheaded the NFL's No. 2 rush offense (160.2 ypg), which produced the league's most rushes (88) of 10+ yards and most games (12) with 150+ rushing yards
- On 9/25/22 at NE, produced the second game in NFL history (also QB Randall Cunningham in 1990) with 4 passing TDs, 100 rushing yards and 1 rushing TD
- On 9/18/22 vs. Mia., became the first player in NFL history to record 300 passing yards, 3 passing TDs, while adding 100 rushing yards and 1 rushing TD in a single game...Also became the first player in NFL history to record a pass TD and rush TD of 75-plus yards each
- In 12 starts in 2021, completed 246-of-382 passes for 2,882 yards, 16 TDs and 13 INTs (87.0 rating), while adding teamhigh 767 yards and 2 TDs...Earning his second career Pro Bowl nod, he recorded at least 200 passing yards and 50 rushing yards in seven games, tying Randall Cunningham (1990) and Jackson's 2019 campaign for the most such performances in single-season NFL history...Was instrumental in helping Baltimore produce the NFL's sixthranked offense (378.8 ypg) and third-best rushing attack (145.8 ypg)
- In 2021, eclipsed 3,000 rushing yards in his 48th-career game, becoming the fastest QB in NFL history to reach that mark (Mike Vick – 61 games)
- Surpassed Hall of Famer Dan Marino on 10/17/21 vs. LAC by becoming the first ΩB in league history to reach 35 career victories before the age of 25
- On 10/11/21 vs. Ind., Jackson threw for a career-high (and single-game franchise record) 442 yards, surpassing his previous mark of 324 at Miami in 2019...Jackson passed for 4 TDs and 0 INTs, completing 86% of his passes (37-of-43)....He became the first player in NFL history to pass for 400 yards while also completing at least 85% of his passes, and his 86% completion rate was the highest of any player in NFL history with at least 40 attempts

- Started in 15 games in 2020, completing 242-of-376 passes for 2,757 yards and 26 TDs, while adding a team-high 1,005 rushing yards to become the first QB in NFL history to record multiple 1,000-yard rushing seasons...Led a Baltimore offense that produced the NFL's No. 1 rushing attack (191.9 ypg), which posted the third-most yards (3,071) ever in a 16-game NFL season...Baltimore also owned the seventh-best scoring offense (29.3 ppg) and fourth-best third-down offense (48.8%)
- In 2020, tied Dan Marino for the best record through a QB's first 30 starts (25-5) in NFL history...Also became the fastest QB to produce 30 regular season wins in NFL history, doing so in just his 37th start
- In 2020, Jackson rushed for 1,005 yards, becoming the first QB in NFL history with multiple 1,000-rush yard seasons
- In 2020, became the first player in NFL history to reach 5,000 passing yards and 2,500 rushing yards in the first three years of a career
- In 2020, Jackson became the fastest QB in league history (35 games) to reach 5,000 passing yards and 2,000 rushing yards
- Completed 17-of-24 passes for 179 yards, while adding a team-high 136 of Baltimore's postseason franchise-best 236 rushing yards in the 20-13 Wild Card Playoff win at Ten. (1/10/21)...His 136 rushing yards were the third most by a QB in NFL postseason history, and he joined QB Colin Kaepernick as the only QBs in NFL playoff history with multiple 100-yard rushing outputs
- Named the 2019 NFL MVP, earning all 50 first-place votes to make him only the second unanimous MVP in NFL history (Tom Brady, 2010)...Became the youngest QB to ever win MVP, at 22 years and 358 days old (on Dec. 31, 2019)
- In 2019, Jackson (36/7) became the third QB in NFL history to produce at least 35 passing TDs & 7 rushing TDs in a season...Steve Young (35/7 in 1994) & Cam Newton (35/10 in 2015) also won MVP honors after accomplishing this feat...Josh Allen joined the group with a 37/8 season in 2020
- In his 2019 NFL MVP campaign, led the Ravens to their firstever No. 1 playoff seed and second-consecutive AFC North Division title, while producing one of the greatest seasons ever by an NFL QB...Completed 265-of-401 passes for 3,127 yards and an NFL-high 36 TDs (also a franchise record)
- In 2019, tallied 1,206 rushing yards (sixth in the league), which are the most by a QB in NFL single-season history...Helped Baltimore set a new NFL single-season team record for rushing yards (3,296)...Became the first QB in NFL history to produce at least 3,000 passing yards and 1,000 rushing yards in a season
- Baltimore produced the NFL's No. 1 scoring offense (33.2 ppg) in 2019, also setting new single-season franchise records for total TDs (64), points (531), rushing yards (3,296) and total net yards (6,521)
- In 2019, the Ravens became the first team in NFL history to average at least 200 rushing (206.0) and 200 net passing (201.6) yards per game in a season

- Set a Ravens' single-season passing TDs record (36) and had his fifth 100-yard rushing game of the year, extending his NFL single-season record by a QB, at Cle. (12/22/19)
- In the Divisional Playoff vs. Ten. (1/11/20), became the first player in NFL history with at least 350 passing yards and 100 rushing yards in a game (includes regular season and playoffs)...His 365 passing yards and the Ravens' 530 yards of offense set new franchise playoff single-game records
- Set the NFL single-season rushing record for a QB and threw 5 TD passes in a game for the third time in 2019 in Week 15 vs. NYJ (12/12)...Became the sixth QB in NFL history to have at least three 5-TD passing games in a season
- Registered at least 60 rushing yards in nine-straight games (Weeks 4-12) in 2019, ranking as the then-most consecutive 60+ rushing outputs by a ΩB in NFL single-season history
- On 11/25/19 at LAR, became the youngest player in NFL history with multiple 5-passing TD games in a season...Became the first player ever to record 3,000-plus passing yards and 1,500-plus rushing yards in his first two seasons...Became the first player ever to throw 4 TDs and have at least 50 rushing yards in back-to-back games
- On 11/17/19 vs. Hou., Jackson surpassed Cam Newton (1,447 yards) for the most rushing yards by a QB through the first two seasons of a career in NFL history
- On 11/10/19 at Cin., became the second player (QB Ben Roethlisberger, 2007) in NFL history to produce a perfect passer rating (158.3) in multiple games in a single season...Also had a 158.3 rating on 9/8/19 at Mia.
- On 10/13/19 vs. Cin., became the first player ever with at least 200 passing yards and 150 rushing yards in a regular season game...His 152 rushing yards stand as the third most by a QB in NFL single-game regular season history
- On 10/6/19 at Pit., tied Robert Griffin III as the fastest QB in NFL history to reach 1,000 career rushing yards (21 games)
- On 9/15/19 vs. Ari., became the first player in league history to throw for at least 250 yards and rush for at least 120 yards in a game, in the 23-17 win vs. Ari. (9/15)
- On 9/8/19 at Mia., registered then-career highs in passing yards (324) and TDs (5) to produce a perfect 158.3 QB rating...Became the first QB in team history to post a perfect passer rating, also setting a then-franchise record in completion percentage (85.0%)...Led the charge in producing team records in total yards (643) and points (59)
- On 9/8/19 at Mia., became the seventh QB in NFL history to record at least 300 passing yards, 5 TDs and a perfect 158.3 passer rating...He is also the youngest NFL QB ever to register a perfect passer rating
- In 2018, helped lead the Ravens to the AFC North title, completing 99-of-170 passes for 1,201 yards and 6 TDs...Started the regular season's last seven games and led Baltimore to a 6-1 record
- As a rookie, produced 695 rushing yards and 5 TDs for the NFL's No. 2 rush attack (152.6 ypg)...His 695 rushing yards were the most among NFL QBs in 2018

- Became the youngest QB to start a playoff game in NFL history (21 years, 364 days), completing 14-of-29 passes for 194 yards and 2 TDs in the WC playoff vs. LAC (1/6/19)
- Made his first-career start, replacing QB Joe Flacco (hip) in the 24-21 win vs. Cin. (11/18/18)...Completed 13-of-19 passes for 150 yards and 1 INT, adding 119 rushing yards on 26 carries...Marked the first time in NFL history that a team had a rookie QB and RB (Gus Edwards, 115) each surpass 100 rushing yards in a game...His 119 rushing yards were the then-second most by a rookie QB since the 1970 merger, with only Robert Griffin III having more (138 on 10/14/12)
- Completed his first-career TD pass to fellow rookie TE Hayden Hurst on a 26-yard completion at Car. (10/28)

- PERSONAL -

- Was awarded a key to the city of his hometown Pompano Beach, FL, in May 2017
- Played neighborhood football with Falcons WR Calvin Ridley, competed in Pee Wee vs. former Ravens WR Marquise Brown and played against Ravens QB Tyler Huntley in high school...In a battle of unbeaten teams in 2014, the two star QBs combined for 8 TDs...Huntley's Hallandale Chargers eventually secured the victory
- Created the Era 8 Apparel clothing line...Owns "Playaction Soulfood & More" restaurant in Pompano Beach, FL

2022: (BALTIMORE RAVENS - 12/12, 0/0)

- Started in 12 games, completing 203-of-326 passes for 2,242 yards, 17 TDs and 7 INTs (91.1 rating), while adding 112 carries for 764 yards (6.8 avg.) and 3 TDs...Became the first player in NFL history to record 100 passing yards and 4,000 rushing yards in any five-year span of a career...Also surpassed Hall of Famer Steve Young (4,437) for the fifthmost rushing yards (4,308) by a QB in NFL history... Spearheaded the NFL's No. 2 rush offense (160.2 ypg), which produced the league's most rushes (88) of 10+ yards and most games (12) with 150+ rushing yards
- Completed 16-of-32 passes for 254 yards and 1 TD (87.2 rating), while adding a game-high 89 rushing yards on 14 carries (6.4 avg.), at Jax. (11/27)...Posted his fifth-career game with at least 250 passing yards and 75 rushing yards, tying QB Russell Wilson for the most such performances in NFL history
- Completed 12-of-22 passes for 133 yards and 1 TD (87.9 rating), while adding 82 rushing yards on 11 carries (7.5 avg.) in the 27-13 win at NO (11/7)...His first-quarter TD strike to TE Isaiah Likely marked the 100th passing score of his career...Also became the first player in NFL history to record 10,000 passing yards and 4,000 rushing yards in any five-year span of a career...Also surpassed Hall of Famer Steve Young (4,239) for the fifth-most rushing yards by a QB in NFL history
- Completed 27-of-38 passes for 238 and 2 TDs (104.9 rating), while adding 43 rushing yards in the 27-22 win at TB (10/27)...Was a perfect 8-of-8 passing for 94 yards and 2 TDs (155.2 rating) in the second half

- Completed 17-of-32 passes for 210 yards, 1 TD and 1 INT (71.1 rating), while adding 77 rushing yards on 7 carries (11.0 avg.) at NYG (10/16)...Posted his fifth-straight game with at least 50 rushing yards and 1 passing TD, tying a then-NFL record he's achieved three times and shared with QB Randall Cunningham (1990)...Contributed to a Ravens rushing attack that gained 211 yards on 24 carries, averaging a single-game franchise-record 8.8 yards per attempt
- Completed 19-of-32 passes for 174 yards, 1 TD and 1 INT, while adding a team-high 58 rushing yards on 12 carries in the 19-17 victory vs. Cin. (10/9)...Became the sixth and fastest QB in NFL history to reach 4,000 career rushing yards, doing so in his 63rd game
- Led the Ravens in rushing for the third-straight week, posting a game-high 73 ground yards on 11 carries (6.6 avg) vs. Buf. (10/2)...Also completed 20-of-29 passes for 144 yards, 1 TD and 2 INTs
- Completed 18-of-29 passes for 218 yards, 4 TDs and 1 INT (110.3 rating), while also adding a game-high 107 rushing yards and 1 TD on 11 carries (9.7 avg.) in the 37-26 win at NE (9/25)...Produced the second game in NFL history (also QB Randall Cunningham in 1990) with 4 passing TDs, 100 rushing yards and 1 rushing TD...Also became the first player in the Super Bowl era with 10+ passing TDs and 200+ rush yards through Weeks 1-3 of a season
- Completed 21-of-29 passes for 318 yards and 3 TDs (142.6 rating), while adding 119 rushing yards and 1 TD on 9 carries (13.2 avg.) vs. Mia. (9/18)...Eclipsed the century mark in rushing yards for the 11th time in his career, surpassing Michael Vick for the most 100-yard regular season rushing games by a QB in NFL history...Also produced his third-career game with 3-plus passing TDs and 100-plus rushing yards, marking the most by any player in the Super Bowl Era
- Completed 17-of-30 passes for 213 yards, 3 TDs including a 55-yard strike to WR Rashod Bateman – and 1 INT (98.3 rating) in the 24-9 victory at NYJ (9/11)...Recorded his 38th win in 50 career regular season starts, tying Tom Brady and Danny White for the third-most victories by a QB in the first 50 starts of a career

2021: (BALTIMORE RAVENS – 12/12)

In 12 starts, completed 246-of-382 passes for 2,882 yards, 16 TDs and 13 INTs (87.0 rating), while adding team-high 767 rushing yards and 2 TDs...Earning his second career Pro Bowl nod, he recorded at least 200 passing yards and 50 rushing yards in seven games, tying Randall Cunningham (1990) and Jackson's 2019 campaign for the most such performances in single-season NFL history...Was one of three Ravens (RB Devonta Freeman & RB Latavius Murray) to eclipse 500 rushing yards, becoming the NFL's only trio to reach that mark in 2021...Was instrumental in helping Baltimore produce the NFL's sixth-ranked offense (378.8 ypg) and third-best rushing attack (145.8 ypg)

VETERANS

- Completed 27-of-41 passes for 266 yards, 3 TDs and 2 INTs (88.1 rating), while adding a season-high 120 rushing yards on 21 carries (5.7 avg), in the 34-31 OT win vs. Min. (11/7)...Jackson tied Michael Vick for the most regular season 100-yard rushing games (10) by a QB in NFL history...He also became the only QB in NFL history with multiple 3+ passing TD and 100+ rushing yard performances (also 12/22/19 at Cle.)...It marked Jackson's 10th-career "double-triple" (triple-digit yardage in two different statistical categories)
- Finished 15-of-31 for 257 yards and 1 TD (39 yards to WR Marquise Brown), while adding a game-high 88 rushing yards on 12 carries (7.3 avg), vs. Cin. (10/24)...Jackson reached 75 rushing yards for the 21st time in his career, tying Michael Vick for the most such games by a QB in NFL history
- Completed 19-of-27 passes for 167 yards, 1 TD (to TE Mark Andrews) and 2 INTs (one of which was caught after bouncing off a receiver's chest/hands), while adding 51 rushing yards on 8 carries (6.4 avg), in the 34-6 win vs. LAC (10/17)...With the win, Jackson surpassed Hall of Famer Dan Marino by becoming the first ΩB in league history to reach 35 career victories before the age of 25
- En route to earning AFC Offensive Player of the Week honors, completed 37-of-43 passes (86%) for a career-high and single-game franchise-record 442 yards and 4 TDs (140.5 rating) in the 31-25 win vs. Ind. (10/11)...Became the first QB in NFL history to complete at least 85% of his passes in a 400-yard passing game...Adding 62 yards on the ground, became the first player in NFL history to finish a game with 400 yards passing, 4 TD passes, 0 INTs and at least 50 yards rushing in a single game
- Completed 22-of-37 passes for 316 yards and 1 TD (96.2 rating), adding 7 carries for 28 yards in the 23-7 win at Den. (10/3)...lt marked his second-career 300-yard output and the then-second-most passing yards in his career (324 yards at Miami; 9/8/19)...Jackson also became the first QB in NFL history to eclipse 1,000 passing yards and 250 rushing yards through a team's first four games in a season
- Completed 16-of-31 passes for 287 passing yards, 1 TD with 1 INT, while adding a game-high 58 rushing yards on 7 attempts (8.3 avg), in the 19-17 win at Det. (9/26)...Notched his 90th-career TD (70 passing & 20 rushing) as a starter, marking the fourth most all time through a QBs first 40 NFL starts
- Completed 18-of-26 passes for 239 passing yards and 1 TD with 2 INTs (78.8 rating), while adding a game-high 107 rushing yards and 2 TDs on 16 attempts, in the 36-35 win vs. KC (9/19)...Eclipsed 3,000 rushing yards in his 48th-career game, becoming the fastest QB in NFL history to reach that mark (Mike Vick 61 games)...It marked Jackson's ninth-career "double-triple" (triple-digit yardage in two different statistical categories), surpassing Vick's previous NFL record of eight such performances

 Completed 19-of-30 passes for 235 passing yards and 1 TD (98.6 rating), adding 12 rushes for 86 yards, at LV (9/13)...With 235 passing yards, Jackson (7,320) passed Vinny Testaverde (7,148) for the third-most career passing yards in franchise history

2020: (BALTIMORE RAVENS – 15/15, 2/2)

- Started in 15 games, completing 242-of-376 passes for 2,757 yards and 26 TDs, while adding a team-high 1,005 rushing yards to become the first QB in NFL history to record multiple 1,000-yard rushing seasons...Led a Baltimore offense that produced the NFL's No. 1 rushing attack (191.9 ypg), which posted the third-most yards (3,071) ever in a 16-game NFL season...Baltimore also owned the seventh-best scoring offense (29.3 ppg) and fourth-best third-down offense (48.8%)...The Ravens tallied a franchise-record 24 rushing TDs, including 7 by Jackson
- Became the fastest QB in NFL history to reach 30 wins (37 starts) and led Baltimore to five-straight victories to close out the regular season, guiding the team to its third-consecutive playoff berth
- Completed 14-of-24 passes for 162 yards, while adding 34 yards rushing on 9 attempts, in the Divisional Playoff at Buf. (1/16/21)...Left the game with a concussion at the end of the third quarter and did not return
- Completed 17-of-24 passes for 179 yards, while adding a team-high 136 of Baltimore's postseason franchise-best 236 rushing yards in the 20-13 Wild Card Playoff win at Ten. (1/10/21)...His 136 rushing yards were the third most by a QB in NFL postseason history, and he joined QB Colin Kaepernick as the only QBs in NFL playoff history with multiple 100-yard rushing outputs
- Completed 10-of-18 passes for 113 yards and 3 TDs, while adding 97 yards on 11 carries as part of the Ravens' 404-yard rushing output in the 38-3 win at Cin. (1/3/21)...The 404 rushing yards are the fourth most in an NFL game since 1950 and the second most since the 1970 merger...With his 97 rushing yards, Jackson eclipsed the 1,000-yard-rushing milestone for the second-straight season, becoming first NFL quarterback with multiple such seasons...Also became the fastest QB to 30 wins in NFL history, doing so in just his 37th start...Baltimore registered its fifth-consecutive victory to earn the franchise's third-straight playoff berth
- Completed 17-of-26 passes for 183 yards and 2 TDs (111.5 rating), while adding 80 rushing yards on 13 attempts in the 27-13 win vs. NYG (12/27)...Led Baltimore to its NFL-high (tied with Arizona and Minnesota) seventh game this season with over 150 passing yards and 150 rushing yards
- Completed 17-of-22 passes for 243 yards, 3 TDs and 1 INT (133.1 rating), while adding 35 rushing yards and 1 TD in the 40-14 win vs. Jax. (12/20)...It marked his second-career performance totaling 3 passing TDs and 1 rushing TD (11/10/19 at Cin.)...With 35 rushing yards, Jackson eclipsed 800 on the season, joining Michael Vick (2004 & 2006) as the only QBs in NFL history to notch at least 800 rushing yards in multiple seasons (Jackson became the first to do so in backto-back seasons)

- Earned his seventh-career AFC Offensive Player of the Week honor after completing 11-of-17 passes for 163 yards and 1 TD, while adding a team-high 124 yards and 2 TDs on the ground in the 47-42 win at Cle. (12/14)...Orchestrated two go-ahead scoring drives in the fourth quarter and marched the Ravens down the field completing 4-of-5 passes (1 spike) for 38 yards to set up a game-winning 55-yard FG by K Justin Tucker with :02 remaining...Also teamed with RB Gus Edwards to become the first duo in Ravens history to register 2+ rushing touchdowns in the same game
- Completed 12-of-17 passes for 107 yards and 2 TDs vs. Dal. (12/8), also rushing for 94 yards and 1 TD on 13 carries (7.2 avg)...Became the first player in NFL history to reach 5,000 passing yards and 2,500 rushing yards in the first three seasons of a career...Baltimore's rushing attack produced a season-high 294 yards (the fourth most in single-game franchise history)
- Completed 24-of-34 passes for 249 yards, 2 TDs and 1 INT (98.8 rating), adding 55 yards on 11 carries at NE (11/15)...Topped 500 rushing yards on the season, joining QB Cam Newton as the only QB (since the 1970 merger) to eclipse 500-rushing yards in each of his first three NFL seasons
- Tied Dan Marino for the best record through a QB's first 30 starts (25-5) in NFL history in the 24-10 win at Ind. (11/8)...Completed 19-of-23 passes for 170 yards and led the Ravens' rushing attack with 58 yards and 1 TD...Staged a 10-of-10 second-half passing performance to help Baltimore score 17 unanswered and set an NFL record with its 31st-straight game scoring at least 20 points
- Completed 13-of-28 passes for 208 yards and 2 TDs, while adding 65 rushing yards, vs. Pit. (11/1)
- Completed 16-of-27 passes for 186 yards and 1 TD (92.5 passer rating) in the 30-28 win at Phi. (10/18)...Also added 9 carries for a team-high 108 yards and 1 TD (a 37-yard scamper)...Surpassed Vinnie Testaverde for the second-most TD passes in Ravens history (52)
- Completed 19-of-37 passes for 180 yards and 2 TDs in the 27-3 win vs. Cin. (10/11)
- Completed 14-of-21 passes for 193 yards and 2 TDs (107.8 rating) at Was. (10/14)...Added 53 rushing yards on 7 carries, including a career-long 50-yard TD run
- Completed 15-of-28 passes for 97 yards and 1 TD vs. KC (9/28)...Also led the team in rushing with 83 yards on 9 attempts (9.2 avg)...Baltimore rushed for 158 yards on 21 attempts, and Jackson surpassed Cam Newton (2,032) for the most rushing yards ever by a QB in his first three NFL seasons
- Completed 18-of-24 passes (75%) for 204 yards and 1 TD, producing a 113.9 passer rating in the 33-16 win at Hou. (9/20)...Added 54 rushing yards and became the fastest ΩB in NFL history to reach 2,000 rushing yards (33 games), surpassing Michael Vick (39 games)

• Earned AFC Offensive Player of the Week honors after completing 20-of-25 (80%) passes for 275 yards and 3 TDs and producing a 152.1 passer rating in the season-opening win vs. Cle. (9/13)...Became the first QB in NFL history to produce at least three games with 3-plus TD passes & a 150-plus passer rating (min. 10 attempts) during his first three seasons...Also added a team-high 45 rushing yards on 7 carries (6.4 avg.)

2019: (BALTIMORE RAVENS – 15/15, 1/1)

- Led the Ravens to their first-ever No. 1 playoff seed and second-straight AFC North Division title, while producing one of the greatest seasons ever by a QB and winning NFL MVP
- Completed 265-of-401 passes for 3,127 yards and an NFL-high 36 TDs (also a franchise record)...Added 1,206 rushing yards (sixth in the league), the most by a QB in NFL single-season history...Helped Baltimore set a new NFL single-season team record for rushing yards (3,296)
- Baltimore posted the NFL's No. 1 scoring offense (33.2 ppg), also setting new single-season franchise records for TDs (64), points (531), rushing yards (3,296) and total yards (6,521)
- The Ravens became the first team in NFL history to average at least 200 rushing (206.0) and 200 net passing (201.6) yards per game in a season
- Completed 31-of-59 attempts for 365 passing yards and 1 TD in the Divisional Playoff vs. Ten. (1/11/20)...Added 143 rushing yards, marking just the fifth 100-yard rushing game by a QB in NFL postseason history...His 143 yards on the day rank second behind Colin Kaepernick's 181 on 1/12/13 vs. GB...Became the first player in NFL history with at least 350 passing yards and 100 rushing yards in a game (includes regular season and playoffs)...His 365 passing yards set a new franchise playoff single-game record, besting Joe Flacco's 331 yards on 1/12/13 at Den....Led the Ravens to 530 yards of offense, setting a new franchise playoff singlegame record (previously 479 yards at Denver on 1/12/13)
- Completed 20-of-31 passes for 238 yards and 3 TDs and set a new Ravens' single-season passing TDs record (36) in the 31-15 win at Cle. (12/22)...Registered his fifth 100-yard rushing game (103 yards) of 2019, extending his NFL singleseason record by a QB
- Completed 15-of-23 passes for 212 yards, 5 TDs and 0 INTs (134.4 rating) in the 42-21 win vs. NYJ (12/12)...Added 86 rushing yards to his season total, marking the most by a QB in NFL single-season history (previous record of 1,039 was set by Michael Vick in 2006)...Jackson threw at least 5 TDs in three games in 2019, making him one of just six QBs in NFL history to post at least 5 TD passes in at least three games of a season...His 33 TD passes tied Vinny Testaverde (1996) for most in franchise single-season history
- Finished 16-of-25 passing for 145 yards and 3 TDs, helping the Ravens clinch their second-consecutive playoff berth in the 24-17 win at Buf. (12/8)...Added 40 yards on the ground to become just the second QB in NFL history (Michael Vick, 2006) to rush for at least 1,000 yards (1,017) in a season

- Completed 14-of-23 passes for 105 yards and 1 TD in the 20-17 win vs. SF (12/1), helping the Ravens set a new single-season franchise record for total TDs...Added 101 rushing yards and 1 TD on 16 carries, setting the NFL single-season record for most 100-yard rushing games (4) by a QB...Became the sixth QB ever with at least 25 passing TDs and 7 rushing TDs in a season (first since Cam Newton in 2015)
- Completed 15-of-20 passes (75%) for 169 yards and a career-high-tying 5 TDs (139.4 rating) in the 45-6 win at LAR (11/25)...Became the youngest player in NFL history with multiple 5-passing TD games in a season...Added 95 rushing yards on 8 carries and became the first player in NFL history to record 3,000-plus passing yards and 1,500-plus rushing yards in his first two seasons...Also became the first player ever to throw 4 passing TDs and have at least 50 rushing yards in back-to-back gamesIn the 41-7 victory vs. Hou. (11/17), completed 17-of-24 passes for 222 yards, 4 TDs and 0 INTs (139.2 rating), becoming the only QB in Ravens single-season history with at least 4 TD passes in multiple games (5 in Week 1 at Mia.)...Added 79 rushing yards, setting an NFL record for most consecutive games (7) with at least 60-plus rushing yards by a QB
- Completed 15-of-17 passes for 223 yards, 3 TDs and 0 INTs for a perfect 158.3 rating in the 49-13 win at Cin. (11/10)...Added 65 rushing yards, including a dazzling 47-yard TD run, on 7 carries...Became the second player (QB Ben Roethlisberger, 2007) in NFL history to produce a perfect passer rating (158.3) in multiple games in a single season
- Rushed for 61 yards and a career-high-tying 2 TDs and completed 17-of-23 passes for 163 yards and 1 TD (107.7 QB rating) in the 37-20 victory vs. NE (11/3)...Set an NFL record for the most rushing yards by a quarterback (637) through his team's first eight games of a season
- Rushed for 116 yards, including a pivotal 8-yard TD on fourthand-2, in the 30-16 win at Sea. (10/20)...Became the first QB in NFL history with 100-plus rushing yards and a rushing TD in consecutive games...Jackson posted his fourth-career 100yard rushing game, his third in 2019, becoming the third QB (Michael Vick and Russell Wilson) with three games of 100plus rushing yards in NFL single-season history
- Completed 21-of-33 passes for 236 yards and rushed for a career-high 152 yards, including 1 TD, on 19 carries in the 23-17 victory vs. Cin. (10/13)...Became the first player ever with at least 200 passing and 150 rushing yards in a regular season game...His 152 rushing yards stand as the third most by a QB in NFL single-game regular season history to reach 1,000 career rushing yards (21 games)
- Completed 19-of-28 passes for 161 yards and 1 TD, adding a team-high 70 rushing yards, in the 26-23 OT victory at Pit. (10/6)...Tied Robert Griffin III as the fastest QB in NFL history to reach 1,000 career rushing yards (21 games)
- Was 24-of-34 for 247 yards, 3 TDs and 2 INTs, also adding 66 rushing yards on 9 carries vs. Cle. (9/29)...His streak of not throwing an INT, which dated back to 11/25/18, ended at 248 attempts and is the longest in Ravens history

- Completed 22-of-43 passes for 267 yards, 0 TDs and 0 INTs, helping the Ravens post 452 yards of offense at KC (9/22)...Added 46 rushing yards, including a 9-yard TD
- Became the only player in league history to throw for at least 250 yards and rush for at least 120 yards in a game in the 23-17 win vs. Ari. (9/15)...Finished 24-of-37 for 272 yards, 2 TDs & 0 INTs (104.8 rating), adding 120 rushing yards
- Set then-career highs in passing yards (324) and TDs (5, since tied) to produce a perfect 158.3 rating in the 59-10, season-opening win at Mia. (9/8)...Became the first QB in team history to post a perfect QB rating, also setting a franchise record in completion percentage (85.0%)...The Ravens produced franchise records in total yards (643) and points (59)...Tied a franchise record for single-game TD passes (Joe Flacco, 10/12/14 at TB & Tony Banks, 9/10/00 vs. Jax.)...Became the seventh QB in NFL history to record at least 300 passing yards, 5 TDs and a perfect QB rating...He is also the youngest NFL QB ever to post a perfect passer rating

2018: (BALTIMORE RAVENS – 16/7, 1/1)

- Helped lead the Ravens to the AFC North Division title, completing 99-of-170 passes for 1,201 yards and 6 TDs...Started the regular season's last seven games, posting a 6-1 record...Produced a team-leading 147 rushing attempts for 695 yards and 5 TDs for the NFL's second-ranked rushing attack (152.6 ypg)...His 695 yards on the ground were the most among all NFL quarterbacks in 2018, while he also helped Baltimore produce the then-most total net yards (5,999) and then-second-most rushing yards (2,441) in franchise single-season history
- Was 14-of-29 for a game-high 194 yards and 2 TDs in the Wild Card playoff vs. LAC (1/6/19)...Added a team-leading 54 rushing yards on 9 carries...Became the youngest QB to start a playoff game in NFL history (21 years, 364 days)
- Earned NFL Offensive Rookie of the Month for December, rushing for 366 yards and 3 TDs, and completed 65-of-114 passes for 786 yards and 4 TDs
- Recorded 20 carries for 90 yards and 2 TDs in the 26-24 win vs. Cle. (12/30)...Completed 14-of-24 passes for 179 yards and 0 INTs...Became the third Ravens QB to rush for 2 TDs in a game (Joe Flacco, 2015 vs. Cle. & Stoney Case, 1999 vs. Cle.)...Baltimore posted 296 rushing yards, setting a season high and ranking third most in team history
- Connected on 12-of-22 passes for a then-career-high 204 yards and 1 TD, posting a 101.3 QB rating, in the 22-10 win at LAC (12/22)...Threw a 68-yard TD to TE Mark Andrews, marking Baltimore's longest offensive score of the season
- Completed 14-of-23 passes for 131 yards, 1 TD and 0 INTs vs. TB (12/16)...Produced 95 of the offense's 242 rushing yards, making the Ravens the first team since 1976 (Steelers) to register at least 190 rushing yards in five-consecutive games
- Completed 13-of-24 passes for 147 yards, 2 TDs and 0 INTs at KC (12/9)...Produced 67 of the offense's 194 rushing yards, making the Ravens the first team since 2003 (Denver) to register at least 190 rushing yards in four-straight games

- Recorded 75 rushing yards and a TD on 17 carries in the 26-16 win at Atl. (12/2)...Also completed 12-of-21 passes for 125 yards and 0 INTs...Baltimore produced 207 yards on the ground, marking the first time in Ravens history the team rushed for at least 200 yards in three-straight games
- Orchestrated a 13-play, 75-yard opening second-half scoring drive capped by his 5-yard rushing TD in the 34-17 win vs. Oak. (11/25)...Was 14-of-25 passing for 178 yards, 2 INTs and a TD – adding 71 rushing yards on 11 carries
- Made his first-career start, replacing Joe Flacco (hip) in the 24-21 win vs. Cin. (11/18)...Completed 13-of-19 passes for 150 yards and 1 INT, adding 119 rushing yards on 26 carries...Marked the first time in NFL history that a team had a rookie QB and RB (Gus Edwards, 115) each surpass 100 rushing yards in a game...His 119 rushing yards are the second most by a rookie QB since the 1970 merger, with only Robert Griffin III having more (138 on 10/14/12)
- Completed 4-of-5 passes for 46 yards and 1 TD at Car. (10/28)...Posted his first-career TD pass to fellow rookie TE Hayden Hurst on a 26-yard completion
- Scored his first-career TD on a 1-yard rush vs. NO (10/21)...Finished with 9 rushing yards on 3 attempts and completed 1 pass for 5 yards
- Saw action at QB and in multiple two-QB sets in his first NFL game in the 47-3 season-opening win vs. Buf. (9/9)

— COLLEGE —

- Playing in just 38 career games, Jackson broke or shares 42 school and seven ACC records, while becoming the only player in ACC history to be named both the Player and Offensive Player of the Year in consecutive seasons
- Appeared in 38 career games (33 starts) in three seasons, completing 619 of 1,086 pass attempts for 9,043 yards, 69 TDs and a 142.9 passer efficiency...Also rushed 655 times for 4,132 yards (6.3 avg.) and 50 TDs
- Was voted the ACC Player of the Year and ACC Offensive Player of the Year in consecutive seasons (2016-17), which was a first in the ACC's 65-year history
- Finished his career ranking sixth in the FBS for career rushing yards (4,132) by a quarterback
- Became the third player in FBS history to record 50 career rushing and 50 career passing TDs (Tim Tebow & Colin Kaepernick) and the only non-senior to reach that mark

- Is the only player in FBS history to rush for at least 1,500 yards and pass for at least 3,500 yards in a season (accomplished the feat in both 2016 & 2017)
- In 2016, became the youngest player ever (19 years, 337 days) to win the Heisman Trophy Award... Named a finalist for the award in 2017
- Combined for 51 TDs in 2016, tying him for third most by a Heisman winner (Tim Tebow)
- Owns Louisville record for total yards (13,175) and total yards per game (346.7 ypg - ACC record)
- Holds additional career school records in rushing yards (4,132), rushing TDs (50), 150-yard rushing games (13), 100-yard rushing games (23) and points responsible for (718)
- Set single-season ACC records for rushing yards (1,601 2017) and rushing TDs (21 2016) by a QB
- Won multiple national awards, including the Maxwell Award (2016), Walter Camp Player of the Year (2016), Associated Press Player of the Year (2016), CBS Sports Player of the Year (2016), The Sporting News Player of the Year (2016), ACC Player of the Year (2016, 2017) and ACC Offensive Player of the Year (2016, 2017)
- Named to multiple First Team All-American teams, including Walter Camp (2016), AFCA (2016), FWAA (2016), Associated Press (2016), ESPN.com (2016), The Sporting News (2016) and All-ACC (2016-17)
- In 2017, named finalist for Walter Camp Player of the Year and the Manning Award... Earned semifinalist honors for the Maxwell Award and the Davey O'Brien Award
- Selected to multiple second-team All-American honors lists in 2017, including Associated Press, Walter Camp All-American, FWAA and CBS

— HIGH SCHOOL —

- Prepped at Boynton Beach (FL) HS, where he was a 4-star prospect in the state of Florida, rated the nation's No. 8 dualthreat QB and the No. 31 overall player in Florida according to 247Sports.com
- Named Class 6A Florida first-team All-State, capping his standout career by winning Palm Beach County's top honor, Lou Groza High School Player of the Year
- Helped guide his team to a 9-2 record and an appearance in the Class 6A regional quarterfinals



— JACKSON'S COMMUNITY IMPACT —

- Distributed coats and cold-weather gear to individuals at the Helping Up Mission addiction and homeless shelter (2022)
- Joined the Ravens' bookmobile to read books to students at The Mount Royal School in Baltimore City (2022)
- Annually hosts his "Funday with LJ" event in Pompano Beach, FL, to provide a day full of football and fun for families in the area (2019-23)
- Attended Willie Snead's annual football camp (2022)
- Surprised students of his alma mater Cypress Elementary in Broward County (2022)
- Supported teammate Anthony Levine Sr.'s 4Every1 Foundation bowling event (2021)
- Participated in the Ravens' virtual celebration video for students from the Class of 2020
- Alongside teammates, participated in the St. John Baptist 5K Run, Walk and Roll/Walk for Bobbi Engram Foundation, hosted by tight ends coach Bobby Engram (2019)
- Alongside teammates, attended the inaugural Bradley and Nikki Bozeman Foundation Halloween Costume Party in support of the foundation's anti-bullying initiative (2019)
- Surprised local high school teams with a visit to the Ravens RISE High School Football Showdown game of the week (2019)
- Participated in the organization-wide day of service, Caw to Action a celebration of the NFL's Huddle for 100 initiative (2019)
- Participated in Anthony Levine Sr.'s 10th Annual Home Run Derby & Softball Game with Ravens teammates (2019)
- Assisted with director of player engagement Jameel McClain's 53 Families Foundation Football & Fitness Clinic (2019)
- Participated in the Ravens' Hometown Huddle for a day of play at the UA House in downtown Baltimore to promote the Ravens' PLAY 60 message (2018)
- Spoke to teenagers at the Baltimore City Juvenile Correctional Facility about his life experiences (2018)
- Participated in the team's KaBoom! community playground build in the Douglass Homes neighborhood alongside teammates, Ravens staff and volunteers (2018)

| | LAMAR JACKSON'S NFL REGULAR SEASON PASSING/RUSHING STATISTICS | | | | | | | | | | | | | | | | | | |
|--------|---|----|----|-------|-------|------|--------|------|-----|------|-----|-----|-----|-------|-----|-------|-------|-----|----|
| | | | | | | | | PASS | ING | | | | | | | RU: | SHING | | |
| DATE | TEAM | GP | GS | ATT. | CMP. | PCT. | YDS | AVG. | TD | INT. | LG | SK | LST | RATE | NO. | YDS. | AVG. | LG | TD |
| 2018 | Ravens | 16 | 7 | 170 | 99 | 58.2 | 1,201 | 7.1 | 6 | 3 | 74 | 16 | 71 | 84.5 | 147 | 695 | 4.7 | 39 | 5 |
| 2019 | Ravens | 15 | 15 | 401 | 265 | 66.1 | 3,127 | 7.8 | 36 | 6 | 83t | 23 | 106 | 113.3 | 176 | 1,206 | 6.9 | 47t | 7 |
| 2020 | Ravens | 15 | 15 | 376 | 242 | 64.4 | 2,757 | 7.3 | 26 | 9 | 47 | 29 | 160 | 99.3 | 159 | 1,005 | 6.3 | 50t | 7 |
| 2021 | Ravens | 12 | 12 | 382 | 246 | 64.4 | 2,882 | 7.5 | 16 | 13 | 49t | 38 | 190 | 87.0 | 133 | 767 | 5.8 | 31 | 2 |
| 2022 | Ravens | 12 | 12 | 326 | 203 | 62.3 | 2,242 | 6.9 | 17 | 7 | 75t | 26 | 114 | 91.1 | 112 | 764 | 6.8 | 79t | 3 |
| TOTALS | 3 | 70 | 61 | 1,655 | 1,055 | 63.7 | 12,209 | 7.4 | 101 | 38 | 83T | 132 | 641 | 96.7 | 727 | 4,437 | 6.1 | 79T | 24 |

| | LAMAR JACKSON'S NFL POSTSEASON PASSING/RUSHING STATISTICS | | | | | | | | | | | | | | | | | | |
|--------|---|----|----|------|------|------|-----|------|-----|------|----|----|-----|------|-----|------|--------|-----|----|
| | | | | | | | | PASS | ING | | | | | | | RU | ISHING | | |
| DATE | TEAM | GP | GS | ATT. | CMP. | PCT. | YDS | AVG. | TD | INT. | LG | SK | LST | RATE | NO. | YDS. | AVG. | LG | TD |
| 2018 | Ravens | 1 | 1 | 29 | 14 | 48.3 | 194 | 6.7 | 2 | 1 | 39 | 7 | 55 | 78.8 | 9 | 54 | 6.0 | 17 | 0 |
| 2019 | Ravens | 1 | 1 | 59 | 31 | 52.5 | 365 | 6.2 | 1 | 2 | 38 | 4 | 20 | 63.2 | 20 | 143 | 7.2 | 30 | 0 |
| 2020 | Ravens | 2 | 2 | 48 | 31 | 64.6 | 341 | 7.1 | 0 | 2 | 31 | 8 | 38 | 68.1 | 25 | 170 | 6.8 | 48t | 1 |
| 2022 | Ravens | 0 | 0 | 0 | 0 | 0.0 | 0 | 0.0 | 0 | 0 | 0 | 0 | 0 | 0.0 | 0 | 0 | 0.0 | 0 | 0 |
| TOTALS | 3 | 4 | 4 | 136 | 76 | 55.9 | 900 | 6.6 | 3 | 5 | 39 | 19 | 113 | 68.3 | 54 | 367 | 6.8 | 48T | 1 |

LAMAR JACKSON'S SINGLE-GAME HIGHS: QUARTERBACK

Pass Attempts
43 at Miami Dolphins, Nov 11, 2021
...2 more at 43.

Pass Completions
43 at Miami Dolphins, Nov 11, 2021
...2 more at 43.

37 vs. Indianapolis Colts, Oct 11, 2021
442 vs. Indianapolis Colts, Oct 11, 2021
TD Passes
5 vs. New York Jets, Dec 12, 2019
...2 more at 5.

Long Passes 83t at Miami Dolphins, Sep 08, 2019
Completion Percentage 88.2 at Cincinnati Bengals, Nov 10, 2019

Passer Rating 158.3 at Cincinnati Bengals, Nov 10, 2019 ...1 more at 158.3.

Rush Attempts 26 vs. Cincinnati Bengals, Nov 18, 2018
Rushing Yards 152 vs. Cincinnati Bengals, Oct 13, 2019
Rushing Average 13.8 at Cleveland Browns, Dec 14, 2020
Tyt vs. Miami Dolphins, Sep 18, 2022
Rushing TDs 2 vs. Kansas City Chiefs, Sep 19, 2021

...3 more at 2.

LAMAR JACKSON'S SINGLE-GAME HIGHS - POSTSEASON: QUARTERBACK

Pass Attempts
Pass Completions
Yards Passing
TD Passes
Long Passes
Completion Percentage

59 vs. Tennessee Titans, Jan 11, 2020 31 vs. Tennessee Titans, Jan 11, 2020 365 vs. Tennessee Titans, Jan 11, 2020 2 vs. Los Angeles Chargers, Jan 06, 2019 39 vs. Los Angeles Chargers, Jan 06, 2019 70.8 at Tennessee Titans, Jan 10, 2021 Passer Rating Rush Attempts Rushing Yards Rushing Average Longest Runs Rushing TDs 78.8 vs. Los Angeles Chargers, Jan 06, 2019 20 vs. Tennessee Titans, Jan 11, 2020 143 vs. Tennessee Titans, Jan 11, 2020 8.5 at Tennessee Titans, Jan 10, 2021 48t at Tennessee Titans, Jan 10, 2021 1 at Tennessee Titans, Jan 10, 2021

LAMAR JACKSON'S 300-YARD PASSING GAMES (4): REGULAR SEASON

| DATE | TEAM | NO. | YDS. | AVG. | LG | TD |
|----------|-------------|-----|------|------|-----|----|
| 09/08/19 | at Dolphins | 17 | 324 | 19.1 | 83t | 5 |
| 10/03/21 | at Broncos | 22 | 316 | 14.4 | 49t | 1 |
| 10/11/21 | COLTS | 37 | 442 | 11.9 | 43t | 4 |
| 09/18/22 | DOLPHINS | 21 | 318 | 15.1 | 75t | 3 |

LAMAR JACKSON'S 300-YARD PASSING GAMES [1]: POSTSEASON

| DATE | TEAM | NO. | YDS. | AVG. | LG | TD |
|----------|--------|-----|------|------|----|----|
| 01/11/20 | TITANS | 31 | 365 | 11.8 | 38 | 1 |

LAMAR JACKSON'S 2022 GXG REGULAR-SEASON STATISTICS (RAVENS)

| | | | | | | | P/ | ASSING | | | | | | | RUSHII | NG | | | |
|---------|---------------|-------|-----|-----|-------|------|------|--------|--------|-------|------|--------|-------|-----|--------|-----|----|------|-------|
| DATE | OPPONENT | P/S | ATT | CMP | YDS | PCT | Y/A | Y/C | TD | INT | LG | SK/YD | RATE | ATT | YDS | LG | TD | W/L | SCORE |
| 09/11 | at Jets | S | 30 | 17 | 213 | 56.7 | 7.1 | 12.5 | 3 | 1 | 55t | 2/2 | 98.3 | 6 | 17 | 8 | 0 | W | 24-9 |
| 09/18 | Dolphins | S | 29 | 21 | 318 | 72.4 | 11.0 | 15.1 | 3 | 0 | 75t | 0/0 | 142.6 | 9 | 119 | 79t | 1 | L | 38-42 |
| 09/25 | at Patriots | S | 29 | 18 | 218 | 62.1 | 7.5 | 12.1 | 4 | 1 | 35 | 4/12 | 110.3 | 11 | 107 | 38 | 1 | W | 37-26 |
| 10/02 | Bills | S | 29 | 20 | 144 | 69.0 | 5.0 | 7.2 | 1 | 2 | 21 | 2/10 | 63.0 | 11 | 73 | 18 | 0 | L | 20-23 |
| 10/09 | Bengals | S | 32 | 19 | 174 | 59.4 | 5.4 | 9.2 | 1 | 1 | 21 | 1/4 | 71.6 | 12 | 58 | 19 | 0 | W | 19-17 |
| 10/16 | at Giants | S | 32 | 17 | 210 | 53.1 | 6.6 | 12.4 | 1 | 1 | 19 | 2/15 | 71.1 | 7 | 77 | 25 | 0 | L | 20-24 |
| 10/23 | Browns | S | 16 | 9 | 120 | 56.3 | 7.5 | 13.3 | 0 | 0 | 31 | 3/26 | 80.2 | 10 | 59 | 11 | 0 | W | 23-20 |
| 10/27 | at Buccaneers | S | 38 | 27 | 238 | 71.1 | 6.3 | 8.8 | 2 | 0 | 22 | 3/16 | 104.9 | 9 | 43 | 25 | 0 | W | 27-22 |
| 11/07 | at Saints | S | 22 | 12 | 133 | 54.5 | 6.0 | 11.1 | 1 | 0 | 24t | 3/2 | 87.9 | 11 | 82 | 17 | 0 | W | 27-13 |
| 11/20 | Panthers | S | 33 | 24 | 209 | 72.7 | 6.3 | 8.7 | 0 | 1 | 31 | 3/16 | 76.5 | 11 | 31 | 10 | 1 | W | 13-3 |
| 11/27 | at Jaguars | S | 32 | 16 | 254 | 50.0 | 7.9 | 15.9 | 1 | 0 | 62 | 1/1 | 87.2 | 14 | 89 | 12 | 0 | L | 27-28 |
| 12/04 | Broncos | S | 4 | 3 | 11 | 75.0 | 2.8 | 3.7 | 0 | 0 | 5 | 2/10 | 77.1 | 1 | 9 | 9 | 0 | W | 10-9 |
| 12/11 | at Steelers | | | | | | | (| ON INA | CTIVE | LIST | | | | | | | W | 16-14 |
| 12/17 | at Browns | | | | | | | (| ON INA | CTIVE | LIST | | | | | | | L | 3-13 |
| 12/24 | Falcons | | | | | | | (| ON INA | CTIVE | LIST | | | | | | | W | 17-9 |
| 01/01 | Steelers | | | | | | | (| ON INA | CTIVE | LIST | | | | | | | L | 13-16 |
| 01/08 | at Bengals | | | | | | | (| ON INA | CTIVE | LIST | | | | | | | L | 16-27 |
| 2022 TO | TALS | 12-12 | 326 | 203 | 2,242 | 62.3 | 6.9 | 11.0 | 17 | 7 | 75T | 26/114 | 91.1 | 112 | 764 | 79T | 3 | 10-7 | |

LAMAR JACKSON'S 2022 GXG POSTSEASON STATISTICS (RAVENS)

| | | | | | | | P/ | ASSING | | | | | | | RUSHIN | IG | | | |
|---------|------------|-----|-----|-----|-----|-----|-----|--------|----|--------|----|-------|------|-----|--------|----|----|-----|-------|
| DATE | OPPONENT | P/S | ATT | CMP | YDS | PCT | Y/A | Y/C | TD | INT | LG | SK/YD | RATE | ATT | YDS | LG | TD | W/L | SCORE |
| 01/15 | at Bengals | | | | | | | | IN | ACTIVE | | | | | | | | L | 17-24 |
| 2022 TO | TALS | 0-0 | 0 | 0 | 0 | 0.0 | 0.0 | 0.0 | 0 | 0 | 0 | 0/0 | 0.0 | 0 | 0 | 0 | 0 | 0-1 | |



- Signed with the Ravens on 5/22/23
- Signed to the 49ers' 53-man roster off the Broncos' practice squad on 12/6/22
- Activated from the Broncos' practice squad (standard elevation) on 10/23/22 (vs. NYJ)
- Signed to the Broncos' practice squad on 8/31/22
- Released by Denver on 8/30/22
- Signed with the Broncos on 3/19/22
- Signed to the Ravens' 53-man roster off the Jets' practice squad on 12/15/21
- Activated from the Jets' practice squad (standard elevation) on 10/31/21 vs. Cin., 11/4/21 at Ind. and 11/28/21 at Hou.
- Signed to the Jets' practice squad on 9/1/21
- Released with the Jets on 8/31/21
- Signed with the Jets on 8/4/21
- Released with the 49ers on 6/1/21
- Signed a Reserve/Future contract with San Francisco on 1/15/21
- Signed to the 49ers' practice squad on 11/11/20
- Released by Detroit on 9/16/19
- Signed with the Lions on 8/10/19
- Signed with Washington on 12/5/18
- Released by Oakland on 5/10/18
- Signed with the Raiders on 3/19/18
- Signed with the rididers on 3/13/10
- Signed with Houston on 12/27/17
- Waived by the Texans on 11/22/17
- Signed with Houston on 11/7/17
- Released with the Giants on 9/2/17
- Re-Signed with the Giants on 3/17/17
- Signed with the Giants on 9/5/16
- Released by Baltimore on 9/3/16
- Signed with the Ravens on 5/16/16
- Signed with the Bills on 10/13/15
- Released by Indianapolis on 10/12/15
- Signed with the Colts on 10/7/15
- Released by Indianapolis on 10/5/15
- Signed with the Colts on 10/2/15
- Released by the Jets on 9/5/15
- Signed with the Jets on 8/27/15
- Released by Cincinnati on 8/25/15
- Signed with the Bengals on 4/2/15
- Signed with the 49ers on 10/21/14

- Released by San Francisco on 10/17/14
- Signed with the 49ers on 10/14/14
- Released by San Francisco on 10/10/14
- Signed with the 49ers on 9/23/14
- Released by San Francisco on 9/20/14
- Signed with the 49ers on 5/14/14
- Released by Cincinnati on 5/12/14
- Signed with the Bengals on 3/23/13
- Signed with Cleveland on 12/26/12
- Released by San Francisco on 8/31/12
- Signed with the 49ers as a free agent on 3/22/12
- Originally selected by the Buccaneers in the fifth round (160th overall) of the 2008 NFL Draft

— CAREER HIGHLIGHTS —

- Has been on an NFL-record 14 different teams throughout his career, including three different stints with the Ravens and 49ers...Has also played in four professional football leagues, including the NFL, UFL, AAF and XFL
- Made his postseason debut in 2022, completing 7-of-13 passes for 74 yards while filling in for an injured QB Brock Purdy in the NFC Championship Playoff at Phi. (1/29/23)...Became just the third quarterback in league history to make his first postseason pass at age 36 or older, joining Sonny Jurgensen and Josh McCown
- In 2021, appeared in three games with the Jets and started in his lone appearance with Baltimore after signing to the Ravens' active roster on 12/15/21...Completed 57-of-85 passes for 638 yards, 5 TDs and 2 INTs (99.0 rating) with both teams, while adding 9 rushes for 28 yards...Posted the two highest passing yard outputs of his career 317 (with NYJ) at Ind. (11/4/21) & 304 (with Bal.) at Cin. (12/26/21)
- Completed 28-of-40 passes for 304 yards, 2 TDs and 1 INT (98.3 rating) in his first NFL start since 2018, at Cin. (12/26/21)...His 304 passing yards marked the most by a Ravens' QB in his first start with the team in franchise history...Became the first player to throw a TD pass for multiple teams in a season (NYJ, Week 9) since 2015 (Brandon Weeden Cowboys & Texans; Ryan Mallett Texans & Ravens)
- Completed 27-of-41 passes for a career-high 317 yards and 3 TDs, with 1 INT (103.4 rating) in relief of QB Mike White, who left the game with a forearm injury, at Ind. (11/4/21)...It marked the first 300-yard game of his career, and he became the first Jets QB to throw 3 TDs as a non-starter in a game since Joe Namath in 1971

VETERANS

17 Josh Johnson

- Made four appearances (three starts) with Washington in 2018, completing 52-of-91 passes for 590 yards and 3 TDs with 4 INTs...Also added 120 yards and his first-career rushing TD on 23 carries
- Started four-of-six games in which he saw action with Tampa Bay in 2009, completing 63-of-125 passes for a career-high 685 yards and 4 TDs with 8 INTs, while adding a career-high 148 yards on 22 carries
- With 45 rushing yards on 8 carries vs. Car. (10/18/09), became the second quarterback (also Terrelle Pryor in 2012) since the 1970 AFL-NFL merger to tally at least 40 rushing yards in each of his first three career starts behind center
- Made his first-career start at Was. (10/4/09), completing 13-of-22 passes for 106 yards and 1 TD with 1 INT, while adding 7 rushes for 41 yards...Threw his first-career TD an 8-yard completion to WR Antonio Bryant on his first attempt of the game

— PERSONAL —

- Is cousins with former NFL RB Marshawn Lynch and close friends with former Ravens CB Marcus Peters
- Played under head coach Jim Harbaugh and assistant coach Jack Harbaugh at the University of San Diego from 2004-06
- Co-founded the Fam1st Family Foundation with his cousin, Marshawn Lynch, in 2006...Former teammate Marcus Peters serves as the foundation's vice president...The foundation aims to uplift children through literacy programs, athletic camps, talent shows and family fun nights, among other activities
- His mother, Rosemary Whisenton, coaches cheer, volleyball and softball at his alma mater, Oakland Technical (Oakland, CA) HS...She also oversees the school's Culture Team — a group of staff that works to maintain a positive climate on campus, ensure student safety and track attendance during the school day

2022: (SAN FRANCISCO 49ERS / BRONCOS – 2/0, 1/0)

- Spent Weeks 1-13 on Denver's practice squad, earning one standard elevation (DNP) on 10/23 vs. NYJ, before being signed to the 49ers' active roster on 12/6...Appeared in two regular season contests and one playoff game with San Francisco
- Made his postseason debut in 2022, completing 7-of-13 passes for 74 yards while filling in for an injured QB Brock Purdy in the NFC Championship Playoff at Phi. (1/29/23)...Became just the third quarterback in league history to make his first postseason pass at age 36 or older, joining Sonny Jurgensen and Josh McCown

2021: (BALTIMORE RAVENS / NY JETS – 4/1)

Appeared in three games with the Jets and started in his lone appearance with Baltimore after signing to the Ravens' active roster on 12/15...Completed 57-of-85 passes for 638 yards, 5 TDs and 2 INTs (99.0 rating) in four games between both teams, while adding 9 rushes for 28 yards...Posted the two highest passing yard outputs of his career — 317 (with NYJ) at Ind. (11/4) & 304 (with Bal.) at Cin. (12/26)

- Completed 28-of-40 passes for 304 yards, 2 TDs and 1 INT (98.3 rating) in his first NFL start since 2018, at Cin. (12/26)...His 304 passing yards marked the most by a Ravens' QB in his first start with the team in franchise history...Became the first player to throw a TD pass for multiple teams in a season (NYJ, Week 9) since 2015 (Brandon Weeden Cowboys & Texans; Ryan Mallett Texans & Ravens)
- Completed 27-of-41 passes for a career-high 317 yards and 3
 TDs with 1 INT (103.4 rating) in relief of QB Mike White, who
 left the game with a forearm injury, at Ind. (11/4)...It marked
 the first 300-yard game of his career, and he became the first
 Jets QB to throw 3 TDs as a non-starter in a game since Joe
 Namath in 1971

2020: (SAN FRANCISCO 49ERS - 0/0)

• Signed to the 49ers' practice squad on 11/11, remaining there for the rest of the season (Weeks 10-17)

2019: (DETROIT LIONS - 0/0)

 Signed with the Lions on 8/10 and was active for the first two games of the season before his release on 9/16...Was allocated to the Los Angeles Wildcats of the XFL as part of the 2020 XFL Supplemental Draft on 11/22

2018: (WASHINGTON – 4/3)

- Made four appearances (three starts) with Washington, completing 52-of-91 passes for 590 yards and 3 TDs...Also added 120 yards and his first-career rushing TD on 23 carries
- Made his first start of the season in a 16-13 win at Jax. (12/16), earning his first-career victory as a starter...Completed 16-of-25 passes for 151 yards and 1 TD (93.9 rating), while adding 9 rushes for a career-high 49 yards
- Appeared in his first NFL game since 2013, replacing QB Mark Sanchez in the third quarter vs. NYG (12/9) after being signed just a few days earlier (12/5)...Completed 11-of-16 passes for 195 yards and 1 TD with 1 INT (104.9 rating), including a career-long 79-yard TD to WR Jamison Crowder...Added 7 carries for 45 rushing yards and his firstcareer rushing TD
- Spent part of the offseason with the Raiders before being protected by the San Diego Fleet of the Alliance of American Football (AAF) as the first-overall pick in the inaugural AAF QB Draft...Signed with Washington before the AAF season

2017: (HOUSTON TEXANS – 0/0)

 Spent the offseason with the Giants and several weeks during the season with Houston (Weeks 10-11 & 17), where he was a gameday inactive

2016: (NEW YORK GIANTS – 0/0, 0/0)

 Was active for four games with the Giants, but did not see any action, after spending the offseason with the Ravens

2015: (BUFFALO BILLS / INDIANAPOLIS COLTS - 0/0)

 Spent time with the Bills and Colts after spending the offseason with the Bengals and Jets...Did not see any game action

192

17 Josh Johnson

2014: (SAN FRANCISCO 49ERS – 0/0)

 Was repeatedly signed and released by the 49ers for roster flexibility...Did not see any game action

2013: (CINCINNATI BENGALS – 2/0, 0/0)

 Appeared in two games for a Bengals team that clinched the AFC North...Did not attempt a pass, but tallied 7 rushes for 20 yards on the season

2012: (CLEVELAND BROWNS – 1/0)

 Signed with the Browns on 12/26 and saw one snap of action at Pit. (12/30)...Spent the offseason with San Francisco before playing in two games with the now-defunct Sacramento Mountain Lions of the United Football League and eventually signing with Cleveland

2011: (TAMPA BAY BUCCANEERS – 9/1)

- Saw action in nine games (one start), completing 19-of-36 passes for 246 yards and 1 TD with 2 INTs, while adding 11 carries for 67 yards...Contributed to a Buccaneers' offense that ranked No. 6 in goal-to-go efficiency (76.5%) and tied (with Atl.) for the NFL's seventh-most completions (365)
- Completed 16-of-27 passes for 229 yards and 1 TD with 1 INT (83.7 rating), while adding 5 rushes for 45 yards in his first start of the season vs. Car. (12/4)

2010: (TAMPA BAY BUCCANEERS – 11/0)

• Saw action in 11 games, completing 14-of-16 passes for 111 yards (95.6 rating), while adding 4 rushes for 39 yards...Served in a backup role to ΩB Josh Freeman and appeared in the wildcat formation for a Buccaneers' offense that ranked No. 8 in yards per play (5.6), No. 7 in third down (42.2%) and No. 2 on fourth down (71.4%)

2009: (TAMPA BAY BUCCANEERS - 6/4)

- Started four-of-six games in which he saw action, completing 63-of-125 passes for a career-high 685 yards and 4 TDs with 8 INTs, while adding a career-high 148 yards on 22 carries
- Completed 11-of-17 passes for 147 yards and 1 INT, while adding 8 rushes for a season-high 45 yards vs. Car. (10/18)...Became the second quarterback (also Terrelle Pryor in 2012) since the 1970 AFL-NFL merger to tally at least 40 rushing yards in each of his first three career starts behind center
- Completed 26 passes on a career-high 50 attempts, totaling a season-high 240 yards and 2 TDs with 3 INTs at Phi. (10/11)...Also added 40 rushing yards on 5 attempts, including a career-long 29-yard scamper on a fourth-quarter TD drive
- Made his first-career start at Was. (10/4), completing 13of-22 passes for 106 yards and 1 TD with 1 INT, while adding 7 rushes for 41 yards...Threw his first-career TD – an 8-yard completion to WR Antonio Bryant – on his first attempt of the game

2008: (TAMPA BAY BUCCANEERS - 0/0)

Was inactive throughout the entirety of his rookie season

— COLLEGE —

- Saw action in 41 games at the University of San Diego (2004-07), completing 724-of-1,065 passes for 9,699 yards, 113 TDs and 15 INTs (176.7 rating), while adding 1,864 rushing yards and 19 TDs on 307 rushes and a 25-yard TD reception...Owns numerous USD career passing records, including TDs (113), completions (724), attempts (1,065), passing yards (9,699) and efficiency rating (176.7)
- Finished the 2017 season with 2,988 passing yards and a single-season school-record 43 passing TDs with only 1 INT, while completing 206-of-301 pass attempts...Also added a career-high 726 rushing yards and 2 TDs on 101 carries...Earned third-team FCS All-American honors and was a Walter Payton Award finalist...Was named the Offensive MVP of the 2008 East-West Shrine Game
- Was named a third-team Associated Press All-American, a six-time Pioneer Football League Player of the Week and the PFL Offensive Player of the Year in 2006, after leading San Diego to a 10-0 start and their first Top 25 ranking in school history...Completed 246-of-371 passes for a career-high 3,320 passing yards and 34 TDs with 5 INTs, while adding 720 rushing yards and a career-high 11 TDs on 107 attempts and a 25-yard TD reception
- Earned the starting QB job as a sophomore in 2005, completing 260-of-371 passes for 3,256 yards and 36 TDs with 8 INTs, while adding 379 rushing yards and 4 TDs on 86 carries...Received some All-American recognition after being named a three-time Conference Player of the Week and totaling eight games with 4-plus passing TDs, including a record-breaking 7-passing-TD-performance (all in the first half) against Valparaiso
- Was inducted into the University of San Diego Hall of Fame in 2015
- Majored in communications with a minor in business administration at the University of San Diego

— HIGH SCHOOL —

- Prepped at Oakland Technical (Oakland, CA) HS, where he threw for 1,900 yards and 22 TDs with 2 INTs as a senior in 2003, leading his team to the Oakland Athletic League Championship...Was named the team's Most Improved Player and earned All-City first-team honors
- Was teammates with his cousin, former NFL RB Marshawn Lynch
- Also lettered in basketball and track & field

17 JOSH JOHNSON



- Co-founded the Fam1st Family Foundation with his cousin, Marshawn Lynch, in 2011...Former teammate Marcus Peters
 serves as the foundation's vice president... The foundation aims to uplift children through literacy programs, athletic
 camps, talent shows and family fun nights, among other activities
- Attended the My Cause My Cleats workshop with the Denver Boys & Girls Club (2022)
- Was awarded keys to the city of Oakland by the mayor for being a leader in the community (2022)
- Attended the first ever girls high school flag football championship hosted by the Denver Broncos (2022)
- Volunteered with the Food Bank of the Rockies to pack 8,000 pounds of food to help tackle hunger in the community (2022)
- Attended the Play-60 All Abilities clinic with Special Olympics Colorado (2022)

| | | | JOSH . | JOHNS | ON'S NE | L REGI | JLAR SE | ASON I | PASS | ING/RL | JSHIN | G STA | TISTIL | CS | | | | | |
|--------|------------|----|--------|-------|---------|--------|------------------|-----------|---------------|--------|-------|-------|--------|------|-----|------|-------|----|----|
| | | | | | | | | PASS | NG | | | | | | | RUS | SHING | | |
| DATE | TEAM | GP | GS | ATT. | CMP. | PCT. | YDS | AVG. | TD | INT. | LG | SK | LST | RATE | NO. | YDS. | AVG. | LG | TD |
| 2008 | Buccaneers | 0 | 0 | 0 | 0 | 0.0 | 0 | 0.0 | 0 | 0 | 0 | 0 | 0 | 0.0 | 0 | 0 | 0.0 | 0 | 0 |
| 2009 | Buccaneers | 6 | 4 | 125 | 63 | 50.4 | 685 | 5.5 | 4 | 8 | 35 | 11 | 59 | 50.9 | 22 | 148 | 6.7 | 29 | 0 |
| 2010 | Buccaneers | 11 | 0 | 16 | 14 | 87.5 | 111 | 6.9 | 0 | 0 | 22 | 2 | 8 | 95.6 | 4 | 39 | 9.8 | 14 | 0 |
| 2011 | Buccaneers | 9 | 1 | 36 | 19 | 52.8 | 246 | 6.8 | 1 | 2 | 42 | 3 | 24 | 60.6 | 11 | 67 | 6.1 | 14 | 0 |
| 2012 | Browns | 1 | 0 | 0 | 0 | 0.0 | 0 | 0.0 | 0 | 0 | 0 | 1 | 8 | 0.0 | 0 | 0 | 0.0 | 0 | 0 |
| 2013 | Bengals | 2 | 0 | 0 | 0 | 0.0 | 0 | 0.0 | 0 | 0 | 0 | 0 | 0 | 0.0 | 7 | 20 | 2.9 | 10 | 0 |
| 2014 | 49ers | 0 | 0 | 0 | 0 | 0.0 | 0 | 0.0 | 0 | 0 | 0 | 0 | 0 | 0.0 | 0 | 0 | 0.0 | 0 | 0 |
| 2015 | Colts | 0 | 0 | 0 | 0 | 0.0 | 0 | 0.0 | 0 | 0 | 0 | 0 | 0 | 0.0 | 0 | 0 | 0.0 | 0 | 0 |
| | | | | | | Went f | rom India | napolis t | o Buff | alo. | | | | | | | | | |
| 2015 | Bills | 0 | 0 | 0 | 0 | 0.0 | 0 | 0.0 | 0 | 0 | 0 | 0 | 0 | 0.0 | 0 | 0 | 0.0 | 0 | 0 |
| 2015 | TOTAL | 0 | 0 | 0 | 0 | 0.0 | 0 | 0.0 | 0 | 0 | 0 | 0 | 0 | 0.0 | 0 | 0 | 0.0 | 0 | 0 |
| 2016 | Giants | 0 | 0 | 0 | 0 | 0.0 | 0 | 0.0 | 0 | 0 | 0 | 0 | 0 | 0.0 | 0 | 0 | 0.0 | 0 | 0 |
| 2017 | Texans | 0 | 0 | 0 | 0 | 0.0 | 0 | 0.0 | 0 | 0 | 0 | 0 | 0 | 0.0 | 0 | 0 | 0.0 | 0 | 0 |
| 2018 | Redskins | 4 | 3 | 91 | 52 | 57.1 | 590 | 6.5 | 3 | 4 | 79t | 9 | 67 | 69.4 | 23 | 120 | 5.2 | 16 | 1 |
| 2019 | Lions | 0 | 0 | 0 | 0 | 0.0 | 0 | 0.0 | 0 | 0 | 0 | 0 | 0 | 0.0 | 0 | 0 | 0.0 | 0 | 0 |
| 2020 | 49ers | 0 | 0 | 0 | 0 | 0.0 | 0 | 0.0 | 0 | 0 | 0 | 0 | 0 | 0.0 | 0 | 0 | 0.0 | 0 | 0 |
| 2021 | Jets | 3 | 0 | 45 | 29 | 64.4 | 334 | 7.4 | 3 | 1 | 26 | 2 | 14 | 99.7 | 4 | 18 | 4.5 | 11 | 0 |
| | | | | | | | | Jets to E | | ore. | | | | | | | | | |
| 2021 | Ravens | 1 | 1 | 40 | 28 | 70.0 | 304 | 7.6 | 2 | 1 | 28 | 1 | 9 | 98.3 | 5 | 10 | 2.0 | 7 | 0 |
| 2021 | TOTAL | 4 | 1 | 85 | 57 | 67.1 | 638 | 7.5 | 5 | 2 | 28 | 3 | 23 | 99.0 | 9 | 28 | 3.1 | 11 | 0 |
| 2022 | Broncos | 0 | 0 | 0 | 0 | 0.0 | 0 | 0.0 | 0 | 0 | 0 | 0 | 0 | 0.0 | 0 | 0 | 0.0 | 0 | 0 |
| | | | -1 | | | | om Denve | | | | | | | | | | | | |
| 2022 | 49ers | 2 | 0 | 2 | 1 | 50.0 | 10 | 5.0 | 0 | 0 | 10 | 0 | 0 | 64.6 | 2 | 3 | 1.5 | 4 | 0 |
| 2022 | TOTAL | 2 | 0 | 2 | 1 | 50.0 | 10 | 5.0 | 0 | 0 | 10 | 0 | 0 | 64.6 | 2 | 3 | 1.5 | 4 | 0 |
| TOTALS | 3 | 39 | 9 | 355 | 206 | 58.0 | 2,280 | 6.4 | 13 | 16 | 79T | 29 | 189 | 70.6 | 78 | 425 | 5.4 | 29 | 1 |

| | | | JOS | H JOHN | ISON'S | NFL PO | STSEA | SON PA | ASSIN | IG/RUS | HING | STAT | ISTICS | j | | | | | |
|--------|---------|----|-----|--------|--------|--------|-------|--------|-------|--------|------|------|--------|------|-----|------|-------|----|----|
| | | | | | | | | PASS | ING | | | | | | | RUS | SHING | | |
| DATE | TEAM | GP | GS | ATT. | CMP. | PCT. | YDS | AVG. | TD | INT. | LG | SK | LST | RATE | NO. | YDS. | AVG. | LG | TD |
| 2013 | Bengals | 0 | 0 | 0 | 0 | 0.0 | 0 | 0.0 | 0 | 0 | 0 | 0 | 0 | 0.0 | 0 | 0 | 0.0 | 0 | 0 |
| 2016 | Giants | 0 | 0 | 0 | 0 | 0.0 | 0 | 0.0 | 0 | 0 | 0 | 0 | 0 | 0.0 | 0 | 0 | 0.0 | 0 | 0 |
| 2022 | 49ers | 1 | 0 | 13 | 7 | 53.8 | 74 | 5.7 | 0 | 0 | 22 | 2 | 14 | 70.7 | 2 | 2 | 1.0 | 2 | 0 |
| TOTALS | } | 1 | 0 | 13 | 7 | 53.8 | 74 | 5.7 | 0 | 0 | 22 | 2 | 14 | 70.7 | 2 | 2 | 1.0 | 2 | 0 |

JOSH JOHNSON'S SINGLE-GAME HIGHS: QUARTERBACK

Pass Attempts
Pass Completions
Yards Passing
TD Passes
Long Passes
Completion Percentage

50 at Philadelphia Eagles, Oct 11, 2009 28 at Cincinnati Bengals, Dec 26, 2021 317 at Indianapolis Colts, Nov 04, 2021 3 at Indianapolis Colts, Nov 04, 2021 79t vs. New York Giants, Dec 09, 2018 70.0 at Cincinnati Bengals, Dec 26, 2021 Passer Rating Rush Attempts Rushing Yards Rushing Average Longest Runs Rushing TDs 104.9 vs. New York Giants, Dec 09, 2018 9 at Jacksonville Jaguars, Dec 16, 2018 49 at Jacksonville Jaguars, Dec 16, 2018 6.4 vs. New York Giants, Dec 09, 2018 29 at Philadelphia Eagles, Oct 11, 2009 1 vs. New York Giants, Dec 09, 2018

JOSH JOHNSON'S 300-YARD PASSING GAMES (2): REGULAR SEASON

| DATE | TEAM | NO. | YDS. | AVG. | LG | TD |
|----------|------------|-----|------|------|----|----|
| 11/04/21 | at Colts | 27 | 317 | 11.7 | 26 | 3 |
| 12/26/21 | at Bengals | 28 | 304 | 10.9 | 28 | 2 |

17 JOSH JOHNSON

JOSH JOHNSON'S 2022 GXG REGULAR-SEASON STATISTICS (BRONCOS/49ERS)

| | | | | | | | P/ | ASSING | | | | | | | RUSHIN | IG | | | |
|-------------|-------------|-----|-----|-----|-----|------|-----|---------|---------------|---------|------|-------|------|-----|--------|----|----|-----|--------|
| DATE | OPPONENT | P/S | ATT | CMP | YDS | PCT | Y/A | Y/C | TD | INT | LG | SK/YD | RATE | ATT | YDS | LG | TD | W/L | SCORE |
| 09/12 | at Seahawks | | | | | | | Р | RACTIC | E SQUA | ۸D | | | | | | | L | 16-17 |
| 09/18 | Texans | | | | | | | Р | RACTIC | E SQUA | ۸D | | | | | | | W | 16-9 |
| 09/25 | 49ers | | | | | | | Р | RACTIC | E SQUA | ۸D | | | | | | | W | 11-10 |
| 10/02 | at Raiders | | | | | | | Р | RACTIC | E SQUA | ۸D | | | | | | | L | 23-32 |
| 10/06 | Colts | | | | | | | Р | RACTIC | E SQUA | ۸D | | | | | | | L | 9-12+ |
| 10/17 | at Chargers | | | | | | | Р | RACTIC | E SQUA | ۸D | | | | | | | L | 16-19+ |
| 10/23 | Jets | | | | | | | DID NO | T PLAY | (NON-I | NJUR | RY) | | | | | | L | 9-16 |
| 10/30 | at Jaguars | | | | | | | Р | RACTIC | È SQUA | ۸D | , | | | | | | W | 21-17 |
| 11/13 | at Titans | | | | | | | Р | RACTIC | E SQUA | ۸D | | | | | | | L | 10-17 |
| 11/20 | Raiders | | | | | | | Р | RACTIC | E SQUA | ۸D | | | | | | | L | 16-22+ |
| 11/27 | at Panthers | | | | | | | Р | RACTIC | E SQUA | ۸D | | | | | | | L | 10-23 |
| 12/04 | at Ravens | | | | | | | Р | RACTIC | E SQUA | ۸D | | | | | | | L | 9-10 |
| | | | | | | | | Went fr | om Bro | ncos to | 49er | rs. | | | | | | | |
| 12/11 | Buccaneers | Р | 2 | 1 | 10 | 50.0 | 5.0 | 10.0 | 0 | 0 | 10 | 0/0 | 64.6 | 2 | 3 | 4 | 0 | W | 35-7 |
| 12/15 | at Seahawks | | | | | | | DID NO | T PLAY | (NON-I | NJUR | RY) | | | | | | W | 21-13 |
| 12/24 | Commanders | | | | | | | DID NO | T PLAY | (NON- | NJUR | RY) | | | | | | W | 37-20 |
| 01/01 | at Raiders | | | | | | | DID NO | T PLAY | (NON- | NJUR | RY) | | | | | | W | 37-34+ |
| 01/08 | Cardinals | Р | 0 | 0 | 0 | 0.0 | 0.0 | 0.0 | 0 | 0 | 0 | 0/0 | 0.0 | 0 | 0 | 0 | 0 | W | 38-13 |
| 2022 TC | TALS | 2-0 | 2 | 1 | 10 | 50.0 | 5.0 | 10.0 | 0 | 0 | 10 | 0/0 | 64.6 | 2 | 3 | 4 | 0 | 8-9 | |
| + - Overtin | ne | | | | | | | | | | | | | | | | | | |

JOSH JOHNSON'S 2022 GXG POSTSEASON STATISTICS (49ERS)

| | | | | | | | P/ | ASSING | | | | | | | RUSHI | NG | | | |
|---------|-----------|-----|-----|-----|-----|------|-----|--------|--------|---------|--------|-------|------|-----|-------|----|----|-----|-------|
| DATE | OPPONENT | P/S | ATT | CMP | YDS | PCT | Y/A | Y/C | TD | INT | LG | SK/YD | RATE | ATT | YDS | LG | TD | W/L | SCORE |
| 01/14 | Seahawks | | | | | | | DID NO | OT PLA | Y (NOI | N-INJU | IRY) | | | | | | W | 41-23 |
| 01/22 | Cowboys | | | | | | | DID NO | OT PLA | AY (NOI | N-INJU | IRY) | | | | | | W | 19-12 |
| 01/29 | at Eagles | Р | 13 | 7 | 74 | 53.8 | 5.7 | 10.6 | 0 | 0 | 22 | 2/14 | 70.7 | 2 | 2 | 2 | 0 | L | 7-31 |
| 2022 TO | TALS | 1-0 | 13 | 7 | 74 | 53.8 | 5.7 | 10.6 | 0 | 0 | 22 | 2/14 | 70.7 | 2 | 2 | 2 | 0 | 2-1 | |



 Travis Jones was selected by the Ravens in the third round (76th overall) of the 2022 NFL Draft

— CAREER HIGHLIGHTS —

- Played in 15 games (three starts) during his rookie season in 2022, tallying 24 tackles, 1 TFL, 1 sack, 2 QBHs and 1 PD...Helped Baltimore's defense rank in the Top 5 in four categories: No. 3 in points allowed per game (18.5), No. 3 in defensive red zone TD% (46.4), No. 3 in rushing yards per game (92.1) and No. 4 in third-down efficiency (34.9%)
- Made his first-career start, posting 4 solo tackles, 2 QBHs and his first-career sack (-6 yards) on the defense's first play of the game at NYG (10/16/22)...Baltimore's defense limited the Giants who entered the contest No. 2 in rushing yards per game (179.0) to 83 yards on the ground, while permitting a season-low 3.8 yards per play

- PERSONAL -

- Several schools thought Jones should play on the offensive line, but UConn recruited him as a defensive tackle
- Models his game after DTs Fletcher Cox and Akiem Hicks

2022: (BALTIMORE RAVENS – 15/3, 1/0)

- Played in 15 games (three starts) during his rookie season, tallying 24 tackles, 1 TFL, 1 sack, 2 QBHs and 1 PD...Helped Baltimore's defense rank in the Top 5 in four categories: No. 3 in points allowed per game (18.5), No. 3 in defensive red zone TD% (46.4), No. 3 in rushing yards per game (92.1) and No. 4 in third-down efficiency (34.9%)
- Produced 4 tackles in the 17-9 win vs. Atl. (12/24)... Baltimore's defense held Atlanta to 5-of-14 (35.7%) on third down and 1-of-4 (25%) on fourth down, while allowing zero touchdowns on four red zone trips
- Made his first-career start, posting 4 solo tackles, 2 QBHs and his first-career sack (-6 yards) on the defense's first play of the game at NYG (10/16)...Baltimore's defense limited the Giants who entered the contest No. 2 in rushing yards per game (179.0) to 83 yards on the ground, while permitting a season-low 3.8 yards per play

 Made his NFL debut in the 37-26 win at NE (9/25), seeing action on both defense and special teams and notching 1 tackle...Baltimore's defense forced 4 turnovers (3 in the fourth quarter) for the first time since 2017 (12/17 at Cle.) and limited New England to 2-of-9 (22.2%) on third down

— COLLEGE —

- Was a three-year starter (2018-19, 21) at Connnecticut who saw action in 35 games (32 starts), posting 133 tackles (47 solo), 19 TFL, 8.5 sacks and 1 FR throughout his career...Named the Senior Bowl's top defensive tackle in 2022
- Served as a team captain in 2021 following a 21-month layoff due to COVID-19 concerns...Started all 11 games in which he saw action, tallying a career-high 47 tackles (16 solo), 7.5 TFL and team-best 4.5 sacks
- In 2019, started 11 of 12 games in which he saw action, posting 40 tackles (14 solo), 6 TFL, 3.5 sacks and 1 FR
- Played in all 12 games (10 starts) as a freshman in 2018, recording 46 tackles (17 solo), 5.5 TFL and a half-sack

- HIGH SCHOOL -

- Prepped at Wilbur Cross (New Haven, CT) HS, where he was an integral member of the Governors' offensive and defensive lines
- As a senior in 2017, saw action at left and right OT and earned multiple first-team All-State honors...As a standout defensive lineman, posted 61 tackles, 7 sacks and 2 FFs
- As a junior in 2016, saw action primarily at center and tackle on the O-line and was a standout defensive lineman...Earned second-team All-State honors and helped the team rush for more than 1,500 yards, while also finishing with 45 tackles and 1 sack
- Spent most of his freshman year (2014) on junior varsity before becoming a two-way starter on varsity as a sophomore (2015)



— JONES' COMMUNITY IMPACT —

- Joined teammates and Ravens President, Sashi Brown for the ribbon cutting ceremony of the new Ravens-themed playground in Northwest Regional Park (2022)
- Participated in the Baltimore Ravens' annual organization-wide volunteer day to establish new educational spaces at Baltimore City's Franklin Square Elementary/Middle School (2022)...Fully funded by the Ravens Foundation, Inc., the \$200,000 investment projectfeatured multiple renovations with the goal to provide inspiring and engaging learning spaces in Baltimore City...The event was coordinated in partnership with Heart of America, a national nonprofit focused on educational equity through space transformation and resource distribution

98 TRAVIS JONES

| | | | | TRAI | /15 . | JONE | 5' N | FL RE | GUL | AR SE | ASOI | V DEF | ENSI | VE S | TAI | IST | ICS | | | | | | | | | | |
|--------|--------|----|----|------|-------|------|------|-------|-----|-------|------|-------|-------|------|-----|-----|-----|-----|------|-----|----|---|----|----|----|-----|---|
| | | | | | | | TA | CKLES | | | | II | NTERC | EPTI | ONS | | | FUM | BLES | ; | | | ST | | | MIS | С |
| DATE | TEAM | GP | GS | TK | S | Α | TFL | YDS | SK | YDS | QBH | NO | YDS | LG | TD | PD | FF | FR | TD | YDS | TK | S | Α | FF | FR | S | Α |
| 2022 | Ravens | 15 | 3 | 24 | 14 | 10 | 1 | 6 | 1.0 | 6.0 | 2 | 0 | 0 | 0 | 0 | 1 | 0 | 0 | 0 | 0 | 0 | 0 | 0 | 0 | 0 | 0 | 0 |
| NEI TO | TALC | 15 | 3 | 2/ | 1/ | 10 | 1 | 6 | 1 0 | 6.0 | 2 | Λ | 0 | 0 | n | 1 | Λ | Λ | Λ | Λ | Λ. | Λ | Λ | Λ | Λ | | Λ |

| | | | | TR | AV | IS . | JONE: | 5' NFI | L POS | STSEA | 4 <i>50N</i> | DEF | ENSIV | E 51 | ATI | STIC | 5 | | | | | | | | | | |
|--------|--------|----|----|----|----|------|-------|--------|-------|-------|--------------|-----|-------|------|-----|------|----|------|------|-----|----|---|----|----|----|-----|---|
| | | | | | | | T/ | CKLE | S | | | ı | NTERC | EPTI | ONS | | | FUMI | BLES | | | | ST | | | MIS | C |
| DATE | TEAM | GP | GS | TK | S | Α | TFL | YDS | SK | YDS | QBH | NO | YDS | LG | TD | PD | FF | FR | TD | YDS | TK | S | Α | FF | FR | S | Α |
| 2022 | Ravens | 1 | 0 | 1 | 0 | 1 | 0 | 0 | 0.0 | 0.0 | 0 | 0 | 0 | 0 | 0 | 0 | 0 | 0 | 0 | 0 | 0 | 0 | 0 | 0 | 0 | 0 | 0 |
| NFL TO | TALS | 1 | 0 | 1 | 0 | 1 | 0 | 0 | 0.0 | 0.0 | 0 | 0 | 0 | 0 | 0 | 0 | 0 | 0 | 0 | 0 | 0 | 0 | 0 | 0 | 0 | 0 | 0 |

TRAVIS JONES' SINGLE-GAME HIGHS: DEFENSIVE

Total Tackles 5 vs. Pittsburgh Steelers, Jan 01, 2023 **Solo Tackles** 4 at New York Giants, Oct 16, 2022

Passes Defensed

1 at Tampa Bay Buccaneers, Oct 27, 2022

TRAVIS JONES' 2022 GXG REGULAR-SEASON STATISTICS (RAVENS)

| | | | | | | TA | CKLES | S | | | IN. | TERC | EPTI | ONS | | ı | FUME | BLES | ; | | ; | ST | | | MIS | C | | |
|---------|---------------|------|----|----|----|-----|-------|-----|-----|-----|-----|-------|-------------|-------|----|----|------|------|-----|----|---|----|----|----|-----|---|------|-------|
| DATE | OPPONENT | P/S | TK | S | Α | SK | YDS | TFL | YDS | QBH | NO | YDS | LG | TD | PD | FF | FR | TD | YDS | TK | S | Α | FF | FR | S | Α | W/L | SCORE |
| 09/11 | at Jets | | | | | | | | | | C | N INA | ACTI | VE LI | ST | | | | | | | | | | | | W | 24-9 |
| 09/18 | Dolphins | | | | | | | | | | (| N IN | ACTI | VE LI | ST | | | | | | | | | | | | L | 38-42 |
| 09/25 | at Patriots | Р | 1 | 0 | 1 | 0.0 | 0.0 | 0 | 0 | 0 | 0 | 0 | 0 | 0 | 0 | 0 | 0 | 0 | 0 | 0 | 0 | 0 | 0 | 0 | 0 | 0 | W | 37-26 |
| 10/02 | Bills | Р | 1 | 1 | 0 | 0.0 | 0.0 | 0 | 0 | 0 | 0 | 0 | 0 | 0 | 0 | 0 | 0 | 0 | 0 | 0 | 0 | 0 | 0 | 0 | 0 | 0 | L | 20-23 |
| 10/09 | Bengals | Р | 0 | 0 | 0 | 0.0 | 0.0 | 0 | 0 | 0 | 0 | 0 | 0 | 0 | 0 | 0 | 0 | 0 | 0 | 0 | 0 | 0 | 0 | 0 | 0 | 0 | W | 19-17 |
| 10/16 | at Giants | S | 4 | 4 | 0 | 1.0 | 6.0 | 1 | 6 | 2 | 0 | 0 | 0 | 0 | 0 | 0 | 0 | 0 | 0 | 0 | 0 | 0 | 0 | 0 | 0 | 0 | L | 20-24 |
| 10/23 | Browns | S | 2 | 1 | 1 | 0.0 | 0.0 | 0 | 0 | 0 | 0 | 0 | 0 | 0 | 0 | 0 | 0 | 0 | 0 | 0 | 0 | 0 | 0 | 0 | 0 | 0 | W | 23-20 |
| 10/27 | at Buccaneers | S | 1 | 1 | 0 | 0.0 | 0.0 | 0 | 0 | 0 | 0 | 0 | 0 | 0 | 1 | 0 | 0 | 0 | 0 | 0 | 0 | 0 | 0 | 0 | 0 | 0 | W | 27-22 |
| 11/07 | at Saints | Р | 1 | 1 | 0 | 0.0 | 0.0 | 0 | 0 | 0 | 0 | 0 | 0 | 0 | 0 | 0 | 0 | 0 | 0 | 0 | 0 | 0 | 0 | 0 | 0 | 0 | W | 27-13 |
| 11/20 | Panthers | Р | 0 | 0 | 0 | 0.0 | 0.0 | 0 | 0 | 0 | 0 | 0 | 0 | 0 | 0 | 0 | 0 | 0 | 0 | 0 | 0 | 0 | 0 | 0 | 0 | 0 | W | 13-3 |
| 11/27 | at Jaguars | Р | 1 | 0 | 1 | 0.0 | 0.0 | 0 | 0 | 0 | 0 | 0 | 0 | 0 | 0 | 0 | 0 | 0 | 0 | 0 | 0 | 0 | 0 | 0 | 0 | 0 | L | 27-28 |
| 12/04 | Broncos | Р | 0 | 0 | 0 | 0.0 | 0.0 | 0 | 0 | 0 | 0 | 0 | 0 | 0 | 0 | 0 | 0 | 0 | 0 | 0 | 0 | 0 | 0 | 0 | 0 | 0 | W | 10-9 |
| 12/11 | at Steelers | Р | 1 | 1 | 0 | 0.0 | 0.0 | 0 | 0 | 0 | 0 | 0 | 0 | 0 | 0 | 0 | 0 | 0 | 0 | 0 | 0 | 0 | 0 | 0 | 0 | 0 | W | 16-14 |
| 12/17 | at Browns | Р | 1 | 1 | 0 | 0.0 | 0.0 | 0 | 0 | 0 | 0 | 0 | 0 | 0 | 0 | 0 | 0 | 0 | 0 | 0 | 0 | 0 | 0 | 0 | 0 | 0 | L | 3-13 |
| 12/24 | Falcons | Р | 4 | 2 | 2 | 0.0 | 0.0 | 0 | 0 | 0 | 0 | 0 | 0 | 0 | 0 | 0 | 0 | 0 | 0 | 0 | 0 | 0 | 0 | 0 | 0 | 0 | W | 17-9 |
| 01/01 | Steelers | Р | 5 | 1 | 4 | 0.0 | 0.0 | 0 | 0 | 0 | 0 | 0 | 0 | 0 | 0 | 0 | 0 | 0 | 0 | 0 | 0 | 0 | 0 | 0 | 0 | 0 | L | 13-16 |
| 01/08 | at Bengals | Р | 2 | 1 | 1 | 0.0 | 0.0 | 0 | 0 | 0 | 0 | 0 | 0 | 0 | 0 | 0 | 0 | 0 | 0 | 0 | 0 | 0 | 0 | 0 | 0 | 0 | L | 16-27 |
| 2022 TO | TALS | 15-3 | 24 | 14 | 10 | 1.0 | 6.0 | 1 | 6 | 2 | 0 | 0 | 0 | 0 | 1 | 0 | 0 | 0 | 0 | 0 | 0 | 0 | 0 | 0 | 0 | 0 | 10-7 | |

TRAVIS JONES' 2022 GXG POSTSEASON STATISTICS (RAVENS)

| | | | | | | T | ACKL | ES | | | II. | NTERC | EPT | IONS | ; | | FUM | BLES | 5 | | | ST | | | MIS | SC | | |
|---------|------------|-----|----|---|---|-----|------|-----|-----|-----|-----|-------|-----|------|----|----|-----|------|-----|----|---|----|----|----|-----|----|-----|-------|
| DATE | OPPONENT | P/S | TK | S | A | SK | YDS | TFL | YDS | QBH | NO | YDS | LG | TD | PD | FF | FR | TD | YDS | TK | S | Α | FF | FR | S | Α | W/L | SCORE |
| 01/15 | at Bengals | Р | 1 | 0 | 1 | 0.0 | 0.0 | 0 | 0 | 0 | 0 | 0 | 0 | 0 | 0 | 0 | 0 | 0 | 0 | 0 | 0 | 0 | 0 | 0 | 0 | 0 | L | 17-24 |
| 2022 TC | TALS | 1-0 | 1 | 0 | 1 | 0.0 | 0.0 | 0 | 0 | 0 | 0 | 0 | 0 | 0 | 0 | 0 | 0 | 0 | 0 | 0 | 0 | 0 | 0 | 0 | 0 | 0 | 0-1 | |



- Activated from Injured Reserve on 11/8/22
- Placed on Injured Reserve (sports hernia) on 8/31/22
- Charlie Kolar was selected by the Ravens in the fourth round (128th overall) of the 2022 NFL Draft...Was the third of six Ravens' picks (T Daniel Faalele 110th; CB Jalyn Armour-Davis 119th; P Jordan Stout, 130th; TE Isaiah Likely, 139th and CB Damarion Williams. 141st) in the round

— CAREER HIGHLIGHTS —

- Appeared in two games as a rookie in 2022, posting 4 receptions for 49 yards...Spent Weeks 1-9 on Injured Reserve (sports hernia)
- Posted his first-career reception a 15-yard gain while finishing with 4 receptions for 49 yards at Cin. (1/8/23)

- PERSONAL -

- Compiled a 3.99 GPA at lowa State and is currently pursuing a post-graduate degree in finance
- His older brother, John, was a QB at Oklahoma State for four years and a member of the 2019 Cyclones' football program as a graduate transfer
- Is a National Merit Scholar and member of the National Honor Society
- Enjoys playing the piano
- Mother, Maria, played volleyball at Notre Dame
- Graduated from Iowa State with a bachelor's degree in mechanical engineering
- Last name is pronounced: KOH-ler

2022: (BALTIMORE RAVENS – 2/0, 0/0, INJURED RESERVE)

- Appeared in two games as a rookie, posting 4 receptions for 49 yards...Spent Weeks 1-9 on Injured Reserve (sports hernia)
- Posted his first-career reception a 15-yard gain while finishing with 4 receptions for 49 yards at Cin. (1/8/23)

— COLLEGE —

- Played in 49 career games (29 starts) at lowa State, where he recorded 168 catches for 2,181 yards and 23 TDs, averaging 13.0 yards per catch
- His 23 TD catches ranked second most among FBS collegiate TEs from 2018-21, trailing only fellow Ravens draft choice Isaiah Likely (27)

- Racked up career highs (and school records by a TE) in receptions (62) and receiving yards (756) as a senior in 2021, also recording 6 TDs
- In 2021, became the first lowa State player to win the William V. Campbell Trophy, awarded to the college football player with the best combination of academics, community service and on-field performance, since it was established in 1990... Also the only Cyclone in program history to twice earn first-team Academic All-American honors by CoSIDA
- Recipient of the prestigious ISU Alumni Association's Wallace E. Barron All-University Senior Award, given annually to seniors who display high character, outstanding achievement in academics and university/community activities
- His college honors include: William V. Campbell Trophy winner (2021); Academic All-America Football Player of the Year by CoSIDA (2021); Big 12 Scholar Athlete of the Year (2021); first-team Academic All-Big 12 (2018-21); first-team All-American by CoSIDA (2019-21); first-team All-District by CoSIDA (2019-21); third-team All-American by Phil Steele (2021); second-team All-American by Walter Camp & AFCA (2020); second-team All-American by FWAA & PFF (2019); third-team All-American by Associated Press (2019-20); two-time Mackey Award (nation top TE) Finalist (2020-21); Dr. Gerald Lage Academic Award (2020); second-team All-Big 12 by coaches (2018)

— HIGH SCHOOL —

- Prepped at Norman North (OK) HS, where he recorded 139 receptions for 2,440 yards and 31 TDs
- Earned first-team All-State honors as a senior in 2016 after recording 66 receptions for 1,240 yards and 12 TDs...Tallied seven 100-yard receiving games to help his team to a 12-1 record and advance to the Class 6A-1 State Championship game
- Posted 52 catches for 920 yards and 13 TDs as a junior in 2015
- A two-time All-Conference performer, he was named to the Scout.com All-Midlands first-team and the Oklahoma Super 30 as one of the state's top players

VETERANS

88 CHARLIE KOLAR

— KOLAR'S COMMUNITY IMPACT —

- Participated in the Baltimore Ravens' annual organization-wide volunteer day to build a state-of-the-art playground and provide significant upgrades at Morrell Park Elementary/Middle School and Recreation Center in Baltimore City (2023)...The construction and renovation project marks a \$200,000 community investment fully funded by the Ravens Foundation, Inc., in partnership with KABOOM!, Heart of America, Baltimore City Public Schools and Baltimore City Recreation and Park
- Joined Jameel McClain's 53 Families Thanksgiving event to serve a warm meal to families in need during the holiday (2022)
- Joined teammates and Ravens President, Sashi Brown for the ribbon cutting ceremony of the new Ravens-themed playground in Northwest Regional Park (2022)
- Participated in the organization-wide day of service, Caw to Action a celebration of the NFL's Huddle for 100 initiative (2022)
- Participated in the Baltimore Ravens' annual organization-wide volunteer day to establish new educational spaces at Baltimore City's Franklin Square Elementary/Middle School (2022)
- Assisted with director of player engagement Jameel McClain's 53 Families Foundation Football & Fitness Clinic (2022)

| | | | CHARI IF | KNI AR'S I | NFL REGULA | AR SFASON | RIISHING | /RFCFIVII | NG STATIS | TICS | | | |
|--------|--------|----|----------|------------|------------|-----------|----------|---|-----------|------|-------|----|----|
| | | , | | | | 527.5571 | | ,,,,,,,,,,,,,,,,,,,,,,,,,,,,,,,,,,,,,,, | | | | | |
| | | | | | REC | EIVING | | | | RU | SHING | | |
| DATE | TEAM | GP | GS | NO. | YDS. | AVG. | LG | TD | NO. | YDS. | AVG. | LG | TD |
| 2022 | Ravens | 2 | 0 | 4 | 49 | 12.3 | 15 | 0 | 0 | 0 | 0.0 | 0 | 0 |
| NFL TO | TALS | 2 | 0 | 4 | 49 | 12.3 | 15 | 0 | 0 | 0 | 0.0 | 0 | 0 |
| | | | | | | | | | | | | | |
| | | | CHARL | E KOLAR': | S NFL POS1 | SEASON R | JSHING/R | ECEIVING | STATISTIL | CS . | | | |
| | | | | | | | | | | | | | |
| | | | | | REC | EIVING | | | | RU | SHING | | |
| DATE | TEAM | GP | GS | NO. | YDS. | AVG. | LG | TD | NO. | YDS. | AVG. | LG | TD |
| 2022 | Ravens | 0 | 0 | 0 | 0 | 0.0 | 0 | 0 | 0 | 0 | 0.0 | 0 | 0 |
| NFL TO | TALS | 0 | 0 | 0 | 0 | 0.0 | 0 | 0 | 0 | 0 | 0.0 | 0 | 0 |

CHARLIE KOLAR'S SINGLE-GAME HIGHS: RECEIVING

Receptions Receiving Yards Receiving Average 4 at Cincinnati Bengals, Jan 08, 2023 49 at Cincinnati Bengals, Jan 08, 2023 12.3 at Cincinnati Bengals, Jan 08, 2023 Longest Receptions All-Purpose Yards 15 at Cincinnati Bengals, Jan 08, 2023 49 at Cincinnati Bengals, Jan 08, 2023

CHARLIE KOLAR'S 2022 GXG REGULAR-SEASON STATISTICS (RAVENS)

| | | | | REC | EIVING | | | | RUS | SHING | | | | |
|---------|---------------|-----|-----|------|--------|-----|------------|------|------|-------|----|----|------|-------|
| DATE | OPPONENT | P/S | NO. | YDS. | AVG. | LG | TD | NO. | YDS. | AVG. | LG | TD | W/L | SCORE |
| 09/11 | at Jets | | | | | IN. | JURED RES | ERVE | | | | | W | 24-9 |
| 09/18 | Dolphins | | | | | IN. | JURED RES | ERVE | | | | | L | 38-42 |
| 09/25 | at Patriots | | | | | IN. | JURED RES | ERVE | | | | | W | 37-26 |
| 10/02 | Bills | | | | | IN. | JURED RES | ERVE | | | | | L | 20-23 |
| 10/09 | Bengals | | | | | IN. | JURED RES | ERVE | | | | | W | 19-17 |
| 10/16 | at Giants | | | | | IN. | JURED RES | ERVE | | | | | L | 20-24 |
| 10/23 | Browns | | | | | IN. | JURED RES | ERVE | | | | | W | 23-20 |
| 10/27 | at Buccaneers | | | | | IN. | JURED RES | ERVE | | | | | W | 27-22 |
| 11/07 | at Saints | | | | | IN. | JURED RES | ERVE | | | | | W | 27-13 |
| 11/20 | Panthers | | | | | 40 | I INACTIVE | LIST | | | | | W | 13-3 |
| 11/27 | at Jaguars | | | | | 10 | I INACTIVE | LIST | | | | | L | 27-28 |
| 12/04 | Broncos | | | | | 40 | I INACTIVE | LIST | | | | | W | 10-9 |
| 12/11 | at Steelers | | | | | 10 | I INACTIVE | LIST | | | | | W | 16-14 |
| 12/17 | at Browns | | | | | | INACTIVE | : | | | | | L | 3-13 |
| 12/24 | Falcons | | | | | | INACTIVE | : | | | | | W | 17-9 |
| 01/01 | Steelers | Р | 0 | 0 | 0.0 | 0 | 0 | 0 | 0 | 0.0 | 0 | 0 | L | 13-16 |
| 01/08 | at Bengals | Р | 4 | 49 | 12.3 | 15 | 0 | 0 | 0 | 0.0 | 0 | 0 | L | 16-27 |
| 2022 TC | TALS | 2-0 | 4 | 49 | 12.3 | 15 | 0 | 0 | 0 | 0.0 | 0 | 0 | 10-7 | |

CHARLIE KOLAR'S 2022 GXG POSTSEASON STATISTICS (RAVENS)

| | | | | REC | EIVING | | | | RU: | SHING | | | | |
|---------|------------|-----|-----|------|--------|----|---------|-----|------|-------|----|----|-----|-------|
| DATE | OPPONENT | P/S | NO. | YDS. | AVG. | LG | TD | NO. | YDS. | AVG. | LG | TD | W/L | SCORE |
| 01/15 | at Bengals | | | | | | INACTIV | /E | | | | | L | 17-24 |
| 2022 TO | DTALS | 0-0 | 0 | 0 | 0.0 | 0 | 0 | 0 | 0 | 0.0 | 0 | 0 | 0-1 | |

 Isaiah Likely was selected by the Ravens in the fourth round (139th overall) of the 2022 NFL Draft...Was the fifth of six Ravens' picks (T Daniel Faalele, 110th; CB Jalyn Armour-Davis, 119th; TE Charlie Kolar, 128th; P Jordan Stout, 130th and CB Damarion Williams, 141st) in the round

— CAREER HIGHLIGHTS —

- Appeared in 16 games (two starts), registering 36 receptions for 373 yards and 3 TDs as a rookie in 2022...His 3 TD grabs tied Chigoziem Okonkwo and Jelani Woods for the most among NFL rookie TEs...Produced the most receptions (36), most TD receptions (3 tied w/ Mark Andrews) and secondmost receiving yards (373) by a rookie TE in Ravens history...Also notched the most receptions (8) and receiving yards (103) in a single game by a rookie TE in franchise history at Cin. (1/8/23)
- Produced a career-high 8 catches and 103 receiving yards at Cin. (1/8/23), with both figures also marking franchise singlegame highs by a rookie TE
- Registered a 7-yard TD reception with :07 remaining in the first half, putting Baltimore ahead, 10-3, vs. Pit. (1/1/23)...Became the second rookie TE (Crockett Gillmore 11/2/14) in Ravens history to record a TD reception in the storied Ravens-Steelers rivalry
- Became the first rookie TE in Ravens history to post a TD grab in back-to-back games when he capped an 11-play, 76yard drive with a 24-yard TD reception in the 27-13 win at NO (11/7/22)
- Tallied then-career highs in receptions (6) and receiving yards (77), while recording his first-career TD (10-yard pass from QB Lamar Jackson), in the 27-22 win at TB (10/27/22)...His third quarter score in the back of the end zone gave Baltimore its first lead of the game one on which it never relinquished

— PERSONAL—

- Started playing football at age 4 and then picked up basketball in the fourth grade
- Joined close friend and high school teammate S Lewis Cine (Georgia) – who was selected 32nd overall by the Minnesota Vikings in the 2022 NFL Draft – as members of the 2017 Everett (MA) HS state championship team to become NFL draft picks
- Graduated with a degree in recreation and sport management from Coastal Carolina

2022: (BALTIMORE RAVENS – 16/2, 1/0)

- Appeared in 16 games (two starts), registering 36 receptions for 373 yards and 3 TDs...His 3 TD grabs tied Chigoziem Okonkwo and Jelani Woods for the most among NFL rookie TEs...Produced the most receptions (36), most TD receptions (3 tied w/ Mark Andrews) and second-most receiving yards (373) by a rookie TE in Ravens history...Also notched the most receptions (8) and receiving yards (103) in a single game by a rookie TE in franchise history at Cin. (1/8/23)
- Produced a career-high 8 catches and 103 receiving yards at Cin. (1/8/23), with both figures also marking franchise singlegame highs by a rookie TE
- Registered a 7-yard TD reception with :07 remaining in the first half, putting Baltimore ahead, 10-3, vs. Pit. (1/1/23)...Became the second rookie TE (Crockett Gillmore 11/2/14) in Ravens history to record a TD reception in the storied Ravens-Steelers rivalry
- Became the first rookie TE in Ravens history to post a TD grab in back-to-back games when he capped an 11-play, 76yard drive with a 24-yard TD reception in the 27-13 win at NO (11/7)
- Tallied then-career highs in receptions (6) and receiving yards (77), while recording his first-career TD (10-yard pass from QB Lamar Jackson), in the 27-22 win at TB (10/27)...His third quarter score in the back of the end zone gave Baltimore its first lead of the game one on which it never relinquished
- Posted 4 receptions for 43 yards vs. Mia. (9/18)...Hauled in his first-career catch for a 34-yard gain that later set up WR Demarcus Robinson's 12-yard TD grab to increase Baltimore's lead just before halftime

— COLLEGE —

- Was a three-year starter at Coastal Carolina (2019-21), splitting his snaps between slot/outside and inline TE...In 48 career games (27 starts), registered 133 catches for 2,050 vards (15.4 avg) and 27 TDs
- Started all 13 games as a senior in 2021, finishing No. 2 among FBS TEs in receiving yards (912) and TDs (12) on 59 catches, en route to earning second-team All-American and first-team All-Sun Belt Conference honors...Was also a semifinalist for the John Mackey Award, given annually to college football's most outstanding TE
- Saw action in 11 games (eight starts) in 2020, posting 30 receptions for 601 yards (20.0 ypc) and 5 TDs, en route to first-team All-Sun Belt honors...Led all FBS TEs with a 20.0 yards-per-catch average
- Appeared in 12 games (six starts) as a sophomore in 2019, tallying 32 receptions for 431 yards and 5 TDs, en route to earning third-team All-Sun Belt honors

80 ISAIAH LIKELY

- Saw action in all 12 games during his freshman year (2018), recording 12 catches for 106 yards and tying for the team lead with 5 TDs
- His college honors include: second-team All-American by the FWAA (2021); first-team All-Sun Belt Conference (2020-21); John Mackey Award (nation's top TE) semifinalist (2021); honorable mention All-American by *Phil Steele* (2021); Sun Belt Conference Offensive Player of the Week (Week 6); third-team All-Sun Belt Conference (2019); Sun Belt Conference Academic Honor Roll (2018-19)

- HIGH SCHOOL -

- Graduated from Everett (MA) HS, where as a senior in 2017, he earned All-State honors at WR (10 TDs), leading the team to a 12-0 record and the 2017 Division I State Championship
- Became a starting WR as a junior at Malden (MA) HS, posting 59 catches for 917 yards and 11 TDs, leading the team to the Division I State Championship
- Originally attended Malden (MA) HS, where he played RB as a freshman and safety as a sophomore
- Also lettered in basketball



— LIKELY'S COMMUNITY IMPACT —

- Visited the Boys and Girls Club to interact with students and pass out holiday gifts (2022)
- Joined teammates to distribute Thanksgiving turkeys and sides to community members in Baltimore (2022)
- Joined teammates and Ravens President, Sashi Brown for the ribbon cutting ceremony of the new Ravens-themed playground in Northwest Regional Park (2022)
- Participated in the Baltimore Ravens' annual organization-wide volunteer day to establish new educational spaces at Baltimore
 City's Franklin Square Elementary/Middle School (2022)...Fully funded by the Ravens Foundation, Inc., the \$200,000
 investment projectfeatured multiple renovations with the goal to provide inspiring and engaging learning spaces in Baltimore
 City...The event was coordinated in partnership with Heart of America, a national nonprofit focused on educational equity
 through space transformation and resource distribution

| | | | ISAIAH L | IKELY'S N | FL REGULA | R SEASON | RUSHING | RECEIVIN | IG STATIS | TICS | | | |
|--------|--------|----|----------|------------|-----------|-----------|-----------|----------|-----------|------|-------|----|----|
| | | | | | REC | EIVING | | | | RU | SHING | | |
| DATE | TEAM | GP | GS | NO. | YDS. | AVG. | LG | TD | NO. | YDS. | AVG. | LG | TD |
| 2022 | Ravens | 16 | 2 | 36 | 373 | 10.4 | 34 | 3 | 0 | 0 | 0.0 | 0 | 0 |
| NFL TO | TALS | 16 | 2 | 36 | 373 | 10.4 | 34 | 3 | 0 | 0 | 0.0 | 0 | 0 |
| | | | ISAIAI | I LIKELY'S | | SEASON RU | ISHING/RI | CEIVING | STATISTIC | | | | |
| | | | | | REC | EIVING | | | | RU | SHING | | |
| DATE | TEAM | GP | GS | NO. | YDS. | AVG. | LG | TD | NO. | YDS. | AVG. | LG | TD |
| 2022 | Ravens | 1 | 0 | 0 | 0 | 0.0 | 0 | 0 | 0 | 0 | 0.0 | 0 | 0 |

ISAIAH LIKELY'S SINGLE-GAME HIGHS: RECEIVING

0.0

0

Receptions Receiving Yards Receiving Average Longest Receptions

NFL TOTALS

8 at Cincinnati Bengals, Jan 08, 2023 103 at Cincinnati Bengals, Jan 08, 2023 12.9 at Cincinnati Bengals, Jan 08, 2023 34 vs. Miami Dolphins, Sep 18, 2022 **Receiving TDs**

0

All-Purpose Yards Most TDs 1 vs. Pittsburgh Steelers, Jan 01, 2023

0.0

0

0

...2 more at 1. 103 at Cincinnati Bengals, Jan 08, 2023 1 vs. Pittsburgh Steelers, Jan 01, 2023

...2 more at 1.

ISAIAH LIKELY'S 100-YARD RECEIVING GAMES [1]: REGULAR SEASON

| DATE | TEAM | NO. | YDS. | AVG. | LG | TD |
|----------|------------|-----|------|------|----|----|
| 01/08/23 | at Bengals | 8 | 103 | 12.9 | 28 | 0 |

80 ISAIAH LIKELY

ISAIAH LIKELY'S 2022 GXG REGULAR-SEASON STATISTICS (RAVENS)

| | | | | REC | EIVING | | | | RU: | SHING | | | | |
|---------|---------------|------|-----|------|--------|-----|----------|-------|------|-------|----|----|------|-------|
| DATE | OPPONENT | P/S | NO. | YDS. | AVG. | LG | TD | NO. | YDS. | AVG. | LG | TD | W/L | SCORE |
| 09/11 | at Jets | Р | 0 | 0 | 0.0 | 0 | 0 | 0 | 0 | 0.0 | 0 | 0 | W | 24-9 |
| 09/18 | Dolphins | Р | 4 | 43 | 10.8 | 34 | 0 | 0 | 0 | 0.0 | 0 | 0 | L | 38-42 |
| 09/25 | at Patriots | Р | 1 | 8 | 8.0 | 8 | 0 | 0 | 0 | 0.0 | 0 | 0 | W | 37-26 |
| 10/02 | Bills | Р | 0 | 0 | 0.0 | 0 | 0 | 0 | 0 | 0.0 | 0 | 0 | L | 20-23 |
| 10/09 | Bengals | Р | 2 | 7 | 3.5 | 5 | 0 | 0 | 0 | 0.0 | 0 | 0 | W | 19-17 |
| 10/16 | at Giants | Р | 2 | 30 | 15.0 | 19 | 0 | 0 | 0 | 0.0 | 0 | 0 | L | 20-24 |
| 10/23 | Browns | Р | 1 | 16 | 16.0 | 16 | 0 | 0 | 0 | 0.0 | 0 | 0 | W | 23-20 |
| 10/27 | at Buccaneers | Р | 6 | 77 | 12.8 | 17 | 1 | 0 | 0 | 0.0 | 0 | 0 | W | 27-22 |
| 11/07 | at Saints | S | 1 | 24 | 24.0 | 24t | 1 | 0 | 0 | 0.0 | 0 | 0 | W | 27-13 |
| 11/20 | Panthers | Р | 1 | 1 | 1.0 | 1 | 0 | 0 | 0 | 0.0 | 0 | 0 | W | 13-3 |
| 11/27 | at Jaguars | | | | | 10 | INACTIVE | ELIST | | | | | L | 27-28 |
| 12/04 | Broncos | Р | 4 | 30 | 7.5 | 12 | 0 | 0 | 0 | 0.0 | 0 | 0 | W | 10-9 |
| 12/11 | at Steelers | Р | 0 | 0 | 0.0 | 0 | 0 | 0 | 0 | 0.0 | 0 | 0 | W | 16-14 |
| 12/17 | at Browns | Р | 2 | 18 | 9.0 | 9 | 0 | 0 | 0 | 0.0 | 0 | 0 | L | 3-13 |
| 12/24 | Falcons | Р | 1 | 4 | 4.0 | 4 | 0 | 0 | 0 | 0.0 | 0 | 0 | W | 17-9 |
| 01/01 | Steelers | Р | 3 | 12 | 4.0 | 11 | 1 | 0 | 0 | 0.0 | 0 | 0 | L | 13-16 |
| 01/08 | at Bengals | S | 8 | 103 | 12.9 | 28 | 0 | 0 | 0 | 0.0 | 0 | 0 | L | 16-27 |
| 2022 TC | TALS | 16-2 | 36 | 373 | 10.4 | 34 | 3 | 0 | 0 | 0.0 | 0 | 0 | 10-7 | |

ISAIAH LIKELY'S 2022 GXG POSTSEASON STATISTICS [RAVENS]

| | | | REC | EIVING | | | | RU: | SHING | | | | |
|------------------|-----|-----|------|--------|----|----|-----|------|-------|----|----|-----|-------|
| DATE OPPONENT | P/S | NO. | YDS. | AVG. | LG | TD | NO. | YDS. | AVG. | LG | TD | W/L | SCORE |
| 01/15 at Bengals | Р | 0 | 0 | 0.0 | 0 | 0 | 0 | 0 | 0.0 | 0 | 0 | L | 17-24 |
| 2022 TOTALS | 1-0 | 0 | 0 | 0.0 | 0 | 0 | 0 | 0 | 0.0 | 0 | 0 | 0-1 | |



 Tyler Linderbaum was selected by the Ravens in the first round (25th overall) of the 2022 NFL Draft...Was the second of two Ravens' picks (S Kyle Hamilton, 14th) in the round

— HONORS —

PFWA All-Rookie Team (2022)

— CAREER HIGHLIGHTS —

 Started at center in all 17 games in 2022, helping block for the NFL's No. 2 rush offense (160.0 ypg), which produced the league's most rushes (88) of 10+ yards and most games (12) with 150+ rushing yards...Became the fourth rookie 0lineman (Jonathan Ogden – 1996; Michael Oher – 2009 & Kelechi Osemele – 2012) in Ravens history to start every game

— PERSONAL —

- In 2021, used money earned from NIL to donate \$30,000 to the University of Iowa Stead Family Children's Hospital
- A gifted athlete, Linderbaum was named the lowa High School Male Athlete of the Year as a junior...Excelled in football, wrestling, baseball and track & field (shot put and discuss) for his high school track team
- Was an excellent high school wrestler...As a senior, ranked third in the state with a 35-3 record...As a junior, ranked fifth in the state with a 53-10 record and memorably defeated Tampa Bay Buccaneers T Tristan Wirfs in a championship match
- Older brother, Logan, wrestled for four years at Minnesota State
- A native of Solon, IA, he grew up just 15 minutes from the University of Iowa campus
- Graduated from lowa with a degree in enterprise leadership

2022: (BALTIMORE RAVENS – 17/17, 1/1)

- Started at center in all 17 games, helping block for the NFL's No. 2 rush offense (160.2 ypg), which produced the league's most rushes (88) of 10+ yards and most games (12) with 150+ rushing yards...Became the fourth rookie 0-lineman (Jonathan Ogden 1996; Michael Oher 2009 & Kelechi Osemele 2012) in Rayens history to start every game
- Started at center in the 17-9 victory vs. Atl. (12/24), helping block for a rushing attack that posted 184 yards on 34 attempts (5.4 avg.)...Also helped sustain a clean pocket and protect QB Tyler Huntley, who was kept upright all game (no sacks or QBHs allowed)
- Blocked for an offense that eclipsed 150 rushing yards (188) for the eighth-consecutive game and finished 9-of-15 (60%) on third down in the 27-13 win at NO (11/7)

- Helped block for a Ravens rushing attack that gained 211 yards on 24 carries, averaging a single-game franchise-record 8.8 yards per attempt, at NYG (10/16)
- Started at center, blocking on an O-line that helped Baltimore rush for a season-high 188 yards and 1 TD on 26 carries (7.2 avg.) in the 37-26 win at NE (9/25)...Protected QB Lamar Jackson, who produced the second game in NFL history (also QB Randall Cunningham in 1990) with 4 passing TDs, 100 rushing yards and 1 rushing TD
- Started at center, helping QB Lamar Jackson produce 318 passing yards and 119 rushing yards vs. Mia. (9/18)...Jackson threw 3 TDs and ran for another (79 yards), and he set the NFL record for most career 100-yard rushing games (11) by a quarterback
- Made his NFL debut, starting at center in the 24-9 victory at NYJ (9/11)...Helped protect QB Lamar Jackson, who threw for 213 yards and 3 TDs

— COLLEGE —

- Played in 37 career games (35 starts) at lowa, where in 2021 he was named the Rimington Trophy winner, awarded to the best center in college football
- Was a unanimous All-American as a senior (2021) and twice earned first-team All-Big Ten honors (2020-21) and academic All-Big Ten recognition (2020-21)
- Began his collegiate career as a defensive tackle at lowa before shifting to the offensive line following his true freshman season (2018)
- His college honors include: Rimington Trophy (best collegiate center) winner (2021); unanimous All-American (2021); first-team All-American by AP, FWAA, Walter Camp, The Sporting News, AFCA and Phil Steele (2021); first-team All-Big Ten (2020-21); Roy Carver Most Valuable Player, Offense (2020-21); team Captain (2020-21); Academic All-Big Ten (2020-21); first-team All-American by Pro Football Focus and The Athletic (2020); second-team All-American by AP, FWAA, Walter Camp and Phil Steele (2020); honorable mention All-Big Ten (2019)

— HIGH SCHOOL —

- Prepped at Solon (IA) HS, where he was a three-year letterman on the football team, playing along both the offensive and defensive lines
- As a senior captain, was named a U.S. Army All-American and earned first-team All-State as a center...On defense, finished with 37 tackles, 3 TFL and 2 sacks to earn District defensive MVP honors
- Named District MVP as a junior with 44 tackles, 7 TFL and 3 sacks, en route to earning first-team All-State honors as a center

64 TYLER LINDERBAUM

- Earned first-team All-District honors as a sophomore with 27.5 tackles, 6 TFL and 4 sacks
- Also earned four letters in baseball and had a .346 batting average as a junior
- Earned three letters in wrestling and posted a 53-10 record with 41 pins as a junior, finishing fifth in the state tournament in the 285-pound heavyweight division
- Earned three letters in track and placed second in the shot put (59'1) and third in the discus (166'1.75) at the 2018 Class 3A state meet...Also lettered in basketball and golf as a freshman

— LINDERBAUM'S COMMUNITY IMPACT —

- Participated in the Baltimore Ravens' annual organization-wide volunteer day to build a state-of-the-art playground and provide significant upgrades at Morrell Park Elementary/Middle School and Recreation Center in Baltimore City (2023)...The construction and renovation project marks a \$200,000 community investment fully funded by the Ravens Foundation, Inc., in partnership with KABOOM!, Heart of America, Baltimore City Public Schools and Baltimore City Recreation and Park
- Joined teammates to host a holiday party at St. Vincents Villa, interacting with and serving food to students (2022)
- Participated in Ravens annual Holiday Helpers event at Target to shop for holiday gifts with Baltimore youth in need (2022)
- Distributed coats and cold-weather gear to individuals at the Helping Up Mission addiction and homeless shelter (2022)
- Joined teammates to distribute Thanksgiving turkeys and sides to community members in Baltimore (2022)
- Participated in My Cause My Cleats to benefit The Big O Foundation and raise awareness for youth and teen mental health challenges (2022)
- Joined teammates and Ravens President, Sashi Brown for the ribbon cutting ceremony of the new Ravens-themed playground in Northwest Regional Park (2022)
- Participated in the organization-wide day of service, Caw to Action a celebration of the NFL's Huddle for 100 initiative (2022)
- Participated in the Baltimore Ravens' annual organization-wide volunteer day to establish new educational spaces at Baltimore
 City's Franklin Square Elementary/Middle School (2022)...Fully funded by the Ravens Foundation, Inc., the \$200,000
 investment project featured multiple renovations with the goal to provide inspiring and engaging learning spaces in Baltimore
 City...The event was coordinated in partnership with Heart of America, a national nonprofit focused on educational equity
 through space transformation and resource distribution

| | | | | TYLER LINDERBAUM'S NFL REGULAR SEASON STATISTICS |
|--------|--------|----|----|--|
| | | | | |
| DATE | TEAM | GP | GS | |
| 2022 | Ravens | 17 | 17 | |
| NFL TO | TALS | 17 | 17 | |
| | | | | |
| | | | | TYLER LINDERBAUM'S NFL POSTSEASON STATISTICS |
| DATE | TEAM | GP | GS | |
| 2022 | Ravens | 1 | 1 | |
| NFL TO | TALS | 1 | 1 | |

64 TYLER LINDERBAUM

TYLER LINDERBAUM'S 2022 GXG REGULAR-SEASON STATISTICS [RAVENS]

| PPONENT | P/S | W/L | SC |
|---------------|-------|------|----|
| Jets | S | W | |
| phins | S | L | ; |
| Patriots | S | W | |
| Bills | S | L | |
| Bengals | S | W | |
| at Giants | S | L | |
| Browns | S | W | |
| at Buccaneers | S | W | |
| at Saints | S | W | |
| Panthers | S | W | |
| at Jaguars | S | L | |
| Broncos | S | W | |
| at Steelers | S | W | |
| at Browns | S | L | |
| Falcons | S | W | |
| Steelers | S | L | |
| at Bengals | S | L | |
| TOTALS | 17-17 | 10-7 | |

TYLER LINDERBAUM'S 2022 GXG POSTSEASON STATISTICS (RAVENS)

| OPPONENT | P/S | W/L | |
|------------|-----|-----|---|
| at Bengals | S | L | 1 |
| 22 TOTALS | 1-1 | 0-1 | |



 Justin Madubuike was selected by the Ravens in the third round (71st overall) of the 2020 NFL Draft...Was the first of four Ravens' picks (WR Devin Duvernay, LB Malik Harrison and G Tyre Phillips) in the round

— CAREER HIGHLIGHTS —

- Started 16 of 17 games in 2022, recording career-highs in tackles (42), TFL (8), sacks (5.5) QBHs (9) and PD (3)...Helped Baltimore's defense rank in the Top 5 in four categories: No. 3 in points allowed per game (18.5), No. 3 in defensive red zone TD% (46.4), No. 3 in rushing yards per game (92.1) and No. 4 in third-down efficiency (34.9%)
- Notched his first-career sack in the 27-13 win vs. NYG (12/27/20)
- Made his NFL debut and tallied 1 QBH in the 27-3 win vs. Cin. (10/11/20)

- PERSONAL -

- In high school, participated in the PALS (Peer Assistance & Leadership) program that mentors children in the community
- His parents, Maureen and Festus Madubuike, are immigrants from Nigeria...Festus runs a home healthcare company called "Lucent Home Health"
- Last name Madubuike means: "My family is my strength"
- Modeled his game after Hall of Fame DE and fellow Texas native, John Randle, when he first started playing football
- Weighed 10 pounds at birth
- Last name is pronounced: mad-uh-BEE-kay

2022: (BALTIMORE RAVENS – 17/16, 1/1)

- Started 16 of 17 games, recording career-highs in tackles (42), TFL (8), sacks (5.5) QBHs (9) and PD (3)...Helped Baltimore's defense rank in the Top 5 in four categories: No. 3 in points allowed per game (18.5), No. 3 in defensive red zone TD% (46.4), No. 3 in rushing yards per game (92.1) and No. 4 in third-down efficiency (34.9%)
- Recorded a career-high 7 tackles (5 solo),1 sack and 1 TFL in the 17-9 win vs. Atl. (12/24)...Baltimore's defense held Atlanta to 5-of-14 (35.7%) on third down and 1-of-4 (25%) on fourth down, while allowing zero touchdowns on four red zone trips
- Posted 1 sack (-4 yards) in the 27-22 win at TB (10/27)...
 Baltimore's defense limited Tampa Bay to 4-of-13 (30.8%) on third down

- Recorded 5 tackles (3 solo) and 1 sack at NYG (10/16)...
 Baltimore's defense limited the Giants who entered the
 contest No. 2 in rushing yards per game (179.0) to 83 yards
 on the ground, while permitting a season-low 3.8 yards per
 play
- Tallied 1 TFL and a career-high 2 PD vs. Buf. (10/2)...
 Baltimore's defense limited the Bills who entered the contest No. 3 in scoring (30.3 ppg) and No. 1 on third down (61.0%) to 23 points and 4-of-11 (36.4%) on third-down conversion opportunities
- Tallied 1 sack to force a key fourth down and stall a third-quarter drive, while adding 2 TFL, 3 tackles and 1 QBH, in the 37-26 win at NE (9/25)...Baltimore's defense forced 4 turnovers (3 in the fourth quarter) for the first time since 2017 (12/17 at Cle.) and limited New England to 2-of-9 (22.2%) on third down
- Matched a career high with 5 tackles, including 1 TFL and a half-sack, in the 24-9 season-opening win at NYJ (9/11)...Baltimore's defense limited New York to 2-of-14 (14.3%) on third down

2021: (BALTIMORE RAVENS – 15/11)

- Played in 15 games (11 starts), totaling career highs in tackles (36), TFL (7), sacks (2), QBHs (5) and PD (2)...Helped Baltimore rank No. 1 in run defense (84.5 ypg)
- Posted 3 tackles vs. Pit. (1/9/22), as Baltimore limited the Steelers to 79 rushing yards
- Registered 3 tackles, 1 sack, 1 TFL and 1 QBH vs. GB (12/19)
- Recorded 4 tackles and 1 TFL vs. Cle. (12/12), as Baltimore's defense held the Browns to 0 points and just 95 yards in the second half
- Recorded 3 tackles, 1 TFL and 1 PD in the 16-10 win vs. Cle. (11/28), as Baltimore limited the Browns to a season-low 40 rushing yards
- Posted 3 tackles and 1 QBH in the 34-31 OT win vs. Min. (11/7)...In the second half/OT, Baltimore held the Vikings to 114 total yards and 1-of-6 (16.7%) on third down
- Registered 2 tackles in the 34-6 win vs. LAC, as Baltimore's defense posted a second-half shutout and limited the Chargers to a season-low 208 total yards (including 26 rushing) and 6 points
- Notched 2 tackles, 1 sack, 1 TFL and 2 QBH in the 23-7 win at Den. (10/3), as Baltimore's defense pitched a second-half shutout and limited the Broncos to a season-low 256 total yards

92 JUSTIN MADUBUIKE

2020: (BALTIMORE RAVENS - 10/3, 2/0)

- Totaled 19 tackles (11 solo), 1 sack, 2 TFL and 2 QBHs in 10 games (three starts) as a rookie, helping Baltimore's defense rank No. 2 in both points allowed (18.9) and third-down efficiency (34.0%)
- Made his postseason debut, registering 2 solo tackles and 1 PD in the 20-13 Wild Card Playoff win at Ten. (1/10/21)...Baltimore limited Tennessee to 4-of-12 (33%) on third down and held Derrick Henry to 40 rushing yards on 18 carries (2.2 ypc)
- Notched his first-career sack in the 27-13 win vs. NYG (12/27)...Also helped limit the Giants to 1-of-10 (10%) on third down, matching the Ravens' eighth-best defensive third-down percentage in single-game franchise history
- Totaled 3 tackles (2 solo) and 1 TFL in a standout performance for Baltimore's run defense in the 40-14 win vs. Jax. (12/20)...Helped limit Jacksonville's rushing attack to 62 yards on 22 carries (2.8 avg)
- Notched a career-high 5 tackles (3 solo) in the 24-10 win at Ind. (11/8)...Baltimore's defense pitched a second-half shutout to help secure the team's 10th-consecutive road victory
- Made his NFL debut and tallied 1 QBH in the 27-3 win vs. Cin. (10/11)

— COLLEGE —

- Totaled 105 tackles (43 solo), 11 sacks (-67 yards), 5 PD, 5
 FFs and 1 INT in 38 games (22 starts) with the Aggies
- Earned second-team All-SEC honors as a junior in 2019 after leading the team in TFL (11.5), sacks (5.5) and QB hurries (7)
- Earned Associated Press second-team All-SEC (2019) honor and was a two-time Texas A&M Defensive MVP (2018, 2019)

— HIGH SCHOOL —

- Prepped at McKinney (TX) North HS, where he earned All-District and All-State honors as a senior
- Was rated as a five-star prospect by *Scout.com*
- As a junior, tallied 75 tackles, 35 TFL, 16.5 sacks and 4 FFs
- Also lettered in track and basketball



- MADUBUIKE'S COMMUNITY IMPACT -

- Joined Jameel McClain's 53 Families Thanksgiving event to serve a warm meal to families in need during the holiday (2022)
- Participated in My Cause My Cleats to benefit Autism Speaks and raise awareness for Autism advocacy and support (2022)
- Attended the Ravens High School Football Showdown at City Polytechnic High School to interact and give encouragement to both male and female student athletes (2022)
- Joined teammates to sign autographs and play games during the Ravens' A Purple Evening, the team's annual event dedicated to female fans (2022)
- Participated in the Baltimore Ravens' annual organization-wide volunteer day to establish new educational spaces at Baltimore
 City's Franklin Square Elementary/Middle School (2022)...Fully funded by the Ravens Foundation, Inc., the \$200,000
 investment project featured multiple renovations with the goal to provide inspiring and engaging learning spaces in Baltimore
 City...The event was coordinated in partnership with Heart of America, a national nonprofit focused on educational equity
 through space transformation and resource distribution
- Joined teammates to converse and take photos with fans during the Ravens' NFL Draft Party (2022)

| | | | JUS | TIN | MAL | IUBL | IIKE' | S NFL | . REG | ULAR | SEA! | SON I | DEFE | NSIV | /E S | TAT | ISTIL | :5 | | | | | | | | | |
|--------|--------|----|-----|-----|-----|------|-------|-------|-------|------|------|-------|-------|------|------|-----|-------|-----|------|-----|----|---|----|----|----|-----|---|
| | | | | | | | TA | CKLES | ; | | | II | NTERC | EPTI | ONS | | | FUM | BLES | | | | ST | | | MIS | С |
| DATE | TEAM | GP | GS | TK | S | Α | TFL | YDS | SK | YDS | QBH | NO | YDS | LG | TD | PD | FF | FR | TD | YDS | TK | S | Α | FF | FR | S | Α |
| 2020 | Ravens | 10 | 3 | 19 | 11 | 8 | 2 | 7 | 1.0 | 7.0 | 2 | 0 | 0 | 0 | 0 | 0 | 0 | 0 | 0 | 0 | 0 | 0 | 0 | 0 | 0 | 0 | 0 |
| 2021 | Ravens | 15 | 11 | 36 | 23 | 13 | 7 | 24 | 2.0 | 15.0 | 5 | 0 | 0 | 0 | 0 | 2 | 0 | 0 | 0 | 0 | 0 | 0 | 0 | 0 | 0 | 0 | 0 |
| 2022 | Ravens | 17 | 16 | 42 | 25 | 17 | 8 | 28 | 5.5 | 20.5 | 9 | 0 | 0 | 0 | 0 | 3 | 0 | 0 | 0 | 0 | 0 | 0 | 0 | 0 | 0 | 0 | 0 |
| NFL TO | | | | | | 38 | 17 | 59 | 8.5 | 42.5 | 16 | 0 | 0 | 0 | 0 | 5 | 0 | 0 | 0 | 0 | 0 | 0 | 0 | 0 | 0 | 0 | 0 |

| | | | J | USTI | N N | MAL | JUBU | KE'S | NFL | POST | SEAS | ON C | IEFEN | SIVE | STA | ATIS | TICS | ; | | | | | | | | | |
|--------|--------|----|----|------|-----|-----|------|--------|-----|------|------|------|-------|------|-----|------|------|-----|------|-----|----|---|----|----|----|-----|---|
| | | | | | | | T/ | ACKLES | S | | | ı | NTERC | EPTI | ONS | | | FUM | BLES | | | | ST | | | MIS | С |
| DATE | TEAM | GP | GS | TK | S | Α | TFL | YDS | SK | YDS | QBH | NO | YDS | LG | TD | PD | FF | FR | TD | YDS | TK | S | A | FF | FR | S | Α |
| 2020 | Ravens | 2 | 0 | 3 | 2 | 1 | 0 | 0 | 0.0 | 0.0 | 0 | 0 | 0 | 0 | 0 | 1 | 0 | 0 | 0 | 0 | 0 | 0 | 0 | 0 | 0 | 0 | 0 |
| 2022 | Ravens | 1 | 1 | 2 | 0 | 2 | 0 | 0 | 0.0 | 0.0 | 0 | 0 | 0 | 0 | 0 | 0 | 0 | 0 | 0 | 0 | 0 | 0 | 0 | 0 | 0 | 0 | 0 |
| NFL TO | TALS | 3 | 1 | 5 | 2 | 3 | 0 | 0 | 0.0 | 0.0 | 0 | 0 | 0 | 0 | 0 | 1 | 0 | 0 | 0 | 0 | 0 | 0 | 0 | 0 | 0 | 0 | 0 |

92 JUSTIN MADUBUIKE

JUSTIN MADUBUIKE'S SINGLE-GAME HIGHS: DEFENSIVE

Total Tackles7 vs. Atlanta Falcons, Dec 24, 2022Passes Defensed2 vs. Buffalo Bills, Oct 02, 2022Solo Tackles5 vs. Atlanta Falcons, Dec 24, 2022Tackles For Loss2 at New England Patriots, Sep 25, 2022

Sacks 1.0 vs. Atlanta Falcons, Dec 24, 2022

...6 more at 1.0.

JUSTIN MADUBUIKE'S SINGLE-GAME HIGHS - POSTSEASON: DEFENSIVE

Total Tackles 2 at Cincinnati Bengals, Jan 15, 2023 Passes Defensed 1 at Tennessee Titans, Jan 10, 2021

...1 more at 2.

Solo Tackles 2 at Tennessee Titans, Jan 10, 2021

JUSTIN MADUBUIKE'S 2022 GXG REGULAR-SEASON STATISTICS (RAVENS)

| | | | | TACKLES | | | | | | INTERCEPTIONS FUMBLES | | | | | | ST MIS | | | C | | | | | | | | | |
|---------|---------------|-------|----|---------|----|-----|------|-----|-----|-----------------------|----|-----|----|----|----|--------|----|----|-----|----|---|---|----|----|---|---|------|-------|
| DATE | OPPONENT | P/S | TK | S | Α | SK | YDS | TFL | YDS | QBH | NO | YDS | LG | TD | PD | FF | FR | TD | YDS | TK | S | Α | FF | FR | S | A | W/L | SCORE |
| 09/11 | at Jets | S | 5 | 2 | 3 | 0.5 | 2.5 | 1 | 2 | 1 | 0 | 0 | 0 | 0 | 0 | 0 | 0 | 0 | 0 | 0 | 0 | 0 | 0 | 0 | 0 | 0 | W | 24-9 |
| 09/18 | Dolphins | S | 2 | 1 | 1 | 0.0 | 0.0 | 0 | 0 | 1 | 0 | 0 | 0 | 0 | 0 | 0 | 0 | 0 | 0 | 0 | 0 | 0 | 0 | 0 | 0 | 0 | L | 38-42 |
| 09/25 | at Patriots | S | 3 | 2 | 1 | 1.0 | 5.0 | 2 | 8 | 1 | 0 | 0 | 0 | 0 | 0 | 0 | 0 | 0 | 0 | 0 | 0 | 0 | 0 | 0 | 0 | 0 | W | 37-26 |
| 10/02 | Bills | Р | 3 | 1 | 2 | 0.0 | 0.0 | 1 | 4 | 0 | 0 | 0 | 0 | 0 | 2 | 0 | 0 | 0 | 0 | 0 | 0 | 0 | 0 | 0 | 0 | 0 | L | 20-23 |
| 10/09 | Bengals | S | 0 | 0 | 0 | 0.0 | 0.0 | 0 | 0 | 0 | 0 | 0 | 0 | 0 | 0 | 0 | 0 | 0 | 0 | 0 | 0 | 0 | 0 | 0 | 0 | 0 | W | 19-17 |
| 10/16 | at Giants | S | 5 | 3 | 2 | 1.0 | 1.0 | 1 | 1 | 1 | 0 | 0 | 0 | 0 | 0 | 0 | 0 | 0 | 0 | 0 | 0 | 0 | 0 | 0 | 0 | 0 | L | 20-24 |
| 10/23 | Browns | S | 1 | 0 | 1 | 0.0 | 0.0 | 0 | 0 | 0 | 0 | 0 | 0 | 0 | 0 | 0 | 0 | 0 | 0 | 0 | 0 | 0 | 0 | 0 | 0 | 0 | W | 23-20 |
| 10/27 | at Buccaneers | S | 3 | 1 | 2 | 1.0 | 4.0 | 1 | 4 | 2 | 0 | 0 | 0 | 0 | 0 | 0 | 0 | 0 | 0 | 0 | 0 | 0 | 0 | 0 | 0 | 0 | W | 27-22 |
| 11/07 | at Saints | S | 1 | 1 | 0 | 0.0 | 0.0 | 0 | 0 | 0 | 0 | 0 | 0 | 0 | 1 | 0 | 0 | 0 | 0 | 0 | 0 | 0 | 0 | 0 | 0 | 0 | W | 27-13 |
| 11/20 | Panthers | S | 0 | 0 | 0 | 0.0 | 0.0 | 0 | 0 | 0 | 0 | 0 | 0 | 0 | 0 | 0 | 0 | 0 | 0 | 0 | 0 | 0 | 0 | 0 | 0 | 0 | W | 13-3 |
| 11/27 | at Jaguars | S | 2 | 1 | 1 | 0.0 | 0.0 | 0 | 0 | 0 | 0 | 0 | 0 | 0 | 0 | 0 | 0 | 0 | 0 | 0 | 0 | 0 | 0 | 0 | 0 | 0 | L | 27-28 |
| 12/04 | Broncos | S | 2 | 2 | 0 | 0.0 | 0.0 | 0 | 0 | 0 | 0 | 0 | 0 | 0 | 0 | 0 | 0 | 0 | 0 | 0 | 0 | 0 | 0 | 0 | 0 | 0 | W | 10-9 |
| 12/11 | at Steelers | S | 1 | 0 | 1 | 0.0 | 0.0 | 0 | 0 | 0 | 0 | 0 | 0 | 0 | 0 | 0 | 0 | 0 | 0 | 0 | 0 | 0 | 0 | 0 | 0 | 0 | W | 16-14 |
| 12/17 | at Browns | S | 1 | 1 | 0 | 0.0 | 0.0 | 0 | 0 | 0 | 0 | 0 | 0 | 0 | 0 | 0 | 0 | 0 | 0 | 0 | 0 | 0 | 0 | 0 | 0 | 0 | L | 3-13 |
| 12/24 | Falcons | S | 7 | 5 | 2 | 1.0 | 0.0 | 1 | 1 | 1 | 0 | 0 | 0 | 0 | 0 | 0 | 0 | 0 | 0 | 0 | 0 | 0 | 0 | 0 | 0 | 0 | W | 17-9 |
| 01/01 | Steelers | S | 3 | 3 | 0 | 1.0 | 8.0 | 1 | 8 | 1 | 0 | 0 | 0 | 0 | 0 | 0 | 0 | 0 | 0 | 0 | 0 | 0 | 0 | 0 | 0 | 0 | L | 13-16 |
| 01/08 | at Bengals | S | 3 | 2 | 1 | 0.0 | 0.0 | 0 | 0 | 1 | 0 | 0 | 0 | 0 | 0 | 0 | 0 | 0 | 0 | 0 | 0 | 0 | 0 | 0 | 0 | 0 | L | 16-27 |
| 2022 TO | TALS | 17-16 | 42 | 25 | 17 | 5.5 | 20.5 | 8 | 28 | 9 | 0 | 0 | 0 | 0 | 3 | 0 | 0 | 0 | 0 | 0 | 0 | 0 | 0 | 0 | 0 | 0 | 10-7 | |

JUSTIN MADUBUIKE'S 2022 GXG POSTSEASON STATISTICS (RAVENS)

| | | | | | | Т | ACKL | ES | | | II | NTERC | EPT | IONS | ; | | FUM | BLES | S | | | ST | | | MIS | ;C | | |
|---------|------------|-----|----|---|---|-----|------|-----|-----|-----|----|-------|-----|------|----|----|-----|------|-----|----|---|----|----|----|-----|----|-----|-------|
| DATE | OPPONENT | P/S | TK | S | Α | SK | YDS | TFL | YDS | QBH | NO | YDS | LG | TD | PD | FF | FR | TD | YDS | TK | S | Α | FF | FR | S | Α | W/L | SCORE |
| 01/15 | at Bengals | S | 2 | 0 | 2 | 0.0 | 0.0 | 0 | 0 | 0 | 0 | 0 | 0 | 0 | 0 | 0 | 0 | 0 | 0 | 0 | 0 | 0 | 0 | 0 | 0 | 0 | L | 17-24 |
| 2022 TO | OTALS | 1-1 | 2 | 0 | 2 | 0.0 | 0.0 | 0 | 0 | 0 | 0 | 0 | 0 | 0 | 0 | 0 | 0 | 0 | 0 | 0 | 0 | 0 | 0 | 0 | 0 | 0 | 0-1 | |



TRANSACTIONS: Ben Mason signed a Reserve/Future contract with Baltimore on 1/17/23...Waived by Baltimore on 8/30/22 and signed to the team's practice squad on 8/31/22...Signed a Future/Reserve contract with the Ravens on 1/21/22...Signed to the Bears' practice squad on 12/7/21...Released by New England on 11/8/21...Signed to the Patriots' practice squad on 9/2/21...Waived by Baltimore on 8/31/21...Originally selected by the Ravens in the fifth round (184th overall) of the 2021 NFL Draft...Was the last of three Ravens' picks (DB Shaun Wade, 160th and OLB Daelin Hayes, 171st) selected in the round.

PRO: 2022 (BALTIMORE – 0/0, 0/0) Spent the entire season on Baltimore's practice squad. **2021 (CHICAGO & NEW ENGLAND – 0/0)** Spent time on the Bears' and Patriots' practice squads after spending training camp with the Ravens.

COLLEGE: Played in 45 games (four starts – one at DT, one at H-back and two at FB) over four seasons (2017-20) at Michigan, carrying the ball 37 times for 87 yards and 9 TDs...Also caught 3 passes for 32 yards and 1 TD during his collegiate career...Became the first Wolverine to score 3 TDs in the first half of a game since Denard Robinson (vs. SDSU, 2011) against Nebraska (2018)...Recorded 14 career tackles (7 solo) for the Michigan defense...Two-time recipient of the team's "Toughest Player of the Year" award (2017, 2019) as voted by his teammates...Graduated with a degree in business administration from Michigan.

HIGH SCHOOL/PERSONAL: Prepped at Newtown (CT) HS, where he played on both sides of the ball...Led the Nighthawks to a 10-1 record and a Class LL playoff appearance his senior year...Ran the ball 80 times for 719 yards and 11 TDs, while tallying 15 catches for 188 yards and 3 TDs as a senior...Also recorded 63 tackles, 32 INTs (one returned for a TD) and 2 FFs...Was a 2016 Walter Camp All-Connecticut selection, 2016 Connecticut Gatorade Player of the Year and 2016 Defensive Player of the Year in Connecticut, as named by *USA Today*...Nicknamed "Bench" in high school after his bench press prowess...Maintained a 3.78 GPA at Newtown High School...His brother, Dan, is a senior tight end at Ithaca College.

— MASON'S COMMUNITY IMPACT —

- Participated in the Baltimore Ravens' annual organization-wide volunteer day to build a state-of-the-art playground and provide significant upgrades at Morrell Park Elementary/Middle School and Recreation Center in Baltimore City (2023)...The construction and renovation project marks a \$200,000 community investment fully funded by the Ravens Foundation, Inc., in partnership with KABOOM!, Heart of America, Baltimore City Public Schools and Baltimore City Recreation and Park
- Visited the Boys and Girls Club to interact with students and pass out holiday gifts (2022)
- Participated in Ravens annual Holiday Helpers event at Target to shop for holiday gifts with Baltimore youth in need (2022)
- Joined teammates to distribute Thanksgiving turkeys and sides to community members in Baltimore (2022)
- Joined teammates to sign autographs and play games during the Ravens' A Purple Evening, the team's annual event dedicated to female fans (2022)
- Attended the Maryland Girl's High School Flag Football State Open with Ravens Cheerleaders (2022)
- Participated in the organization-wide day of service, Caw to Action a celebration of the NFL's Huddle for 100 initiative (2022)
- Participated in the team's PLAY 60 All Abilities Clinic with over 100 athletes from Special Olympics Maryland (2022)
- Participated in the Baltimore Ravens' annual organization-wide volunteer day to establish new educational spaces at Baltimore
 City's Franklin Square Elementary/Middle School (2022)...Fully funded by the Ravens Foundation, Inc., the \$200,000
 investment project featured multiple renovations with the goal to provide inspiring and engaging learning spaces in Baltimore
 City...The event was coordinated in partnership with Heart of America, a national nonprofit focused on educational equity
 through space transformation and resource distribution
- Attended Heart of the School Honors, the annual event recognizing Baltimore City School principals (2022)

38 BEN MASON

| | | | BEN MA | ASON'S NF | L REGULAR | SEASON R | USHING/R | ECEIVING | STATISTI | CS | | | |
|--------|----------|----|--------|-----------|-----------|-------------|--------------|----------|----------|------|-------|----|----|
| | | | | | REC | EIVING | | | | RUS | SHING | | |
| DATE | TEAM | GP | GS | NO. | YDS. | AVG. | LG | TD | NO. | YDS. | AVG. | LG | TD |
| 2021 | Patriots | 0 | 0 | 0 | 0 | 0.0 | 0 | 0 | 0 | 0 | 0.0 | 0 | 0 |
| | | | | | Went from | New England | d to Chicago |). | | | | | |
| 2021 | Bears | 0 | 0 | 0 | 0 | 0.0 | 0 | 0 | 0 | 0 | 0.0 | 0 | 0 |
| 2021 | TOTAL | | | | | 0.0 | | | | | 0.0 | | 0 |
| 2022 | Ravens | 0 | 0 | 0 | 0 | 0.0 | 0 | 0 | 0 | 0 | 0.0 | 0 | 0 |
| NFL TO | TALS | 0 | 0 | 0 | 0 | 0.0 | 0 | 0 | 0 | 0 | 0.0 | 0 | 0 |


| | | | BEN | MASON'S | NFL POSTS | EASON RUS | HING/REL | EIVING S | STATISTICS | | | | |
|--------|--------|----|-----|---------|-----------|-----------|----------|----------|------------|------|-------|----|----|
| | | | | | REC | EIVING | | | | RU | SHING | | |
| DATE | TEAM | GP | GS | NO. | YDS. | AVG. | LG | TD | NO. | YDS. | AVG. | LG | TD |
| 2022 | Ravens | 0 | 0 | 0 | 0 | 0.0 | 0 | 0 | 0 | 0 | 0.0 | 0 | 0 |
| NFL TO | TALS | 0 | 0 | 0 | 0 | 0.0 | 0 | 0 | 0 | 0 | 0.0 | 0 | 0 |

BEN MASON'S 2022 GXG REGULAR-SEASON STATISTICS (RAVENS)

| | | | | REC | EIVING | | | | | | | | | |
|---------|---------------|-----|-----|------|--------|----|-----------|------|------|------|----|----|------|-------|
| DATE | OPPONENT | P/S | NO. | YDS. | AVG. | LG | TD | NO. | YDS. | AVG. | LG | TD | W/L | SCORE |
| 09/11 | at Jets | | | • | | PI | RACTICE S | QUAD | • | • | • | | W | 24-9 |
| 09/18 | Dolphins | | | | | PI | RACTICE S | QUAD | | | | | L | 38-42 |
| 09/25 | at Patriots | | | | | PI | RACTICE S | QUAD | | | | | W | 37-26 |
| 10/02 | Bills | | | | | PI | RACTICE S | QUAD | | | | | L | 20-23 |
| 10/09 | Bengals | | | | | PI | RACTICE S | QUAD | | | | | W | 19-17 |
| 10/16 | at Giants | | | | | PI | RACTICE S | QUAD | | | | | L | 20-24 |
| 10/23 | Browns | | | | | PI | RACTICE S | QUAD | | | | | W | 23-20 |
| 10/27 | at Buccaneers | | | | | PI | RACTICE S | QUAD | | | | | W | 27-22 |
| 11/07 | at Saints | | | | | PI | RACTICE S | QUAD | | | | | W | 27-13 |
| 11/20 | Panthers | | | | | PI | RACTICE S | QUAD | | | | | W | 13-3 |
| 11/27 | at Jaguars | | | | | PI | RACTICE S | QUAD | | | | | L | 27-28 |
| 12/04 | Broncos | | | | | PI | RACTICE S | QUAD | | | | | W | 10-9 |
| 12/11 | at Steelers | | | | | PI | RACTICE S | QUAD | | | | | W | 16-14 |
| 12/17 | at Browns | | | | | PI | RACTICE S | QUAD | | | | | L | 3-13 |
| 12/24 | Falcons | | | | | PI | RACTICE S | QUAD | | | | | W | 17-9 |
| 01/01 | Steelers | | | | | PI | RACTICE S | QUAD | | | | | L | 13-16 |
| 01/08 | at Bengals | | | | | PI | RACTICE S | QUAD | | | | | L | 16-27 |
| 2022 TO | TALS | 0-0 | 0 | 0 | 0.0 | 0 | 0 | 0 | 0 | 0.0 | 0 | 0 | 10-7 | |

BEN MASON'S 2022 GXG POSTSEASON STATISTICS (RAVENS)

| | | | | REC | EIVING | | | | RU | SHING | | | | |
|---------|------------|-----|-----|------|--------|----|-----------|------|------|-------|----|----|-----|-------|
| DATE | OPPONENT | P/S | NO. | YDS. | AVG. | LG | TD | NO. | YDS. | AVG. | LG | TD | W/L | SCORE |
| 01/15 | at Bengals | | | | | PI | RACTICE S | QUAD | | | | | L | 17-24 |
| 2022 TO | TALS | 0-0 | 0 | 0 | 0.0 | 0 | 0 | 0 | 0 | 0.0 | 0 | 0 | 0-1 | |



- Signed a three-year contract extension (through 2024) with the Ravens on 12/30/21
- Signed by the Ravens as a rookie free agent on 5/3/19...Was one of two (OLB Otaro Alaka) undrafted RFAs to make the Ravens' Week 1 53-man roster

— CAREER HIGHLIGHTS —

- In 2021, saw action in 13 games (12 starts) at RT, blocking for the NFL's sixth-ranked offense (378.8 ypg) and third-best rushing attack (145.8 ypg)
- Helped block for a Ravens rushing attack that topped 100 rushing yards in 43 consecutive games (2018-21), tying for the longest streak of its kind in NFL history (Pittsburgh — 1974-77)
- In 2020, saw action in all 14 games (eight starts), seeing time at RG and center...Helped block for the NFL's No. 1 rushing attack (191.9 ypg), which produced the third-most yards (3,071) ever in a 16-game NFL season...Baltimore owned the seventh-best scoring offense (29.3 ppg) and fourth-best third-down offense (48.8%)...The Ravens also tallied a franchise-record 24 rushing TDs
- Started at RG and helped block for a rushing attack that totaled 110 ground yards and 2 TDs in the 24-10 win at Ind. (11/8/20)...Baltimore scored 17 unanswered in the second half to capture the victory and set an NFL record with its 31st-straight game scoring at least 20 points
- In 2019, helped the Ravens set new single-season franchise records for total TDs (64), points (531), rushing yards (3,296) and total net yards (6,521)...The Ravens also became the first team in league history to average at least 200 rushing (206.0) and 200 net passing (201.6) yards per game in a season

- PERSONAL -

- Both of Mekari's parents fled war-torn countries in the Middle East in the 1970s and immigrated to Los Angeles – his mother left Iran and his father is from Lebanon
- While at Cal, played with his older brother, Tony, who was a defensive lineman and law student at UC Davis
- Last name pronounced: muh-CARE-ee

2022: (BALTIMORE RAVENS – 16/4, 1/0)

 Saw action in 16 games (four starts), helping block for the NFL's No. 2 rush offense (160.2 ypg), which produced the league's most rushes (88) of 10+ yards and most games (12) with 150+ rushing yards

- Saw rotational action at LT before filling in for the injured Morgan Moses (heel) at RT, at NYG (10/16)...Helped block for a Ravens rushing attack that gained 211 yards on 24 carries, averaging a single-game franchise-record 8.8 yards per attempt
- Started at LT, before leaving with an ankle injury in the first quarter of the 37-26 win at NE (9/25)...Was replaced by T Daniel Faalele, who saw his first significant action on the offensive line (54 snaps)
- Started at LT, helping QB Lamar Jackson produce 318 passing yards and 119 rushing yards vs. Mia. (9/18)...Jackson threw 3 TDs and ran for another (79 yards), and he set the NFL record for most career 100-yard rushing games (11) by a quarterback
- Filled in at LT after T Ja'Wuan James (Achilles) left the game in the second quarter in the 24-9 victory at NYJ (9/11)...Helped protect QB Lamar Jackson, who threw for 213 yards and 3 TDs

2021: (BALTIMORE RAVENS – 13/12)

- Saw action in 13 games (12 starts) at RT, blocking for the NFL's sixth-ranked offense (378.8 ypg) and third-best rushing attack (145.8 ypg)
- Started at RT, helping pave the way for a rushing attack that totaled 249 yards and a season-high 6.9 ypc average vs. Pit. (1/9/22)
- Started at RT at Cin. (12/26), helping protect QB Josh Johnson, whose 304 passing yards were the most by a Ravens' QB in his first start with the team...Johnson was sacked just once, finishing 28-of-40 for 2 TDs and 1 INT
- Started at RT, helping block for a rushing attack that posted 148 yards in the 16-10 win vs. Cle. (11/28)...Baltimore's offense notched 22 total first downs, marking its eighthconsecutive game with at least 20
- Started at right tackle, helping block for a rushing attack that totaled 187 yards and 3 TDs in the 34-6 win vs. LAC (10/17)
- Started at RT, helping block for a passing attack that produced a single-game franchise-record 437 passing yards in the 31-25 win vs. Ind. (10/11)...QB Lamar Jackson finished 37-of-43 passing for 442 yards and 4 TDs (140.5 rating), becoming the first QB in NFL history to complete at least 85% of his passes in a 400-yard game
- Started at RT, helping block for a ground game that extended its 100-yard rushing streak to an NFL-record-tying 43 straight games, in the 23-7 win at Den. (10/3)...Also protected QB Lamar Jackson, who passed for 316 yards and 1 TD

65 PATRICK MEKARI

- Started at RT and blocked on all 58 offensive snaps, while adding 6 special teams plays, including K Justin Tucker's game-winning and NFL-record 66-yard FG, in the 19-17 win at Det. (9/26)
- Started at RT and helped block for a rushing attack that produced 251 yards in the 36-35 win vs KC (9/19)...Baltimore eclipsed 100 rushing yards for the 41st-straight game, as the offense converted 6-of-11 (54.5%) third downs and scored a TD on all four red zone opportunities

2020: (BALTIMORE RAVENS – 14/8, 2/2)

- Saw action in all 14 games (eight starts), seeing time at RG and center...Helped block for the NFL's No. 1 rushing attack (191.9 ypg), which produced the third-most yards (3,071) ever in a 16-game NFL season...Baltimore owned the seventh-best scoring offense (29.3 ppg) and fourth-best third-down offense (48.8%)...The Ravens also tallied a franchise-record 24 rushing TDs
- Started at center and helped block for an offense that totaled a postseason franchise-record 236 rushing yards and a 6.7 yards-per-carry mark in the 20-13 Wild Card Playoff win at Ten. (1/10/21)...Also helped the Ravens convert on 7-of-13 (54%) third downs
- Started at center before leaving with a back injury in the 27-13 win vs. NYG (12/27)...Helped block for an offense that totaled 249 rushing yards
- Started at center and helped block for an offense that totaled 250 passing yards and 159 rushing yards in the 40-14 win vs. Jax. (12/20)...Also helped the offense convert on 8-of-12 third downs and notch 40 points for the second-straight week
- Started at center and helped the offense produce 231 rushing yards and a franchise-tying 5 rushing TDs in the 47-42 win at Cle. (12/14)
- Started at center and helped the offense produce a seasonhigh 294 rushing yards (the fourth most in single-game franchise history), including a 2020 NFL single-game high 5 rushes of 20+ yards, vs. Dal. (12/8)
- Started at center for the first time this season vs. Ten. (11/22)...Helped push the pile on RB J.K. Dobbins' 1-yard TD run, giving Baltimore its first lead of the game
- Started at RG and helped block for a rushing attack that totaled 110 ground yards and 2 TDs in the 24-10 win at Ind. (11/8)...Baltimore scored 17 unanswered in the second half to capture the victory and set an NFL record with its 31ststraight game scoring at least 20 points
- Filled in at RG following T Ronnie Stanley's season-ending ankle injury vs. Pit. (11/1)...Helped the offense produce 265 rushing yards against the league's second-ranked run defense entering the game (68.8 yards)...Baltimore's 265 rushing yards marked the most the Ravens have had in a game vs. Pittsburgh and the most the Steelers have allowed since 1993 (267 vs. Seattle)
- Started at RG, filling in for the injured G Tyre Phillips (shoulder), and helped the Ravens produce 161 rushing yards on 24 attempts (6.7 avg) in the 27-3 win vs. Cin. (10/11)

2019: (BALTIMORE RAVENS – 11/5, 1/1)

- Became the starting center in Week 13, filling in for an injured Matt Skura...Helped Baltimore set an NFL record for single-season rushing yards (3,296) and produce the league's No. 1 scoring offense (33.2 ppg)
- Helped the Ravens set new single-season franchise records for total TDs (64), points (531), rushing yards (3,296) and total net yards (6,521)
- The Ravens also became the first team in league history to average at least 200 rushing (206.0) and 200 net passing (201.6) yards per game in a season
- Helped QB Lamar Jackson become the first player in NFL history with at least 350 passing yards and 100 rushing yards in a game (includes regular season and postseason) in the Divisional Playoff vs. Ten. (1/11/20)
- Blocked for OB Lamar Jackson, who set a new single-season franchise record in passing TDs (36), in the 31-15 win at Cle. (12/22)...Jackson also rushed (103 yards) for his NFL recordextending fifth 100-yard game of the season
- Helped the Ravens set a new single-season franchise record for rushing yards in the 42-21 win vs. NYJ (12/12)...Blocked for QB Lamar Jackson, who set the NFL single-season rushing record for a QB and threw 5 TD passes in a game for the third time this season
- In his first-career start, helped set a new single-season franchise record for total TDs in the 20-17 win vs. SF (12/1)
- Saw his first extensive action under center while filling in for an injured Matt Skura (knee), helping the Ravens produce 480 yards of offense (including a season-best 285 rushing) in the 45-6 win at LAR (11/25)
- In his NFL debut, saw 23 snaps at guard and helped Baltimore set single-game franchise records in yards (643) and points (59) in the 59-10, season-opening victory at Mia. (9/8)...Protected QB Lamar Jackson, allowing him to register career highs in yards (324) and TDs (5) while producing a perfect 158.3 passer rating...Helped block for RB Mark Ingram II, who tallied 107 rushing yards and 2 TDs

— COLLEGE —

- Played in 34 games with 24 starts at Cal-Berkely, mostly at LT...Also played RT and RG
- Earned Associated Press second-team All-Pac-12 as a senior
- Earned honorable mention All-Pac-12 honors as a junior, helping protect QB Ross Bowers, who recorded the sixthmost passing yards (3,039) in school history, and RB Patrick Laird, who registered the 19th 1,000-yard rushing season in school history
- As a sophomore, contributed to an O-line that helped establish several single-season school records, including pass completions (383) and fewest turnovers (15)
- In his freshman season, helped Cal rank among the nation's leaders in passing offense (third, 4,892 yards) and total offense (eighth, 6,879 yards)...Helped QB Jared Goff break two Pac-12 single-season records when he passed for 4,719 yards and 43 TDs

65 PATRICK MEKARI

Majored in legal studies at Cal-Berkeley

- HIGH SCHOOL -

- Prepped at Westlake (Westlake Village, CA) HS, where he won two league championships
- Earned Marmonte League Co-Offensive Lineman of the Year honors as a senior for a team that finished 8-3 overall and 3-0 in conference play to win the Marmonte League, while reaching the first round of the Southern Section playoffs and ranking No. 22 in the state
- Also named first-team All-Pac 5, All-Southern Section, All-County, All-Marmonte League, honorable mention All-Area and his school's lineman of the year as a senior, when he helped anchor an O-line that paved the way for 4,677 total yards (425.2 ypg) including 2,269 on the ground (206.3 ypg)
- Played for a squad as a junior that finished 8-3 overall, 4-0 in the conference play to win the Marmonte League East title and reached the first round of the Southern Section playoffs

— MEKARI'S COMMUNITY IMPACT —

- Participated in the Baltimore Ravens' annual organization-wide volunteer day to build a state-of-the-art playground and provide significant upgrades at Morrell Park Elementary/Middle School and Recreation Center in Baltimore City (2023)...The construction and renovation project marks a \$200,000 community investment fully funded by the Ravens Foundation, Inc., in partnership with KABOOM!, Heart of America, Baltimore City Public Schools and Baltimore City Recreation and Park
- Joined teammates to sign autographs and play games during the Ravens' A Purple Evening, the team's annual event dedicated to female fans (2022)
- Participated in the Baltimore Ravens' annual organization-wide volunteer day to establish new educational spaces at Baltimore
 City's Franklin Square Elementary/Middle School (2022)...Fully funded by the Ravens Foundation, Inc., the \$200,000
 investment project featured multiple renovations with the goal to provide inspiring and engaging learning spaces in Baltimore
 City...The event was coordinated in partnership with Heart of America, a national nonprofit focused on educational equity
 through space transformation and resource distribution
- Spoke to Big 33 Team MD before their practice at M&T Bank Stadium (2022)
- Attended the Ravens' "Sip' N Paint" event for breast cancer survivors and those still undergoing treatment (2021)
- Participated in the Ravens' Signature Project with M&T Bank to renovate the facility and visit with children at the Webster Kendrick Boys & Girls Club in Baltimore (2019)
- Participated in Ravens' Inaugural Caw to Action a celebration of the NFL's Huddle for 100 efforts through helping volunteers learn CPR at the Pimlico Public Safety Training Facility (2019)
- Supported the NFL and Ravens' PLAY 60 initiative, the movement for a more active generation, by participating in the team's PLAY 60 Salute to Service Military Kids Clinic with over 170 kids on the grounds of Fort Meade Military Base (2019)

| | | | | PATRICK MEKARI'S NFL REGULAR SEASON STATISTICS |
|--------|--------|----|----|--|
| DATE | 75444 | | | |
| DATE | TEAM | GP | GS | |
| 2019 | Ravens | 11 | 5 | |
| 2020 | Ravens | 14 | 8 | |
| 2021 | Ravens | 13 | 12 | |
| 2022 | Ravens | 16 | 4 | |
| NFL TO | TALS | 54 | 29 | |
| | | | | DATDICK MEKADIK NEL DOCTOLACON CTATICTICS |
| | | | | PATRICK MEKARI'S NFL POSTSEASON STATISTICS |
| DATE | TEAM | GP | GS | |
| 2019 | Ravens | 1 | 1 | |
| 2020 | Ravens | 2 | 2 | |
| 2022 | Ravens | 1 | 0 | |
| NFL TO | TALS | 4 | 3 | |

65 PATRICK MEKARI

PATRICK MEKARI'S 2022 GXG REGULAR-SEASON STATISTICS (RAVENS)

| DATE | OPPONENT | P/S | | W/L | SCORE |
|---------|---------------|------|------------------|------|-------|
| 09/11 | at Jets | Р | | W | 24-9 |
| 09/18 | Dolphins | S | | L | 38-42 |
| 09/25 | at Patriots | S | | W | 37-26 |
| 10/02 | Bills | | ON INACTIVE LIST | L | 20-23 |
| 10/09 | Bengals | Р | | W | 19-17 |
| 10/16 | at Giants | Р | | L | 20-24 |
| 10/23 | Browns | Р | | W | 23-20 |
| 10/27 | at Buccaneers | Р | | W | 27-22 |
| 11/07 | at Saints | Р | | W | 27-13 |
| 11/20 | Panthers | Р | | W | 13-3 |
| 11/27 | at Jaguars | S | | L | 27-28 |
| 12/04 | Broncos | S | | W | 10-9 |
| 12/11 | at Steelers | Р | | W | 16-14 |
| 12/17 | at Browns | Р | | L | 3-13 |
| 12/24 | Falcons | Р | | W | 17-9 |
| 01/01 | Steelers | Р | | L | 13-16 |
| 01/08 | at Bengals | Р | | L | 16-27 |
| 2022 TC | TALS | 16-4 | | 10-7 | |

PATRICK MEKARI'S 2022 GXG POSTSEASON STATISTICS (RAVENS)

| OPPONENT | P/S | W/L | S |
|------------|-----|-----|---|
| at Bengals | Р | L | 1 |
| 2 TOTALS | 1-0 | 0-1 | |



TRANSACTIONS: Jeremiah Moon signed a Reserve/Future contract with Baltimore on 1/16/23...Waived by Baltimore on 8/30/22 and signed to the team's practice squad on 8/31/22...Signed with the Ravens as an undrafted rookie free agent on 5/6/22.

PRO: 2022 (BALTIMORE - 0/0, 0/0) Spent the entire season on Baltimore's practice squad.

COLLEGE: Over his six-year (2016-21) career at Florida, recorded 151 tackles, 14 TFL, 8 sacks, 1 FF, 1 FR and 1 PD after appearing in 48 games (30 starts)...Was a two-time William V. Campbell Trophy Semifinalist (2020-21), also known as the "Academic Heisman," awarded annually to the college football player with the best combination of academics, community service and on-field performance...Played in 10 games (nine starts) his final year at Florida (2021)...Collected 49 tackles (including 2 sacks and 3.5 TFL), 1 FF and 1 PD...Was a finalist for the Mayo Clinic Comeback Player of the Year Award...Started all four games of the Gators' COVID-shortened 2020 campaign, tallying 14 tackles (including 3.5 TFL and 1 sack)...Led the team with 6 tackles vs. Missouri...Named to the SEC's Fall Academic Honor Roll...Made appearances in nine games (eight starts) in 2019 before sustaining a season-ending injury...Totaled 31 tackles, including 5 TFL and 3 sacks...Was named SEC Defensive Player of the Week after a season-high 5 tackles (1 solo) and half-sack performance vs. Towson...Named to the SEC Fall Academic Honor Roll...In 2018, played in 13 games (four starts), collecting 31 tackles, 1.5 sacks, 1 PD and 1 FR...Posted a career-high 7 tackles and a half-sack vs. Colorado State...Named to the SEC Academic Honor Roll...Appeared in 10 games (five starts) in 2017 and registered 23 tackles, including 1 TFL and a half-sack...Recorded a then-career-best 4 tackles against LSU and Georgia...In 2016, as a true freshman, played in the first two games of the season, assisting on 3 tackles, before suffering a season-ending injury and taking a medical redshirt...Graduated with a degree in telecommunications from Florida.

HIGH SCHOOL/PERSONAL: Prepped at Hoover (AL) HS, where he was an Alabama Class 7A first-team All-State selection...Led his team to a 10-3 record as a senior and reached the Class 7A State Semifinals...Participated in the 2015 Mississippi-Alabama All-Star Football Game.

— MOON'S COMMUNITY IMPACT —

- Participated in the Baltimore Ravens' annual organization-wide volunteer day to build a state-of-the-art playground and provide significant upgrades at Morrell Park Elementary/Middle School and Recreation Center in Baltimore City (2023)...The construction and renovation project marks a \$200,000 community investment fully funded by the Ravens Foundation, Inc., in partnership with KABOOM!, Heart of America, Baltimore City Public Schools and Baltimore City Recreation and Park
- Participated in Ravens annual Holiday Helpers event at Target to shop for holiday gifts with Baltimore youth in need (2022)
- Joined Jameel McClain's 53 Families Thanksgiving event to serve a warm meal to families in need during the holiday (2022)
- Joined teammates and Ravens President, Sashi Brown for the ribbon cutting ceremony of the new Ravens-themed playground in Northwest Regional Park (2022)
- Participated in the Baltimore Ravens' annual organization-wide volunteer day to establish new educational spaces at Baltimore
 City's Franklin Square Elementary/Middle School (2022)...Fully funded by the Ravens Foundation, Inc., the \$200,000
 investment projectfeatured multiple renovations with the goal to provide inspiring and engaging learning spaces in Baltimore
 City...The event was coordinated in partnership with Heart of America, a national nonprofit focused on educational equity
 through space transformation and resource distribution

| | | | IEI | DEM | IAL | М | ппы' | C NEI | DEC | 2111 AE | CEA | CUN | DEFE | NGIL | IE G | ΓΛΤΙ | etir | ·c | | | | | | | | | |
|--------|--------|----|-----|------|------|------|-------|-------|-------|---------|------|------|-------|------|----------|------|------|------------|------|-----|----|---|----|----|----|-----|---|
| | | | ULI | NLIM | IAII | וויו | JUN . | JINIL | . NLL | JULAN | JLA | JUN | ULI L | NJIV | LJ | AII | JIIL | J | | | | | | | | | |
| | | | | | | | T/ | ACKLE | S | | | ī | NTERC | EPT | IONS | | | FUM | BLES | ; | | | ST | | | MIS | С |
| DATE | TEAM | GP | GS | TK | S | Α | TFL | YDS | SK | YDS | QBH | NO | YDS | LG | TD | PD | FF | FR | TD | YDS | TK | S | Α | FF | FR | S | A |
| 2022 | Ravens | 0 | 0 | 0 | 0 | 0 | 0 | 0 | 0.0 | 0.0 | 0 | 0 | 0 | 0 | 0 | 0 | 0 | 0 | 0 | 0 | 0 | 0 | 0 | 0 | 0 | 0 | 0 |
| NFL TO | TALS | 0 | 0 | 0 | 0 | 0 | 0 | 0 | 0.0 | 0.0 | 0 | 0 | 0 | 0 | 0 | 0 | 0 | 0 | 0 | 0 | 0 | 0 | 0 | 0 | 0 | 0 | 0 |
| | | | | | | | | | | | | | | | | | | | | | | | | | | | |
| | | | | IFRE | MI. | ΔH | МПП | N'S N | IFI P | NSTS | FASN | N NF | FENS | IVF | STA | TIST | ICS | | | | | | | | | | |
| | | | | | | | | • | "-" | | | | | - | - | | | | | | | | | | | | |
| | | | | | | | T/ | ACKLE | S | | | I | NTERC | EPT | IONS | | | FUM | BLES | ; | | | ST | | | MIS | C |
| DATE | TEAM | GP | GS | TK | S | Α | TFL | YDS | SK | YDS | QBH | NO | YDS | LG | TD | PD | FF | FR | TD | YDS | TK | S | Α | FF | FR | S | A |
| 2022 | Ravens | 0 | 0 | 0 | 0 | 0 | 0 | 0 | 0.0 | 0.0 | 0 | 0 | 0 | 0 | 0 | 0 | 0 | 0 | 0 | 0 | 0 | 0 | 0 | 0 | 0 | 0 | C |
| NFL TO | TALS | 0 | 0 | 0 | 0 | 0 | 0 | 0 | 0.0 | 0.0 | 0 | 0 | 0 | 0 | 0 | 0 | 0 | 0 | 0 | 0 | 0 | 0 | 0 | 0 | 0 | 0 | 0 |

48 JEREMIAH MOON

JEREMIAH MOON'S 2022 GXG REGULAR-SEASON STATISTICS (RAVENS)

| | | | | | | TA | CKLE | S | | | | INTERO | EPTIC | INS | ı | FUMB | LES | | | ST | Γ | | MIS | C | | |
|---------|---------------|-----|----|---|-----|-----|------|-----|-----|-----|----|--------|-------|--------------|----|------|-----|-----|----|-----|----|----|-----|---|------|-------|
| DATE | OPPONENT | P/S | TK | S | Α | SK | YDS | TFL | YDS | QBH | NC | YDS | LG ' | TD PD | FF | FR ' | TD | YDS | TK | S A | FF | FR | S | Α | W/L | SCORE |
| 09/11 | at Jets | | | | | | | | | | | PRA | CTICE | SQUAD | | | | | | | | | | | W | 24-9 |
| 09/18 | Dolphins | | | | | | | | | | | PRA | CTICE | SQUAD | | | | | | | | | | | L | 38-42 |
| 09/25 | at Patriots | | | | | | | | | | | PRA | CTICE | SQUAD | | | | | | | | | | | W | 37-26 |
| 10/02 | Bills | | | | | | | | | | | PRA | CTICE | SQUAD | | | | | | | | | | | L | 20-23 |
| 10/09 | Bengals | | | | | | | | | | | PRA | CTICE | SQUAD | | | | | | | | | | | W | 19-17 |
| 10/16 | at Giants | | | | | | | | | | | PRA | CTICE | SQUAD | | | | | | | | | | | L | 20-24 |
| 10/23 | Browns | | | | | | | | | | | PRA | CTICE | SQUAD | | | | | | | | | | | W | 23-20 |
| 10/27 | at Buccaneers | | | | | | | | | | | PRA | CTICE | SQUAD | | | | | | | | | | | W | 27-22 |
| 11/07 | at Saints | | | | | | | | | | | PRA | CTICE | SQUAD | | | | | | | | | | | W | 27-13 |
| 11/20 | Panthers | | | | | | | | | | | PRA | CTICE | SQUAD | | | | | | | | | | | W | 13-3 |
| 11/27 | at Jaguars | | | | | | | | | | | PRA | CTICE | SQUAD | | | | | | | | | | | L | 27-28 |
| 12/04 | Broncos | | | | | | | | | | | PRA | CTICE | SQUAD | | | | | | | | | | | W | 10-9 |
| 12/11 | at Steelers | | | | | | | | | | | PRA | CTICE | SQUAD | | | | | | | | | | | W | 16-14 |
| 12/17 | at Browns | | | | | | | | | | | PRA | CTICE | SQUAD | | | | | | | | | | | L | 3-13 |
| 12/24 | Falcons | | | | | | | | | | | PRA | CTICE | SQUAD | | | | | | | | | | | W | 17-9 |
| 01/01 | Steelers | | | | | | | | | | | PRA | CTICE | SQUAD | | | | | | | | | | | L | 13-16 |
| 01/08 | at Bengals | | | | | | | | | | | PRA | CTICE | SQUAD | | | | | | | | | | | L | 16-27 |
| 2022 TO | TALS | | 0 | 0 | 0 (| 0.0 | 0.0 | 0 | 0 | 0 | (| 0 0 | 0 | 0 0 | 0 | 0 | 0 | 0 | 0 | 0 0 | 0 | 0 | 0 | 0 | 10-7 | |

JEREMIAH MOON'S 2022 GXG POSTSEASON STATISTICS (RAVENS)

| | | | | | | Т | ACKL | ES | | | I | NTERC | EPT | ONS | | | FUM | BLE | S | | | ST | | | MIS | SC. | | |
|---------|------------|-----|----|---|---|-----|------|-----|-----|-----|----|-------|------|------|-----|----|-----|-----|-----|----|---|----|----|----|-----|-----|-----|-------|
| DATE | OPPONENT | P/S | TK | S | Α | SK | YDS | TFL | YDS | QBH | NO | YDS | LG | TD | PD | FF | FR | TD | YDS | TK | S | Α | FF | FR | S | Α | W/L | SCORE |
| 01/15 | at Bengals | | | | | | | | | | | PRA | CTIC | E SQ | UAD | | | | | | | | | | | | L | 17-24 |
| 2022 TC | TALS | | 0 | 0 | 0 | 0.0 | 0.0 | 0 | 0 | 0 | 0 | 0 | 0 | 0 | 0 | 0 | 0 | 0 | 0 | 0 | 0 | 0 | 0 | 0 | 0 | 0 | 0-1 | |



- Re-signed with Baltimore on 3/16/23
- Signed a Reserve/Future contract with Baltimore on 1/18/21
- Was activated from the practice squad (COVID replacement elevation) on 12/2/20 at Pit.
- Signed to Baltimore's practice squad on 9/6/20 after being waived at the end of training camp on 9/5/20
- Signed with Baltimore on 3/26/20
- Waived by the Saints on 8/21/19
- Signed with New Orleans as a rookie free agent on 5/10/19

— HONORS —

• Associated Press second-team All-Pro (2022)

— CAREER HIGHLIGHTS —

- Appeared in all 17 games in 2022, helping Baltimore's special teams rank No. 3 in Football Outsiders' DVOA rating, en route to a second-team All-Pro selection...Snapped on all of rookie P Jordan Stouts punts and K Justin Tucker's FGs...Tucker connected on an NFL-best 37 FGs, while scoring a career-high and Ravens single-season record 142 points, a figure that also ranked No. 2 in the NFL
- In 2021, appeared in all 17 games, helping Baltimore's special teams rank No. 1 in *Football Outsiders'* DVOA rating...Snapped on all of P Sam Koch's 71 punts and all FGAs of K Justin Tucker, who led the NFL with a 94.6 FG% (35-of-37), including a game-winning and an NFL-record 66-yarder at Det. (9/26/21)...Posted 4 solo ST tackles, marking the most among NFL long snappers
- Snapped on all 5 of K Justin Tucker's FGAs, including his game-winning and NFL-record 66-yard FG, in the 19-17 win at Det. (9/26/21)...It marked Tucker's 17th-career gamewinner (including playoffs) and the first snapped by Moore

- PERSONAL -

- Spent the abbreviated XFL season with the Tampa Bay Vipers in 2019, seeing action in five games
- In 2011, was selected in the 30th round of the Major League Baseball Draft by the Boston Red Sox...Played first and third base in Boston's minor league system for four years (2011-14)

2022: (BALTIMORE RAVENS – 17/0, 1/0)

 Appeared in all 17 games, helping Baltimore's special teams rank No. 3 in Football Outsiders' DVOA rating, en route to a second-team All-Pro selection...Snapped on all of rookie P Jordan Stouts punts and K Justin Tucker's FGs...Tucker connected on an NFL-best 37 FGs, while scoring a careerhigh and Ravens single-season record 142 points, a figure that also ranked No. 2 in the NFL Snapped on all 4 of K Justin Tucker's FGs, including the 43-yard game-winner as time expired to deliver a 19-17 victory vs. Cin. (10/9)...Tucker also converted from 25 yards, 37 yards and 58 yards in the contest

2021: (BALTIMORE RAVENS – 17/0)

- Appeared in all 17 games, helping Baltimore's special teams rank No. 1 in Football Outsiders' DVOA rating...Snapped on all of P Sam Koch's 71 punts and all FGAs of K Justin Tucker, who led the NFL with a 94.6 FG% (35-of-37), including a game-winning and an NFL-record 66-yarder at Det. (9/26)...Posted 4 solo ST tackles, marking the most among NFL long snappers
- Snapped on all 4 of K Justin Tucker's FGs and each of P Sam Koch's 3 punts vs. LAR (1/2/22)...Tucker converted from 22, 46, 46 and 34 yards, while recording his NFL-record sixthstraight season with 130-plus points and seventh season overall with 30-plus FGM...Koch twice pinned the Rams inside their own 10-yard line, while also booting a seasonlong 61-yard punt that flipped the field from Baltimore's 12yard line
- Snapped on all 3 of K Justin Tucker's FGs and all 5 of P Sam Koch's punts, including Koch's season-long 60-yarder, at Cle. (12/12)...Tucker hit from 42, 50 and 55, producing his NFLrecord eighth game with multiple 50-plus-yard FGM
- Snapped on K Justin Tucker's 36-yard game-winning FG to give Baltimore the 34-31 OT win vs. Min. (11/7)
- Snapped on all 5 of K Justin Tucker's FGAs, including his game-winning and NFL-record 66-yard FG, in the 19-17 win at Det. (9/26)...It marked Tucker's 17th-career game-winner (including playoffs) and the first snapped by Moore

2020: (BALTIMORE RAVENS – 1/0, 0/0)

 Made his NFL debut while filling in for LS Morgan Cox, seeing 9 special teams snaps at Pit. (12/2)...P Sam Koch netted 321 yards on 7 punts (45.9 avg.), 3 of which landed inside the Steelers' 20-yard line

— COLLEGE —

- Appeared in 23 games in four years at Georgia
- In 2018, appeared in all 14 games as the Bulldogs' long snapper and was one of three winners of the team's Special Teams Most Improved Player award
- Saw action in the Bulldogs' first three games as the punt snapper in 2017 and appeared in both College Football Playoff games
- Played in four contests in 2016
- Graduated with a bachelor's degree in mathematics and finance

46 NICK MOORE

- HIGH SCHOOL -

- Prepped at Brookwood (Snellville, GA) HS, where he was named Gwinnett County and State Defensive Back of the Year as a senior
- Was also a two-time first-team All-State selection and Gwinnett County honoree, also earning Metro Atlanta All-Star honors
- Also played baseball in high school



— MOORE'S COMMUNITY IMPACT —

- Participated in My Cause My Cleats to benefit the Travis Manion Foundation and empower and support veterans and families of fallen heroes (2022)
- Joined teammates to host a holiday party at St. Vincents Villa, interacting with and serving food to students (2022)
- Participated in Ravens annual Holiday Helpers event at Target to shop for holiday gifts with Baltimore youth in need (2022)
- Joined Jameel McClain's 53 Families Thanksgiving event to serve a warm meal to families in need during the holiday (2022)
- Participated in the team's inaugural year of *Purple Rising*, celebrating female, high school athletics, by surprising varsity soccer teams from Carroll and Harford Counties (2021)

| | | | NICK MOOR | PE'S NFL REGULAR SEA | ASON SPECIAL TEA | MS STATISTICS | | |
|--------|--------|----|-----------|----------------------|------------------|---------------|----|----|
| DATE | TEAM | GP | GS | TK | S | A | FF | FR |
| 2020 | Ravens | 1 | 0 | 0 | 0 | 0 | 0 | 0 |
| 2021 | Ravens | 17 | 0 | 4 | 4 | 0 | 0 | 0 |
| 2022 | Ravens | 17 | 0 | 4 | 2 | 2 | 0 | 0 |
| NFL TO | TALS | 35 | 0 | 8 | 6 | 2 | 0 | 0 |
| | | | NICK MO | ORE'S NFL POSTSEAS | ON SPECIAL TEAMS | STATISTICS | | |
| DATE | TEAM | GP | GS | TK | S | A | FF | FR |
| 2020 | Ravens | 0 | 0 | 0 | 0 | 0 | 0 | 0 |
| 2022 | Ravens | 1 | 0 | 0 | 0 | 0 | 0 | 0 |
| NFL TO | TALS | 1 | 0 | 0 | 0 | 0 | 0 | 0 |

NICK MOORE'S 2022 GXG REGULAR-SEASON STATISTICS (RAVENS)

OPPONENT P/S DATE W/L SCORE FR 09/11 at Jets Ρ 0 0 0 0 0 W 24-9 09/18 Dolphins Ρ 0 0 0 0 38-42 Ρ 09/25 at Patriots 0 0 W 37-26 1 1 0 10/02 Bills Ρ 0 0 0 0 0 L 20-23 Ρ 10/09 Bengals 0 0 0 0 0 W 19-17 10/16 at Giants Ρ 0 0 0 0 20-24 0 L Ρ 10/23 Browns 0 0 0 23-20 Р at Buccaneers 2 0 0 W 10/27 27-22 Р 11/07 at Saints 0 0 0 0 W 27-13 0 11/20 **Panthers** Ρ 0 0 0 W 13-3 11/27 at Jaguars Ρ 0 0 0 0 27-28 0 L 12/04 Broncos Ρ 0 0 0 W 10-9 1 12/11 at Steelers Ρ 0 0 0 0 0 W 16-14 Р 0 12/17 at Browns 0 0 N n Τ 3-13 Ρ 0 0 0 W 17-9 12/24 Falcons 0 Ρ 01/01 Steelers 0 0 0 0 0 L 13-16 Р 0 0 0 16-27 01/08 at Bengals 0 0 2022 TOTALS 17-0 2 10-7

NICK MOORE'S 2022 GXG POSTSEASON STATISTICS (RAVENS)

| | | | | | ST | | | | |
|---------|------------|-----|----|---|----|----|----|-----|-------|
| DATE | OPPONENT | P/S | TK | S | Α | FF | FR | W/L | SCORE |
| 01/15 | at Bengals | Р | 0 | 0 | 0 | 0 | 0 | L | 17-24 |
| 2022 TO | OTALS | 1-0 | 0 | 0 | 0 | 0 | 0 | 0-1 | |

- Signed a three-year contract with the Ravens on 3/17/22
- Signed a one-year contract with the Jets on 7/20/21
- Released by Washington on 5/20/21
- Re-signed a five-year deal with Washington on 4/27/17
- Placed on Injured Reserve (foot) on 12/11/14
- Originally selected by Washington in the third round (66th overall) of the 2014 NFL Draft

— HONORS —

Washington's Ed Block Courage Award winner (2015)

— CAREER HIGHLIGHTS —

- Has appeared in 130 consecutive games, making 32 straight starts
- Started at RT in all 17 games in 2022, helping block for the NFL's No. 2 rush offense (160.2 ypg), which produced the league's most rushes (88) of 10+ yards and most games (12) with 150+ rushing yards
- Was a key member for an O-line that helped Washington clinch a 2020 Wild Card Playoff berth, starting all 16 regular season contests at RT for the sixth consecutive season
- In 2018, started all 16 games at RT and helped provide running lanes for RB Adrian Peterson to register 1,042 rushing yards (65.1 ypg) and 7 TDs
- Started all 16 games at RT in 2017 and provided protection for QB Kirk Cousins, who threw for 4,093 yards (255.8 ypg) and 27 TDs, producing a 93.9 QB rating
- In 2016, started all 16 games at RT and helped secure the edge to a Washington O-line that produced team records in total net yards (6,454), net passing yards (4,758) and yards per play (6.40), while allowing only the fourth-fewest sacks in the NFL (23)...Washington also finished No. 5 in third-down efficiency (45.2%)
- Was a key cog on an O-line in 2015 that ranked No. 3 in the NFL in passer rating (102.0) and No. 11 in both passing yards (4,095) and passing yards per game (255.9)

— PERSONAL —

 He and his wife, Jessica, have four children: daughter Natalia (13) and sons Isaiah (8), Jeremiah (7) and Legend (4)

2022: (BALTIMORE RAVENS – 17/17, 1/1)

 Started at RT in all 17 games, helping block for the NFL's No. 2 rush offense (160.2 ypg), which produced the league's most rushes (88) of 10+ yards and most games (12) with 150+ rushing yards

- Started at RT in the 17-9 victory vs. Atl. (12/24), helping block for a rushing attack that posted 184 yards on 34 attempts (5.4 avg.)...Also helped sustain a clean pocket and protect QB Tyler Huntley, who was kept upright all game (no sacks or QBHs allowed)
- Blocked for an offense that eclipsed 150 rushing yards (188) for the eighth-consecutive game and finished 9-of-15 (60%) on third down in the 27-13 win at NO (11/7)
- Started at RT before leaving the game due to a heel injury at NYG (10/16)...Helped block for a Ravens rushing attack that gained 211 yards on 24 carries, averaging a single-game franchise-record 8.8 yards per attempt
- Started at RT, blocking on an O-line that helped Baltimore rush for a season-high 188 yards and 1 TD on 26 carries (7.2 avg.) in the 37-26 win at NE (9/25)...Protected QB Lamar Jackson, who produced the second game in NFL history (also QB Randall Cunningham in 1990) with 4 passing TDs, 100 rushing yards and 1 rushing TD
- Started at RT, helping QB Lamar Jackson produce 318 passing yards and 119 rushing yards vs. Mia. (9/18)...Jackson threw 3 TDs and ran for another (79 yards), and he set the NFL record for most career 100-yard rushing games (11) by a quarterback
- Made his Ravens debut, starting at RT in the 24-9 victory at NYJ (9/11)...Helped protect QB Lamar Jackson, who threw for 213 vards and 3 TDs

2021: (NEW YORK JETS – 17/16)

- Appeared in all 17 regular season games, starting the last 16 contests at RT
- Blocked for an 0-line that helped produce a single-game-high 273 rushing yards vs. Jax. (12/26), the most by any NFL team in 2021
- Contributed to pass protection that allowed QB Mike White to throw for 405 yards on 37-of-45 completions and 3 TDs, with a 107.9 passer rating at Cin. (10/31)
- Helped protect rookie QB Zach Wilson, en route to completing 21-of-34 passes for 297 yards and 2 TDs and a 97.3 QB rating vs. Ten. (10/3)

2020: (WASHINGTON FOOTBALL TEAM - 16/16, 1/1)

- Started all 16 games for the sixth-consecutive season, making starts at both RT and LT...Secured an edge on a Washington O-line that averaged 4.03 yards per carry and scored 18 TDs on the ground...
- Started at RT in the Wild Card Playoff, helping protect QB Taylor Heinicke, en route to throwing for 306 yards and 1 TD on 26-of-44 completions vs. TB (1/9/21)

78 MORGAN MOSES

- Protected QB Alex Smith's and QB Kyle Allen's blindside, en route to producing two 100-yard receivers in WR Terry McLaurin (7 catches, 115 yards, 1 TD) and WR Cam Sims (3 catches, 110 yards) vs. NYG (11/8)
- Blocked for RB Antonio Gibson, who produced 128 rushing yards on and 1 TD, as Washington finished with a seasonhigh 208 rushing yards vs. Dal. (10/25)

2019: (WASHINGTON - 16/16)

- Started all 16 games at RT for the fifth-consecutive season, helping block for an offense that produced a 4.4 yards per carry average
- Provided running lanes for RB Derrius Guice (10 rushes, 129 yards, 2 TDs) and RB Adrian Peterson (13 rushes, 99 yards, 1 TD), en route to Washington recording a season-best 248 total rushing yards Car. (12/1)
- Blocked on an O-line that produced a 100-yard rusher in RB Adrian Peterson (23 carries, 118 yards, 5.1 avg), and a 100-yard receiver in WR Terry McLaurin (4 catches, 100 yards, 2 TDs) at Mia. (10/13)
- Provided protection for QB Case Keenum to complete 30of-44 passes for 380 yards and 3 TDs, with a 117.6 QB rating at Phi. (9/8)

2018: (WASHINGTON – 16/16)

- Started all 16 games at RT and helped guide Washington to record a 4.3 yards-per-carry average
- Opened lanes for RB Adrian Peterson, who produced a season-best 149 rushing yards (5.7 avg) on 26 carries and 1 TD at NYG (10/28)
- Helped secure the edge to an O-line that registered a season-high 429 yards of offense in a win at Ari. (9/9)

2017: (WASHINGTON - 16/16)

- Started all 16 games at RT, finishing as the only Washington offensive lineman to log 16 starts on the season
- Blocked for an O-line that produced both a 300-yard passer in QB Kirk Cousins (22-of-32, 322 yards, 3 TDs, 132.6 QB rating) and 100-yard rusher in RB Samaje Perine (23 carries, 117 yards, 1 TD, 5.1 avg) at NO (11/19)
- Was a key cog on an offensive line that helped secure a 472-128 advantage in total yards vs. Oak. (9/24), the team's largest differential (+344) in regular season play since Dec. 15, 1974

2016: (WASHINGTON – 16/16)

 Started all 16 games at RT and was part of an O-line that helped generate the NFL's second-most passing yards (4,758) and passing yards per game (297.4), finishing No. 7 in passer rating (97.4)

- Was a key cog for an O-line that helped produce the NFL's third-best offense (403.4 ypg) and the ninth-most yards-percarry average (4.5)
- Blocked for an O-line that posted 515 total yards in a win vs. GB (11/20), the team's most in a non-overtime game since Week 11 of the 1991 season
- Helped clear paths for an offense that registered 230 rushing yards vs. Phi. (10/16), the team's highest total since 2012

2015: (WASHINGTON – 16/16, 1/1)

- Started all 16 games at RT and helped Washington clinch a Wild Card playoff berth
- Started the Wild Card matchup, helping protect QB Kirk Cousins, who completed 29-of-46 passes for 329 yards and 1 TD, with a 91.7 QB rating vs. GB (1/10/16)
- Helped secure the edge for an offense that recorded a combined 300-yard passing game (324) and 200-yard rushing game (209) in a victory vs. NO (11/15), the first such combined output for Washington since winning Super Bowl XXII

2014: (WASHINGTON – 8/1)

 Was limited to eight games (one start) as a rookie before being placed on Injured Reserve (foot)

— COLLEGE —

- Played in 48 games (43 starts) at Virginia (2010-13), making 30 starts at RT and 12 at LT...Received All-ACC third-team honors as a senior, after helping RB Kevin Parks become the first Cavaliers' 1,000-yard rusher in a season since the 2004 campaign
- Earned All-ACC honorable mention accolades from the coaches as a junior in 2012, after helping UVA amass more than 500 yards of total offense multiple times in a season for the first time since 2004

— HIGH SCHOOL —

- Prepped at Meadowbrook (Richmond, VA) HS, where he was named a two-time All-State, two-time All-Region and twotime All-District selection...Multiple-time *Richmond Times-Dispatch* first-team All-Met recipient...Had his jersey retired at Meadowbrook in 2016
- Was a SuperPrep All-American and rated as a four-star prospect by Scout.com...Listed as the No. 2 player in the state of Virginia in 2009 by Rivals.com, the No. 3 run blocker in the nation by Rivals.com and the No. 6 offensive tackle by ESPN.com
- Also prepped at Fork Union Military Academy in 2009

78 MORGAN MOSES



— MOSES' COMMUNITY IMPACT —

- Partnered with the United Way of Central Maryland to adopt and provide holiday gifts to a family in need (2022)
- Launched the Morgan Moses Foundation in 2015 with the goal of motivating children through educational activities in the Central/Northern Virginia and D.C. metropolitan areas
- Earned NFLPA Community MVP honors in Week 16 of the 2016 season after announcing a partnership with The Princeton Review to offer free tutoring services to 100 students
- Promote healthy lifestyle habits at the 138th Annual White House Easter Egg Roll on the South Lawn (2016)
- Supported local teenage boys and girls at the Burgundy and Gold Banquet who are overcoming traumatic circumstances within their families (2016)
- Helped deliver 157 Leesa mattresses to children at Youth for Tomorrow in Bristow, VA (2016)
- Visited hematology patients at a Washington, D.C. Ronald McDonald House (2014)
- Joined a panel discussing the importance of staying on the right path at the Fairfax Juvenile Detention Center (2014)

| | | | | MORGAN MOSES' NFL REGULAR SEASON STATISTICS |
|---------|---------------|-----|-----|---|
| DATE | TEAM | GP | GS | |
| 2014 | Redskins | 8 | 1 | |
| 2015 | Redskins | 16 | 16 | |
| 2016 | Redskins | 16 | 16 | |
| 2017 | Redskins | 16 | 16 | |
| 2018 | Redskins | 16 | 16 | |
| 2019 | Redskins | 16 | 16 | |
| 2020 | Football Team | 16 | 16 | |
| 2021 | Jets | 17 | 16 | |
| 2022 | Ravens | 17 | 17 | |
| NFL TOT | ALS | 138 | 130 | |

| | | | | MORGAN MOSES' NFL POSTSEASON STATISTICS |
|--------|---------------|----|----|---|
| DATE | TEAM | GP | GS | |
| 2015 | Redskins | 1 | 1 | |
| 2020 | Football Team | 1 | 1 | |
| 2022 | Ravens | 1 | 1 | |
| NFL TO | TALS | 3 | 3 | |

MORGAN MOSES' 2022 GXG REGULAR-SEASON STATISTICS (RAVENS)

| DATE | OPPONENT | P/S | W/L | SCORE |
|---------|---------------|-------|------|-------|
| 09/11 | at Jets | S | W | 24-9 |
| 09/18 | Dolphins | S | L | 38-42 |
| 09/25 | at Patriots | S | W | 37-26 |
| 10/02 | Bills | S | L | 20-23 |
| 10/09 | Bengals | S | W | 19-17 |
| 10/16 | at Giants | S | L | 20-24 |
| 10/23 | Browns | S | W | 23-20 |
| 10/27 | at Buccaneers | S | W | 27-22 |
| 11/07 | at Saints | S | W | 27-13 |
| 11/20 | Panthers | S | W | 13-3 |
| 11/27 | at Jaguars | S | L | 27-28 |
| 12/04 | Broncos | S | W | 10-9 |
| 12/11 | at Steelers | S | W | 16-14 |
| 12/17 | at Browns | S | L | 3-13 |
| 12/24 | Falcons | S | W | 17-9 |
| 01/01 | Steelers | S | L | 13-16 |
| 01/08 | at Bengals | S | L | 16-27 |
| 2022 TO | TALS | 17-17 | 10-7 | |

MORGAN MOSES' 2022 GXG POSTSEASON STATISTICS (RAVENS)

| TE | OPPONENT | P/S | W/L | |
|---------|------------|-----|-----|--|
|)1/15 | at Bengals | S | L | |
| 2022 10 | TALS | 1-1 | 0-1 | |

- Signed a one-year contract with the Ravens on 3/15/23
- Claimed off waivers by Baltimore on 1/23/23
- Waived by the Cowboys on 1/21/23
- Claimed off waivers by Dallas on 12/14/22
- Waived by the Cardinals on 12/13/22
- Acquired by the Cardinals from the Raiders in exchange for a 2023 seventh-round conditional pick on 8/30/22
- Activated from the Physically Unable to Perform (PUP) list on 8/17/22
- Placed on the Physically Unable to Perform (PUP) list on 7/19/22
- Placed on Injured Reserve (toe) on 12/20/21
- Activated from Injured Reserve/Designated for Return on 12/10/21
- Designated to return from Injured Reserve on 12/1/21
- Placed on Injured Reserve (foot) on 10/8/21
- Selected by the Oakland Raiders in the second round (40th overall) of the 2019 NFL Draft

— CAREER HIGHLIGHTS —

- Started in all 16 games for the Raiders in 2020, setting career highs with 61 tackles (54 solo), 2 TFL, 2 INTs and 14 PD...His team-high 14 PD tied (several players) for the NFL's eighth most
- Matched a season high with 8 tackles (all solo), while adding 1 TFL and 1 PD in the OT defeat vs. LAC (12/17/20)...It marked his fifth-consecutive game with at least 1 PD, the longest such streak of his career
- Registered 3 tackles (1 solo) and 2 PD at Atl. (11/29/20), bringing his season total to 11 PD and becoming the first Raider to record double-digit PDs in each of the first two seasons of a career since PD became an official stat in 1999
- Appeared in all 16 games (10 starts) as a rookie in 2019, recording 48 tackles (40 solo), 1 INT and 10 PD for the league's No. 8 rush defense (98.1 ypg)...His team-high 10 PD tied CB Byron Murphy for the third most amongst 2019 rookies and marked the most by a Raiders rookie since PD became an official stat in 1999
- Registered his first-career INT a fourth-quarter, game-sealing pick while adding 5 solo tackles (second most on the team) and 2 PD in the 17-10 win vs. Cin. (11/17/19)...Contributed to a defense that permitted a season-low 73 passing yards, which also marked the fewest allowed by the Raiders since 2008 (57 passing yards allowed vs. Car. 11/9/08)

— PERSONAL —

- Is cousins with QB Lamar Jackson, who are teammates for the first time in their football careers...Played against each other in little league, high school and college
- Has one son, Trayvon Mullen III
- Younger brother, Tiawan, plays CB for the Los Angeles Chargers
- After signing his rookie contract in 2019, bought his mother a new car for Mother's Day
- Majored in sports communication at Clemson

2022: (DALLAS COWBOYS / CARDINALS – 9/0, 0/0)

- Saw action in eight games for Arizona, registering 12 tackles (9 solo), 1 QBH, 1 PD and 1 FF, before being traded to Dallas and making his Cowboys debut in the season finale at Was. (1/8/23)... Finished the season with 15 tackles (12 solo), 1 QBH, 1 PD and 1 FF...Didn't appear in either postseason contest for the Cowboys
- Collected 3 solo tackles in his Cowboys debut and the season finale at Was. (1/8/23)
- Posted a season- and team-high (tied) 6 tackles (4 solo) and 1 PD vs. NE (12/12)...Contributed to a defense that held the Patriots to 3-of-11 (27.3%) third-down conversions
- Logged 3 solo tackles, 1 QBH and his first-career FF vs. LAC (11/27)
- Appeared on defense and special teams in his Cardinals debut vs. LAR (9/25)

2021: (LAS VEGAS RAIDERS – 5/5, 0/0, INJURED RESERVE)

- Totaled 19 tackles (16 solo), 1 INT and 4 PD in five games played (all starts)
- Posted 4 tackles (3 solo) in his return from Injured Reserve at KC (12/12)...Left the game and did not return after reinjuring his toe in the third guarter
- Collected 6 tackles (5 solo) and 2 PD in the 31-28 OT victory vs. Mia. (9/26)...Helped the Raiders win their thirdconsecutive games to open the season for the first time since 2002 (four wins)
- Totaled 7 tackles (6 solo), 2 PD and 1 INT returning the pick 18 yards and setting up a 46-yard FG for the first score of the game – in the 26-17 victory vs. Pit. (9/19)
- Logged 2 solo tackles in the season-opening OT win vs. Bal. (9/13)

2020: (LAS VEGAS RAIDERS – 16/16)

 Started in all 16 games, setting career highs with 61 tackles (54 solo), 2 TFL, 2 INTs and 14 PD...His team-high 14 PD tied (several players) for the NFL's eighth most

28 TRAYVON MULLEN

- Matched a season high with 8 tackles (all solo), while adding 1 TFL and 1 PD in the OT defeat vs. LAC (12/17)...It marked his fifth-consecutive game with at least 1 PD, the longest such streak of his career
- Notched 1 solo tackle and 1 INT, setting up a 38-yard score on the ensuing offensive drive, in the 31-28 victory at NYJ (12/6)
- Registered 3 tackles (1 solo) and 2 PD at Atl. (11/29), bringing his season total to 11 PD and becoming the first Raider to record double-digit PDs in each of the first two seasons of a career since PD became an official stat in 1999
- Totaled 6 tackles (5 solo), 2 PD and 1 INT, picking off QB Patrick Mahomes in the red zone to stall a Chiefs scoring opportunity late in the first half, vs. KC (11/22)
- Registered 7 tackles (6 solo), the second most on the team, in the 37-12 victory vs. Den. (11/15)
- Posted 2 solo tackles for a defensive unit that permitted season lows in passing first downs (5), passing completions (12), passing yards (122) and points (6) at Cle. (11/1)...The Browns' 6 points marked the lowest output allowed by the Raiders since the team shutout the Chiefs in 2012 (12/16/12)
- Collected a season-high 8 tackles (all solo) and 2 PD, his fifth-career multi-PD game, vs. TB (10/25)
- Recorded 7 tackles (6 solo) vs. Buf. (10/4)
- Compiled 1 solo tackle, 1 TFL and a season-high 3 PD at NE (9/27)
- Posted 4 tackles (2 solo), 1 PD and 2 ST tackles (1 solo) in the season-opening victory at Car. (9/13)

2019: (OAKLAND RAIDERS – 16/10)

- Appeared in all 16 games (10 starts) as a rookie, recording 48 tackles (40 solo), 1 INT and 10 PD for the league's No. 8 rush defense (98.1 ypg)...His team-high 10 PD tied CB Byron Murphy for the third most amongst 2019 rookies and marked the most by a Raiders rookie since PD became an official stat in 1999
- Tallied a season-high (tied) 7 tackles (6 solo) and 3 PD vs.
 Jax. (12/15)...Became one of five 2019 rookies (CB Jamel
 Dean three times, CB Deandre Baker, CB Marvell Tell & CB
 Nik Needham) to record 3 PD in a single game
- Posted 3 solo tackles and 2 PD for a defense that limited the Chiefs to a season-low 15 completions and 163 passing yards at KC (12/1)

- Registered his first-career INT a fourth-quarter, game-sealing pick while adding 5 solo tackles (second most on the team) and 2 PD in the 17-10 win vs. Cin. (11/17)...Contributed to a defense that permitted a season-low 73 passing yards, which also marked the fewest allowed by the Raiders since 2008 (57 passing yards allowed vs. Car. 11/9/08)
- Compiled 5 tackles (3 solo) and 1 PD for a defense that limited the Chargers to season lows in completions (17) and passing yards (169) in the 26-24 win vs. LAC (11/7)
- Recorded a season-high 7 tackles (6 solo), marking the second most on the team, in the 31-24 victory vs. Det. (11/3)...Helped the defense limit Detroit to 1-of-3 (33.3%) on goal-to-go conversions
- Registered 4 tackles (3 solo) and 1 PD in his first-career start, seeing action on both defense and special teams, at Hou. (10/27)
- Made his NFL debut, collecting 1 tackle in the 24-16 victory vs. Den. (9/9)

— COLLEGE —

- Appeared in 41 games (26 starts) over three seasons at Clemson (2016-18), totaling 93 tackles (68 solo), 4.5 TFL, 2 sacks, 4 INTs, 7 PD and 1 FF
- Earned second-team All-ACC honors after posting 36 tackles (30 solo), 1 INT, 2 sacks, 3 PD and 1 FF in 2018...Recorded 6 tackles, 1 sack, 1 FF and 1 INT — returning it for 46 yards to set up a Tigers TD drive — in the National Championship Game victory vs. Alabama, earning Defensive MVP honors
- Collected a career-high 40 tackles (30 solo), 3 PD and 3 INTs in 2017 en route to being named an All-ACC honorable mention selection
- Appeared in 13 games as a freshman in 2016, collecting 17 tackles (8 solo), a half-TFL and 1 PD

- HIGH SCHOOL -

- Attended Coconut Creek (FL) HS, where he played both WR and DB, totaling 800 yards on 45 receptions as a senior and recorded a 98-yard INT-TD as a freshman
- Ranked the No. 2 CB in his class and No. 4 player in Florida by ESPN...Named second-team USA Today All-American and played in the U.S. Army All-American game



— MULLEN'S COMMUNITY IMPACT —

Hosted a youth football community camp at his alma mater, Coconut Creek (FL) HS (2022)

28 TRAYVON MULLEN

| | | | TRA | YVO | N ML | ILLE | N'S I | VFL R | EGU | LAR S | EASC | IN DI | EFEN | SIVE | ST | ATIS | TIC | S | | | | | | | | | |
|--------|-----------|----|-----|-----|------|------|-------|--------|------|--------|---------|--------|-------|------|------|------|-----|-----|------|-----|----|---|----|----|----|-----|----|
| | | | | | | | TAC | KLES | | | | II | NTERC | EPT | IONS | | | FUM | BLES | ; | | | ST | | | MIS | C. |
| DATE | TEAM | GP | GS | TK | S | Α | TFL | YDS | SK | YDS | QBH | NO | YDS | LG | TD | PD | FF | FR | TD | YDS | TK | S | Α | FF | FR | S | Α |
| 2019 | Raiders | 16 | 10 | 48 | 40 | 8 | 0 | 0 | 0.0 | 0.0 | 0 | 1 | 0 | 0 | 0 | 10 | 0 | 0 | 0 | 0 | 2 | 2 | 0 | 0 | 0 | 0 | 0 |
| 2020 | Raiders | 16 | 16 | 61 | 54 | 7 | 2 | 2 | 0.0 | 0.0 | 0 | 2 | 0 | 0 | 0 | 14 | 0 | 0 | 0 | 0 | 3 | 2 | 1 | 0 | 0 | 0 | 0 |
| 2021 | Raiders | 5 | 5 | 19 | 16 | 3 | 0 | 0 | 0.0 | 0.0 | 0 | 1 | 18 | 18 | 0 | 4 | 0 | 0 | 0 | 0 | 1 | 1 | 0 | 0 | 0 | 0 | 0 |
| 2022 | Cardinals | 8 | 0 | 12 | 9 | 3 | 0 | 0 | 0.0 | 0.0 | 1 | 0 | 0 | 0 | 0 | 1 | 1 | 0 | 0 | 0 | 1 | 1 | 0 | 0 | 0 | 0 | 0 |
| | | | | | | | | Went 1 | from | Arizon | a to Da | ıllas. | | | | | | | | | | | | | | | |
| 2022 | Cowboys | 1 | 0 | 3 | 3 | 0 | 0 | 0 | 0.0 | 0.0 | 0 | 0 | 0 | 0 | 0 | 0 | 0 | 0 | 0 | 0 | 0 | 0 | 0 | 0 | 0 | 0 | 0 |
| 2022 | TOTAL | 9 | 0 | 15 | 12 | 3 | 0 | 0 | 0.0 | 0.0 | 1 | 0 | 0 | 0 | 0 | 1 | 1 | 0 | 0 | 0 | 1 | 1 | 0 | 0 | 0 | 0 | 0 |
| NFL TO | TALS | 46 | 31 | 143 | 122 | 21 | 2 | 2 | 0.0 | 0.0 | 1 | 4 | 18 | 18 | 0 | 29 | 1 | 0 | 0 | 0 | 7 | 6 | 1 | 0 | 0 | 0 | 0 |

| | | | T | RAY | VOI | N M | 1ULLE | EN'S I | VFL I | POSTS | SEASO | IN D | EFEN: | SIVE | STA | TIST | TICS | | | | | | | | | | |
|--------|---------|----|----|-----|-----|-----|-------|--------|-------|-------|-------|------|-------|------|-----|------|------|-----|------|-----|----|---|----|----|----|-----|----|
| | | | | | | | T/ | ACKLES | 3 | | | I | NTERC | EPTI | ONS | | | FUM | BLES | | | | ST | | | MIS | 3C |
| DATE | TEAM | GP | GS | TK | S | A | TFL | YDS | SK | YDS | QBH | NO | YDS | LG | TD | PD | FF | FR | TD | YDS | TK | S | Α | FF | FR | S | Α |
| 2021 | Raiders | 0 | 0 | 0 | 0 | 0 | 0 | 0 | 0.0 | 0.0 | 0 | 0 | 0 | 0 | 0 | 0 | 0 | 0 | 0 | 0 | 0 | 0 | 0 | 0 | 0 | 0 | 0 |
| 2022 | Cowboys | 0 | 0 | 0 | 0 | 0 | 0 | 0 | 0.0 | 0.0 | 0 | 0 | 0 | 0 | 0 | 0 | 0 | 0 | 0 | 0 | 0 | 0 | 0 | 0 | 0 | 0 | 0 |
| NFL TO | TALS | 0 | 0 | 0 | 0 | 0 | 0 | 0 | 0.0 | 0.0 | 0 | 0 | 0 | 0 | 0 | 0 | 0 | 0 | 0 | 0 | 0 | 0 | 0 | 0 | 0 | 0 | 0 |

TRAYVON MULLEN'S SINGLE-GAME HIGHS: DEFENSIVE

Total Tackles 8 vs. Los Angeles Chargers, Dec 17, 2020

...1 more at 8.

Solo Tackles 8 vs. Los Angeles Chargers, Dec 17, 2020

...1 more at 8.

Passes Defensed 3 at New England Patriots, Sep 27, 2020

...1 more at 3.

Tackles For Loss 1 vs. Los Angeles Chargers, Dec 17, 2020

...1 more at 1.

Interceptions 1 at Pittsburgh Steelers, Sep 19, 2021

...3 more at 1.

Interception Return Yards 18 at Pittsburgh Steelers, Sep 19, 2021
Special Teams Tackles 2 at Carolina Panthers, Sep 13, 2020

TRAYVON MULLEN'S 2022 GXG REGULAR-SEASON STATISTICS (CARDINALS/COWBOYS)

| | | | | | | TA | CKLE | S | | | II | NTERC | EPT | IONS | | ı | UMI | BLES | 3 | | | ST | | | MIS | C | | |
|---------|---------------|-----|----|----|---|-----|------|-----|-----|-----|-------|-------|-------|------|------|------|-----|------|-----|----|---|----|----|----|-----|---|------|--------|
| DATE | OPPONENT | P/S | TK | S | Α | SK | YDS | TFL | YDS | QBH | NO | YDS | LG | TD | PD | FF | FR | TD | YDS | TK | S | Α | FF | FR | S | Α | W/L | SCORE |
| 09/11 | Chiefs | | | | | | | | | | DID I | NOT P | LAY | (NON | -INJ | URY) | | | | | | | | | | | L | 21-44 |
| 09/18 | at Raiders | | | | | | | | | | DID I | NOT P | LAY | (NON | -INJ | URY) | | | | | | | | | | | W | 29-23+ |
| 09/25 | Rams | Р | 0 | 0 | 0 | 0.0 | 0.0 | 0 | 0 | 0 | 0 | 0 | 0 | 0 | 0 | 0 | 0 | 0 | 0 | 1 | 1 | 0 | 0 | 0 | 0 | 0 | L | 12-20 |
| 10/02 | at Panthers | Р | 2 | 1 | 1 | 0.0 | 0.0 | 0 | 0 | 0 | 0 | 0 | 0 | 0 | 0 | 0 | 0 | 0 | 0 | 0 | 0 | 0 | 0 | 0 | 0 | 0 | W | 26-16 |
| 10/09 | Eagles | | | | | | | | | | DID I | NOT P | LAY | (NON | -INJ | URY) | | | | | | | | | | | L | 17-20 |
| 10/16 | at Seahawks | | | | | | | | | | DID I | NOT P | LAY | (NON | -INJ | URY) | | | | | | | | | | | L | 9-19 |
| 10/20 | Saints | | | | | | | | | | DID I | NOT P | LAY | (NON | -INJ | URY) | | | | | | | | | | | W | 42-34 |
| 10/30 | at Vikings | Р | 0 | 0 | 0 | 0.0 | 0.0 | 0 | 0 | 0 | 0 | 0 | 0 | 0 | 0 | 0 | 0 | 0 | 0 | 0 | 0 | 0 | 0 | 0 | 0 | 0 | L | 26-34 |
| 11/06 | Seahawks | Р | 0 | 0 | 0 | 0.0 | 0.0 | 0 | 0 | 0 | 0 | 0 | 0 | 0 | 0 | 0 | 0 | 0 | 0 | 0 | 0 | 0 | 0 | 0 | 0 | 0 | L | 21-31 |
| 11/13 | at Rams | Р | 1 | 1 | 0 | 0.0 | 0.0 | 0 | 0 | 0 | 0 | 0 | 0 | 0 | 0 | 0 | 0 | 0 | 0 | 0 | 0 | 0 | 0 | 0 | 0 | 0 | W | 27-17 |
| 11/21 | 49ers | Р | 0 | 0 | 0 | 0.0 | 0.0 | 0 | 0 | 0 | 0 | 0 | 0 | 0 | 0 | 0 | 0 | 0 | 0 | 0 | 0 | 0 | 0 | 0 | 0 | 0 | L | 10-38 |
| 11/27 | Chargers | Р | 3 | 3 | 0 | 0.0 | 0.0 | 0 | 0 | 1 | 0 | 0 | 0 | 0 | 0 | 1 | 0 | 0 | 0 | 0 | 0 | 0 | 0 | 0 | 0 | 0 | L | 24-25 |
| 12/12 | Patriots | Р | 6 | 4 | 2 | 0.0 | 0.0 | 0 | 0 | 0 | 0 | 0 | 0 | 0 | 1 | 0 | 0 | 0 | 0 | 0 | 0 | 0 | 0 | 0 | 0 | 0 | L | 13-27 |
| | | | | | | | | | | W | ent f | rom C | | | | wboy | S. | | | | | | | | | | | |
| 12/24 | Eagles | | | | | | | | | | | GAN | ΛΕ IN | ACTI | VE | | | | | | | | | | | | W | 40-34 |
| 12/29 | at Titans | | | | | | | | | | | GAN | ΛΕ IN | ACTI | VE , | | | | | | | | | | | | W | 27-13 |
| 01/08 | at Commanders | Р | 3 | 3 | 0 | 0.0 | 0.0 | 0 | 0 | 0 | 0 | 0 | 0 | 0 | 0 | 0 | 0 | 0 | 0 | 0 | 0 | 0 | 0 | 0 | 0 | 0 | L | 6-26 |
| 2022 TC | TALS | 9-0 | 15 | 12 | 3 | 0.0 | 0.0 | 0 | 0 | 1 | 0 | 0 | 0 | 0 | 1 | 1 | 0 | 0 | 0 | 1 | 1 | 0 | 0 | 0 | 0 | 0 | 6-10 | |

^{+ -} Overtime

TRAYVON MULLEN'S 2022 GXG POSTSEASON STATISTICS (COWBOYS)

| | | | | | | T. | ACKLI | ES | | | ı | NTER | CEPT | IONS | | | FUM | BLE | S | | | ST | | | MIS | 3C | | |
|---------|---------------|-----|----|---|-----|-----|-------|-----|-----|-----|----|-------|------|-------|------|-----|-----|-----|-----|----|---|----|----|----|-----|----|-----|-------|
| DATE | OPPONENT | P/S | TK | S | Α | SK | YDS | TFL | YDS | QBH | NO | YDS | LG | TD | PD | FF | FR | TD | YDS | TK | S | Α | FF | FR | S | Α | W/L | SCORE |
| 01/16 | at Buccaneers | | | | | | | | | | G | AME I | NAC. | TIVE/ | INJL | JRY | | | | | | | | | | | W | 31-14 |
| 01/22 | at 49ers | | | | | | | | | | | DI | D NO | T PL | ΑY | | | | | | | | | | | | L | 12-19 |
| 2022 TC | TALS | | 0 | 0 | 0 (| 0.0 | 0.0 | 0 | 0 | 0 | 0 | 0 | 0 | 0 | 0 | 0 | 0 | 0 | 0 | 0 | 0 | 0 | 0 | 0 | 0 | 0 | 1-1 | |

- Signed with the Ravens on 5/15/23
- Re-signed with the Bears on 3/8/22
- Promoted from the Bears' practice squad to the active roster on 10/13/20
- Signed to the Bears' practice squad on 9/5/20
- Released by Chicago on 9/4/20
- Signed a Reserve/Future contract with the Bears on 12/29/19
- Signed to the Bears' practice squad on 9/1/19
- Released by Chicago on 8/30/19
- Signed with the Bears as an undrafted rookie free agent on 5/1/19

— CAREER HIGHLIGHTS —

- Started at center in 16-of-17 games played with the Bears in 2022, protecting on a line that helped permit its quarterbacks a league-high-average of 3.1 seconds to throw, while blocking for the NFL's No. 1 rushing attack (177.3 ypg) and paving the way for Chicago to record the league's highest yards-per-carry-average (5.4)...The Bears set a new singleseason franchise record in rushing yards (3,014), surpassing the previous franchise mark of 2,974 rushing yards in 1984
- Started all 17 games at center with the Bears in 2021
- Started at center in seven-of-nine games in which he saw action, while also starting in one playoff contest for the Bears in 2020...Started in all six of Chicago's regular season contests following its Week 11 bye, blocking for a team that ranked in the Top 10 in several offensive categories during that span (Weeks 12-17) including completion percentage (third 69.8%), rushing TDs (tied for fifth 10), rushing yards (sixth 865), total first downs (sixth 147), points scored (sixth 181) and sacks allowed (tied for eighth 11) en route to a playoff berth

— PERSONAL —

 Played AAU Basketball on Team Sizzle, Ravens legend Terrell Suggs' team based out of Maryland...In 2013, the team emerged as Maryland state champions and winners of the DMV Elite Invitational and several other tournaments...The team traveled across the country for tournaments, including to Texas and Florida, with many players being recruited by Division I schools

2022: (CHICAGO BEARS – 17/16)

- Started at center in 16-of-17 games played with the Bears, protecting on a line that helped permit its quarterbacks a league-high-average of 3.1 seconds to throw, while blocking for the NFL's No. 1 rushing attack (177.3 ypg) and paving the way for Chicago to record the league's highest yards-percarry-average (5.4)...The Bears set a new single-season franchise record in rushing yards (3,014), surpassing the previous franchise mark of 2,974 rushing yards in 1984
- Started at center at Det. (1/1/23), helping pave the way for an offense that tallied 200 rushing yards on 22 carries, marking a season-high 9.1 yards-per-carry average
- Started at center, helping block for a rushing attack that produced 258 yards and 2 TDs on 35 carries (7.4 avg.) vs. Det. (11/13)...The Bears became the first team in NFL history to record at least 225 rushing yards in five consecutive games and the second team in NFL history (also the 2019 Ravens 2,031) to eclipse 2,000 rushing yards (2,017) in the first 10 games of a season
- Started at center vs. Mia. (11/6), helping block for an offense that registered 252 rushing yards and 1 rushing TD on 40 carries (6.3 avg.), while posting a season-high 62.5% thirddown conversion rate (10-of-16)...QB Justin Fields' 178 rushing yards on 15 carries (11.9 avg.) marked an NFL regular season record by a quarterback
- Anchored the offensive line at center, helping pave the way for a rushing attack that registered 240 yards and 2 TDs on 43 attempts (5.6 avg.) at Dal. (10/30)
- Saw extensive action at center in the 33-14 win at NE (10/24), helping block for a rushing attack that gained 243 yards and 2 TDs on 45 attempts (5.4 avg.)...The Bears also moved the chains on 11-of-18 third-down attempts (61.1%) and recorded a season-high 24 total first downs
- Started at center vs. Was. (10/13), blocking for a rushing attack that posted 237 yards on 37 attempts (6.4 avg.)
- Started at center in the win vs. Hou. (9/25), helping pave the way for a season-high 281 rushing yards and 2 rushing TDs on 40 attempts (7.0 avg.)...It marked the Bears' first outing with at least 280 rushing yards and 2 rushing TDs since 9/30/84 vs. Dal. (283 rushing yards & 2 rushing TDs)

2021: (CHICAGO BEARS – 17/17)

- Started all 17 games at center for the first time in his career
- Started at center in the season finale at Min. (1/9/22), helping block for an offense that totaled 356 yards (226 passing & 90 rushing) and 24 first downs

61 SAM MUSTIPHER

- Anchored the offensive line at center, helping block for a Bears team that posted 29 points and permitted just 2 sacks in the win vs. NYG (1/2/22)...The 29-3 victory marked Chicago's largest single-game scoring margin (+26) of the season
- Started at center in the win at Sea. (12/26), helping block for an offense that surpassed 300 total yards (317 – 229 passing & 88 rushing) for the ninth-consecutive game, marking the franchise's longest such single-season streak since 2013 (11 – Weeks 4-15)...Chicago also converted 7-of-14 third-down chances, registered 26 first downs and posted a season-high 38:25 time of possession
- Anchored the offensive line at center vs. Ari. (12/5), helping the unit produce 329 total yards (217 passing & 112 rushing) and a season-high 26 first downs, including all four fourthdown attempts...The Bears also reached the end zone on 3of-4 red zone drives
- Started at center in the win at Det. (11/25), anchoring an offensive line that permitted just 1 sack, while helping block for a unit that tallied a season-high 310 passing yards
- Helped the offense record a season-high 414 total yards (278 passing & 136 rushing) as the starting center at Pit. (11/8)
- Anchored the offensive line at center vs. SF (10/31), helping pave the way for QB Justin Fields to record a season-high 103 rushing yards and 1 TD on an offense that converted a season-high 53.3% (8-of-15) of third-down attempts...Fields became the first rookie quarterback in franchise history to hit the century mark in rushing yards...He also completed 19-of-27 passes for 175 yards and 1 TD, becoming the third rookie quarterback in NFL history (Robert Griffin and Marcus Mariota) with 100-plus rushing yards, a rushing TD and a passing TD in a single game
- Started at center in the win at Det. (10/3), helping pave the
 way for a rushing attack that totaled a season-high 188 yards
 and 3 TDs on 39 attempts (4.8 avg.)...The Bears also scored
 a TD on 3-of-4 red zone opportunities and permitted just 1
 sack
- Started at center in the season opener at LAR (9/12), helping pave the way for RB David Montgomery to tally a season-high 108 rushing yards and 1 TD on 16 attempts (6.8 avg.)

2020: (CHICAGO BEARS - 9/7, 1/1)

- Started at center in seven-of-nine games in which he saw action, while also starting in one playoff contest... Started in all six of Chicago's regular season contests following its Week 11 bye, blocking for a team that ranked in the Top 10 in several offensive categories during that span (Weeks 12-17) including completion percentage (third 69.8%), rushing TDs (tied for fifth 10), rushing yards (sixth 865), total first downs (sixth 147) and points scored (sixth 181), sacks allowed (tied for eighth 11) en route to a playoff berth
- Made his postseason debut, starting at center for a unit that permitted just 1 sack in the Wild Card Playoff at NO (1/10/21)

- Anchored the offensive line at center at Jax. (12/27), helping produce a season-high 28 first downs, 41 points and 391 total yards (263 passing & 128 rushing), while allowing just 1 sack...The offense reached the end zone on 4-of-6 red zone drives and moved the chains on 2-of-2 fourth-down and 6-of-12 third-down attempts in the win ...Chicago reached 30 points and 350 total yards of offense for the fourth-consecutive game, marking the franchise's longest such streak since the 1970 AFL-NFL merger
- Started at center in the win at Min. (12/20), helping pave the
 way for a season-high 199 rushing yards and 2 rushing TDs
 on 42 attempts (4.7 avg.)...The line permitted just 1 sack,
 while blocking for a unit that reached the end zone on 3-of-5
 red zone drives and converted 6-of-12 third-down attempts
- Started at center, helping block for a unit that registered 410 total yards (241 passing & 169 rushing) in the win vs. Hou. (12/13)...With the 36-7 win, Chicago posted its largest margin of victory (+29) all season
- Helped the Bears score 30 points, reach the end zone on all 4 red zone drives, complete 76.5% of pass attempts (26-of-34), tally 26 first downs and record 389 total yards (249 passing & 140 rushing) as the starting center vs. Det. (12/6)
- Helped block for a unit that produced 350 total yards (229 passing & 121 rushing), 26 first downs and TDs on 3-of-4 red zone drives as the starting center at GB (11/29)
- Made his first-career start at center vs. NO (11/1), helping block for a unit that produced 329 total yards (233 passing & 96 rushing)
- Saw his first-career action on offense, filling in at center for an injured Cody Whitehair during the second half of the Monday Night Football contest at LAR (10/26)
- Made his NFL debut, seeing action on special teams at Car. (10/18)

2019: (CHICAGO BEARS - 0/0)

Spent the entire season on Chicago's practice squad

— COLLEGE —

- Appeared in 46 games (37 starts) over five seasons (2014-18) at Notre Dame, including a redshirt year in 2014
- Started all 13 games at center as a senior and team captain in 2018, helping anchor an offense that averaged 31.4 point per game and 440.4 yards per game (275.5 passing & 182.9 rushing)...Did not surrender a single sack or QBH all season
- Started all 13 games at center in 2017, helping pave the way
 for an offense that set a single-season program record in
 rushing yards (3,503) and yards-per-carry average (6.3), while
 posting its most rushing TDs (35) since 1993...The Irish's 515
 rushing yards on 51 carries (10.1 avg.) in the win at Boston
 College marked their highest rushing output since they
 amassed 597 rushing yards vs. Navy in 1969

61 SAM MUSTIPHER

- Started all 12 games at center in 2016, helping block for an offense that averaged 30.9 points per game and 417.6 yards per game (254.3 passing & 163.3 rushing)...Paved the way for RB Josh Adams to post four 100-yard rushing games (Nevada, Syracuse, Virginia Tech and USC), including a career-best 180-yard rushing performance at rival USC
- Played in nine games as a reserve O-lineman and special teams contributor in 2015
- Redshirted and assisted on the offensive scout team as a freshman in 2014
- Graduated with a degree in computer science from Notre Dame's College of Engineering in 2018

- HIGH SCHOOL -

- Prepped at Good Counsel (Olney, MD) HS, where he played on both the offensive and defensive lines
- Named a 2013 All-State O-lineman, USA Today All-USA Washington D.C. selection and Washington Catholic Athletic Conference All-League performer after starring on a 6-5 Falcons team...Was selected to play in the Under Armour All-America Game in St. Petersburg, FL
- Earned back-to-back *Montgomery Gazette* first-team honors (2012-13)
- Helped the top-ranked Falcons rush for 2,374 yards and capture their fourth-consecutive WCAC title as a junior in 2012
- Named a *MaxPreps* first-team All-American as a defensive lineman in 2011

| | | | | SAM MUSTIPHER'S NFL REGULAR SEASON STATISTICS |
|--------|-------|----|----|---|
| DATE | TEAM | GP | GS | |
| 2019 | Bears | 0 | 0 | |
| 2020 | Bears | 9 | 7 | |
| 2021 | Bears | 17 | 17 | |
| 2022 | Bears | 17 | 16 | |
| NFL TO | TALS | 43 | 40 | |
| | | | | SAM MUSTIPHER'S NFL POSTSEASON STATISTICS |
| DATE | TEAM | GP | GS | |
| 2020 | Bears | 1 | 1 | |
| NFL TO | TALS | 1 | 1 | |

SAM MUSTIPHER'S 2022 GXG REGULAR-SEASON STATISTICS (BEARS)

| DATE | OPPONENT | P/S | W/L | SCORE |
|---------|-------------|-------|------|-------|
| 09/11 | 49ers | S | W | 19-10 |
| 09/18 | at Packers | S | L | 10-27 |
| 09/25 | Texans | S | W | 23-20 |
| 10/02 | at Giants | S | L | 12-20 |
| 10/09 | at Vikings | S | L | 22-29 |
| 10/13 | Commanders | S | L | 7-12 |
| 10/24 | at Patriots | Р | W | 33-14 |
| 10/30 | at Cowboys | S | L | 29-49 |
| 11/06 | Dolphins | S | L | 32-35 |
| 11/13 | Lions | S | L | 30-31 |
| 11/20 | at Falcons | S | L | 24-27 |
| 11/27 | at Jets | S | L | 10-31 |
| 12/04 | Packers | S | L | 19-28 |
| 12/18 | Eagles | S | L | 20-25 |
| 12/24 | Bills | S | L | 13-35 |
| 01/01 | at Lions | S | L | 10-41 |
| 01/08 | Vikings | S | L | 13-29 |
| 2022 TO | TALS | 17-16 | 3-14 | |

TRANSACTIONS: Rayshad Nichols signed a Reserve/Future contract with Baltimore on 1/16/23...Activated from the practice squad (standard elevation) on 1/1/23 (vs. Pit.) and 1/8/23 (at Cin.)...Waived by Baltimore on 8/30/22 and signed to the team's practice squad on 8/31/22...Signed with the Rayens as an undrafted rookie free agent on 5/6/22.

PRO: 2022 (BALTIMORE – 1/0, 0/0) Spent most of the season on the Ravens' practice squad, recording 4 tackles in his NFL debut and lone appearance vs. Pit. (1/1/23).

COLLEGE: Appeared in 51 games over five seasons with Stephen F. Austin, totaling 136 tackles, 16 sacks, 1 PD, 3 FFs and 2 FRs...Played in 14 games in 2021, totaling 51 tackles and 10 sacks...He forced a fumble and recovered it for a TD vs. Incarnate Word in the first round of the NCAA Playoffs...Played in eight games in 2020, recording 7 tackles and 1 FF...In 2019, appeared in eight games, totaling 12 tackles and 1.5 sacks...Started all 10 games at nose tackle in 2018, totaling 30 tackles, 3.5 sacks and 2 FFs...Was the only defensive lineman to start every game of the season...In 2017, started all 11 games, totaling 36 tackles (including 7.5 TFL), 1 sack and 2 FRs...Redshirted his true freshman season in 2016.

HIGH SCHOOL/PERSONAL: Prepped at L.W. Higgins (Marrero, LA) HS, where he totaled 124 tackles, 3 sacks, 2 FRs and 1 FF...Played on both sides of the ball as a DE, DT and FB...Was a two-time first-team All-District selection...Lettered in football, baseball and basketball...Played both first and third base for the baseball team.

— NICHOLS' COMMUNITY IMPACT —

- Participated in the Baltimore Ravens' annual organization-wide volunteer day to establish new educational spaces at Baltimore City's Franklin Square Elementary/Middle School (2022)...Fully funded by the Ravens Foundation, Inc., the \$200,000 investment projectfeatured multiple renovations with the goal to provide inspiring and engaging learning spaces in Baltimore City...The event was coordinated in partnership with Heart of America, a national nonprofit focused on educational equity through space transformation and resource distribution
- Assisted with director of player engagement Jameel McClain's 53 Families Foundation Football & Fitness Clinic (2022)

| | | | RA | YSH. | ΑD | NIC | CHOLS | S' NFI | L REL | GULAF | R SEA | SON | DEFE | NSI | /E S | TATI | STIL | CS | | | | | | | | | |
|--------|--------|----|----|------|-----|------|-------|--------|-------|-------|-------|-------|-------|------|------|------|------|------------|------|-----|----|---|----|----|----|-----|---|
| | | | | | | | T/ | ACKLE | S | | | ı | NTERC | EPTI | ONS | | | FUM | BLES | ; | | | ST | | | MIS | C |
| DATE | TEAM | GP | GS | TK | S | Α | TFL | YDS | SK | YDS | QBH | NO | YDS | LG | TD | PD | FF | FR | TD | YDS | TK | S | Α | FF | FR | S | Α |
| 2022 | Ravens | 1 | 0 | 4 | 1 | 3 | 0 | 0 | 0.0 | 0.0 | 0 | 0 | 0 | 0 | 0 | 0 | 0 | 0 | 0 | 0 | 0 | 0 | 0 | 0 | 0 | 0 | 0 |
| NFL TO | TALS | 1 | 0 | 4 | 1 | 3 | 0 | 0 | 0.0 | 0.0 | 0 | 0 | 0 | 0 | 0 | 0 | 0 | 0 | 0 | 0 | 0 | 0 | 0 | 0 | 0 | 0 | 0 |
| | | | F | RAY! | SH/ | 10 I | NICHO | JLS' N | IFL F | POSTS | EASO | IN DE | EFENS | IVE | STA | TIST | ICS | | | | | | | | | | |
| | | | | | | | T/ | ACKLE | S | | | I | NTERC | EPTI | ONS | | | FUM | BLES | | | | ST | | | MIS | C |
| DATE | TEAM | GP | GS | TK | S | Α | TFL | YDS | SK | YDS | QBH | NO | YDS | LG | TD | PD | FF | FR | TD | YDS | TK | S | Α | FF | FR | S | Α |
| 2022 | Ravens | 0 | 0 | 0 | 0 | 0 | 0 | 0 | 0.0 | 0.0 | 0 | 0 | 0 | 0 | 0 | 0 | 0 | 0 | 0 | 0 | 0 | 0 | 0 | 0 | 0 | 0 | 0 |
| NFL TO | TALS | 0 | 0 | 0 | 0 | 0 | 0 | 0 | 0.0 | 0.0 | 0 | 0 | 0 | 0 | 0 | 0 | 0 | 0 | 0 | 0 | 0 | 0 | 0 | 0 | 0 | 0 | 0 |

RAYSHAD NICHOLS' SINGLE-GAME HIGHS: DEFENSIVE

Total Tackles 4 vs. Pittsburgh Steelers, Jan 01, 2023

91 RAYSHAD NICHOLS

RAYSHAD NICHOLS' 2022 GXG REGULAR-SEASON STATISTICS (RAVENS)

| | | | | | | T. | ACKLE | S | | | ı | NTERC | EPTIC | ONS | - 1 | FUME | BLES | | | ; | ST | | | MIS | C | | |
|---------|---------------|-----|----|---|---|-----|-------|-----|-----|-----|----|-------|-------|---------|-----|------|------|-----|----|---|----|----|----|-----|---|------|-------|
| DATE | OPPONENT | P/S | TK | S | Α | SK | YDS | TFL | YDS | QBH | NO | YDS | LG | TD PD | FF | FR | TD | YDS | TK | S | Α | FF | FR | S | Α | W/L | SCORE |
| 09/11 | at Jets | | | | | | | | | | | PRA | CTICE | SQUAD | | | | | | | | | | | | W | 24-9 |
| 09/18 | Dolphins | | | | | | | | | | | PRA | CTICE | SQUAD | | | | | | | | | | | | L | 38-42 |
| 09/25 | at Patriots | | | | | | | | | | | PRA | CTICE | SQUAD | | | | | | | | | | | | W | 37-26 |
| 10/02 | Bills | | | | | | | | | | | PRA | CTICE | SQUAD | | | | | | | | | | | | L | 20-23 |
| 10/09 | Bengals | | | | | | | | | | | PRA | CTICE | SQUAD | | | | | | | | | | | | W | 19-17 |
| 10/16 | at Giants | | | | | | | | | | | PRA | CTICE | SQUAD | | | | | | | | | | | | L | 20-24 |
| 10/23 | Browns | | | | | | | | | | | PRA | CTICE | SQUAD | | | | | | | | | | | | W | 23-20 |
| 10/27 | at Buccaneers | | | | | | | | | | | PRA | CTICE | SQUAD | | | | | | | | | | | | W | 27-22 |
| 11/07 | at Saints | | | | | | | | | | | PRA | CTICE | SQUAD | | | | | | | | | | | | W | 27-13 |
| 11/20 | Panthers | | | | | | | | | | | PRA | CTICE | SQUAD | | | | | | | | | | | | W | 13-3 |
| 11/27 | at Jaguars | | | | | | | | | | | PRA | CTICE | SQUAD | | | | | | | | | | | | L | 27-28 |
| 12/04 | Broncos | | | | | | | | | | | PRA | CTICE | SQUAD | | | | | | | | | | | | W | 10-9 |
| 12/11 | at Steelers | | | | | | | | | | | PRA | CTICE | SQUAD | | | | | | | | | | | | W | 16-14 |
| 12/17 | at Browns | | | | | | | | | | | PRA | CTICE | SQUAD | | | | | | | | | | | | L | 3-13 |
| 12/24 | Falcons | | | | | | | | | | | PRA | CTICE | SQUAD | | | | | | | | | | | | W | 17-9 |
| 01/01 | Steelers | Р | 4 | 1 | 3 | 0.0 | 0.0 | 0 | 0 | 0 | 0 | 0 | 0 | 0 0 | 0 | 0 | 0 | 0 | 0 | 0 | 0 | 0 | 0 | 0 | 0 | L | 13-16 |
| 01/08 | at Bengals | | | | | | | | | | | ON I | NACT | VE LIST | | | | | | | | | | | | L | 16-27 |
| 2022 TO | TALS | 1-0 | 4 | 1 | 3 | 0.0 | 0.0 | 0 | 0 | 0 | 0 | 0 | 0 | 0 0 | 0 | 0 | 0 | 0 | 0 | 0 | 0 | 0 | 0 | 0 | 0 | 10-7 | |

RAYSHAD NICHOLS' 2022 GXG POSTSEASON STATISTICS [RAVENS]

| | | | | | | Т | ACKL | ES | | | I | NTERC | EPT | ONS | | | FUM | BLE | S | | | ST | | | MIS | SC. | | |
|---------|------------|-----|----|---|---|-----|------|-----|-----|-----|----|-------|------|------|-----|----|-----|-----|-----|----|---|----|----|----|-----|-----|-----|-------|
| DATE | OPPONENT | P/S | TK | S | Α | SK | YDS | TFL | YDS | QBH | NO | YDS | LG | TD | PD | FF | FR | TD | YDS | TK | S | Α | FF | FR | S | Α | W/L | SCORE |
| 01/15 | at Bengals | | | | | | | | | | | PRA | CTIC | E SQ | UAD | | | | | | | | | | | | L | 17-24 |
| 2022 TC | TALS | | 0 | 0 | 0 | 0.0 | 0.0 | 0 | 0 | 0 | 0 | 0 | 0 | 0 | 0 | 0 | 0 | 0 | 0 | 0 | 0 | 0 | 0 | 0 | 0 | 0 | 0-1 | |



- Activated off the Non-Football Injury (NFI) list to the active roster on 11/1/22
- Designated for return from the Non-Football Injury (NFI) list on 10/12/22
- Placed on Non-Football Injury (NFI) list on 8/31/22
- David Ojabo was selected by the Ravens in the second round (45th overall) of the 2022 NFL Draft...Declared for the draft following his junior season at Michigan

— CAREER HIGHLIGHTS —

- Appeared in two games as a rookie in 2022 after being activated from NFI on 11/1...Tallied 1 sack and 1 FF on a strip-sack at Cin. (1/8/23)
- Recorded his first-career quarterback takedown and FF on a third-quarter strip-sack of Joe Burrow (recovered by ILB Patrick Queen) at Cin. (1/8/23)

- PERSONAL -

- Born in Nigeria and moved to Aberdeen, Scotland in 2007 before coming to the U.S. for high school
- Was a high school teammate of Ravens OLB Odafe Oweh at Blair Academy (Blairstown, NJ)...Originally grew up playing soccer and basketball, before transitioning to football his junior year of high school
- Won the 2018 Prep School State title in the 100-meter dash with a personal best time of 10.93 seconds
- Majored in English at Michigan
- Last name is pronounced: oh-JOBB-oh

2022: (BALTIMORE RAVENS – 2/0, 1/0)

- Appeared in two games after being activated from NFI on 11/1...Tallied 1 sack and 1 FF on a strip-sack at Cin. (1/8/23)
- Recorded his first-career quarterback takedown and FF on a third-quarter strip-sack of Joe Burrow (recovered by ILB Patrick Queen) at Cin. (1/8/23)
- Saw action on defense and special teams in his NFL debut at Cle. (12/17)

— COLLEGE —

- Played in 20 career games (seven starts) at Michigan, where he recorded 36 tackles (25 solo), including 12 TFL, 11 sacks, 5 FFs, 1 FR and 3 PD...Helped lead Michigan to an appearance in the 2021 College Football Playoff semifinal against Georgia in the Orange Bowl
- Was part of a Wolverine's defense in 2021 that permitted the nation's eighth-fewest points per game (17.4) in 2021, also allowing the 16th-best opponent passer rating (118.4)
- In 2021, his 11 sacks tied for fourth most in Michigan's single-season record book, while his 5 FFs set a singleseason school record
- His college honors include: second-team All-American by AP & CBS Sports (2021); first-team All-Big Ten by coaches and media (2021); Michigan's Most Improved Player, Defense (2021); second-team Academic All-American by CoSIDA (2021); Academic All-District 5 by CoSIDA (2021); two-time Academic All-Big Ten (2020-21)

— HIGH SCHOOL —

- Prepped at Blair Academy (Blairstown, NJ), where he was a two-year starter at DE...Originally came to Blair Academy his sophomore year and participated in soccer and basketball before taking up football as a junior
- Produced 68 tackles, 14.5 sacks and 3 FFs in two seasons...As a senior in 2018, registered 33 tackles, 8.5 sacks and 1 FF
- In his first season playing organized football as a junior in 2017, recorded 35 tackles, 6 sacks and 2 FFs in seven games
- Earned 2018 Mid-Atlantic Prep League first-team and 2017 MAPI second-team All-Conference honors

— OJABO'S COMMUNITY IMPACT —

- Participated in the Baltimore Ravens' annual organization-wide volunteer day to build a state-of-the-art playground and provide significant upgrades at Morrell Park Elementary/Middle School and Recreation Center in Baltimore City (2023)...The construction and renovation project marks a \$200,000 community investment fully funded by the Ravens Foundation, Inc., in partnership with KABOOM!, Heart of America, Baltimore City Public Schools and Baltimore City Recreation and Park
- Joined teammates and Ravens President, Sashi Brown for the ribbon cutting ceremony of the new Ravens-themed playground in Northwest Regional Park (2022)

90 DAVID OJABO

DAVID OJABO'S NFL REGULAR SEASON DEFENSIVE STATISTICS **TACKLES** INTERCEPTIONS **FUMBLES** 2022 Ravens 2 0 1 1 0 0 1.0 5.0 0 0 0 0 0 1 0 0 0 0 0 0 0 0 **NFL TOTALS** 2 1 1 0 0 0 1.0 0 0 0 0 0 0 0 0 0 0 0 0 0 0 0 5.0 0 1 1


| | | | | DA | VID | 0, | IABO' | 'S NFI | . PO: | STSE | 4 <i>50N</i> | DEF | ENSIV | E S | TATI | STIC | 5 | | | | | | | | | | |
|--------|--------|----|----|----|-----|----|-------|--------|-------|------|--------------|-----|-------|------|------|------|----|-----|------|-----|----|---|----|----|----|-----|---|
| | | | | | | | T/ | CKLES | S | | | I | NTERC | EPTI | ONS | | | FUM | BLES | | | | ST | | | MIS | С |
| DATE | TEAM | GP | GS | TK | S | Α | TFL | YDS | SK | YDS | QBH | NO | YDS | LG | TD | PD | FF | FR | TD | YDS | TK | S | Α | FF | FR | S | Α |
| 2022 | Ravens | 1 | 0 | 0 | 0 | 0 | 0 | 0 | 0.0 | 0.0 | 0 | 0 | 0 | 0 | 0 | 0 | 0 | 0 | 0 | 0 | 0 | 0 | 0 | 0 | 0 | 0 | 0 |
| NFL TO | TALS | 1 | 0 | 0 | 0 | 0 | 0 | 0 | 0.0 | 0.0 | 0 | 0 | 0 | 0 | 0 | 0 | 0 | 0 | 0 | 0 | 0 | 0 | 0 | 0 | 0 | 0 | 0 |

DAVID OJABO'S 2022 GXG REGULAR-SEASON STATISTICS (RAVENS)

| | | | | | | T. | ACKLE | S | | | II | NTERC | EPTI | ONS | | F | UME | LES | | | | ST | | | MIS | C | | |
|---------|---------------|-----|----|---|---|-----|-------|-----|-----|-----|----|-------|-------|--------|----|----|-----|------|-----|----|---|----|----|----|-----|---|------|-------|
| DATE | OPPONENT | P/S | TK | S | Α | SK | YDS | TFL | YDS | QBH | NO | YDS | LG | TD F | D | FF | FR | TD ' | YDS | TK | S | Α | FF | FR | S | Α | W/L | SCORE |
| 09/11 | at Jets | | | | | | | | | | | RES | SERVI | /NFIN | 1 | | | | | | | | | | | | W | 24-9 |
| 09/18 | Dolphins | | | | | | | | | | | RES | SERVI | /NFIN | 1 | | | | | | | | | | | | L | 38-42 |
| 09/25 | at Patriots | | | | | | | | | | | RES | SERVI | /NFIN | 1 | | | | | | | | | | | | W | 37-26 |
| 10/02 | Bills | | | | | | | | | | | RES | SERVI | /NFIN | 1 | | | | | | | | | | | | L | 20-23 |
| 10/09 | Bengals | | | | | | | | | | | RES | SERVI | /NFIN | 1 | | | | | | | | | | | | W | 19-17 |
| 10/16 | at Giants | | | | | | | | | | | RES | SERVI | /NFIN | 1 | | | | | | | | | | | | L | 20-24 |
| 10/23 | Browns | | | | | | | | | | | RES | SERVI | /NFIN | 1 | | | | | | | | | | | | W | 23-20 |
| 10/27 | at Buccaneers | | | | | | | | | | | RES | SERVI | /NFIN | 1 | | | | | | | | | | | | W | 27-22 |
| 11/07 | at Saints | | | | | | | | | | | ON II | NACT | IVE LI | ST | | | | | | | | | | | | W | 27-13 |
| 11/20 | Panthers | | | | | | | | | | | ON II | NACT | IVE LI | ST | | | | | | | | | | | | W | 13-3 |
| 11/27 | at Jaguars | | | | | | | | | | | ON II | NACT | IVE LI | ST | | | | | | | | | | | | L | 27-28 |
| 12/04 | Broncos | | | | | | | | | | | ON II | NACT | IVE LI | ST | | | | | | | | | | | | W | 10-9 |
| 12/11 | at Steelers | | | | | | | | | | | ON II | NACT | IVE LI | ST | | | | | | | | | | | | W | 16-14 |
| 12/17 | at Browns | Р | 0 | 0 | 0 | 0.0 | 0.0 | 0 | 0 | 0 | 0 | 0 | 0 | 0 | 0 | 0 | 0 | 0 | 0 | 0 | 0 | 0 | 0 | 0 | 0 | 0 | L | 3-13 |
| 12/24 | Falcons | | | | | | | | | | | | NAC | ΊVΕ | | | | | | | | | | | | | W | 17-9 |
| 01/01 | Steelers | | | | | | | | | | | | NAC | ΊVΕ | | | | | | | | | | | | | L | 13-16 |
| 01/08 | at Bengals | Р | 1 | 1 | 0 | 1.0 | 5.0 | 0 | 0 | 1 | 0 | 0 | 0 | 0 | 0 | 1 | 0 | 0 | 0 | 0 | 0 | 0 | 0 | 0 | 0 | 0 | L | 16-27 |
| 2022 TC | TALS | 2-0 | 1 | 1 | 0 | 1.0 | 5.0 | 0 | 0 | 1 | 0 | 0 | 0 | 0 | 0 | 1 | 0 | 0 | 0 | 0 | 0 | 0 | 0 | 0 | 0 | 0 | 10-7 | |

DAVID OJABO'S 2022 GXG POSTSEASON STATISTICS (RAVENS)

| | | | | | | Т | ACKL | ES | | | ll. | NTERC | EPT | IONS | ; | | FUM | IBLES | S | | | ST | | | MIS | SC | | |
|---------|------------|-----|----|---|---|-----|------|-----|-----|-----|-----|-------|-----|------|----|----|-----|-------|-----|----|---|----|----|----|-----|----|-----|-------|
| DATE | OPPONENT | P/S | TK | S | Α | SK | YDS | TFL | YDS | QBH | NO | YDS | LG | TD | PD | FF | FR | TD | YDS | TK | S | Α | FF | FR | S | Α | W/L | SCORE |
| 01/15 | at Bengals | Р | 0 | 0 | 0 | 0.0 | 0.0 | 0 | 0 | 0 | 0 | 0 | 0 | 0 | 0 | 0 | 0 | 0 | 0 | 0 | 0 | 0 | 0 | 0 | 0 | 0 | L | 17-24 |
| 2022 TO | TALS | 1-0 | 0 | 0 | 0 | 0.0 | 0.0 | 0 | 0 | 0 | 0 | 0 | 0 | 0 | 0 | 0 | 0 | 0 | 0 | 0 | 0 | 0 | 0 | 0 | 0 | 0 | 0-1 | |



 Odafe Oweh was selected by the Ravens in the first round (31st overall) of the 2021 NFL Draft...Was the second of two Ravens' picks (WR Rashod Bateman, 27th) in the round...Declared for the draft following his redshirt sophomore season at Penn State

- NFL HONORS -

- PFWA All-Rookie Team (2021)
- AFC Defensive Player of the Week (Week 2, 2021)

— CAREER HIGHLIGHTS —

- Played in 15 games (two starts) in his rookie campaign (2021), posting 33 tackles, 5 TFL, 5 sacks (second most on the team) and 15 QBHs (tied, Tyus Bowser, for second on the team)...Also recorded a team-high 3 FFs and 2 FRs, helping Baltimore produce the NFL's No. 1 rush defense (84.5 ypg)...Joined Terrell Suggs (2003) as the only Ravens in team history to produce at least 5 sacks, multiple forced FFs and multiple FRs in their rookie campaign
- Tallied 3 solo tackles, 1 TFL, 1 QBH and the first FF and FR of his career, en route to earning AFC Defensive Player of the Week honors, in the 36-35 win vs. KC (9/19/21)...Knocked the ball loose from RB Clyde Edwards-Helaire and recovered the fumble with 1:26 left to play and the Ravens protecting a one-point lead...His QBH earlier in the game forced an errant pass and led to a CB Tavon Young INT...Became the fourth Baltimore rookie to win Defensive Player of the Week, joining LB Patrick Queen (Week 5, 2020), S Chad Williams (Week 13, 2002) and LB Ray Lewis (Week 1, 1996)

- PERSONAL -

- Ran a 4.36-second 40-yard dash at Penn State's Pro Day
- Comes from a family of Nigerian descent and hopes to one day travel to the country to help with various construction projects...Oweh grew up in New Jersey, but both of his parents are from Nigeria...Father, Henry, was born in Nigeria, while his mother, Tania, moved there when she was 7...Odafe is a name with roots in the Urhobo tribe, Henry's ethnic group, which primarily resides in Southwest Nigeria...The name means "a wealthy individual"
- Was a skilled high school basketball player and didn't start playing organized football until his junior year of high school
- Enjoys drawing as a hobby
- Name is pronounced: uh-DAH-fay, OH-way

2022: (BALTIMORE RAVENS – 17/6, 1/0)

- Made six starts in 17 games, tallying 43 tackles, 7 TFL, 3 sacks, 1 FF and 1 FR...Helped Baltimore's defense rank in the Top 5 in four categories: No. 3 in points allowed per game (18.5), No. 3 in defensive red zone TD% (46.4), No. 3 in rushing yards per game (92.1) and No. 4 in third-down efficiency (34.9%)
- Registered 2 tackles and a sack (-6 yards) in his postseason debut at Cin. in the Wild Card Playoff (1/15)...Helped Baltimore hold the Bengals to 234 total yards
- Tallied a half-sack (OLB Justin Houston) at Cin. (1/8/23)
- Registered a half-sack at Cle. (12/17), teaming with ILB Patrick Queen for the QB takedown...Baltimore's defense limited Cleveland to 5-of-15 (33.3%) on third down and a 1of-4 (25%) red zone TD efficiency
- Recorded a third-down sack (-5 yards) to force a Denver punt in the fourth quarter of the 10-9 win vs. Den (12/4)...Baltimore's defense limited Denver to 272 total yards and 2-of-12 (16.7%) on third down, also conceding zero trips inside the red zone for the first time this season
- Registered a FR (forced by Calais Campbell), which led to a TD on the ensuing possession, in the 23-20 win vs. Cle. (10/23)...Baltimore's defense limited the Browns to 2-of-11 (18.2%) on third down
- Recorded a team- and career-high 7 tackles (6 solo), 1 key third-down sack (-12 yards) and 1 FF (recovered by S Marcus Williams) vs. Buf. (10/2)...Baltimore's defense limited the Bills who entered the contest No. 3 in scoring (30.3 ppg) and No. 1 on third down (61.0%) to 23 points and 4-of-11 (36.4%) on third-down conversion opportunities

2021: (BALTIMORE RAVENS – 15/2)

- Played in 15 games (two starts) as a rookie, posting 33 tackles, 5 TFL, 5 sacks (second most on the team) and 15 QBHs (tied, Tyus Bowser, for second on the team)...Also recorded a team-high 3 FFs and 2 FRs, helping Baltimore produce the NFL's No. 1 rush defense (84.5 ypg)
- Posted 5 tackles vs. Cle. (12/12), as Baltimore's defense held the Browns to 0 points and just 95 yards in the second half
- Recorded a career-high 5 tackles and 1 PD vs. Pit. (12/5)
- Recorded 2 tackles, 1 sack, 1 OBH, 1 FF and 1 FR in the 16-10 win vs. Cle. (11/28), as Baltimore limited the Browns to a season-low 40 rushing yards...With a sack-fumble of WR Jarvis Landry, who attempted to pass from the Wildcat formation, Oweh joined OLB Terrell Suggs (2003) as the only Ravens rookies in team history to produce at least 5 sacks, multiple forced FFs and at least 1 FR in a rookie campaign

99 ODAFE OWEH

- Registered 4 tackles, 1 sack, 2 TFL and 3 QBHs vs. Mia. (11/11)...His sack marked his fourth of the season and ties for the most by a rookie Raven since 2016 (OLB Matt Judon)
- Tallied 3 tackles, 1 sack, 2 QBH and 1 FF in the 31-25 win vs. Ind. (10/11), as Baltimore limited Indianapolis to 1-of-4 (25%) in the red zone...Became first Ravens rookie to produce 3 sacks and 2 FF through the first five games of a career
- Posted 1 tackle, 1 sack, 1 TFL and 2 QBH in the 23-7 win at Den. (10/3), as Baltimore's defense pitched a second-half shutout and limited the Broncos to a season-low 256 total yards
- Tallied 4 tackles and 1 QBH in his first-career start in the 19-17 win at Det. (9/26)
- Tallied 3 solo tackles, 1 TFL, 1 QBH and the first FF and FR of his career, en route to earning AFC Defensive Player of the Week honors, in the 36-35 win vs. KC (9/19)...Knocked the ball loose from RB Clyde Edwards-Helaire and recovered the fumble with 1:26 left to play and the Ravens protecting a one-point lead...His QBH earlier in the game forced an errant pass and led to a CB Tavon Young INT
- Made his NFL debut, posting 2 tackles (both solo) and 1 sack at LV (9/13)...His sack forced a Raiders' FGA as time expired in the first half...Led NFL rookie defenders with 4 QB pressures in Week One

— COLLEGE HIGHLIGHTS —

- In 24 career games (eight starts), posted 63 tackles (37 solo), 13.5 TFL, 7 sacks, 2 PD and 2 FFs
- In his final season (2020) at Penn State, tallied a career-high 38 tackles (20 solo), including 6.5 TFL and 1 PD
- Collected a career-high 5 sacks, adding 21 tackles, 2 FFs and 1 PD, as a redshirt freshman in 2019
- Earned several collegiate honors, including first-team All-Big
 Ten by league coaches (2020), second-team All-Big Ten by
 The Associated Press (2020), second-team All-Big Ten by Pro
 Football Focus (2020), third-team All-Big Ten by Phil Steele
 (2020) and Big Ten Freshman of the Week following the
 Michigan State game (10/26/19)
- Majored in communication arts and sciences at Penn State

- HIGH SCHOOL -

- Prepped at Blair Academy (Blairstown, NJ), where he twice lettered in football and played basketball
- Was teammates and friends with Baltimore's 2022 secondround draft choice OLB David Ojabo at Blair Academy
- Named first-team All-Mid-Atlantic Prep League after recording 60 tackles, 13 sacks and 10 TFL as a senior
- Earned second-team All-MAPL honors as a junior after posting 42 tackles, 7 sacks and 5 TFL



— OWEH'S COMMUNITY IMPACT —

- Treated families from J.O.Y. Baltimore to a holiday shopping Spree at Old Navy (2022)
- Joined teammates to distribute Thanksgiving turkeys and sides to community members in Baltimore (2022)
- Participated in My Cause My Cleats to benefit the Sickle Cell Association of New Jersey and raise awareness for Sickle Cell Anemia (2022)
- Attended the Ravens High School Football Showdown at Franklin High School to interact and give encouragement to both male and female student athletes (2022)
- Participated in the Baltimore Ravens' annual organization-wide volunteer day to establish new educational spaces at Baltimore City's Franklin Square Elementary/Middle School (2022)
- Participated in annual Play Like a Raven Football Clinic, hosted at M&T Bank Stadium (2022)
- Participated in the "Help Bag Hunger Day" shopping event to support food insecure families in Baltimore (2021)
- Joined teammates to play games during the Ravens' A Purple Evening (2021)
- Joined teammates to distribute Thanksgiving turkeys and sides to community members at Hilton Rec Center in Baltimore (2021)
- Supported teammate Anthony Levine Sr.'s 4Every1 Foundation bowling event (2021)

| | | | | 10 A E | E N | IA/E | u'e i | JEL D | celli | AR SI | | ı nc | CENC | IVE I | CT A | TICT | ire | | | | | | | | | |
|--------|--------|----|----|--------|------|------|-------|---------|-------|-------|-------|------|--------|-------|------|--------|-----|------|------|-----|----|---|----|----|----|------|
| | | | L | IUAF | 'E U | VVE | וכח | VI L KI | CUUL | AR JI | .AJUI | V UC | FENJ | IVE : | JIA | 1 13 1 | ILJ | | | | | | | | | |
| | | | | | | | T | ACKLES | 3 | | | | INTER | CEPT | IONS | ; | | FUM | BLES | S | | | ST | | | MISC |
| DATE | TEAM | GP | GS | TK | S | Α | TFL | YDS | SK | YDS | QBH | NO | YDS | LG | TD | PD | FF | FR | TD | YDS | TK | S | Α | FF | FR | S |
| 2021 | Ravens | 15 | 2 | 33 | 23 | 10 | 5 | 19 | 5.0 | 25.0 | 15 | 0 | 0 | 0 | 0 | 1 | 3 | 2 | 0 | 0 | 0 | 0 | 0 | 0 | 0 | 0 |
| 2022 | Ravens | 17 | 6 | 43 | 30 | 13 | 7 | 29 | 3.0 | 23.5 | 11 | 0 | 0 | 0 | 0 | 0 | 1 | 1 | 0 | 0 | 0 | 0 | 0 | 0 | 0 | 0 |
| NFL TO | TALS | 32 | 8 | 76 | 53 | 23 | 12 | 48 | 8.0 | 48.5 | 26 | 0 | 0 | 0 | 0 | 1 | 4 | 3 | 0 | 0 | 0 | 0 | 0 | 0 | 0 | 0 |
| | | | | | | | | | | | | | | | | | | | | | | | | | | |
| | | | | 00 | AFE | OV | VEH' | S NFL | POS | TSEA | SON C | IEFE | NSIV | E ST. | ATIS | TIC | 5 | | | | | | | | | |
| | | | | | | | | | | | | | | | | | | | | | | | | | | |
| | | | | | | | TA | CKLES | | | | | ITERCI | | | | | FUMI | _ | | | | ST | | | MISC |
| DATE | TEAM | GP | GS | TK | S | Α | TFL | YDS | SK | YDS | QBH | NO | YDS | LG | TD | PD | FF | FR | TD | YDS | TK | S | Α | FF | FR | S. |
| 2022 | Ravens | 1 | 0 | 2 | 2 | 0 | 1 | 6 | 1.0 | 6.0 | 1 | 0 | 0 | 0 | 0 | 0 | 0 | 0 | 0 | 0 | 0 | 0 | 0 | 0 | 0 | 0 |
| NFL TO | TALS | 1 | 0 | 2 | 2 | 0 | 1 | 6 | 1.0 | 6.0 | 1 | 0 | 0 | 0 | 0 | 0 | 0 | 0 | 0 | 0 | 0 | 0 | 0 | 0 | 0 | 0 |

99 ODAFE OWEH

ODAFE OWEH'S SINGLE-GAME HIGHS: DEFENSIVE

Total Tackles7 vs. Buffalo Bills, Oct 02, 2022Forced Fumbles1 vs. Buffalo Bills, Oct 02, 2022Solo Tackles6 vs. Buffalo Bills, Oct 02, 2022...3 more at 1.

Sacks 1.0 vs. Denver Broncos, Dec 04, 2022 Fumble Recoveries 1 vs. Cleveland Browns, Oct 23, 2022

...6 more at 1.0. ...2 more at 1.

Passes Defensed1 at Pittsburgh Steelers, Dec 05, 2021Tackles For Loss2 at Miami Dolphins, Nov 11, 2021

ODAFE OWEH'S SINGLE-GAME HIGHS - POSTSEASON: DEFENSIVE

Total Tackles 2 at Cincinnati Bengals, Jan 15, 2023 **Solo Tackles** 2 at Cincinnati Bengals, Jan 15, 2023

ODAFE OWEH'S 2022 GXG REGULAR-SEASON STATISTICS (RAVENS)

| | | | | | | TA | CKLES | ; | | | IN. | TERCI | EPTI | ONS | | I | FUMI | BLES | ; | | 5 | T | | | MIS | C | | |
|---------|---------------|------|----|----|----|-----|-------|-----|-----|-----|-----|-------|------|-----|----|----|------|------|-----|----|---|-----|----|----|-----|---|------|-------|
| DATE | OPPONENT | P/S | TK | S | Α | SK | YDS | TFL | YDS | QBH | NO | YDS | LG | TD | PD | FF | FR | TD | YDS | TK | S | A I | FF | FR | S | Α | W/L | SCORE |
| 09/11 | at Jets | S | 2 | 2 | 0 | 0.0 | 0.0 | 0 | 0 | 0 | 0 | 0 | 0 | 0 | 0 | 0 | 0 | 0 | 0 | 0 | 0 | 0 | 0 | 0 | 0 | 0 | W | 24-9 |
| 09/18 | Dolphins | S | 3 | 3 | 0 | 0.0 | 0.0 | 1 | 4 | 0 | 0 | 0 | 0 | 0 | 0 | 0 | 0 | 0 | 0 | 0 | 0 | 0 | 0 | 0 | 0 | 0 | L | 38-42 |
| 09/25 | at Patriots | Р | 5 | 3 | 2 | 0.0 | 0.0 | 0 | 0 | 0 | 0 | 0 | 0 | 0 | 0 | 0 | 0 | 0 | 0 | 0 | 0 | 0 | 0 | 0 | 0 | 0 | W | 37-26 |
| 10/02 | Bills | S | 7 | 6 | 1 | 1.0 | 12.0 | 1 | 12 | 2 | 0 | 0 | 0 | 0 | 0 | 1 | 0 | 0 | 0 | 0 | 0 | 0 | 0 | 0 | 0 | 0 | L | 20-23 |
| 10/09 | Bengals | S | 4 | 2 | 2 | 0.0 | 0.0 | 1 | 0 | 0 | 0 | 0 | 0 | 0 | 0 | 0 | 0 | 0 | 0 | 0 | 0 | 0 | 0 | 0 | 0 | 0 | W | 19-17 |
| 10/16 | at Giants | Р | 2 | 2 | 0 | 0.0 | 0.0 | 0 | 0 | 0 | 0 | 0 | 0 | 0 | 0 | 0 | 0 | 0 | 0 | 0 | 0 | 0 | 0 | 0 | 0 | 0 | L | 20-24 |
| 10/23 | Browns | Р | 3 | 1 | 2 | 0.0 | 0.0 | 0 | 0 | 2 | 0 | 0 | 0 | 0 | 0 | 0 | 1 | 0 | 0 | 0 | 0 | 0 | 0 | 0 | 0 | 0 | W | 23-20 |
| 10/27 | at Buccaneers | Р | 1 | 1 | 0 | 0.0 | 0.0 | 0 | 0 | 1 | 0 | 0 | 0 | 0 | 0 | 0 | 0 | 0 | 0 | 0 | 0 | 0 | 0 | 0 | 0 | 0 | W | 27-22 |
| 11/07 | at Saints | Р | 2 | 1 | 1 | 0.0 | 0.0 | 1 | 1 | 0 | 0 | 0 | 0 | 0 | 0 | 0 | 0 | 0 | 0 | 0 | 0 | 0 | 0 | 0 | 0 | 0 | W | 27-13 |
| 11/20 | Panthers | Р | 1 | 0 | 1 | 0.0 | 0.0 | 0 | 0 | 1 | 0 | 0 | 0 | 0 | 0 | 0 | 0 | 0 | 0 | 0 | 0 | 0 | 0 | 0 | 0 | 0 | W | 13-3 |
| 11/27 | at Jaguars | Р | 0 | 0 | 0 | 0.0 | 0.0 | 0 | 0 | 0 | 0 | 0 | 0 | 0 | 0 | 0 | 0 | 0 | 0 | 0 | 0 | 0 | 0 | 0 | 0 | 0 | L | 27-28 |
| 12/04 | Broncos | Р | 1 | 1 | 0 | 1.0 | 5.0 | 1 | 5 | 1 | 0 | 0 | 0 | 0 | 0 | 0 | 0 | 0 | 0 | 0 | 0 | 0 | 0 | 0 | 0 | 0 | W | 10-9 |
| 12/11 | at Steelers | Р | 2 | 2 | 0 | 0.0 | 0.0 | 1 | 0 | 0 | 0 | 0 | 0 | 0 | 0 | 0 | 0 | 0 | 0 | 0 | 0 | 0 | 0 | 0 | 0 | 0 | W | 16-14 |
| 12/17 | at Browns | Р | 2 | 0 | 2 | 0.5 | 2.5 | 0 | 0 | 1 | 0 | 0 | 0 | 0 | 0 | 0 | 0 | 0 | 0 | 0 | 0 | 0 | 0 | 0 | 0 | 0 | L | 3-13 |
| 12/24 | Falcons | Р | 3 | 3 | 0 | 0.0 | 0.0 | 0 | 0 | 0 | 0 | 0 | 0 | 0 | 0 | 0 | 0 | 0 | 0 | 0 | 0 | 0 | 0 | 0 | 0 | 0 | W | 17-9 |
| 01/01 | Steelers | S | 4 | 3 | 1 | 0.0 | 0.0 | 1 | 7 | 2 | 0 | 0 | 0 | 0 | 0 | 0 | 0 | 0 | 0 | 0 | 0 | 0 | 0 | 0 | 0 | 0 | L | 13-16 |
| 01/08 | at Bengals | S | 1 | 0 | 1 | 0.5 | 4.0 | 0 | 0 | 1 | 0 | 0 | 0 | 0 | 0 | 0 | 0 | 0 | 0 | 0 | 0 | 0 | 0 | 0 | 0 | 0 | L | 16-27 |
| 2022 TO | TALS | 17-6 | 43 | 30 | 13 | 3.0 | 23.5 | 7 | 29 | 11 | 0 | 0 | 0 | 0 | 0 | 1 | 1 | 0 | 0 | 0 | 0 | 0 | 0 | 0 | 0 | 0 | 10-7 | |

ODAFE OWEH'S 2022 GXG POSTSEASON STATISTICS (RAVENS)

| | | | | | | T. | ACKLI | ES | | | II | NTERC | EPT | ONS | ; | | FUM | BLES | S | | | ST | | | MIS | C | | |
|---------|------------|-----|----|---|---|-----|-------|-----|-----|-----|----|-------|-----|-----|----|----|-----|------|-----|----|---|----|----|----|-----|---|-----|-------|
| DATE | OPPONENT | P/S | TK | S | Α | SK | YDS | TFL | YDS | QBH | NO | YDS | LG | TD | PD | FF | FR | TD | YDS | TK | S | Α | FF | FR | S | Α | W/L | SCORE |
| 01/15 | at Bengals | Р | 2 | 2 | 0 | 1.0 | 6.0 | 1 | 6 | 1 | 0 | 0 | 0 | 0 | 0 | 0 | 0 | 0 | 0 | 0 | 0 | 0 | 0 | 0 | 0 | 0 | L | 17-24 |
| 2022 TO | TALC | 1 0 | 2 | 2 | Λ | 1 0 | 6.0 | 1 | - | 1 | _ | ^ | ^ | ^ | Λ | 0 | ^ | ^ | Λ | ^ | ^ | Λ | ^ | 0 | ^ | 0 | 0 1 | |



VETERANS

- Re-signed with Baltimore on 3/21/23
- Claimed by Baltimore on 8/31/22
- Waived by the Jets on 8/30/22
- Signed to the Jets' active roster from the practice squad on 9/21/21
- Activated from the practice squad (standard elevation) on 9/12/21 (at Car.) and 9/19/21 (vs. NE)
- Signed to the Jets' practice squad on 9/1/21
- Released by the Jets on 8/31/21
- Signed with the Jets on 3/23/21
- Waived by Bills on 1/19/21
- Placed on Injured Reserve (quadriceps) on 11/13/20
- Activated from Injured Reserve/Designated for Return on 11/7/20
- Designated to return from Injured Reserve on 10/28/20
- Placed on Injured Reserve (quadriceps) on 10/12/20
- Signed a Reserve/Future contract with the Bills on 1/6/20
- Signed to the Bills' practice squad on 10/29/19
- Waived by the Falcons on 8/31/19
- Signed with the Falcons as an undrafted rookie free agent on 4/27/19

— CAREER HIGHLIGHTS —

- Spent time with the Falcons (2019 training camp), Bills (2019-20) and Jets (2021) prior to his 2022 Baltimore arrival
- Played in 17 games (one start) with the Jets in 2021, totaling 20 tackles (8 solo), 1 sack, 2 TFL and 1 FR...Also added 11 ST tackles, finishing with the second most on the team...Was one of just four defensive players to appear in all 17 games for the Jets
- Made his NFL debut and played in two games with the Bills in 2020...Limited to two games after two stints on Injured Reserve, seeing action on special teams for the league's fourth-ranked unit in *Football Outsiders' DVOA* ratings, a metric for analyzing each play against NFL averages based on several variables

— PERSONAL —

- Phillips' journey includes spending a year away from football after high school while taking online courses at Mott (Flint, MI) Community College, before enrolling at Garden City (KS) Community College and returning to the football field...Transferred to Illinois in 2017 after initially committing to Arizona
- Considers Floyd Mayweather his favorite athlete, citing his winning mentality

- Is motivated to help his hometown of Highland Park, MI
- Began playing football at 6 years old

2022: (BALTIMORE RAVENS – 16/0, 1/0)

 Played in 16 contests, recording 5 ST tackles and helping Baltimore's special teams rank No. 3 in Football Outsiders' DVOA rating

2021: (NEW YORK JETS – 17/1)

- Appeared in all 17 games (one start), totaling 20 tackles (8 solo), 1 sack, 2 TFL and 1 FR...Also added 11 ST tackles, finishing with the second most on the team...Was one of just four defensive players to appear in all 17 games for the Jets
- Posted 7 tackles (3 solo), his first-career sack and a singlegame high 2 TFL at NE (10/24)...His sack was the Jets' only QB takedown of the game
- Registered his first-career FR, returning a goal-line fumble 34 yards to his team's 37-yard line at Den. (9/26)...It marked the Jets' longest FR-return since LB Bart Scott's 38-yarder in 2012 (11/18/12 at STL)
- Recorded a career-high 8 tackles (2 solo), while adding 3 more ST tackles in his Jets debut, at Car. (9/12)...His 8 tackles also tied (S Marcus Maye) for a team high

2020: (BUFFALO BILLS – 2/0, 0/0, INJURED RESERVE)

- Limited to two games after two stints on Injured Reserve, seeing action on special teams for the league's fourth-ranked unit in Football Outsiders' DVOA ratings, a metric for analyzing each play against NFL averages based on several variables
- Made his NFL debut in the season-opening 27-17 win vs. NYJ (9/13), seeing action on special teams

2019: (BUFFALO BILLS – 0/0, 0/0)

• Signed to the Bills' practice squad on 10/29, where he remained for the rest of the season, after originally entering the NFL as a rookie free agent with the Atlanta Falcons

— COLLEGE —

 Played in 23 games (21 starts) at linebacker over two seasons with Illinois (2017-18), posting 180 tackles (91 solo), 2.5 sacks, 4 INTs, 5 PD, 1 FF and 1 FR...Enrolled at Garden City (KS) Community College (2015-16) before committing to Illinois, where he helped lead the Broncbusters to a 2016 NJCAA National Championship...Played for current Houston Texans head coach Lovie Smith at Illinois

53 DEL'SHAWN PHILLIPS

- Appearing in 12 games (11 starts) as a senior defensive captain for Illinois (2018), recorded a team-high 95 tackles (45 solo) and 4 INTs, while adding 1.5 sacks, 3 PD, 1 FF and 1 FR, en route to earning All-Big Ten honorable mention and Academic All-Big Ten recognition...Posted his first-career sack at Nebraska (11/10)
- As a junior in 2017, saw action in 11 games (10 starts), leading Illinois with 85 tackles (46 solo), while adding 1 sack, 4 TFL and 2 PD...Ranked No. 8 in the Big Ten with 7.7 tackles per game...Recorded a career-high 16 tackles (7 solo) vs. Ball State (9/2)
- Was part of a Garden City Community College team that won the 2016 NJCAA National Championship, leading the Broncbusters with 95 tackles (52 solo), 12.5 TFL and 2 FFs, while also adding 2 sacks, 3 INTs, 4 PD and 1 FR

- At Garden City in 2015, posted 72 tackles (45 solo), 7 sacks, 12.5 TFL. 1 FF and 1 FR
- Graduated from Illinois in August 2019 with a degree in recreation, sport and tourism

- HIGH SCHOOL -

- Prepped at Detroit Cass Tech (MI) HS, where he led Cass Tech to the 2014 Detroit Public School League Championship and garnered All-City honors
- Was also a member of the school's 12-2 state championship team in 2012

— PHILLIPS' COMMUNITY IMPACT —

- Participated in the Baltimore Ravens' annual organization-wide volunteer day to build a state-of-the-art playground and provide significant upgrades at Morrell Park Elementary/Middle School and Recreation Center in Baltimore City (2023)...The construction and renovation project marks a \$200,000 community investment fully funded by the Ravens Foundation, Inc., in partnership with KABOOM!, Heart of America, Baltimore City Public Schools and Baltimore City Recreation and Park
- Participated in Rayens annual Holiday Helpers event at Target to shop for holiday gifts with Baltimore youth in need (2022)

| | | | DEL' | SHA | W۸ | N PH | ILLIP | S' NF | L RE | GULA | R SE | 4 <i>501</i> | N DEF | ENS | IVE : | STA | TIST | 'ICS | | | | | | | | | |
|--------|--------|----|------|-----|----|------|-------|-------|------|------|------|--------------|-------|------|-------|-----|------|------|------|-----|----|---|----|----|----|-----|---|
| | | | | | | | TA | CKLES | ; | | | I | NTERC | EPTI | ONS | | | FUM | BLES | ; | | | ST | | | MIS | С |
| DATE | TEAM | GP | GS | TK | S | Α | TFL | YDS | SK | YDS | QBH | NO | YDS | LG | TD | PD | FF | FR | TD | YDS | TK | S | Α | FF | FR | S | Α |
| 2019 | Bills | 0 | 0 | 0 | 0 | 0 | 0 | 0 | 0.0 | 0.0 | 0 | 0 | 0 | 0 | 0 | 0 | 0 | 0 | 0 | 0 | 0 | 0 | 0 | 0 | 0 | 0 | 0 |
| 2020 | Bills | 2 | 0 | 0 | 0 | 0 | 0 | 0 | 0.0 | 0.0 | 0 | 0 | 0 | 0 | 0 | 0 | 0 | 0 | 0 | 0 | 0 | 0 | 0 | 0 | 0 | 0 | 0 |
| 2021 | Jets | 17 | 1 | 20 | 8 | 12 | 2 | 10 | 1.0 | 8.0 | 1 | 0 | 0 | 0 | 0 | 0 | 0 | 1 | 0 | 34 | 11 | 3 | 8 | 0 | 0 | 0 | 0 |
| 2022 | Ravens | 16 | 0 | 0 | 0 | 0 | 0 | 0 | 0.0 | 0.0 | 0 | 0 | 0 | 0 | 0 | 0 | 0 | 0 | 0 | 0 | 5 | 3 | 2 | 0 | 0 | 0 | 0 |
| NFL TO | TALS | 35 | 1 | 20 | 8 | 12 | 2 | 10 | 1.0 | 8.0 | 1 | 0 | 0 | 0 | 0 | 0 | 0 | 1 | 0 | 34 | 16 | 6 | 10 | 0 | 0 | 0 | 0 |

| | | | DE | L'SI | HAV | VN | PHIL | LIPS' | NFL | POST | TSEAS | SON I | DEFEN | ISIV | E ST. | ATIS | TIC | 5 | | | | | | | | | |
|--------|--------|----|----|------|-----|----|------|-------|-----|------|-------|-------|-------|------|-------|------|-----|-----|------|-----|----|---|----|----|----|-----|---|
| | | | | | | | T/ | CKLE | S | | | | NTERC | EPTI | ONS | | | FUM | BLES | ; | | | ST | | | MIS | C |
| DATE | TEAM | GP | GS | TK | S | Α | TFL | YDS | SK | YDS | QBH | NO | YDS | LG | TD | PD | FF | FR | TD | YDS | TK | S | Α | FF | FR | S | Α |
| 2020 | Bills | 0 | 0 | 0 | 0 | 0 | 0 | 0 | 0.0 | 0.0 | 0 | 0 | 0 | 0 | 0 | 0 | 0 | 0 | 0 | 0 | 0 | 0 | 0 | 0 | 0 | 0 | 0 |
| 2022 | Ravens | 1 | 0 | 0 | 0 | 0 | 0 | 0 | 0.0 | 0.0 | 0 | 0 | 0 | 0 | 0 | 0 | 0 | 0 | 0 | 0 | 1 | 1 | 0 | 0 | 0 | 0 | 0 |
| NFL TO | TALS | 1 | 0 | 0 | 0 | 0 | 0 | 0 | 0.0 | 0.0 | 0 | 0 | 0 | 0 | 0 | 0 | 0 | 0 | 0 | 0 | 1 | 1 | 0 | 0 | 0 | 0 | 0 |

DEL'SHAWN PHILLIPS' SINGLE-GAME HIGHS: DEFENSIVE

Total Tackles Solo Tackles Sacks **Fumble Recoveries** 8 at Carolina Panthers, Sep 12, 2021 3 at New England Patriots, Oct 24, 2021 1.0 at New England Patriots, Oct 24, 2021 1 at Denver Broncos, Sep 26, 2021

Tackles For Loss Special Teams Tackles Longest Opponent's Fumble Return 34 at Denver Broncos, Sep 26, 2021

2 at New England Patriots, Oct 24, 2021 3 at Carolina Panthers, Sep 12, 2021

53 DEL'SHAWN PHILLIPS

DEL'SHAWN PHILLIPS' 2022 GXG REGULAR-SEASON STATISTICS (RAVENS)

| | | | | | | T. | ACKLI | ES | | | IN | ITERC | EPTI | ONS | | ı | FUM | BLES | ; | | | ST | | | MIS | C | | |
|---------|---------------|------|----|---|---|-----|-------|-----|-----|-----|----|-------|------|-------|------|----|-----|------|-----|----|---|----|----|----|-----|---|------|-------|
| DATE | OPPONENT | P/S | TK | S | Α | SK | YDS | TFL | YDS | QBH | NO | YDS | LG | TD | PD | FF | FR | TD | YDS | TK | S | Α | FF | FR | S | Α | W/L | SCORE |
| 09/11 | at Jets | Р | 0 | 0 | 0 | 0.0 | 0.0 | 0 | 0 | 0 | 0 | 0 | 0 | 0 | 0 | 0 | 0 | 0 | 0 | 1 | 1 | 0 | 0 | 0 | 0 | 0 | W | 24-9 |
| 09/18 | Dolphins | Р | 0 | 0 | 0 | 0.0 | 0.0 | 0 | 0 | 0 | 0 | 0 | 0 | 0 | 0 | 0 | 0 | 0 | 0 | 0 | 0 | 0 | 0 | 0 | 0 | 0 | L | 38-42 |
| 09/25 | at Patriots | Р | 0 | 0 | 0 | 0.0 | 0.0 | 0 | 0 | 0 | 0 | 0 | 0 | 0 | 0 | 0 | 0 | 0 | 0 | 1 | 1 | 0 | 0 | 0 | 0 | 0 | W | 37-26 |
| 10/02 | Bills | Р | 0 | 0 | 0 | 0.0 | 0.0 | 0 | 0 | 0 | 0 | 0 | 0 | 0 | 0 | 0 | 0 | 0 | 0 | 1 | 0 | 1 | 0 | 0 | 0 | 0 | L | 20-23 |
| 10/09 | Bengals | Р | 0 | 0 | 0 | 0.0 | 0.0 | 0 | 0 | 0 | 0 | 0 | 0 | 0 | 0 | 0 | 0 | 0 | 0 | 0 | 0 | 0 | 0 | 0 | 0 | 0 | W | 19-17 |
| 10/16 | at Giants | Р | 0 | 0 | 0 | 0.0 | 0.0 | 0 | 0 | 0 | 0 | 0 | 0 | 0 | 0 | 0 | 0 | 0 | 0 | 0 | 0 | 0 | 0 | 0 | 0 | 0 | L | 20-24 |
| 10/23 | Browns | Р | 0 | 0 | 0 | 0.0 | 0.0 | 0 | 0 | 0 | 0 | 0 | 0 | 0 | 0 | 0 | 0 | 0 | 0 | 0 | 0 | 0 | 0 | 0 | 0 | 0 | W | 23-20 |
| 10/27 | at Buccaneers | Р | 0 | 0 | 0 | 0.0 | 0.0 | 0 | 0 | 0 | 0 | 0 | 0 | 0 | 0 | 0 | 0 | 0 | 0 | 0 | 0 | 0 | 0 | 0 | 0 | 0 | W | 27-22 |
| 11/07 | at Saints | Р | 0 | 0 | 0 | 0.0 | 0.0 | 0 | 0 | 0 | 0 | 0 | 0 | 0 | 0 | 0 | 0 | 0 | 0 | 0 | 0 | 0 | 0 | 0 | 0 | 0 | W | 27-13 |
| 11/20 | Panthers | Р | 0 | 0 | 0 | 0.0 | 0.0 | 0 | 0 | 0 | 0 | 0 | 0 | 0 | 0 | 0 | 0 | 0 | 0 | 0 | 0 | 0 | 0 | 0 | 0 | 0 | W | 13-3 |
| 11/27 | at Jaguars | Р | 0 | 0 | 0 | 0.0 | 0.0 | 0 | 0 | 0 | 0 | 0 | 0 | 0 | 0 | 0 | 0 | 0 | 0 | 0 | 0 | 0 | 0 | 0 | 0 | 0 | L | 27-28 |
| 12/04 | Broncos | | | | | | | | | | | II NO | NACT | IVE I | LIST | | | | | | | | | | | | W | 10-9 |
| 12/11 | at Steelers | Р | 0 | 0 | 0 | 0.0 | 0.0 | 0 | 0 | 0 | 0 | 0 | 0 | 0 | 0 | 0 | 0 | 0 | 0 | 0 | 0 | 0 | 0 | 0 | 0 | 0 | W | 16-14 |
| 12/17 | at Browns | Р | 0 | 0 | 0 | 0.0 | 0.0 | 0 | 0 | 0 | 0 | 0 | 0 | 0 | 0 | 0 | 0 | 0 | 0 | 0 | 0 | 0 | 0 | 0 | 0 | 0 | L | 3-13 |
| 12/24 | Falcons | Р | 0 | 0 | 0 | 0.0 | 0.0 | 0 | 0 | 0 | 0 | 0 | 0 | 0 | 0 | 0 | 0 | 0 | 0 | 1 | 0 | 1 | 0 | 0 | 0 | 0 | W | 17-9 |
| 01/01 | Steelers | Р | 0 | 0 | 0 | 0.0 | 0.0 | 0 | 0 | 0 | 0 | 0 | 0 | 0 | 0 | 0 | 0 | 0 | 0 | 0 | 0 | 0 | 0 | 0 | 0 | 0 | L | 13-16 |
| 01/08 | at Bengals | Р | 0 | 0 | 0 | 0.0 | 0.0 | 0 | 0 | 0 | 0 | 0 | 0 | 0 | 0 | 0 | 0 | 0 | 0 | 1 | 1 | 0 | 0 | 0 | 0 | 0 | L | 16-27 |
| 2022 TO | TALS | 16-0 | 0 | 0 | 0 | 0.0 | 0.0 | 0 | 0 | 0 | 0 | 0 | 0 | 0 | 0 | 0 | 0 | 0 | 0 | 5 | 3 | 2 | 0 | 0 | 0 | 0 | 10-7 | |

DEL'SHAWN PHILLIPS' 2022 GXG POSTSEASON STATISTICS (RAVENS)

| | | | | | | Т | ACKLI | ES | | | II | NTERC | EPT | ONS | ; | | FUM | BLES | 3 | | | ST | | | MIS | SC | | |
|---------|------------|-----|----|---|---|-----|-------|-----|-----|-----|----|-------|-----|-----|----|----|-----|------|-----|----|---|----|----|----|-----|----|-----|-------|
| DATE | OPPONENT | P/S | TK | S | Α | SK | YDS | TFL | YDS | QBH | NO | YDS | LG | TD | PD | FF | FR | TD | YDS | TK | S | Α | FF | FR | S | Α | W/L | SCORE |
| 01/15 | at Bengals | Р | 0 | 0 | 0 | 0.0 | 0.0 | 0 | 0 | 0 | 0 | 0 | 0 | 0 | 0 | 0 | 0 | 0 | 0 | 1 | 1 | 0 | 0 | 0 | 0 | 0 | L | 17-24 |
| 2022 TO | TALS | 1-0 | 0 | 0 | 0 | 0.0 | 0.0 | 0 | 0 | 0 | 0 | 0 | 0 | 0 | 0 | 0 | 0 | 0 | 0 | 1 | 1 | 0 | 0 | 0 | 0 | 0 | 0-1 | |



- Placed on Injured Reserve (biceps) on 9/29/22
- Signed a three-year deal with Baltimore on 3/23/22
- Released by Minnesota on 3/15/22
- Activated from Injured Reserve/Designated to Return on 12/4/21
- Designated to Return from Injured Reserve on 12/1/21
- Placed on Injured Reserve (elbow) on 11/13/21
- Placed on Reserve/Opt-Out (due to COVID-19 concerns) on 7/28/20
- Signed a three-year deal with the Vikings as an unrestricted free agent (Bal.) on 3/18/20
- Re-signed with Baltimore on 5/1/19
- Signed with the Ravens as a rookie free agent on 5/6/16

— CAREER HIGHLIGHTS —

- With the Vikings in 2021, totaled 20 tackles (12 solo), 3 sacks, 3 TFL and 1 FF for a defense that finished fourth best on third down (36.4%) and registered the league's secondmost sacks (51).
- In his first stint in Baltimore (2016-19), totaled 151 tackles (90 solo), 3.5 sacks, 4 FRs and 2 PD in 60 games (30 starts) of action for a Ravens defense that ranked No. 1 overall (310.2 ypg), No. 5 against the pass (215.9 ypg) and No. 2 against the run (94.2 ypg) during that span...Baltimore's defense also permitted the NFL's second-fewest points per game (18.6).
- In 2019, totaled 35 tackles, a half-sack and 1 FR, helping Baltimore's defense rank No. 3 in points (17.6) and No. 4 in yards (300.6) allowed per game...Was also a key cog in the Ravens' No. 5 rushing defense (93.4 ypg)
- In 2018, posted 32 tackles and a PD for the league's No. 1 overall (292.9 ypg) and No. 2 scoring (17.9 ppg) defense...The Ravens allowed the NFL's fourth-fewest rushing yards per game (82.9)
- Recorded 49 tackles, 1 sack and 2 FRs in his second season (2017), starting 13 games for a unit that led the league in takeaways (34) and INTs (22) and finished ranked 12th overall (325.1 ypg)
- Appeared in all 16 games as a rookie in 2016, helping anchor the league's fifth-ranked defense (89.4 ypg)
- Was the only undrafted rookie free agent to make the Ravens' roster in Week 1 of the 2016 season
- In 2016, finished second among rookie NFL DTs (DeForest Buckner, SF, 43) with 35 tackles (19 solo)

— PERSONAL —

- Squatted 725 pounds while in college
- Loves to listen to jazz music, naming Bonnie James as one of his favorite artists
- Favorite player growing up was DT Gilbert Brown...Also modeled his game after DTs Vince Wilfork and B.J. Raii
- Traveled with 30 NFL players to Israel during the 2018 offseason, playing football with children who have disabilities during the visit
- Favorite way to relax during the offseason is by fishing and spending time at the beach

2022: (BALTIMORE RAVENS – 3/3, 0/0, INJURED RESERVE)

- Started all three of his games played, recording 6 tackles, 1 QBH and 1 FF, before suffering a season-ending biceps injury Week 3 at NE (9/25)
- Notched 3 tackles (2 solo), 1 QBH and his second-career FF (first as a Raven) in the 24-9 season-opening win at NYJ (9/11)...Baltimore's defense limited New York to 2-of-14 (14.3%) on third down

2021: (MINNESOTA VIKINGS – 8/8)

- Started in all eight games he saw action in, totaling 20 tackles (12 solo), 3 sacks, 3 TFL and 1 FF for a defense that finished fourth best on third down (36.4%) and registered the league's second-most sacks (51).
- Posted 3 tackles (1 solo), 1 TFL and 1 QBH in the 17-9 victory at Chi. (12/12)
- Registered 3 tackles (2 solo), 1 sack and 1 FF vs. Pit. (12/9)...His takedown QB Ben Roethlisberger, was his third sack of the season, marking a new career high
- Matched his single-game high with 7 tackles (3 solo) and tallied a career-high 2 sacks in his Vikings debut at Cin. (9/12)

2020: (VIKINGS – 0/0, COVID-19 OPT-OUT)

• Opted out of the 2020 season due to COVID-19 concerns

2019: (BALTIMORE RAVENS – 14/14, 1/1)

- Totaled 35 tackles, a half-sack and 1 FR, helping Baltimore's defense rank No. 3 in points (17.6) and No. 4 in yards (300.6) allowed per game...Was also a key cog in the Ravens' No. 5 rushing defense (93.4 ypg)
- Posted 2 tackles in the 30-16 win at Sea. (10/20)
- Part of a defense that limited the Bengals to 250 yards in the 23-17 victory vs. Cin. (10/13)
- Part of a defense that allowed just 269 total yards in the 26-23 OT victory at Pit. (10/6)...Posted 4 tackles
- Totaled 4 tackles (3 solo) at KC (9/22)

58 MICHAEL PIERCE

- Posted 2 solo tackles for a defense that limited the Cardinals to 20 rushing yards and 2-of-11 (18%) on third down in the 23-17 win vs. Ari. (9/15)
- Registered 3 tackles (2 solo), including 1 TFL, for a defense that allowed just 200 yards of offense in the 59-10, seasonopening 59-10 victory at Mia. (9/8)

2018: (BALTIMORE RAVENS – 14/2, 1/0)

- Posted 32 tackles (20 solo) and a PD for the league's No. 1 overall (292.9 ypg) and No. 2 scoring (17.9 ppg) defense...The Ravens allowed the NFL's fourth-fewest rushing yards per game (82.9)
- Posted 2 tackles (1 solo) in the Wild Card vs. LAC (1/6/19), before leaving the game with an elbow injury
- Registered 2 tackles (1 solo) for a defense that limited the Chargers to a season-low 198 total yards, including just 51 rushing, in the 22-10 win at LAC (12/22)
- Recorded 1 TFL as part of a defense that held the Falcons to just 131 yards, including 34 rushing, in the 26-16 win at Atl. (12/2)...The 131 mark the fewest by a Falcons team since 1999 (105 at SF)
- Posted 2 tackles and a PD helping the Ravens hold the Bengals to 255 total yards – including 48 rushing – in the 24-21 win vs. Cin. (11/18)
- Produced 4 tackles (3 solo) and a FR vs. NO (10/21), helping limit the Saints to just 205 passing yards
- Registered 2 tackles for a defense that posted franchise records in sacks (11) and passing yards allowed (51) – also permitting the second-fewest total yards (106) in team history – in the 21-0 shutout win at Ten. (10/14)
- Was inactive (foot) at Cle. (10/7) and vs. Den. (9/23)
- Registered 1 tackle for a defense that limited Buffalo to just 153 total yards, including just 33 yards and 0 first downs in the first half, in the season-opening 47-3 win vs. Buf. (9/9)

2017: (BALTIMORE RAVENS – 16/13)

- Posted a career-best 49 tackles, 1 sack and 2 FRs for a unit that led the league in both takeaways (34) and INTs (22) and finished ranked 12th overall (325.1 ypg)
- Registered 6 tackles in the 44-20 win vs. Det. (12/3)
- Posted 3 tackles for a unit that produced 3 turnovers and permitted 66 rushing yards in a 23-16 win vs. Hou. (11/27)
- Recorded 3 tackles for a defense that forced 5 turnovers, registered 6 sacks and posted its third shutout of the season in a 23-0 win at GB (11/19)
- Produced 6 tackles (all solo) and 1 FR on a S Eric Weddle FF vs. Chi. (10/15)
- Notched a career-high-tying 7 tackles (5 solo) vs. Pit. (10/1)
- Posted his first-career FR, 1 sack and 4 tackles for a defense that posted the 11th shutout in franchise history in the 20-0 season-opening victory at Cin. (9/10)

2016: (BALTIMORE RAVENS – 16/1)

- Finished second among rookie DTs (DeForest Buckner, SF, 43) with 35 tackles (19 solo), adding 2 sacks (-9 yards) and 1 PD for a defense that allowed the NFL's fifth-fewest rushing yards (89.4 ypg) and ranked seventh overall (322.1 ypg)
- Tallied a career-high 7 tackles at Cin. (1/1/17)
- Made his first-career start and had 5 tackles at Dal. (11/20)
- Registered 1 TFL and his first-career PD for a defense that limited the Browns to 144 yards of total offense in a 28-7 win vs. Cle. (11/10)
- Tallied his second-career sack (-3 yards) and established a then-career-high 5 tackles (3 solo) at NYJ (10/23)
- Posted 3 stops and 1 TFL as part of a defense that held the Giants to 38 rushing yards and didn't allow a rushing first down for the fifth time in franchise history at NYG (10/16)
- Recorded 3 tackles (2 solo) as part of a front seven that allowed just 60 rushing yards vs. Was. (10/9)
- Posted his first-career sack for a "D" that posted a shutout in the final three quarters in a 25-20, come-from-behind win at Cle. (9/18)...The 20-point turnaround marked the Ravens' second-largest comeback victory in team history
- Pierce was the only undrafted rookie free agent to make the Ravens' Week 1 roster

— COLLEGE —

- Played in 47 career collegiate games (32 starts), racking up 145 tackles, 3.5 sacks and 24 TFL
- As a senior in 2015, tallied 48 tackles (27 solo), 2.5 sacks (-19 yards) and 9 TFL (-34 yards), earning first-team All-Southern Conference
- Named second-team All-SoCon as a junior by both the league's coaches and media after starting all 11 games and producing 35 tackles (26 solo), 5 TFL and 1 sack in 2014... Also carried the ball 4 times for 3 yards, posting 2 TDs in goal-line situations
- Played in 13 games (11 starts) as a sophomore, racking up 47 tackles (24 solo), 5 TFL and 1 sack
- Transferred to Samford after two seasons at Tulane, where he earned Conference USA All-Freshman honors after tallying 15 tackles, including 9 solo

— HIGH SCHOOL —

- Two-year letterman at Daphne (AL) HS, where he helped lead the Trojans to a combined 21-8 record, including a 15-0 campaign and a state championship as a senior
- Named first-team All-State and All-District while garnering 1st & 10 Club Defensive Player of the Year as a senior

58 MICHAEL PIERCE



— PIERCE'S COMMUNITY IMPACT —

- Joined Jameel McClain's 53 Families Thanksgiving event to serve a warm meal to families in need during the holiday (2022)
- Joined teammates to distribute Thanksgiving turkeys and sides to community members in Baltimore (2022)
- Attended the Ravens 14th annual Holiday Helpers event at Target to shop for gifts with Baltimore youth in need (2018)
- Participated in the team's PLAY 60 All Abilities Clinic with over 100 athletes from Special Olympics Maryland (2018)
- Teamed with the Ravens and Verizon Wireless to "Pass it Forward" by visiting White Marsh Volunteer Fire Station (2018)
- Participated in the Ravens' Hometown Huddle for a day of play at the UA House in downtown Baltimore (2018)
- Participated in the team's KaBoom! community playground build in the Douglass Homes neighborhood (2018)
- Joined teammates to sign autographs and play games during the Ravens' A Purple Evening (2017-18)
- Helped distribute coats and warm weather gear to residents at the annual Helping Up Mission coat distribution (2017)
- Attended Anthony Levine Sr.'s Celebrity Bowling fundraiser (2017) and Jameel McClain's 53 Families Thanksgiving event (2018)

| | | | MI | CHAE | L PIL | ERCL | 'S N | FL RE | GUL | AR SI | EASO! | N DE | FENS | IVE | STA | TIST | TICS | | | | | | | | | | |
|--------|---------|----|----|------|-------|------|------|-------|-----|-------|-------|------|-------|------|-----|------|------|-----|------|-----|----|---|----|----|----|-----|---|
| | | | | | | | TAC | KLES | | | | II | NTERC | EPTI | ONS | | | FUM | BLES | ; | | | ST | | | MIS | C |
| DATE | TEAM | GP | GS | TK | S | Α | TFL | YDS | SK | YDS | QBH | NO | YDS | LG | TD | PD | FF | FR | TD | YDS | TK | S | Α | FF | FR | S | Α |
| 2016 | Ravens | 16 | 1 | 35 | 19 | 16 | 5 | 15 | 2.0 | 9.0 | 5 | 0 | 0 | 0 | 0 | 1 | 0 | 0 | 0 | 0 | 0 | 0 | 0 | 0 | 0 | 0 | 0 |
| 2017 | Ravens | 16 | 13 | 49 | 32 | 17 | 2 | 8 | 1.0 | 5.0 | 3 | 0 | 0 | 0 | 0 | 0 | 0 | 2 | 0 | 0 | 0 | 0 | 0 | 0 | 0 | 0 | 0 |
| 2018 | Ravens | 14 | 2 | 32 | 20 | 12 | 4 | 7 | 0.0 | 0.0 | 2 | 0 | 0 | 0 | 0 | 1 | 0 | 1 | 0 | 0 | 0 | 0 | 0 | 0 | 0 | 0 | 0 |
| 2019 | Ravens | 14 | 14 | 35 | 19 | 16 | 2 | 5 | 0.5 | 3.5 | 3 | 0 | 0 | 0 | 0 | 0 | 0 | 1 | 0 | 2 | 0 | 0 | 0 | 0 | 0 | 0 | 0 |
| 2020 | Vikings | 0 | 0 | 0 | 0 | 0 | 0 | 0 | 0.0 | 0.0 | 0 | 0 | 0 | 0 | 0 | 0 | 0 | 0 | 0 | 0 | 0 | 0 | 0 | 0 | 0 | 0 | 0 |
| 2021 | Vikings | 8 | 8 | 20 | 12 | 8 | 3 | 15 | 3.0 | 20.0 | 4 | 0 | 0 | 0 | 0 | 0 | 1 | 0 | 0 | 0 | 0 | 0 | 0 | 0 | 0 | 0 | 0 |
| 2022 | Ravens | 3 | 3 | 6 | 4 | 2 | 0 | 0 | 0.0 | 0.0 | 1 | 0 | 0 | 0 | 0 | 0 | 1 | 0 | 0 | 0 | 0 | 0 | 0 | 0 | 0 | 0 | 0 |
| NFL TO | TALS | 71 | 41 | 177 | 106 | 71 | 16 | 50 | 6.5 | 37.5 | 18 | 0 | 0 | 0 | 0 | 2 | 2 | 4 | 0 | 2 | 0 | 0 | 0 | 0 | 0 | 0 | 0 |

| | | | | MICI | HAL | EL F | PIERC | E'S N | IFL P | OSTS | EASO | N DE | FENS | IVE | STA | TIST | ICS | | | | | | | | | | |
|--------|--------|----|----|------|-----|------|-------|-------|-------|------|------|------|-------|-----|------|------|-----|-----|------|-----|----|---|----|----|----|-----|---|
| | | | | | | | T/ | CKLE | S | | | ı | NTERC | EPT | IONS | | | FUM | BLES | ; | | | ST | | | MIS | C |
| DATE | TEAM | GP | GS | TK | S | Α | TFL | YDS | SK | YDS | QBH | NO | YDS | LG | TD | PD | FF | FR | TD | YDS | TK | S | Α | FF | FR | S | Α |
| 2018 | Ravens | 1 | 0 | 2 | 1 | 1 | 0 | 0 | 0.0 | 0.0 | 0 | 0 | 0 | 0 | 0 | 0 | 0 | 0 | 0 | 0 | 0 | 0 | 0 | 0 | 0 | 0 | 0 |
| 2019 | Ravens | 1 | 1 | 5 | 2 | 3 | 0 | 0 | 0.0 | 0.0 | 0 | 0 | 0 | 0 | 0 | 0 | 0 | 0 | 0 | 0 | 0 | 0 | 0 | 0 | 0 | 0 | 0 |
| 2022 | Ravens | 0 | 0 | 0 | 0 | 0 | 0 | 0 | 0.0 | 0.0 | 0 | 0 | 0 | 0 | 0 | 0 | 0 | 0 | 0 | 0 | 0 | 0 | 0 | 0 | 0 | 0 | 0 |
| NFL TO | TALS | 2 | 1 | 7 | 3 | 4 | 0 | 0 | 0.0 | 0.0 | 0 | 0 | 0 | 0 | 0 | 0 | 0 | 0 | 0 | 0 | 0 | 0 | 0 | 0 | 0 | 0 | 0 |

MICHAEL PIERCE'S SINGLE-GAME HIGHS: DEFENSIVE

Total Tackles 7 at Cincinnati Bengals, Sep 12, 2021 **Forced Fumbles** 1 at New York Jets, Sep 11, 2022 ...1 more at 1.

...2 more at 7.

Solo Tackles 6 vs. Chicago Bears, Oct 15, 2017 **Fumble Recoveries** 1 vs. Pittsburgh Steelers, Dec 29, 2019 Sacks 2.0 at Cincinnati Bengals, Sep 12, 2021 ...3 more at 1.

Passes Defensed 1 vs. Cincinnati Bengals, Nov 18, 2018 **Tackles For Loss** 2 at Cincinnati Bengals, Sep 12, 2021

> ...1 more at 2. ...1 more at 1.

Longest Opponent's Fumble Return 2 vs. Pittsburgh Steelers, Dec 29, 2019

MICHAEL PIERCE'S SINGLE-GAME HIGHS - POSTSEASON: DEFENSIVE

Total Tackles 5 vs. Tennessee Titans, Jan 11, 2020 **Solo Tackles** 2 vs. Tennessee Titans, Jan 11, 2020

58 MICHAEL PIERCE

MICHAEL PIERCE'S 2022 GXG REGULAR-SEASON STATISTICS [RAVENS]

| | | | | | | T. | ACKLI | ES | | | IN | TERC | EPT | ONS | | | FUM | BLES | 3 | | ; | ST | | | MIS | C | | |
|---------|---------------|-----|----|---|---|-----|-------|-----|-----|-----|----|------|-----|------|-----|----|-----|------|-----|----|---|----|----|----|-----|---|------|-------|
| DATE | OPPONENT | P/S | TK | S | Α | SK | YDS | TFL | YDS | QBH | NO | YDS | LG | TD | PD | FF | FR | TD | YDS | TK | S | A | FF | FR | S | Α | W/L | SCORE |
| 09/11 | at Jets | S | 3 | 2 | 1 | 0.0 | 0.0 | 0 | 0 | 1 | 0 | 0 | 0 | 0 | 0 | 1 | 0 | 0 | 0 | 0 | 0 | 0 | 0 | 0 | 0 | 0 | W | 24-9 |
| 09/18 | Dolphins | S | 3 | 2 | 1 | 0.0 | 0.0 | 0 | 0 | 0 | 0 | 0 | 0 | 0 | 0 | 0 | 0 | 0 | 0 | 0 | 0 | 0 | 0 | 0 | 0 | 0 | L | 38-42 |
| 09/25 | at Patriots | S | 0 | 0 | 0 | 0.0 | 0.0 | 0 | 0 | 0 | 0 | 0 | 0 | 0 | 0 | 0 | 0 | 0 | 0 | 0 | 0 | 0 | 0 | 0 | 0 | 0 | W | 37-26 |
| 10/02 | Bills | | | | | | | | | | | INJU | RED | RESE | RVĖ | | | | | | | | | | | | L | 20-23 |
| 10/09 | Bengals | | | | | | | | | | | INJU | RED | RESE | RVE | | | | | | | | | | | | W | 19-17 |
| 10/16 | at Giants | | | | | | | | | | | INJU | RED | RESE | RVE | | | | | | | | | | | | L | 20-24 |
| 10/23 | Browns | | | | | | | | | | | INJU | RED | RESE | RVE | | | | | | | | | | | | W | 23-20 |
| 10/27 | at Buccaneers | | | | | | | | | | | INJU | RED | RESE | RVE | | | | | | | | | | | | W | 27-22 |
| 11/07 | at Saints | | | | | | | | | | | INJU | RED | RESE | RVE | | | | | | | | | | | | W | 27-13 |
| 11/20 | Panthers | | | | | | | | | | | INJU | RED | RESE | RVE | | | | | | | | | | | | W | 13-3 |
| 11/27 | at Jaguars | | | | | | | | | | | INJU | RED | RESE | RVE | | | | | | | | | | | | L | 27-28 |
| 12/04 | Broncos | | | | | | | | | | | INJU | RED | RESE | RVE | | | | | | | | | | | | W | 10-9 |
| 12/11 | at Steelers | | | | | | | | | | | INJU | RED | RESE | RVE | | | | | | | | | | | | W | 16-14 |
| 12/17 | at Browns | | | | | | | | | | | INJU | RED | RESE | RVE | | | | | | | | | | | | L | 3-13 |
| 12/24 | Falcons | | | | | | | | | | | INJU | RED | RESE | RVE | | | | | | | | | | | | W | 17-9 |
| 01/01 | Steelers | | | | | | | | | | | INJU | RED | RESE | RVE | | | | | | | | | | | | L | 13-16 |
| 01/08 | at Bengals | | | | | | | | | | | INJU | RED | RESE | RVE | | | | | | | | | | | | L | 16-27 |
| 2022 TO | TALS | 3-3 | 6 | 4 | 2 | 0.0 | 0.0 | 0 | 0 | 1 | 0 | 0 | 0 | 0 | 0 | 1 | 0 | 0 | 0 | 0 | 0 | 0 | 0 | 0 | 0 | 0 | 10-7 | |

MICHAEL PIERCE'S 2022 GXG POSTSEASON STATISTICS [RAVENS]

| | | | | | | Т | ACKL | ES | | | II | NTERC | EPT | ONS | | | FUM | BLES | S | | | ST | | | MIS | C | | |
|---------|------------|-----|----|---|---|-----|------|-----|-----|-----|----|-------|-----|------|-----|----|-----|------|-----|----|---|----|----|----|-----|---|-----|-------|
| DATE | OPPONENT | P/S | TK | S | Α | SK | YDS | TFL | YDS | QBH | NO | YDS | LG | TD | PD | FF | FR | TD | YDS | TK | S | Α | FF | FR | S | Α | W/L | SCORE |
| 01/15 | at Bengals | | | | | | | | | | | INJU | RED | RESE | RVE | | | | | | | | | | | | L | 17-24 |
| 2022 TC | TALS | | 0 | 0 | 0 | 0.0 | 0.0 | 0 | 0 | 0 | 0 | 0 | 0 | 0 | 0 | 0 | 0 | 0 | 0 | 0 | 0 | 0 | 0 | 0 | 0 | 0 | 0-1 | |



 James Proche II was selected by the Ravens in the sixth round (201st overall) of the 2020 NFL Draft

— HONORS —

PFWA All-Rookie Team as a punt returner (2020)

— CAREER HIGHLIGHTS —

- Appeared in 14 games in 2021, tallying career highs in receptions (16) and receiving yards (202) for the the NFL's sixth-ranked offense (378.8 ypg)...Added 2 KORs for 22 yards, helping Baltimore's special teams rank No. 1 in Football Outsiders' DVOA rating
- Saw action in 14 games as a rookie in 2020, contributing mostly on special teams (as the primary punt returner for most of the year)...Returned 23 punts for 198 yards (8.6 avg), while adding 1 reception for 14 yards...Earned PFWA All-Rookie special teams honors
- Registered his first-career NFL catch, gaining 14 yards on a third-and-7 in the third guarter vs. Ten. (11/22/20)
- In his NFL debut, posted 2 PRs for 26 yards, including a 17-yarder, in the season-opening win vs. Cle. (9/13/20)

- PERSONAL -

- Mentored by Hall of Fame CB Deion Sanders...Spent two years at Prime Prep Academy (TX), co-founded by Sanders, before transferring to DeSoto (TX) HS for his senior year of high school
- Nickname is "Channel 3"
- Is an avid photographer
- Originally grew up playing soccer
- Graduated with a degree in sociology
- Last name is pronounced: pro-SHAY

2022: (BALTIMORE RAVENS – 15/0, 1/0)

 Saw action in 15 games (no starts), securing 8 receptions for 62 yards and fielding 4 punts for 24 yards

2021: (BALTIMORE RAVENS – 14/0)

- Appeared in 14 games, tallying career highs in receptions (16) and receiving yards (202) for the the NFL's sixth-ranked offense (378.8 ypg)...Added 2 KORs for 22 yards, helping Baltimore's special teams rank No. 1 in Football Outsiders' DVOA rating
- Recorded a career-high 7 catches for 76 yards, while adding 22 yards on 2 KORs at Cin. (12/26)
- Produced 5 receptions for 74 yards, including a career-long 32-yard gain on third down in the fourth quarter, in the 23-7 win at Den. (10/3)

2020: (BALTIMORE RAVENS – 14/0, 0/0)

- Saw action in 14 games as a rookie, contributing mostly on special teams (as the primary punt returner for most of the year)...Returned 23 punts for 198 yards (8.6 avg), while adding 1 reception for 14 yards...Earned PFWA All-Rookie special teams honors
- Registered his first-career NFL catch, gaining 14 yards on a third-and-7 in the third quarter vs. Ten. (11/22)
- In his NFL debut, posted 2 PRs for 26 yards, including a 17yarder, in the season-opening win vs. Cle. (9/13)

— COLLEGE —

- Appeared in 50 games (41 starts) in his four-year career as a Mustang (2016-19)
- He set SMU career records for receptions (301), receiving yards (3,949), receiving TDs (39), all-purpose yards (4,996) and consecutive games with a receiving TD (12)
- In 2019, registered an FBS-leading 111 reception
- Also tallied a team-high 1,225 receiving yards (13th in FBS) and 15 TDs (fourth in FBS) in 2019
- As a junior in 2018, led the AAC and was in the Top 12 nationally in receptions per game (7.8, fifth), receiving TDs (12, eighth), receiving yards per game (99.9, 10th) and receiving yards (1,199, 12th)
- Tallied 31 KORs (615 yards) and 50 PRs (382 yards) in four seasons at Southern Methodist
- Averaged 13.1 yards per catch and 79.0 receiving yards per game during his SMU career
- Grabbed an 86-yard reception at UCF, tying for the sixthlongest pass play in school history
- Was named Dave Campbell's Texas Football Offensive Player of the Year (2019) and earned first-team All-AAC (2018-19) honors...Was also named a Biletnikoff Award semifinalist (2019), Earl Campbell Tyler Rose Award semifinalist (2019) and freshman All-American honorable mention by *Campus Insiders* (2016)

— HIGH SCHOOL —

- Finished his prep career at DeSoto (TX) HS, where he caught 18 passes for 335 yards and 1 TD in just seven games in 2014...Added 15 PRs for 227 yards and 1 TD
- A four-star ESPN recruit who ranked as the nation's No. 38 wideout and the No. 52 player in Texas by ESPN.com

10 JAMES PROCHE II



— PROCHE II'S COMMUNITY IMPACT —

- Joined Jameel McClain's 53 Families Thanksgiving event to serve a warm meal to families in need during the holiday (2022)
- Attended the Ravens Crucial Catch event, honoring and interacting with four women from Baltimore's Hope Lodge (2022)
- Joined teammates to sign autographs and play games during the Ravens' A Purple Evening, the team's annual event dedicated to female fans (2022)
- Attended the Ravens High School Football Showdown at South River High School to interact and give encouragement to both male and female student athletes (2022)
- Participated in the Baltimore Ravens' annual organization-wide volunteer day to establish new educational spaces at Baltimore
 City's Franklin Square Elementary/Middle School (2022)...Fully funded by the Ravens Foundation, Inc., the \$200,000
 investment project featured multiple renovations with the goal to provide inspiring and engaging learning spaces in Baltimore
 City...The event was coordinated in partnership with Heart of America, a national nonprofit focused on educational equity
 through space transformation and resource distribution
- Surprised mentors and mentees of 10:12 Sports (2022)
- Attended Daelin Hayes' Mother's Day Dinner and Celebration for the single mothers of the Women's Housing Coalition (2022)
- Supported teammates Marcus Peters and Ronnie Stanley at their Thanksgiving distribution, providing turkeys and sides to families in need (2021)

| | | J | AMES PR | OCHE II'S | NFL REGUL | AR SEASOI | I RUSHINI | G/RECEIV | ING STATI | STICS | | | |
|---------|--------|----|---------|-----------|-----------|-----------|-----------|----------|-----------|-------|-------|----|----|
| | | | | | REC | EIVING | | | | RU | SHING | | |
| DATE | TEAM | GP | GS | NO. | YDS. | AVG. | LG | TD | NO. | YDS. | AVG. | LG | TD |
| 2020 | Ravens | 14 | 0 | 1 | 14 | 14.0 | 14 | 0 | 0 | 0 | 0.0 | 0 | (|
| 2021 | Ravens | 14 | 0 | 16 | 202 | 12.6 | 32 | 0 | 0 | 0 | 0.0 | 0 | (|
| 2022 | Ravens | 15 | 0 | 8 | 62 | 7.8 | 12 | 0 | 0 | 0 | 0.0 | 0 | (|
| NFL TOT | ALS | 43 | 0 | 25 | 278 | 11.1 | 32 | 0 | 0 | 0 | 0.0 | 0 | 0 |

| | | | JAME5 | PROCHE II | 'S NFL POS | TSEASON R | RUSHING/I | RECEIVIN | G STATISTI | C5 | | | |
|--------|--------|----|-------|-----------|------------|-----------|-----------|----------|------------|------|-------|----|----|
| | | | | | REC | EIVING | | | | RU | SHING | | |
| DATE | TEAM | GP | GS | NO. | YDS. | AVG. | LG | TD | NO. | YDS. | AVG. | LG | TD |
| 2020 | Ravens | 0 | 0 | 0 | 0 | 0.0 | 0 | 0 | 0 | 0 | 0.0 | 0 | 0 |
| 2022 | Ravens | 1 | 0 | 0 | 0 | 0.0 | 0 | 0 | 0 | 0 | 0.0 | 0 | 0 |
| NFL TO | TALS | 1 | 0 | 0 | 0 | 0.0 | 0 | 0 | 0 | 0 | 0.0 | 0 | 0 |

| | | | JAMES PR | OCHE II'S NI | FL REGULA | AR SEASOI | N RETURN : | STATISTIC | S | | | |
|--------|--------|------|----------|--------------|-----------|-----------|------------|-----------|-----------|------|----|----|
| | | | KICKOFF | RETURNS | | | | | PUNT RETU | RNS | | |
| DATE | TEAM | RET. | YDS. | AVG. | LG | TD | NO. | FC | YDS. | AVG. | LG | TD |
| 2020 | Ravens | 0 | 0 | 0.0 | 0 | 0 | 23 | 16 | 198 | 8.6 | 20 | 0 |
| 2021 | Ravens | 2 | 22 | 11.0 | 22 | 0 | 0 | 0 | 0 | 0.0 | 0 | 0 |
| 2022 | Ravens | 0 | 0 | 0.0 | 0 | 0 | 4 | 2 | 24 | 6.0 | 9 | 0 |
| NFL TO | TALS | 2 | 22 | 11.0 | 22 | 0 | 27 | 18 | 222 | 8.2 | 20 | 0 |

| | | | JAMES I | PROCHE II'S | NFL POST | SEASON I | RETURN ST. | ATISTICS | | | | |
|--------|--------|------|---------|-------------|----------|----------|------------|----------|------------|------|----|----|
| | | | KICKOFF | RETURNS | | | | | PUNT RETUR | RNS | | |
| DATE | TEAM | RET. | YDS. | AVG. | LG | TD | NO. | FC | YDS. | AVG. | LG | TD |
| 2020 | Ravens | 0 | 0 | 0.0 | 0 | 0 | 0 | 0 | 0 | 0.0 | 0 | 0 |
| 2022 | Ravens | 0 | 0 | 0.0 | 0 | 0 | 2 | 1 | 26 | 13.0 | 16 | 0 |
| NFL TO | ΓALS | 0 | 0 | 0.0 | 0 | 0 | 2 | 1 | 26 | 13.0 | 16 | 0 |

| | | | JAMES PROCE | HE II'S NFL REGULAR | SEASON SPECIAL TI | EAMS STATISTICS | | |
|--------|--------|----|-------------|---------------------|-------------------|-----------------|----|----|
| DATE | TEAM | GP | GS | TK | S | Α | FF | FR |
| 2020 | Ravens | 14 | 0 | 0 | 0 | 0 | 0 | 0 |
| 2021 | Ravens | 14 | 0 | 0 | 0 | 0 | 0 | 0 |
| 2022 | Ravens | 15 | 0 | 3 | 0 | 3 | 0 | 0 |
| NFL TO | TALS | 43 | 0 | 3 | 0 | 3 | 0 | 0 |

10 JAMES PROCHE II

| | | | JAMES P | ROCHE II'S NFL POSTSE, | ASON SPECIAL TEA | MS STATISTICS | | |
|--------|--------|----|---------|------------------------|------------------|---------------|----|----|
| DATE | TEAM | GP | GS | TK | S | A | FF | FR |
| 2020 | Ravens | 0 | 0 | 0 | 0 | 0 | 0 | 0 |
| 2022 | Ravens | 1 | 0 | 0 | 0 | 0 | 0 | 0 |
| NFL TO | TALS | 1 | 0 | 0 | 0 | 0 | 0 | 0 |

JAMES PROCHE II'S SINGLE-GAME HIGHS: RUSHING/RECEIVING

Receptions Receiving Yards Receiving Average Longest Receptions All-Purpose Yards Kickoff Returns Kickoff Return Yards 7 at Cincinnati Bengals, Dec 26, 2021 76 at Cincinnati Bengals, Dec 26, 2021 14.8 at Denver Broncos, Oct 03, 2021 32 at Denver Broncos, Oct 03, 2021 98 at Cincinnati Bengals, Dec 26, 2021 2 at Cincinnati Bengals, Dec 26, 2021 22 at Cincinnati Bengals, Dec 26, 2021

Fair Catches

Punt Return Yards Longest Punt Return Punt Returns Punt Return Average

Longest Kickoff Return 22 at Cincinnati Bengals, Dec 26, 2021 3 at New England Patriots, Nov 15, 2020

...1 more at 3.

43 at Philadelphia Eagles, Oct 18, 2020 20 vs. Jacksonville Jaguars, Dec 20, 2020 5 at Philadelphia Eagles, Oct 18, 2020 9.3 at Washington Football Team, Oct 04, 2020

James Proche II's Single-game Highs - Postseason: Rushing/Receiving

All-Purpose Yards Punt Return Yards

26 at Cincinnati Bengals, Jan 15, 2023 26 at Cincinnati Bengals, Jan 15, 2023 **Longest Punt Return Punt Returns**

16 at Cincinnati Bengals, Jan 15, 2023 2 at Cincinnati Bengals, Jan 15, 2023

JAMES PROCHE II'S 2022 GXG REGULAR-SEASON STATISTICS (RAVENS)

| | | | | REC | EIVING | | | | RUS | SHING | | | | |
|---------|---------------|------|-----|------|--------|----|------------|--------|------|-------|----|----|------|-------|
| DATE | OPPONENT | P/S | NO. | YDS. | AVG. | LG | TD | NO. | YDS. | AVG. | LG | TD | W/L | SCORE |
| 09/11 | at Jets | Р | 0 | 0 | 0.0 | 0 | 0 | 0 | 0 | 0.0 | 0 | 0 | W | 24-9 |
| 09/18 | Dolphins | | | | | 10 | INACTIVE | E LIST | | | | | L | 38-42 |
| 09/25 | at Patriots | | | | | 10 | I INACTIVE | E LIST | | | | | W | 37-26 |
| 10/02 | Bills | Р | 0 | 0 | 0.0 | 0 | 0 | 0 | 0 | 0.0 | 0 | 0 | L | 20-23 |
| 10/09 | Bengals | Р | 1 | 7 | 7.0 | 7 | 0 | 0 | 0 | 0.0 | 0 | 0 | W | 19-17 |
| 10/16 | at Giants | Р | 0 | 0 | 0.0 | 0 | 0 | 0 | 0 | 0.0 | 0 | 0 | L | 20-24 |
| 10/23 | Browns | Р | 0 | 0 | 0.0 | 0 | 0 | 0 | 0 | 0.0 | 0 | 0 | W | 23-20 |
| 10/27 | at Buccaneers | Р | 3 | 24 | 8.0 | 12 | 0 | 0 | 0 | 0.0 | 0 | 0 | W | 27-22 |
| 11/07 | at Saints | Р | 2 | 22 | 11.0 | 12 | 0 | 0 | 0 | 0.0 | 0 | 0 | W | 27-13 |
| 11/20 | Panthers | Р | 0 | 0 | 0.0 | 0 | 0 | 0 | 0 | 0.0 | 0 | 0 | W | 13-3 |
| 11/27 | at Jaguars | Р | 0 | 0 | 0.0 | 0 | 0 | 0 | 0 | 0.0 | 0 | 0 | L | 27-28 |
| 12/04 | Broncos | Р | 2 | 9 | 4.5 | 7 | 0 | 0 | 0 | 0.0 | 0 | 0 | W | 10-9 |
| 12/11 | at Steelers | Р | 0 | 0 | 0.0 | 0 | 0 | 0 | 0 | 0.0 | 0 | 0 | W | 16-14 |
| 12/17 | at Browns | Р | 0 | 0 | 0.0 | 0 | 0 | 0 | 0 | 0.0 | 0 | 0 | L | 3-13 |
| 12/24 | Falcons | Р | 0 | 0 | 0.0 | 0 | 0 | 0 | 0 | 0.0 | 0 | 0 | W | 17-9 |
| 01/01 | Steelers | Р | 0 | 0 | 0.0 | 0 | 0 | 0 | 0 | 0.0 | 0 | 0 | L | 13-16 |
| 01/08 | at Bengals | Р | 0 | 0 | 0.0 | 0 | 0 | 0 | 0 | 0.0 | 0 | 0 | L | 16-27 |
| 2022 TC | TALS | 15-0 | 8 | 62 | 7.8 | 12 | 0 | 0 | 0 | 0.0 | 0 | 0 | 10-7 | |

JAMES PROCHE II'S 2022 GXG POSTSEASON STATISTICS (RAVENS)

| | | | | REC | EIVING | | | | RU: | SHING | | | | |
|---------|------------|-----|-----|------|--------|----|----|-----|------|-------|----|----|-----|-------|
| | | P/S | NO. | YDS. | AVG. | LG | TD | NO. | YDS. | AVG. | LG | TD | W/L | SCORE |
| 01/15 | at Bengals | Р | 0 | 0 | 0.0 | 0 | 0 | 0 | 0 | 0.0 | 0 | 0 | L | 17-24 |
| 2022 TO | TALS | 1-0 | 0 | 0 | 0.0 | 0 | 0 | 0 | 0 | 0.0 | 0 | 0 | 0-1 | |

10 JAMES PROCHE II

JAMES PROCHE II'S 2022 GXG REGULAR-SEASON STATISTICS (RAVENS)

ST

| DATE | OPPONENT | P/S | TK | S | Α | FF | FR | W/L | SCORE |
|---------|---------------|------|----|-------|-------------|----|----|------|-------|
| 09/11 | at Jets | Р | 0 | 0 | 0 | 0 | 0 | W | 24-9 |
| 09/18 | Dolphins | | | ON IN | ACTIVE LIST | | | L | 38-42 |
| 09/25 | at Patriots | | | ON IN | ACTIVE LIST | | | W | 37-26 |
| 10/02 | Bills | Р | 0 | 0 | 0 | 0 | 0 | L | 20-23 |
| 10/09 | Bengals | Р | 0 | 0 | 0 | 0 | 0 | W | 19-17 |
| 10/16 | at Giants | Р | 0 | 0 | 0 | 0 | 0 | L | 20-24 |
| 10/23 | Browns | Р | 0 | 0 | 0 | 0 | 0 | W | 23-20 |
| 10/27 | at Buccaneers | Р | 0 | 0 | 0 | 0 | 0 | W | 27-22 |
| 11/07 | at Saints | Р | 0 | 0 | 0 | 0 | 0 | W | 27-13 |
| 11/20 | Panthers | Р | 0 | 0 | 0 | 0 | 0 | W | 13-3 |
| 11/27 | at Jaguars | Р | 0 | 0 | 0 | 0 | 0 | L | 27-28 |
| 12/04 | Broncos | Р | 0 | 0 | 0 | 0 | 0 | W | 10-9 |
| 12/11 | at Steelers | Р | 0 | 0 | 0 | 0 | 0 | W | 16-14 |
| 12/17 | at Browns | Р | 1 | 0 | 1 | 0 | 0 | L | 3-13 |
| 12/24 | Falcons | Р | 1 | 0 | 1 | 0 | 0 | W | 17-9 |
| 01/01 | Steelers | Р | 1 | 0 | 1 | 0 | 0 | L | 13-16 |
| 01/08 | at Bengals | Р | 0 | 0 | 0 | 0 | 0 | L | 16-27 |
| 2022 TC | TALS | 15-0 | 3 | 0 | 3 | 0 | 0 | 10-7 | |

JAMES PROCHE II'S 2022 GXG POSTSEASON STATISTICS [RAVENS]

ST

| DATE OPPONE | | TK | S | A | FF | FR W/L | SCORE |
|-----------------|-----|----|---|---|----|--------|-------|
| 01/15 at Bengal | s P | 0 | 0 | 0 | 0 | 0 L | 17-24 |
| 2022 TOTALS | 1-0 | 0 | 0 | 0 | 0 | 0 0-1 | |

JAMES PROCHE II'S 2022 GXG REGULAR-SEASON STATISTICS (RAVENS)

| | | | | KICKOFF | RETURNS | | | | I | PUNT RETU | IRNS | | | | |
|---------|---------------|------|-----|---------|---------|----|--------|------------|----|-----------|------|----|----|------|-------|
| DATE | OPPONENT | P/S | RET | YDS | AVG | LG | TD | NO | FC | YDS | AVG | LG | TD | W/L | SCORE |
| 09/11 | at Jets | Р | 0 | 0 | 0.0 | 0 | 0 | 0 | 0 | 0 | 0.0 | 0 | 0 | W | 24-9 |
| 09/18 | Dolphins | | | | | | ON INA | CTIVE LIST | | | | | | L | 38-42 |
| 09/25 | at Patriots | | | | | | ON INA | CTIVE LIST | | | | | | W | 37-26 |
| 10/02 | Bills | Р | 0 | 0 | 0.0 | 0 | 0 | 0 | 0 | 0 | 0.0 | 0 | 0 | L | 20-23 |
| 10/09 | Bengals | Р | 0 | 0 | 0.0 | 0 | 0 | 0 | 0 | 0 | 0.0 | 0 | 0 | W | 19-17 |
| 10/16 | at Giants | Р | 0 | 0 | 0.0 | 0 | 0 | 0 | 0 | 0 | 0.0 | 0 | 0 | L | 20-24 |
| 10/23 | Browns | Р | 0 | 0 | 0.0 | 0 | 0 | 0 | 0 | 0 | 0.0 | 0 | 0 | W | 23-20 |
| 10/27 | at Buccaneers | Р | 0 | 0 | 0.0 | 0 | 0 | 0 | 0 | 0 | 0.0 | 0 | 0 | W | 27-22 |
| 11/07 | at Saints | Р | 0 | 0 | 0.0 | 0 | 0 | 0 | 0 | 0 | 0.0 | 0 | 0 | W | 27-13 |
| 11/20 | Panthers | Р | 0 | 0 | 0.0 | 0 | 0 | 0 | 0 | 0 | 0.0 | 0 | 0 | W | 13-3 |
| 11/27 | at Jaguars | Р | 0 | 0 | 0.0 | 0 | 0 | 0 | 0 | 0 | 0.0 | 0 | 0 | L | 27-28 |
| 12/04 | Broncos | Р | 0 | 0 | 0.0 | 0 | 0 | 0 | 0 | 0 | 0.0 | 0 | 0 | W | 10-9 |
| 12/11 | at Steelers | Р | 0 | 0 | 0.0 | 0 | 0 | 0 | 0 | 0 | 0.0 | 0 | 0 | W | 16-14 |
| 12/17 | at Browns | Р | 0 | 0 | 0.0 | 0 | 0 | 0 | 0 | 0 | 0.0 | 0 | 0 | L | 3-13 |
| 12/24 | Falcons | Р | 0 | 0 | 0.0 | 0 | 0 | 2 | 1 | 14 | 7.0 | 9 | 0 | W | 17-9 |
| 01/01 | Steelers | Р | 0 | 0 | 0.0 | 0 | 0 | 1 | 0 | 2 | 2.0 | 2 | 0 | L | 13-16 |
| 01/08 | at Bengals | Р | 0 | 0 | 0.0 | 0 | 0 | 1 | 1 | 8 | 8.0 | 8 | 0 | L | 16-27 |
| 2022 TO | TALS | 15-0 | 0 | 0 | 0.0 | 0 | 0 | 4 | 2 | 24 | 6.0 | 9 | 0 | 10-7 | |

JAMES PROCHE II'S 2022 GXG POSTSEASON STATISTICS (RAVENS)

| | | | | KICKOFF | RETURNS | | | | | PUNT RET | JRNS | | | | |
|---------|------------|-----|-----|---------|---------|----|----|----|----|----------|------|----|----|-----|-------|
| DATE | OPPONENT | P/S | RET | YDS | AVG | LG | TD | NO | FC | YDS | AVG | LG | TD | W/L | SCORE |
| 01/15 | at Bengals | Р | 0 | 0 | 0.0 | 0 | 0 | 2 | 1 | 26 | 13.0 | 16 | 0 | L | 17-24 |
| 2022 TO | TALS | 1-0 | 0 | 0 | 0.0 | 0 | 0 | 2 | 1 | 26 | 13.0 | 16 | 0 | 0-1 | |

 Patrick Queen was selected by the Ravens in the first round (28th overall) of the 2020 NFL Draft

— HONORS —

- Ravens "Media Good Guy," as voted on by local media (2022)
- PFWA All-Rookie Team (2020)
- AFC Defensive Player of the Week (Week 5, 2020)

— CAREER HIGHLIGHTS —

- Is one of three defenders (Roquan Smith and Bobby Wagner) with at least 300 tackles, 3 INTs and 10 sacks since entering the league in 2020
- Started all 17 games in 2022, registering career highs in tackles (117) also a team-high sacks (5), QBHs (14), INTs (2) and PD (6), while adding 1 FF and 2 FR...Joined Ray Lewis (eight times) and C.J. Mosley (three times) as the only Ravens defenders to record multiple seasons with at least 100 tackles, 1 FF and 1 FR (also in 2020)...Helped Baltimore's defense rank in the Top 5 in four categories: No. 3 in points allowed per game (18.5), No. 3 in defensive red zone TD% (46.4), No. 3 in rushing yards per game (92.1) and No. 4 in third-down efficiency (34.9%)
- Started all 17 games in 2021, posting a team-high 98 tackles (68 solo), 10 TFL, 2 sacks, 3 QBHs, 1 PD, 1 FF and 1 FR...Helped Baltimore rank No. 1 in run defense (84.5 ypg)
- Started all 16 games in which he played in as a rookie in 2020, posting a team-high 105 tackles (65 solo), 3 sacks, 9 TFL, 10 QBHs, 2 FFs, 2 FRs, 1 INT and 1 PD...Returned one of his FRs 53 yards for a TD...Helped Baltimore's defense rank No. 2 in both points allowed (18.9) and third-down efficiency (34.0%), also posting an NFL-high 25 FFs...Also earned PFWA All-Rookie honors
- In 2020, was the NFL's only defender with at least 70 tackles, 3 sacks, 2 FFs, 2 FRs, 1 INT and 1 defensive TD
- Became the first rookie since at least 2000 (when data became available) to record at least 100 tackles (105), 2 sacks (3), 1 FF (2) and 1 defensive TD (1)
- At 21 years, 1 month, became the second-youngest Raven ever to start a game (Jamal Lewis in 2000; 21 years, 18 days), in the season-opening win vs. Cle. (9/13/20)

— PERSONAL —

- Father, Dwayne, played CB at Nicholls State
- Following LSU's National Championship victory, the town of New Road, LA, held a parade for Queen and presented him with a key to the city (2020)...Queen was honored along with good friend and former high school teammate Stephen Guidry, who attended Mississippi State and was signed as an undrafted free agent by the Dallas Cowboys

- Player he most enjoys facing in the NFL is former LSU teammate and current Bengals QB Joe Burrow, who was selected No. 1 overall in the 2020 draft
- Was a standout high school baseball player (left fielder) and considered walking on to LSU's baseball team
- Pre-game ritual is to listen to Phil Collins' "In the Air Tonight" just prior to walking out on the field
- Grew up a fan of Ray Lewis and always dreamed about playing for the Ravens' defense
- Spent many summers training with his father, who would have Patrick do sled pulls on a Mississippi River levee
- Majored in sport administration at LSU

2022: (BALTIMORE RAVENS – 17/17, 1/1)

- Started all 17 games, registering career highs in tackles (117) also a team-high sacks (5), QBHs (14), INTs (2) and PD (6), while adding 1 FF and 2 FR...Joined Ray Lewis (eight times) and C.J. Mosley (three times) as the only Ravens defenders to record multiple seasons with at least 100 tackles, 1 FF and 1 FR (also in 2020)...Helped Baltimore's defense rank in the Top 5 in four categories: No. 3 in points allowed per game (18.5), No. 3 in defensive red zone TD% (46.4), No. 3 in rushing yards per game (92.1) and No. 4 in third-down efficiency (34.9%)
- Registered 6 tackles (4 solo), including a TFL, at Cin. in the Wild Card Playoff (1/15), helping hold the Bengals to 234 total yards
- Recorded a FR (forced by OLB David Ojabo) to give Baltimore possession at Cincinnati's 9-yard line at Cin. (1/8/23)
- Tallied 9 tackles, a half-sack (DB Brandon Stephens), 1 PD and 1 FR (forced by CB Marlon Humphrey) that led to a Baltimore TD on the ensuing possession in the 17-9 win vs. Atl. (12/24)...Became NFL's first defender to post a least 5 sacks, 1 INT, 1 FF and 1 FR this season...Baltimore's defense held Atlanta to 5-of-14 (35.7%) on third down and 1-of-4 (25%) on fourth down, while allowing zero touchdowns on four red zone trips
- Recorded 6 tackles (3 solo) and a half-sack at Cle. (12/17), teaming with OLB Odafe Oweh for the QB takedown... Baltimore's defense limited Cleveland to 5-of-15 (33.3%) on third down and a 1-of-4 (25%) red zone TD efficiency
- Posted a team-high 6 tackles (4 solo) and 1 INT his second
 of the season, marking a new single-season career high in
 the 16-14 win at Pit. (12/11)...Baltimore's defense held
 Pittsburgh to 65 rushing yards (3.3 avg.), while adding 3 INTs
 to tie a season high (Week 3 New England)

6 PATRICK QUEEN

- Posted 9 tackles (7 solo), including 1 TFL, in the 10-9 win vs. Den. (12/4), before exiting the game in the middle of the fourth quarter due to injury (thigh)...Baltimore's defense limited Denver to 272 total yards and 2-of-12 (16.7%) on third down, also conceding zero trips inside the red zone for the first time this season
- Notched 6 tackles (4 solo), 1 TFL and 1 PD at Jax. (11/27)...Baltimore's defense limited Jacksonville to 38 rushing yards on 20 carries, marking its fourth-consecutive game holding opponents under 50 rushing yards
- Recorded a game- and season-high 12 tackles (9 solo), including 1 TFL and a half-sack, in the 13-3 win vs. Car. (11/20)...Baltimore's defense permitted season lows in points (3), total yards (205), rushing yards (36) and yards per play (3.8), while registering 4 sacks and 3 takeaways (2 INTs & 1 FR)
- Tallied 5 tackles (all solo) and 1 PD in the 27-13 win at NO (11/7)...Baltimore's defense limited New Orleans which entered the contest averaging 141.3 rushing yards per game to 48 yards rushing on 15 attempts (3.2 avg.)
- Posted a season-high 11 tackles (7 solo) and 3 TFL, including 1 sack, helping limit the Browns to 2-of-11 (18.2%) on third down in the 23-20 win vs. Cle. (10/23)... Registered a TFL on back-to-back plays, forcing a Cleveland third-and-long deep in its own territory
- Tallied a team-high 7 tackles (5 solo) and a strip-sack (recovered by S Chuck Clark) at NYG (10/16)...Baltimore's defense limited the Giants – who entered the contest No. 2 in rushing yards per game (179.0) – to 83 yards on the ground, while permitting a season-low 3.8 yards per play
- Posted a team-high 7 tackles (5 solo), 1 PD and 1 INT in the 19-17 win vs. Cin. (10/9)...It marked the second INT of his career and first since his 2020 rookie campaign...Baltimore's defense limited Cincinnati to 291 total yards, permitting just 115 receiving yards to a Bengals WRs unit that entered the contest averaging 203.8 receiving yards per game
- Registered 5 tackles (4 solo) and a team- and career-high 3 QBHs vs. Buf. (10/2)... Baltimore's defense limited the Bills who entered the contest No. 3 in scoring (30.3 ppg) and No. 1 on third down (61.0%) to 23 points and 4-of-11 (36.4%) on third-down conversion opportunities
- Posted 1 sack, 1 TFL, 1 QBH and 1 PD in the 37-26 win at NE (9/25)...Baltimore's defense forced 4 turnovers (3 in the fourth quarter) for the first time since 2017 (12/17 at Cle.) and limited New England to 2-of-9 (22.2%) on third down
- Registered 9 tackles (5 solo) and a team-high and career single-game-best 3 QBHs, including a half-sack sack, in the 24-9 season-opening win at NYJ (9/11)...Baltimore's defense limited New York to 2-of-14 (14.3%) on third down

2021: (BALTIMORE RAVENS – 17/17)

- Started all 17 games, posting a team-high 98 tackles (68 solo), 10 TFL, 2 sacks, 3 QBHs, 1 PD, 1 FF and 1 FR...Helped Baltimore rank No. 1 in run defense (84.5 ypg)
- Registered 3 tackles vs. Pit. (1/9/22)

- Posted a team-high 9 tackles (tied with Tony Jefferson), 1 TFL and 1 PD vs. Cin. (12/26)...Recorded at least 1 TFL in three straight games
- Posted a career-high and team-high 13 tackles (11 solo) vs. GB (12/19)
- Tallied a team-high (tied with Marlon Humphrey) 8 total tackles (all solo), including 2 TFL, and 1 FR in the 16-10 win vs. Cle. (11/28), as Baltimore limited the Browns to a seasonlow 40 rushing yards...Recorded at least 1 TFL in his fifthstraight game
- Recorded a team-high 7 tackles, including 1 TFL, in the 16-13 win vs. Chi. (11/21)...Baltimore limited Chicago to 2-of-11 (18.2%) on third down, while his key third-down TFL in the first guarter (-6 yards) led to a missed FGA by the Bears
- Tallied 3 tackles while primarily playing the WLB position in the 34-6 win vs. LAC...Baltimore's defense posted a secondhalf shutout and limited the Chargers to a season-low 208 total yards and 6 points
- Produced 6 tackles and 1 QBH in the 31-25 win vs. Ind. (10/11), as Baltimore limited Indianapolis to 1-of-4 (25%) in the red zone
- Registered a team-high 8 tackles (7 solo) in the in the 36-35 win vs. KC (9/19)...Baltimore limited Kansas City to 1-of-6 (16.7%) on third down
- Produced a team-leading (tied, CB Marlon Humphrey) 9 tackles and 1 sack (-13 yards) at LV (9/13)...Helped hold the Raiders to 3-of-6 in red zone TD efficiency, limiting them to 1 FG, forcing 1 turnover on downs and making 1 INT (CB Anthony Averett) inside the 20

2020: (BALTIMORE RAVENS – 16/16, 2/1)

- Started all 16 games in which he played in as a rookie, posting a team-high 105 tackles (65 solo), 3 sacks, 9 TFL, 10 QBHs, 2 FFs, 2 FRs, 1 INT and 1 PD...Returned one of his FRs 53 yards for a TD...Is the first rookie since at least 2000 (when data became available) to record at least 100 tackles (105), 2 sacks (3), 1 FF (2) and 1 defensive TD (1)...Helped Baltimore's defense rank No. 2 in both points allowed (18.9) and third-down efficiency (34.0%), also posting an NFL-high 25 FFs...Also earned PFWA All-Rookie honors
- Made his postseason debut in the 20-13 Wild Card Playoff win at Ten. (1/10/21)...Posted 2 solo tackles and 1 QBH, helping limit Tennessee to 4-of-12 (33%) on third down and hold Derrick Henry to 40 rushing yards on 18 carries (2.2 ypc)
- Registered 4 tackles (2 solo) and 1 TFL in the 38-3 win at Cin. (1/3/21), helping limit the Bengals' passing attack to 48 yards, marking the fewest net passing yards allowed in Ravens single-game franchise history...The defense held starting QB Brandon Allen to a passer rating of 0.0, marking the third time in franchise history that feat has been accomplished (Nathan Peterman 9/9/18; Eli Manning 12/12/04)...Baltimore registered its fifth-consecutive victory to earn the franchise's third-straight playoff berth

6 PATRICK QUEEN

- Tallied 6 tackles (4 solo), 1 sack, a team-high 3 TFL and 2
 QBHs in the 40-14 win vs. Jax. (12/20)...Recorded his sack
 on a fourth-and-5 shotgun play, forcing a turnover on
 downs...The offense capitalized with a TD on the ensuing
 possession...Also helped limit Jacksonville's rushing attack
 to 62 yards on 22 carries (2.8 avg)
- Produced 5 tackles (3 solo) and his first-career INT vs. Dal. (12/8)...On the first play following the INT, WR Miles Boykin secured a career-long 38-yard TD reception
- Tallied a team-high 9 tackles (5 solo), including 1 TFL, at NE (11/15)...Stopped QB Cam Newton 2 yards in the backfield on a third down late in the game, giving Baltimore the ball back and one last opportunity with 1:05 left
- Earned AFC Defensive Player of the Week Honors after a standout performance in which he tied for the team lead with 9 tackles (6 solo) and recorded 1 sack, 1 FF and 2 FRs, including a 52-yard FR-TD, in the 27-3 win vs. Cin. (10/11)...Became the second Ravens rookie to record a sack, FF and FR in a game, joining OLB Terrell Suggs, who accomplished the feat three times during his 2003 Defensive Rookie of the Year campaign...Also became the second NFL defender since 1987 to post 9-plus tackles, at least 2 FRs, 1 sack and 1 defensive TD in a game (ILB Demeco Ryans)
- Totaled a career-high 12 tackles (9 solo) and 3 TFL in the 31-7 win at Was. (10/4)...His 3 TFL are the highest output by a Ravens' rookie since LB C.J. Mosley (3 at NO on 11/24/14)...Also helped limit Washington to 4-of-13 (31%) on third down
- Tallied a team-high 9 tackles (7 solo) in the 33-16 win at Hou.
 (9/20)...Also helped limit the Texans' offense to 5-for-14 (36%) on third down, en route to Baltimore's 14th-consecutive regular season victory
- At 21 years, 1 month, became the second-youngest Raven ever to start a game (Jamal Lewis in 2000; 21 years, 18 days), in the season-opening win vs. Cle. (9/13)...Tallied a team-high 8 tackles (4 solo), 1 sack and 1 FF in his NFL debut...The FF set up RB J.K. Dobbins' 2-yard TD, which was part of Baltimore's 17 points off turnovers

— COLLEGE —

- In 41 career games (16 starts), posted 131 tackles (59 solo), 17.5 TFL, 4 sacks, 3 PD, 1 INT and 1 FR
- In his final season (2019) at LSU, tallied a career-high 85 tackles, including 12 TFL and 3 sacks
- Helped lead LSU to a 42-25 victory in the 2020 CFP National Championship Game and an undefeated (15-0) season
- Seven of LSU's 15 wins came against teams ranked in the Top 10
- Helped LSU produce the country's sixth-best third-down defense (29.6%) and rank 31st in total defense (343.5 ypg allowed) in 2019
- A versatile linebacker who was mentored in 2018 by LSU All-American and Butkus Award winner Devin White, who currently plays for Tamp Bay
- Was named Defensive MVP of the 2020 CFP National Championship Game

- HIGH SCHOOL -

- Was a four-year starter for Livonia (LA) HS, playing both LB and RB
- Tabbed as a finalist for the 2016 Warrick Dunn Award, which is presented to the high school Player of the Year in the Baton Rouge area
- A 3A state champ and 2015 All-State selection, he totaled 1,487 rushing yards and 19 TDs...Also finished with 66 tackles, 7 TFL and 6 PD...Racked up 1,731 all-purpose yards his senior season after adding 255 receiving yards
- Was a four-year starter for the baseball team, batting .380 as the team's leadoff hitter and left fielder



— QUEEN'S COMMUNITY IMPACT —

- Partnered with the United Way of Central Maryland to adopt and provide holiday gifts to a family in need (2022)
- Participated in My Cause My Cleats to benefit Boo2Bullying and raise awareness for bullying (2022)
- Participated in the organization-wide day of service, Caw to Action a celebration of the NFL's Huddle for 100 initiative (2022)
- Hosts his annual Level Up Football Camp at his alma mater, Livonia (LA) HS (2021-22)
- Supported teammate Anthony Levine Sr.'s 4Every1 Foundation bowling event (2021)
- Partnered with the United Way of Central Maryland to adopt and provide holiday gifts to a family in need (2021)
- Participated in the Ravens' virtual celebration video for students from the Class of 2020

6 PATRICK QUEEN

| | | | PA | ATRIC | K QL | EEN' | S NF | L REL | GULAF | R SEA | SON . | DEFE | NSIV | E S | TAT | STIL | CS | | | | | | | | | | |
|--------|--------|----|----|-------|------|------|------|-------|-------|-------|-------|------|-------|-----|------|------|----|-----|------|-----|----|---|----|----|----|------|---|
| | | | | | | | TAC | KLES | | | | II | NTERC | EPT | IONS | | | FUM | BLES | ; | | | ST | | | MISC | C |
| DATE | TEAM | GP | GS | TK | S | Α | TFL | YDS | SK | YDS | QBH | NO | YDS | LG | TD | PD | FF | FR | TD | YDS | TK | S | Α | FF | FR | S | Α |
| 2020 | Ravens | 16 | 16 | 105 | 65 | 40 | 9 | 19 | 3.0 | 17.0 | 10 | 1 | 0 | 0 | 0 | 2 | 2 | 2 | 1 | 53 | 1 | 1 | 0 | 0 | 0 | 0 | 0 |
| 2021 | Ravens | 17 | 17 | 98 | 68 | 30 | 10 | 37 | 2.0 | 19.0 | 3 | 0 | 0 | 0 | 0 | 1 | 1 | 1 | 0 | 0 | 0 | 0 | 0 | 0 | 0 | 0 | 0 |
| 2022 | Ravens | 17 | 17 | 117 | 79 | 38 | 9 | 31 | 5.0 | 24.5 | 14 | 2 | 11 | 11 | 0 | 6 | 1 | 2 | 0 | 5 | 0 | 0 | 0 | 0 | 0 | 0 | 0 |
| NFL TO | TALS | 50 | 50 | 320 | 212 | 108 | 28 | 87 | 10.0 | 60.5 | 27 | 3 | 11 | 11 | 0 | 9 | 4 | 5 | 1 | 58 | 1 | 1 | 0 | 0 | 0 | 0 | 0 |

| | | | | PAT | RIC | K Ç | IUEEI | N'S NI | FL PI | OSTSL | EASON | I DE | FENS | VE S | TAT | ISTI | CS | | | | | | | | | | |
|--------|--------|----|----|-----|-----|-----|-------|--------|-------|-------|-------|------|-------|------|-----|------|----|-----|------|-----|----|---|----|----|----|-----|---|
| | | | | | | | T/ | ACKLES | S | | | ı | NTERC | EPTI | ONS | | | FUM | BLES | | | | ST | | | MIS | С |
| DATE | TEAM | GP | GS | TK | S | Α | TFL | YDS | SK | YDS | QBH | NO | YDS | LG | TD | PD | FF | FR | TD | YDS | TK | S | Α | FF | FR | S | Α |
| 2020 | Ravens | 2 | 1 | 4 | 3 | 1 | 0 | 0 | 0.0 | 0.0 | 1 | 0 | 0 | 0 | 0 | 0 | 0 | 0 | 0 | 0 | 0 | 0 | 0 | 0 | 0 | 0 | 0 |
| 2022 | Ravens | 1 | 1 | 6 | 4 | 2 | 1 | 0 | 0.0 | 0.0 | 0 | 0 | 0 | 0 | 0 | 0 | 0 | 0 | 0 | 0 | 0 | 0 | 0 | 0 | 0 | 0 | 0 |
| NFL TO | TALS | 3 | 2 | 10 | 7 | 3 | 1 | 0 | 0.0 | 0.0 | 1 | 0 | 0 | 0 | 0 | 0 | 0 | 0 | 0 | 0 | 0 | 0 | 0 | 0 | 0 | 0 | 0 |

PATRICK QUEEN'S SINGLE-GAME HIGHS: DEFENSIVE

13 vs. Green Bay Packers, Dec 19, 2021 **Total Tackles Fumble Recoveries** 2 vs. Cincinnati Bengals, Oct 11, 2020 **Solo Tackles** 11 vs. Green Bay Packers, Dec 19, 2021 **Tackles For Loss** 3 vs. Cleveland Browns, Oct 23, 2022 Sacks 1.0 vs. Cleveland Browns, Oct 23, 2022 ...2 more at 3. ...7 more at 1.0. Interceptions 1 at Pittsburgh Steelers, Dec 11, 2022 **Passes Defensed** 1 vs. Atlanta Falcons, Dec 24, 2022

...2 more at 1.

Special Teams Tackles 1 at Pittsburgh Steelers, Dec 02, 2020 ...8 more at 1. **Forced Fumbles** 1 at New York Giants, Oct 16, 2022 Longest Opponent's Fumble Return 53 vs. Cincinnati Bengals, Oct 11, 2020

...3 more at 1.

PATRICK QUEEN'S SINGLE-GAME HIGHS - POSTSEASON: DEFENSIVE

Total Tackles 6 at Cincinnati Bengals, Jan 15, 2023 **Tackles For Loss** 1 at Cincinnati Bengals, Jan 15, 2023 **Solo Tackles** 4 at Cincinnati Bengals, Jan 15, 2023

PATRICK QUEEN'S 2022 GXG REGULAR-SEASON STATISTICS (RAVENS)

| | | | TACKLES | | | | | | | | INTERCEPTIONS FUMBLES | | | | | | | | | ST | | | | | MIS | C | | |
|-------------|---------------|-------|---------|----|----|-----|------|-----|-----|-----|-----------------------|-----|----|----|----|----|----|----|-----|----|---|---|----|----|-----|---|------|-------|
| DATE | OPPONENT | P/S | TK | S | Α | SK | YDS | TFL | YDS | QBH | NO | YDS | LG | TD | PD | FF | FR | TD | YDS | TK | S | Α | FF | FR | S | Α | W/L | SCORE |
| 09/11 | at Jets | S | 9 | 5 | 4 | 0.5 | 2.5 | 0 | 0 | 3 | 0 | 0 | 0 | 0 | 0 | 0 | 0 | 0 | 0 | 0 | 0 | 0 | 0 | 0 | 0 | 0 | W | 24-9 |
| 09/18 | Dolphins | S | 5 | 4 | 1 | 0.0 | 0.0 | 0 | 0 | 0 | 0 | 0 | 0 | 0 | 0 | 0 | 0 | 0 | 0 | 0 | 0 | 0 | 0 | 0 | 0 | 0 | L | 38-42 |
| 09/25 | at Patriots | S | 5 | 4 | 1 | 1.0 | 7.0 | 1 | 7 | 1 | 0 | 0 | 0 | 0 | 1 | 0 | 0 | 0 | 0 | 0 | 0 | 0 | 0 | 0 | 0 | 0 | W | 37-26 |
| 10/02 | Bills | S | 5 | 4 | 1 | 0.0 | 0.0 | 1 | 1 | 3 | 0 | 0 | 0 | 0 | 0 | 0 | 0 | 0 | 0 | 0 | 0 | 0 | 0 | 0 | 0 | 0 | L | 20-23 |
| 10/09 | Bengals | S | 7 | 5 | 2 | 0.0 | 0.0 | 0 | 0 | 0 | 1 | 11 | 11 | 0 | 1 | 0 | 0 | 0 | 0 | 0 | 0 | 0 | 0 | 0 | 0 | 0 | W | 19-17 |
| 10/16 | at Giants | S | 7 | 5 | 2 | 1.0 | 0.0 | 0 | 0 | 0 | 0 | 0 | 0 | 0 | 0 | 1 | 0 | 0 | 0 | 0 | 0 | 0 | 0 | 0 | 0 | 0 | L | 20-24 |
| 10/23 | Browns | S | 11 | 7 | 4 | 1.0 | 5.0 | 3 | 14 | 1 | 0 | 0 | 0 | 0 | 0 | 0 | 0 | 0 | 0 | 0 | 0 | 0 | 0 | 0 | 0 | 0 | W | 23-20 |
| 10/27 | at Buccaneers | S | 4 | 4 | 0 | 0.0 | 0.0 | 0 | 0 | 0 | 0 | 0 | 0 | 0 | 0 | 0 | 0 | 0 | 0 | 0 | 0 | 0 | 0 | 0 | 0 | 0 | W | 27-22 |
| 11/07 | at Saints | S | 5 | 5 | 0 | 0.0 | 0.0 | 0 | 0 | 0 | 0 | 0 | 0 | 0 | 1 | 0 | 0 | 0 | 0 | 0 | 0 | 0 | 0 | 0 | 0 | 0 | W | 27-13 |
| 11/20 | Panthers | S | 12 | 9 | 3 | 0.5 | 4.5 | 1 | 3 | 1 | 0 | 0 | 0 | 0 | 0 | 0 | 0 | 0 | 0 | 0 | 0 | 0 | 0 | 0 | 0 | 0 | W | 13-3 |
| 11/27 | at Jaguars | S | 6 | 4 | 2 | 0.0 | 0.0 | 1 | 3 | 0 | 0 | 0 | 0 | 0 | 1 | 0 | 0 | 0 | 0 | 0 | 0 | 0 | 0 | 0 | 0 | 0 | L | 27-28 |
| 12/04 | Broncos | S | 9 | 7 | 2 | 0.0 | 0.0 | 1 | 1 | 0 | 0 | 0 | 0 | 0 | 0 | 0 | 0 | 0 | 0 | 0 | 0 | 0 | 0 | 0 | 0 | 0 | W | 10-9 |
| 12/11 | at Steelers | S | 6 | 4 | 2 | 0.0 | 0.0 | 0 | 0 | 1 | 1 | 0 | 0 | 0 | 1 | 0 | 0 | 0 | 0 | 0 | 0 | 0 | 0 | 0 | 0 | 0 | W | 16-14 |
| 12/17 | at Browns | S | 6 | 3 | 3 | 0.5 | 2.5 | 0 | 0 | 1 | 0 | 0 | 0 | 0 | 0 | 0 | 0 | 0 | 0 | 0 | 0 | 0 | 0 | 0 | 0 | 0 | L | 3-13 |
| 12/24 | Falcons | S | 9 | 1 | 8 | 0.5 | 3.0 | 0 | 0 | 2 | 0 | 0 | 0 | 0 | 1 | 0 | 1 | 0 | 5 | 0 | 0 | 0 | 0 | 0 | 0 | 0 | W | 17-9 |
| 01/01 | Steelers | S | 6 | 4 | 2 | 0.0 | 0.0 | 0 | 0 | 1 | 0 | 0 | 0 | 0 | 0 | 0 | 0 | 0 | 0 | 0 | 0 | 0 | 0 | 0 | 0 | 0 | L | 13-16 |
| 01/08 | at Bengals | S | 5 | 4 | 1 | 0.0 | 0.0 | 1 | 2 | 0 | 0 | 0 | 0 | 0 | 0 | 0 | 1 | 0 | 0 | 0 | 0 | 0 | 0 | 0 | 0 | 0 | L | 16-27 |
| 2022 TOTALS | | 17-17 | 117 | 79 | 38 | 5.0 | 24.5 | 9 | 31 | 14 | 2 | 11 | 11 | 0 | 6 | 1 | 2 | 0 | 5 | 0 | 0 | 0 | 0 | 0 | 0 | 0 | 10-7 | |

PATRICK QUEEN'S 2022 GXG POSTSEASON STATISTICS (RAVENS)

| | | | TACKLES | | | | | | INTERCEPTIONS | | | | | | | FUMBLES | | | | | ST | | | | SC | | | |
|-----------------|------------|-----|---------|---|---|-----|-----|-----|---------------|-----|----|-----|----|----|----|---------|----|----|-----|----|----|---|----|----|----|---|-----|-------|
| DATE | OPPONENT | P/S | TK | S | Α | SK | YDS | TFL | YDS | QBH | NO | YDS | LG | TD | PD | FF | FR | TD | YDS | TK | S | Α | FF | FR | S | Α | W/L | SCORE |
| 01/15 | at Bengals | S | 6 | 4 | 2 | 0.0 | 0.0 | 1 | 0 | 0 | 0 | 0 | 0 | 0 | 0 | 0 | 0 | 0 | 0 | 0 | 0 | 0 | 0 | 0 | 0 | 0 | L | 17-24 |
| 2022 TOTALS 1-1 | | 1-1 | 6 | 4 | 2 | 0.0 | 0.0 | 1 | 0 | 0 | 0 | 0 | 0 | 0 | 0 | 0 | 0 | 0 | 0 | 0 | 0 | 0 | 0 | 0 | 0 | 0 | 0-1 | |

- Re-signed (three-year deal) with the Ravens on 3/24/22
- Placed on Injured Reserve (knee) on 1/6/22
- Signed a two-year contract extension (through 2021) with the Ravens on 12/3/19
- Signed with the Ravens as a rookie free agent on 5/5/17

- HONORS -

• Four-time Pro Bowler (2019-22)

— CAREER HIGHLIGHTS —

- Is now used exclusively on offense, but demonstrated the rare ability to play on both sides of the ball as a fullback and defensive lineman early on in his career
- En route to his fourth-career Pro Bowl in 2022, appeared in all 17 games (16 starts), helping block for the NFL's No. 2 rush offense (160.2 ypg), which produced the league's most rushes (88) of 10+ yards and most games (12) with 150+ rushing yards...Baltimore's four players (J.K. Dobbins, Kenyan Drake, Gus Edwards & Lamar Jackson) with at least 400 rushing yards mark the most in single-season franchise history
- Saw action in 13 games (11 starts) in 2021, en route to earning his third-career Pro Bowl nod...Was instrumental in blocking for the NFL's sixth-ranked offense (378.8 ypg) and third-best rushing attack (145.8 ypg)...Added 2 carries for 4 yards and 8 catches for a career-high 63 receiving yards, while posting 1 TD grab
- Helped block for a Ravens rushing attack that topped 100 rushing yards in 43 consecutive games (2018-21), tying for the longest streak in NFL history (Pittsburgh – 1974-77)
- Earning his second-straight Pro Bowl selection in 2020, appeared in 15 games (10 starts) at FB, helping block for the NFL's No. 1 rushing attack (191.9 ypg), which produced the third-most yards (3,071) ever in a 16-game NFL season... Baltimore owned the seventh-best scoring offense (29.3 ppg) and fourth-best third-down offense (48.8%)...The Ravens also tallied a franchise-record 24 rushing TDs
- In 2019, established himself as a key contributor on offense and defense...Recorded 8 receptions for 47 yards and 1 TD and served as a dominant blocker, helping Baltimore post the NFL's No. 1 scoring offense (33.2 ppg)
- In 2019, the Ravens set new single-season franchise records for total TDs (64), points (531), rushing yards (3,296) and total net yards (6,521)...Also helped the Ravens set a new NFL single-season team record for rushing yards (3,296)
- Tallied 9 tackles, 1 sack, 1 PD and 1 FF, helping Baltimore's defense rank No. 3 in points (17.6) and No. 4 in yards (300.6) allowed per game in 2019

- Tallied his first-career sack in the victory at Cin. (11/10/19)
- Helped Baltimore set single-game franchise records in yards (643) and points (59) in the 59-10, season-opening victory at Mia. (9/8/19)
- Made his first-career start as a defensive lineman, posting 1 tackle for a defense that registered 10 TFL, 8 PD and 5 sacks at Cle. (10/7/18)
- Scored on a 3-yard TD pass from QB Joe Flacco, marking the first TD of Ricard's career and helping the Ravens produce a season high in points in the 44-20 victory vs. Det. (12/3/17)
- Made his first-career catch in a 40-0 win vs. Mia. (10/26/17)

— PERSONAL —

- Nicknamed "Project Pat" by his teammates because he plays both offense and defense...His nickname is also "Pancake Pat," as given by his teammates due to his dominant blocking
- Married his wife, Hayley, in February of 2020...The couple met in high school
- During the 2018 season, started a social media food-review series, joining a different teammate each week for a meal at a Baltimore restaurant
- Was an economics major at Maine

2022: (BALTIMORE RAVENS – 17/16, 1/1)

- En route to his fourth-career Pro Bowl, appeared in all 17 games (16 starts), helping block for the NFL's No. 2 rush offense (160.2 ypg), which produced the league's most rushes (88) of 10+ yards and most games (12) with 150+ rushing yards...Baltimore's four players (J.K. Dobbins, Kenyan Drake, Gus Edwards & Lamar Jackson) with at least 400 rushing yards mark the most in single-season franchise history
- Started at FB, helping protect QB Lamar Jackson and secure running lanes for a ground game that totaled 161 yards and 1 TD vs. Buf. (10/2)...Also matched his career high with 3 receptions, totaling 17 yards, while adding a 3-yard rush

2021: (BALTIMORE RAVENS – 13/11, INJURED RESERVE)

 Saw action in 13 games (11 starts), en route to earning his third-career Pro Bowl nod...Was instrumental in blocking for the NFL's sixth-ranked offense (378.8 ypg) and third-best rushing attack (145.8 ypg)...Added 2 carries for 4 yards and 8 catches for a career-high 63 receiving yards, while posting 1 TD grab

- Tallied a career-high 35 receiving yards on a career-high-tying 3 catches, as his 1-yard TD reception (the fifth of his career) in the third quarter cut the Vikings' lead to 7 (24-17), in the 34-31 OT win vs. Min. (11/7)...All 3 of his receptions, including a career-long 22-yarder, came on the Ravens' opening drive of the third quarter, which he capped with a TD...Helped block for an offense that produced 500 yards (253 passing & 247 rushing) and recorded a franchise record in total first downs gained (36)
- Started at FB, helping block for a rushing attack that totaled 187 yards and 3 TDs in the 34-6 win vs. LAC (10/17)
- Started at FB, helping block for a ground game that extended its 100-yard rushing streak to an NFL-record-tying 43 straight games, in the 23-7 win at Den. (10/3)
- Started at FB and helped block for a rushing attack that produced 251 yards in the 36-35 win vs KC (9/19)...Baltimore eclipsed 100 rushing yards for the 41st-straight game, as the offense converted 6-of-11 (54.5%) third downs and scored a TD on all four red zone opportunities
- Caught 2 passes for 15 yards at LV (9/13) and helped pave the way for Baltimore to gain 189 yards on the ground, extending its 100-yard rushing streak to 40 games

2020: (BALTIMORE RAVENS - 15/10, 2/2)

- Earning his second-straight Pro Bowl selection, appeared in 15 games (10 starts) at FB, helping block for the NFL's No. 1 rushing attack (191.9 ypg), which produced the third-most yards (3,071) ever in a 16-game NFL season...Baltimore owned the seventh-best scoring offense (29.3 ppg) and fourth-best third-down offense (48.8%)...The Ravens also tallied a franchise-record 24 rushing TDs
- Started at FB and helped block for an offense that totaled a
 postseason franchise-record 236 rushing yards and a 6.7
 yards-per-carry mark in the 20-13 Wild Card Playoff win at
 Ten...Also posted 3 receptions for 26 yards and helped the
 Ravens convert on 7-of-13 (54%) third downs
- Started at FB and helped block for an offense that totaled a
 franchise-record 404 rushing yards in the 38-3 win at Cin.
 (1/3/21)...The 404 rushing yards stand as the fourth most in
 an NFL game since 1950 and the second most since the 1970
 merger...Baltimore registered its fifth-consecutive victory to
 earn the franchise's third-straight playoff berth
- Started at FB and helped block for an offense that totaled 249 rushing yards in the 27-13 win vs. NYG (12/27)
- Started at FB and helped the offense produce 231 rushing yards and a franchise-tying 5 rushing TDs in the 47-42 win at Cle. (12/14)
- Started at FB and helped the offense produce a season-high 294 rushing yards (the fourth most in single-game franchise history), including a 2020 NFL single-game high 5 rushes of 20+ yards, vs. Dal. (12/8)

- Helped block for a rushing attack that totaled 265 rushing yards against the league's second-ranked run defense entering the game (68.8 yards) vs. Pit. (11/1)...Baltimore's 265 rushing yards were the most the Ravens have had in a game vs. Pittsburgh and the most the Steelers have allowed since 1993 (267 vs. Seattle)
- Caught a 1-yard TD, marking the fourth receiving TD of his career, in the 33-16 win at Hou. (9/20)...Also blocked for Baltimore's rushing attack, which gained 230 yards

2019: (BALTIMORE RAVENS - 16/7, 1/0)

- Established himself as a key contributor on offense and defense...Recorded 8 receptions for 47 yards and 1 TD and served as a dominant run-blocker, helping Baltimore produce the No. 1 scoring offense (33.2 ppg) and set new single-season franchise records for total TDs (64), points (531), rushing yards (3,296) and total net yards (6,521)
- Tallied 9 tackles, 1 sack, 1 PD and 1 FF, helping Baltimore's defense rank No. 3 in points (17.6) and No. 4 in yards (300.6) allowed per game
- Blocked a Jets' FG attempt, notching the Ravens' second blocked kick of the season, in the 42-21 win vs. NYJ (12/12)...Helped Baltimore set a new single-season team record in rushing yards and assisted QB Lamar Jackson in recording the most rushing yards for a QB in NFL singleseason history (1,206 on the year)
- Caught 3 passes for 27 yards, including a career-long 10yarder, and helped the defense limit the Texans to 232 total yards, in the 41-7 victory vs. Hou. (11/17)
- Tallied his first-career sack in the 49-13 win at Cin. (11/10)
- Totaled 4 tackles and sacked QB Ryan Finley (-10 yards), forcing a fumble recovered by OLB Tyus Bowser, who returned it for a 33-yard TD, in the 49-13 win at Cin. (11/10)...Also recorded a key block on RB Mark Ingram II's 1yard rushing TD, helping the Ravens produce 379 total yards
- Posted a career-long 8-yard reception and contributed on defense and special teams in the 37-20 victory vs. NE (11/3)...Was also a marquee blocker for Baltimore's run game, which racked up 210 rushing yards
- Recorded 1 tackle and 1 QBH for a "D" that held the Cardinals to 20 rushing yards in the 23-17 win vs. Ari. (9/15)...Also posted 3 yards on 1 reception
- Tallied his third-career TD on a 1-yard pass from QB Lamar Jackson in the 59-10, season-opening victory at Mia. (9/8)...His connection with Jackson helped Baltimore set single-game franchise records in yards (643) and points (59)...Also recorded 1 QBH while playing on the D-line

2018: (BALTIMORE RAVENS – 10/2, 0/0)

- Appeared in 10 games, seeing action on both offense and defense...Started two matchups, one on the defensive line and one at fullback
- Was a gameday inactive in the Wild Card vs. LAC (1/6/19)
- Was a gameday inactive in games 12-16

- Made his first-career start on offense as a FB, playing 9 offensive snaps vs. Pit. (11/4)
- Made his first-career start as a defensive lineman, posting 1 tackle for a defense that registered 10 TFL, 8 PD and 5 sacks at Cle. (10/7)
- Took snaps on both offense and defense in the 47-3 seasonopening win vs. Buf. (9/9)...Registered 1 tackle for a defense that registered 6 sacks, 2 INTs and limited the Bills to just 153 yards of offense

2017: (BALTIMORE RAVENS – 16/0)

- Played on both offense and defense, registering 5 tackles on the D-line and posting 4 receptions for 12 yards and 2 TDs as a FB in his rookie campaign
- Helped the Ravens produce the NFL's ninth-ranked scoring attack (24.7 ppg)
- Caught a 6-yard TD, marking his second-consecutive week with a receiving TD, for an offense that gained a season-high 413 total yards at Pit. (12/10)
- Scored on a 3-yard TD pass from QB Joe Flacco, marking the first TD of Ricard's career and helping the Ravens post a season high in points in the 44-20 victory vs. Det. (12/3)

- Caught his first-career pass in a 40-0 win vs. Mia. (10/26)
- Posted a then-career-high 3 tackles (2 solo) on defense, also seeing several snaps on offense (FB), vs. Chi. (10/15)
- Played 12 snaps at FB and registered his first-career tackle for a defense that forced 5 turnovers (4 INTs & 1 FR) and posted the 11th shutout in franchise history in the 20-0, season-opening win at Cin. (9/10)

— COLLEGE —

- Appeared in 44 games at Maine, posting 208 tackles, 47.5
 TFL, 18 sacks, 11 PD, 3 FFs, 1 FR and 2 blocked kicks
- As a senior in 2016, earned All-Colonial Athletic Association (CAA) first-team honors after racking up 50 tackles, 15.5 TFL and 5.5 sacks
- As a junior, generated 53 stops on the year, leading the CAA in TFL (16.5) and ranking sixth in the league in sacks (7)...Also earned second-team All-CAA honors

- HIGH SCHOOL -

 Prepped at David Prouty (Spencer, MA) HS, where he was a two-time Division II Defensive MVP and helped the team win two league titles, in addition to a 2009 Super Bowl Championship...Also played FB

— RICARD'S COMMUNITY IMPACT —

- Participated in the Baltimore Ravens' annual organization-wide volunteer day to build a state-of-the-art playground and provide significant upgrades at Morrell Park Elementary/Middle School and Recreation Center in Baltimore City (2023)...The construction and renovation project marks a \$200,000 community investment fully funded by the Ravens Foundation, Inc., in partnership with KABOOM!, Heart of America, Baltimore City Public Schools and Baltimore City Recreation and Park
- Partnered with the United Way of Central Maryland to adopt and provide holiday gifts to a family in need (2022)
- Joined teammates to host a holiday party at St. Vincents Villa, interacting with and serving food to students (2022)
- Joined teammates to sign autographs and play games during the Ravens' A Purple Evening, the team's annual event dedicated to female fans (2021-22)
- Participated in the Baltimore Ravens' annual organization-wide volunteer day to establish new educational spaces at Baltimore City's Franklin Square Elementary/Middle School (2022)...Fully funded by the Ravens Foundation, Inc., the \$200,000 investment project featured multiple renovations with the goal to provide inspiring and engaging learning spaces in Baltimore City...The event was coordinated in partnership with Heart of America, a national nonprofit focused on educational equity through space transformation and resource distribution
- Participated in annual Pawject Runway (2022)
- Participated in the Ravens' Signature Project with M&T Bank to renovate the facility and visit with children at the Webster Kendrick Boys & Girls Club in Baltimore (2019)
- Joined teammates to sign autographs and play games during the Ravens' A Purple Evening, the team's annual event dedicated to female fans (2017-19)
- Participated in the Ravens' "Sip' N Paint" event for breast cancer survivors and those still undergoing treatment (2019)
- Supported teammates' charitable endeavors through the Bradley and Nikki Bozeman Halloween Costume Party (2019)
- Helped with Ravens alumni and teammates during director of player engagement Jameel McClain's 53 Families Thanksgiving event to serve a warm meal to families in need (2018-19)
- Joined the 2017 rookie class at the Helping Up Mission addiction and homeless shelter in downtown Baltimore, visiting with and serving dinner to residents and community members

| | | I | PATRICK | RICARD'S I | NFL REGUL | AR SEASON | RUSHING | S/RECEIVI | ING STATIS | TICS | | | |
|--------|--------|----|---------|------------|-----------|-----------|---------|-----------|------------|------|--------|----|----|
| | | | | | RUS | SHING | | | | REC | EIVING | | |
| DATE | TEAM | GP | GS | NO. | YDS. | AVG. | LG | TD | NO. | YDS. | AVG. | LG | TD |
| 2017 | Ravens | 16 | 0 | 0 | 0 | 0.0 | 0 | 0 | 4 | 12 | 3.0 | 6t | 2 |
| 2018 | Ravens | 10 | 2 | 0 | 0 | 0.0 | 0 | 0 | 0 | 0 | 0.0 | 0 | 0 |
| 2019 | Ravens | 16 | 7 | 0 | 0 | 0.0 | 0 | 0 | 8 | 47 | 5.9 | 10 | 1 |
| 2020 | Ravens | 15 | 10 | 1 | -1 | -1.0 | -1 | 0 | 9 | 45 | 5.0 | 11 | 1 |
| 2021 | Ravens | 13 | 11 | 2 | 4 | 2.0 | 2 | 0 | 8 | 63 | 7.9 | 22 | 1 |
| 2022 | Ravens | 17 | 16 | 7 | 16 | 2.3 | 5 | 0 | 11 | 74 | 6.7 | 19 | 0 |
| NFL TO | TALS | 87 | 46 | 10 | 19 | 1.9 | 5 | 0 | 40 | 241 | 6.0 | 22 | 5 |

| | | | PATRIC | K RICARD' | S NFL POS | TSEASON R | USHING/R | RECEIVING | STATISTI | CS | | | |
|--------|--------|----|--------|-----------|-----------|-----------|----------|-----------|----------|------|--------|----|----|
| | | | | | RUS | SHING | | | | REC | EIVING | | |
| DATE | TEAM | GP | GS | NO. | YDS. | AVG. | LG | TD | NO. | YDS. | AVG. | LG | TD |
| 2018 | Ravens | 0 | 0 | 0 | 0 | 0.0 | 0 | 0 | 0 | 0 | 0.0 | 0 | 0 |
| 2019 | Ravens | 1 | 0 | 0 | 0 | 0.0 | 0 | 0 | 0 | 0 | 0.0 | 0 | 0 |
| 2020 | Ravens | 2 | 2 | 0 | 0 | 0.0 | 0 | 0 | 4 | 37 | 9.3 | 11 | 0 |
| 2022 | Ravens | 1 | 1 | 0 | 0 | 0.0 | 0 | 0 | 0 | 0 | 0.0 | 0 | 0 |
| NFL TO | TALS | 4 | 3 | 0 | 0 | 0.0 | 0 | 0 | 4 | 37 | 9.3 | 11 | 0 |

| | | | PA | TRIC | CK R | ICA | RD'S | NFL | REGI | ULAR | SEAS | ON D | EFEN | ISIVI | E ST | ATIS | TIC | 5 | | | | | | | | | |
|--------|--------|----|----|------|------|-----|------|-------|------|------|------|------|-------|-------|------|------|-----|-----|------|-----|----|---|----|----|----|-----|----|
| | | | | | | | TA | CKLES | 3 | | | II | NTERC | EPTI | ONS | | | FUM | BLES | ; | | | ST | | | MIS | 3C |
| DATE | TEAM | GP | GS | TK | S | Α | TFL | YDS | SK | YDS | QBH | NO | YDS | LG | TD | PD | FF | FR | TD | YDS | TK | S | Α | FF | FR | S | Α |
| 2017 | Ravens | 16 | 0 | 5 | 3 | 2 | 2 | 7 | 0.0 | 0.0 | 0 | 0 | 0 | 0 | 0 | 0 | 0 | 0 | 0 | 0 | 0 | 0 | 0 | 0 | 0 | 0 | 0 |
| 2018 | Ravens | 10 | 2 | 4 | 2 | 2 | 1 | 3 | 0.0 | 0.0 | 1 | 0 | 0 | 0 | 0 | 0 | 0 | 0 | 0 | 0 | 0 | 0 | 0 | 0 | 0 | 1 | 0 |
| 2019 | Ravens | 16 | 7 | 9 | 8 | 1 | 1 | 1 | 1.0 | 10.0 | 2 | 0 | 0 | 0 | 0 | 1 | 1 | 0 | 0 | 0 | 0 | 0 | 0 | 0 | 0 | 0 | 0 |
| 2020 | Ravens | 15 | 10 | 0 | 0 | 0 | 0 | 0 | 0.0 | 0.0 | 0 | 0 | 0 | 0 | 0 | 0 | 0 | 0 | 0 | 0 | 0 | 0 | 0 | 0 | 0 | 1 | 0 |
| 2021 | Ravens | 13 | 11 | 0 | 0 | 0 | 0 | 0 | 0.0 | 0.0 | 0 | 0 | 0 | 0 | 0 | 0 | 0 | 0 | 0 | 0 | 0 | 0 | 0 | 0 | 0 | 0 | 0 |
| 2022 | Ravens | 17 | 16 | 0 | 0 | 0 | 0 | 0 | 0.0 | 0.0 | 0 | 0 | 0 | 0 | 0 | 0 | 0 | 0 | 0 | 0 | 0 | 0 | 0 | 0 | 0 | 1 | 0 |
| NFL TO | TALS | 87 | 46 | 18 | 13 | 5 | 4 | 11 | 1.0 | 10.0 | 3 | 0 | 0 | 0 | 0 | 1 | 1 | 0 | 0 | 0 | 0 | 0 | 0 | 0 | 0 | 3 | 0 |

| | | | | PATI | RIC | K R | ICAR | 0'S N | FL P | OSTS | EASO! | N DE | FENS | IVE | STA | TIST | ICS | | | | | | | | | | |
|--------|--------|----|----|------|-----|-----|------|-------|------|------|-------|------|-------|------|-----|------|-----|-----|------|-----|----|---|----|----|----|-----|---|
| | | | | | | | T.A | CKLE | S | | | | NTERC | EPTI | ONS | | | FUM | BLES | ; | | | ST | | | MIS | C |
| DATE | TEAM | GP | GS | TK | S | Α | TFL | YDS | SK | YDS | QBH | NO | YDS | LG | TD | PD | FF | FR | TD | YDS | TK | S | Α | FF | FR | S | Α |
| 2018 | Ravens | 0 | 0 | 0 | 0 | 0 | 0 | 0 | 0.0 | 0.0 | 0 | 0 | 0 | 0 | 0 | 0 | 0 | 0 | 0 | 0 | 0 | 0 | 0 | 0 | 0 | 0 | 0 |
| 2019 | Ravens | 1 | 0 | 0 | 0 | 0 | 0 | 0 | 0.0 | 0.0 | 0 | 0 | 0 | 0 | 0 | 0 | 0 | 0 | 0 | 0 | 0 | 0 | 0 | 0 | 0 | 0 | 0 |
| 2020 | Ravens | 2 | 2 | 0 | 0 | 0 | 0 | 0 | 0.0 | 0.0 | 0 | 0 | 0 | 0 | 0 | 0 | 0 | 0 | 0 | 0 | 0 | 0 | 0 | 0 | 0 | 0 | 0 |
| 2022 | Ravens | 1 | 1 | 0 | 0 | 0 | 0 | 0 | 0.0 | 0.0 | 0 | 0 | 0 | 0 | 0 | 0 | 0 | 0 | 0 | 0 | 0 | 0 | 0 | 0 | 0 | 0 | 0 |
| NFL TO | TALS | 4 | 3 | 0 | 0 | 0 | 0 | 0 | 0.0 | 0.0 | 0 | 0 | 0 | 0 | 0 | 0 | 0 | 0 | 0 | 0 | 0 | 0 | 0 | 0 | 0 | 0 | 0 |

PATRICK RICARD'S SINGLE-GAME HIGHS: RUSHING/RECEIVING

Rush Attempts 1 at Chicago Bears, Nov 21, 2021 **Receiving TDs** 1 vs. Minnesota Vikings, Nov 07, 2021 ...2 more at 1. ...4 more at 1. **Rushing Yards** 5 vs. Miami Dolphins, Sep 18, 2022 **All-Purpose Yards** 35 vs. Minnesota Vikings, Nov 07, 2021 **Longest Runs** 5 vs. Miami Dolphins, Sep 18, 2022 **Kickoff Return Yards** 15 at Jacksonville Jaguars, Nov 27, 2022 **Receptions** 3 vs. Buffalo Bills, Oct 02, 2022 **Longest Kickoff Return** 15 at Jacksonville Jaguars, Nov 27, 2022 ...2 more at 3. **Most TDs** 1 vs. Minnesota Vikings, Nov 07, 2021 **Receiving Yards** 35 vs. Minnesota Vikings, Nov 07, 2021 ...4 more at 1. 11.7 vs. Minnesota Vikings, Nov 07, 2021 **Miscellaneous Tackles** 1 vs. Pittsburgh Steelers, Nov 01, 2020 **Receiving Average Longest Receptions** 22 vs. Minnesota Vikings, Nov 07, 2021 ...1 more at 1.

PATRICK RICARD'S SINGLE-GAME HIGHS - POSTSEASON: RECEIVING

Receptions3 at Tennessee Titans, Jan 10, 2021Longest Receptions11 at Buffalo Bills, Jan 16, 2021Receiving Yards26 at Tennessee Titans, Jan 10, 2021Longest Receptions11 at Buffalo Bills, Jan 16, 2021Receiving Average8.7 at Tennessee Titans, Jan 10, 2021All-Purpose Yards26 at Tennessee Titans, Jan 10, 2021

PATRICK RICARD'S SINGLE-GAME HIGHS: DEFENSIVE

Total Tackles4 at Cincinnati Bengals, Nov 10, 2019Passes Defensed1 vs. Cincinnati Bengals, Oct 13, 2019...1 more at 4.Forced Fumbles1 at Cincinnati Bengals, Nov 10, 2019Solo Tackles4 vs. Cleveland Browns, Sep 29, 20191 vs. Cleveland Browns, Sep 29, 2019


Sacks 1.0 at Cincinnati Bengals, Nov 10, 2019 ...3 more at 1.

PATRICK RICARD'S 2022 GXG REGULAR-SEASON STATISTICS (RAVENS)

| | | | | RUS | SHING | | | | REC | EIVING | | | | |
|---------|---------------|-------|-----|------|-------|----|----|-----|------|--------|----|----|------|-------|
| DATE | OPPONENT | P/S | NO. | YDS. | AVG. | LG | TD | NO. | YDS. | AVG. | LG | TD | W/L | SCORE |
| 09/11 | at Jets | S | 0 | 0 | 0.0 | 0 | 0 | 1 | 7 | 7.0 | 7 | 0 | W | 24-9 |
| 09/18 | Dolphins | S | 1 | 5 | 5.0 | 5 | 0 | 0 | 0 | 0.0 | 0 | 0 | L | 38-42 |
| 09/25 | at Patriots | S | 0 | 0 | 0.0 | 0 | 0 | 1 | 12 | 12.0 | 12 | 0 | W | 37-26 |
| 10/02 | Bills | S | 1 | 3 | 3.0 | 3 | 0 | 3 | 17 | 5.7 | 7 | 0 | L | 20-23 |
| 10/09 | Bengals | S | 0 | 0 | 0.0 | 0 | 0 | 0 | 0 | 0.0 | 0 | 0 | W | 19-17 |
| 10/16 | at Giants | S | 0 | 0 | 0.0 | 0 | 0 | 0 | 0 | 0.0 | 0 | 0 | L | 20-24 |
| 10/23 | Browns | S | 1 | 0 | 0.0 | 0 | 0 | 2 | 20 | 10.0 | 19 | 0 | W | 23-20 |
| 10/27 | at Buccaneers | S | 0 | 0 | 0.0 | 0 | 0 | 0 | 0 | 0.0 | 0 | 0 | W | 27-22 |
| 11/07 | at Saints | Р | 1 | 2 | 2.0 | 2 | 0 | 1 | 4 | 4.0 | 4 | 0 | W | 27-13 |
| 11/20 | Panthers | S | 1 | 4 | 4.0 | 4 | 0 | 0 | 0 | 0.0 | 0 | 0 | W | 13-3 |
| 11/27 | at Jaguars | S | 0 | 0 | 0.0 | 0 | 0 | 2 | 14 | 7.0 | 10 | 0 | L | 27-28 |
| 12/04 | Broncos | S | 0 | 0 | 0.0 | 0 | 0 | 1 | 0 | 0.0 | 0 | 0 | W | 10-9 |
| 12/11 | at Steelers | S | 1 | 2 | 2.0 | 2 | 0 | 0 | 0 | 0.0 | 0 | 0 | W | 16-14 |
| 12/17 | at Browns | S | 1 | 0 | 0.0 | 0 | 0 | 0 | 0 | 0.0 | 0 | 0 | L | 3-13 |
| 12/24 | Falcons | S | 0 | 0 | 0.0 | 0 | 0 | 0 | 0 | 0.0 | 0 | 0 | W | 17-9 |
| 01/01 | Steelers | S | 0 | 0 | 0.0 | 0 | 0 | 0 | 0 | 0.0 | 0 | 0 | L | 13-16 |
| 01/08 | at Bengals | S | 0 | 0 | 0.0 | 0 | 0 | 0 | 0 | 0.0 | 0 | 0 | L | 16-27 |
| 2022 TC | TALS | 17-16 | 7 | 16 | 2.3 | 5 | 0 | 11 | 74 | 6.7 | 19 | 0 | 10-7 | |

PATRICK RICARD'S 2022 GXG POSTSEASON STATISTICS (RAVENS)

| | | | | RUS | SHING | | | | REC | EIVING | | | | |
|---------|------------|-----|-----|------|-------|----|----|-----|------|--------|----|----|-----|-------|
| DATE | OPPONENT | P/S | NO. | YDS. | AVG. | LG | TD | NO. | YDS. | AVG. | LG | TD | W/L | SCORE |
| 01/15 | at Bengals | S | 0 | 0 | 0.0 | 0 | 0 | 0 | 0 | 0.0 | 0 | 0 | L | 17-24 |
| 2022 TO | TALS | 1-1 | 0 | 0 | 0.0 | 0 | 0 | 0 | 0 | 0.0 | 0 | 0 | 0-1 | |



- Designated to return from Injured Reserve on 12/20/22
- Placed on Injured Reserve (foot) on 9/19/22
- Signed with the Ravens as an undrafted rookie free agent on 5/6/22

— CAREER HIGHLIGHTS —

- Saw action on special teams in two games...Spent most of the season on Injured Reserve (foot)
- Saw action on special teams in his NFL debut, posting 1 ST tackle in the 24-9 season-opening win at NYJ (9/11/22)

- PERSONAL -

- Brother, James Jr., played for Michigan from 2012-15, was on the Los Angeles Chargers' practice squad in 2016 and currently serves as the University of Cincinnati's OLBs coach
- Graduated from Michigan with a bachelor's degree in African-American & African Studies...Has enrolled in the School of Social Work in pursuit of a master's degree

2022: (BALTIMORE RAVENS – 2/0, 0/0, INJURED RESERVE)

- Saw action on special teams in two games...Spent most of the season on Injured Reserve (foot)
- Saw action on special teams in his NFL debut, posting 1 ST tackle in the 24-9 season-opening win at NYJ (9/11)

— COLLEGE —

- Over his five-year (2017-21) career at Michigan, played in 50 games (24 starts) at linebacker, collecting 242 tackles (113 solo), 15.5 TFL, 2.5 sacks, 1 INT and 5 PD...Recorded double-digit tackles in seven career games...Was a two-time team captain for the Wolverines (2020-21)
- As a graduate student in 2021, earned third-team All-Big Ten honors after starting all 14 games and leading the team with a career-best 106 tackles, including 9 TFL and a halfsack...Won the Roger Zatkoff Award as Michigan's top LB...Shared the Robert P. Ufer Bequest with fellow teammate Brad Robbins, honoring the senior who best demonstrated the most enthusiasm and love for Michigan

- Started all six games at WLB as a senior in 2020, leading the defense with 53 tackles (27 solo), 1.5 TFL, 1 sack and 1 INT...Led the team with 9 tackles (6 solo) and recorded an 18-yard return after corralling his first-career INT at Minnesota...Registered a career-high 12 tackles vs. Penn State
- Was limited to four games (three starts) in 2019, missing nine contests due to injury...Registered 18 tackles on the year...Returned to action against Alabama, playing on special teams in the VRBO Citrus Bowl (1/1/20)
- In 2018, was named honorable mention All-Big Ten after appearing in 13 games (one start) at linebacker and finishing fourth on the team with 61 tackles (22 solo)...Added 5 TFL, 1 sack and 2 PD...Made his first-career start at MLB and led the team with 11 tackles (5 solo) against No. 10 Florida in the Chick-Fil-A Peach Bowl (12/29)
- Played in all 13 games as a true freshman in 2017, collecting 4 special teams solo tackles...Made his collegiate debut on special teams against Florida in the Advocare Classic (9/2)

— HIGH SCHOOL —

- Prepped at St. Mary's Prep (Detroit, MI) HS, where he helped lead the team to three consecutive MHSAA D-III State Championships (2014-16)...As a senior, recorded 136 tackles (78 solo), 19 TFL, 12.5 sacks, 3 FFs, 3 FRs and 1 INT...Earned 2016 MLive Detroit Defensive Player of the Year and 2016 MLive Detroit Defensive Dream Team honors in his senior year
- As a junior in 2015, registered 173 tackles (110 solo), 22 TFL, 9 FFs, 8 sacks and 3 INTs...Was a two-time selection to *The Detroit News* All-State Dream Team (2015-16)

SI JOSH ROSS

— ROSS' COMMUNITY IMPACT —

- Participated in the Baltimore Ravens' annual organization-wide volunteer day to build a state-of-the-art playground and provide significant upgrades at Morrell Park Elementary/Middle School and Recreation Center in Baltimore City (2023)...The construction and renovation project marks a \$200,000 community investment fully funded by the Ravens Foundation, Inc., in partnership with KABOOM!, Heart of America, Baltimore City Public Schools and Baltimore City Recreation and Park
- Joined Jameel McClain's 53 Families Thanksgiving event to serve a warm meal to families in need during the holiday (2022)
- Participated in the Baltimore Ravens' annual organization-wide volunteer day to establish new educational spaces at Baltimore
 City's Franklin Square Elementary/Middle School (2022)...Fully funded by the Ravens Foundation, Inc., the \$200,000
 investment projectfeatured multiple renovations with the goal to provide inspiring and engaging learning spaces in Baltimore
 City...The event was coordinated in partnership with Heart of America, a national nonprofit focused on educational equity
 through space transformation and resource distribution

| | | | | , | J05 | iH F | 705 | S' NI | L RE | GUL, | AR SE | 'ASON | DEF | ENSI | VE S | TAT | ISTIL | :5 | | | | | | | | | | |
|--------|--------|---|-----|----|-----|------|-----|-------|-------|------|-------|-------|-----|-------|------|-----|-------|----|-----|------|-----|----|---|----|----|----|-----|---|
| | | | | | | | | TA | CKLES | S | | | I | NTERC | EPTI | ONS | | | FUM | BLES | | | | ST | | | MIS | С |
| DATE | TEAM | G | 9 (| SS | TK | S | Α | TFL | YDS | SK | YDS | QBH | NO | YDS | LG | TD | PD | FF | FR | TD | YDS | TK | S | Α | FF | FR | S | Α |
| 2022 | Ravens | | 2 | 0 | 0 | 0 | 0 | 0 | 0 | 0.0 | 0.0 | 0 | 0 | 0 | 0 | 0 | 0 | 0 | 0 | 0 | 0 | 2 | 1 | 1 | 0 | 0 | 0 | 0 |
| NFL TO | TALS | | 2 | 0 | 0 | 0 | 0 | 0 | 0 | 0.0 | 0.0 | 0 | 0 | 0 | 0 | 0 | 0 | 0 | 0 | 0 | 0 | 2 | 1 | 1 | 0 | 0 | 0 | 0 |

| | | | | | J05 | SH R | 10SS' | NFL | POS1 | TSEAS | SON D | EFEI | ISIVE | STA | TIST | TICS | | | | | | | | | | | |
|--------|--------|----|------|----|-----|------|-------|-------|------|-------|-------|------|-------|------|------|------|----|-----|------|-----|----|---|----|----|----|-----|---|
| | | | | | | | T/ | ACKLE | S | | | I | NTERC | EPTI | ONS | | | FUM | BLES | | | | ST | | | MIS | C |
| DATE | TEAM | GF | e GS | TK | S | Α | TFL | YDS | SK | YDS | QBH | NO | YDS | LG | TD | PD | FF | FR | TD | YDS | TK | S | Α | FF | FR | S | Α |
| 2022 | Ravens | (|) (| 0 | 0 | 0 | 0 | 0 | 0.0 | 0.0 | 0 | 0 | 0 | 0 | 0 | 0 | 0 | 0 | 0 | 0 | 0 | 0 | 0 | 0 | 0 | 0 | 0 |
| NFL TO | TALS | |) (| 0 | 0 | 0 | 0 | 0 | 0.0 | 0.0 | 0 | 0 | 0 | 0 | 0 | 0 | 0 | 0 | 0 | 0 | 0 | 0 | 0 | 0 | 0 | 0 | 0 |

JOSH ROSS' 2022 GXG REGULAR-SEASON STATISTICS (RAVENS)

| | | | | | | T. | ACKLE | ES | | | IN | TERC | EPT | ONS | | F | UM | BLES | ; | | | ST | | | MIS | C | | |
|---------|---------------|-----|----|---|---|-----|-------|-----|-----|--------|-------|------|-------|--------|------|-----|----|------|-----|----|---|----|----|----|-----|---|------|-------|
| DATE | OPPONENT | P/S | TK | S | Α | SK | YDS | TFL | YDS | QBH | NO | YDS | LG | TD P | D I | FF | FR | TD | YDS | TK | S | Α | FF | FR | S | Α | W/L | SCORE |
| 09/11 | at Jets | Р | 0 | 0 | 0 | 0.0 | 0.0 | 0 | 0 | 0 | 0 | 0 | 0 | 0 | 0 | 0 | 0 | 0 | 0 | 1 | 1 | 0 | 0 | 0 | 0 | 0 | W | 24-9 |
| 09/18 | Dolphins | Р | 0 | 0 | 0 | 0.0 | 0.0 | 0 | 0 | 0 | 0 | 0 | 0 | 0 | 0 | 0 | 0 | 0 | 0 | 1 | 0 | 1 | 0 | 0 | 0 | 0 | L | 38-42 |
| 09/25 | at Patriots | | | | | | | | | | | INJU | RED | RESER\ | /Ė | | | | | | | | | | | | W | 37-26 |
| 10/02 | Bills | | | | | | | | | | | INJU | RED | RESER\ | /E | | | | | | | | | | | | L | 20-23 |
| 10/09 | Bengals | | | | | | | | | | | INJU | RED | RESER\ | /E | | | | | | | | | | | | W | 19-17 |
| 10/16 | at Giants | | | | | | | | | | | INJU | RED | RESER\ | /E | | | | | | | | | | | | L | 20-24 |
| 10/23 | Browns | | | | | | | | | | | INJU | RED | RESER\ | /E | | | | | | | | | | | | W | 23-20 |
| 10/27 | at Buccaneers | | | | | | | | | | | INJU | RED | RESER\ | /E | | | | | | | | | | | | W | 27-22 |
| 11/07 | at Saints | | | | | | | | | | | INJU | RED | RESER\ | /E | | | | | | | | | | | | W | 27-13 |
| 11/20 | Panthers | | | | | | | | | | | INJU | RED | RESER\ | /E | | | | | | | | | | | | W | 13-3 |
| 11/27 | at Jaguars | | | | | | | | | | | INJU | RED | RESER\ | /E | | | | | | | | | | | | L | 27-28 |
| 12/04 | Broncos | | | | | | | | | | | INJU | RED | RESER\ | /E | | | | | | | | | | | | W | 10-9 |
| 12/11 | at Steelers | | | | | | | | | | | INJU | RED | RESER\ | /E | | | | | | | | | | | | W | 16-14 |
| 12/17 | at Browns | | | | | | | | | | | INJU | RED | RESER\ | /E | | | | | | | | | | | | L | 3-13 |
| 12/24 | Falcons | | | | | | | | IN | IJUREI |) RES | ERVE | - DES | SIGNAT | ED I | FOR | RE | TURN | I | | | | | | | | W | 17-9 |
| 01/01 | Steelers | | | | | | | | IN | IJUREI | D RES | ERVE | - DES | SIGNAT | ED I | FOR | RE | TURN | l | | | | | | | | L | 13-16 |
| 01/08 | at Bengals | | | | | | | | IN | IJUREI | D RES | ERVE | - DES | SIGNAT | ED I | FOR | RE | TURN | I | | | | | | | | L | 16-27 |
| 2022 TC | TALS | 2-0 | 0 | 0 | 0 | 0.0 | 0.0 | 0 | 0 | 0 | 0 | 0 | 0 | 0 | 0 | 0 | 0 | 0 | 0 | 2 | 1 | 1 | 0 | 0 | 0 | 0 | 10-7 | |

JOSH ROSS' 2022 GXG POSTSEASON STATISTICS (RAVENS)

| | | | | | | T. | ACKLI | ES | | | II. | NTERC | EPT | IONS | ; | | FUM | BLES | 3 | | | ST | | | MIS | C | | |
|---------|------------|-----|----|---|---|-----|-------|-----|-----|-----|-----|-------|-----|------|-----|----|-----|------|-----|----|---|----|----|----|-----|---|-----|-------|
| DATE | OPPONENT | P/S | TK | S | Α | SK | YDS | TFL | YDS | QBH | NO | YDS | LG | TD | PD | FF | FR | TD | YDS | TK | S | Α | FF | FR | S | Α | W/L | SCORE |
| 01/15 | at Bengals | | | | | | | | | | | INJU | RED | RESI | RVE | | | | | | | | | | | | L | 17-24 |
| 2022 TC | TALS | | 0 | 0 | 0 | 0.0 | 0.0 | 0 | 0 | 0 | 0 | 0 | 0 | 0 | 0 | 0 | 0 | 0 | 0 | 0 | 0 | 0 | 0 | 0 | 0 | 0 | 0-1 | |

- Re-signed with Baltimore on 4/24/23
- Signed from the Ravens' practice squad to the active roster on 10/1/22
- Released by Baltimore on 8/30/22 and signed to the team's practice squad on 8/31/22
- Re-signed (one-year deal) with the Ravens on 1/17/22
- Signed from the Ravens' practice squad to the active roster on 11/27/21
- Activated from the practice squad (standard elevation) on 10/3/21 (at Den.)
- Activated from the practice squad (COVID-19 replacement) on 9/26/21 (at Det.)
- Activated from the practice squad (standard elevation) on 9/19/21 (vs. KC)
- Signed to the Ravens' practice squad on 9/15/21
- Released by Philadelphia on 8/31/21
- Signed by Philadelphia to a Reserve/Futures contract on 1/8/21
- Placed on Injured Reserve on 12/26/20
- Signed from the Eagles' practice squad to the active roster on 12/12/20
- Signed to Philadelphia's practice squad on 12/2/20
- Released by Carolina on 9/1/19
- Placed on Injured Reserve (shoulder) on 9/1/18
- Acquired by Carolina from the Bills on 9/3/17 in exchange for WR Kaelin Clay and a seventh-round draft choice
- Kevon Seymour was originally selected by the Bills in the sixth round (218th overall) of the 2016 NFL Draft

— CAREER HIGHLIGHTS —

- Spent most of the season on the Ravens' practice squad in 2021, seeing action in nine games (two starts) and totaling career highs in tackles (23), TFL (3) and sacks (1)
- In 2020, produced 7 tackles (5 solo), while adding 1 ST tackle, in two contests with Philadelphia
- Saw action in 16 games (two starts) with Carolina in 2017, registering 19 tackles (16 solo), 1 QBH and 4 PD, while adding 2 ST tackles
- Tallied 14 tackles (12 solo) and 3 PD, while adding a careerhigh 8 ST tackles in 15 games (three starts) as a rookie with the Bills in 2016

- PERSONAL -

 While rehabbing injuries in 2019, worked at Wheel & Tire Exchange, an auto customizing shop in Charlotte, NC, where he served as a salesman to provide for his family

- Is married with three children, Karsyn, Kendall and Kruz
- Has a twin brother. Keon
- First name is pronounced: KEE-von

2022: (BALTIMORE RAVENS – 14/0, 1/0)

- Appeared in 14 games after being elevated from Baltimore's practice squad on 10/1, tallying 3 tackles and 1 FR on ST...Helped Baltimore's special teams rank No. 3 in Football Outsiders' DVOA rating
- Posted 2 special teams tackles and downed a punt at Denver's 7-yard line in the 10-9 win vs. Den. (12/4)...Made a crucial ST tackle on the KOR that followed Baltimore's gamewinning drive with under 30 seconds remaining in regulation, ensuring Denver started deep in its own territory (18-yard line) on its final comeback attempt

2021: (BALTIMORE RAVENS – 9/2)

- Spent most of the season on the Ravens' practice squad, seeing action in nine games (two starts) and totaling career highs in tackles (23), TFL (3) and sacks (1)
- Recorded 3 tackles, including 3 TFL, 1 sack (the first of his career) and 1 QBH vs. Pit. (1/9/22)
- In his first start of the season, registered a career-high 7 tackles and 1 PD vs. Cin. (12/26)
- Recorded 4 tackles and 2 ST tackles vs. GB (12/19)
- Saw action on 9 defensive snaps and notched 2 tackles in his first game as a Raven in the 23-7 win at Den. (10/3)

2020: (PHILADELPHIA EAGLES – 2/0)

- Appeared in two games in 2020, producing 8 tackles (6 solo) in 82 snaps for a defense that tied (Ind.) for the NFL's thirdbest defensive three-and-out percentage (22.7%)...Also added 1 special teams tackle
- Logged a then-career-high 6 tackles (5 solo) vs. NO (12/13)

2019: (NOT ON AN NFL ROSTER)

2018: (CAROLINA PANTHERS – 0/0, INJURED RESERVE)

Spent the entire season on Injured Reserve (shoulder)

2017: (CAROLINA PANTHERS – 16/2, 0/0)

- Saw action in 16 games (two starts) with Carolina, registering 22 tackles (18 solo), 1 QBH and 4 PD, while adding 2 ST tackles
- Posted his second-straight games with 4 tackles (3 solo) and 1 PD, vs. Atl. (11/5)
- Notched a season-high 4 solo tackles and 1 PD in the 17-3 win at TB (10/29)...Saw action on 14 defensive snaps for a unit that limited Tampa Bay to a season-low 3 points

25 KEVON SEYMOUR

2016: (BUFFALO BILLS – 15/3)

 Tallied 22 tackles (20 solo) and 3 PD, while adding a careerhigh 8 ST tackles, in 15 games (three starts) as a rookie with the Bills in 2016

— COLLEGE —

- Recorded 126 tackles (102 solo), 5 TFL, 1 sack, 3 INTs, 1 FR and 19 PD in 46 appearances (22 starts) over four seasons (2012-15) at Southern California
- Majored in communications at USC

- HIGH SCHOOL -

Prepped at Muir (Pasadena, CA) HS, playing CB, WR, RB, QB and on ST...As a senior in 2011, posted 51 tackles and 5 INTs (with 3 TDs), while registering 33 receptions for 653 yards (19.8 avg) and 9 TDs...Also added 8 carries for 106 yards and 2 TDs and averaged 34.5 yards on 10 PRs



— SEYMOUR'S COMMUNITY IMPACT —

- Distrubuted doughnuts and flags to local military bases (2018)
- Attended LeSean McCoy's annual charity softball game (2017)
- Visited 13, annual Kiss Cares for Kids Radiothon (2017)

| | | | KE | VON | SEY | /MO | UR'S | NFL | REGL | ILAR | SEAS | ON C | IEFEI | ISIV | E S | TATI | STIC | 5 | | | | | | | | | |
|--------|----------|----|----------|-----|-----|-----|------|--------|-------|--------|-------|--------|-------|------|-----|------|------|-----|------|-----|----|----|----|----|----|-----|----|
| | | | | | | | TAC | KLES | ; | | | II. | NTERC | EPTI | ONS | | | FUM | BLES | ; | | 9 | ST | | | MIS | 3C |
| DATE | TEAM | GP | GS | TK | S | Α | TFL | YDS | SK | YDS | QBH | NO | YDS | LG | TD | PD | FF | FR | TD | YDS | TK | S | Α | FF | FR | S | Α |
| 2016 | Bills | 15 | 3 | 14 | 12 | 2 | 0 | 0 | 0.0 | 0.0 | 0 | 0 | 0 | 0 | 0 | 3 | 0 | 0 | 0 | 0 | 8 | 8 | 0 | 0 | 0 | 0 | 0 |
| 2017 | Panthers | 16 | 2 | 19 | 16 | 3 | 0 | 0 | 0.0 | 0.0 | 1 | 0 | 0 | 0 | 0 | 4 | 0 | 0 | 0 | 0 | 3 | 2 | 1 | 0 | 0 | 0 | 0 |
| 2018 | Panthers | 0 | 0 | 0 | 0 | 0 | 0 | 0 | 0.0 | 0.0 | 0 | 0 | 0 | 0 | 0 | 0 | 0 | 0 | 0 | 0 | 0 | 0 | 0 | 0 | 0 | 0 | 0 |
| 2020 | Panthers | 0 | 0 | 0 | 0 | 0 | 0 | 0 | 0.0 | 0.0 | 0 | 0 | 0 | 0 | 0 | 0 | 0 | 0 | 0 | 0 | 0 | 0 | 0 | 0 | 0 | 0 | 0 |
| | | | | | | | W | ent fr | om Ca | rolina | to Ph | iladel | phia. | | | | | | | | | | | | | | |
| 2020 | Eagles | 2 | 0 | 7 | 5 | 2 | 0 | 0 | 0.0 | 0.0 | 0 | 0 | 0 | 0 | 0 | 0 | 0 | 0 | 0 | 0 | 1 | 1 | 0 | 0 | 0 | 0 | 0 |
| 2020 | TOTAL | | | | | | | | 0.0 | 0.0 | | | | | | | | | | | | | | | | | 0 |
| 2021 | Ravens | 9 | 2 | 23 | 15 | 8 | 3 | 12 | 1.0 | 9.0 | 1 | 0 | 0 | 0 | 0 | 1 | 0 | 0 | 0 | 0 | 2 | 2 | 0 | 0 | 0 | 0 | 0 |
| 2022 | Ravens | 14 | 0 | 0 | 0 | 0 | 0 | 0 | 0.0 | 0.0 | 0 | 0 | 0 | 0 | 0 | 0 | 0 | 0 | 0 | 0 | 3 | 3 | 0 | 0 | 1 | 0 | 0 |
| NFL TO | ΓALS | 56 | 7 | 63 | 48 | 15 | 3 | 12 | 1.0 | 9.0 | 2 | 0 | 0 | 0 | 0 | 8 | 0 | 0 | 0 | 0 | 17 | 16 | 1 | 0 | 1 | 0 | 0 |
| | | | <u> </u> | | | | | | | | | | | | | | | | | | | | | | | | |

| | | | H | (EVL | IN : | SEY | MOU | R'S N | IFL P | OSTS | EASO. | N DE | FENS | IVE | STA | TIST | ICS | | | | | | | | | | |
|--------|----------|----|----|------|------|-----|-----|-------|-------|------|-------|------|-------|------|-----|------|-----|-----|------|-----|----|---|----|----|----|-----|---|
| | | | | | | | T/ | CKLES | S | | | I | NTERC | EPTI | ONS | | | FUM | BLES | | | | ST | | | MIS | C |
| DATE | TEAM | GP | GS | TK | S | Α | TFL | YDS | SK | YDS | QBH | NO | YDS | LG | TD | PD | FF | FR | TD | YDS | TK | S | Α | FF | FR | S | Α |
| 2017 | Panthers | 0 | 0 | 0 | 0 | 0 | 0 | 0 | 0.0 | 0.0 | 0 | 0 | 0 | 0 | 0 | 0 | 0 | 0 | 0 | 0 | 0 | 0 | 0 | 0 | 0 | 0 | 0 |
| 2022 | Ravens | 1 | 0 | 0 | 0 | 0 | 0 | 0 | 0.0 | 0.0 | 0 | 0 | 0 | 0 | 0 | 0 | 0 | 0 | 0 | 0 | 0 | 0 | 0 | 0 | 0 | 0 | 0 |
| NFL TO | TALS | 1 | 0 | 0 | 0 | 0 | 0 | 0 | 0.0 | 0.0 | 0 | 0 | 0 | 0 | 0 | 0 | 0 | 0 | 0 | 0 | 0 | 0 | 0 | 0 | 0 | 0 | 0 |

KEVON SEYMOUR'S SINGLE-GAME HIGHS: DEFENSIVE

Total Tackles Solo Tackles 7 at Cincinnati Bengals, Dec 26, 2021 4 vs. Green Bay Packers, Dec 19, 2021

...1 more at 4.

Sacks

1.0 vs. Pittsburgh Steelers, Jan 09, 2022

Passes Defensed

1 at Cincinnati Bengals, Dec 26, 2021

...7 more at 1.

Tackles For Loss 3 vs. Pittsburgh Steelers, Jan 09, 2022 **Special Teams Tackles** 3 vs. New England Patriots, Oct 30, 2016

25 KEVON SEYMOUR

KEVON SEYMOUR'S 2022 GXG REGULAR-SEASON STATISTICS (RAVENS)

| | | | | | | Т | ACKLI | ES | | | IN | TERC | EPTI | ONS | | F | UME | BLES | | | ; | ST | | | MIS | C | | |
|---------|---------------|------|----|---|---|-----|-------|-----|-----|-----|----|------|-------|-----|-----|----|-----|------|-----|----|---|----|----|----|-----|---|-------|-------|
| DATE | OPPONENT | P/S | TK | S | Α | SK | YDS | TFL | YDS | QBH | NO | YDS | LG | TD | PD | FF | FR | TD | YDS | TK | S | Α | FF | FR | S | Α | W/L/T | SCORE |
| 09/11 | at Jets | | | | | | | | | | | PRAC | CTICE | SQL | IAD | | | | | | | | | | | | W | 24-9 |
| 09/18 | Dolphins | | | | | | | | | | | PRAC | CTICE | SQU | IAD | | | | | | | | | | | | L | 38-42 |
| 09/25 | at Patriots | | | | | | | | | | | PRAC | CTICE | SQL | IAD | | | | | | | | | | | | W | 37-26 |
| 10/02 | Bills | Р | 0 | 0 | 0 | 0.0 | 0.0 | 0 | 0 | 0 | 0 | 0 | 0 | 0 | 0 | 0 | 0 | 0 | 0 | 0 | 0 | 0 | 0 | 0 | 0 | 0 | L | 20-23 |
| 10/09 | Bengals | Р | 0 | 0 | 0 | 0.0 | 0.0 | 0 | 0 | 0 | 0 | 0 | 0 | 0 | 0 | 0 | 0 | 0 | 0 | 1 | 1 | 0 | 0 | 0 | 0 | 0 | W | 19-17 |
| 10/16 | at Giants | Р | 0 | 0 | 0 | 0.0 | 0.0 | 0 | 0 | 0 | 0 | 0 | 0 | 0 | 0 | 0 | 0 | 0 | 0 | 0 | 0 | 0 | 0 | 0 | 0 | 0 | L | 20-24 |
| 10/23 | Browns | Р | 0 | 0 | 0 | 0.0 | 0.0 | 0 | 0 | 0 | 0 | 0 | 0 | 0 | 0 | 0 | 0 | 0 | 0 | 0 | 0 | 0 | 0 | 0 | 0 | 0 | W | 23-20 |
| 10/27 | at Buccaneers | Р | 0 | 0 | 0 | 0.0 | 0.0 | 0 | 0 | 0 | 0 | 0 | 0 | 0 | 0 | 0 | 0 | 0 | 0 | 0 | 0 | 0 | 0 | 1 | 0 | 0 | W | 27-22 |
| 11/07 | at Saints | Р | 0 | 0 | 0 | 0.0 | 0.0 | 0 | 0 | 0 | 0 | 0 | 0 | 0 | 0 | 0 | 0 | 0 | 0 | 0 | 0 | 0 | 0 | 0 | 0 | 0 | W | 27-13 |
| 11/20 | Panthers | Р | 0 | 0 | 0 | 0.0 | 0.0 | 0 | 0 | 0 | 0 | 0 | 0 | 0 | 0 | 0 | 0 | 0 | 0 | 0 | 0 | 0 | 0 | 0 | 0 | 0 | W | 13-3 |
| 11/27 | at Jaguars | Р | 0 | 0 | 0 | 0.0 | 0.0 | 0 | 0 | 0 | 0 | 0 | 0 | 0 | 0 | 0 | 0 | 0 | 0 | 0 | 0 | 0 | 0 | 0 | 0 | 0 | L | 27-28 |
| 12/04 | Broncos | Р | 0 | 0 | 0 | 0.0 | 0.0 | 0 | 0 | 0 | 0 | 0 | 0 | 0 | 0 | 0 | 0 | 0 | 0 | 2 | 2 | 0 | 0 | 0 | 0 | 0 | W | 10-9 |
| 12/11 | at Steelers | Р | 0 | 0 | 0 | 0.0 | 0.0 | 0 | 0 | 0 | 0 | 0 | 0 | 0 | 0 | 0 | 0 | 0 | 0 | 0 | 0 | 0 | 0 | 0 | 0 | 0 | W | 16-14 |
| 12/17 | at Browns | Р | 0 | 0 | 0 | 0.0 | 0.0 | 0 | 0 | 0 | 0 | 0 | 0 | 0 | 0 | 0 | 0 | 0 | 0 | 0 | 0 | 0 | 0 | 0 | 0 | 0 | L | 3-13 |
| 12/24 | Falcons | Р | 0 | 0 | 0 | 0.0 | 0.0 | 0 | 0 | 0 | 0 | 0 | 0 | 0 | 0 | 0 | 0 | 0 | 0 | 0 | 0 | 0 | 0 | 0 | 0 | 0 | W | 17-9 |
| 01/01 | Steelers | Р | 0 | 0 | 0 | 0.0 | 0.0 | 0 | 0 | 0 | 0 | 0 | 0 | 0 | 0 | 0 | 0 | 0 | 0 | 0 | 0 | 0 | 0 | 0 | 0 | 0 | L | 13-16 |
| 01/08 | at Bengals | Р | 0 | 0 | 0 | 0.0 | 0.0 | 0 | 0 | 0 | 0 | 0 | 0 | 0 | 0 | 0 | 0 | 0 | 0 | 0 | 0 | 0 | 0 | 0 | 0 | 0 | L | 16-27 |
| 2022 TO | TALS | 14-0 | 0 | 0 | 0 | 0.0 | 0.0 | 0 | 0 | 0 | 0 | 0 | 0 | 0 | 0 | 0 | 0 | 0 | 0 | 3 | 3 | 0 | 0 | 1 | 0 | 0 | 10-7 | |

KEVON SEYMOUR'S 2022 GXG POSTSEASON STATISTICS [RAVENS]

| | | TACKLES P/S TK S A SK YDS TFL YDS C | | | | | | | | | II | NTERC | EPT | ONS | ; | | FUM | BLES | 3 | | | ST | | | MIS | SC | | |
|---------|-----------------|--|----|---|---|-----|-----|-----|-----|-----|----|-------|-----|-----|----|----|-----|------|-----|----|---|----|----|----|-----|----|-----|-------|
| DATE | OPPONENT | P/S | TK | S | Α | SK | YDS | TFL | YDS | QBH | NO | YDS | LG | TD | PD | FF | FR | TD | YDS | TK | S | Α | FF | FR | S | Α | W/L | SCORE |
| 01/15 | at Bengals | Р | 0 | 0 | 0 | 0.0 | 0.0 | 0 | 0 | 0 | 0 | 0 | 0 | 0 | 0 | 0 | 0 | 0 | 0 | 0 | 0 | 0 | 0 | 0 | 0 | 0 | L | 17-24 |
| 2022 TO | 2022 TOTALS 1-0 | | | | | 0.0 | 0.0 | 0 | 0 | 0 | 0 | 0 | 0 | 0 | 0 | 0 | 0 | 0 | 0 | 0 | 0 | 0 | 0 | 0 | 0 | 0 | 0-1 | |



- Signed a Reserve/Future contract with Baltimore on 2/1/23
- Activated from the practice squad (standard elevation) on 10/2/22 vs. Buf.
- Released by Baltimore on 8/30/22 and signed to the team's practice squad on 8/31/22
- Re-signed with the Ravens on 7/21/22
- Signed to Baltimore's 53-man roster from the practice squad on 1/1/22
- Activated from the practice squad (standard elevation) on 10/23/21 vs. Cin., 12/11/21 at Cle. and (COVID-19 replacement) 12/18/21 vs. GB
- Signed to the Ravens' practice squad on 9/21/21
- Released by Washington on 8/31/21
- Re-signed (one-year deal) with Washington on 3/29/21
- Acquired by Washington from Las Vegas on 9/1/20, along with a 2021 seventh-round draft choice, in exchange for a 2021 sixth-round draft choice
- Re-signed (one-year deal) with Las Vegas on 4/16/20
- Acquired off waivers by the Raiders on 11/2/18
- Released by Houston on 10/31/18
- Signed to the Texans' active roster 9/25/18
- Signed to Houston's practice squad on 9/12/18
- Released by the Raiders on 9/2/18
- David Sharpe was originally selected by the Raiders in the fourth round (129th overall) of the 2017 NFL Draft

— CAREER HIGHLIGHTS —

 Appeared in four games (67 offensive snaps) for Baltimore in 2021, primarily seeing action at RT, while blocking for the NFL's sixth-ranked offense (378.8 ypg) and third-best rushing attack (145.8 ypg)

- PERSONAL -

- Protected QB Luke Del Rio while at Florida, before being drafted by Luke's father and then-head coach of the Raiders, Jack Del Rio
- Participated in the Raiders' annual Thanksgiving holiday event in 2017, in which Oakland's offensive line provided local families in need with food for the holiday
- Initially considered playing both football and basketball in college, but shelved that idea as his football stock took off

2022: (BALTIMORE RAVENS – 0/0, 0/0)

 Spent all but Week 4 vs. Buf. (10/4) on Baltimore's practice squad...Was a standard elevation that game, but did not see any action

2021: (BALTIMORE RAVENS - 4/0)

- Appeared in four games (67 offensive snaps), primarily seeing action at RT, while blocking for the NFL's sixth-ranked offense (378.8 ypg) and third-best rushing attack (145.8 ypg)
- Filled in at RT for Tyre Phillips, who left the game with a knee injury in the second quarter and did not return, vs. GB (12/19)...Saw action on 67% of the offensive snaps, helping block for an offense that produced 215 passing yards and 143 rushing yards, while allowing only 1 sack...Helped QB Tyler Huntley become one of seven NFL QBs since 1960 to throw for 200 yards/2 TDs and rush for 70 yards/2 TDs in a game
- Made his Ravens debut, seeing nine snaps at tackle and three snaps on special teams vs. Cin. (10/24)

2020: (WASHINGTON FOOTBALL TEAM – 10/2, 0/0)

- Appeared in 10 games (two starts)...Allowed only 1 sack and did not record a single false start penalty in 184 offensive snaps...Contributed to an O-line that helped allow its quarterbacks to record the then-second-most completions (389) in Washington's single-season franchise history...Helped create lanes for RB Antonio Gibson to tie for the RB rookie lead in rushing TDs (11), while finishing with the fifth-most rushing yards (795) and third-high rushing average (4.68 ypc) among the group
- Started at RT in the Thanksgiving Day victory at Dal. (11/26), helping RB Antonio Gibson become the first Washington player to rush for 3 TDs in a single game since Robert Kelley in 2016

2019: (OAKLAND RAIDERS – 9/2)

- Appeared in nine contests (two starts) for an offensive line that permitted the league's eighth-fewest sacks (29)...Helped protect QB Derek Carr, who finished with the NFL's second-highest completion percentage (70.4%)
- Started and saw action on all 73 offensive snaps at RT in the season finale at Den. (12/29), helping the passing game produce a season-high 380 yards...Also helped the offense deliver a season-best 71.4% clip on third down
- Started and saw action on all 66 offensive snaps at RT at GB (10/20), helping the offense produce a season-high 484 yards

2018: (OAKLAND RAIDERS / HOUSTON TEXANS – 10/0)

 Appeared in 10 games with Houston (two) and Oakland (eight), seeing minimal action on offense and special teams

2017: (OAKLAND RAIDERS – 5/2)

- Appeared in five games (two starts) as a rookie with Oakland
- Started in his second-career game at LT, helping the offense produce its 10th 100-yard rushing outing of the season at LAC (12/31)

74 DAVIO SHARPE

- Made his first-career start, filling in for T Donald Penn who suffered a season-ending injury in Week 15 at Phi. (12/25)...Blocked on a line that surrendered just 1 sack
- Made his NFL debut, appearing exclusively on special teams vs. KC (10/19)

— COLLEGE —

- Played in 33 games (26 starts) during his three-year career (2014-16) at Florida...Helped the Gators to a three-year record of 26-13, which included two SEC Championship appearances
- As a junior, was one of two Gators to start every game (13) throughout the season...Helped Florida average 215.8 passing yards per game, its then-highest mark since 2009...Also helped block for RB Jordan Scarlett to rush for 889 yards, marking the most by a Florida freshman or sophomore RB since 1995
- As a sophomore in 2015, played in all 14 games (13 starts) at LT...Helped RB Kelvin Taylor become the ninth Gator to rush for 1,000 yards in a season...Also helped Taylor record 13 rushing TDs, marking the then-fifth-highest single-season total in UF history

Appeared in six games as a true freshman, working his way into the offensive line rotation...Saw action at LT in a reserve role...Part of a unit that allowed just 17 sacks in 12 games, which were the fourth fewest in the SEC and tied for 18th fewest in the country...Florida also averaged 187.7 rushing yards per game and eclipsed the century mark in all 12 contests that season

— HIGH SCHOOL —

- Enjoyed most of his high school success at Providence (Jacksonville, FL) HS, before transferring and graduating from Fletcher (Jacksonville, FL) HS...Spent his freshman season at University Christian (Jacksonville, FL) HS, then transferred and didn't play football as a sophomore at Englewood (Jacksonville, FL) HS
- Was a 2014 U.S. Army All-American Bowl selection and named a MaxPreps first-team All-American at Fletcher
- Helped Providence average 227.3 rushing yards per game in 2013
- Also starred in basketball

— SHARPE'S COMMUNITY IMPACT —

- Participated in the Baltimore Ravens' annual organization-wide volunteer day to build a state-of-the-art playground and provide significant upgrades at Morrell Park Elementary/Middle School and Recreation Center in Baltimore City (2023)...The construction and renovation project marks a \$200,000 community investment fully funded by the Ravens Foundation, Inc., in partnership with KABOOM!, Heart of America, Baltimore City Public Schools and Baltimore City Recreation and Park
- Purchased and distributed 100 turkeys and bag of sides to local Baltimore City residents (2022)
- Visited the Boys and Girls Club to interact with students and pass out holiday gifts (2022)

| | | | | DAVID SHARPE'S NFL REGULAR SEASON STATISTICS |
|--------|---------------|----|----|--|
| DATE | TEAM | GP | GS | |
| 2017 | Raiders | 5 | 2 | |
| 2018 | Raiders | 8 | 0 | |
| | | | | Went from Oakland to Houston. |
| 2018 | Texans | 2 | 0 | |
| 2018 | TOTAL | 10 | | |
| 2019 | Raiders | 9 | 2 | |
| 2020 | Football Team | 10 | 2 | |
| 2021 | Ravens | 4 | 0 | |
| 2022 | Ravens | 0 | 0 | |
| NFL TO | ΓALS | 38 | 6 | |
| | | | | |

| | | | | DAVID SHARPE'S NFL POSTSEASON STATISTICS |
|--------|---------------|----|----|--|
| DATE | TEAM | GP | GS | |
| 2020 | Football Team | 0 | 0 | |
| 2022 | Ravens | 0 | 0 | |
| NFL TO | TALS | 0 | 0 | |

74 DAVID SHARPE

DAVID SHARPE'S 2022 GXG REGULAR-SEASON STATISTICS (RAVENS)

| DATE | OPPONENT | P/S | | W/L | SCORE |
|---------|---------------|-----|---------------------------|------|-------|
| 09/11 | at Jets | | PRACTICE SQUAD | W | 24-9 |
| 09/18 | Dolphins | | PRACTICE SQUAD | L | 38-42 |
| 09/25 | at Patriots | | PRACTICE SQUAD | W | 37-26 |
| 10/02 | Bills | | DID NOT PLAY (NON-INJURY) | L | 20-23 |
| 10/09 | Bengals | | PRACTICE SQUAD | W | 19-17 |
| 10/16 | at Giants | | PRACTICE SQUAD | L | 20-24 |
| 10/23 | Browns | | PRACTICE SQUAD | W | 23-20 |
| 10/27 | at Buccaneers | | PRACTICE SQUAD | W | 27-22 |
| 11/07 | at Saints | | PRACTICE SQUAD | W | 27-13 |
| 11/20 | Panthers | | PRACTICE SQUAD | W | 13-3 |
| 11/27 | at Jaguars | | PRACTICE SQUAD | L | 27-28 |
| 12/04 | Broncos | | PRACTICE SQUAD | W | 10-9 |
| 12/11 | at Steelers | | PRACTICE SQUAD | W | 16-14 |
| 12/17 | at Browns | | PRACTICE SQUAD | L | 3-13 |
| 12/24 | Falcons | | PRACTICE SQUAD | W | 17-9 |
| 01/01 | Steelers | | PRACTICE SQUAD | L | 13-16 |
| 01/08 | at Bengals | | PRACTICE SQUAD | L | 16-27 |
| 2022 TO | TALS | 0-0 | | 10-7 | |

DAVID SHARPE'S 2022 GXG POSTSEASON STATISTICS (RAVENS)

| DATE | OPPONENT | P/S | | W/L | SCORE |
|---------|------------|-----|----------------|-----|-------|
| 01/15 | at Bengals | | PRACTICE SQUAD | L | 17-24 |
| 2022 TO | TALS | 0-0 | | 0-1 | |



- Signed a Reserve/Future contract with Baltimore on 1/16/23
- Signed to Baltimore's practice squad on 12/19/22
- Waived by Las Vegas on 12/10/22
- Originally selected by the Las Vegas Raiders in the fourth round (109th overall) of the 2020 NFL Draft

— CAREER HIGHLIGHTS —

- Saw action in 11 games (two starts) for Las Vegas in 2022 prior to his Baltimore arrival (12/19/22)
- Started all 17 games and one postseason contest at LG in 2021, helping the 10-7 Raiders clinch their first winning season and playoff berth since 2016, with each also marking firsts in their Las Vegas era...Blocked for the NFL's No. 6 passing offense (268.6 ypg), which finished with the league's fourth-best completion percentage (68.3%)
- Appeared in seven games (two starts) in his rookie campaign in 2020, contributing to a Raiders offense that ranked No. 8 overall (383.3 ypg), No. 7 in passing (263.6 ypg) and No. 6 on third down (46.0%)

- PERSONAL -

- Became the first high school student to land a job at the Halls Steakhouse in downtown Charleston, serving tables at the renowned establishment
- Interested in becoming a social worker or guidance counselor after his professional football career
- Joined North Charleston Mayor Keith Summey on April 7, 2016, to become "Mayor for the Day" and receive his key to the city

2022: (BALTIMORE RAVENS / LV RAIDERS – 11/2, 0/0)

- Saw action in 11 games (two starts) for Las Vegas prior to joining Baltimore's practice squad (12/19)
- Filled in for G Alex Bars, who left the game with a knee injury on the first drive, at LAR (12/8)
- Started and saw action in every offensive snap vs. Ari. (9/18), helping the offense convert a first down on 6-of-11 (54.5%) third-down attempts
- Started and appeared in every offensive snap in the season opener at LAC (9/11)...Recovered QB Derek Carr's fourthquarter fumble, keeping the Raiders' comeback hopes alive

2021: (LAS VEGAS RAIDERS – 17/17, 1/1)

 Started all 17 games and one postseason contest at LG, helping the 10-7 Raiders clinch their first winning season and playoff berth since 2016, with each also marking firsts in their Las Vegas era...Blocked for the NFL's No. 6 passing offense (268.6 ypg), which finished with the league's fourthbest completion percentage (68.3%)

- Started at LG, helping the offense tally 385 total yards (282 passing & 103 rushing) in the Wild Card defeat at Cin. (1/15/22)
- Started at LG in the regular season finale vs. LAC (1/9/22), helping pave the way for a season-high 174 rushing yards en route to an OT victory
- Started at LG, helping pave the way for 160 rushing yards in the win vs. Den. (12/26)
- Helped paved the way for a season-high 509 total net yards (366 passing & 143 rushing) as the starting LG in an OT win at Dal. (11/25)...Also recovered QB Derek Carr's fumble...The Raiders tied their season high with 28 first downs gained and recorded their first 500-yard output since 2018 (9/30 vs. Cle.)
- Started at LG and helped pave the way for 403 yards of total offense, including 117 on the ground, in a win at NYG (11/7)...Also part of an offensive line that surrendered just 1 sack in the contest
- Started at LG on an offensive line that posted its first clean sheet of the season and helped ΩB Derek Carr complete 31of-34 (91.2%) passes for 323 yards in a win vs. Phi. (10/24)
- Served as the starting LG for an offense that registered 426 yards, including 340 through the air, in a win at Den. (10/17)...Helped allow RB Kenyan Drake to become the first Raider with a TD reception and TD run the same game since RB Darren McFadden in 2011 (9/18 at Buf.)...QB Derek Carr also netted a season-high 134.4 passer rating in the contest
- Started at LG, contributing on an offensive line that allowed the Raiders to post 497 total yards of offense (357 passing & 140 rushing) in a win vs. Mia. (9/26)...Las Vegas also recorded a season-highs in first downs (28), gains of 20-plus yards (10) and third-down conversion percentage (53.3%)...It marked the first time in franchise history that the team began a season with three consecutive 400-yard performances
- Started at LG, helping block for an offense that completed 28-of-37 (75.7%) passes for 373 yards in a win at Pit. (9/19)...Also recovered QB Derek Carr's fumble, keeping alive a drive that resulted in a K Daniel Carlson 46-yard FG
- Served as the starting LG in the season-opening win vs. Bal. (9/13), helping the offense record a season-high 409 passing yards

2020: (LAS VEGAS RAIDERS – 7/2)

 Appeared in seven games (two starts) in his rookie campaign, contributing to a Raiders offense that ranked No. 8 overall (383.3 ypg), No. 7 in passing (263.6 ypg) and No. 6 on third down (46.0%)

76 JOHN SIMPSON

- Started at LG in the season finale, helping the offense record 465 total yards, including 359 through the air, in a win at Den. (1/3/21)...This set a single-season franchise record for most consecutive games reaching 400 yards (five)
- Saw action at LG after entering the game in the second quarter for an injured G/T Denzelle Good vs. Mia. (12/26)...Helped the offense net 418 total yards (314 passing & 104 rushing)
- Entered the game at RG vs. TB (10/25), seeing action in 21 offense snaps
- Made his first-career start at LG and was part of an offensive line that helped QB Derek Carr claim sole possession of second place for most TD passes (149) and multi-TD games (43) in franchise history at NE (9/27)
- Saw extensive action at LG in his NFL debut vs. NO (9/21), helping the offense convert 3-of-4 red zone drives into TDs and 10-of-17 (58.8%) third-down tries into first downs...The Raiders' 28 total first downs marked a season high

— COLLEGE —

 Was a four-year letterman at Clemson (2016-19), appearing in 50 games (29 starts) at both LG & RG during his collegiate career...Helped the Tigers post a 29-1 record and a 2018 National Championship during his two seasons (2018-19) as a full-time starter

NFL TOTALS

- Earned consensus All-America honors and was a first-team selection of the AFCA, FWAA, Sporting News and WCFF, while being named a second-team All-American by the Associated Press for a 14-1 team that finished with a No. 2 ranking in 2019...Clemson's offense averaged the nation's fourth-most points per game (43.9) and fifth-most total yards per game (528.9)
- Earned second- and third-team All-ACC recognition for his contributions on a 15-0 Championship team that averaged the nation's fourth-most points per game (44.3) and thirdmost total yards per game (523.5) in 2018
- Graduated with a degree in sociology from Clemson

— HIGH SCHOOL —

- Prepped at Fort Dorchester (North Charleston, SC) HS, where he was named 2015 Palmetto Lineman of the Year and finalist for Mr. Football in the state of South Carolina
- In 2015, helped the Patriots to an 11-0 record that marked the program's first undefeated regular season
- Won a state championship in wrestling as a junior

— SIMPSON'S COMMUNITY IMPACT —

• Participated in the Baltimore Ravens' annual organization-wide volunteer day to build a state-of-the-art playground and provide significant upgrades at Morrell Park Elementary/Middle School and Recreation Center in Baltimore City (2023)...The construction and renovation project marks a \$200,000 community investment fully funded by the Ravens Foundation, Inc., in partnership with KABOOM!, Heart of America, Baltimore City Public Schools and Baltimore City Recreation and Park

| | | | | JOHN SIMPSON'S NFL REGULAR SEASON STATISTICS |
|--------|---------|----|----|--|
| | | | | |
| DATE | TEAM | GP | GS | |
| 2020 | Raiders | 7 | 2 | |
| 2021 | Raiders | 17 | 17 | |
| 2022 | Raiders | 11 | 2 | |
| | | | | Went from Las Vegas to Baltimore. |
| 2022 | Ravens | 0 | 0 | • |
| 2022 | TOTAL | 11 | 2 | |
| NFL TO | TALS | 35 | 21 | |
| | | | | IOUN CIMPOONIC NEL DOCTOE A CON CTATICTICS |
| | | | | JOHN SIMPSON'S NFL POSTSEASON STATISTICS |
| DATE | TEAM | GP | GS | |
| 2021 | Raiders | 1 | 1 | |
| 2022 | Ravens | 0 | 0 | |

76 JOHN SIMPSON

JOHN SIMPSON'S 2022 GXG REGULAR-SEASON STATISTICS (RAIDERS/RAVENS)

| DATE | OPPONENT | P/S | | W/L | SCORE |
|-------------|-------------|------|---|------|--------|
| 09/11 | at Chargers | S | | L | 19-24 |
| 09/18 | Cardinals | S | | L | 23-29+ |
| 09/25 | at Titans | Р | | L | 22-24 |
| 10/02 | Broncos | | ON INACTIVE LIST | W | 32-23 |
| 10/10 | at Chiefs | Р | | L | 29-30 |
| 10/23 | Texans | Р | | W | 38-20 |
| 10/30 | at Saints | | DID NOT PLAY (NON-INJURY) | L | 0-24 |
| 11/06 | at Jaguars | Р | | L | 20-27 |
| 11/13 | Colts | Р | | L | 20-25 |
| 11/20 | at Broncos | Р | | W | 22-16+ |
| 11/27 | at Seahawks | Р | | W | 40-34+ |
| 12/04 | Chargers | Р | | W | 27-20 |
| 12/08 | at Rams | Р | | L | 16-17 |
| 12/18 | Patriots | | NOT ON ROSTER | W | 30-24 |
| | | | Went from Raiders to Ravens . | | |
| 12/24 | Falcons | | PRACTICE SQUAD | W | 17-9 |
| 01/01 | Steelers | | PRACTICE SQUAD | L | 13-16 |
| 01/08 | at Bengals | | PRACTICE SQUAD | L | 16-27 |
| 2022 TC | TALS | 11-2 | | 7-10 | |
| + - Overtin | ne | | | | |

JOHN SIMPSON'S 2022 GXG POSTSEASON STATISTICS (RAVENS)

| DATE | OPPONENT | P/S | | W/L | SCORE |
|---------|------------|-----|----------------|-----|-------|
| 01/15 | at Bengals | | PRACTICE SQUAD | L | 17-24 |
| 2022 TO | TALS | 0-0 | | 0-1 | |



- Signed a five-year contract extension (through 2027) with the Ravens on 1/11/23
- Acquired by the Ravens from the Chicago Bears on 11/1/22 in exchange for ILB A.J. Klein and 2023 second- and fifthround selections
- Placed on Injured Reserve (pectoral) on 12/8/19
- Originally selected by the Chicago Bears in the first round (8th overall) of the 2018 NFL Draft

- HONORS -

- Pro Bowler (2022)
- Associated Press first-team All-Pro (2022)
- NFLPA first-team All-Pro (2022)
- PFWA AII-AFC (2022)
- Butkus Award recipient, as the NFL's top LB (2022)
- Two-time Associated Press second-team All-Pro (2020-21)
- Ravens team MVP, as voted on by the local media (2022)
- AFC Defensive Player of the Month (Dec.-Jan. 2022)
- Art Rooney Sportsmanship Award nominee (2021)
- Ed Block Courage Award winner (2020)

— CAREER HIGHLIGHTS —

- Played his first four full seasons (2018-21) and the first eight games of 2022 with the Bears prior to a mid-season trade...Started the final nine games of the 2022 season with the Ravens
- Since entering the league in 2018, Smith's 693 total tackles rank second in the league, trailing only Bobby Wagner (745)
- His 35 outings with 10+ tackles, since entering the league in 2018, are tied with Bobby Wagner for the NFL's most
- Is one of three players (Shaquille Leonard and T.J. Watt) since 2018 to record at least 15 sacks and 5 INTs
- In 2022, started the final nine contests for Baltimore after being acquired via trade on 11/1, registering 86 tackles, 7 TFL, 2 sacks and 1 INT, en route to his first-career Pro Bowl nod and a first-team All-Pro selection...Helped Baltimore's defense rank in the Top 5 in four categories: No. 3 in points allowed per game (18.5), No. 3 in red zone TD% (46.4), No. 3 in rushing yards per game (92.1) and No. 4 in third-down efficiency (34.9%)...Finished with 169 total tackles on the season between Baltimore (86) and Chicago (83), ranking as the NFL's third most, becoming the first player since at least 2000 (when data became available) to record 75+ tackles with multiple teams...His 4.5 sacks marked the second most of his career, while his 3 INTs were a single-season personal best

- Became the first player since Hall of Famer Ray Lewis (1996-2000) with at least 100 tackles, 2 sacks and 1 INT in each of the first five years of a career (2018-22)...ls also the first player since Lewis (2000-01) with at least 300 tackles and 30 TFL in a two-year span (2020-21)
- Since his 2018 NFL arrival, Smith led a Bears' defensive unit that ranked No. 3 overall (328.3 ypg) and No. 4 against the pass (212.8 ypg), while permitting the league's fourth-fewest points per game (21.1)
- Started all 17 games in 2021, totaling 163 tackles (95 solo), 12 TFL, 3 sacks and his first-career pick-6 (53 yards), en route to earning second-team All-Pro honors...Led a defense that finished as the NFL's sixth overall unit (316.7 ypg)
- Started all 16 contests in 2020, posting 139 tackles (98 solo), including a career-high 18 TFL, while adding 4 sacks, 7 PD, 2 INTs, 1 FF and 1 FR, en route to garnering second-team All-Pro honors...Finished as the season's only NFL defender to record at least 100 tackles and 10 TFL with multiple sacks and multiple INTs...His 18 TFL were also the NFL's second most, trailing only T.J. Watt (23)
- In 2019, started all 12 games in which he appeared, posting 100 tackles (65 solo), 5 TFL, 2 sacks, 2 PD and 1 INT for a Top 10 rush defense (102.0 ypg – ninth) and Top 10 pass defense (221.9 ypg – ninth)
- Appeared in all 16 games (14 starts) as a rookie in 2018, tallying 121 tackles (89 solo), 8 TFL, a career-high 5 sacks, 5 PD and 1 INT for a Chicago defense that ranked No. 1 against the run (80.0 ypg) and No. 7 against the pass (219.7 ypg)...Is one of seven players in NFL history to record at least 100 tackles and 5 sacks in a rookie campaign (Shaquille Leonard 2018; David Harris 2007; Brian Urlacher 2000; Duane Bickett 1985; Reggie White 1985 & Ricky Jackson 1981)...Also appeared in the Wild Card Playoff vs. Phi. (1/6/19), totaling a team-high 7 tackles (6 solo) and 1 INT

— PERSONAL —

- Took flight with Blue Angel #7, LCDR Thomas Zimmerman, a Baltimore native, during a visit to NAS Pensacola, FL
- Accepted a job with a well-drilling and water-pumping crew in an effort to earn money before going off to college
- Has exceptionally neat handwriting, especially in cursive, often leaving people skeptical that it's actually his
- First started playing football at 6 years old and fell in love with the game immediately

2022: (BALTIMORE RAVENS / CHICAGO BEARS – 17/17, 1/1)

- Started the final nine contests for Baltimore after being acquired via trade on 11/1, registering 86 tackles, 7 TFL, 2 sacks, and 1 INT, en route to his first-career Pro Bowl nod and a first-team All-Pro selection...Helped Baltimore's defense rank in the Top 5 in four categories: No. 3 in points allowed per game (18.5), No. 3 in defensive red zone TD% (46.4), No. 3 in rushing yards per game (92.1) and No. 4 in third-down efficiency (34.9%)...Finished with 169 total tackles on the season between Baltimore (86) and Chicago (83), ranking as the NFL's third most, becoming the first player since at least 2000 to record 75+ tackles with multiple teams...His 4.5 sacks marked the second most of his career, while he posted a personal-best 3 INTs
- Tallied 8 tackles (3 solo) in the Wild Card Playoff at Cin. (1/15), helping limit the Bengals to 234 total yards
- Registered a team-high 16 tackles (12 solo), his most as a Raven, at Cin. (1/8/23)
- Registered a team-high 14 tackles, including 1 TFL, in the 17-9 win vs. Atl. (12/24)...Recorded tackles on three consecutive plays as a part of Baltimore's fourth-quarter goal line stand that resulted in a turnover on downs...Baltimore's defense held Atlanta to 5-of-14 (35.7%) on third down and 1of-4 (25%) on fourth down, while allowing zero touchdowns on four red zone trips
- Tallied a team-high 11 tackles (6 solo), including 1 TFL, at Cle. (12/17)...His 11 tackles tied his single-game high as a Raven...Baltimore's defense limited Cleveland to 5-of-15 (33.3%) on third down and a 1-of-4 (25%) red zone TD efficiency
- Recorded 5 tackles (3 solo), while adding 1 sack, 1 INT and 2 PD in the 16-14 win at Pit. (12/11)...Marked his third INT of the season (career high) and his first as a Raven, while also becoming the first NFL defender in 2022 with at least 4 sacks and 3 INTs...Baltimore's defense held Pittsburgh to 65 rushing yards (3.3 avg.), while adding 3 INTs to tie a season high (Week 3 at New England)
- Led the defense with 11 tackles, including 2 TFL, in the 10-9 win vs. Den. (12/4)...Baltimore's defense limited Denver to 272 total yards and 2-of-12 (16.7%) on third down, while conceding zero trips inside the red zone for the first time all season
- Posted a team-high 8 tackles (5 solo) at Jax. (11/27)...Baltimore's defense limited Jacksonville to 38 rushing yards on 20 carries, marking its fourth-consecutive game holding opponents under 50 rushing yards
- Tallied 7 tackles (6 solo) and his first sack (-1 yard) as a
 Raven in the fourth quarter of the 13-3 win vs. Car.
 (11/20)...Baltimore's defense permitted season lows in
 points (3), total yards (205), rushing yards (36) and yards per
 play (3.8), while registering 4 sacks and 3 takeaways (2 INTs
 & 1 FR)
- Made his Ravens debut, registering 5 tackles (2 solo) in the 27-13 win at NO (11/7)...Baltimore's defense limited New Orleans – which entered the contest averaging 141.3 rushing ypg – to 48 yards rushing on 15 attempts (3.2 avg.)

- Spent Weeks 1-8 with Chicago prior to being acquired by Baltimore...Led the NFL in tackles (83 – 52 solo), while adding 2.5 sacks, 3 QBHs, 2 INTs and 3 PD after eight weeks...Was an integral part of a defense that ranked ninth in passing yards allowed per game (201.0) and eighth in the red zone (50.0%) over the first eight weeks of the season
- Posted a team-high 12 tackles (8 solo), 1 sack and 1 INT in the 33-14 win at NE (10/24)...Contributed to a Bears defense that permitted a season-low 70 rushing yards and 12 first downs, while limiting New England to 190 passing yards and registering a season-high 4 takeaways (3 INTs & 1 FR)
- Collected a team-high 12 tackles (9 solo) and 1 sack for a defense that permitted only 12 points, 86 passing yards and 14 first downs vs. Was. (10/13)...Chicago's 18.2% (2-of-11) defensive third-down efficiency marked its best single-game figure of the season
- Notched a team-high 10 tackles (8 solo) at NYG (10/2), leading a defense that permitted a season-low 9 completions, 71 passing yards and 44.3 passer rating
- Registered a season-high 16 tackles (6 solo), 2 TFL and 1 INT in the 23-20 win vs. Hou. (9/25)... His fourth-quarter INT with 1:13 remaining led to the game-winning 30-yard FG by Cairo Santos on the ensuing possession
- Tied (Nicholas Morrow) for a team-high in tackles (11) at GB (9/18)
- Posted 9 tackles, a half-sack, 1.5 TFL and 1 PD in the seasonopening 19-10 win vs. SF (9/11)...Chicago permitted a season-low 46.4% completion percentage (13-of-28)

2021: (CHICAGO BEARS – 17/17)

- Started all 17 games, totaling 163 tackles (95 solo), 12 TFL, 3 sacks and his first-career pick-6 (53 yards), en route to earning second-team All-Pro honors...Led a defense that finished as the NFL's sixth overall unit (316.7 ypg)...His 163 tackles on the season ranked fifth in the league
- Posted a team-high 9 tackles (6 solo) and 2 TFL in the 29-3 win vs. NYG (1/2/22)...Led a unit that permitted a season-low 3 points, 4 completions, -6 passing yard and 9.1% opponent third-down conversion percentage (1-of-11)...The -6 passing yards allowed marked the fourth-fewest in Bears' history and its first negative output since 1985 (-22 yards 11/24/85 vs. Atl.)
- Recorded 8 tackles (6 solo), including 1 TFL, in the 25-24 win at Sea. (12/26)...Chicago's defense limited Seattle to 3of-10 (30%) on third down in the victory
- Registered a team-high 10 tackles (7 solo) for a defense that permitted 193 total yards and 61 through the air vs. Min. (12/20)
- Tied (DBs Eddie Jackson and Artie Burns) for the team high in tackles (9) at GB (12/12)
- Recorded a team-high 8 tackles (4 solo), including 1 TFL, for a defense that permitted only 120 passing yards vs. Ari. (12/5)
- Posted a career-high 17 tackles (13 solo), including 2 TFL, vs. Bal. (11/21)...The Bears' defense posted a 2021 single-game high in sacks (6)

- Registered a team-high 12 tackles (6 solo), including 2 TFL and 1 sack, at Pit. (11/8)
- Posted 6 tackles (5 solo), including 1 TFL, vs. SF (10/31)
- Recorded a team-high 14 tackles (8 solo), 1 TFL and 1 PD at TB (10/24), marking his fifth-consecutive game with doubledigit tackles...His third-down stop behind the line of scrimmage forced a Tampa Bay punt
- Tallied a team-high 12 tackles (6 solo) vs. GB (10/17)...Chicago's defense held Green Bay to a season-low 169 passing yards.
- Posted a team-high 10 tackles (5 solo) and 1 PD in the 20-9 win at LV (10/10), leading a defense that permitted just 71 rushing yards
- Registered 10 tackles (8 solo) and 1 sack in the 24-14 win vs. Det. (10/3)
- Recorded a team-high 10 tackles (5 solo) at Cle. (9/26)
- Notched a team-high 9 tackles (5 solo), 1 sack and a 53-yard pick-6 of QB Joe Burrow in the 20-17 win vs. Cin. (9/19)...Smith's first-career TD put Chicago ahead by two scores in the fourth quarter, helping seal the team's first victory of the season
- Tallied a team-high 11 tackles (6 solo) in the Kickoff Weekend contest at LAR (9/12)

2020: (CHICAGO BEARS - 16/16, 0/0)

- Started all 16 contests for the NFL's No. 5 red zone defense (54.7%) and No. 8 third-down defense (38.1%), posting 139 tackles (98 solo), including a career-high 18 TFL, while adding 4 sacks, 7 PD, 2 INTs, 1 FF and 1 FR, en route to garnering second-team All-Pro honors...Finished as the season's only NFL defender to record at least 100 tackles and 10 TFL with multiple sacks and multiple INTs...His 18 TFL were also the NFL's second most, trailing only T.J. Watt (23)
- Posted 8 solo tackles and 2 INTs in the 41-17 win at Jax. (12/27), marking his first-career multi-INT game...He was the NFL's only LB with a multi-INT game in 2020 and became the first Bears LB since 2008 (Lance Briggs 11/23 at LR) to accomplish that feat
- Registered a team-high 12 tackles (8 solo) and 2 sacks marking his second-career multi-sack game (also 11/28/19 at Det.) in the 36-7 victory vs. Hou. (12/13)...Chicago permitted a season-low 7 points and notched a season-high 7 sacks, while permitting its second-fewest total yards (263) all season
- Notched a team-high 9 tackles (7 solo) for a Bears' defense that permitted a season-low 60 rushing yards vs. Det. (12/6)
- Registered a season-high 14 tackles (8 solo), including a career-high (tied) 3 TFL and 1 sack, vs. Min. (11/16)...It marked his third-consecutive game producing double-digit tackles and multiple TFL, becoming the first player since 2015 (LB Paul Posluszny) to accomplish that feat
- Collected a team-high 11 tackles (9 solo), including 2 TFL and 1 sack, at Ten. (11/8)...Chicago's defense permitted a season-low 228 total yards, 136 passing yards and 11 first downs

- Produced 11 tackles (9 solo), 2 TFL and 1 PD in the OT contest vs. NO (11/1)...The defense permitted 2 third-down conversations on 13 attempts, notching a season-best 15.4% opponent third-down conversion rate...New Orleans was also held to 1-of-4 TD conversions on red zone tries
- Recorded 8 tackles (7 solo) and 1 TFL at LAR (10/26)
- Posted a team-high 12 tackles (7 solo), including 1 TFL, and 1 PD in the 23-16 victory at Car. (10/18)...Chicago permitted a season-low 50.4 passer rating, while adding a season-high 3 takeaways (2 INTs & 1 FR) and limiting Carolina to 3-of-13 (23.1%) on third down
- Collected 7 tackles (6 solo), 1 TFL and a career-high (tied) 2 PD in the 20-19 win vs. TB (10/8)...The Bears' defense limited Tampa Bay to 4-of-14 (28.6%) on third down and 1of-3 in the red zone
- Notched a team-high 13 tackles (10 solo) and a career-high (tied) 3 TFL, all of which occurred in the second half, vs. Ind. (10/4)...His 3 second half TFL — a single-half career high included a third-down, red zone stop 2 yards behind the line of scrimmage in the fourth quarter
- Registered 5 tackles (3 solo), 1 PD and his first-career FF in the 30-26 win at Atl. (9/27)...Chicago permitted 4-of-13 (30.8%) third-down conversions
- Posted a team-high 8 tackles (6 solo) and 1 TFL for a defense that permitted 3-of-13 (23.1%) third-down conversions and notched 4 sacks in the 17-13 win vs. NYG (9/20)
- Tallied 7 tackles (5 solo) and 1 TFL in the season-opening 27-23 win at Det. (9/13)

2019: (CHICAGO BEARS – 12/12, INJURED RESERVE)

- Started all 12 games in which he appeared, posting 100 tackles (65 solo), 5 TFL, 2 sacks, 1 INT and 2 PD for a Top 10 rush defense (102.0 ypg ninth) and Top 10 pass defense (221.9 ypg ninth)...Registered five double-digit tackle outings
- Was placed on Injured Reserve (pectoral) on 12/8 after suffering an injury in the 31-24 victory vs. Dal. (12/5)...Missed the final three games of the season
- Posted a then-career-high 16 tackles (10 solo) and 2 sacks in the 24-20 Thanksgiving victory at Det. (11/28)...Became the third player since 1982 (when sacks became an official stat) to record 15 tackles and multiple sacks in a single game (LB Vincent Ray — 11/10/13 at Bal. & LB Patrick Willis — 12/23/07 at SF)
- Notched a team-high 11 tackles (6 solo), 1 TFL and 1 INT at LAR (11/17), marking his third-consecutive game reaching double-digit tackles
- Registered a team-high 11 tackles (7 solo) in the 20-13 win vs. Det. (11/10)
- Tallied 10 tackles (6 solo) at Phi. (11/3)
- Posted 9 solo tackles at Oak. (10/6)
- Collected a team-high 13 tackles (9 solo) in the 16-14 win at Den. (9/15)...Chicago's defense permitted 3-of-14 thirddown conversions (21.4%) and 1-of-3 (33.3%) red zone opportunities

 Recorded 5 tackles (4 solo) and 1 TFL for a defense that permitted a season-low 213 total yards in the season opener vs. GB (9/5)...The Bears also limited the Packers to 13 first downs and to 2-of-12 (16.7%) on third-down chances

2018: (CHICAGO BEARS – 16/14, 1/1)

- Appeared in all 16 games (14 starts) as a rookie, tallying 121 tackles (89 solo), 8 TFL, a career-high 5 sacks, 5 PD and 1 INT for a Chicago defense that ranked No. 1 against the run (80.0 ypg) and No. 7 against the pass (219.7 ypg)...Is one of seven players (Shaquille Leonard 2018; David Harris 2007; Brian Urlacher 2000; Duane Bickett 1985; Reggie White 1985 & Ricky Jackson 1981) in NFL history to record at least 100 tackles and 5 sacks in a rookie campaign...Helped Chicago earn its first winning seasons (12-4) since 2012 and first playoff berth and division title since 2010
- Started in the Wild Card Playoff vs. Phi. (1/6/19), totaling a team-high 7 tackles (6 solo) and 1 INT...Became the third Bears LB (Barry Minter & Micke Pruitt) to collect an INT in a postseason debut
- Posted a team-high 9 tackles (6 solo), including a season-high 2 TFL and 1 sack, in the 14-9 win at SF (12/23), marking his first-career multi-TFL performance...Contributed to a defense that permitted 47 rushing yards and stifled all three San Francisco red zone opportunities
- Registered a team-high 10 tackles (7 solo) and 2 PD in the 24-17 win vs. GB (12/16)...Broke up a fourth quarter pass in the end zone that led to an INT (S Eddie Jackson)...Green Bay was limited to 1-of-4 red zone TD conversions
- Notched 6 tackles (4 solo) and his first-career INT (returned 22 yards) in the 15-6 win vs. LAR (12/9)...His INT and 22yard return placed the ball inside the red zone, ultimately leading to a 31-yard FG that gave Chicago a lead it never relinquished...Chicago's defense permitted a season-low 6 points and registered a season-high 4 takeaways, while limiting the Rams to 3-of-12 (25%) on third down
- Tallied a team-high (tied) 10 tackles (7 solo) in an OT contest at NYG (12/2), helping limit New York to 197 passing yards...Posted his fourth 10-plus tackle outing in five games
- Collected a team-high 11 tackles (7 solo) and 1 sack of QB Matthew Stafford to force a Lions punt from deep inside its own territory in the win at Det. (11/22)
- Posted a team-high 10 tackles (9 solo), 1 sack and 1 PD in the 34-22 win vs. Det. (11/11), marking his second-consecutive double-digit tackle performance...His third-down sack of QB Matthew Stafford pushed Detroit out of FG range (from Chicago's 29-yard line to Chicago's 37-yard line)...The Bears tied their season high with 6 sacks and permitted 4-of-15 (26.7%) third-down opportunities
- Posted a team-high (tied) 12 tackles (10 solo) in the 41-9 win at Buf. (11/4), helping Chicago secure its largest victory of the season (+32 points)...The Bears registered 4 takeaways (3 INTs & 1 FR), while limiting the Bills to 6-of-18 (33.3%) on third down and 166 total passing yards...The unit's 10 TFL also marked a season high

- Recorded 5 tackles (4 solo) and 1 TFL in a 24-10 win vs. NYJ (10/28) that saw Chicago's defense limit the Jets to 207 total yards (150 passing & 57 rushing) and 3-of-14 (21.4%) on third down...The Jets' 12 first downs tied for Chicago's fewest permitted all season
- Notched 5 tackles (4 solo) and 1 sack vs. NE (10/21), recording the Bears' only QB takedown of the game...The 4yard third-down sack of QB Tom Brady stifled a NE red zone opportunity and forced a 29-yard FG
- Recorded a season-high 13 tackles (6 solo) in the OT contest at Mia. (10/14)
- Collected 4 solo tackles, including 1 TFL, in the 16-14 win at Ari. (9/23)...Contributed on a Chicago defense that limited the Cardinals to 221 total yards (168 passing & 153 rushing), 13 first downs and 3-of-10 on third-down conversion attempts...The Bears also posted 4 sacks and 4 takeaways (3 INTs & 1 FR) in the victory
- Posted 7 solo tackles and his first-career PD in the 24-17 win vs. Sea. (9/17)
- Recorded 3 tackles (1 solo) and his first-career sack on his first-career snap in his NFL debut at GB (9/9)...Became the first Bears LB since the infamous 1987 NFL season (that predominantly featured replacement players from Weeks 4-6) to record a sack in an NFL debut

— COLLEGE —

- Played three seasons (2015-17) at Georgia, collecting 252 tackles (146 solo), 6.5 sacks, 3 FFs, 3 FRs and 3 PD...Left Georgia with a year of eligibility remaining as one of the most decorated defensive players in program history
- As a junior in 2017, posted a team-high 137 tackles (85 solo), 6.5 sacks, 1 FF, 2 FR and 2 PD for a defense that ranked No. 6 in total yards (294.9) and points allowed (16.4) per game...Produced a team-high 13 tackles (9 solo), 2.5 TFL and 1 sack in the National Championship game against Alabama....Recorded a team-high 11 tackles (4 solo), including 1 TFL, in the Rose Bowl against Oklahoma, earning defensive MVP honors
- His 2017 awards included unanimous first-team All-America, SEC Defensive Player of the Year, Butkus Award recipient (presented annually to the nation's most outstanding linebacker) and Bronko Nagurski Trophy and Chuck Bednarik Award finalist (both of which are presented to the nation's top overall defensive player)
- Was a two-time SEC academic honor roll selection while pursuing a degree in economics

— HIGH SCHOOL —

- Prepped at Macon County (Montezuma, GA) HS, where he
 was a standout football player and also participated in
 basketball...Saw primary action at LB, but was also used as
 a WR, RB, returner and wildcat QB
- Changed his commitment to the University of Georgia after originally committing to UCLA on national TV
- Has a close relationship with his former high school coach and mentor Larry Harold

— SMITH'S COMMUNITY IMPACT —

- Embarked on a weeklong, NFL-United Service Organizations (USO) tour to Japan to visit U.S. troops and their families at military bases (2023)...An extension of the NFL's Salute to Service, the NFL-USO tour visited an Air Force base and Marine bases, with a focus on seeing an array of base activities, including unit visits, one-on-one meetings for mission briefings and hosting NFL PLAY 60 camps onsite
- Provides free access to his very own football camp for children in the area, teaching them the skills he learned to become a Butkus award winner at UGA (2018-22)
- Hosted a holiday gift giveaway at the SAFE Center, providing the organization's youth gifts and tickets to a Ravens home game (2022)
- Provided gifts and food to local Macon County residents in Georgia, Participated in Ravens annual Holiday Helpers event at Target to shop for holiday gifts with Baltimore youth in need (2022)
- Distributed coats and cold-weather gear to individuals at the Helping Up Mission addiction and homeless shelter (2022)
- Joined Jameel McClain's 53 Families Thanksgiving event to serve a warm meal to families in need during the holiday (2022)
- Joined teammates to distribute Thanksgiving turkeys and sides to community members in Baltimore (2022)
- Helped socialize dogs and make dog toys with Warrior Canine Connection at the Under Armour Performance Center (2022)
- Sponsored a drive-thru gift giveaway to benefit 100 children in Macon County (2020-21)

17 vs. Baltimore Ravens, Nov 21, 2021

Total Tackles

 Helped launch a Mask Up Macon County campaign, donating hundreds of masks and face coverings to battle COVID-19 exposure (2020)

| | | | R | OQUA | N SN | 1ITH' | S NF | L RE | GULAI | R SEA! | SON C | IEFE | NSIV | E ST | 4TIS | STIC | 5 | | | | | | | | | | |
|--------|--------|----|----|------|------|-------|------|---------|--------|---------|--------|------|------|-------|------|------|----|-----|------|-----|----|---|----|----|----|-----|---|
| | | | | | | | TAC | CKLES | | | | ı | NTER | CEPTI | ONS | | | FUM | BLES | 3 | | | ST | | | MIS | C |
| DATE | TEAM | GP | GS | TK | S | Α | TFL | YDS | SK | YDS | QBH | NO | YDS | LG | TD | PD | FF | FR | TD | YDS | TK | S | Α | FF | FR | S | Α |
| 2018 | Bears | 16 | 14 | 121 | 89 | 32 | 8 | 44 | 5.0 | 37.0 | 5 | 1 | 22 | 22 | 0 | 5 | 0 | 0 | 0 | 0 | 0 | 0 | 0 | 0 | 0 | 0 | 0 |
| 2019 | Bears | 12 | 12 | 100 | 65 | 35 | 5 | 29 | 2.0 | 21.0 | 2 | 1 | 0 | 0 | 0 | 2 | 0 | 0 | 0 | 0 | 1 | 1 | 0 | 0 | 0 | 0 | 0 |
| 2020 | Bears | 16 | 16 | 139 | 98 | 41 | 18 | 58 | 4.0 | 32.0 | 6 | 2 | 16 | 11 | 0 | 7 | 1 | 1 | 0 | 0 | 0 | 0 | 0 | 0 | 0 | 0 | 0 |
| 2021 | Bears | 17 | 17 | 163 | 95 | 68 | 12 | 45 | 3.0 | 25.0 | 4 | 1 | 53 | 53t | 1 | 3 | 0 | 0 | 0 | 0 | 0 | 0 | 0 | 0 | 0 | 0 | 0 |
| 2022 | Bears | 8 | 8 | 83 | 52 | 31 | 4 | 18 | 2.5 | 14.5 | 3 | 2 | 22 | 18 | 0 | 3 | 0 | 0 | 0 | 0 | 0 | 0 | 0 | 0 | 0 | 0 | 0 |
| | | | | | | | We | ent fro | m Chic | cago to | Baltim | ore. | | | | | | | | | | | | | | | |
| 2022 | Ravens | 9 | 9 | 86 | 51 | 35 | 7 | 11 | 2.0 | 8.0 | 1 | 1 | 19 | 19 | 0 | 3 | 0 | 0 | 0 | 0 | 0 | 0 | 0 | 0 | 0 | 0 | 0 |
| 2022 | TOTAL | 17 | 17 | 169 | 103 | 66 | 11 | 29 | 4.5 | 22.5 | | | 41 | 19 | | | | | | | | | | | | | 0 |
| NFL TO | TALS | 78 | 76 | 692 | 450 | 242 | 54 | 205 | 18.5 | 137.5 | 21 | 8 | 132 | 53T | 1 | 23 | 1 | 1 | 0 | 0 | 1 | 1 | 0 | 0 | 0 | 0 | 0 |

| | | | | ROQ | IJΑ | N S | MITH | i's ni | FL PL | ISTSE | ASOI | I DEI | FENSI | VE S | STAT | ISTI | CS | | | | | | | | | | |
|--------|--------|----|----|-----|-----|-----|------|--------|-------|-------|------|-------|-------|------|------|------|----|-----|------|-----|----|---|----|----|----|-----|----|
| | | | | | | | TA | CKLE | S | | | ı | NTERO | EPT | ONS | | | FUM | BLES | ; | | | ST | | | MIS | 3C |
| DATE | TEAM | GP | GS | TK | S | Α | TFL | YDS | SK | YDS | QBH | NO | YDS | LG | TD | PD | FF | FR | TD | YDS | TK | S | A | FF | FR | S | Α |
| 2018 | Bears | 1 | 1 | 7 | 6 | 1 | 0 | 0 | 0.0 | 0.0 | 0 | 1 | 0 | 0 | 0 | 1 | 0 | 0 | 0 | 0 | 0 | 0 | 0 | 0 | 0 | 0 | 0 |
| 2020 | Bears | 0 | 0 | 0 | 0 | 0 | 0 | 0 | 0.0 | 0.0 | 0 | 0 | 0 | 0 | 0 | 0 | 0 | 0 | 0 | 0 | 0 | 0 | 0 | 0 | 0 | 0 | 0 |
| 2022 | Ravens | 1 | 1 | 8 | 3 | 5 | 0 | 0 | 0.0 | 0.0 | 0 | 0 | 0 | 0 | 0 | 0 | 0 | 0 | 0 | 0 | 0 | 0 | 0 | 0 | 0 | 0 | 0 |
| NFL TO | TALS | 2 | 2 | 15 | 9 | 6 | 0 | 0 | 0.0 | 0.0 | 0 | 1 | 0 | 0 | 0 | 1 | 0 | 0 | 0 | 0 | 0 | 0 | 0 | 0 | 0 | 0 | 0 |

ROQUAN SMITH'S SINGLE-GAME HIGHS: DEFENSIVE

Fumble Recoveries

1 at Jacksonville Jaguars, Dec 27, 2020

Solo Tackles 13 vs. Baltimore Ravens, Nov 21, 2021 **Tackles For Loss** 3 vs. Minnesota Vikings, Nov 16, 2020 Sacks 2.0 vs. Houston Texans, Dec 13, 2020 ...1 more at 3. ...1 more at 2.0. Interceptions 2 at Jacksonville Jaguars, Dec 27, 2020 **Passes Defensed** 2 at Pittsburgh Steelers, Dec 11, 2022 **Interception Return Yards** 53 vs. Cincinnati Bengals, Sep 19, 2021 1 vs. New Orleans Saints, Oct 20, 2019 ...3 more at 2. **Special Teams Tackles Forced Fumbles** 1 at Atlanta Falcons, Sep 27, 2020

ROQUAN SMITH'S SINGLE-GAME HIGHS - POSTSEASON: DEFENSIVE

Total Tackles8 at Cincinnati Bengals, Jan 15, 2023Passes Defensed1 vs. Philadelphia Eagles, Jan 06, 2019Solo Tackles6 vs. Philadelphia Eagles, Jan 06, 2019Interceptions1 vs. Philadelphia Eagles, Jan 06, 2019

ROQUAN SMITH'S 2022 GXG REGULAR-SEASON STATISTICS (BEARS/RAVENS)

| | | | | | | TA | CKLES | | | | IN | ITERC | EPT | IONS | ; | | FUM | BLES | 3 | | , | ST | | | MIS | C | | |
|---------|-------------|-------|-----|-----|----|-----|-------|-----|-----|-----|-------|--------------|------|------|------|-----|-----|------|-----|----|---|----|----|----|-----|---|-----|-------|
| DATE | OPPONENT | P/S | TK | S | Α | SK | YDS | TFL | YDS | QBH | NO | YDS | LG | TD | PD | FF | FR | TD | YDS | TK | S | Α | FF | FR | S | Α | W/L | SCORE |
| 09/11 | 49ers | S | 9 | 7 | 2 | 0.5 | 1.5 | 0 | 0 | 1 | 0 | 0 | 0 | 0 | 1 | 0 | 0 | 0 | 0 | 0 | 0 | 0 | 0 | 0 | 0 | 0 | W | 19-10 |
| 09/18 | at Packers | S | 11 | 5 | 6 | 0.0 | 0.0 | 0 | 0 | 0 | 0 | 0 | 0 | 0 | 0 | 0 | 0 | 0 | 0 | 0 | 0 | 0 | 0 | 0 | 0 | 0 | L | 10-27 |
| 09/25 | Texans | S | 16 | 6 | 10 | 0.0 | 0.0 | 2 | 5 | 0 | 1 | 18 | 18 | 0 | 1 | 0 | 0 | 0 | 0 | 0 | 0 | 0 | 0 | 0 | 0 | 0 | W | 23-20 |
| 10/02 | at Giants | S | 10 | 8 | 2 | 0.0 | 0.0 | 0 | 0 | 0 | 0 | 0 | 0 | 0 | 0 | 0 | 0 | 0 | 0 | 0 | 0 | 0 | 0 | 0 | 0 | 0 | L | 12-20 |
| 10/09 | at Vikings | S | 8 | 5 | 3 | 0.0 | 0.0 | 0 | 0 | 0 | 0 | 0 | 0 | 0 | 0 | 0 | 0 | 0 | 0 | 0 | 0 | 0 | 0 | 0 | 0 | 0 | L | 22-29 |
| 10/13 | Commanders | S | 12 | 9 | 3 | 1.0 | 5.0 | 1 | 5 | 1 | 0 | 0 | 0 | 0 | 0 | 0 | 0 | 0 | 0 | 0 | 0 | 0 | 0 | 0 | 0 | 0 | L | 7-12 |
| 10/24 | at Patriots | S | 12 | 8 | 4 | 1.0 | 8.0 | 1 | 8 | 1 | 1 | 4 | 4 | 0 | 1 | 0 | 0 | 0 | 0 | 0 | 0 | 0 | 0 | 0 | 0 | 0 | W | 33-14 |
| 10/30 | at Cowboys | S | 5 | 4 | 1 | 0.0 | 0.0 | 0 | 0 | 0 | 0 | 0 | 0 | 0 | 0 | 0 | 0 | 0 | 0 | 0 | 0 | 0 | 0 | 0 | 0 | 0 | L | 29-49 |
| | | | | | | | | | | We | ent f | rom B | ears | to R | aven | IS. | | | | | | | | | | | | |
| 11/07 | at Saints | S | 5 | 2 | 3 | 0.0 | 0.0 | 0 | 0 | 0 | 0 | 0 | 0 | 0 | 0 | 0 | 0 | 0 | 0 | 0 | 0 | 0 | 0 | 0 | 0 | 0 | W | 27-13 |
| 11/20 | Panthers | S | 7 | 6 | 1 | 1.0 | 1.0 | 1 | 1 | 0 | 0 | 0 | 0 | 0 | 0 | 0 | 0 | 0 | 0 | 0 | 0 | 0 | 0 | 0 | 0 | 0 | W | 13-3 |
| 11/27 | at Jaguars | S | 8 | 5 | 3 | 0.0 | 0.0 | 0 | 0 | 0 | 0 | 0 | 0 | 0 | 0 | 0 | 0 | 0 | 0 | 0 | 0 | 0 | 0 | 0 | 0 | 0 | L | 27-28 |
| 12/04 | Broncos | S | 11 | 6 | 5 | 0.0 | 0.0 | 2 | 1 | 0 | 0 | 0 | 0 | 0 | 0 | 0 | 0 | 0 | 0 | 0 | 0 | 0 | 0 | 0 | 0 | 0 | W | 10-9 |
| 12/11 | at Steelers | S | 5 | 3 | 2 | 1.0 | 7.0 | 1 | 7 | 1 | 1 | 19 | 19 | 0 | 2 | 0 | 0 | 0 | 0 | 0 | 0 | 0 | 0 | 0 | 0 | 0 | W | 16-14 |
| 12/17 | at Browns | S | 11 | 6 | 5 | 0.0 | 0.0 | 1 | 0 | 0 | 0 | 0 | 0 | 0 | 0 | 0 | 0 | 0 | 0 | 0 | 0 | 0 | 0 | 0 | 0 | 0 | L | 3-13 |
| 12/24 | Falcons | S | 14 | 7 | 7 | 0.0 | 0.0 | 1 | 0 | 0 | 0 | 0 | 0 | 0 | 0 | 0 | 0 | 0 | 0 | 0 | 0 | 0 | 0 | 0 | 0 | 0 | W | 17-9 |
| 01/01 | Steelers | S | 9 | 4 | 5 | 0.0 | 0.0 | 0 | 0 | 0 | 0 | 0 | 0 | 0 | 1 | 0 | 0 | 0 | 0 | 0 | 0 | 0 | 0 | 0 | 0 | 0 | L | 13-16 |
| 01/08 | at Bengals | S | 16 | 12 | 4 | 0.0 | 0.0 | 1 | 2 | 0 | 0 | 0 | 0 | 0 | 0 | 0 | 0 | 0 | 0 | 0 | 0 | 0 | 0 | 0 | 0 | 0 | L | 16-27 |
| 2022 TO | TALS | 17-17 | 169 | 103 | 66 | 4.5 | 22.5 | 11 | 29 | 4 | 3 | 41 | 19 | 0 | 6 | 0 | 0 | 0 | 0 | 0 | 0 | 0 | 0 | 0 | 0 | 0 | 8-9 | |

ROQUAN SMITH'S 2022 GXG POSTSEASON STATISTICS (RAVENS)

| | | | | | | T | TACKLES SK YDS TFL YDS OBH | | | | | NTERC | EPT | IONS | ; | | FUM | BLES | S | | | ST | | | MIS | С | | |
|-----------------|------------|-----|----|---|---|-----|-------------------------------|-----|-----|-----|----|-------|-----|------|----|----|-----|------|-----|----|---|----|----|----|-----|---|-----|-------|
| DATE | OPPONENT | P/S | TK | S | Α | SK | YDS | TFL | YDS | QBH | NO | YDS | LG | TD | PD | FF | FR | TD | YDS | TK | S | Α | FF | FR | S | Α | W/L | SCORE |
| 01/15 | at Bengals | S | 8 | 3 | 5 | 0.0 | 0.0 | 0 | 0 | 0 | 0 | 0 | 0 | 0 | 0 | 0 | 0 | 0 | 0 | 0 | 0 | 0 | 0 | 0 | 0 | 0 | L | 17-24 |
| 2022 TOTALS 1-1 | | | 8 | 3 | 5 | 0.0 | 0.0 | 0 | 0 | 0 | 0 | 0 | 0 | 0 | 0 | 0 | 0 | 0 | 0 | 0 | 0 | 0 | 0 | 0 | 0 | 0 | 0-1 | |



- Placed on Injured Reserve (ankle) on 10/19/21
- Placed on Injured Reserve (ankle) on 11/3/20
- Signed a five-year contract extension (through 2026) with the Ravens on 10/30/20
- Was selected by the Ravens in the first round (sixth overall) of the 2016 NFL Draft

— HONORS —

- Associated Press first-team All-Pro (2019)
- Pro Bowl (2019)
- PFWA All-NFL and All-AFC (2019)

— CAREER HIGHLIGHTS —

- Started all 11 games in which he saw action in 2022, helping block for the NFL's No. 2 rush offense (160.2 ypg), which produced the league's most rushes (88) of 10+ yards and most games (12) with 150+ rushing yards
- Helped block for a Ravens rushing attack that topped 100 rushing yards in 43 consecutive games (2018-21), tying for the longest streak of its kind in NFL history (Pit. – 1974-77)
- In 2020, started in six games, before being placed on Injured Reserve (ankle) on 11/3/20...Helped block for the NFL's No. 1 rushing attack (191.9 ypg), which produced the third-most yards (3,071) ever in a 16-game NFL season...Baltimore owned the seventh-best scoring offense (29.3 ppg) and fourth-best third-down offense (48.8%)...The Ravens also tallied a franchise-record 24 rushing TDs
- In 2019, helped Baltimore set an NFL record for singleseason rushing yards (3,296) and produce the NFL's No. 1 scoring offense (33.2 ppg)
- In 2019, assisted the Ravens in becoming the first team ever to average at least 200 rushing (206.0) and 200 net passing (201.6) yards per game in a season
- Blocked for NFL MVP QB Lamar Jackson, who produced one
 of the greatest seasons ever by a QB in 2019...Jackson threw
 an NFL-high 36 TDs (franchise record) and posted 1,206
 rushing yards, the most by a QB in single-season history
- In 2019, helped the Ravens set new single-season franchise records for total TDs (64), points (531), rushing yards (3,296) and total net yards (6,521)
- In 2018, helped Baltimore produce the NFL's No. 2 rushing attack 2,441 yards (152.6 ypg)
- Baltimore also tallied a then-single-season team-record 5,999 total yards and permitted the NFL's sixth-fewest sacks (32, tied Panthers) in 2018

- In 2017, helped the Ravens produce the NFL's ninth-ranked scoring attack (24.7 ppg)...Over the last nine games of the season, Baltimore averaged the league's second-most points per contest (29.4)
- Started 12 games at LT as a rookie in 2016, helping QB Joe Flacco post a team-record 4,317 passing yards

— PERSONAL —

- Created The Ronnie Stanley Foundation in 2021...The
 organization aims to to improve the quality of life for rescue
 dogs, provide training that cultivates therapeutic properties,
 and then match each rescue with an individual who has
 faced a challenge in life, such as a chronic illness or
 emotional trauma
- An avid soccer fan, Stanley visited Russia to attend the 2018 World Cup during the offseason
- Stanley is 50 percent Tongan, (his mother, Julie, was born in Tonga), and in 2015, Stanley earned the Polynesian Player of the Year Award, given annually by the Polynesian Football Hall of Fame to the most outstanding Polynesian college football player
- Is an advocate of pet adoption and supporting animal shelters...Went to the Baltimore BARCS Animal Shelter, where he adopted a pit bull (named Lola) in 2016 and then a pit mix (named Rico) in 2017
- Attended Bishop Gorman (Las Vegas, NV) HS with former Orioles outfielder Joev Rickard

2022: (BALTIMORE RAVENS – 11/11, 1/1)

- Started all 11 games in which he saw action, helping block for the NFL's No. 2 rush offense (160.2 ypg), which produced the league's most rushes (88) of 10+ yards and most games (12) with 150+ rushing yards
- Started at LT in the 17-9 victory vs. Atl. (12/24), helping block for a rushing attack that posted 184 yards on 34 attempts (5.4 avg.)...Also helped sustain a clean pocket and protect QB Tyler Huntley, who did not face a QBH all game
- Blocked for an offense that eclipsed 150 rushing yards (188) for the eighth-consecutive game and finished 9-of-15 (60%) on third down in the 27-13 win at NO (11/7)
- Started at LT, seeing rotational action on the left side before a heel injury to RT Morgan Moses called for higher usage at NYG (10/16)...Helped block for a Ravens rushing attack that gained 211 yards on 24 carries, averaging a single-game franchise-record 8.8 yards per attempt
- Saw his first game action since Week 1 of 2021, starting at LT and rotating with T Patrick Mekari in the 19-17 victory vs. Cin. (10/9)...Helped create lanes for the rushing attack to total 155 yards on 28 carries (5.5 avg.), eclipsing 150 yards for the fourth-consecutive game

2021: (BALTIMORE RAVENS – 1/1, INJURED RESERVE)

- Started at LT in the season opener at LV (9/13) before missing the rest of the season with an ankle injury
- Started at LT at LV (9/13) in his return from a season-ending knee injury in Week 8 of 2020...Helped Baltimore gain 189 yards on the ground to extend its 100-yard rushing streak to 40 games...Also blocked for QB Lamar Jackson, who completed 19-of-30 passes for 235 yards and 1 TD, adding 86 rushing yards

2020: (BALTIMORE RAVENS – 6/6, 0/0, INJURED RESERVE)

- Started in Baltimore's first six games, before being placed on Injured Reserve (ankle) on 11/3/20...Helped block for the NFL's No. 1 rushing attack (191.9 ypg), which produced the third-most yards (3,071) ever in a 16-game NFL season... Baltimore owned the seventh-best scoring offense (29.3 ppg) and fourth-best third-down offense (48.8%)...The Ravens also tallied a franchise-record 24 rushing TDs
- Started at LT vs. Pit (11/1), before leaving the game in the first quarter with a season-ending ankle injury
- Started at LT and helped the offense produce 182 rushing yards on 37 carries (4.9 avg) in the 30-28 win at Phi. (10/18)...Helped QB Lamar Jackson (108) record his seventhcareer 100-yard rushing game
- Started at LT and helped the Ravens produce 161 rushing yards on 24 attempts (6.7 avg) in the 27-3 win vs. Cin. (10/11)
- Helped Baltimore rush for 158 yards on 21 attempts, producing a 7.5 yards-per-carry average vs. KC (9/28)...The 7.5 yards per carry stands as the third-highest single-game clip in franchise history (8.37 vs. Cle. on 9/14/03 & 7.7 vs. Det. on 12/13/09)
- Helped pave the way for Baltimore's rushing attack to gain 230 yards in the 33-16 win at Hou. (9/20)...Also blocked for QB Lamar Jackson, who completed 18-of-24 passes (75%) for 204 yards and 1 TD
- Helped block for QB Lamar Jackson, who completed 20-of-25 (80%) passes for 275 yards and 3 TDs, producing a 152.1 passer rating in the season-opening win vs. Cle. (9/13)...Jackson also added a team-high 45 rushing yards on 7 carries (6.4 avg.)...Left the game in the third quarter (ankle) and did not return

2019: (BALTIMORE RAVENS – 15/15, 1/1)

- Helped Baltimore set an NFL record for single-season rushing yards (3,296) and produce the NFL's No. 1 scoring offense (33.2 ppg)...Assisted the Ravens in becoming the first team ever to average at least 200 rushing (206.0) and 200 net passing (201.6) yards per game in a season
- Helped the Ravens set new single-season franchise records for total TDs (64), points (531), rushing yards (3,296) and total net yards (6,521)
- Blocked for NFL MVP QB Lamar Jackson, who had one of the greatest seasons ever by a QB...Jackson threw an NFL-high 36 TDs (also a franchise record) and posted 1,206 rushing yards, the most by a QB in NFL single-season history

- Helped QB Lamar Jackson become the first player in NFL history with at least 350 passing yards and 100 rushing yards in a game (includes regular season and postseason) in the Divisional Playoff vs. Ten. (1/11/20)
- Blocked for QB Lamar Jackson, who set a new single-season franchise record in passing TDs (36), in the 31-15 win at Cle. (12/22)...Jackson also rushed (103 yards) for his NFL recordextending fifth 100-yard game of the season
- Was a gameday inactive (concussion) in Week 15 vs. NYJ
- Helped the Ravens produce 480 yards of offense (including a season-best 285 rushing) in the 45-6 win at LAR (11/25)
- Protected QB Lamar Jackson, who completed 17 of 24 passes for 222 yards and 4 TDs in the 41-7 win vs. Hou. (11/17)...Helped the Ravens post 256 rushing yards, making Baltimore the first team with 2,000-plus rushing yards in its first 10 games since the 1978 New England Patriots
- Blocked for QB Lamar Jackson in the 49-13 win at Cin. (11/10), helping him post his second perfect QB rating (158.3) of the season on 15-of-17 passing for 223 yards and 3 TDs
- Helped the Ravens produce 210 rushing yards, including 115 from RB Mark Ingram II, in the 37-20 victory vs. NE (11/3)...Also blocked for QB Lamar Jackson, who rushed for 2 TDs and thew for another
- Helped QB Lamar Jackson become the first player ever to pass for at least 200 yards (236) and rush for 150 yards (152) in a regular season game in the 23-17 win vs. Cin. (10/13)
- Helped the Ravens rush for 173 yards vs. Cle. (9/29)...Baltimore's 823 rushing yards in 2019 are the most ever by a Ravens' offense through the first four games of a season
- Protected QB Lamar Jackson, helping him become the only player in league history to throw for at least 250 yards and rush for at least 120 yards in the 23-17 win vs. Ari. (9/15)
- Helped Baltimore set single-game team records in yards (643) and points (59) in the 59-10, season-opening victory at Mia. (9/8)...Protected QB Lamar Jackson, allowing him to register career highs in yards (324) and TDs (5), while producing a perfect 158.3 passer rating...Helped block for RB Mark Ingram II, who tallied 107 rushing yards and 2 TDs

2018: (BALTIMORE RAVENS – 15/15, 1/1)

- Earned Pro Bowl second-alternate honors, helping Baltimore produce the NFL's No. 2 rushing attack, which totaled 2,441 yards (152.6 ypg)...Baltimore also tallied a then-singleseason team-record 5,999 total yards and permitted the NFL's sixth-fewest sacks (32, tied Panthers)
- Helped the Ravens' rushing attack gain a season-high 296 yards in the 26-24 win vs. Cle. (12/30)...Marked the third-most rushing yards in franchise single-game history
- Protected QB Lamar Jackson, allowing him to complete 12 of 22 passes for a then-career-high 204 yards and 1 TD in the 22-10 win at LAC (12/22)

- Part of an O-line that helped pave the way for 242 rushing yards in the 20-12 win vs. TB (12/16)...Baltimore became the first team since 1976 (Steelers) to rush for at least 190 yards in five-consecutive games
- Started at LT for an offensive line that helped the Ravens produce 207 rushing yards in the 26-16 win at Atl. (12/2)...Marked the first time in franchise history Baltimore rushed for at least 200 yards in three-consecutive games
- Started at LT and helped Baltimore's offense rack up 416 yards, including 242 on the ground, in the 34-17 win vs. Oak. (11/25)...Marked the fourth time in franchise history the Ravens produced back-to-back 200-yard rushing games
- Started and helped the team produce the then-sixth-most rushing yards (267) in team history in the 24-21 win vs. Cin. (11/18)...Marked the first time in NFL history that a team had a *rookie* QB (Lamar Jackson, 119) and RB (Gus Edwards, 115) each surpass 100 rushing yards in a game
- Was a gameday inactive (ankle) vs. Pit. (11/4)
- Started at LT for an O-line that helped pave the way for 451 total yards (the most ever by a Ravens' team at Pittsburgh) in the 26-14 win at Pit. (9/30)
- Started for an O-line that helped protect QB Joe Flacco, allowing him to record 376 passing yards (the sixth-highest total of his career) and 2 TDs at Cin. (9/13)
- Started at LT and helped protect QB Joe Flacco, allowing him to complete 25 of 34 passes for 236 yards and 3 TDs in the 47-3 season-opening win vs. Buf. (9/9)

2017: (BALTIMORE RAVENS – 15/15)

- The Ravens permitted the league's seventh-fewest sacks (27, tied Vikings), helping the team produce the NFL's ninthranked scoring attack (24.7 ppg)...Over the last nine games of the season, Baltimore averaged the league's second-most points per contest (29.4)
- Protected QB Joe Flacco, allowing him to complete 26 of 42 passes for a season-high 288 yards and 1 TD in the 27-10 win at Cle. (12/17)
- Played for an O-line that protected QB Joe Flacco, allowing 0 sacks and helping the Ravens produce a season high in points in the 44-20 victory vs. Det. (12/3)
- Part of an O-line that helped pave the way for 139 rushing yards and 2 rushing TDs in the 23-16 win vs. Hou. (11/27)
- Inactive (concussion) in the 23-0 win at GB (11/19)

- Part of an offensive line that did not permit a sack, while paving the way for a season-high 174 rushing yards in a 40-0 win vs. Mia. (10/26)
- Started at LT for an offense that did not allow a sack and generated 143 rushing yards in the 30-17 win at Oak. (10/8)
- Started at LT for an O-line that helped the Ravens register 136 rushing yards and QB Joe Flacco throw for 2 TDs in a 24-10 win vs. Cle. (9/17)
- Started (LT) for an O-line that helped the Ravens' rushing attack gain 157 yards, while also permitting just 1 sack, in the 20-0 season-opening victory vs. Cin. (9/10)

2016: (BALTIMORE RAVENS – 12/12)

- Started 12 games at LT as part of an O-line that helped protect QB Joe Flacco, allowing him to register a career-high 64.9 completion percentage and throw for a franchise-record 4,317 yards...Missed four games with a foot injury
- Part of an O-line that did not permit a sack, allowing QB Joe Flacco to connect on 36 passes on 47 attempts for 381 yards and 4 TDs in the 38-6 win vs. Mia. (12/4)...The Ravens had 496 yards of offense, then ranking sixth most in team history
- Started at LT and helped the Ravens generate 396 yards of offense in the 28-7 win vs. Cle. (11/10)
- Recorded his first-career start and protected QB Joe Flacco, who went 22-of-33 for 258 yards and 1 TD, in the 13-7 season-opening victory vs. Buf. (9/11)

— COLLEGE —

- Played in 41 games at Notre Dame, making 39-straight starts to conclude his career
- Allowed just 4 QB hurries, 4 QB hits and 3 sacks as a senior in 2015, earning several first-team All-American honors...Also a semifinalist for the Lombardi Award (nation's top player) and Outland Trophy (nation's top interior lineman)
- Registered 16 knockdown blocks and allowed just 1 sack, the fewest of the Irish O-Lineman in 2014, earning Notre Dame Offensive Lineman of the Year

— HIGH SCHOOL —

- Prepped at Bishop Gorman (Las Vegas, NV) HS, where he was a three-year starter who helped his team to a combined 43-3 record, three-straight state titles and final No. 5 national ranking in 2011
- Standout basketball player whose team finished with a No.
 11 national ranking and won a state championship in 2011



— STANLEY'S COMMUNITY IMPACT —

- Founded the Ronnie Stanley Foundation, whose mission is to improve the quality of life for rescue dogs and individuals in need
- Visted the new BARCS facility and distributed homemade dog treats to the dogs (2022)
- Participated in Ravens annual Holiday Helpers event at Target to shop for holiday gifts with Baltimore youth in need (2022)
- Helped socialize dogs and make dog toys with Warrior Canine Connection at the Under Armour Performance Center (2022)
- Hosted Paws for a Cause at Jimmy's Seafood to raise money for the Ronnie Stanley Foundation (2022)
- Partnered with Pups4Patriots to host a meet and greet with local military veterans experiencing PTSD (2022)
- Organized school visit at Morrel Park Elementary School through for his foundation, the Ronnie Stanley Foundation (2022)
- Participated in annual Pawject Runway (2022)
- Alongside teammate Marcus Peters, purchased Thanksgiving turkeys and sides for food insecure families in the Baltimore community (2021)
- Partnered with Merrick Pet Care to raise money for the Baltimore Animal Rescue and Care Shelter (2020)
- Participated in Ravens' "Register to Vote" Campaign PSA (2020)
- Joined former teammate Mark Ingram to provide Thanksgiving meals and turkeys for families at Curtis Bay Elementary/Middle School (2020)
- Participated in the Ravens' Signature Project with M&T Bank to renovate the facility and visit with children at the Webster Kendrick Boys & Girls Club in Baltimore (2019)
- Participated in Anthony Levine Sr.'s 10th Annual Home Run Derby & Softball Game with Ravens teammates (2019)
- Hosted Turkey giveaway to distribute 200 turkeys with teammates at Frederick Elementary School (2019)
- Hosted dinner event with local Baltimore Foster Teens (2019)
- Visited Baltimore's Dunbar High School football team to deliver Zappos Shoes/gift cards to the team (2018)
- Participated in the Maryland SPCA Dog Show contest (2018)
- Attended the announcement of the Ravens' five-year partnership with Up2Us Sports, which will help continue the team's social responsibility efforts to improve the Baltimore community through youth sports (2018)
- Hosted a special advanced screening of Jumanji: Welcome to the Jungle for youth from Casey Cares, the Boys & Girls Club of Metropolitan Baltimore and the Beyond Type 1 foundation (2017)
- Attended the Ravens Flock Festival at M&T Bank Stadium following the day he was drafted...Joined fans in interactive games while the team announced its remaining draft selections (2016)
- Joined the 2016 rookie class at the Helping Up Mission in Baltimore City, visiting with and serving lunch to residents
- Took children from the Casey Cares Foundation, an organization that provides uplifting programs with a special touch to critically ill children, on a Halloween costume shopping trip to Party City (2016)
- Joined youth from Woodson Elementary and George Washington Elementary to participate in the annual United Way and Hometown Huddle Ravens' TEAM Challenge event at Under Armour's Banner Field in Baltimore City (2016)
- Dedicated supporter of the BARCS Animal Shelter in Baltimore, where he adopted his dogs, Lola and Rico...Advocate for Show Your Soft Side, a campaign developed to combat the alarming incidence of animal abuse in Baltimore
- Supports teammates' charitable endeavors, including Tony Jefferson's "Shop With A Jock" holiday shopping event (2017) and former player Lardarius Webb's annual Softball Game (2016-17)

| | RONNIE STANLEY'S NFL REGULAR SEASON STATISTICS PATE TEAM GP GS | | | | | | | | | | | | | | |
|--------|---|----|----|--|--|--|--|--|--|--|--|--|--|--|--|
| DATE | TEAM | GP | GS | | | | | | | | | | | | |
| 2016 | Ravens | 12 | 12 | | | | | | | | | | | | |
| 2017 | Ravens | 15 | 15 | | | | | | | | | | | | |
| 2018 | Ravens | 15 | 15 | | | | | | | | | | | | |
| 2019 | Ravens | 14 | 14 | | | | | | | | | | | | |
| 2020 | Ravens | 6 | 6 | | | | | | | | | | | | |
| 2021 | Ravens | 1 | 1 | | | | | | | | | | | | |
| 2022 | Ravens | 11 | 11 | | | | | | | | | | | | |
| NFL TO | TALS | 74 | 74 | | | | | | | | | | | | |

| | | | | RONNIE STANLEY'S NFL POSTSEASON STATISTICS |
|--------|--------|----|----|--|
| DATE | TEAM | GP | GS | |
| 2018 | Ravens | 1 | 1 | |
| 2019 | Ravens | 1 | 1 | |
| 2020 | Ravens | 0 | 0 | |
| 2022 | Ravens | 1 | 1 | |
| NFL TO | TALS | 3 | 3 | |

RONNIE STANLEY'S 2022 GXG REGULAR-SEASON STATISTICS (RAVENS)

| DATE | OPPONENT | P/S | | W/L | SCORE |
|---------|---------------|-------|------------------|------|-------|
| 09/11 | at Jets | | ON INACTIVE LIST | W | 24-9 |
| 09/18 | Dolphins | | ON INACTIVE LIST | L | 38-42 |
| 09/25 | at Patriots | | ON INACTIVE LIST | W | 37-26 |
| 10/02 | Bills | | ON INACTIVE LIST | L | 20-23 |
| 10/09 | Bengals | S | | W | 19-17 |
| 10/16 | at Giants | S | | L | 20-24 |
| 10/23 | Browns | S | | W | 23-20 |
| 10/27 | at Buccaneers | S | | W | 27-22 |
| 11/07 | at Saints | S | | W | 27-13 |
| 11/20 | Panthers | S | | W | 13-3 |
| 11/27 | at Jaguars | | ON INACTIVE LIST | L | 27-28 |
| 12/04 | Broncos | | ON INACTIVE LIST | W | 10-9 |
| 12/11 | at Steelers | S | | W | 16-14 |
| 12/17 | at Browns | S | | L | 3-13 |
| 12/24 | Falcons | S | | W | 17-9 |
| 01/01 | Steelers | S | | L | 13-16 |
| 01/08 | at Bengals | S | | L | 16-27 |
| 2022 TO | TALS | 11-11 | | 10-7 | |

RONNIE STANLEY'S 2022 GXG POSTSEASON STATISTICS (RAVENS)

| DATE OPPONENT | P/S | | W/L | |
|------------------|-----|--|-----|--|
| 01/15 at Bengals | S | | L | |
| 2022 TOTALS | 1-1 | | 0-1 | |



 Brandon Stephens was selected by the Ravens in the third round (104th overall) of the 2021 NFL Draft...Was the second of two Ravens' draft picks (G Ben Cleveland, 94th overall) in the round

— CAREER HIGHLIGHTS —

Played in 17 games (11 starts) in his rookie campaign (2021), producing 74 tackles (46 solo), 1 TFL, 1 QBH and 4 PD for the NFL's No. 1 rush defense (84.5 ypg)...His 74 tackles are the most by a Ravens' rookie DB since Matt Elam had 76 in 2013, and they rank third overall by a rookie DB in franchise history

— PERSONAL —

- Enjoys cooking and playing the saxophone in his spare time
- Is interested in real estate and once interned for a Dallasarea real estate agency called The Blackman Group
- His sister, Chelsea, is a molecular geneticist
- His cousin, Alexis Hornbuckle, won an NCAA women's basketball title (Tennessee) and a WNBA title (Detroit Shock)
- Was an SMU teammate and friend of current Ravens WR James Proche II in 2019
- Graduated with a degree in liberal science from SMU

2022: (BALTIMORE RAVENS – 15/4, 0/0)

- Played in 15 games (four starts), notching 36 tackles, a half-sack and 7 PD...Helped Baltimore's defense rank in the Top 5 in four categories: No. 3 in points allowed per game (18.5), No. 3 in defensive red zone TD% (46.4), No. 3 in rushing yards per game (92.1) and No. 4 in third-down efficiency (34.9%)
- Registered a career-high 7 solo tackles and 2 PD, including breaking up a third-down pass attempt in the end zone to force a FGA on the game's opening drive vs. Pit. (1/1/23)
- Recorded 5 tackles (3 solo) and a half-sack (LB Patrick Queen)

 his first-career QB takedown in the 17-9 win vs. Atl.
 (12/24)...Baltimore's defense held Atlanta to 5-of-14 (35.7%) on third down and 1-of-4 (25%) on fourth down, while allowing zero touchdowns on four red zone trips
- Recorded 2 tackles (1 solo) and a team-high 2 PD, including a key third-down breakup that led to a Jets' missed FGA, in the 24-9 season-opening win at NYJ (9/11)...Baltimore's defense limited New York to 2-of-14 (14.3%) on third down

2021: (BALTIMORE RAVENS – 17/11)

- Played in 17 games (11 starts) as a rookie, producing 74 tackles (46 solo), 1 TFL, 1 QBH and 4 PD for the NFL's No. 1 rush defense (84.5 ypg)...His 74 tackles are the most by a Ravens' rookie DB since Matt Elam had 76 in 2013, and they rank third overall by a rookie DB in franchise history
- Recorded 6 tackles and 1 PD vs. Pit. (1/9/22)
- Recorded 5 tackles and 1 PD vs. GB (12/19)
- Posted a team-high 8 tackles (6 solo) vs. Cle. (12/12)
- Posted 3 tackles and 1 PD, seeing action for injured S DeShon Elliott, in the 34-31 OT win vs. Min. (11/7)...In the second half/OT, Baltimore held the Vikings to 114 total yards and 1-of-6 (16.7%) on third down
- Registered 3 tackles, 1 TFL and 1 ST stop in the 34-6 win vs. LAC, as Baltimore's defense posted a second-half shutout and limited the Chargers to a season-low 208 total yards and 6 points
- Tallied a career-high and team-high 10 tackles, 1 QBH and 1 ST stop in the 31-25 win vs. Ind. (10/11), as Baltimore limited Indianapolis to 1-of-4 (25%) in the red zone
- Notched 3 tackles in his first-career start in the 23-7 win at Den. (10/3), as Baltimore pitched a second-half shutout and limited the Broncos to a season-low 256 total yards
- Posted 1 tackle on defense, while adding 2 ST tackles in the 36-35 win vs. KC (9/19)...Saw increased action following S DeShon Elliott's departure (concussion)...Baltimore limited Kansas City to 1-of-6 (16.7%) on third down
- Made his NFL debut, posting 2 solo tackles at LV (9/13)...Helped hold the Raiders to 3-of-6 in red zone TD efficiency, limiting them to 1 FG, forcing 1 turnover on downs and making 1 INT (CB Anthony Averett) inside the 20

— COLLEGE —

- Originally began his collegiate career as a running back at UCLA, where he played three seasons (2016-18), posting 277 rushing yards and 1 TD on 65 carries (4.3 avg.)
- Transferred to SMU in 2019 and switched his position to CB...Over two seasons (2019-20), he recorded 22 PD, including an American Athletic Conference-high 10 in 2020
- Totaled 92 tackles (74 solo) at SMU, adding 3.5 TFL, 1 INT and 1 FR
- Earned several collegiate honors, including NFLPA Collegiate Bowl Invite (2020), National Football Foundation Honor Society (2020) and American Athletic Conference All-Academic Team (2019)

21 BRANDON STEPHENS

- HIGH SCHOOL -

- Prepped at Plano (TX) HS, where he rushed for 1,389 yards and 15 TDs as a senior to earn All-State honors... Registered seven 100-yard and three 200-yard rushing games that season, adding 11 receptions for 151 yards
- Tallied 1,268 rushing yards and 21 TDs as a junior, after posting 991 rushing yards as a sophomore
- Was a member of the Athletic Director's Academic Honor Boll



— STEPHENS' COMMUNITY IMPACT —

- Co-hosted his first free youth footballl camp with Saints CB Paulson Adebo in their hometown of Plano, Texas (2023)
- Joined Ravens Cheerleaders and mascot Edgar to distribute coffee and Ravens giveaways to MedStar Health staff (2022)
- Hosted inaugural Rolling with Santa Holiday event (2022)
- Distributed coats and cold-weather gear to individuals at the Helping Up Mission addiction and homeless shelter (2022)
- Joined teammates to distribute Thanksgiving turkeys and sides to community members in Baltimore (2022)
- Helped socialize dogs and make dog toys with Warrior Canine Connection at the Under Armour Performance Center (2022)
- Visited Plano Boys & Girls Club in Texas to interact with students and donate backpacks (2022)
- Participated in the Baltimore Ravens' annual organization-wide volunteer day to establish new educational spaces at Baltimore
 City's Franklin Square Elementary/Middle School (2022)...Fully funded by the Ravens Foundation, Inc., the \$200,000
 investment project featured multiple renovations with the goal to provide inspiring and engaging learning spaces in Baltimore
 City...The event was coordinated in partnership with Heart of America, a national nonprofit focused on educational equity
 through space transformation and resource distribution
- Participated in the Maryland State Fair *Purple* Takeover Meet and Greet event, designed to introduce new players to the team's female fanbase (2021)
- Joined teammates to play games during the Ravens' A Purple Evening, the team's annual event dedicated to female fans (2021)
- Joined community members and teammates in participating in the Ravens' third annual Caw to Action community-wide day of service (2021)
- Joined teammates in celebrating the NFL's Salute to Service initiative by participating in the Ravens' Youth Military Combine for children of service members (2021)
- Partnered with the Safeway Foundation to distribute groceries and gifts for the holidays to deserving families in the Baltimore community (2021)

| | | | BRA | NDON | V ST | EPH | ENS' | NFL | REGI | ULAR | SEAS | ON L | DEFEI | VSIV | E 51 | TATI | STIL | :5 | | | | | | | | | |
|--------|--|-----|-----|------|------|-----|------|-----|------|------|------|------|-------|------|------|------|------|----|----|-----|----|---|---|----|----|---|---|
| | TACKLES INTERCEPTIONS FUMBLES ST TE TEAM GP GS TK S A TFL YDS SK YDS OBH NO YDS LG TD PD FF FR TD YDS TK S A FF F | | | | | | | | | | | | | | | MIS | C | | | | | | | | | | |
| DATE | TEAM | GP | GS | TK | S | Α | TFL | YDS | SK | YDS | QBH | NO | YDS | LG | TD | PD | FF | FR | TD | YDS | TK | S | Α | FF | FR | S | Α |
| 2021 | Ravens | 17 | 11 | 74 | 46 | 28 | 1 | 1 | 0.0 | 0.0 | 1 | 0 | 0 | 0 | 0 | 4 | 0 | 0 | 0 | 0 | 4 | 3 | 1 | 0 | 0 | 0 | 0 |
| 2022 | Ravens | 15 | 36 | 30 | 6 | 0 | 0 | 0.5 | 3.0 | 1 | 0 | 0 | 0 | 0 | 7 | 0 | 0 | 0 | 0 | 1 | 1 | 0 | 0 | 0 | 0 | 0 | |
| NFL TO | TALS | 110 | 76 | 34 | 1 | 1 | 0.5 | 3.0 | 2 | 0 | 0 | 0 | 0 | 11 | 0 | 0 | 0 | 0 | 5 | 4 | 1 | 0 | 0 | 0 | 0 | | |

| | | | В | RAN | 00 | N S | TEPH | ENS' | NFL | POST | SEAS | ON D | IEFEN | SIVE | ST | ATIS | TIC | ; | | | | | | | | | |
|--------|---|----|----|-----|----|-----|------|------|-----|------|------|------|-------|------|----|------|-----|----|----|-----|----|---|---|----|----|---|---|
| | TACKLES INTERCEPTIONS FUMBLES ST TE TEAM GP GS TK S A TFL YDS SK YDS QBH NO YDS LG TD PD FF FR TD YDS TK S A FF | | | | | | | | | | | | | | | MIS | C | | | | | | | | | | |
| DATE | TEAM | GP | GS | TK | S | Α | TFL | YDS | SK | YDS | QBH | NO | YDS | LG | TD | PD | FF | FR | TD | YDS | TK | S | Α | FF | FR | S | Α |
| 2022 | Ravens | 0 | 0 | 0 | 0 | 0 | 0.0 | 0.0 | 0 | 0 | 0 | 0 | 0 | 0 | 0 | 0 | 0 | 0 | 0 | 0 | 0 | 0 | 0 | 0 | 0 | | |
| NFL TO | NFL TOTALS 0 0 (| | | | | | | 0 | 0.0 | 0.0 | 0 | 0 | 0 | 0 | 0 | 0 | 0 | 0 | 0 | 0 | 0 | 0 | 0 | 0 | 0 | 0 | 0 |

BRANDON STEPHENS' SINGLE-GAME HIGHS: DEFENSIVE

Total Tackles Solo Tackles Passes Defensed 10 vs. Indianapolis Colts, Oct 11, 2021 7 vs. Pittsburgh Steelers, Jan 01, 2023 2 vs. Pittsburgh Steelers, Jan 01, 2023

Tackles For Loss
Special Teams Tackles

1 vs. Los Angeles Chargers, Oct 17, 2021 2 vs. Kansas City Chiefs, Sep 19, 2021

21 BRANDON STEPHENS

BRANDON STEPHENS' 2022 GXG REGULAR-SEASON STATISTICS (RAVENS)

| | | | | | | T/ | CKLE | S | | | IN | ITERC | EPTI | ONS | | | FUM | BLES | ; | | ; | ST | | | MIS | С | | |
|---------|---------------|------|----|----|---|-----|------|-----|-----|-----|----|-------|------|-------|-----|----|-----|------|-----|----|---|----|----|----|-----|---|------|-------|
| DATE | OPPONENT | P/S | TK | S | Α | SK | YDS | TFL | YDS | QBH | NO | YDS | LG | TD | PD | FF | FR | TD | YDS | TK | S | Α | FF | FR | S | Α | W/L | SCORE |
| 09/11 | at Jets | Р | 2 | 1 | 1 | 0.0 | 0.0 | 0 | 0 | 0 | 0 | 0 | 0 | 0 | 2 | 0 | 0 | 0 | 0 | 0 | 0 | 0 | 0 | 0 | 0 | 0 | W | 24-9 |
| 09/18 | Dolphins | | | | | | | | | | | ON IN | IACT | IVE L | IST | | | | | | | | | | | | L | 38-42 |
| 09/25 | at Patriots | Р | 1 | 1 | 0 | 0.0 | 0.0 | 0 | 0 | 0 | 0 | 0 | 0 | 0 | 1 | 0 | 0 | 0 | 0 | 0 | 0 | 0 | 0 | 0 | 0 | 0 | W | 37-26 |
| 10/02 | Bills | S | 3 | 3 | 0 | 0.0 | 0.0 | 0 | 0 | 0 | 0 | 0 | 0 | 0 | 1 | 0 | 0 | 0 | 0 | 1 | 1 | 0 | 0 | 0 | 0 | 0 | L | 20-23 |
| 10/09 | Bengals | S | 1 | 0 | 1 | 0.0 | 0.0 | 0 | 0 | 0 | 0 | 0 | 0 | 0 | 0 | 0 | 0 | 0 | 0 | 0 | 0 | 0 | 0 | 0 | 0 | 0 | W | 19-17 |
| 10/16 | at Giants | Р | 2 | 1 | 1 | 0.0 | 0.0 | 0 | 0 | 0 | 0 | 0 | 0 | 0 | 0 | 0 | 0 | 0 | 0 | 0 | 0 | 0 | 0 | 0 | 0 | 0 | L | 20-24 |
| 10/23 | Browns | Р | 0 | 0 | 0 | 0.0 | 0.0 | 0 | 0 | 0 | 0 | 0 | 0 | 0 | 0 | 0 | 0 | 0 | 0 | 0 | 0 | 0 | 0 | 0 | 0 | 0 | W | 23-20 |
| 10/27 | at Buccaneers | Р | 4 | 4 | 0 | 0.0 | 0.0 | 0 | 0 | 0 | 0 | 0 | 0 | 0 | 0 | 0 | 0 | 0 | 0 | 0 | 0 | 0 | 0 | 0 | 0 | 0 | W | 27-22 |
| 11/07 | at Saints | Р | 2 | 2 | 0 | 0.0 | 0.0 | 0 | 0 | 0 | 0 | 0 | 0 | 0 | 0 | 0 | 0 | 0 | 0 | 0 | 0 | 0 | 0 | 0 | 0 | 0 | W | 27-13 |
| 11/20 | Panthers | Р | 2 | 2 | 0 | 0.0 | 0.0 | 0 | 0 | 0 | 0 | 0 | 0 | 0 | 1 | 0 | 0 | 0 | 0 | 0 | 0 | 0 | 0 | 0 | 0 | 0 | W | 13-3 |
| 11/27 | at Jaguars | Р | 6 | 6 | 0 | 0.0 | 0.0 | 0 | 0 | 0 | 0 | 0 | 0 | 0 | 0 | 0 | 0 | 0 | 0 | 0 | 0 | 0 | 0 | 0 | 0 | 0 | L | 27-28 |
| 12/04 | Broncos | Р | 0 | 0 | 0 | 0.0 | 0.0 | 0 | 0 | 0 | 0 | 0 | 0 | 0 | 0 | 0 | 0 | 0 | 0 | 0 | 0 | 0 | 0 | 0 | 0 | 0 | W | 10-9 |
| 12/11 | at Steelers | Р | 0 | 0 | 0 | 0.0 | 0.0 | 0 | 0 | 0 | 0 | 0 | 0 | 0 | 0 | 0 | 0 | 0 | 0 | 0 | 0 | 0 | 0 | 0 | 0 | 0 | W | 16-14 |
| 12/17 | at Browns | Р | 0 | 0 | 0 | 0.0 | 0.0 | 0 | 0 | 0 | 0 | 0 | 0 | 0 | 0 | 0 | 0 | 0 | 0 | 0 | 0 | 0 | 0 | 0 | 0 | 0 | L | 3-13 |
| 12/24 | Falcons | S | 5 | 3 | 2 | 0.5 | 3.0 | 0 | 0 | 1 | 0 | 0 | 0 | 0 | 0 | 0 | 0 | 0 | 0 | 0 | 0 | 0 | 0 | 0 | 0 | 0 | W | 17-9 |
| 01/01 | | | 8 | 7 | 1 | 0.0 | 0.0 | 0 | 0 | 0 | 0 | 0 | 0 | 0 | 2 | 0 | 0 | 0 | 0 | 0 | 0 | 0 | 0 | 0 | 0 | 0 | L | 13-16 |
| 01/08 | at Bengals | | | | | | | | | | | ON IN | IACT | VE L | IST | | | | | | | | | | | | L | 16-27 |
| 2022 TO | TALS | 15-4 | 36 | 30 | 6 | 0.5 | 3.0 | 0 | 0 | 1 | 0 | 0 | 0 | 0 | 7 | 0 | 0 | 0 | 0 | 1 | 1 | 0 | 0 | 0 | 0 | 0 | 10-7 | |

Brandon Stephens' 2022 GXG Postseason Statistics (ravens)

| | | | | | | Т | ACKL | ES | | | I | NTERC | EPT | ONS | | | FUM | BLES | S | | | ST | | | MIS | SC | | |
|---------|------------|-----|----|---|---|-----|------|-----|-----|-----|----|-------|------|------|----|----|-----|------|-----|----|---|----|----|----|-----|----|-----|-------|
| DATE | OPPONENT | P/S | TK | S | Α | SK | YDS | TFL | YDS | QBH | NO | YDS | LG | TD | PD | FF | FR | TD | YDS | TK | S | Α | FF | FR | S | Α | W/L | SCORE |
| 01/15 | at Bengals | | | | | | | | | | | | INAC | TIVE | | | | | | | | | | | | | L | 17-24 |
| 2022 TO | TALS | | 0 | 0 | 0 | 0.0 | 0.0 | 0 | 0 | 0 | 0 | 0 | 0 | 0 | 0 | 0 | 0 | 0 | 0 | 0 | 0 | 0 | 0 | 0 | 0 | 0 | 0-1 | |



- Re-signed with the Ravens on 3/17/23
- Re-signed by Baltimore on 3/23/21
- Claimed off waivers by the Texans and was placed on the Exempt/Commissioner's Permission List on 12/29/20
- Waived by Baltimore on 12/28/20
- Signed to Baltimore's 53-man roster from the practice squad on 11/17/20
- Activated from the practice squad (COVID replacement elevation) on 11/8/20 (at Ind.) and (standard elevation) on 11/15/20 at NE
- Signed to Baltimore's practice squad on 10/10/20
- Waived by the Ravens on 10/8/20
- Was selected by the Ravens in the seventh round (219th overall) of the 2020 NFL Draft

— CAREER HIGHLIGHTS —

- Played in 17 games (seven starts) in 2022, tallying 35 tackles and 1 PD, as well as his first-career FF and FR on the last play of the game vs. Cle. (10/23)...Helped Baltimore's defense rank No. 3 in points allowed (18.5) and red zone efficiency (46.4%), while finishing No. 4 in third-down efficiency (34.9%)
- Played in 15 games (one start) in 2021, totaling 17 tackles (12 solo), 1 TFL, 1 QBH, 1 PD and 1 INT...Added 4 tackles on special teams, helping Baltimore's unit rank No. 1 in Football Outsiders' DVOA rating

- PERSONAL -

- Mentored by Will Allen, a DB who played in the NFL from 2007-15 for the Tampa Bay Buccaneers, Pittsburgh Steelers and Dallas Cowboys
- Childhood friends with NFL safety Malik Hooker, who is also a New Castle, PA native

2022: (BALTIMORE RAVENS – 17/7, 1/0)

- Played in 17 games (seven starts), tallying 35 tackles and 1 PD, as well as his first-career FF and FR, vs. Cle. (10/23)...Helped Baltimore's defense rank No. 3 in points allowed (18.5) and red zone efficiency (46.4%), while finishing No. 4 in third-down efficiency (34.9%)
- Registered a team-high 6 tackles and 1 PD in the 27-22 win at TB (10/27)...Baltimore's defense limited Tampa Bay to 4of-13 (30.8%) on third down
- Tied his career high with 7 tackles (all solo), while adding the first FF and FR of his career on the last play of the game to seal a 23-20 win vs. Cle. (10/23)...Baltimore's defense limited the Browns to 2-of-11 (18.2%) on third down

Registered a team-high 6 solo tackles at NYG (10/16)...
Baltimore's defense limited the Giants — who entered the
contest No. 2 in rushing yards per game (179.0) — to 83 yards
on the ground, while permitting a season-low 3.8 yards per
play

2021: (BALTIMORE RAVENS – 15/1)

- Played in 15 games (one start), totaling 17 tackles (12 solo), 1
 TFL, 1 QBH, 1 PD and 1 INT (the first of his career)...Added 4
 tackles on special teams, helping Baltimore's unit rank No. 1
 in Football Outsiders' DVOA rating
- Registered 2 solo tackles and his first-career INT vs. Pit. (1/9/22)
- Posted 7 tackles and 1 TFL in his first career start vs. GB (12/19)
- Recorded 1 QBH while adding 2 solo ST tackles vs. Pit. (12/5)
- Posted 2 tackles, marking the first of his career, vs. Mia. (11/11)

2020: (BALTIMORE RAVENS / HOUSTON TEXANS – 2/0)

 Saw action in two games for the Ravens during his rookie campaign, before being claimed off waivers by the Texans on 12/29

— COLLEGE —

- Totaled 126 tackles (80 solo), 4 TFL, 1 sack, 6 INTs, 4 FFs, 1 FR and 13 PD in 39 career games at lowa
- Ranked second in the Big Ten and 16th nationally, sharing the team lead with 4 INTs in 2018
- Notched his first-career TD with a 24-yard INT return at Penn State in 2018
- Majored in sport & recreation at lowa

- HIGH SCHOOL -

- Prepped at New Castle (PA) HS, where he earned first-team All-State honors as a senior DB and led his team to the playoffs in three-consecutive seasons...Also saw action at QB and WR during his three seasons and led the team in passing and rushing as a senior in 2016
- Set the school and conference record with 10 INTs in a single season his senior year
- Established a school record with 17 career INTs...Accounted for 5 offensive TDs and 3 INTs in a regional semifinal game
- Three-time letterman in basketball and track & field

26 Geno Stone



— STONE'S COMMUNITY IMPACT —

- Participated in Ravens annual Holiday Helpers event at Target to shop for holiday gifts with Baltimore youth in need (2022)
- Joined Jameel McClain's 53 Families Thanksgiving event to serve a warm meal to families in need during the holiday (2022)
- Joined teammates to distribute Thanksgiving turkeys and sides to community members in Baltimore (2022)
- Joined teammates to sign autographs and play games during the Ravens' A Purple Evening, the team's annual event dedicated to female fans (2022)
- Attended the Ravens High School Football Showdown at Glenelg High School to interact and give encouragement to both male and female student athletes (2022)
- Participated in annual Play Like a Raven Football Clinic, hosted at M&T Bank Stadium (2022)
- Joined teammates to play games during the Ravens' A Purple Evening, the team's annual event dedicated to female fans (2021)
- Surprised local high school teams with a visit to the Ravens RISE High School Football Showdown game of the week (2021)
- Supported teammate Anthony Levine Sr.'s sixth annual 4Every1 Foundation Turkey Drive by distributing turkeys and sides to families in need (2021)

| | | | | GEN | O 51 | ON | E'S N | FL RE | GUL | AR SI | EASOI | V DE | FENS | IVE S | STAT | TIST | ICS | | | | | | | | | | |
|--------|---|----|---|-----|------|----|-------|-------|------|--------|--------|------|-------|-------|------|------|-----|-----|------|---|---|---|----|---|---|-----|---|
| | | | | | | | TA | CKLES | ; | | | I | NTERC | EPTI | ONS | | | FUM | BLES | | | | ST | | | MIS | С |
| DATE | ATE TEAM GP GS TK S A TFL YDS SK YDS QBH NO YDS LG TD PD FF FR TD YDS TK S A FF FR S Q20 Ravens 2 0 0 0 0 0 0.0 0.0 0 0 0 0 0 0 0 0 0 0 | | | | | | | | | | | | | | S | Α | | | | | | | | | | | |
| 2020 | Ravens | | 0 | 0 | 0 | 0 | 0 | 0 | 0.0 | 0.0 | 0 | 0 | 0 | 0 | 0 | 0 | 0 | 0 | 0 | 0 | 0 | 0 | 0 | 0 | 0 | 0 | 0 |
| | | | | | | | | Went | from | Baltim | ore to | Hous | ton. | | | | | | | | | | | | | | |
| 2020 | Texans | 0 | 0 | 0 | 0 | 0 | 0 | 0 | 0.0 | 0.0 | 0 | 0 | 0 | 0 | 0 | 0 | 0 | 0 | 0 | 0 | 0 | 0 | 0 | 0 | 0 | 0 | 0 |
| 2020 | TOTAL | 2 | 0 | 0 | 0 | 0 | 0 | 0 | 0.0 | 0.0 | 0 | 0 | 0 | 0 | 0 | 0 | 0 | 0 | 0 | 0 | 0 | 0 | 0 | 0 | 0 | 0 | 0 |
| 2021 | Ravens | 15 | 1 | 17 | 12 | 5 | 1 | 6 | 0.0 | 0.0 | 1 | 1 | 0 | 0 | 0 | 1 | 0 | 0 | 0 | 0 | 4 | 3 | 1 | 0 | 0 | 0 | 0 |
| 2022 | Ravens | 17 | 7 | 35 | 32 | 3 | 0 | 0 | 0.0 | 0.0 | 0 | 0 | 0 | 0 | 0 | 1 | 1 | 1 | 0 | 0 | 3 | 2 | 1 | 0 | 0 | 0 | 0 |
| NFL TO | TALS | 34 | 8 | 52 | 44 | 8 | 1 | 6 | 0.0 | 0.0 | 1 | 1 | 0 | 0 | 0 | 2 | 1 | 1 | 0 | 0 | 7 | 5 | 2 | 0 | 0 | 0 | 0 |

| | | | | GE | NO | ST | ONE' | S NFL | . POS | STSE/ | ASON . | DEFL | ENSIV | E 51 | ATIS | STIC | 5 | | | | | | | | | | |
|--------|---|----|----|----|----|----|------|-------|-------|-------|--------|------|-------|------|------|------|----|----|----|-----|----|---|---|----|----|---|---|
| | TACKLES INTERCEPTIONS FUMBLES ST MISC ATE TEAM GP GS TK S A TFL YDS SK YDS QBH NO YDS LG TD PD FF FR TD YDS TK S A FF FR S | | | | | | | | | | | | | | C | | | | | | | | | | | | |
| DATE | TEAM | GF | GS | TK | S | Α | TFL | YDS | SK | YDS | QBH | NO | YDS | LG | TD | PD | FF | FR | TD | YDS | TK | S | Α | FF | FR | S | Α |
| 2022 | Ravens | 1 | 0 | 0 | 0 | 0 | 0 | 0 | 0.0 | 0.0 | 0 | 0 | 0 | 0 | 0 | 0 | 0 | 0 | 0 | 0 | 1 | 1 | 0 | 0 | 0 | 0 | 0 |
| NFL TO | TALS | 1 | 0 | 0 | 0 | 0 | 0 | 0 | 0.0 | 0.0 | 0 | 0 | 0 | 0 | 0 | 0 | 0 | 0 | 0 | 0 | 1 | 1 | 0 | 0 | 0 | 0 | 0 |

GENO STONE'S SINGLE-GAME HIGHS: DEFENSIVE

Total Tackles 7 vs. Cleveland Browns, Oct 23, 2022

...1 more at 7.

Solo Tackles 7 vs. Cleveland Browns, Oct 23, 2022

Passes Defensed 1 at Tampa Bay Buccaneers, Oct 27, 2022

...1 more at 1.

Forced Fumbles 1 vs. Cleveland Browns, Oct 23, 2022

Fumble Recoveries1 vs. Cleveland Browns, Oct 23, 2022Tackles For Loss1 vs. Green Bay Packers, Dec 19, 2021

Interceptions1 vs. Pittsburgh Steelers, Jan 09, 2022Special Teams Tackles2 at Pittsburgh Steelers, Dec 05, 2021

26 GENO STONE

GENO STONE'S 2022 GXG REGULAR-SEASON STATISTICS (RAVENS)

| TACKLES | | | | | | | | S | | | IN | TERC | EPTI | ONS | | ı | FUME | BLES | 3 | | : | ST | | | MIS | C | | |
|---------|------------------|-----|----|----|---|-----|-----|-----|-----|-----|----|------|------|-----|----|----|------|------|-----|----|---|----|----|----|-----|---|------|-------|
| DATE | OPPONENT | P/S | TK | S | Α | SK | YDS | TFL | YDS | QBH | NO | YDS | LG | TD | PD | FF | FR | TD | YDS | TK | S | Α | FF | FR | S | Α | W/L | SCORE |
| 09/11 | at Jets | Р | 0 | 0 | 0 | 0.0 | 0.0 | 0 | 0 | 0 | 0 | 0 | 0 | 0 | 0 | 0 | 0 | 0 | 0 | 1 | 1 | 0 | 0 | 0 | 0 | 0 | W | 24-9 |
| 09/18 | Dolphins | Р | 1 | 0 | 1 | 0.0 | 0.0 | 0 | 0 | 0 | 0 | 0 | 0 | 0 | 0 | 0 | 0 | 0 | 0 | 0 | 0 | 0 | 0 | 0 | 0 | 0 | L | 38-42 |
| 09/25 | at Patriots | Р | 0 | 0 | 0 | 0.0 | 0.0 | 0 | 0 | 0 | 0 | 0 | 0 | 0 | 0 | 0 | 0 | 0 | 0 | 1 | 0 | 1 | 0 | 0 | 0 | 0 | W | 37-26 |
| 10/02 | Bills | Р | 1 | 1 | 0 | 0.0 | 0.0 | 0 | 0 | 0 | 0 | 0 | 0 | 0 | 0 | 0 | 0 | 0 | 0 | 0 | 0 | 0 | 0 | 0 | 0 | 0 | L | 20-23 |
| 10/09 | Bengals | Р | 2 | 2 | 0 | 0.0 | 0.0 | 0 | 0 | 0 | 0 | 0 | 0 | 0 | 0 | 0 | 0 | 0 | 0 | 0 | 0 | 0 | 0 | 0 | 0 | 0 | W | 19-17 |
| 10/16 | at Giants | S | 6 | 6 | 0 | 0.0 | 0.0 | 0 | 0 | 0 | 0 | 0 | 0 | 0 | 0 | 0 | 0 | 0 | 0 | 0 | 0 | 0 | 0 | 0 | 0 | 0 | L | 20-24 |
| 10/23 | Browns | S | 7 | 7 | 0 | 0.0 | 0.0 | 0 | 0 | 0 | 0 | 0 | 0 | 0 | 0 | 1 | 1 | 0 | 0 | 1 | 1 | 0 | 0 | 0 | 0 | 0 | W | 23-20 |
| 10/27 | at Buccaneers | S | 6 | 6 | 0 | 0.0 | 0.0 | 0 | 0 | 0 | 0 | 0 | 0 | 0 | 1 | 0 | 0 | 0 | 0 | 0 | 0 | 0 | 0 | 0 | 0 | 0 | W | 27-22 |
| 11/07 | at Saints | S | 1 | 0 | 1 | 0.0 | 0.0 | 0 | 0 | 0 | 0 | 0 | 0 | 0 | 0 | 0 | 0 | 0 | 0 | 0 | 0 | 0 | 0 | 0 | 0 | 0 | W | 27-13 |
| 11/20 | Panthers | S | 3 | 3 | 0 | 0.0 | 0.0 | 0 | 0 | 0 | 0 | 0 | 0 | 0 | 0 | 0 | 0 | 0 | 0 | 0 | 0 | 0 | 0 | 0 | 0 | 0 | W | 13-3 |
| 11/27 | at Jaguars | S | 3 | 3 | 0 | 0.0 | 0.0 | 0 | 0 | 0 | 0 | 0 | 0 | 0 | 0 | 0 | 0 | 0 | 0 | 0 | 0 | 0 | 0 | 0 | 0 | 0 | L | 27-28 |
| 12/04 | Broncos | S | 5 | 4 | 1 | 0.0 | 0.0 | 0 | 0 | 0 | 0 | 0 | 0 | 0 | 0 | 0 | 0 | 0 | 0 | 0 | 0 | 0 | 0 | 0 | 0 | 0 | W | 10-9 |
| 12/11 | at Steelers | Р | 0 | 0 | 0 | 0.0 | 0.0 | 0 | 0 | 0 | 0 | 0 | 0 | 0 | 0 | 0 | 0 | 0 | 0 | 0 | 0 | 0 | 0 | 0 | 0 | 0 | W | 16-14 |
| 12/17 | at Browns | Р | 0 | 0 | 0 | 0.0 | 0.0 | 0 | 0 | 0 | 0 | 0 | 0 | 0 | 0 | 0 | 0 | 0 | 0 | 0 | 0 | 0 | 0 | 0 | 0 | 0 | L | 3-13 |
| 12/24 | Falcons | Р | 0 | 0 | 0 | 0.0 | 0.0 | 0 | 0 | 0 | 0 | 0 | 0 | 0 | 0 | 0 | 0 | 0 | 0 | 0 | 0 | 0 | 0 | 0 | 0 | 0 | W | 17-9 |
| 01/01 | Steelers | Р | 0 | 0 | 0 | 0.0 | 0.0 | 0 | 0 | 0 | 0 | 0 | 0 | 0 | 0 | 0 | 0 | 0 | 0 | 0 | 0 | 0 | 0 | 0 | 0 | 0 | L | 13-16 |
| 01/08 | 01/08 at Bengals | | 0 | 0 | 0 | 0.0 | 0.0 | 0 | 0 | 0 | 0 | 0 | 0 | 0 | 0 | 0 | 0 | 0 | 0 | 0 | 0 | 0 | 0 | 0 | 0 | 0 | L | 16-27 |
| 2022 TO | 2022 TOTALS 17-7 | | | 32 | 3 | 0.0 | 0.0 | 0 | 0 | 0 | 0 | 0 | 0 | 0 | 1 | 1 | 1 | 0 | 0 | 3 | 2 | 1 | 0 | 0 | 0 | 0 | 10-7 | |

GENO STONE'S 2022 GXG POSTSEASON STATISTICS [RAVENS]

| | | | TACKLES | | | | | INTERCEPTIONS | | | FUMBLES | | | ST | | | | MISC | | | | | | | | | | |
|-----------------|------------|-----|---------|---|-----|-----|-----|---------------|-----|-----|---------|-----|----|----|----|----|----|------|-----|----|---|---|----|----|---|-----|-----|-------|
| DATE | OPPONENT | P/S | TK | S | Α | SK | YDS | TFL | YDS | QBH | NO | YDS | LG | TD | PD | FF | FR | TD | YDS | TK | S | Α | FF | FR | S | Α | W/L | SCORE |
| 01/15 | at Bengals | Р | 0 | 0 | 0 | 0.0 | 0.0 | 0 | 0 | 0 | 0 | 0 | 0 | 0 | 0 | 0 | 0 | 0 | 0 | 1 | 1 | 0 | 0 | 0 | 0 | 0 | L | 17-24 |
| 2022 TOTALS 1-0 | | 0 | 0 | 0 | 0.0 | 0.0 | 0 | 0 | 0 | 0 | 0 | 0 | 0 | 0 | 0 | 0 | 0 | 0 | 1 | 1 | 0 | 0 | 0 | 0 | 0 | 0-1 | | |



 Jordan Stout was selected by the Ravens in the fourth round (130th overall) of the 2022 NFL Draft...Was the fourth of six Ravens' draft picks (T Daniel Faalele, 110th; CB Jalyn Armour-Davis, 119th; TE Charlie Kolar, 128th; TE Isaiah Likely, 139th and CB Damarion Williams, 141st) in the round

— CAREER HIGHLIGHTS —

- Appeared in all 17 games as a rookie in 2022, booting 57 punts for a 45.9 gross average and 40.9 net average, while pinning 26 punts inside the 20-yard line...Produced a franchise rookie-long 69-yard punt vs. Cle. (10/23) and tied Baltimore's single-game rookie high with 5 punts pinned inside the 20 vs. Den. (12/4)...Helped Baltimore's special teams rank No. 3 in Football Outsiders' DVOA rating
- Booted 6 punts for 303 yards, averaging 50.5 yards per punt (47.3 net avg.) and pinning a career-high 5 inside the 20-yard line in the 10-9 win vs. Den. (12/4/22)...Stout's 5 punts inside the 20 tie P Dave Zastudil (11/17/02) for the Ravens' single-game rookie record
- Punted 3 times for 181 gross yards (60.3 avg.) and 147 net yards (49.0 avg.), including a franchise rookie-long 69-yarder that pinned the Browns at their own 12-yard line, in 23-20 win vs. Cle. (10/23/22)
- Held on all 4 of K Justin Tucker's FGs, registering the first game-winning hold of his career on Tucker's 43-yard game-winner as time expired to deliver a 19-17 victory vs. Cin. (10/9/22)...Added 2 punts, placing both inside the 20
- Made his NFL debut, punting 6 times for 291 gross yards (48.5 avg) and 241 net yards (40.2 avg), including a thenfranchise rookie-long 64-yarder, in the 24-9 victory at NYJ (9/11/22)...Also pinned 3 punts inside the Jets' 20-yard line

- PERSONAL -

- Hobbies include playing video games
- Graduated with a degree in telecommunications

2022: (BALTIMORE RAVENS – 17/0, 1/1)

- Appeared in all 17 games, booting 57 punts for a 45.9 gross average and 40.9 net average, while pinning 26 punts inside the 20-yard line...Produced a franchise rookie-long 69-yard punt vs. Cle. (10/23) and tied Baltimore's single-game rookie high with 5 punts pinned inside the 20 vs. Den. (12/4)...Helped Baltimore's special teams rank No. 3 in Football Outsiders' DVOA rating
- Booted 6 punts for 303 yards, averaging 50.5 yards per punt (47.3 net avg.) and pinning a career-high 5 inside the 20-yard line in the 10-9 win vs. Den. (12/4)...Stout's 5 punts inside the 20 tie P Dave Zastudil (11/17/02) for the Ravens' singlegame rookie record

- Punted 3 times for 181 gross yards (60.3 avg.) and 147 net yards (49.0 avg.), including a franchise rookie-long 69-yarder that pinned the Browns at their own 12-yard line, in 23-20 win vs. Cle. (10/23)
- Held on all 4 of K Justin Tucker's FGs, registering the first game-winning hold of his career on Tucker's 43-yard gamewinner as time expired to deliver a 19-17 victory vs. Cin. (10/9)...Added 2 punts, placing both inside the 20
- Made his NFL debut, punting 6 times for 291 gross yards (48.5 avg) and 241 net yards (40.2 avg), including a thenfranchise rookie-long 64-yarder, in the 24-9 victory at NYJ (9/11)...Also pinned 3 punts inside the Jets' 20-yard line

— COLLEGE —

- In 22 games as a punter at Penn State, averaged 44.5 yards per punt, placing 42 of his 100 boots inside the 20 and kicking 28 50-plus-yard punts (including a career-best 76yarder)
- Handled kickoff duties for the Nittany Lions and was their placekicker, connecting on 20-of-31 FGAs (64.5%), including 16-of-23 as a senior in 2021
- Became the first Penn State kicker with multiple 50-yard FGs in a season (2019)
- Ranks second in Penn State history with 5 FGs of 50 or more yards (52 vs. Michigan in 2021; 50 vs. Indiana in 2021; 50 vs. Ohio State in 2020; 57 (a Penn State record) vs. Pitt in 2019; 53 vs. Idaho in 2019)
- His college honors include: second-team All-America honors from the AFCA, CBS Sports/247Sports, USA Today and The Athletic (2021); third-team All-American by the AP and Phil Steele (2021); Reese's Senior Bowl All-American (2021); Eddleman-Fields Big Ten Punter of the Year (2021); first-team All-Big Ten by the coaches and media (2021); first-team All-Big Ten from the AP and PFF (2021); All-Big Ten honorable mention as a kicker from the media (2021)

- HIGH SCHOOL -

- Was a three-time letterman at Honaker (VA) HS and was a team captain as a senior...Also earned All-State and All-Conference accolades three times
- Named team MVP as a senior in 2016 after connecting on 9of-9 on FGAs, while averaging 47.0 yards per punt
- Connected on 13-of-19 FG attempts as a junior in 2015
- Also lettered in soccer and track & field
- Selected as team MVP three times in soccer...Set the school career record for scoring and assists
- Honaker retired both his soccer (No. 8) and football (No. 10) jersey numbers

11 JORDAN STOUT



— STOUT'S COMMUNITY IMPACT —

- Participated in My Cause My Cleats to benefit Boo2Bullying and raise awareness for bullying (2022)
- Joined teammates to host a holiday party at St. Vincents Villa, interacting with and serving food to students (2022)
- Participated in Ravens annual Holiday Helpers event at Target to shop for holiday gifts with Baltimore youth in need (2022)
- Joined teammates and Ravens President, Sashi Brown for the ribbon cutting ceremony of the new Ravens-themed playground in Northwest Regional Park (2022)
- Participated in the Baltimore Ravens' annual organization-wide volunteer day to establish new educational spaces at Baltimore City's Franklin Square Elementary/Middle School (2022)

| | JORDAN STOUT'S NFL REGULAR SEASON PUNTING STATISTICS | | | | | | | | | | | | | | |
|--------|--|----|-----|-------|------|--------------|------|-------------|------|----|------|----|----|--|--|
| DATE | TEAM | GP | NO. | YDS. | AVG. | OPP. RET. | YDS. | NET YDS. | AVG. | ТВ | IN20 | LG | вк | | |
| 2022 | Ravens | 17 | 57 | 2,618 | 45.9 | 22 | 149 | 2,329 | 40.9 | 7 | 26 | 69 | 0 | | |
| NFL TO | TALS | 17 | 57 | 2,618 | 45.9 | 22 | 149 | 2,329 | 40.9 | 7 | 26 | 69 | 0 | | |

| | JORDAN STOUT'S NFL POSTSEASON PUNTING STATISTICS | | | | | | | | | | | | | | |
|--------|--|----|-----|------|------|--------------|------|-------------|------|----|------|----|----|--|--|
| DATE | TEAM | GP | NO. | YDS. | AVG. | OPP. RET. | YDS. | NET YDS. | AVG. | ТВ | IN20 | LG | вк | | |
| 2022 | Ravens | 1 | 3 | 142 | 47.3 | 2 | 9 | 133 | 44.3 | 0 | 2 | 53 | 0 | | |
| NFL TO | TALS | 1 | 3 | 142 | 47.3 | 2 | 9 | 133 | 44.3 | 0 | 2 | 53 | 0 | | |

JORDAN STOUT'S SINGLE-GAME HIGHS: PUNTER

Punts Gross Punting Yards Gross Punting Avg Net Punting Yards 7 vs. Carolina Panthers, Nov 20, 2022 303 vs. Denver Broncos, Dec 04, 2022 60.3 vs. Cleveland Browns, Oct 23, 2022 284 vs. Denver Broncos, Dec 04, 2022 Net Punting Avg Longest Punts Inside the 20

49.0 vs. Cleveland Browns, Oct 23, 2022 69 vs. Cleveland Browns, Oct 23, 2022 5 vs. Denver Broncos, Dec 04, 2022

JORDAN STOUT'S SINGLE-GAME HIGHS - POSTSEASON: PUNTER

Punts Gross Punting Yards Gross Punting Avg Net Punting Yards 3 at Cincinnati Bengals, Jan 15, 2023 142 at Cincinnati Bengals, Jan 15, 2023 47.3 at Cincinnati Bengals, Jan 15, 2023 133 at Cincinnati Bengals, Jan 15, 2023 Net Punting Avg Longest Punts Inside the 20 44.3 at Cincinnati Bengals, Jan 15, 2023 53 at Cincinnati Bengals, Jan 15, 2023 2 at Cincinnati Bengals, Jan 15, 2023

VETERANS

JORDAN STOUT'S 2022 GXG REGULAR-SEASON STATISTICS (RAVENS)

| | | | 001107 | 111 01001 | 0 2022 | | ,,,,,, | | 1101100 | | , | | | | |
|-------------|---------------|----|--------|-----------|--------|--------------|--------|-------------|---------|----|------|----|----|------|-------|
| DATE | OPPONENT | | NO. | YDS. | AVG. | OPP. RET. | YDS. | NET Yds. | AVG | ТВ | IN20 | LG | ВК | W/L | SCORE |
| 09/11 | at Jets | Р | 6 | 291 | 48.5 | 2 | 30 | 241 | 40.2 | 1 | 3 | 64 | 0 | W | 24-9 |
| 09/18 | Dolphins | Р | 2 | 81 | 40.5 | 1 | 8 | 73 | 36.5 | 0 | 0 | 45 | 0 | L | 38-42 |
| 09/25 | at Patriots | Р | 3 | 133 | 44.3 | 2 | 13 | 120 | 40.0 | 0 | 1 | 58 | 0 | W | 37-26 |
| 10/02 | Bills | Р | 3 | 152 | 50.7 | 1 | 7 | 125 | 41.7 | 1 | 0 | 57 | 0 | L | 20-23 |
| 10/09 | Bengals | Р | 2 | 79 | 39.5 | 0 | 0 | 79 | 39.5 | 0 | 2 | 41 | 0 | W | 19-17 |
| 10/16 | at Giants | Р | 2 | 95 | 47.5 | 1 | 8 | 67 | 33.5 | 1 | 0 | 53 | 0 | L | 20-24 |
| 10/23 | Browns | Р | 3 | 181 | 60.3 | 2 | 14 | 147 | 49.0 | 1 | 1 | 69 | 0 | W | 23-20 |
| 10/27 | at Buccaneers | Р | 4 | 210 | 52.5 | 3 | 33 | 177 | 44.3 | 0 | 2 | 57 | 0 | W | 27-22 |
| 11/07 | at Saints | Р | 4 | 193 | 48.3 | 1 | 8 | 185 | 46.3 | 0 | 2 | 67 | 0 | W | 27-13 |
| 11/20 | Panthers | Р | 7 | 251 | 35.9 | 2 | -3 | 234 | 33.4 | 1 | 4 | 52 | 0 | W | 13-3 |
| 11/27 | at Jaguars | Р | 1 | 53 | 53.0 | 0 | 0 | 33 | 33.0 | 1 | 0 | 53 | 0 | L | 27-28 |
| 12/04 | Broncos | Р | 6 | 303 | 50.5 | 3 | 19 | 284 | 47.3 | 0 | 5 | 63 | 0 | W | 10-9 |
| 12/11 | at Steelers | Р | 3 | 124 | 41.3 | 2 | 0 | 124 | 41.3 | 0 | 1 | 46 | 0 | W | 16-14 |
| 12/17 | at Browns | Р | 1 | 41 | 41.0 | 0 | 0 | 41 | 41.0 | 0 | 1 | 41 | 0 | L | 3-13 |
| 12/24 | Falcons | Р | 3 | 115 | 38.3 | 0 | 0 | 115 | 38.3 | 0 | 1 | 41 | 0 | W | 17-9 |
| 01/01 | Steelers | Р | 4 | 179 | 44.8 | 0 | 0 | 159 | 39.8 | 1 | 2 | 56 | 0 | L | 13-16 |
| 01/08 | at Bengals | Р | 3 | 137 | 45.7 | 2 | 12 | 125 | 41.7 | 0 | 1 | 54 | 0 | L | 16-27 |
| 2022 TOTALS | | 17 | 57 | 2,618 | 45.9 | 22 | 149 | 2,329 | 40.9 | 7 | 26 | 69 | 0 | 10-7 | |

JORDAN STOUT'S 2022 GXG POSTSEASON STATISTICS (RAVENS)

| DATE | OPPONENT | | NO. | YDS. | AVG. | OPP. RET. | YDS. | NET YDS. | AVG | ТВ | IN20 | LG | ВК | W/L | SCORE |
|---------|------------|---|-----|------|------|--------------|------|-------------|------|----|------|----|----|-----|-------|
| 01/15 | at Bengals | Р | 3 | 142 | 47.3 | 2 | 9 | 133 | 44.3 | 0 | 2 | 53 | 0 | L | 17-24 |
| 2022 TO | TALS | 1 | 3 | 142 | 47.3 | 2 | 9 | 133 | 44.3 | 0 | 2 | 53 | 0 | 0-1 | |

- Signed a Reserve/Future contract with Baltimore on 1/16/23
- Signed to the Ravens' practice squad on 12/20/22
- Waived by Cincinnati on 11/21/22
- Signed with the Bengals on 9/1/22
- Released by the Bengals on 8/30/22
- Re-signed with Cincinnati on 3/17/22
- Signed with the Bengals on 9/1/21
- Released by Cincinnati on 8/31/21
- Re-signed with the Bengals on 3/25/21
- Signed a one-year deal with Cincinnati on 3/24/20
- Placed on Injured Reserve (groin) on 9/16/18
- Activated from the Physically Unable to Perform (PUP) list on 8/7/17
- Placed on the Physically Unable to Perform (PUP) list on 7/27/17
- Originally selected by the Los Angeles Rams in the sixth round (206th overall) of the 2016 NFL Draft

— CAREER HIGHLIGHTS —

- Appeared in 12 regular season games (one start) in 2021, posting 5 receptions for 52 yards, while adding 3 ST tackles (2 solo) and 1 FF on coverage units for a Bengals team that boasted the NFL's seventh-best passing attack (259.0 ypg) and seventh-best scoring offense (27.1 ppg) en route to a Super Bowl appearance...Also saw action in all four games of the playoff run, posting a game-high 2 ST tackles and registering a 17-yard grab in Super Bowl LVI vs. LAR (2/13/22)
- Appeared in 14 games for the Bengals in 2020, totaling career highs in most major receiving categories, including receptions (13) and receiving yards (132), while recording his first-career TD grab
- Recorded a career-high 4 receptions for 31 yards and his first-career TD grab for an offense that produced 285 passing yards and went 5-for-5 on fourth-down conversions at Cle. (9/17/20)...His 4-yard TD reception capped a 4-play, 83-yard fourth-quarter drive, making it a one-score game with 5:59 remaining in regulation
- Posted 3 receptions for a team- and career-high 75 yards, including a career-long 50-yarder, in his first-career start vs. SF (12/31/17)...Became the first Rams player since at least 2000 (when data became available) to record a 50-yard reception in a first-career start...The 50-yard grab setup a K Sam Ficken 21-yard FG as time expired in the first half

 Saw action in 15 games as a rookie with the Rams in 2016, registering 3 catches for 37 yards, while adding 9 KORs for a career-high 180 yards, including a career-long 41-yarder, and 6 ST tackles and 1 FF on coverage units

— PERSONAL —

- WR Chad Ochocinco Johnson was his favorite player growing up...He admired Johnson's combination of personality, humor and excellence on the field after first being introduced to Johnson through Hard Knocks in 2009
- Majored in interdisciplinary studies at Southern Mississippi

2022: (BALTIMORE RAVENS / BENGALS – 10/2, 0/0)

 Appeared in 10 games (two starts) with Cincinnati prior to his release on 11/21, registering 2 catches for 38 yards...Signed with Baltimore's practice squad on 12/20, but did not see any game action with the Ravens

2021: (CINCINNATI BENGALS – 12/1, 4/0)

- Appeared in 12 regular season games (one start), posting 5 receptions and 52 receiving, while adding 3 ST tackles (2 solo) and 1 FF on coverage units for a Bengals team that boasted the NFL's seventh-best passing attack (259.0 ypg) and seventh-best scoring offense (27.1 ppg) en route to a Super Bowl appearance...Also saw action in all four games of the playoff run, posting a game-high 2 ST tackles and registering a 17-yard grab in Super Bowl LVI vs. LAR (2/13/22)
- Recorded a season-long 19-yard reception, setting up a 34-yard TD reception on the following play, in the 24-10 victory at Pit. (9/26)

2020: (CINCINNATI BENGALS – 14/0)

- Appeared in 14 games, totaling career highs in most major receiving categories, including receptions (13) and receiving yards (132), while recording his first-career TD grab
- Posted 2 receptions for a season-high 54 yards, including a team-long 29-yarder, on an offense that produced a seasonhigh 387 passing yards and 31 total first downs, while reaching the sticks on 6-of-9 (66.7%) third-down attempts vs. Cle. (10/25)...With a 29- and 25-yard grab, notched his first game with multiple 20-plus-yard receptions
- Recorded a career-high 4 receptions for 31 yards and his first-career TD grab for an offense that produced 285 passing yards and went 5-for-5 on fourth-down conversions at Cle. (9/17)...His 4-yard TD reception capped a 4-play, 83-yard fourth-quarter drive, making it a one-score game with 5:59 remaining in regulation

2019: (LOS ANGELES RAMS – 16/0)

 Appeared in all 16 games, posting 2 receptions for 14 yards, 2 solo ST tackles and a 3-yard PR

87 MIKE THOMAS

2018: (LOS ANGELES RAMS - 1/0, 0/0, INJURED RESERVE)

• Saw ST action in the season opener at Oak. (9/10) before his season was cut short by an injury (groin) that placed him on Injured Reserve (9/16)...The Rams reached Super Bowl LII, falling, 13-3, to NE (2/3/19)

2017: (LOS ANGELES RAMS – 8/1, 0/0)

- Appeared in eight games (one start), tallying 5 receptions for 93 yards, while adding a 15-yard KOR and 1 solo ST tackle...The Rams posted the NFL's No. 1 scoring offense (29.9 ppg) en route to an 11-5 record, NFC West title and the team's first playoff berth since 2004
- Posted 3 receptions for a team- and career-high 75 yards, including a career-long 50-yarder, in his first-career start vs. SF (12/31)...Became the first Rams player since at least 2000 (when data became available) to record a 50-yard reception in a first-career start...The 50-yard grab setup a K Sam Ficken 21-yard FG as time expired in the first half

2016: (LOS ANGELES RAMS – 15/0)

- Saw action in 15 games as a rookie, registering 3 catches for 37 yards, while adding 9 KORs for a career-high 180 yards, including a career-long 41-yarder, and 6 ST tackles and 1 FF on coverage units
- Posted a 15-yard catch and his first-career FF in the season finale vs. Ari. (1/1/17)
- Registered his first-career reception, gaining 16 yards on the play, while adding 6 KORs for a career-high 118 yards, including a career-long 41-yarder, vs. Atl. (12/11)

— COLLEGE —

- Spent two seasons (2014-15) at Southern Mississippi after beginning his career at the College of DuPage (2012), located outside of Chicago, and Kansas' Dodge City Community College (2013)
- Appeared in 13 games as a senior at Southern Miss in 2015, recording 71 catches for a school-record 1,391 yards (19.6 avg.) and 14 TDs, while adding 15 KORs for 311 yards (20.7 avg.), earning All-Conference USA honorable mention recognition...Also posted eight 100-yard receiving games and caught a TD in each of his final 10 games that season
- Saw action in 12 games as a junior at Southern Miss in 2014, posting 41 receptions for 592 yards (14.4 avg.) and 5 TDs, while adding 26 KORs for 625 yards (24.0 avg.) and 1 TD, en route to earning All-Conference USA honorable mention recognition
- Led Dodge City Community College with 42 receptions for 709 yards (16.9 avg.) and 3 TDs in 10 games played in 2013...Earned All-America honorable mention honors
- Began his collegiate career at the College of DuPage (2012), located outside of Chicago

— HIGH SCHOOL —

- Attended DuSable (Chicago, IL) HS, where he helped lead the Panthers to the state playoffs as a senior
- Was named first-team All-District as a junior and senior after scoring a combined 29 TDs
- Notched 6 TDs in a game against Carver (Chicago, IL) HS during his senior season



— THOMAS' COMMUNITY IMPACT —

Attended RB Joe Mixon's youth football camp (2022)

| | | | MIKE TH | IOMAS' NI | L REGULAR | R SEASON R | RUSHING/I | RECEIVINI | G STATIST | ICS | | | |
|--------|---------|----|---------|-----------|-----------|-----------------------|-------------|-----------|-----------|------|-------|----|----|
| | | | | | REC | EIVING | | | | RU | SHING | | |
| DATE | TEAM | GP | GS | NO. | YDS. | AVG. | LG | TD | NO. | YDS. | AVG. | LG | TD |
| 2016 | Rams | 15 | 0 | 3 | 37 | 12.3 | 16 | 0 | 0 | 0 | 0.0 | 0 | 0 |
| 2017 | Rams | 8 | 1 | 5 | 93 | 18.6 | 50 | 0 | 0 | 0 | 0.0 | 0 | 0 |
| 2018 | Rams | 1 | 0 | 0 | 0 | 0.0 | 0 | 0 | 0 | 0 | 0.0 | 0 | 0 |
| 2019 | Rams | 16 | 0 | 2 | 14 | 7.0 | 9 | 0 | 0 | 0 | 0.0 | 0 | 0 |
| 2020 | Bengals | 14 | 0 | 13 | 132 | 10.2 | 29 | 1 | 1 | 1 | 1.0 | 1 | 0 |
| 2021 | Bengals | 12 | 1 | 5 | 52 | 10.4 | 19 | 0 | 0 | 0 | 0.0 | 0 | 0 |
| 2022 | Bengals | 10 | 2 | 2 | 38 | 19.0 | 33 | 0 | 0 | 0 | 0.0 | 0 | 0 |
| | J | | ' | | Went fror | n Cincinnati t | o Baltimore |). ' | | | | | |
| 2022 | Ravens | 0 | 0 | 0 | 0 | 0.0 | 0 | 0 | 0 | 0 | 0.0 | 0 | 0 |
| 2022 | TOTAL | 10 | 2 | 2 | 38 | 19.0 | 33 | 0 | 0 | 0 | 0.0 | 0 | 0 |
| NFL TO | TALS | 76 | 4 | 30 | 366 | 12.2 | 50 | 1 | 1 | 1 | 1.0 | 1 | 0 |

| | | | MIKE | THOMAS' | NFL POSTS | EASON RUS | SHING/RE | CEIVING S | STATISTICS | i | | | |
|--------|---------|----|------|---------|-----------|-----------|----------|-----------|------------|------|-------|----|----|
| | | | | | REC | EIVING | | | | RU | SHING | | |
| DATE | TEAM | GP | GS | NO. | YDS. | AVG. | LG | TD | NO. | YDS. | AVG. | LG | TD |
| 2017 | Rams | 0 | 0 | 0 | 0 | 0.0 | 0 | 0 | 0 | 0 | 0.0 | 0 | 0 |
| 2018 | Rams | 0 | 0 | 0 | 0 | 0.0 | 0 | 0 | 0 | 0 | 0.0 | 0 | 0 |
| 2021 | Bengals | 4 | 0 | 1 | 17 | 17.0 | 17 | 0 | 0 | 0 | 0.0 | 0 | 0 |
| 2022 | Ravens | 0 | 0 | 0 | 0 | 0.0 | 0 | 0 | 0 | 0 | 0.0 | 0 | 0 |
| NFL TO | TALS | 4 | 0 | 1 | 17 | 17.0 | 17 | 0 | 0 | 0 | 0.0 | 0 | 0 |

87 MIKE THOMAS

| | | | MIKE TH | OMAS' NFL | REGULAR | SEASON F | RETURN ST | ATISTICS | | | | |
|--------|---------|------|---------|-----------|----------------------|----------------|-----------|----------|-----------|------|----|----|
| | | | KICKOFF | RETURNS | | | | | PUNT RETU | RNS | | |
| DATE | TEAM | RET. | YDS. | AVG. | LG | TD | NO. | FC | YDS. | AVG. | LG | TD |
| 2016 | Rams | 9 | 180 | 20.0 | 41 | 0 | 0 | 0 | 0 | 0.0 | 0 | 0 |
| 2017 | Rams | 1 | 15 | 15.0 | 0 | 0 | 0 | 0 | 0.0 | 0 | 0 | |
| 2018 | Rams | 0 | 0 | 0.0 | 0 | 0 | 0 | 0 | 0 | 0.0 | 0 | 0 |
| 2019 | Rams | 0 | 0 | 0.0 | 0 | 0 | 1 | 0 | 3 | 3.0 | 3 | 0 |
| 2020 | Bengals | 0 | 0 | 0.0 | 0 | 0 | 0 | 0 | 0 | 0.0 | 0 | 0 |
| 2021 | Bengals | 0 | 0 | 0.0 | 0 | 0 | 0 | 0 | 0 | 0.0 | 0 | 0 |
| 2022 | Bengals | 0 | 0 | 0.0 | 0 | 0 | 0 | 0 | 0 | 0.0 | 0 | 0 |
| | • | | | Went | from Cincin ı | nati to Baltir | nore. | | | | | |
| 2022 | Ravens | 0 | 0 | 0.0 | 0 | 0 | 0 | 0 | 0 | 0.0 | 0 | 0 |
| 2022 | TOTAL | | | 0.0 | | | | | | 0.0 | | 0 |
| NFL TO | TALS | 10 | 195 | 19.5 | 41 | 0 | 1 | 0 | 3 | 3.0 | 3 | 0 |

| | | | MIKE | THOMAS' N | FL POSTSI | EASON RE | TURN STAT | ISTICS | | | | |
|--------|---------|------|---------|-----------|-----------|----------|-----------|--------|-----------|------|----|----|
| | | | KICKOFF | RETURNS | | | | | PUNT RETU | RNS | | |
| DATE | TEAM | RET. | YDS. | AVG. | LG | TD | NO. | FC | YDS. | AVG. | LG | TD |
| 2017 | Rams | 0 | 0 | 0.0 | 0 | 0 | 0 | 0 | 0 | 0.0 | 0 | 0 |
| 2018 | Rams | 0 | 0 | 0.0 | 0 | 0 | 0 | 0 | 0 | 0.0 | 0 | 0 |
| 2021 | Bengals | 0 | 0 | 0.0 | 0 | 0 | 0 | 0 | 0 | 0.0 | 0 | 0 |
| 2022 | Ravens | 0 | 0 | 0.0 | 0 | 0 | 0 | 0 | 0 | 0.0 | 0 | 0 |
| NFL TO | TALS | 0 | 0 | 0.0 | 0 | 0 | 0 | 0 | 0 | 0.0 | 0 | 0 |

| | | | MIKE THO | MAS' NFL REGULAR SE | ASON SPECIAL TEAL | MS STATISTICS | | |
|--------|---------|----|----------|---------------------|---------------------|---------------|----|----|
| DATE | TEAM | GP | GS | TK | S | A | FF | FR |
| 2016 | Rams | 15 | 0 | 6 | 6 | 0 | 1 | 0 |
| 2017 | Rams | 8 | 1 | 1 | 1 | 0 | 0 | 0 |
| 2018 | Rams | 1 | 0 | 0 | 0 | 0 | 0 | 0 |
| 2019 | Rams | 16 | 0 | 2 | 2 | 0 | 0 | 0 |
| 2020 | Bengals | 14 | 0 | 1 | 1 | 0 | 0 | 0 |
| 2021 | Bengals | 12 | 1 | 3 | 2 | 1 | 1 | 0 |
| 2022 | Bengals | 10 | 2 | 0 | 0 | 0 | 0 | 0 |
| | | | ' | Went from Cinci | nnati to Baltimore. | | | |
| 2022 | Ravens | 0 | 0 | 0 | 0 | 0 | 0 | 0 |
| 2022 | TOTAL | 10 | 2 | 0 | 0 | 0 | 0 | 0 |
| NFL TO | TALS | 76 | 4 | 13 | 12 | 1 | 2 | 0 |

| | | | MIKE TH | OMAS' NFL POSTSEAS | ON SPECIAL TEAMS | S STATISTICS | | |
|--------|---------|----|---------|--------------------|------------------|--------------|----|----|
| DATE | TEAM | GP | GS | TK | S | A | FF | FR |
| 2017 | Rams | 0 | 0 | 0 | 0 | 0 | 0 | 0 |
| 2018 | Rams | 0 | 0 | 0 | 0 | 0 | 0 | 0 |
| 2021 | Bengals | 4 | 0 | 3 | 2 | 1 | 0 | 0 |
| 2022 | Ravens | 0 | 0 | 0 | 0 | 0 | 0 | 0 |
| NFL TO | TALS | 4 | 0 | 3 | 2 | 1 | 0 | 0 |

MIKE THOMAS' SINGLE-GAME HIGHS: RUSHING/RECEIVING

Rush Attempts
Rushing Yards
Longest Runs
Receptions
Receiving Yards
Receiving Average
Longest Receptions
Receiving TDs
All-Purpose Yards
Kickoff Returns

MIKE THOMAS' SI

1 at Baltimore Ravens, Oct 11, 2020

1 at Baltimore Ravens, Oct 11, 2020

1 at Baltimore Ravens, Oct 11, 2020

4 at Cleveland Browns, Sep 17, 2020

75 vs. San Francisco 49ers, Dec 31, 2017

25.0 vs. San Francisco 49ers, Dec 31, 2017

50 vs. San Francisco 49ers, Dec 31, 2017

1 at Cleveland Browns, Sep 17, 2020

134 vs. Atlanta Falcons, Dec 11, 2016

6 vs. Atlanta Falcons, Dec 11, 2016

Kickoff Return Yards
Longest Kickoff Return
Punt Return Yards
Longest Punt Return
Punt Returns
Kickoff Return Average
Special Teams Tackles
Most TDs

118 vs. Atlanta Falcons, Dec 11, 2016 41 vs. Atlanta Falcons, Dec 11, 2016 3 at Atlanta Falcons, Oct 20, 2019 3 at Atlanta Falcons, Oct 20, 2019 1 at Atlanta Falcons, Oct 20, 2019 20.7 vs. Buffalo Bills, Oct 09, 2016 3 at New England Patriots, Dec 04, 2016 1 at Cleveland Browns, Sep 17, 2020 1 at Miami Dolphins, Dec 06, 2020

MIKE THOMAS' SINGLE-GAME HIGHS - POSTSEASON: RECEIVING

Receptions Receiving Yards Longest Receptions 1 vs. Los Angeles Rams, Feb 13, 2022 17 vs. Los Angeles Rams, Feb 13, 2022 17 vs. Los Angeles Rams, Feb 13, 2022

All-Purpose Yards Special Teams Tackles

Miscellaneous Tackles

17 vs. Los Angeles Rams, Feb 13, 2022 2 vs. Los Angeles Rams, Feb 13, 2022

87 MIKE THOMAS

MIKE THOMAS' 2022 GXG REGULAR-SEASON STATISTICS (BENGALS/RAVENS)

RECEIVING **RUSHING** OPPONENT DATE P/S AVG. TD AVG. TD W/L SCORE NO. NO. 5.0 09/11 Steelers 5 0 0 0.0 0 0 20-23+ Р 0 0.0 0.0 17-20 09/18 0 0 0 0 0 at Cowboys 0 0 L 09/25 Ρ 0 0 0.0 0 0 0 0 0.0 0 0 W 27-12 at Jets 09/29 Dolphins Ρ 0 0 0.0 0 0 0 0 0.0 0 0 W 27-15 Р 0 0 at Ravens 33.0 33 0 0 0.0 0 10/09 1 33 L 17-19 10/16 at Saints S 0 0 0.0 0 0 0 0 0.0 0 0 W 30-26 10/23 **Falcons** Ρ 0 0 0.0 0 0 0 0 0.0 0 0 W 35-17 at Browns S 0 0 0.0 0 0 0.0 0 0 13-32 10/31 0 0 L 11/06 **Panthers** Ρ 0 0.0 0 0.0 0 0 W 42-21 Р W 0 0 0.0 0 0 0.0 0 0 11/20 at Steelers 0 37-30 Went from Bengals to Ravens. 27-28 11/27 at Jaguars NOT ON ROSTER Τ 12/04 Broncos NOT ON ROSTER W 10-9 W 12/11 at Steelers NOT ON ROSTER 16-14 NOT ON ROSTER 12/17 at Browns L 3-13 12/24 **Falcons** PRACTICE SQUAD W 17-9 PRACTICE SQUAD 13-16 01/01 Steelers L PRACTICE SQUAD 16-27 01/08 at Bengals **2022 TOTALS** 10-2 2 38 19.0 33 0 0 0.0 0 0 9-8 + - Overtime

MIKE THOMAS' 2022 GXG POSTSEASON STATISTICS (RAVENS)

| | | | | KEU | EIVING | | | | KU: | SHING | | | | |
|---------|------------|-----|-----|----------------|--------|----|----|-----|------|-------|----|----|-----|-------|
| DATE | OPPONENT | P/S | NO. | YDS. | AVG. | LG | TD | NO. | YDS. | AVG. | LG | TD | W/L | SCORE |
| 01/15 | at Bengals | | | PRACTICE SQUAD | | | | | | | | | L | 17-24 |
| 2022 TO | Z I A T | 0-0 | 0 | 0 | 0.0 | 0 | 0 | 0 | 0 | 0.0 | 0 | 0 | 0-1 | |



— KEY TRANSACTIONS —

- Signed with the Ravens on 6/6/23
- Signed from the Seahawks' practice squad to the active roster on 12/20/22
- Activated from the practice squad (standard elevation) on 11/27/22 (vs. LV), 12/4/22 (at LAR) & 12/11/22 (vs. Car.)
- Signed to the Seahawks' practice squad on 11/1/22
- Released by Arizona on 10/25/22
- Signed to the Cardinals' practice squad on 10/12/22
- Released by New England on 10/4/22
- Signed to the Patriots' practice squad on 9/6/22
- Released by the Jaguars on 8/29/22
- Re-signed with Jacksonville on 3/21/22
- Signed from the Jaguars' practice squad to the active roster on 11/5/21
- Activated from the practice squad (standard elevation) on 9/19/21 (vs. Den.) & 10/17/21 (vs. Mia.)
- Signed to the Jaguars' practice squad on 8/31/21
- Released by Jacksonville on 8/30/21
- Signed with the Jaguars on 6/17/21
- Signed from the Falcons' practice squad to the active roster on 12/1/20
- Signed to Atlanta's practice squad on 9/15/20
- Released by the Falcons on 9/4/20
- Signed with Atlanta on 3/21/20
- Signed with the Vikings on 9/23/19
- Released by Minnesota on 8/30/19
- Selected by the Minnesota Vikings in the first round (23rd overall) of the 2016 NFL Draft

— CAREER HIGHLIGHTS —

- Saw action in 12 games (seven starts) with the Jaguars in 2021, tallying 33 receptions for 434 yards and 1 TD...Posted at least 4 receptions and 50 receiving yards in six consecutive games from Weeks 12-17, leading the team in receptions (28) and receiving yards (381) during that span
- Tied a career high in receptions (6), while posting a game and career high in receiving yards (87) at NE (1/2/22)...Tallied at least 4 receptions and 50 receiving yards for the sixth-consecutive outing, marking the longest such streak of his career
- Notched a career-long 58-yard TD grab in the fourth quarter at Sea. (12/2/19)...It marked Minnesota's third-longest score of the season, trailing only RB Dalvin Cook's 75-yard rushing TD in Week 2 and WR Stephon Diggs' 62-yard receiving TD in Week 6

— PERSONAL —

- Has three brothers and two sisters
- He and his wife, Victoria, married in 2019 and have one son, Malik...Also has a daughter, Madison, who attended the NFL Draft in his hometown of Chicago and joined him on stage after he was selected...Madison became an internet sensation after then-NFL Network analyst Deion Sanders interviewed her about her dad's NFL future
- · Enjoys fishing and cooking
- Would like to start his own business
- Younger brother Juawan played football for Liberty (2020-22) and Independence (KS) Community College (2018-19)

2022: (SEAHAWKS / CARDINALS / PATRIOTS – 6/0, 1/0)

 Appeared in six regular season games – posting 6 receptions for 42 yards – and one postseason contest with Seattle after spending the offseason with the Jaguars and the regular season on the Patriots', Cardinals' and Seahawks' practice squads

2021: (JACKSONVILLE JAGUARS – 12/7)

- Saw action in 12 games (seven starts), tallying 33 receptions for 434 yards and 1 TD on an offense that featured No. 1 overall pick and rookie ΩB Trevor Lawrence...Posted at least 4 receptions and 50 receiving yards for six consecutive games from Weeks 12-17, leading the team in receptions (28) and receiving yards (381) during that span
- Registered 3 receptions for 24 yards and 1 TD his first score of the year – in the season-finale victory vs. Ind. (1/9/22)...The 2-yard TD reception capped a 12play, 75-yard opening-possession drive
- Tied a career high in receptions (6), while posting a game and career high in receiving yards (87) at NE (1/2/22)...Tallied at least 4 receptions and 50 receiving yards for the sixth-consecutive outing, marking the longest such streak of his career
- Posted 4 receptions for 54 yards on an offense that registered 252 passing yards and a season-high 27 first downs at NYJ (12/26)
- Set a career high in receptions (6) and receiving first downs (4), while totaling 57 yards vs. Hou. (12/19)
- Registered 4 receptions for 68 yards, including a season-long 41-yard grab, at Ten. (12/12)
- Tallied a team-high 4 receptions and 62 receiving yards, including a 28-yard grab on a 13-play, 73-yard TD drive, at LAR (12/5)
- Posted 4 receptions for a team-high 53 yards vs. Atl. (11/28)

289

5 LAQUON TREADWELL

2020: (ATLANTA FALCONS – 5/0)

- Posted 6 receptions for 49 yards and 2 TDs in five games played for a Falcons offense that boasted the NFL's No. 5 passing attack (272.7 ypg) and recorded the league's secondmost first downs through the air (243)...It marked his firstcareer multi-TD season
- Registered 2 receptions for 11 yards and 1 TD that capped an 8-play, 75-yard drive to give Atlanta a late fourth-quarter lead – at KC (12/27)
- Tallied a 9-yard TD reception to cap an 8-play, 75-yard second-quarter drive that put Atlanta ahead at LAC (12/13)

2019: (MINNESOTA VIKINGS – 13/1, 1/0)

- Saw action in 13 regular season games (one start) and one postseason contest, totaling 9 receptions for 184 receiving yards (20.4 avg.) and 1 TD on a Vikings passing attack that posted the fourth-highest completion percentage (68.5%), averaged the sixth-most yards per attempt (8.0) and completed the sixth-most passes (tied with Cle. & Det.) of 25-plus yards (36)...Of his 9 receptions, 7 went for at least 10 yards, 3 gained at least 25 yards and 1 eclipsed 50 yards
- Saw action in the Divisional Playoff at SF (1/11/20) after being listed as a gameday inactive in the Wild Card matchup at NO (11/5/20)
- Tallied 2 receptions for 42 yards, including a 36-yard thirddown catch, in the win vs. Det. (12/8)
- Notched a career-long 58-yard TD grab in the fourth quarter at Sea. (12/2)...It marked Minnesota's third-longest TD of the season, trailing only RB Dalvin Cook's 75-yard rushing TD in Week 2 and WR Stephon Diggs' 62-yard receiving TD in Week 6
- Registered 3 receptions for a team-high 58 yards, including a 26-yard catch on a 12-play, 75-yard TD drive, at KC (11/3)

2018: (MINNESOTA VIKINGS - 15/7)

- Appeared in 15 games (seven starts), totaling a career-high 35 receptions for 302 yards and 1 TD on a Vikings offense attack that finished with the league's third-best completion percentage (70.1%), fourth-most completions (425) and eighth-most passing first downs (218)
- Logged 2 receptions for a team-high 37 yards, including a season-long 22-yard grab, in the win vs. Det. (11/4)
- Posted 4 receptions for 38 yards in the win vs. Ari. (10/14)
- Recorded 4 receptions for 47 yards, including a 19-yard grab on Minnesota's 13-play, 75-yard TD drive on the opening possession, at LAR (9/27)...Contributed to an offense that posted 392 passing yards, logged 25 first downs including a season-high 22 through the air and converted 8-of-16 (50%) third-down attempts and both fourth-down tries
- Registered 2 catches for 23 yards and 1 TD a 14-yard grab for his first-career TD – in the tie at GB (9/16)...Minnesota's 412 passing yards and 4 passing TDs each marked a season high

2017: (MINNESOTA VIKINGS - 16/7, 2/0)

- Saw action in all 16 regular season games (seven starts) and both postseason contests, posting 20 receptions for 200 yards on a Vikings team that ranked seventh in scoring (23.3 ppg), sixth in first downs per game (20.9) and third in third-down conversion percentage (43.5%)...Minnesota recorded their best record since 1998 (13-3), finished as NFC North champs and clinched a first-round bye for the first time since 2009
- Tallied 3 receptions for a season-high 51 yards, including a season-long 25-yard grab, in the win vs. GB (10/15)

2016: (MINNESOTA VIKINGS - 9/1)

 Appeared in nine games (one start) as a rookie, logging a 15yard catch vs. Det. (11/6) and seeing action on special teams

— COLLEGE —

- Appeared in 35 games (31 starts) during his three-year (2013-15) Mississippi career, totaling a then-school-record 202 receptions for 2,393 yards and 21 TDs...Posted ninecareer games with 100-plus receiving yards, while catching multiple passes in all 35 games in which he saw action
- Finished as one of three finalists for the Biletnikoff Award (nation's most outstanding receiver) and received All-American and All-SEC honors from multiple outlets in 2015, finishing with the Southeastern Conference's most receiving yards (1,153) and TD grabs (11) which also established single-season school records while ranking No. 2 in the conference with 82 receptions...Also set a then-single-season school record with six 100-yard receiving games and six-straight games with a TD catch, while becoming the first Rebel to ever post five-straight 100-yard receiving games and the second Rebel to eclipse 1,000 receiving yards in a season...Contributed on an Ole Miss team that finished eighth in the nation in scoring (40.8 ppg) and tenth in the nation in passing (334.7 ypg) en route to a Sugar Bowl victory and a No. 10 final AP poll rank
- Played in nine games (eight starts) in 2014, tallying 48 receptions for 632 yards and 5 TDs before his season was cut short due to a broken fibula and dislocated ankle suffered vs. Auburn
- Appeared in 13 games (12 starts) as a true freshman in 2013, establishing then-Ole Miss freshman records for catches (72), receiving yards (608) and receiving TDs (5), while becoming the first Rebel in program history to earn SEC Freshman of the Year honors
- Majored in general studies at Ole Miss

— HIGH SCHOOL —

 Prepped at Crete-Monee (Crete, IL) HS, where he finished his three-year (2010-12) football career as the second-leading receiver in Illinois prep history with 3,563 yards

5 LAQUON TREADWELL

- Selected as the Chicago Tribune Player of the Year, Chicago Sun-Times Male Athlete of the Year and NWI Times Offensive Player of the Year, while earning first-team All-State honors and being named an Under Armour All-American after leading Crete-Monee to a 14–0 record and the Class 6A state title as a senior in 2012...Logged 81 receptions for 1,424 yards and 16 TDs, while rushing for 257 yards and 7 TDs...Also compiled 56 tackles and 6 INTs, while converting 45 PATs as the team's kicker
- As a junior in 2011, was named the NWI Times Offensive Player of the Year, Southland Conference Offensive Player of the Year and a first-team All-State selection after recording 75 receptions for 1,391 yards and 18 TDs, while adding 45 tackles, 10 TFL and 8 sacks on defense
- Caught 58 passes for 811 yards and 7 TDs as a sophomore in 2010
- Three-time All-Area selection
- Averaged 13.0 points and 8.6 rebounds per game as a standout basketball guard and forward for the Warriors

— TREADWELL'S COMMUNITY IMPACT —

- Attended the NFLPA's Community Day (2023)...Players from across the NFL connected with students at Paul Laurence
 Dunbar Elementary School for a field day filled with fun football activities, games, food, music and prizes...The NFLPA
 also donated \$5,000 towards the school's resources and supplies. And on behalf of NFLPA charitable partner The Conscious Kid, a
 variety of diversity-based books were given out to aid student literacy.
- Has hosted various youth football camps in Illinois and Mississippi
- Took Seattle youth on a Target shopping spree for the holidays (2022)
- Volunteered with the Boys & Girls Club of Twin Cities during Christmas (2019)
- Answered questions and delivered an inspiring message about the importance of school, staying dedicated and working hard after running some stretches in the gym and hosting a pizza party for the kids in the Homework Club at Interfaith Outreach's (MN) Neighborhood Program...Also presented a check for a generous contribution to the Homework Club (2017)
- Hosted his first football camp before the 2016 NFL Draft in Oxford, MS, with the proceeds providing scholarships to low-income and underprivileged youth (2016)
- Stayed up until 2 a.m. following the Rebels' Sugar Bowl victory his last collegiate game to sign autographs for every child and fan at the team hotel (2016)
- Made a personal donation to fund 9,000 meals through the Feed My Starving Children organization (2015)
- Spoke at three Chicago-area schools Crete-Monee, Balmoral Elementary and Cottage Grove Upper Grade Center prior to the NFL Draft to encourage and thank the students (2015)

| | | LA | JUON TRE | EADWELL' | S NFL REGL | ILAR SEASI | ON RUSHIN | IG/RECEI | ING STAT | ISTICS | | | |
|--------|-----------|----|----------|----------|------------|----------------------|--------------------|----------|----------|--------|-------|----|----|
| | | | | | REC | EIVING | | | | RUS | SHING | | |
| DATE | TEAM | GP | GS | NO. | YDS. | AVG. | LG | TD | NO. | YDS. | AVG. | LG | TD |
| 2016 | Vikings | 9 | 1 | 1 | 15 | 15.0 | 15 | 0 | 0 | 0 | 0.0 | 0 | 0 |
| 2017 | Vikings | 16 | 7 | 20 | 200 | 10.0 | 25 | 0 | 0 | 0 | 0.0 | 0 | 0 |
| 2018 | Vikings | 15 | 7 | 35 | 302 | 8.6 | 22 | 1 | 0 | 0 | 0.0 | 0 | 0 |
| 2019 | Vikings | 13 | 1 | 9 | 184 | 20.4 | 58t | 1 | 0 | 0 | 0.0 | 0 | 0 |
| 2020 | Falcons | 5 | 0 | 6 | 49 | 8.2 | 14 | 2 | 0 | 0 | 0.0 | 0 | 0 |
| 2021 | Jaguars | 12 | 7 | 33 | 434 | 13.2 | 41 | 1 | 0 | 0 | 0.0 | 0 | 0 |
| 2022 | Patriots | 0 | 0 | 0 | 0 | 0.0 | 0 | 0 | 0 | 0 | 0.0 | 0 | 0 |
| | | | | | Went from | New England | d to Arizona. | | | | | | |
| 2022 | Cardinals | 0 | 0 | 0 | 0 | 0.0 | 0 | 0 | 0 | 0 | 0.0 | 0 | 0 |
| | | | | | Went fr | om Arizona to | o Seattle . | | | | | | |
| 2022 | Seahawks | 6 | 0 | 6 | 42 | 7.0 | 17 | 0 | 0 | 0 | 0.0 | 0 | 0 |
| 2022 | TOTAL | | | | 42 | 7.0 | 17 | | | | 0.0 | | 0 |
| NFL TO | TALS | 76 | 23 | 110 | 1,226 | 11.1 | 58T | 5 | 0 | 0 | 0.0 | 0 | 0 |

| | | L | .AQUON 1 | READWEL | L'S NFL PO | ISTSEASON | RUSHING | J/RECEIVI | NG STATIS | TICS | | | |
|--------|----------|----|----------|---------|------------|-----------|---------|-----------|-----------|------|-------|---|---|
| | | | | | REC | EIVING | | | | RU: | SHING | | |
| DATE | TEAM | GP | GS | TD | NO. | YDS. | AVG. | LG | TD | | | | |
| 2017 | Vikings | 2 | 0 | 0 | 0 | 0.0 | 0 | 0 | 0 | 0 | 0.0 | 0 | 0 |
| 2019 | Vikings | 1 | 0 | 0 | 0 | 0.0 | 0 | 0 | 0 | 0 | 0.0 | 0 | 0 |
| 2022 | Seahawks | 1 | 0 | 0 | 0 | 0.0 | 0 | 0 | 0 | 0 | 0.0 | 0 | 0 |
| NFL TO | TALS | 4 | 0 | 0 | 0 | 0.0 | 0 | 0 | 0 | 0 | 0.0 | 0 | 0 |

5 LAQUON TREADWELL

LAQUON TREADWELL'S SINGLE-GAME HIGHS: RUSHING/RECEIVING

Receptions

6 at New England Patriots, Jan 02, 2022

...1 more at 6.

Receiving Yards Receiving Average Longest Receptions Receiving TDs

87 at New England Patriots, Jan 02, 2022 19.3 at Kansas City Chiefs, Nov 03, 2019 58t at Seattle Seahawks, Dec 02, 2019 1 vs. Indianapolis Colts, Jan 09, 2022

...4 more at 1.

All-Purpose Yards Kickoff Returns

Special Teams Tackles

Most TDs

Miscellaneous Tackles

87 at New England Patriots, Jan 02, 2022 1 vs. New York Giants, Oct 03, 2016 1 vs. San Francisco 49ers, Nov 21, 2021

...1 more at 1.

1 vs. Indianapolis Colts, Jan 09, 2022

...4 more at 1.

1 vs. New Orleans Saints, Oct 28, 2018

...2 more at 1.

LAQUON TREADWELL'S 2022 GXG REGULAR-SEASON STATISTICS (PATRIOTS/CARDINALS/SEAHAWKS)

| | | | | REC | EIVING | | | | RUS | SHING | | | | |
|-------------|---------------|-----|-----|---------------------------------------|--------|-----------|--------------|-------------|------------|-------|----|----|------|--------|
| DATE | OPPONENT | P/S | NO. | YDS. | AVG. | LG | TD | NO. | YDS. | AVG. | LG | TD | W/L | SCORE |
| 09/11 | at Dolphins | | | | | PF | RACTICE SO | QUAD | | | | | L | 7-20 |
| 09/18 | at Steelers | | | | | PF | RACTICE SO | QUAD | | | | | W | 17-14 |
| 09/25 | Ravens | | | | | PF | RACTICE SO | QUAD | | | | | L | 26-37 |
| 10/02 | at Packers | | | | | PF | RACTICE SO | QUAD | | | | | L | 24-27+ |
| 10/09 | Lions | | | | | N | OT ON ROS | STER | | | | | W | 29-0 |
| | | | | | | Went fron | n Patriots t | o Cardinals | S . | | | | | |
| 10/16 | at Seahawks | | | | | PF | RACTICE SO | QUAD | | | | | L | 9-19 |
| 10/20 | Saints | | | | | PF | RACTICE SO | QUAD | | | | | W | 42-34 |
| 10/30 | at Vikings | | | | | N | OT ON ROS | STER | | | | | L | 26-34 |
| | | | | Went from Cardinals to Seahawks. | | | | | | | | | | |
| 11/06 | at Cardinals | | | PRACTICE SQUAD | | | | | | | | | | 31-21 |
| 11/13 | at Buccaneers | | | | | PF | RACTICE SO | QUAD | | | | | L | 16-21 |
| 11/27 | Raiders | Р | 0 | 0 | 0.0 | 0 | 0 | 0 | 0 | 0.0 | 0 | 0 | L | 34-40+ |
| 12/04 | at Rams | Р | 1 | 1 | 1.0 | 1 | 0 | 0 | 0 | 0.0 | 0 | 0 | W | 27-23 |
| 12/11 | Panthers | Р | 0 | 0 | 0.0 | 0 | 0 | 0 | 0 | 0.0 | 0 | 0 | L | 24-30 |
| 12/15 | 49ers | | | | | PF | RACTICE SO | QUAD | | | | | L | 13-21 |
| 12/24 | at Chiefs | Р | 3 | · · · · · · · · · · · · · · · · · · · | | | | | | | | | | 10-24 |
| 01/01 | Jets | Р | 2 | | | | | | | | | | | 23-6 |
| 01/08 | Rams | Р | 0 | 0 | 0.0 | 0 | 0 | 0 | 0 | 0.0 | 0 | 0 | W | 19-16+ |
| 2022 TO | TALS | 6-0 | 6 | 42 | 7.0 | 17 | 0 | 0 | 0 | 0.0 | 0 | 0 | 7-10 | |
| + - Overtir | ne | , | | | | | , | | | | | | | ' |

LAQUON TREADWELL'S 2022 GXG POSTSEASON STATISTICS (SEAHAWKS)

| | | | | KEU | EIVING | | | | KU. | SHING | | | | |
|---------|----------|-----|-----|------|--------|----|----|-----|------|-------|----|----|-----|-------|
| DATE | OPPONENT | P/S | NO. | YDS. | AVG. | LG | TD | NO. | YDS. | AVG. | LG | TD | W/L | SCORE |
| 01/14 | at 49ers | Р | 0 | 0 | 0.0 | 0 | 0 | 0 | 0 | 0.0 | 0 | 0 | L | 23-41 |
| 2022 TO | TALS | 1-0 | 0 | 0 | 0.0 | 0 | 0 | 0 | 0 | 0.0 | 0 | 0 | 0-1 | |



— KEY TRANSACTIONS —

- Signed a four-year contract extension (through 2027 season) with the Ravens on 8/8/22
- Signed a four-year contract extension (through 2023 season) with the Ravens on 4/24/19
- Re-signed (four-year deal) with Baltimore on 7/15/16
- Signed with the Ravens as a rookie free agent on 5/29/12

- HONORS -

- Associated Press first-team All-Pro (2013, 2016, 2018-19, 2021)
- Six-time Pro Bowler (2013, 2016, 2019-22)
- Associated Press second-team All-Pro (2017, 2020 & 2022)
- Bridgestone NFL Moment of the Year (66-yard FG at Det.)
- PFWA All-NFL (2013, 2016, 2018-21)
- PFWA AII-AFC (2013, 2016-21)
- Pro Bowl first alternate (2017-18)
- Seven-time AFC Special Teams Player of the Month (October, 2019; November, 2018; September, 2018; November, 2017; September, 2016; November, 2014; November, 2013)
- 12-time AFC Special Teams Player of the Week (Week 3, 2021; Week 6, 2019; Week 5, 2019; Week 16, 2018; Week 3, 2018; Week 12, 2016; Week 8, 2015; Week 4, 2015; Week 3, 2014; Week 15, 2013; Week 12, 2013; Week 10, 2013)
- GMC "Never Say Never" Moment winner (Week 15, 2013)
- USA Today All-Joe Team (2012)

— CAREER HIGHLIGHTS —

- Is the most accurate kicker in NFL history (90.5%), connecting on 363-of-401 FG attempts
- Since 2012, ranks No. 1 in FGs (363) and points (1,502)
- His 363 FGM, 1,502 points scored and 413 XPs made are the most in Ravens franchise history, surpassing K Matt Stover in each category in 2022
- Owns the most points (74) in Ravens postseason history
- Owns 19-career game-winning FGs (18 regular season and 1 playoff), connecting on 11 of those in road games
- Is 26-of-28 (92.9%) in the final two minutes of regulation, 17-of-18 on tries in the final minute of regulation and a perfect 5-of-5 on OT attempts throughout his career
- His 94.7 career FG% in the second half/OT (178-of-188) also ranks as the NFL's best such mark of all time
- Is the first kicker in NFL history to produce eight seasons with 30-plus FGM (2012-13, 2015-18, 2021-22)
- Is the first kicker in NFL history to register at least 130 points in seven straight seasons (2016-22)

- Owns eight career games with multiple 50-plus-yard FGs, tying him (with Brian McManus) for the second most in NFL history (Matt Prater – 10)
- Since PATs were moved to the 15-yard line in 2015, Tucker is 303-of-308 (98.4%), owning the NFL's top success rate (min. 100 attempts)
- Is the only kicker in NFL history with two go-ahead 60-plusyard FGMs in the final minute of regulation (66 yards – 9/26/21 at Det.; 61 yards – 12/16/13 at Det.)
- In 2022, connected on 37-of-43 FGs (86.0%) for a career-high and Ravens single-season record 142 points, a figure that also ranked No. 2 in the NFL, en route to his sixth-career Pro Bowl honor and a second-team All-Pro selection...His 37 FGM ranked No. 1 in the NFL...Surpassed K Matt Stover for the No. 1 spot in every major kicking category on Baltimore's all-time charts, including FGM, points scored and PATs...Recorded his seventh-straight season with at least 130 points and eighth overall with at least 30 FGM, each marking an NFL record...Helped Baltimore's special teams rank No. 3 in Football Outsiders' DVOA rating
- Connected on 65 consecutive fourth quarter/OT FGAs without a miss from 9/11/16-11/20/22 and 82 consecutive second half/OT FGAs without a miss from 11/19/17-11/27/22, with both figures marking the longest such streaks in NFL history...A potential game-winning, career-long 67-yard FGA at Jax. (11/27/22) snapped his record-long streaks
- Reached several career milestones in 2021: Registered at least 130 points for an NFL-record sixth-straight season; produced 30 FGM for an NFL-record seventh season overall; surpassed K Stephen Gostkowski (1,330) for the most points scored through a player's first 10 seasons in NFL history, finishing 1,360 in his 10th year
- In 2021, en route to earning his fifth career Pro Bowl honor (and third straight), connected on 35-of-37 FGs and all 32 PAT tries, producing the NFL's highest marks in FG% (95.6%) and PAT% (100%)...Finished a perfect 6-of-6 on 50-plus-yard FGAs and 18-of-18 on second half FGs, including 10-of-10 in the fourth quarter/OT...Connected on two game-winners the 17th and 18th of his career including the NFL-record 66-yarder at Det. (9/26/21)...Helped Baltimore's special teams unit rank No. 1 in Football Outsiders' DVOA rating
- Became the fastest kicker to 300 FGM, reaching that mark in his 148th-career game (at Den. 10/3/21)
- En route to AFC ST Player of the Week honors, connected on 4-of-5 FGAs, including a 50-yarder and the game-winning, NFL-record 66-yarder, in the 19-17 victory at Det. (9/26/21)...Made kicks from 39, 50, 32 and 66 yards, after missing a 49-yard try (WR)...Notched his 17th-career gamewinning FG (including playoffs) and improved to 16-of-16 on tries in the final minute of regulation during his career

- Connected on a game-winning and NFL record-long 66-yard FG at Det. (9/26/21)
- In 2020, connected on 26-of-29 (89.7) FGAs and 52-of-53 (98.1) PATs, en route to his fourth-overall and second-consecutive Pro Bowl nod...Finished with at least 130 points for his fifth-consecutive season, tying the NFL record of consecutive seasons with 130-plus points (Stephen Gostkowski, 2011-15 & David Akers, 2008-12)
- In Week 6 of 2019, became the fastest kicker in NFL history (118 games) to score 1,000 career points (10/13/19 vs. Cin.)
- In 2019, connected on 28-of-29 FGAs (96.6%) and a franchise-record 57-of-59 PATs, marking his fourthconsecutive year scoring exactly 141 points (a Ravens singleseason scoring record)...Helped the Ravens produce the NFL's No. 1 scoring offense (33.2 ppg) and set a team record for points (531)
- In 2018, became the fastest pure kicker in league history to reach the 900-point (107 games) and 800-point milestone (95 games)...Only Gino Cappelletti (a WR/kicker combo from 1960-70) did it faster (106 & 93 games, respectively)
- In 2016, earned his second Pro Bowl invitation and was a unanimous first-team All-Pro selection after producing perhaps the greatest season ever by an NFL kicker...Scored a single-season franchise-record 141 points, connecting on 38of-39 FGs (lone miss was a block) and 27-of-27 PATs
- In 2016, Tucker's 38 FGs ranked first in the NFL, while he
 was 10-for-10 from 50-plus yards, tying (Blair Walsh, 2012
 and Brandon McManus, 2020) for the most such kicks in NFL
 single-season history...An NFL single-season record 24 of
 Tucker's 38 FGs made came from 40 yards or beyond (he was
 24-of-24 on such boots)
- Fastest kicker in NFL history to make 100 FGs (50 games) and to reach the 500-point milestone (60 games), overtaking Hall of Famer Jan Stenerud (61 games)
- Became just the ninth kicker in league history to make 3 FGs of 50-plus yards in a single game, connecting on kicks of 52, 57 & 54 yards, vs. Cin. (11/27/16)
- Kicked a game-winning FG as part of a franchise-record 6
 FGs (29, 24, 32, 49, 53 and 61) in the victory at Det.
 (12/16/13), becoming the only kicker in NFL history to kick
 FGs from the 20-, 30-, 40-, 50- and 60-yard ranges in a single
 game
- His 12-career AFC Special Teams Player of the Week awards are the most in franchise history...His seven AFC Special Teams Player of the Month selections are the most ever by a ST player and are three more than Ravens legends S Ed Reed & K Matt Stover for the most in franchise history

- PERSONAL -

- He and wife, Amanda, have a son, Easton (8)
- Can sing opera in seven different languages: English, Spanish, French, German, Italian, Latin and Russian
- Appeared on the 2018 CBS show "Most Valuable Performer," winning the competition by singing "Ave Maria"

- Likes to do impressions of celebrities such as George W. Bush, Matthew McConaughey, Christopher Walken and former teammate Ray Lewis
- Pre-game ritual is to lay out his entire uniform (helmet to cleats) on the floor in front of his locker, just as childhood football hero Deion Sanders did

2022: (BALTIMORE RAVENS – 17/0, 1/0)

- Connected on 37-of-43 FGs (86.0%) for a career-high and Ravens single-season record 142 points, a figure that also ranked No. 2 in the NFL, en route to his sixth-career Pro Bowl honor and a second-team All-Pro selection...His 37 FGM ranked No. 1 in the NFL...Surpassed K Matt Stover for the No. 1 spot in every major kicking category on Baltimore's alltime charts, including FGM, points scored and PATs...Recorded his seventh-straight season with at least 130 points and eighth overall with at least 30 FGM, each marking an NFL record...Helped Baltimore's special teams rank No. 3 in Football Outsiders' DVOA rating
- Connected on a 22-yard FG to put Baltimore ahead, 10-9, just before halftime, in the Wild Card Playoff at Cin. (1/15/23)...With 5 points scored (1 FG & 2 PATs), surpassed K Matt Stover (70) for the most points scored (74) in Ravens postseason history
- With FGM from 26, 27 & 51 yards and 1 PAT at Cin. (1/8/23), set a new single-season high in points scored (142), surpassing his previous career-best 141-point seasons (2016-19)... Also achieved 1,500 career points, becoming the second-fastest player (178 games) in NFL history to reach that mark (Stephen Gostkowski 173 games)
- Connected on FGs from 30 yards and 51 yards vs. Pit. (1/1/23)...Achieved his seventh-straight season and ninth overall (2012-13, 2016-22) with at least 130 points scored...His seven straight seasons reaching that mark are an NFL record, while his nine overall seasons with at least 130 points are tied with K Stephen Gostkowski for the most in NFL history
- Connected on 3 FGs within 30 yards (2 from 21 yards & a 27-yarder) in the 17-9 victory vs. Atl. (12/24)...Recorded his eighth season with at least 30 FGM, marking the most in NFL history
- Connected on a 53-yard FG at Cle. (12/17) to surpass K Matt Stover's record for the most FGM in Ravens franchise history
- Connected on FGs from 30, 35 and 42 yards in the 16-14 victory at Pit. (12/11)...Surpassed K Matt Stover for the most points scored in Ravens franchise history on his 42-yarder for the game's first points...Connected on his 24th-, 25th- and 26th-consecutive field goal in Pittsburgh, known as one of the harder places to kick
- Connected on FGs from 24, 27, 29 and 55 yards, while coming up just short on the potential game-winning 67yarder – the longest attempt of his career – at Jax. (11/27)

- Drilled FGAs of 32 yards, 34 yards and 55 yards in the 23-20 win vs. Cle. (10/23)...Surpassed Jason Hanson for the third-most 50+ yard FGM (53) in NFL history and Stephen Gostkowski for the most multi-FG performances (105) though the first 11 seasons of an NFL career
- Converted all 4 of his FGAs 37-yarder for the game's first points, a 58-yarder to put Baltimore ahead 13-10, a 25-yarder to extend Baltimore's lead to 16-10 and a 43-yard gamewinner as time expired in the 19-17 victory vs. Cin. (10/9)...The final boot marked his 19th-career game-winning FG (including playoffs) and was an NFL-record seventh with no time remaining

2021: (BALTIMORE RAVENS – 17/0)

- En route to earning his fifth career Pro Bowl honor (and third straight), connected on 35-of-37 FGs and all 32 PAT tries, producing the NFL's highest marks in FG% (95.6%) and PAT% (100%)...Finished a perfect 6-of-6 on 50-plus-yard FGAs and 18-of-18 on second half FGs, including 10-of-10 in the fourth quarter/overtime...Connected on two gamewinners the 17th and 18th of his career including an NFL-record 66-yarder at Det. (9/26)...Helped Baltimore's special teams unit rank No. 1 in Football Outsiders' DVOA rating
- Connected on all 4 of his FGAs vs. LAR (1/2/22), converting from 22, 46, 46 and 34 yards for his NFL-high 20th game of 4plus FGM since entering the league in 2012...Reached thresholds of 130 points and 30 FGM on the season, producing his NFL-record sixth-straight season with 130-plus points and seventh season overall with 30-plus FGM
- Connected on all 3 FGAs, hitting from 42, 50 and 55 yards, and produced his first-career successful onside kick (recovered by S Chuck Clark), at Cle. (12/12)...It marked Baltimore's first successful onside kick since Week 5 of 2001 (at GB)...With 10 points scored in the game, surpassed Stephen Gostkowski (1,330) for the most points scored (1,331) through a player's first 10 seasons in NFL history...Also recorded his NFL-record eighth game with multiple 50-plus-yard FGM
- Connected on both of his FGs, hitting from 35 and 28 yards at Pit. (12/5)...Recorded his 25th FG of the season, becoming the first kicker in NFL history to reach that mark in each of the first 10 seasons of a career
- Connected on all 3 FGs for the second-consecutive game, hitting from 52, 25 and 49 yards in the 16-10 win vs. Cle. (11/28)...It marked his NFL-high 54th performance with at least 3 FGM since entering the league in 2012
- Connected on all 3 FGs in the 16-13 win at Chi. (11/21), helping Baltimore secure its first-ever win in Chicago... Notched his 96th performance with multiple FGM, setting a new NFL record by a kicker in the first 10 seasons of a career
- Connected on 2-of-2 FGAs, including the 36-yard game-winner to give Baltimore the 34-31 OT win vs. Min. (11/7)...It marked Tucker's 18th-career game-winning FG (including playoffs), and he extended his streak of consecutive FGM in the fourth quarter/OT to 53

- Connected on all 3 of his FGAs in the 23-7 win at Den. (10/3)...Reached 300 FGM in his 148th career game, surpassing K Stephen Gostkowski's previous record (167 games) to become the fastest kicker in NFL history to reach that milestone
- En route to AFC Special Teams Player of the Week honors, connected on 4-of-5 FGAs, including a 50-yarder and the game-winning and NFL-record 66-yarder, in the 19-17 victory at Det. (9/26)...Made kicks from 39, 50, 32 and 66 yards, after missing a 49-yard try (WR)...Notched his 17th-career game-winning FG (including playoffs) and improved to 16-of-16 on tries in the final minute of regulation during his career
- Connected on both FGAs from 40 and 47 yards and all 3 PATs at LV (9/13)...Has now made 26-of-27 FGAs (96.3%) in 11 Monday night contests...Extended his fourth-quarter, consecutive field goals made to 48 straight, marking the NFL's longest active streak

2020: (BALTIMORE RAVENS – 16/0, 2/0)

- Connected on 26-of-29 (89.7) FGAs and 52-of-53 (98.1) PATs, en route to his fourth-overall and second-consecutive Pro Bowl nod...Finished with at least 130 points for his fifthconsecutive season, tying the NFL record of consecutive seasons with 130-plus points (Stephen Gostkowski, 2011-15 & David Akers, 2008-12)
- Drilled 2-of-3 FGAs, including a 51-yarder in the fourth quarter of the 20-13 Wild Card Playoff win at Ten. (1/10/21)...The 51-yard make was the second-longest playoff boot of his career (52 yards; 1/3/15 at Pit.)
- Connected on a game-winning 55-yard FG with :02 remaining to give Baltimore a 45-42 lead in the victory at Cle. (12/14)...Now owns 16-career game-winning FGs (15 regular season and 1 playoff), with 10 of those coming on the road
- Connected on 3-of-3 FGAs, including a season-long 55-yarder, and all 3 PATs in the 30-28 win at Phi. (10/18)... Has hit the second most 50-plus yard FGs (40) since entering the NFL in 2012
- Connected on each of his 4 FGAs and 3 PATs (15 total points) in the 33-16 win at Hou. (9/20)...Also appeared in his 130thstraight game, surpassing LB Jarret Johnson for the secondmost consecutive-games played in Ravens history
- Connected on his only FGA (41 yards), also nailing all 5 PATs and producing 7 TBs on all his kickoffs, in the seasonopening vs. Cle. (9/13)

2019: (BALTIMORE RAVENS – 16/0, 1/0)

- Connected on 28-of-29 FGAs (96.6%) and a franchise-record 57 of 59 PATs, marking his fourth-consecutive year scoring exactly 141 points (a Ravens single-season scoring record)...Tucker is the NFL's only kicker to surpass the 140point mark in each of the past four years (2016-19)
- Helped the Ravens produce the NFL's No. 1 scoring offense (33.2 ppg) and set a franchise record for points (531)
- Went 4-for-4 on FGAs, hitting from 45, 22, 42 and 47 yards in the 28-10 victory vs. Pit. (12/29)

- Clinched the Ravens' win with a 49-yard boot, marking his second game-winning FG of the season and his 15th-career game-winner, in the 20-17 victory vs. SF (12/1)
- Went 3-for-3 on FGAs, hitting from 25, 28 and 22 yards, and connected on all 3 PATs, in the 30-16 win at Sea. (10/20)
- Booted a 40-yard FG to become the fastest kicker in NFL history (118 games) to score 1,000 career points in the 23-17 victory vs. Cin. (10/13)...Tucker was 3-for-3 on FGAs, hitting from 40, 49 and 21 yards
- Kicked a 46-yard FG in OT to seal the Ravens' victory in the 26-23 win at Pit. (10/6)...The boot marked his 14th-career game-winning FG and his second such at Pittsburgh (52-yard OT kick in 2015)....In the win, Tucker was 4-for-4 on FGAs and 2-of-2 on PATs (14 total points)
- Connected on all 3 FGAs, hitting from 33, 28 and 51 yards in the 23-17 win vs. Ari. (9/15)

2018: (BALTIMORE RAVENS – 16/0, 1/0)

- Earned first-team All-Pro and Pro Bowl first-alternate honors after connecting on 35-of-39 FGAs (misses were from 53 and 65 yards, and he had 2 kicks blocked)...Scored a franchiserecord 141 points for the third-straight season, becoming the NFL's only kicker to surpass the 140 mark in each of the past three years
- Produced 10 points, connecting on 3 FGAs and 1 PAT, in the 22-10 win at LAC (12/22)...Became the first kicker in NFL history to produce six seasons with 30-plus FGM..Earned AFC Special Teams Player of the Week honors (his ninth-career award) for the performance
- Made all 4 FG attempts (41, 21, 45, 47 yards) and was 2-for-2 on PATs in the 26-16 win at Atl. (12/2)...Marked the 14th time in his career that Tucker made at least 4 FGs in a game
- Named AFC Special Teams Player of the Month for November after connecting on 8 of 8 FGAs, a perfect 6-for-6 on PATs, his sixth-career POM award
- Connected on both FGAs (47 and 28 yards) and was a perfect 3-for-3 on PATs in the 34-17 win vs. Oak. (11/25)...With his 10 points on the day, Tucker became the fastest pure kicker in league history to reach 900 career points, doing so in his 107th game...The only overall player to reach the milestone faster was WR/K Gino Cappalletti (106)
- Nailed all 3 FGAs, which included a season-long 56-yarder, in the 24-21 win vs. Cin. (11/18)...His 24-yard FG in the fourth quarter marked the 13th game-winning FG (including playoffs) of his career
- Named AFC Special Teams Player of the Month for September after connecting on 9 of 10 FGAs, a perfect 12for-12 on PATs, and 3-for-3 on 50-yard-plus FGM
- Connected on two 52-yard FGs, setting an NFL-record with six-career games with multiple 50-plus-yard FGs in the 27-14 win vs. Den. (9/23)...Earned his eighth-career AFC Special Teams Player of the Week for his performance

2017: (BALTIMORE RAVENS - 16/0)

- Earned Associated Press second-team All-Pro honors after connecting on 34 of 37 FGAs and tying his franchise record of 141 total points...Made his last 19 kicks, and his lone misses on the season were from 46 (blocked), 58 and 62 yards
- Connected on 3 FGAs, scoring his 800th-career point and becoming the fastest pure kicker in league history to reach the 800 milestone in the 23-16 victory vs. Ind. (12/23)
- Made all 3 of his FG attempts (38, 46, 51) and went a perfect 5-of-5 on PATs, helping the Ravens produce a season high in points in the 44-20 win vs. Det. (12/3)
- Named AFC Special Teams Player of the Month for November after converting on 8-of-8 FGAs and 6-of-6 on PATs in the month
- Scored 11 points, connecting on both PATs and all 3 FGAs (53, 31, 49) in a 23-16 win vs. Hou. (11/27)
- Scored his 700th-career point, connecting on 3 of 3 FGAs and 3 PATs in the 30-17 victory at Oak. (10/8)

2016: (BALTIMORE RAVENS – 16/0)

- Earned his second Pro Bowl invitation and was a unanimous first-team All-Pro selection after producing perhaps the greatest season ever by an NFL kicker...Scored a singleseason franchise-record 141 points, connecting on 38 of 39 FGs (lone miss was a block) and 27 of 27 PATs
- Tucker's 38 FGs ranked first in the NFL, while he was 10for-10 from 50-plus yards, tying (Blair Walsh, 2012) for the most such kicks in NFL single-season history...An NFL singleseason record 24 of Tucker's 38 FGs made came from 40 yards or beyond (he was 24-of-24 on such boots)
- Totaled 13 points hitting all 4 FGAs and 1 PAT at Pit. (12/25)
- Connected on his 10th FG of 50-plus yards in 2016, tying Blair Walsh (2012) for the most in NFL single-season history in the 27-26 win vs. Phi...Improved to 10-of-10 from 50-plus in 2016 and made a 47-yard FG and all 3 of his PATs
- Posted 11 points, connecting on 3 of 4 FGAs and 2 PATs at NE (12/12)...Tucker's streak of 35 consecutive FGs made was snapped when his first attempt was blocked...Streak ties (Adam Vinatieri, 2013-14) for the fifth longest of all time
- Connected on his 35th-straight FGA by converting a 55-yard boot and made all 5 PATs in the 38-6 win vs. Mia. (12/4)
- Earned AFC Special Teams Player of the Week after recording his fifth-career game with multiple 50-yard FGs made, becoming the first NFL kicker to make 3 FGs of 50-plus yards in the first half of a game, in the 19-14 victory vs. Cin. (11/27)...Finished 4-of-4 on FGAs (52, 57, 54, 36)
- Recorded his 12th game-winning FG on a 53-yarder with 1:02 left in the 19-17 win at Jax. (9/25)
- Kicked his 11th-career game-winner (49 yards) to spur Baltimore's second-largest comeback (20 points) in team history in the 25-20 win at Cle. (9/18)

2015: (BALTIMORE RAVENS – 16/0)

- Converted 33-of-40 FGAs and all 29 PATs (128 total points), becoming the fastest kicker in NFL history to score 500 points (60 games) in a career
- Made 50- and 37-yard FGs in the 20-17 victory vs. Pit. (12/27)
- Connected on 2 FGAs (38 and 31 yards) and 1 PAT to become the fastest kicker in NFL history to score 500 points (60 games) at Mia. (12/6)
- Converted his 10th-career game-winning FG from 47 yards in the 16-13 victory vs. STL (11/22)
- Named AFC Special Teams Player of the Week for the sixth time in his career after connecting on 5 FGs, including a 39yard game-winner, in the 29-26 victory vs. SD (11/1)
- Earned his fifth-career AFC Special Teams Player of the Week award after scoring the game's final 10 points, including the game-tying and game-winning FGs in the OT victory at Pit. (10/1)...His 52-yard game-winner is the longest FG by an opponent at Heinz Field and ties (Jeff Reed, 2010) for longest overall
- Became the fastest kicker in NFL history to make 100 FGs, doing so in his 50th career contest, after connecting from 22, 21, 37 and 21 yards at Oak. (9/20)

2014: (BALTIMORE RAVENS – 16/0, 2/0)

- Connected on 29-of-34 FGAs and all 42 PATs for 129 points...Also, by scoring his 401st point in the season finale, Tucker became the second-fastest kicker in NFL history to reach the 400-point milestone, doing so in his 48th NFL game (Hall of Famer Jan Stenerud, 47 games)
- Connected on all 4 FGAs (28, 45, 52 and 25) and was true on all 7 PATs, totaling 19 points in two postseason contests
- Earned AFC Special Teams Player of the Month (Nov.) after scoring 33 points, connecting on all 7 FGAs and 12 PATs
- Produced 15 points, connecting on all 4 FGAs and all 3 PATs (his 100th-consecutive PAT) vs. SD (11/30)
- Connected on all 6 PATs and 2 of 3 FGAs (46, 49 and his 64yard attempt was blocked) in the 48-17 win at TB (10/12)
- Earned AFC Special Teams Player of the Week honors after connecting on a 32-yard game-winner as time expired in the 23-21 victory at Cle. (9/21)...Finished with 11 points on 3 FGAs and 2 PATs
- Contributed 14 points, connecting on all 4 FGAs and both PATs in the 26-6 victory vs. Pit. (9/11)

2013: (BALTIMORE RAVENS – 16/0)

- Earned his first-career Pro Bowl nod after posting a thenfranchise-record 140 points, including a franchise-record 38 FGM (on 41 attempts) and the then-third-highest FG percentage in Ravens history (92.7)...Made an impressive 33consecutive FGs, the fifth-longest streak in NFL history
- Kicked a franchise-record 61-yard game-winning FG, as part
 of a franchise-record 6 FGM (29, 24, 32, 49, 53, 61), in the
 18-16 victory at Det. (12/16), becoming the only kicker in NFL
 history to kick FGs from 20-, 30-, 40-, 50- and 60-yard range
 in a single game

- Earned Special Teams Player of the Week and GMC "Never Say Never" Moment of the Week honors after kicking a franchise-record 61-yard game-winning FG, as part of a franchise-record 6 FGMs (29, 24, 32, 49, 53, 61) in the 18-16 victory at Det. (12/16)
- Made all 5 FGAs (16 points) in the 22-20 win vs. Pit. (11/28)
- Named AFC Special Teams Player of the Month (Nov.) after making all 14 FGAs and 7 PATs (49 points) in five games
- Named AFC Special Teams Player of the Week for the second time in three weeks, scoring 13 points by hitting all 4 FGAs and 1 PAT in the 19-3 win vs. NYJ (11/24)
- Earned AFC Special Teams Player of the Week honors after kicking his fifth-career game-winning FG (a 46-yarder in OT), as well as another FG in regulation (36 yards) and 2 PATs in the 20-17 win vs. Cin. (11/10)
- Totaled 14 points after connecting on 4 FGAs and both PATs in the 26-23 victory at Mia. (10/6)...His 44-yard FG with 1:42 remaining sealed the victory

2012: (BALTIMORE RAVENS – 16/0, 4/0)

- Named to USA Today's All-Joe Team, finishing with 132 points (rookie franchise record)...Connected on 90.9% of his FGAs (30 of 33), the then-second-best mark in franchise history and second best by a rookie kicker in NFL history
- Hit all 42 of his PATs, establishing a Ravens' single-season franchise record
- Became the Ravens' single-season leader of 50-yard FGs (4, broken with 6 in 2013 and then 10 in 2016)...Became the first rookie ever to make 2 50-plus-yard FGs in two games
- One of only two rookie free agents (Deonte Thompson) to make the Ravens' 53-man opening-day roster
- Posted 28 points (4 FGs and 16 PATs), helping the Ravens score 124 points in four playoff games en route to winning Super Bowl XLVII
- Nailed the game-winning 47-yard FG in double-OT and connected on all 5 PATs in the 38-35 victory in the Divisional Playoff at Den. (1/12/13)
- Connected on all 4 PATs and both FGAs, including a 38yarder with 5:38 remaining in the fourth quarter to extend the Ravens' lead to 34-29, in the 34-31 victory in Super Bowl XLVII vs. SF (2/3/13)
- Kicked a game-winning FG (38-yarder) with 1:07 remaining in the 16-13 OT victory at SD (11/25)...Was 3-of-3 on FGAs (including a game-tying 38-yarder as time expired in regulation to tie the game)
- Posted 13 points, while connecting on a then-franchiserecord 7 PATs and both FGAs, as part of a team-record 55point output vs. Oak. (11/11)
- Made both FGAs (51 and 54 yards) and 1 PAT at Hou. (10/21)
- Connected on all 3 FGAs (28, 26 and 39) in the 9-6 victory over the Chiefs at KC (10/7)...Also posted his first-career special teams tackle against the Chiefs
- Kicked his first game-winning FG (a 27-yarder as time expired) in the 31-30 victory vs. NE (9/23)

- Was true on all 3 FGAs, including a 56-yarder, and 2 PATs at Phi. (9/16)...The 56-yard FG tied a then-team record (Wade Richey)...Became the first rookie in NFL history to make 3 FGs of 48 yards or more in a single game
- Played in his first-career NFL game and connected on all 5 PATs and 3 FGAs vs. Cin. (9/10)

— COLLEGE —

- Kicked in a variety of roles at Texas, handling kickoff duties in 52 games and placekicking in 25 contests
- Posted 190-career points by hitting 40 of 48 FGAs (83.3%, third in UT history) and all 71 PATs...Also a rugby-style punter, registering 155 punts for 6,283 yards (40.5 avg.)
- Saw action in all 13 games as a senior in 2011, making 17 of 21 FGAs (81.0%), including a 52-yard long...Earned secondteam All-Big 12 honors by the *Associated Press* and one of UT's Frank Denius Most Valuable Special Teams Player Awards...Averaged 64.5 yards per kickoff with 12 TBs, adding 63 punts for 2,471 yards (39.2 avg.)...Connected on the gamewinning FG at in-state rival Texas A&M, earning Big 12 Special Teams Player of the Week honors

- Handled kickoff and punting duties as a sophomore in 2009 for the 13-1 Longhorns, who earned a spot in the BCS National Championship game...Kicked off 99 times for an average of 62.3 yards per kick, adding 14 TBs
- Majored in music at Texas

— HIGH SCHOOL —

- Prepped at Westlake (Austin, TX) HS, where he was a threeyear letterman, also playing CB, WR and safety
- Connected on 30 of 44 FGAs and 155 of 162 PATs, ranking as ESPN's No. 3 placekicker in the nation
- Earned third-team 5A All-State by the Texas Sports Writers Association and first-team All-District as a senior...Added 8 receptions for 185 yards and 2 TDs as a receiver
- Also lettered while playing for the soccer team



— TUCKER'S COMMUNITY IMPACT —

- Distributed coats and cold-weather gear to individuals at the Helping Up Mission addiction and homeless shelter (2021-22)
- Participated in Ravens' Inaugural Caw to Action a celebration of the NFL's Huddle for 100 efforts through organizing books on the Ravens' Bookmobile (2019,2022)
- Surprised students at Gilman School (Baltimore, MD) who participated in Reading Across America (2022)
- Joined teammates in participating in the Ravens' annual Holiday Helpers event to benefit at-risk youth from the Baltimore community during the holiday season (2021)
- Participated in a surprise virtual meeting and provided words of encouragement to the late Lindsey Cohen, a 23-year-old who succumbed to her battle with breast cancer in early 2021 (2020)
- Participated in Ravens' "Register to Vote" Campaign PSA (2020)
- Participated in "Mask on Maryland" Public Service Announcement (2020)
- Participated in the Ravens' Signature Project with M&T Bank to renovate the facility and visit with children at the Webster Kendrick Boys & Girls Club in Baltimore (2019)
- Partnered with Campbell's to donate 500 cans of soup for each FG Tucker made during the 2018 season to the Maryland Food Bank (2019)
- Participated in Anthony Levine Sr.'s 10th Annual Home Run Derby & Softball Game with Ravens teammates (2019)
- Played in former Raven Torrey Smith's Family Fund Charity Basketball Tournament (2019)
- Helped distribute coats and cold-weather gear to residents at the annual Helping Up Mission coat distribution (2019)
- Participated in Ravens annual Holiday Helpers event at Target to shop for holiday gifts with Baltimore youth in need (2015, 2019)
- Hosted Ice Skating Event with kids from Baltimore's Living Classrooms (2019)
- Presented the Baltimore School for the Arts with a \$50,000 check for the school to continue its efforts in teaching the arts...Earned the money from his performance of Ave Maria on the CBS show "Most Valuable Performer" (2018)
- Joined teammates to sign autographs and play games during the Ravens' A Purple Evening, the team's annual event dedicated to female fans (2018)
- Participated in the Players Philanthropy Fund's Beltway Boards & Brews Cornhole Tournament at the Baltimore Museum of Industry (2017-18)
- Co-hosted Holiday Party for Mount Washington Pediatric Hospital fundraiser (2017)
- Teamed up with the Ravens and Verizon Wireless to launch a community-wide "Pass It Forward" campaign that included a full day of activities planned throughout the Baltimore area to surprise Ravens fans with random acts of kindness (2016)

- Joined Ravens alumni and teammates during Jameel McClain's 53 Families Thanksgiving event to serve a warm meal to families in need (2016)
- Performed "Ave Maria" at the Catholic Charities Christmas Festival that benefitted Gallagher Services, which supports adults with intellectual and developmental disabilities (2015-16)
- Supported former player Lardarius Webb at his Celebrity Softball Game (2016-17) and annual Thanksgiving food distribution at Webster Kendrick Boys & Girls Club (2015)...Also joined fellow Raven O.J. Brigance in the Brigance Brigade Zumbathon for ALS at the Downtown Merritt Athletic Club (2015)
- Attended TEAM CASA, the official charity team of the Maryland CASA Association, a fundraising event for the Baltimore Running Festival (2015)
- Volunteered with teammates and Ravens staff to support Habitat for Humanity of the Chesapeake in the building of 18 brand new rowhomes, three of which were funded by the Ravens Foundation, Inc (2013)...Presented keys for those three rowhomes to new homeowners in an unveiling ceremony (2014)
- Represented the Ravens at ribbon-cutting ceremonies for the City Springs Community Athletic Complex (2014) and Patterson Park's Youth Sports and Education Center (2013)
- Served as a host for the annual Goodwill Gridiron Halloween Party, a fundraiser with proceeds benefitting Goodwill Industries of the Chesapeake (2014-16)
- Joined Healthy Harbor Baltimore in bringing awareness to GamePlanEarth, a season-long environmental initiative established and led by the Ravens to help make Baltimore more sustainable (2014)
- Supports team holiday events such as the annual MedStar Union Memorial Hospital visit (2014) and the annual coat distribution to residents at the Helping Up Mission (2013-14, 2017-18)
- Served a Thanksgiving-themed meal and read stories to children at Paul's Place homeless shelter (2014)
- Joined former Ravens kicker Matt Stover for a holiday reading at Kennedy Krieger's annual Festival of Trees (2014)
- Participated in events that promote PLAY 60, the NFL movement for an active generation, including the Hispanic Heritage Football Clinic (2012), the Hometown Huddle Ravens' TEAM Challenge (2012-13) and Fuel Up to PLAY 60 Rewards Assembly (2014)

| | | | JUSTIN | TUCKER'S N | IFL REGULAR | SEASON K | ICKING STA | TISTICS | | | |
|--------|--------|-----|--------|------------|-------------|----------|------------|---------|-------|-----|-------|
| DATE | TEAM | GP | FGM | FGA | PCT. | LG | ХР | XPA | PCT. | BLK | PTS |
| 2012 | Ravens | 16 | 30 | 33 | 90.9 | 56 | 42 | 42 | 100.0 | 0 | 132 |
| 2013 | Ravens | 16 | 38 | 41 | 92.7 | 61 | 26 | 26 | 100.0 | 0 | 140 |
| 2014 | Ravens | 16 | 29 | 34 | 85.3 | 55 | 42 | 42 | 100.0 | 1 | 129 |
| 2015 | Ravens | 16 | 33 | 40 | 82.5 | 52 | 29 | 29 | 100.0 | 0 | 128 |
| 2016 | Ravens | 16 | 38 | 39 | 97.4 | 57 | 27 | 27 | 100.0 | 1 | 141 |
| 2017 | Ravens | 16 | 34 | 37 | 91.9 | 57 | 39 | 39 | 100.0 | 1 | 141 |
| 2018 | Ravens | 16 | 35 | 39 | 89.7 | 56 | 36 | 37 | 97.3 | 2 | 141 |
| 2019 | Ravens | 16 | 28 | 29 | 96.6 | 51 | 57 | 59 | 96.6 | 0 | 141 |
| 2020 | Ravens | 16 | 26 | 29 | 89.7 | 55 | 52 | 53 | 98.1 | 0 | 130 |
| 2021 | Ravens | 17 | 35 | 37 | 94.6 | 66 | 32 | 32 | 100.0 | 0 | 137 |
| 2022 | Ravens | 17 | 37 | 43 | 86.0 | 58 | 31 | 32 | 96.9 | 3 | 142 |
| NFL TO | TALS | 178 | 363 | 401 | 90.5 | 66 | 413 | 418 | 98.8 | 8 | 1,502 |

| | | | JUSTI | N TUCKER'S | NFL POSTSE | ASON KICK | ING STATIS | TICS | | | |
|--------|--------|----|-------|------------|------------|-----------|------------|------|-------|-----|-----|
| DATE | TEAM | GP | FGM | FGA | PCT. | LG | ХР | XPA | PCT. | BLK | PTS |
| 2012 | Ravens | 4 | 4 | 4 | 100.0 | 47 | 16 | 16 | 100.0 | 0 | 28 |
| 2014 | Ravens | 2 | 4 | 4 | 100.0 | 52 | 7 | 7 | 100.0 | 0 | 19 |
| 2018 | Ravens | 1 | 1 | 2 | 50.0 | 33 | 2 | 2 | 100.0 | 0 | 5 |
| 2019 | Ravens | 1 | 2 | 2 | 100.0 | 49 | 0 | 0 | 0.0 | 0 | 6 |
| 2020 | Ravens | 2 | 3 | 6 | 50.0 | 51 | 2 | 2 | 100.0 | 0 | 11 |
| 2022 | Ravens | 1 | 1 | 1 | 100.0 | 22 | 2 | 2 | 100.0 | 0 | 5 |
| NFL TO | TALS | 11 | 15 | 19 | 78.9 | 52 | 29 | 29 | 100.0 | 0 | 74 |

| | | JUST | TIN TUCKER | 'S NFL REG | ULAR SEASI | ON FIELD-GOA | L ACCURAC | Y STATISTICS | | | |
|--------|--------|------|------------|------------|------------|--------------|-----------|--------------|-------|-------|-------|
| DATE | TEAM | 1-19 | PCT. | 20-29 | PCT. | 30-39 | PCT. | 40-49 | PCT. | 50+ | PCT. |
| 2012 | Ravens | 0-0 | 0.0 | 8-8 | 100.0 | 8-8 | 100.0 | 10-13 | 76.9 | 4-4 | 100.0 |
| 2013 | Ravens | 0-0 | 0.0 | 10-10 | 100.0 | 12-13 | 92.3 | 10-11 | 90.9 | 6-7 | 85.7 |
| 2014 | Ravens | 0-0 | 0.0 | 10-10 | 100.0 | 11-11 | 100.0 | 4-4 | 100.0 | 4-9 | 44.4 |
| 2015 | Ravens | 0-0 | 0.0 | 10-10 | 100.0 | 9-9 | 100.0 | 10-11 | 90.9 | 4-10 | 40.0 |
| 2016 | Ravens | 0-0 | 0.0 | 4-4 | 100.0 | 10-11 | 90.9 | 14-14 | 100.0 | 10-10 | 100.0 |
| 2017 | Ravens | 0-0 | 0.0 | 7-7 | 100.0 | 11-11 | 100.0 | 11-12 | 91.7 | 5-7 | 71.4 |
| 2018 | Ravens | 0-0 | 0.0 | 12-12 | 100.0 | 9-9 | 100.0 | 9-11 | 81.8 | 5-7 | 71.4 |
| 2019 | Ravens | 0-0 | 0.0 | 8-8 | 100.0 | 9-9 | 100.0 | 10-11 | 90.9 | 1-1 | 100.0 |
| 2020 | Ravens | 0-0 | 0.0 | 8-8 | 100.0 | 6-7 | 85.7 | 9-9 | 100.0 | 3-5 | 60.0 |
| 2021 | Ravens | 0-0 | 0.0 | 7-7 | 100.0 | 9-9 | 100.0 | 13-15 | 86.7 | 6-6 | 100.0 |
| 2022 | Ravens | 0-0 | 0.0 | 13-13 | 100.0 | 11-11 | 100.0 | 4-5 | 80.0 | 9-14 | 64.3 |
| NFL TO | TALS | 0-0 | 0.0 | 97-97 | 100.0 | 105-108 | 97.2 | 104-116 | 89.7 | 57-80 | 71.3 |

| | | JUS | STIN TUCKEH | R'S NFL POS | TSEASON FIL | ELD-GOAL A | CCURACY 51 | ATISTICS | | | |
|--------|--------|------|-------------|-------------|-------------|------------|------------|----------|-------|-----|-------|
| DATE | TEAM | 1-19 | PCT. | 20-29 | PCT. | 30-39 | PCT. | 40-49 | PCT. | 50+ | PCT. |
| 2012 | Ravens | 1-1 | 100.0 | 1-1 | 100.0 | 1-1 | 100.0 | 1-1 | 100.0 | 0-0 | 0.0 |
| 2014 | Ravens | 0-0 | 0.0 | 2-2 | 100.0 | 0-0 | 0.0 | 1-1 | 100.0 | 1-1 | 100.0 |
| 2018 | Ravens | 0-0 | 0.0 | 0-0 | 0.0 | 1-1 | 100.0 | 0-0 | 0.0 | 0-1 | 0.0 |
| 2019 | Ravens | 0-0 | 0.0 | 1-1 | 100.0 | 0-0 | 0.0 | 1-1 | 100.0 | 0-0 | 0.0 |
| 2020 | Ravens | 0-0 | 0.0 | 0-0 | 0.0 | 2-2 | 100.0 | 0-2 | 0.0 | 1-2 | 50.0 |
| 2022 | Ravens | 0-0 | 0.0 | 1-1 | 100.0 | 0-0 | 0.0 | 0-0 | 0.0 | 0-0 | 0.0 |
| NFL TO | TALS | 1-1 | 100.0 | 5-5 | 100.0 | 4-4 | 100.0 | 3-5 | 60.0 | 2-4 | 50.0 |

| | | | JUSTIN T | UCKER'S NFL REGULAR SI | EASON SPECIAL TI | EAMS STATISTICS | | |
|--------|--------|-----|----------|------------------------|------------------|-----------------|----|----|
| DATE | TEAM | GP | GS | TK | S | A | FF | FR |
| 2012 | Ravens | 16 | 0 | 1 | 1 | 0 | 0 | 0 |
| 2013 | Ravens | 16 | 0 | 0 | 0 | 0 | 0 | 0 |
| 2014 | Ravens | 16 | 0 | 0 | 0 | 0 | 0 | 0 |
| 2015 | Ravens | 16 | 0 | 1 | 1 | 0 | 0 | 0 |
| 2016 | Ravens | 16 | 0 | 0 | 0 | 0 | 0 | 0 |
| 2017 | Ravens | 16 | 0 | 3 | 3 | 0 | 0 | 0 |
| 2018 | Ravens | 16 | 0 | 0 | 0 | 0 | 0 | 0 |
| 2019 | Ravens | 16 | 0 | 0 | 0 | 0 | 0 | 0 |
| 2020 | Ravens | 16 | 0 | 1 | 1 | 0 | 0 | 0 |
| 2021 | Ravens | 17 | 0 | 0 | 0 | 0 | 0 | 0 |
| 2022 | Ravens | 17 | 0 | 2 | 1 | 1 | 0 | 0 |
| NFL TO | TALS | 178 | 0 | 8 | 7 | 1 | 0 | 0 |

| | | | JUSTIN | TUCKER'S NFL POSTSEA | SON SPECIAL TEAI | MS STATISTICS | | |
|--------|--------|----|--------|----------------------|------------------|---------------|----|----|
| DATE | TEAM | GP | GS | TK | S | A | FF | FR |
| 2012 | Ravens | 4 | 0 | 0 | 0 | 0 | 0 | 0 |
| 2014 | Ravens | 2 | 0 | 0 | 0 | 0 | 0 | 0 |
| 2018 | Ravens | 1 | 0 | 0 | 0 | 0 | 0 | 0 |
| 2019 | Ravens | 1 | 0 | 0 | 0 | 0 | 0 | 0 |
| 2020 | Ravens | 2 | 0 | 0 | 0 | 0 | 0 | 0 |
| 2022 | Ravens | 1 | 0 | 0 | 0 | 0 | 0 | 0 |
| NFL TO | TALS | 11 | 0 | 0 | 0 | 0 | 0 | 0 |

JUSTIN TUCKER'S SINGLE-GAME HIGHS: KICKER

Field Goals Made
Field Goal Attempts
Longest Field Goals Made
Longest Field Goals Attempt
PATs Made
PAT Attempts

6 at Detroit Lions, Dec 16, 2013 6 at Detroit Lions, Dec 16, 2013 66 at Detroit Lions, Sep 26, 2021 67 at Jacksonville Jaguars, Nov 27, 2022 8 at Miami Dolphins, Sep 08, 2019 8 at Miami Dolphins, Sep 08, 2019 Points Special Teams Tackles

Kickoff Average 69.3 at Cincinnati Bengals, Oct 26, 2014 **Extra Point Attempt Percentage** 100.0 vs. Miami Dolphins, Sep 18, 2022

Field Goal Percentage

Touchbacks

18 at Detroit Lions, Dec 16, 2013 1 at Cleveland Browns, Dec 17, 2022 ...7 more at 1. 69.3 at Cincinnati Bengals, Oct 26, 2014 100.0 vs. Miami Dolphins, Sep 18, 2022

...15 more at 100.0. 100.0 vs. Cincinnati Bengals, Oct 09, 2022

...19 more at 100.0.

7 at Jacksonville Jaguars, Nov 27, 2022 ...8 more at 7.

JUSTIN TUCKER'S SINGLE-GAME HIGHS - POSTSEASON: KICKER

Field Goals Made Field Goal Attempts

Longest Field Goals Made

3 at Pittsburgh Steelers, Jan 03, 2015 3 at Buffalo Bills, Jan 16, 2021

...2 more at 3.

52 at Pittsburgh Steelers, Jan 03, 2015 52 at Tennessee Titans, Jan 10, 2021 **Longest Field Goals Attempt**

...1 more at 52.

PATs Made

5 at Denver Broncos, Jan 12, 2013

PAT Attempts Points Kickoff Average

Touchbacks

5 at Denver Broncos, Jan 12, 2013 12 at Pittsburgh Steelers, Jan 03, 2015 67.3 at San Francisco 49ers, Feb 03, 2013 Extra Point Attempt Percentage 100.0 at Denver Broncos, Jan 12, 2013 5 vs. Indianapolis Colts, Jan 06, 2013

JUSTIN TUCKER'S 2022 GXG REGULAR-SEASON STATISTICS (RAVENS)

| | | | | FIELD GOA | LS | | | EXT | RA POINTS | | | | |
|---------|---------------|----|-----|-----------|-------|----|----|-----|-----------|-----|-----|------|-------|
| DATE | OPPONENT | | FGM | FGA | PCT | LG | XP | XPA | PCT | BLK | PTS | W/L | SCORE |
| 09/11 | at Jets | Р | 1 | 1 | 100.0 | 24 | 3 | 3 | 100.0 | 0 | 6 | W | 24-9 |
| 09/18 | Dolphins | Р | 1 | 1 | 100.0 | 51 | 5 | 5 | 100.0 | 0 | 8 | L | 38-42 |
| 09/25 | at Patriots | Р | 1 | 1 | 100.0 | 56 | 4 | 5 | 80.0 | 0 | 7 | W | 37-26 |
| 10/02 | Bills | Р | 2 | 2 | 100.0 | 51 | 2 | 2 | 100.0 | 0 | 8 | L | 20-23 |
| 10/09 | Bengals | Р | 4 | 4 | 100.0 | 58 | 1 | 1 | 100.0 | 0 | 13 | W | 19-17 |
| 10/16 | at Giants | Р | 2 | 3 | 66.7 | 34 | 2 | 2 | 100.0 | 0 | 8 | L | 20-24 |
| 10/23 | Browns | Р | 3 | 3 | 100.0 | 55 | 2 | 2 | 100.0 | 0 | 11 | W | 23-20 |
| 10/27 | at Buccaneers | Р | 2 | 3 | 66.7 | 30 | 3 | 3 | 100.0 | 0 | 9 | W | 27-22 |
| 11/07 | at Saints | Р | 2 | 2 | 100.0 | 41 | 3 | 3 | 100.0 | 0 | 9 | W | 27-13 |
| 11/20 | Panthers | Р | 2 | 2 | 100.0 | 37 | 1 | 1 | 100.0 | 0 | 7 | W | 13-3 |
| 11/27 | at Jaguars | Р | 4 | 5 | 80.0 | 55 | 1 | 1 | 100.0 | 0 | 13 | L | 27-28 |
| 12/04 | Broncos | Р | 1 | 1 | 100.0 | 26 | 1 | 1 | 100.0 | 0 | 4 | W | 10-9 |
| 12/11 | at Steelers | Р | 3 | 3 | 100.0 | 42 | 1 | 1 | 100.0 | 0 | 10 | W | 16-14 |
| 12/17 | at Browns | Р | 1 | 3 | 33.3 | 53 | 0 | 0 | 0.0 | 0 | 3 | L | 3-13 |
| 12/24 | Falcons | Р | 3 | 4 | 75.0 | 27 | 0 | 0 | 0.0 | 0 | 9 | W | 17-9 |
| 01/01 | Steelers | Р | 2 | 2 | 100.0 | 51 | 1 | 1 | 100.0 | 0 | 7 | L | 13-16 |
| 01/08 | at Bengals | Р | 3 | 3 | 100.0 | 51 | 1 | 1 | 100.0 | 0 | 10 | L | 16-27 |
| 2022 TC | TALS | 17 | 37 | 43 | 86.0 | 58 | 31 | 32 | 96.9 | 0 | 142 | 10-7 | |

JUSTIN TUCKER'S 2022 GXG POSTSEASON STATISTICS (RAVENS)

| | | | FIELD GOA | ALS | | | EXT | RA POINTS | | | |
|---------------|-------|-----|-----------|-------|----|----|-----|-----------|-----|---------|-------|
| DATE OPPON | ENT | FGM | FGA | PCT | LG | ХP | XPA | PCT | BLK | PTS W/L | SCORE |
| 01/15 at Beng | als P | 1 | 1 | 100.0 | 22 | 2 | 2 | 100.0 | 0 | 5 L | 17-24 |
| 2022 TOTALS | 1 | 1 | 1 | 100.0 | 22 | 2 | 2 | 100.0 | 0 | 5 0-1 | |

JUSTIN TUCKER'S 2022 GXG REGULAR-SEASON STATISTICS (RAVENS)

| | | | | | ST | | | | |
|---------|---------------|------|----|---|----|----|----|------|-------|
| DATE | OPPONENT | P/S | TK | S | A | FF | FR | W/L | SCORE |
| 09/11 | at Jets | Р | 0 | 0 | 0 | 0 | 0 | W | 24-9 |
| 09/18 | Dolphins | Р | 0 | 0 | 0 | 0 | 0 | L | 38-42 |
| 09/25 | at Patriots | Р | 0 | 0 | 0 | 0 | 0 | W | 37-26 |
| 10/02 | Bills | Р | 1 | 1 | 0 | 0 | 0 | L | 20-23 |
| 10/09 | Bengals | Р | 0 | 0 | 0 | 0 | 0 | W | 19-17 |
| 10/16 | at Giants | Р | 0 | 0 | 0 | 0 | 0 | L | 20-24 |
| 10/23 | Browns | Р | 0 | 0 | 0 | 0 | 0 | W | 23-20 |
| 10/27 | at Buccaneers | Р | 0 | 0 | 0 | 0 | 0 | W | 27-22 |
| 11/07 | at Saints | Р | 0 | 0 | 0 | 0 | 0 | W | 27-13 |
| 11/20 | Panthers | Р | 0 | 0 | 0 | 0 | 0 | W | 13-3 |
| 11/27 | at Jaguars | Р | 0 | 0 | 0 | 0 | 0 | L | 27-28 |
| 12/04 | Broncos | Р | 0 | 0 | 0 | 0 | 0 | W | 10-9 |
| 12/11 | at Steelers | Р | 0 | 0 | 0 | 0 | 0 | W | 16-14 |
| 12/17 | at Browns | Р | 1 | 0 | 1 | 0 | 0 | L | 3-13 |
| 12/24 | Falcons | Р | 0 | 0 | 0 | 0 | 0 | W | 17-9 |
| 01/01 | Steelers | Р | 0 | 0 | 0 | 0 | 0 | L | 13-16 |
| 01/08 | at Bengals | Р | 0 | 0 | 0 | 0 | 0 | L | 16-27 |
| 2022 TO | TALS | 17-0 | 2 | 1 | 1 | 0 | 0 | 10-7 | |

JUSTIN TUCKER'S 2022 GXG POSTSEASON STATISTICS (RAVENS)

| | | | | | ST | | | |
|--------|------------|-----|----|---|----|----|--------|-------|
| DATE | OPPONENT | P/S | TK | S | A | FF | FR W/L | SCORE |
| 01/15 | at Bengals | Р | 0 | 0 | 0 | 0 | 0 L | 17-24 |
| 2022 T | OTALS | 1-0 | 0 | 0 | 0 | 0 | 0 0-1 | |

— KEY TRANSACTIONS —

- Re-signed with Baltimore on 2/15/23
- Released by Baltimore on 8/30/22 and re-signed on 8/31/22
- Signed a one-year deal with the Ravens on 5/23/22
- Placed on Injured Reserve (triceps) on 10/26/21
- Signed a one-year deal with the Cowboys on 3/22/21
- Re-signed a one-year deal with Chicago on 3/26/20
- Signed with the Bears on 10/22/19
- Released by the Titans on 10/19/19
- Signed a one-year deal with Tennessee on 4/29/19
- Re-signed a one-year deal with Baltimore on 3/8/18
- Placed on Injured Reserve (foot) on 9/27/17
- Activated from Injured Reserve-Designated for Return on 11/27/15
- Placed on Injured Reserve-Designated for Return (biceps) on 9/8/15
- Placed on Injured Reserve (knee) on 8/25/14
- Originally selected by the Ravens in the fourth round (134th overall) of the 2014 NFL Draft

— CAREER HIGHLIGHTS —

- Has blocked 2 FGAs in his career in clutch moments, both while with the Ravens...Blocked a FGA in the fourth quarter of a 19-17 win at Jax. (9/25/16) and also blocked a FGA (returned 64 yards for the game-winning TD by S Will Hill III) in his NFL debut on Monday Night Football at Cle. (11/30/15)
- Registered a career year in 16 games played (eight starts) with the Bears in 2020, posting 36 tackles (17 solo), 2.5 sacks, 2 TFL, 4 QBHs and 1 PD...Chicago produced the league's eighth-best defensive third-down conversion percentage (38.1) and fifth-best defensive red zone efficiency (54.7%)
- In 2018, started in all 16 games for the first time in his career, recording 27 tackles (17 solo), 2 PD and a half-sack for a Ravens' team that posted the league's No. 1 overall (292.9 ypg) and No. 2 scoring defense (17.9 ppg)...Also made his postseason debut
- With Baltimore in 2016, recorded 10 tackles (7 solo), 2 sacks (-9 yards) and 2 PD for the league's seventh-best defensive unit (322.1 ypg)

- PERSONAL -

 Played left wing for one of North America's top junior ice hockey teams, the Triple-A Mississauga Ice Dogs... Teammates included NHL's Ryan Ellis (Philadelphia Flyers), Casey Cizikas (New York Islanders), Ben Chiarot (Detroit Red Wings) and Jamie Devane (Wilkes-Barre/Scranton Penguins, the AHL affiliate of the Pittsburgh Penguins) Selected as the 15th-overall pick in the 2013 Canadian Football League Draft by the Hamilton Tiger Cats, but opted to pursue an NFL career instead

2022: (BALTIMORE RAVENS – 16/0, 1/0)

- Appeared in 16 contests, recording 21 tackles, 1 TFL, 1 sack and 3 PD...Helped Baltimore's defense rank in the Top 5 in four categories: No. 3 in points allowed per game (18.5), No. 3 in defensive red zone TD% (46.4), No. 3 in rushing yards per game (92.1) and No. 4 in third-down efficiency (34.9%)
- Tallied a season-high 4 tackles, including 1 TFL, and 1 PD vs. Pit. (1/1/23)
- Registered his first sack of the season (-9 yards) at Cle. (12/17)...Baltimore's defense limited Cleveland to 5-of-15 (33.3%) on third down and a 1-of-4 (25%) red zone TD efficiency

2021: (DALLAS COWBOYS – 6/4, 0/0)

• In six games (four starts), registered 3 tackles and 1 PD, before being placed on the club's Injured Reserve list with a triceps injury on 10/26

2020: (CHICAGO BEARS - 16/8)

- Registered a career year in 16 games played (eight starts) with the Bears, posting 36 tackles (17 solo), 2.5 sacks, 2 TFL, 4 QBHs and 1 PD...Chicago produced the league's eighth-best defensive third-down conversion percentage (38.1) and fifth-best defensive red zone efficiency (54.7%)
- Started in the team's NFC Wild Card matchup at NO (1/10/21), tallying 2 tackles (1 solo)
- Produced 3 tackles (1 solo) and a half-sack in a 33-27 win at Min. (12/20)
- Tallied 2 tackles, including 1 sack, in the 36-7 win vs. Hou. (12/13)...Houston's 7 points scored were the fewest permitted by Chicago all season
- Posted a career-high 6 tackles (3 solo) vs. Min. (11/16)
- Notched 4 tackles (2 solo) and 1 QBH at Ten. (11/8)
- Tallied 5 tackles (2 solo) and his first sack (-4 yards) of the season vs. Ind. (10/4)

2019: (CHICAGO / TENNESSEE – 13/0)

 Appeared in four games as a reserve for the Tennessee Titans before being cut and signing with the Chicago Bears on 10/22...Posted 16 tackles (10 solo), including 1 TFL, 1 QBH and 2 PD in nine games played with the Bears

97 BRENT URBAN

2018: (BALTIMORE RAVENS – 16/16, 1/1)

- In 2018, started in all 16 games for the first time in his career, recording 27 tackles (17 solo), 2 PD and a half-sack for a Ravens' team that posted the league's No. 1 overall (292.9 ypg) and No. 2 scoring (17.9 ppg) defense...Also made his postseason debut
- Registered 2 tackles, including a TFL, for a defense that limited the Chargers to 243 total yards in the Wild Card vs. LAC (1/6/19)
- Posted a half-sack (-3.5 yards) for a defense that limited the Chargers to a season-low 198 total yards, including just 51 rushing, in the 22-10 win at LAC (12/22)
- Part of a defensive line that held the Falcons to just 131 total yards, including 34 rushing, in the 26-16 win at Atl. (12/2)...The 131 total yards marked the fewest by a Falcons' team since 1999 (105 at SF)
- Posted 2 solo tackles for a defense that limited the Raiders to 249 total yards in the 34-17 win vs. Oak. (11/25)...Oakland was also 3-of-13 (23%) on third down
- Started at DE as part of a defensive line that helped hold the Bengals to 255 total yards – including 48 rushing – in the 24-21 win vs. Cin. (11/18)
- Started for a D-line that helped post franchise records in single-game team sacks (11), while permitting the secondfewest passing yards (51) and total yards (106) in team history, in the 21-0 shutout win at Ten. (10/14)
- Started and posted a TFL for a defense that registered 10 TFL, 8 PD and 5 sacks at Cle. (10/7)
- Started at DE for a defense that allowed the Steelers just 47 second-half yards in the 26-14 win at Pit. (9/30)...Pittsburgh was also just 2-of-12 (17%) on third down
- Started and recorded 2 tackles, including 1 TFL, and a PD for a defense that registered 3 sacks and held the Broncos to just 173 passing yards in the 27-14 win vs. Den. (9/23)
- Started at DE for a defense that limited Buffalo to just 153 total yards, including 33 yards and 0 first downs in the first half in the season-opening 47-3 win vs. Buf. (9/9)

2017: (BALTIMORE RAVENS – 3/3)

- Started three games and posted 4 tackles for a unit that led the league in both takeaways (34) and INTs (22)...Missed the final 13 games after being placed on Injured Reserve (foot)
- Started on the D-line before leaving the game in the second quarter with a foot injury at Jax. (9/24, in London)
- Recorded 3 tackles for a unit that forced 5 turnovers (4 INTs and 1 FR) for the second-consecutive game in a 24-10 win vs.
 Cle. (9/17)...lt marked the first time in franchise history the Ravens registered 5 takeaways in back-to-back games
- Made his first-career start for a defense that forced 5 TOs (4 INTs and 1 FR) and posted the 11th shutout in franchise history in the 20-0 season-opening win at Cin. (9/10)

2016: (BALTIMORE RAVENS – 16/0))

- Produced 10 tackles (7 solo), 2 PD and a then-single-season career-high 2 sacks (-9 yards) for a defense that allowed the NFL's fifth-fewest rushing yards (89.4 ypg) and ranked seventh overall (322.1 ypg)...From 2014-16, Baltimore was one of three teams (Den. & Sea.) to rank in the NFL's Top 10 in total defense each season
- Posted 1 sack for a defense that produced 3 INTs and allowed just 277 total yards in the 38-6 win vs. Mia. (12/4)
- Blocked a critical FGA in the fourth quarter, keeping the Ravens within 2 points and leading to a game-winning 53yard FG by K Justin Tucker on the ensuing offensive possession in the 19-17 win at Jax. (9/25)
- Registered 1 sack (-7 yards) for a defense that posted a shutout in the final three quarters in a 25-20 come-frombehind win at Cle. (9/18)

2015: (BALTIMORE RAVENS – 6/0)

- Saw his first-career NFL action, posting 11 tackles (6 solo), 1 sack and 1 blocked FG, for the NFL's eighth-ranked defense (337.4 ypg), which finished No. 2 overall (291.1 ypg) over the season's final eight games
- Recorded his first-career sack for a defense that held the Chiefs to 277 total net yards vs. KC (12/20)
- Posted a then-career-high 5 tackles (4 solo) vs. Sea. (12/13)
- Tallied his first-career tackles (2) and blocked a potential game-winning FGA in his NFL debut in the 33-27 victory at Cle. (11/30)...S Will Hill III scored (64 yards) on the blocked FGA...It marked Baltimore's fifth-straight game with a blocked kick, good for the longest streak of its kind since at least 2000 (when data became available)

2014: (BALTIMORE RAVENS – 0/0, 0/0, INJURED RESERVE)

 Spent his rookie season on Injured Reserve due to a knee injury suffered in training camp...Placed on IR on 8/25

— COLLEGE —

- Played in 36 games (20 starts) at Virginia, totaling 75 tackles (26 solo), 16.5 TFL (-48 yards), 3 sacks (-15 yards), 2 FRs, 1 FF and 11 PD
- Posted a career-high 40 tackles (13 solo), 1 sack, 11.5 TFL (-34 yards) and 9 PD (led all NCAA down linemen), earning honorable mention All-ACC accolades as a senior in 2013...Was limited by a high ankle sprain for much of the year
- Redshirted as a true freshman in 2009
- Graduated with a bachelor's degree in general studies from Virginia

- HIGH SCHOOL -

- Prepped at Lorne Park (Mississauga, Ontario) Secondary School, where he was a two-time *Toronto Star* All-Star
- Recorded 16 TFL, 10 sacks and 8 PD as a junior
- Also played basketball and junior hockey

97 Brent Urban



URBAN'S COMMUNITY IMPACT —

- Joined teammates to host a holiday party at St. Vincents Villa, interacting with and serving food to students (2022)
- Participated in Ravens annual Holiday Helpers event at Target to shop for holiday gifts with Baltimore youth in need (2022)
- Joined teammates to sign autographs and play games during the Ravens' A Purple Evening, the team's annual event dedicated to female fans (2022)
- Joined teammate, Ronnie Stanley, for the Paws for a Cause event at Jimmy's Seafood to raise money for the Ronnie Stanley. Foundation (2022)
- Joined teammates to converse and play games during the Ravens' A Purple Evening (2020)
- Participated in the Players Philanthropy Fund's Beltway Boards & Brews Cornhole Tournament (2018)
- Participated in My Cause My Cleats (2018)
- Joined teammates and Ravens staff members to renovate Mary Ann Winterling Elementary School in downtown Baltimore (2017)
- Supported the Steve Smith Family Foundation Fashion Show, benefiting the House of Ruth Maryland (2016)
- Alongside Giant Food, helped distribute 150 holiday food baskets to families in need at the Harry & Jeanette Weinberg Family Center YMCA (2015)

| | | | В | RENT | UR | BAN | 'S NF | L RE | GUL | AR SE | 'ASON | DEF | ENSI | VE S | TAT | ISTI | CS | | | | | | | | | | |
|--------|---------|----|----|------|----|-----|-------|--------|---------------|--------|---------|-------|-------------|------|-----|------|----|-----|------|-----|----|---|----|----|----|-----|---|
| | | | | | | | TAC | KLES | | | | II | NTERC | EPTI | ONS | | | FUM | BLES | ; | | | ST | | | MIS | С |
| DATE | TEAM | GP | GS | TK | S | Α | TFL | YDS | SK | YDS | QBH | NO | YDS | LG | TD | PD | FF | FR | TD | YDS | TK | S | Α | FF | FR | S | Α |
| 2014 | Ravens | 0 | 0 | 0 | 0 | 0 | 0 | 0 | 0.0 | 0.0 | 0 | 0 | 0 | 0 | 0 | 0 | 0 | 0 | 0 | 0 | 0 | 0 | 0 | 0 | 0 | 0 | 0 |
| 2015 | Ravens | 6 | 0 | 11 | 6 | 5 | 1 | 3 | 1.0 | 3.0 | 1 | 0 | 0 | 0 | 0 | 0 | 0 | 0 | 0 | 0 | 0 | 0 | 0 | 0 | 0 | 0 | 0 |
| 2016 | Ravens | 16 | 0 | 10 | 7 | 3 | 3 | 10 | 2.0 | 9.0 | 2 | 0 | 0 | 0 | 0 | 2 | 0 | 0 | 0 | 0 | 0 | 0 | 0 | 0 | 0 | 0 | 0 |
| 2017 | Ravens | 3 | 3 | 4 | 3 | 1 | 1 | 1 | 0.0 | 0.0 | 0 | 0 | 0 | 0 | 0 | 1 | 0 | 0 | 0 | 0 | 0 | 0 | 0 | 0 | 0 | 0 | 0 |
| 2018 | Ravens | 16 | 16 | 27 | 17 | 10 | 2 | 5 | 0.5 | 3.5 | 1 | 0 | 0 | 0 | 0 | 2 | 0 | 0 | 0 | 0 | 0 | 0 | 0 | 0 | 0 | 0 | 0 |
| 2019 | Titans | 4 | 0 | 0 | 0 | 0 | 0 | 0 | 0.0 | 0.0 | 0 | 0 | 0 | 0 | 0 | 0 | 0 | 0 | 0 | 0 | 0 | 0 | 0 | 0 | 0 | 0 | 0 |
| | | | | | | | W | ent fr | om T e | enness | ee to C | hicag | IO . | | | | | | | | | | | | | | |
| 2019 | Bears | 9 | 0 | 16 | 10 | 6 | 1 | 1 | 0.0 | 0.0 | 1 | 0 | 0 | 0 | 0 | 2 | 0 | 0 | 0 | 0 | 0 | 0 | 0 | 0 | 0 | 0 | 0 |
| 2019 | TOTAL | 13 | 0 | 16 | 10 | 6 | 1 | 1 | 0.0 | 0.0 | 1 | 0 | 0 | 0 | 0 | 2 | 0 | 0 | 0 | 0 | 0 | 0 | 0 | 0 | 0 | 0 | 0 |
| 2020 | Bears | 16 | 8 | 36 | 17 | 19 | 2 | 6 | 2.5 | 7.0 | 4 | 0 | 0 | 0 | 0 | 1 | 0 | 0 | 0 | 0 | 0 | 0 | 0 | 0 | 0 | 0 | 0 |
| 2021 | Cowboys | 6 | 4 | 3 | 0 | 3 | 0 | 0 | 0.0 | 0.0 | 1 | 0 | 0 | 0 | 0 | 1 | 0 | 0 | 0 | 0 | 0 | 0 | 0 | 0 | 0 | 0 | 0 |
| 2022 | Ravens | 16 | 0 | 21 | 10 | 11 | 2 | 11 | 1.0 | 9.0 | 1 | 0 | 0 | 0 | 0 | 3 | 0 | 0 | 0 | 0 | 0 | 0 | 0 | 0 | 0 | 0 | 0 |
| NFL TO | TALS | 92 | 31 | 128 | 70 | 58 | 12 | 37 | 7.0 | 31.5 | 11 | 0 | 0 | 0 | 0 | 12 | 0 | 0 | 0 | 0 | 0 | 0 | 0 | 0 | 0 | 0 | 0 |

| | | | | BRI | ENT | U I | RBAN | 'S NF | L PO | STSE | ASON | DEF | ENSI | /E S | TATI | STIC | :5 | | | | | | | | | | |
|--------|---------|----|----|-----|-----|-----|------|-------|------|------|------|-----|-------|------|------|------|----|------------|------|-----|----|---|----|----|----|-----|---|
| | | | | | | | TA | CKLES | S | | | ı | NTERC | EPTI | ONS | | | FUM | BLES | ; | | | ST | | | MIS | C |
| DATE | TEAM | GP | GS | TK | S | Α | TFL | YDS | SK | YDS | QBH | NO | YDS | LG | TD | PD | FF | FR | TD | YDS | TK | S | Α | FF | FR | S | Α |
| 2014 | Ravens | 0 | 0 | 0 | 0 | 0 | 0 | 0 | 0.0 | 0.0 | 0 | 0 | 0 | 0 | 0 | 0 | 0 | 0 | 0 | 0 | 0 | 0 | 0 | 0 | 0 | 0 | 0 |
| 2018 | Ravens | 1 | 1 | 2 | 1 | 1 | 1 | 2 | 0.0 | 0.0 | 0 | 0 | 0 | 0 | 0 | 0 | 0 | 0 | 0 | 0 | 0 | 0 | 0 | 0 | 0 | 0 | 0 |
| 2020 | Bears | 1 | 1 | 2 | 1 | 1 | 0 | 0 | 0.0 | 0.0 | 0 | 0 | 0 | 0 | 0 | 0 | 0 | 0 | 0 | 0 | 0 | 0 | 0 | 0 | 0 | 0 | 0 |
| 2021 | Cowboys | 0 | 0 | 0 | 0 | 0 | 0 | 0 | 0.0 | 0.0 | 0 | 0 | 0 | 0 | 0 | 0 | 0 | 0 | 0 | 0 | 0 | 0 | 0 | 0 | 0 | 0 | 0 |
| 2022 | Ravens | 1 | 0 | 1 | 1 | 0 | 0 | 0 | 0.0 | 0.0 | 0 | 0 | 0 | 0 | 0 | 0 | 0 | 0 | 0 | 0 | 0 | 0 | 0 | 0 | 0 | 0 | 0 |
| NFL TO | TALS | 3 | 2 | 5 | 3 | 2 | 1 | 2 | 0.0 | 0.0 | 0 | 0 | 0 | 0 | 0 | 0 | 0 | 0 | 0 | 0 | 0 | 0 | 0 | 0 | 0 | 0 | 0 |

BRENT URBAN'S SINGLE-GAME HIGHS: DEFENSIVE

Total Tackles 6 vs. Minnesota Vikings, Nov 16, 2020 **Passes Defensed** 1 at New Orleans Saints, Nov 07, 2022

Solo Tackles 4 vs. Detroit Lions, Nov 10, 2019 ...10 more at 1.

...1 more at 4. **Tackles For Loss** 1 vs. Pittsburgh Steelers, Jan 01, 2023 Sacks

1.0 at Cleveland Browns, Dec 17, 2022 ...11 more at 1.

Brent urban's single-game highs - postseason: Defensive

2 at New Orleans Saints, Jan 10, 2021 **Total Tackles Tackles For Loss** 1 vs. Los Angeles Chargers, Jan 06, 2019

...1 more at 2.

Solo Tackles 1 at Cincinnati Bengals, Jan 15, 2023

...2 more at 1.

...5 more at 1.0.

97 BRENT URBAN

BRENT URBAN'S 2022 GXG REGULAR-SEASON STATISTICS (RAVENS)

| | | | | | | TA | CKLES | 3 | | | IN | TERC | EPTI | ONS | | ı | FUME | BLES | ; | | ; | ST | | | MIS | C | | |
|---------|---------------|------|----|----|----|-----|-------|-----|-----|-----|----|------|------|-------|----|----|------|------|-----|----|---|----|----|----|-----|---|------|-------|
| DATE | OPPONENT | P/S | TK | S | A | SK | YDS | TFL | YDS | QBH | NO | YDS | LG | TD | PD | FF | FR | TD | YDS | TK | S | Α | FF | FR | S | Α | W/L | SCORE |
| 09/11 | at Jets | Р | 0 | 0 | 0 | 0.0 | 0.0 | 0 | 0 | 0 | 0 | 0 | 0 | 0 | 0 | 0 | 0 | 0 | 0 | 0 | 0 | 0 | 0 | 0 | 0 | 0 | W | 24-9 |
| 09/18 | Dolphins | Р | 0 | 0 | 0 | 0.0 | 0.0 | 0 | 0 | 0 | 0 | 0 | 0 | 0 | 0 | 0 | 0 | 0 | 0 | 0 | 0 | 0 | 0 | 0 | 0 | 0 | L | 38-42 |
| 09/25 | at Patriots | | | | | | | | | | (| N IN | ACTI | VE LI | ST | | | | | | | | | | | | W | 37-26 |
| 10/02 | Bills | Р | 0 | 0 | 0 | 0.0 | 0.0 | 0 | 0 | 0 | 0 | 0 | 0 | 0 | 0 | 0 | 0 | 0 | 0 | 0 | 0 | 0 | 0 | 0 | 0 | 0 | L | 20-23 |
| 10/09 | Bengals | Р | 3 | 2 | 1 | 0.0 | 0.0 | 0 | 0 | 0 | 0 | 0 | 0 | 0 | 1 | 0 | 0 | 0 | 0 | 0 | 0 | 0 | 0 | 0 | 0 | 0 | W | 19-17 |
| 10/16 | at Giants | Р | 1 | 0 | 1 | 0.0 | 0.0 | 0 | 0 | 0 | 0 | 0 | 0 | 0 | 0 | 0 | 0 | 0 | 0 | 0 | 0 | 0 | 0 | 0 | 0 | 0 | L | 20-24 |
| 10/23 | Browns | Р | 1 | 1 | 0 | 0.0 | 0.0 | 0 | 0 | 0 | 0 | 0 | 0 | 0 | 0 | 0 | 0 | 0 | 0 | 0 | 0 | 0 | 0 | 0 | 0 | 0 | W | 23-20 |
| 10/27 | at Buccaneers | Р | 3 | 0 | 3 | 0.0 | 0.0 | 0 | 0 | 0 | 0 | 0 | 0 | 0 | 0 | 0 | 0 | 0 | 0 | 0 | 0 | 0 | 0 | 0 | 0 | 0 | W | 27-22 |
| 11/07 | at Saints | Р | 0 | 0 | 0 | 0.0 | 0.0 | 0 | 0 | 0 | 0 | 0 | 0 | 0 | 1 | 0 | 0 | 0 | 0 | 0 | 0 | 0 | 0 | 0 | 0 | 0 | W | 27-13 |
| 11/20 | Panthers | Р | 2 | 1 | 1 | 0.0 | 0.0 | 0 | 0 | 0 | 0 | 0 | 0 | 0 | 0 | 0 | 0 | 0 | 0 | 0 | 0 | 0 | 0 | 0 | 0 | 0 | W | 13-3 |
| 11/27 | at Jaguars | Р | 1 | 1 | 0 | 0.0 | 0.0 | 0 | 0 | 0 | 0 | 0 | 0 | 0 | 0 | 0 | 0 | 0 | 0 | 0 | 0 | 0 | 0 | 0 | 0 | 0 | L | 27-28 |
| 12/04 | Broncos | Р | 1 | 0 | 1 | 0.0 | 0.0 | 0 | 0 | 0 | 0 | 0 | 0 | 0 | 0 | 0 | 0 | 0 | 0 | 0 | 0 | 0 | 0 | 0 | 0 | 0 | W | 10-9 |
| 12/11 | at Steelers | Р | 0 | 0 | 0 | 0.0 | 0.0 | 0 | 0 | 0 | 0 | 0 | 0 | 0 | 0 | 0 | 0 | 0 | 0 | 0 | 0 | 0 | 0 | 0 | 0 | 0 | W | 16-14 |
| 12/17 | at Browns | Р | 2 | 1 | 1 | 1.0 | 9.0 | 1 | 9 | 1 | 0 | 0 | 0 | 0 | 0 | 0 | 0 | 0 | 0 | 0 | 0 | 0 | 0 | 0 | 0 | 0 | L | 3-13 |
| 12/24 | Falcons | Р | 2 | 1 | 1 | 0.0 | 0.0 | 0 | 0 | 0 | 0 | 0 | 0 | 0 | 0 | 0 | 0 | 0 | 0 | 0 | 0 | 0 | 0 | 0 | 0 | 0 | W | 17-9 |
| 01/01 | Steelers | Р | 4 | 2 | 2 | 0.0 | 0.0 | 1 | 2 | 0 | 0 | 0 | 0 | 0 | 1 | 0 | 0 | 0 | 0 | 0 | 0 | 0 | 0 | 0 | 0 | 0 | L | 13-16 |
| 01/08 | at Bengals | Р | 1 | 1 | 0 | 0.0 | 0.0 | 0 | 0 | 0 | 0 | 0 | 0 | 0 | 0 | 0 | 0 | 0 | 0 | 0 | 0 | 0 | 0 | 0 | 0 | 0 | L | 16-27 |
| 2022 TO | TALS | 16-0 | 21 | 10 | 11 | 1.0 | 9.0 | 2 | 11 | 1 | 0 | 0 | 0 | 0 | 3 | 0 | 0 | 0 | 0 | 0 | 0 | 0 | 0 | 0 | 0 | 0 | 10-7 | |

BRENT URBAN'S 2022 GXG POSTSEASON STATISTICS [RAVENS]

| | | | | | | Т | ACKLI | ES | | | II | NTERC | EPT | ONS | ; | | FUM | BLES | S | | | ST | | | MIS | C | | |
|---------|------------|-----|----|---|---|-----|-------|-----|-----|-----|----|-------|-----|-----|----|----|-----|------|-----|----|---|----|----|----|-----|---|-----|-------|
| DATE | OPPONENT | P/S | TK | S | Α | SK | YDS | TFL | YDS | QBH | NO | YDS | LG | TD | PD | FF | FR | TD | YDS | TK | S | Α | FF | FR | S | Α | W/L | SCORE |
| 01/15 | at Bengals | Р | 1 | 1 | 0 | 0.0 | 0.0 | 0 | 0 | 0 | 0 | 0 | 0 | 0 | 0 | 0 | 0 | 0 | 0 | 0 | 0 | 0 | 0 | 0 | 0 | 0 | L | 17-24 |
| 2022 TO | TALS | 1-0 | 1 | 1 | 0 | 0.0 | 0.0 | 0 | 0 | 0 | 0 | 0 | 0 | 0 | 0 | 0 | 0 | 0 | 0 | 0 | 0 | 0 | 0 | 0 | 0 | 0 | 0-1 | |



306

— KEY TRANSACTIONS —

- Placed on Injured Reserve (hamstring) on 1/14/23
- Activated off Injured Reserve on 1/7/23
- Designated to return from Injured Reserve on 12/28/22
- Placed on Injured Reserve (hamstring) on 12/3/22
- Tylan Wallace was selected by the Ravens in the fourth round (131st overall) of the 2021 NFL Draft

— CAREER HIGHLIGHTS —

 Appeared in all 17 games (one start) in his 2021 rookie campaign, contributing primarily on special teams (84 offensive snaps & 278 ST snaps)...Produced 9 ST tackles (4 solo) and 2 KORs for 39 yards, helping Baltimore's special teams rank No. 1 in Football Outsiders' DVOA rating...Added 2 receptions for 23 yards

— PERSONAL —

- Has a twin brother, Tracin, who also played football at Oklahoma State before injuries forced him to retire...Tracin now serves as an assistant wide receivers coach with Oklahoma State
- As infants, he and his brother developed cryptophasia, which is a phenomenon of a language developed by twins that only the two children can understand
- Has been actively involved with volunteering for the My Brother's Keeper program
- First name is pronounced: TIE-luhn

2022: (BALTIMORE RAVENS – 9/0, 0/0, INJURED RESERVE)

• Saw action in nine games, posting 4 receptions for 33 yards

2021: (BALTIMORE RAVENS – 17/1)

- Appeared in all 17 games (one start) in his rookie campaign, contributing primarily on special teams (84 offensive snaps & 278 ST snaps)...Produced 9 ST tackles (4 solo) and 2 KORs for 39 yards, helping Baltimore's special teams rank No. 1 in Football Outsiders' DVOA rating...Added 2 receptions for 23 yards
- Posted a career-long 18-yard grab on third-and-13 during Baltimore's second quarter TD drive at Cin. (12/26)
- Recorded the first catch of his NFL career, gaining 5 yards during the Ravens' third TD drive of the game vs. GB (12/19)
- Made his NFL debut, seeing mostly action on special teams at LV (9/13)

— COLLEGE —

 In 44 career games (30 starts), recorded 205 receptions for 3,434 yards (16.8 avg.) and 26 TDs

- Finished his career ranked second among active FBS players in receiving yards (3,434), third in receiving TDs (26), fifth in receptions (205) and ninth in yards per catch (16.8 avg.)
- Is the 14th OSU player to earn All-America honors in multiple seasons (2020, 2018)
- Posted 14-career 100-yard receiving game, the fifth-most in OSU history
- In OSU's career records, ranks fifth in receiving yards, fifth in receptions, sixth in receiving touchdowns, sixth in yards per catch and seventh in receptions per game...Also ranks ninth all-time in Big 12 receiving yards
- In 2019, his 112.9 receiving yards per game ranked first among all receivers from the Power Five conferences and were fourth in the FBS
- Was one of the NCAA's most dominant receivers as a sophomore in 2018, posting 86 catches for 1,491 yards (17.3) and 12 TDs...His receiving yards were second most in all of college football, while his 12 TDs ranked eighth...Led the Big 12 in receiving yards and was second in receptions
- Earned the following collegiate honors: first-team All-Big 12 (2020, 2018), first-team All-America (2018), second-team All-Big 12 (2019), second-team All-America (2020, 2018), team captain (2020), honorable mention Big 12 Offensive Player of the Year (2020), second-team Academic All-Big 12 (2020, 2018), Biletnikoff Award finalist (2018), Biletnikoff Award semfinalist (2018) and Bob Fenimore Award as the Oklahoma State Team MVP (2018)
- Graduated with degrees in business administration and sports management from Oklahoma State

- HIGH SCHOOL -

- Prepped at South Hills (TX) HS, where he was a standout athlete in football, baseball and track
- Wallace finished his prep career by ranking among the Top 15 players in Texas high school football history in career receptions (182), receiving yards (3,760) and receiving TDs (48)
- His twin brother, Tracin, served as their team's quarterback
- Earned an invite to the Under Armour All-America game following his senior season after tallying 56 receptions for 933 yards and 12 TDs...Also posted 16 rushes for 165 yards and 3 TDs
- Named first-team All-State and district Offensive MVP as a junior after posting 59 receptions for 1,493 yards and 20 TDs...Also had 14 rushes for 172 yards and 2 TDs
- Was an academic All-State honoree and part of the honor roll

16 TYLAN WALLACE

— WALLACE'S COMMUNITY IMPACT —

- Participated in the Baltimore Ravens' annual organization-wide volunteer day to build a state-of-the-art playground and provide significant upgrades at Morrell Park Elementary/Middle School and Recreation Center in Baltimore City (2023)...The construction and renovation project marks a \$200,000 community investment fully funded by the Ravens Foundation, Inc., in partnership with KABOOM!, Heart of America, Baltimore City Public Schools and Baltimore City Recreation and Park
- Visited the Boys and Girls Club to interact with students and pass out holiday gifts (2022)
- Joined teammates to decorate cookies and interact with the families at the Ronald McDonald House of Maryland (2022)
- Participated in Ravens annual Holiday Helpers event at Target to shop for holiday gifts with Baltimore youth in need (2022)
- Joined teammates to sign autographs and play games during the Ravens' A Purple Evening, the team's annual event dedicated to female fans (2022)
- Participated in the organization-wide day of service, Caw to Action a celebration of the NFL's Huddle for 100 initiative (2022)
- Participated in annual Play Like a Raven Football Clinic, hosted at M&T Bank Stadium (2022)
- Hosted Tylan Wallace Football Camp in Fort Worth, Texas (2022)
- Joined community members and teammates in participating in the Ravens' third annual Caw to Action community-wide day of service (2021)
- Joined teammates in celebrating the NFL's Salute to Service initiative by participating in the Ravens' Youth Military Combine for children of service members (2021)

| | | T1 | VI AN 14/A | LI ACCIC NO | , prew | AD CEACO | N BUCUU | ve (DECEIVI | NC CTATI | CTICC | | | |
|--------|--------|------|------------|-------------|-----------|----------------------------|----------|-------------|-----------|-------------|-------|----|----|
| | | I. | YLAN WA | LLACE'S NF | | A <i>K SEASU</i> EIVING | N KUSHII | NG/RELEIVI | NG SIAII | | SHING | | |
| DATE | TEAM | GP | GS | NO. | YDS. | AVG. | LG | TD | NO. | YDS. | AVG. | LG | TD |
| 2021 | Ravens | 17 | 1 | 2 | 23 | 11.5 | 18 | 0 | 0 | 0 | 0.0 | 0 | 0 |
| 2022 | Ravens | 9 | 0 | 4 | 33 | 8.3 | 12 | 0 | 0 | Ö | 0.0 | Ö | 0 |
| NFL TO | TALS | 26 | 1 | 6 | 56 | 9.3 | 18 | 0 | 0 | 0 | 0.0 | 0 | 0 |
| | | | TYLAN VI | VALLACE'S | NFL POST | TSEASON . | RUSHING | /RECEIVING | STATIST | ICS | | | |
| | | | | | RECE | IVING | | | | RU | SHING | | |
| DATE | TEAM | GP | GS | NO. | YDS. | AVG. | LG | TD | NO. | YDS. | AVG. | LG | TD |
| 2022 | Ravens | 0 | 0 | 0 | 0 | 0.0 | 0 | 0 | 0 | 0 | 0.0 | 0 | 0 |
| NFL TO | TALS | 0 | 0 | 0 | 0 | 0.0 | 0 | 0 | 0 | 0 | 0.0 | 0 | 0 |
| | | | TYLA | N WALLACI | E'S NFL F | REGULAR ! | SEASON F | RETURN ST | ATISTICS | | | | |
| | | | KI | CKOFF RETUR | NS | | | | F | UNT RETURN | IS | | |
| DATE | TEAM | RET. | YD | S. AV | G. | LG | TD | NO. | FC | YDS. | AVG. | LG | TD |
| 2021 | Ravens | 2 | 3 | | 9.5 | 24 | 0 | 0 | 0 | 0 | 0.0 | 0 | 0 |
| 2022 | Ravens | 0 | | | 0.0 | 0 | 0 | 0 | 0 | 0 | 0.0 | 0 | 0 |
| NFL TO | TALS | 2 | | 39 19 | 0.5 | 24 | 0 | 0 | 0 | 0 | 0.0 | 0 | 0 |
| | | | TY | LAN WALLA | ACE'S NFI | L POSTSE. | ASON RE | TURN STA1 | ISTICS | | | | |
| | | | KI | CKOFF RETUR | NS | | | | P | OUNT RETURN | IS | | |
| DATE | TEAM | RET. | YD | S. AV | G. | LG | TD | NO. | FC | YDS. | AVG. | LG | TD |
| 2022 | Ravens | 0 | | 0 (| 0.0 | 0 | 0 | 0 | 0 | 0 | 0.0 | 0 | 0 |
| NFL TO | TALS | 0 | | 0 0 |).0 | 0 | 0 | 0 | 0 | 0 | 0.0 | 0 | 0 |
| | | | TYLAN W | ALLACE'S I | NFL REGU | ILAR SEAS | SON SPEC | IAL TEAM | S STATIST | TCS | | | |
| DATE | TEAM | GP | GS | | TK | | S | | A | | FF | | FR |
| 2021 | Ravens | 17 | 1 | | 9 | | 4 | | 5 | | 0 | | 0 |
| 2022 | Ravens | 9 | 0 | | 1 | | 1 | | 0 | | 0 | | 0 |
| NFL TO | TALS | 26 | 1 | | 10 | | 5 | | 5 | | 0 | | 0 |
| | | | TYLAN | WALLACE' | S NFL PO | STSEASO | N SPECIA | L TEAMS S | TATISTIC | S | | | |
| DATE | TEAM | GP | GS | | TK | | S | | A | | FF | | FR |
| 2022 | Ravens | 0 | 0 | | 0 | | 0 | | 0 | | 0 | | 0 |
| NFL TO | TALS | 0 | 0 | | 0 | | 0 | | 0 | | 0 | | 0 |

16 TYLAN WALLACE

TYLAN WALLACE'S SINGLE-GAME HIGHS: RUSHING/RECEIVING

Receptions 1 vs. Miami Dolphins, Sep 18, 2022

...2 more at 1.

Receiving Yards Longest Receptions All-Purpose Yards 18 at Cincinnati Bengals, Dec 26, 2021 18 at Cincinnati Bengals, Dec 26, 2021 57 at Cincinnati Bengals, Dec 26, 2021 Kickoff Returns Kickoff Return Yards Longest Kickoff Return Special Teams Tackles 2 at Cincinnati Bengals, Dec 26, 2021 39 at Cincinnati Bengals, Dec 26, 2021 24 at Cincinnati Bengals, Dec 26, 2021 2 at Cleveland Browns, Dec 12, 2021 ...2 more at 2.

TYLAN WALLACE'S 2022 GXG REGULAR-SEASON STATISTICS (RAVENS)

| | | | | REC | EIVING | | | | RUS | SHING | | | | |
|---------|---------------|-----|-----|------|--------|-----------|-------------|-----------|--------|-------|----|----|------|-------|
| DATE | OPPONENT | P/S | NO. | YDS. | AVG. | LG | TD | NO. | YDS. | AVG. | LG | TD | W/L | SCORE |
| 09/11 | at Jets | Р | 0 | 0 | 0.0 | 0 | 0 | 0 | 0 | 0.0 | 0 | 0 | W | 24-9 |
| 09/18 | Dolphins | Р | 1 | 9 | 9.0 | 9 | 0 | 0 | 0 | 0.0 | 0 | 0 | L | 38-42 |
| 09/25 | at Patriots | Р | 0 | 0 | 0.0 | 0 | 0 | 0 | 0 | 0.0 | 0 | 0 | W | 37-26 |
| 10/02 | Bills | Р | 0 | 0 | 0.0 | 0 | 0 | 0 | 0 | 0.0 | 0 | 0 | L | 20-23 |
| 10/09 | Bengals | Р | 1 | 8 | 8.0 | 8 | 0 | 0 | 0 | 0.0 | 0 | 0 | W | 19-17 |
| 10/16 | at Giants | Р | 1 | 4 | 4.0 | 4 | 0 | 0 | 0 | 0.0 | 0 | 0 | L | 20-24 |
| 10/23 | Browns | | | | | ON | INACTIVE | ELIST | | | | | W | 23-20 |
| 10/27 | at Buccaneers | | | | | | INACTIV | Έ | | | | | W | 27-22 |
| 11/07 | at Saints | | | | | ON | INACTIVE | ELIST | | | | | W | 27-13 |
| 11/20 | Panthers | Р | 0 | 0 | 0.0 | 0 | 0 | 0 | 0 | 0.0 | 0 | 0 | W | 13-3 |
| 11/27 | at Jaguars | Р | 0 | 0 | 0.0 | 0 | 0 | 0 | 0 | 0.0 | 0 | 0 | L | 27-28 |
| 12/04 | Broncos | | | | | IN. | JURED RES | SERVE | | | | | W | 10-9 |
| 12/11 | at Steelers | | | | | IN. | JURED RES | SERVE | | | | | W | 16-14 |
| 12/17 | at Browns | | | | | IN. | JURED RES | SERVE | | | | | L | 3-13 |
| 12/24 | Falcons | | | | | IN. | JURED RES | SERVE | | | | | W | 17-9 |
| 01/01 | Steelers | | | | INJURI | ED RESERV | 'E - DESIGI | NATED FOR | RETURN | | | | L | 13-16 |
| 01/08 | at Bengals | Р | 1 | 12 | 12.0 | 12 | 0 | 0 | 0 | 0.0 | 0 | 0 | L | 16-27 |
| 2022 TC | TALS | 9-0 | 4 | 33 | 8.3 | 12 | 0 | 0 | 0 | 0.0 | 0 | 0 | 10-7 | |

TYLAN WALLACE'S 2022 GXG POSTSEASON STATISTICS (RAVENS)

| | | | | REC | EIVING | | | | RU | SHING | | | | |
|---------|------------|-----|-----|------|--------|----|-----------|-------|------|-------|----|----|-----|-------|
| DATE | OPPONENT | P/S | NO. | YDS. | AVG. | LG | TD | NO. | YDS. | AVG. | LG | TD | W/L | SCORE |
| 01/15 | at Bengals | | | | | IN | JURED RES | SERVE | | | | | L | 17-24 |
| 2022 TO | PIATO | 0-0 | Λ | Λ | 0.0 | Λ | Λ | n | Λ | 0.0 | Λ | n | N-1 | |

TYLAN WALLACE'S 2022 GXG REGULAR-SEASON STATISTICS (RAVENS)

ST

| | | | | | 31 | | | | |
|---------|---------------|-----|----|---------------|--------------------|------------|----|------|-------|
| DATE | OPPONENT | P/S | TK | S | A | FF | FR | W/L | SCORE |
| 09/11 | at Jets | Р | 0 | 0 | 0 | 0 | 0 | W | 24-9 |
| 09/18 | Dolphins | Р | 0 | 0 | 0 | 0 | 0 | L | 38-42 |
| 09/25 | at Patriots | Р | 0 | 0 | 0 | 0 | 0 | W | 37-26 |
| 10/02 | Bills | Р | 0 | 0 | 0 | 0 | 0 | L | 20-23 |
| 10/09 | Bengals | Р | 0 | 0 | 0 | 0 | 0 | W | 19-17 |
| 10/16 | at Giants | Р | 0 | 0 | 0 | 0 | 0 | L | 20-24 |
| 10/23 | Browns | | | (| ON INACTIVE LIST | | | W | 23-20 |
| 10/27 | at Buccaneers | | | | INACTIVE | | | W | 27-22 |
| 11/07 | at Saints | | | (| ON INACTIVE LIST | | | W | 27-13 |
| 11/20 | Panthers | Р | 0 | 0 | 0 | 0 | 0 | W | 13-3 |
| 11/27 | at Jaguars | Р | 0 | 0 | 0 | 0 | 0 | L | 27-28 |
| 12/04 | Broncos | | | I | NJURED RESERVE | | | W | 10-9 |
| 12/11 | at Steelers | | | I | NJURED RESERVE | | | W | 16-14 |
| 12/17 | at Browns | | | I | NJURED RESERVE | | | L | 3-13 |
| 12/24 | Falcons | | | I | NJURED RESERVE | | | W | 17-9 |
| 01/01 | Steelers | | | INJURED RESEI | RVE - DESIGNATED F | FOR RETURN | | L | 13-16 |
| 01/08 | at Bengals | Р | 1 | 1 | 0 | 0 | 0 | L | 16-27 |
| 2022 TO | TALS | 9-0 | 1 | 1 | 0 | 0 | 0 | 10-7 | |

TYLAN WALLACE'S 2022 GXG POSTSEASON STATISTICS (RAVENS)

ST

| DATE | OPPONENT | P/S | TK | S | A | FF | FR | W/L | SCORE |
|---------|------------|-----|----|--------|------------|----|----|-----|-------|
| 01/15 | at Bengals | | | INJURE | ED RESERVE | | | L | 17-24 |
| 2022 TO | TALS | | 0 | 0 | 0 | 0 | 0 | 0-1 | |

— KEY TRANSACTIONS —

- Signed from Baltimore's practice squad to the 53-man roster on 1/14/23
- Activated from the practice squad (standard elevation) on 10/16/22 (at NYG), 12/4/22 (vs. Den.) and 12/11/22 (at Pit.)
- Waived by Baltimore on 8/30/22 and signed to the team's practice squad on 8/31/22
- Placed on Injured Reserve (foot) on 11/26/21
- Signed with the Ravens as an undrafted rookie free agent on 5/13/21

— CAREER HIGHLIGHTS —

- In 2021, saw action in three games (22 special teams snaps and 7 defensive snaps) before suffering a foot injury in practice and missing the remainder of his rookie campaign
- Was the only 2021 undrafted rookie to make Baltimore's initial 53-man roster

— PERSONAL —

 Originally committed to play at LSU before ultimately flipping his commitment and choosing to play at TCU

2022: (BALTIMORE RAVENS – 3/0, 1/0)

 Played in three games, seeing action on defense and special teams...Spent most of the 2022 season on the Ravens' practice squad

2021: (BALTIMORE RAVENS – 3/0, INJURED RESERVE)

 Saw action in three games (22 special teams snaps and 7 defensive snaps) before suffering a foot injury in practice and missing the remainder of his rookie campaign

— COLLEGE —

- Over his three-year (2018-20) career at TCU, played in 26 games (15 starts), registering 86 tackles (62 solo), 12 PD, 5 INTs and 1.5 TFL
- Started all 10 games at safety in 2020, finishing seventh on the team with 37 tackles (25 solo) and third with 5 PD...Recorded at least 4 tackles in six games, including a season-best 7 stops in a 34-18 win over Texas Tech...Earned honorable mention All-Big 12 honors
- In 2019, appeared in 12 games (five starts) and was ranked by *Pro Football Focus* as the nation's second-highest graded safety, behind only teammate Trevon Moehrig... *PFF* recorded him allowing just 5 catches out of 265 snaps in coverage, while forcing 7 PD...Led TCU and ranked second nationally among freshmen with 5 INTs...His 5 INTs also tied for third in the Big 12 and seventh nationally
- Named Big 12 Defensive Freshman of the Year (2019), FWAA
 Freshman All-American (2019) and Freshmen All-American by
 The Athletic (2019)
- Played in four games during his redshirt season in 2018, while he transitioned to safety
- Majored in criminal justice at TCU

- HIGH SCHOOL -

- Prepped at Evangel Christian Academy (Shreveport, LA), where he was a star defensive back for the Eagles...As a sophomore, received his school's Defensive Player of the Year award
- Was three-star recruit as a senior and the No. 5 safety in Louisiana and No. 45 prospect in the nation...Contributed on both offense and defense, helping the team to an 8-2 record



29 AR'DARIUS WASHINGTON



— WASHINGTON'S COMMUNITY IMPACT —

- Participated in Ravens annual Holiday Helpers event at Target to shop for holiday gifts with Baltimore youth in need (2022)
- Joined teammates to distribute Thanksgiving turkeys and sides to community members in Baltimore (2022)
- Participated in the Baltimore Ravens' annual organization-wide volunteer day to establish new educational spaces at Baltimore City's Franklin Square Elementary/Middle School (2022)
- Attended Centenary Football Camp alongside other NFL players (2022)
- Participated in the team's inaugural year of *Purple Rising*, celebrating high school female athletics, by surprising varsity volleyball teams from Howard County (2021)
- Joined community members and teammates in participating in the Ravens' third Annual Caw to Action day of service (2021)
- Joined teammates Marcus Peters and Ronnie Stanley at their Thanksgiving distributions, providing turkeys and sides to families in need (2021)

| | | , | AR'DAF | JIIIC | W | ۸CL | JINCT | TON'S | NEI | DECI | II AD | CEAC | enn n | EEE | NGIL | /E G1 | ΓΛΤΙ | etir | יכ | | | | | | | | |
|--------|--------|----|--------|---------|---|-----|---------|-------|-------|-------|--------|-------|---------|------|-------|-------|------|------------|------|-----|----|---|----|----|----|-----|----|
| | | • | AN DAI | IIUJ | VV/ | 131 | IIINU I | UIV J | IVI L | KLUL | JLAN . | JLML | ם אוטוע | LI L | Nelly | LJ | AII | JIIL | U | | | | | | | | |
| | | | | | | | T/ | ACKLE | S | | | I | NTERC | EPTI | ONS | | | FUM | BLES | | | | ST | | | MIS | 3C |
| DATE | TEAM | GP | GS | TK | S | Α | TFL | YDS | SK | YDS | QBH | NO | YDS | LG | TD | PD | FF | FR | TD | YDS | TK | S | Α | FF | FR | S | Α |
| 2021 | Ravens | 3 | 0 | 0 | 0 | 0 | 0 | 0 | 0.0 | 0.0 | 0 | 0 | 0 | 0 | 0 | 0 | 0 | 0 | 0 | 0 | 1 | 0 | 1 | 0 | 0 | 0 | 0 |
| 2022 | Ravens | 3 | 0 | 1 | 1 | 0 | 0 | 0 | 0.0 | 0.0 | 0 | 0 | 0 | 0 | 0 | 0 | 0 | 0 | 0 | 0 | 1 | 1 | 0 | 0 | 0 | 0 | 0 |
| NFL TO | TALS | 6 | 0 | 1 | 1 | 0 | 0 | 0 | 0.0 | 0.0 | 0 | 0 | 0 | 0 | 0 | 0 | 0 | 0 | 0 | 0 | 2 | 1 | 1 | 0 | 0 | 0 | 0 |
| | | | | | | | | | | | | | | | | | | | | | | | | | | | |
| | | | ΔΡ'Π | ΔRII | 15 1 | NΔ | SHIN | ICTN | 'S N | FL PO | ISTSF | 'ASNI | V NFF | FNS | IVF | STA' | TIST | ICS. | | | | | | | | | |
| | | | All D | <i></i> | ,,,,,,,,,,,,,,,,,,,,,,,,,,,,,,,,,,,,,,, | /// | | | • N | | UIUL | 700I | · DL | LIVE | "''- | חוט | | 100 | | | | | | | | | |
| | | | | | | | T/ | ACKLE | S | | | I | NTERC | EPTI | ONS | | | FUM | BLES | | | | ST | | | MIS | 3C |
| DATE | TEAM | GP | GS | TK | S | Α | TFL | YDS | SK | YDS | QBH | NO | YDS | LG | TD | PD | FF | FR | TD | YDS | TK | S | Α | FF | FR | S | Α |
| 2022 | Ravens | 1 | 0 | 0 | 0 | 0 | 0 | 0 | 0.0 | 0.0 | 0 | 0 | 0 | 0 | 0 | 0 | 0 | 0 | 0 | 0 | 0 | 0 | 0 | 0 | 0 | 0 | 0 |
| NFL TO | PIAT | 1 | 0 | 0 | 0 | 0 | 0 | 0 | 0.0 | 0.0 | 0 | 0 | 0 | 0 | 0 | 0 | 0 | 0 | 0 | 0 | 0 | 0 | 0 | 0 | 0 | 0 | 0 |

AR'DARIUS WASHINGTON'S SINGLE-GAME HIGHS: DEFENSIVE

Total Tackles 1 at Pittsburgh Steelers, Dec 11, 2022 **Solo Tackles** 1 at Pittsburgh Steelers, Dec 11, 2022 **Special Teams Tackles**

1 vs. Indianapolis Colts, Oct 11, 2021

AR'DARIUS WASHINGTON'S 2022 GXG REGULAR-SEASON STATISTICS (RAVENS)

| | AN DANIES WASHINGTON | | | | | | | | | | D/\\ | J 11.L.UU | L/ 1/1 | OL/ | | | | ,,,,,, | | | , | | | | | | |
|------------------|----------------------|-----|----|---|---|-----|------|-----|------|-------|------|-----------|--------|------|-----|-------|------|--------|----|---|----|----|----|-------|----|------|-------|
| | | | | | | Т | ACKL | ES | | | | INTERC | EPTI(| ONS | | FU | MBLE | S | | | ST | | | MIS | SC | | |
| DATE | OPPONENT | P/S | TK | S | Α | SK | YDS | TFL | YDS | QBH | NC | YDS | LG | TD P | D F | FF FI | ≀ TD | YDS | TK | S | Α | FF | FR | S | Α | W/L | SCORE |
| 09/11 | at Jets | | | | | | | | | | | PRAC | CTICE | SQU/ | νD | | | | | | | | | | | W | 24-9 |
| 09/18 | Dolphins | | | | | | | | | | | PRAC | CTICE | SQU/ | ۱D | | | | | | | | | | | L | 38-42 |
| 09/25 | at Patriots | | | | | | | | | | | PRAC | CTICE | SQU/ | ۱D | | | | | | | | | | | W | 37-26 |
| 10/02 | Bills | | | | | | | | | | | PRAC | CTICE | SQUA | νD | | | | | | | | | | | L | 20-23 |
| 10/09 | Bengals | | | | | | | | | | | PRAC | CTICE | SQU/ | ۱D | | | | | | | | | | | W | 19-17 |
| 10/16 | at Giants | Р | 0 | 0 | 0 | 0.0 | 0.0 | 0 | 0 | 0 | (| 0 0 | 0 | 0 | 0 | 0 (| 0 (| 0 | 0 | 0 | 0 | 0 | 0 | 0 | 0 | L | 20-24 |
| 10/23 | Browns | | | | | | | | | | | PRAC | CTICE | SQUA | D | | | | | | | | | | | W | 23-20 |
| 10/27 | at Buccaneers | | | | | | | | | | | PRAC | CTICE | SQUA | νD | | | | | | | | | | | W | 27-22 |
| 11/07 | at Saints | | | | | | | | | | | PRAC | CTICE | SQUA | νD | | | | | | | | | | | W | 27-13 |
| 11/20 | Panthers | | | | | | | | | | | PRAC | CTICE | SQUA | νD | | | | | | | | | | | W | 13-3 |
| 11/27 | at Jaguars | | | | | | | | | | | PRAC | CTICE | SQU/ | ۱D | | | | | | | | | | | L | 27-28 |
| 12/04 | Broncos | Р | 0 | 0 | 0 | 0.0 | 0.0 | 0 | 0 | 0 | (| 0 0 | 0 | 0 | 0 | 0 (| 0 (| 0 | 0 | 0 | 0 | 0 | 0 | 0 | 0 | W | 10-9 |
| 12/11 | at Steelers | Р | 1 | 1 | 0 | 0.0 | 0.0 | 0 | 0 | 0 | (| 0 0 | 0 | 0 | 0 | 0 (| 0 (| 0 | 1 | 1 | 0 | 0 | 0 | 0 | 0 | W | 16-14 |
| 12/17 | at Browns | | | | | | | | | | | PRAC | CTICE | SQUA | D | | | | | | | | | | | L | 3-13 |
| 12/24 | Falcons | | | | | | | | | | | PRAC | CTICE | SQUA | νD | | | | | | | | | | | W | 17-9 |
| 01/01 | Steelers | | | | | | | | | | | PRAC | CTICE | SQUA | νD | | | | | | | | | | | L | 13-16 |
| 01/08 at Bengals | | | | | | | | | PRAC | CTICE | SQUA | ١D | | | | | | | | | | | L | 16-27 | | | |
| 2022 TO | TALS | 3-0 | 1 | 1 | 0 | 0.0 | 0.0 | 0 | 0 | 0 | (| 0 0 | 0 | 0 | 0 | 0 (|) 0 | 0 | 1 | 1 | 0 | 0 | 0 | 0 | 0 | 10-7 | |

AR'DARIUS WASHINGTON'S 2022 GXG POSTSEASON STATISTICS (RAVENS)

| | | | | | | Т | ACKL | ES | | | II | NTERC | EPT | IONS | ; | | FUM | BLES | 3 | | | ST | | | MIS | SC | | |
|---------|------------|-----|----|---|---|-----|------|-----|-----|-----|----|-------|-----|------|----|----|-----|------|-----|----|---|----|----|----|-----|----|-----|-------|
| DATE | OPPONENT | P/S | TK | S | Α | SK | YDS | TFL | YDS | QBH | NO | YDS | LG | TD | PD | FF | FR | TD | YDS | TK | S | Α | FF | FR | S | Α | W/L | SCORE |
| 01/15 | at Bengals | Р | 0 | 0 | 0 | 0.0 | 0.0 | 0 | 0 | 0 | 0 | 0 | 0 | 0 | 0 | 0 | 0 | 0 | 0 | 0 | 0 | 0 | 0 | 0 | 0 | 0 | L | 17-24 |
| 2022 TC | OTALS | 1-0 | 0 | 0 | 0 | 0.0 | 0.0 | 0 | 0 | 0 | 0 | 0 | 0 | 0 | 0 | 0 | 0 | 0 | 0 | 0 | 0 | 0 | 0 | 0 | 0 | 0 | 0-1 | |

— KEY TRANSACTIONS —

 Was selected by the Ravens in the fifth round (170th overall) of the 2020 NFL Draft

— CAREER HIGHLIGHTS —

- Started nine of 17 games in 2022, registering a career-high 49 tackles (25 solo), while adding 2 TFL, 1 sack, 4 QBHs and 6 PD...Helped Baltimore's defense rank in the Top 5 in four categories: No. 3 in points allowed per game (18.5), No. 3 in defensive red zone TD% (46.4), No. 3 in rushing yards per game (92.1) and No. 4 in third-down efficiency (34.9%)
- In 2021, played in 14 games (two starts), registering 16 tackles, 2 TFL, his first-career sack and 3 QBHs...Helped Baltimore rank No. 1 in run defense (84.5 ypg)
- Appeared in eight games as a rookie in 2020, notching 2 tackles...Helped Baltimore's defense rank No. 2 in both points allowed (18.9) and third-down efficiency (34.0%)
- Made his NFL debut and recorded his first-career tackle in the season-opening win vs. Cle. (9/13/20)

- PERSONAL -

- Is one of seven siblings
- Wants to be a football coach when his playing career ends and model his coaching style after his HS coach, John King
- Majored in human sciences

2022: (BALTIMORE RAVENS – 17/9, 1/0)

- Started nine of 17 games, registering a career-high 49 tackles, while adding 2 TFL, 1 sack, 4 QBHs and 6 PD...Helped Baltimore's defense rank in the Top 5 in four categories: No. 3 in points allowed per game (18.5), No. 3 in defensive red zone TD% (46.4), No. 3 in rushing yards per game (92.1) and No. 4 in third-down efficiency (34.9%)
- Registered 3 tackles and a half-sack at Cin. in the Wild Card Playoff (1/15), helping hold the Bengals to 234 total yards
- Produced a career-high-tying 5 tackles in the 17-9 win vs. At. (12/24)...Baltimore's defense held Atlanta to 5-of-14 (35.7%) on third down and 1-of-4 (25%) on fourth down, while allowing zero touchdowns on four red zone trips
- Tallied 1 QBH and 1 PD to force a Pittsburgh punt in the 16-14 win at Pit. (12/11)...Baltimore's defense held Pittsburgh to 65 rushing yards (3.3 avg.), while adding 3 INTs to tie a season high (Week 3 New England)
- Registered a career-high 5 tackles (3 solo) and his secondcareer sack (-8 yards) at Jax. (11/27)...Baltimore's defense limited Jacksonville to 38 rushing yards on 20 carries, marking its fourth-consecutive game holding opponents under 50 rushing yards

- Recorded 3 total tackles and 1 PD in the 13-3 win vs. Car. (11/20)...His fourth-quarter pass deflection led to OLB Jason Pierre-Paul's game-sealing INT...Baltimore's defense permitted season lows in points (3), total yards (205), rushing yards (36) and yards per play (3.8), while registering 4 sacks and 3 takeaways (2 INTs & 1 FR)
- Notched 2 PD in the 27-22 win at TB (10/27), marking his first career game with multiple PD...Baltimore's defense limited Tampa Bay to 4-of-13 (30.8%) on third down
- Tallied his career single-game highs in total tackles (4) and solo tackles (3) in the 37-26 win at NE (9/25)...Baltimore's defense forced 4 turnovers (3 in the fourth quarter) for the first time since 2017 (12/17 at Cle.) and limited New England to 2-of-9 (22.2%) on third down

2021: (BALTIMORE RAVENS – 14/2)

- Played in 14 games (two starts), registering 16 tackles, 2 TFL, his first-career sack and 3 QBHs... Helped Baltimore rank No. 1 in run defense (84.5 ypg)
- Registered 3 tackles (tying a career high) and posted his firstcareer sack vs. Cin. (12/26)
- Posted 3 tackles and 1 QBH vs. Cle. (12/12), as Baltimore's defense held the Browns to 0 points and just 95 yards in the second half
- Tallied 2 tackles (1 solo) in his first-career NFL start in the 19-17 win at Det. (9/26)

2020: (BALTIMORE RAVENS – 8/0, 0/0)

- Saw action in eight games as a rookie in 2020, notching 2 tackles...Helped Baltimore's defense rank No. 2 in both points allowed (18.9) and third-down efficiency (34.0%)
- Made his NFL debut and recorded his first-career tackle in the season-opening win vs. Cle. (9/13/20)...Baltimore's defense limited Cleveland to 0-for-3 on fourth down and 3of-12 (25%) on third down

— COLLEGE —

- Finished his career with 138 tackles (82 solo), 15.5 TFL, 8.5 sacks (-50 yards), 2 PD, 1 FF and 1 FR
- Played in all 49 games (38 starts) for the Red Raiders over four seasons (2016-19)
- Led the Texas Tech defensive line in tackles with 39 in 2019 and 41 in 2018...Led all Red Raider interior D-linemen with a career-high 44 tackles in 2017
- Participated in the NFLPA Collegiate Bowl at historic Rose Bowl Stadium after his senior season
- Played in the Reese's Senior Bowl, becoming the first Red Raider D-lineman since Montae Reagor (1999) to do so

96 Broderick Washington

 Was named honorable mention All-Big 12 by coaches (2017-19) and earned team captain honors in 2018 and 2019

— HIGH SCHOOL —

- Attended Longview (TX) HS, where he won a state title and was an All-District and honorable mention All-State selection
- Three-star prospect by Scout.com, ESPN and 247Sports
- Selected to play in the 2015 FCA Heart of a Champion All-Star Game



Sacks

— WASHINGTON'S COMMUNITY IMPACT —

- Hosted inaugural youth football camp in his hometown of Longview, Texas (2023)...Over 200 young athletes participated in football drills
- Joined teammates to distribute Thanksgiving turkeys and sides to community members in Baltimore (2022)
- Participated in the organization-wide day of service, Caw to Action a celebration of the NFL's Huddle for 100 initiative (2022)
- Participated in the Baltimore Ravens' annual organization-wide volunteer day to establish new educational spaces at Baltimore City's Franklin Square Elementary/Middle School (2022)...Fully funded by the Ravens Foundation, Inc., the \$200,000 investment project featured multiple renovations with the goal to provide inspiring and engaging learning spaces in Baltimore City...The event was coordinated in partnership with Heart of America, a national nonprofit focused on educational equity through space transformation and resource distribution
- Distributed coats and cold-weather gear to individuals at the Helping Up Mission addiction and homeless shelter (2021)

| | | E | 3RODEI | RICK | W. | \SHI | NGTO | IN'S I | VFL F | REGUL | AR S | EASL | IN DE | FEN | SIVE | ST. | ATIS | TIC | 5 | | | | | | | | |
|--------|--------|----|--------|------|----|------|------|--------|-------|-------|------|------|-------|------|------|-----|------|-----|------|-----|----|---|----|----|----|-----|----|
| | | | | | | | TA | CKLES | | | | II | NTERC | EPTI | ONS | | | FUM | BLES | | | | ST | | | MIS | sc |
| DATE | TEAM | GP | GS | TK | S | Α | TFL | YDS | SK | YDS | QBH | NO | YDS | LG | TD | PD | FF | FR | TD | YDS | TK | S | Α | FF | FR | S | I |
| 2020 | Ravens | 8 | 0 | 2 | 0 | 2 | 0 | 0 | 0.0 | 0.0 | 0 | 0 | 0 | 0 | 0 | 0 | 0 | 0 | 0 | 0 | 0 | 0 | 0 | 0 | 0 | 0 | (|
| 2021 | Ravens | 14 | 2 | 16 | 8 | 8 | 2 | 10 | 1.0 | 10.0 | 3 | 0 | 0 | 0 | 0 | 0 | 0 | 0 | 0 | 0 | 0 | 0 | 0 | 0 | 0 | 0 | (|
| 2022 | Ravens | 17 | 9 | 49 | 25 | 24 | 2 | 8 | 1.0 | 8.0 | 4 | 0 | 0 | 0 | 0 | 6 | 0 | 0 | 0 | 0 | 0 | 0 | 0 | 0 | 0 | 0 | (|
| NFL TO | TALS | 39 | 11 | 67 | 33 | 34 | 4 | 18 | 2.0 | 18.0 | 7 | 0 | 0 | 0 | 0 | 6 | 0 | 0 | 0 | 0 | 0 | 0 | 0 | 0 | 0 | 0 | (|

| | | | BROL | JERI | CK | WA | ASHIN | IGTON | l'S N | FL PO | ISTSE | A50 | N DEF | ENS | IVE | STA | TIST | 'ICS | | | | | | | | | |
|--------|--------|----|------|------|----|----|-------|--------|-------|-------|-------|-----|-------|------|-----|-----|------|------|------|-----|----|---|----|----|----|-----|---|
| | | | | | | | T/ | ACKLES | S | | | II | NTERC | EPTI | ONS | | | FUM | BLES | | | | ST | | | MIS | C |
| DATE | TEAM | GP | GS | TK | S | A | TFL | YDS | SK | YDS | QBH | NO | YDS | LG | TD | PD | FF | FR | TD | YDS | TK | S | Α | FF | FR | S | Α |
| 2020 | Ravens | 0 | 0 | 0 | 0 | 0 | 0 | 0 | 0.0 | 0.0 | 0 | 0 | 0 | 0 | 0 | 0 | 0 | 0 | 0 | 0 | 0 | 0 | 0 | 0 | 0 | 0 | 0 |
| 2022 | Ravens | 1 | 0 | 3 | 1 | 2 | 0 | 0 | 0.5 | 1.0 | 1 | 0 | 0 | 0 | 0 | 0 | 0 | 0 | 0 | 0 | 0 | 0 | 0 | 0 | 0 | 0 | 0 |
| NFL TO | ΓALS | 1 | 0 | 3 | 1 | 2 | 0 | 0 | 0.5 | 1.0 | 1 | 0 | 0 | 0 | 0 | 0 | 0 | 0 | 0 | 0 | 0 | 0 | 0 | 0 | 0 | 0 | 0 |

BRODERICK WASHINGTON'S SINGLE-GAME HIGHS: DEFENSIVE

Total Tackles 5 vs. Pittsburgh Steelers, Jan 01, 2023 **Passes Defensed** 2 at Tampa Bay Buccaneers, Oct 27, 2022

...2 more at 5. **Tackles For Loss**

1 at Jacksonville Jaguars, Nov 27, 2022 3 at Jacksonville Jaguars, Nov 27, 2022 **Solo Tackles** ...3 more at 1.

...1 more at 3.

1.0 at Cincinnati Bengals, Dec 26, 2021

Broderick Washington's Single-Game Highs - Postseason: Defensive

3 at Cincinnati Bengals, Jan 15, 2023 1 at Cincinnati Bengals, Jan 15, 2023 **Total Tackles Solo Tackles**

VETERANS

96 BRODERICK WASHINGTON

BRODERICK WASHINGTON'S 2022 GXG REGULAR-SEASON STATISTICS (RAVENS)

| | | | | | | TA | CKLES | 3 | | | IN | TERC | EPTI | ONS | | ı | FUME | BLES | ; | | ; | ST | | | MIS | C | | |
|---------|---------------|------|----|----|----|-----|-------|-----|-----|-----|----|------|------|-----|----|----|------|------|-----|----|---|----|----|----|-----|---|------|-------|
| DATE | OPPONENT | P/S | TK | S | A | SK | YDS | TFL | YDS | QBH | NO | YDS | LG | TD | PD | FF | FR | TD | YDS | TK | S | Α | FF | FR | S | Α | W/L | SCORE |
| 09/11 | at Jets | Р | 0 | 0 | 0 | 0.0 | 0.0 | 0 | 0 | 1 | 0 | 0 | 0 | 0 | 1 | 0 | 0 | 0 | 0 | 0 | 0 | 0 | 0 | 0 | 0 | 0 | W | 24-9 |
| 09/18 | Dolphins | Р | 2 | 2 | 0 | 0.0 | 0.0 | 1 | 0 | 0 | 0 | 0 | 0 | 0 | 0 | 0 | 0 | 0 | 0 | 0 | 0 | 0 | 0 | 0 | 0 | 0 | L | 38-42 |
| 09/25 | at Patriots | Р | 4 | 3 | 1 | 0.0 | 0.0 | 0 | 0 | 0 | 0 | 0 | 0 | 0 | 0 | 0 | 0 | 0 | 0 | 0 | 0 | 0 | 0 | 0 | 0 | 0 | W | 37-26 |
| 10/02 | Bills | S | 1 | 0 | 1 | 0.0 | 0.0 | 0 | 0 | 0 | 0 | 0 | 0 | 0 | 0 | 0 | 0 | 0 | 0 | 0 | 0 | 0 | 0 | 0 | 0 | 0 | L | 20-23 |
| 10/09 | Bengals | Р | 3 | 2 | 1 | 0.0 | 0.0 | 0 | 0 | 0 | 0 | 0 | 0 | 0 | 0 | 0 | 0 | 0 | 0 | 0 | 0 | 0 | 0 | 0 | 0 | 0 | W | 19-17 |
| 10/16 | at Giants | Р | 3 | 1 | 2 | 0.0 | 0.0 | 0 | 0 | 0 | 0 | 0 | 0 | 0 | 0 | 0 | 0 | 0 | 0 | 0 | 0 | 0 | 0 | 0 | 0 | 0 | L | 20-24 |
| 10/23 | Browns | Р | 2 | 1 | 1 | 0.0 | 0.0 | 0 | 0 | 0 | 0 | 0 | 0 | 0 | 0 | 0 | 0 | 0 | 0 | 0 | 0 | 0 | 0 | 0 | 0 | 0 | W | 23-20 |
| 10/27 | at Buccaneers | S | 3 | 1 | 2 | 0.0 | 0.0 | 0 | 0 | 0 | 0 | 0 | 0 | 0 | 2 | 0 | 0 | 0 | 0 | 0 | 0 | 0 | 0 | 0 | 0 | 0 | W | 27-22 |
| 11/07 | at Saints | S | 3 | 2 | 1 | 0.0 | 0.0 | 0 | 0 | 0 | 0 | 0 | 0 | 0 | 0 | 0 | 0 | 0 | 0 | 0 | 0 | 0 | 0 | 0 | 0 | 0 | W | 27-13 |
| 11/20 | Panthers | S | 3 | 1 | 2 | 0.0 | 0.0 | 0 | 0 | 0 | 0 | 0 | 0 | 0 | 1 | 0 | 0 | 0 | 0 | 0 | 0 | 0 | 0 | 0 | 0 | 0 | W | 13-3 |
| 11/27 | at Jaguars | S | 5 | 3 | 2 | 1.0 | 8.0 | 1 | 8 | 1 | 0 | 0 | 0 | 0 | 0 | 0 | 0 | 0 | 0 | 0 | 0 | 0 | 0 | 0 | 0 | 0 | L | 27-28 |
| 12/04 | Broncos | S | 2 | 1 | 1 | 0.0 | 0.0 | 0 | 0 | 0 | 0 | 0 | 0 | 0 | 0 | 0 | 0 | 0 | 0 | 0 | 0 | 0 | 0 | 0 | 0 | 0 | W | 10-9 |
| 12/11 | at Steelers | S | 2 | 2 | 0 | 0.0 | 0.0 | 0 | 0 | 1 | 0 | 0 | 0 | 0 | 1 | 0 | 0 | 0 | 0 | 0 | 0 | 0 | 0 | 0 | 0 | 0 | W | 16-14 |
| 12/17 | at Browns | Р | 4 | 1 | 3 | 0.0 | 0.0 | 0 | 0 | 0 | 0 | 0 | 0 | 0 | 0 | 0 | 0 | 0 | 0 | 0 | 0 | 0 | 0 | 0 | 0 | 0 | L | 3-13 |
| 12/24 | Falcons | S | 5 | 2 | 3 | 0.0 | 0.0 | 0 | 0 | 0 | 0 | 0 | 0 | 0 | 0 | 0 | 0 | 0 | 0 | 0 | 0 | 0 | 0 | 0 | 0 | 0 | W | 17-9 |
| 01/01 | Steelers | S | 5 | 2 | 3 | 0.0 | 0.0 | 0 | 0 | 0 | 0 | 0 | 0 | 0 | 1 | 0 | 0 | 0 | 0 | 0 | 0 | 0 | 0 | 0 | 0 | 0 | L | 13-16 |
| 01/08 | at Bengals | Р | 2 | 1 | 1 | 0.0 | 0.0 | 0 | 0 | 1 | 0 | 0 | 0 | 0 | 0 | 0 | 0 | 0 | 0 | 0 | 0 | 0 | 0 | 0 | 0 | 0 | L | 16-27 |
| 2022 TO | TALS | 17-9 | 49 | 25 | 24 | 1.0 | 8.0 | 2 | 8 | 4 | 0 | 0 | 0 | 0 | 6 | 0 | 0 | 0 | 0 | 0 | 0 | 0 | 0 | 0 | 0 | 0 | 10-7 | |

BRODERICK WASHINGTON'S 2022 GXG POSTSEASON STATISTICS [RAVENS]

| | | | | | | T | ACKL | ES | | | II | NTERC | EPT | ONS | ; | | FUM | BLES | 3 | | | ST | | | MIS | SC | | |
|---------|------------|-----|----|---|---|-----|------|-----|-----|-----|----|-------|-----|-----|----|----|-----|------|-----|----|---|----|----|----|-----|----|-----|-------|
| DATE | OPPONENT | P/S | TK | S | Α | SK | YDS | TFL | YDS | QBH | NO | YDS | LG | TD | PD | FF | FR | TD | YDS | TK | S | Α | FF | FR | S | A | W/L | SCORE |
| 01/15 | at Bengals | Р | 3 | 1 | 2 | 0.5 | 1.0 | 0 | 0 | 1 | 0 | 0 | 0 | 0 | 0 | 0 | 0 | 0 | 0 | 0 | 0 | 0 | 0 | 0 | 0 | 0 | L | 17-24 |
| 2022 TO | TALS | 1-0 | 3 | 1 | 2 | 0.5 | 1.0 | 0 | 0 | 1 | 0 | 0 | 0 | 0 | 0 | 0 | 0 | 0 | 0 | 0 | 0 | 0 | 0 | 0 | 0 | 0 | 0-1 | |



— KEY TRANSACTIONS —

- Re-signed with the Ravens on 4/6/23
- Re-signed with the Ravens on 4/18/22
- Re-signed with the Ravens on 4/19/21
- Signed to Baltimore's 53-man roster from the practice squad on 11/7/20
- Activated from the practice squad (standard elevation) on 10/18/20 (at Phi.) and 11/1/20 (vs. Pit.)
- Placed on Practice Squad Injured Reserve on 9/15/20
- Signed to the Ravens' practice squad on 9/6/20
- Waived by Baltimore on 9/5/20
- Signed with the Ravens as a undrafted rookie free agent on 5/6/20

— CAREER HIGHLIGHTS —

- In 2021, saw action in 16 games primarily on special teams, where he produced the team's second-most ST tackles (9, tied, Tylan Wallace) and helped Baltimore's unit rank No. 1 in Football Outsiders' DVOA rating...Added 4 tackles on defense, helping Baltimore rank No. 1 in run defense (84.5 ypg)
- Played in eight games as a rookie in 2020, primarily on special teams, producing 4 special teams tackles for a unit that allowed only 5.7 yards per punt return (fourth in the NFL) and 21.1 yards per kickoff return (10th)
- Made his NFL debut and produced 1 ST tackle in the 30-28 win at Phi. (10/18/20)

- PERSONAL -

- After Welch arrived for fall camp as a freshman at lowa, he was discussed as a potential tight end option
- Was one of only 52 students in his HS graduating class

2022: (BALTIMORE RAVENS – 17/0, 0/0)

- Appeared primarily on special teams in all 17 games, recording 2 ST tackles and helping Baltimore's special teams rank No. 3 in Football Outsiders' DVOA rating
- Saw action on a team-high 85% of special teams snaps in the 24-9 season-opening win at NYJ (9/11)

2021: (BALTIMORE RAVENS – 16/0)

- Saw action in 16 games primarily on special teams, where he produced the team's second-most ST tackles (9, tied, Tylan Wallace) and helped Baltimore's unit rank No. 1 in Football Outsiders' DVOA rating...Added 4 tackles on defense, helping Baltimore rank No. 1 in run defense (84.5 ypg)
- Saw action on a season-high 10 defensive snaps and posted 1 tackle in the 16-10 win vs. Cle. (11/28), as Baltimore limited the Browns to a season-low 40 rushing yards

2020: (BALTIMORE RAVENS – 10/0, 2/0)

- Played in eight games as a rookie in 2020, primarily on special teams, producing 4 special teams tackles for a unit that allowed only 5.7 yards per punt return (fourth in the NFL) and 21.1 yards per kickoff return (10th)
- Made his postseason debut, seeing action on special teams in the 20-13 Wild Card Playoff win at Ten. (1/10/21)
- Made his NFL debut and produced 1 ST tackle in the 30-28 win at Phi. (10/18)

— COLLEGE —

- Appeared in 46 games (16 starts) at lowa, recording 145 tackles (74 solo), 4.5 sacks, 10.5 TFL, 2 INTs, 6 PD, 2 FFs and 2 FRs...Two-time (2018-19) Academic All-Big Ten honoree, and as a senior, was named honorable mention All-Big Ten by coaches and media
- In 2019, served as a defensive team captain and started at MLB in all 10 appearances...Led the team with 87 tackles (44 solo), adding 9 TFL, 3 sacks, 3 PD, 1 FF and 1 FR...Had a career-high 12 tackles (10 solo), adding 1 sack, 1.5 TFL and 1 FF against Illinois...Recorded 11 tackles (6 solo), 1 sack, 1.5 TFL and 1 PD against No. 7 Minnesota
- Played in 12 games (six starts) in 2018, posting 49 tackles (26 solo), 1.5 sacks, 1.5 TFL, 1 INT, 2 PD, 1 FF and 1 FR...Helped the lowa defense to a home win against Illinois, holding them to 216 yards while recording 5 tackles (2 solo), 1 INT and a half-sack...Had a team-high 8 tackles (4 solo) and 1 FR for a defense that held Northern lowa to just 6 rushing yards
- Appeared in 11 games in 2017, recording 6 tackles (2 solo), 1 INT and 1 PD...Part of a defense that held Boston College to just 21 rushing yards and 102 total yards in the 27-20 victory in the Pinstripe Bowl...Posted a season-high 3 tackles (2 solo) and hauled in his first-career INT (returned 33 yards) at Nebraska
- Saw action in all 13 games as a true freshman, posting 3 tackles (2 solo)...Tallied 2 solo tackles for a defense that held the opposition to 90 rushing yards in a victory over No. 15 Nebraska
- Graduated with a degree in enterprise leadership

— HIGH SCHOOL —

- Prepped at Iola-Scandinavia (Iola, WI) HS, where he played both LB and RB, helping his team reach the state playoffs in three straight years...Rushed 85 times for 1,000 yards and 10 TDs and recorded 75 tackles on defense as a senior, earning All-State and All-Region honors
- Named first-team All-Conference as both a LB and RB in his junior and senior years...Also played on the basketball team, serving as a team captain and earning team MVP honors

57 KRISTIAN WELCH



— WELCH'S COMMUNITY IMPACT —

- Participated in the Baltimore Ravens' annual organization-wide volunteer day to build a state-of-the-art playground and provide significant upgrades at Morrell Park Elementary/Middle School and Recreation Center in Baltimore City (2023)
- Joined teammates to host a holiday party at St. Vincents Villa, interacting with and serving food to students (2022)
- Joined Jameel McClain's 53 Families Thanksgiving event to serve a warm meal to families in need during the holiday (2022)
- Participated in My Cause My Cleats to raise awareness for the Warrior Rising Organization and veteran entrepreneurship (2022)
- Participated in Flags with the Flock alongside military families of Tragedy Assistance Program for Survivors (2022)
- Joined teammates in celebrating the NFL's Salute to Service initiative by participating in the Ravens' Youth Military Combine for children of service members (2021)

| | | | KR | ISTI | AN | WE | ELCH' | S NFL | . REC | GULAF | ? SEA | SON | DEFE | NSIL | /E S | TATI | STIL | :5 | | | | | | | | | |
|--------|--------|----|----|------|-----|----|-------|--------|-------|-------|-------|------|-------|------|------|------|------|-----|------|-----|----|---|----|----|----|-----|---|
| | | | | | | | T/ | ACKLE | s | | | ı | NTERC | EPTI | ONS | | | FUM | BLES | ; | | | ST | | | MIS | C |
| DATE | TEAM | GP | GS | TK | S | Α | TFL | YDS | SK | YDS | QBH | NO | YDS | LG | TD | PD | FF | FR | TD | YDS | TK | S | Α | FF | FR | S | Α |
| 2020 | Ravens | 10 | 0 | 0 | 0 | 0 | 0 | 0 | 0.0 | 0.0 | 0 | 0 | 0 | 0 | 0 | 0 | 0 | 0 | 0 | 0 | 5 | 3 | 2 | 0 | 0 | 0 | 0 |
| 2021 | Ravens | 16 | 0 | 4 | 0 | 4 | 0 | 0 | 0.0 | 0.0 | 0 | 0 | 0 | 0 | 0 | 0 | 0 | 0 | 0 | 0 | 9 | 3 | 6 | 0 | 0 | 0 | 0 |
| 2022 | Ravens | 17 | 0 | 1 | 1 | 0 | 0 | 0 | 0.0 | 0.0 | 0 | 0 | 0 | 0 | 0 | 0 | 0 | 0 | 0 | 0 | 2 | 2 | 0 | 0 | 0 | 0 | 0 |
| NFL TO | TALS | 43 | 0 | 5 | 1 | 4 | 0 | 0 | 0.0 | 0.0 | 0 | 0 | 0 | 0 | 0 | 0 | 0 | 0 | 0 | 0 | 16 | 8 | 8 | 0 | 0 | 0 | 0 |
| | | | I | KRIS | TIA | N | WELC | :H'S N | IFL F | osts | EASO | N DE | FENS | IVE | STA | TIST | ICS | | | | | | | | | | |
| | | | | | | | T | ACKLE | S | | | I | NTERC | EPTI | ONS | | | FUM | BLES | ; | | | ST | | | MIS | С |
| DATE | TEAM | GP | GS | TK | S | Α | TFL | YDS | SK | YDS | QBH | NO | YDS | LG | TD | PD | FF | FR | TD | YDS | TK | S | Α | FF | FR | S | Α |
| 2020 | Ravens | 2 | 0 | 0 | 0 | 0 | 0 | 0 | 0.0 | 0.0 | 0 | 0 | 0 | 0 | 0 | 0 | 0 | 0 | 0 | 0 | 1 | 0 | 1 | 0 | 0 | 0 | 0 |

KRISTIAN WELCH'S SINGLE-GAME HIGHS: DEFENSIVE

0.0

0.0

0.0

0.0

Total Tackles 2 at Cleveland Browns, Dec 12, 2021

Special Teams Tackles

2 at Cleveland Browns, Dec 12, 2021 ...1 more at 2.

VETERANS

KRISTIAN WELCH'S SINGLE-GAME HIGHS - POSTSEASON: DEFENSIVE

Special Teams Tackles

Ravens

2022

NFL TOTALS

1 at Buffalo Bills, Jan 16, 2021

KRISTIAN WELCH'S 2022 GXG REGULAR-SEASON STATISTICS (RAVENS)

| KNISTIAN WELSH S LOSE SAS RESSEAN SEASON | | | | | | | | | | | | | | ,,, | ,,,,,, | | 100 | [,,,,,,, | | •, | | | | | | | | |
|--|---------------|------|----|---|---|-----|-----|-----|-----|-----|-------|------|-----|-----|--------|-----|------|----------|-----|----|----|---|----|-----|---|---|------|-------|
| TACKLES | | | | | | | | | | IN | ITERC | EPTI | ONS | | ı | FUM | BLES | ; | | | ST | | | MIS | C | | | |
| DATE | OPPONENT | P/S | TK | S | Α | SK | YDS | TFL | YDS | QBH | NO | YDS | LG | TD | PD | FF | FR | TD | YDS | TK | S | Α | FF | FR | S | Α | W/L | SCORE |
| 09/11 | at Jets | Р | 0 | 0 | 0 | 0.0 | 0.0 | 0 | 0 | 0 | 0 | 0 | 0 | 0 | 0 | 0 | 0 | 0 | 0 | 0 | 0 | 0 | 0 | 0 | 0 | 0 | W | 24-9 |
| 09/18 | Dolphins | Р | 0 | 0 | 0 | 0.0 | 0.0 | 0 | 0 | 0 | 0 | 0 | 0 | 0 | 0 | 0 | 0 | 0 | 0 | 0 | 0 | 0 | 0 | 0 | 0 | 0 | L | 38-42 |
| 09/25 | at Patriots | Р | 0 | 0 | 0 | 0.0 | 0.0 | 0 | 0 | 0 | 0 | 0 | 0 | 0 | 0 | 0 | 0 | 0 | 0 | 0 | 0 | 0 | 0 | 0 | 0 | 0 | W | 37-26 |
| 10/02 | Bills | Р | 0 | 0 | 0 | 0.0 | 0.0 | 0 | 0 | 0 | 0 | 0 | 0 | 0 | 0 | 0 | 0 | 0 | 0 | 0 | 0 | 0 | 0 | 0 | 0 | 0 | L | 20-23 |
| 10/09 | Bengals | Р | 0 | 0 | 0 | 0.0 | 0.0 | 0 | 0 | 0 | 0 | 0 | 0 | 0 | 0 | 0 | 0 | 0 | 0 | 1 | 1 | 0 | 0 | 0 | 0 | 0 | W | 19-17 |
| 10/16 | at Giants | Р | 0 | 0 | 0 | 0.0 | 0.0 | 0 | 0 | 0 | 0 | 0 | 0 | 0 | 0 | 0 | 0 | 0 | 0 | 0 | 0 | 0 | 0 | 0 | 0 | 0 | L | 20-24 |
| 10/23 | Browns | Р | 1 | 1 | 0 | 0.0 | 0.0 | 0 | 0 | 0 | 0 | 0 | 0 | 0 | 0 | 0 | 0 | 0 | 0 | 1 | 1 | 0 | 0 | 0 | 0 | 0 | W | 23-20 |
| 10/27 | at Buccaneers | Р | 0 | 0 | 0 | 0.0 | 0.0 | 0 | 0 | 0 | 0 | 0 | 0 | 0 | 0 | 0 | 0 | 0 | 0 | 0 | 0 | 0 | 0 | 0 | 0 | 0 | W | 27-22 |
| 11/07 | at Saints | Р | 0 | 0 | 0 | 0.0 | 0.0 | 0 | 0 | 0 | 0 | 0 | 0 | 0 | 0 | 0 | 0 | 0 | 0 | 0 | 0 | 0 | 0 | 0 | 0 | 0 | W | 27-13 |
| 11/20 | Panthers | Р | 0 | 0 | 0 | 0.0 | 0.0 | 0 | 0 | 0 | 0 | 0 | 0 | 0 | 0 | 0 | 0 | 0 | 0 | 0 | 0 | 0 | 0 | 0 | 0 | 0 | W | 13-3 |
| 11/27 | at Jaguars | Р | 0 | 0 | 0 | 0.0 | 0.0 | 0 | 0 | 0 | 0 | 0 | 0 | 0 | 0 | 0 | 0 | 0 | 0 | 0 | 0 | 0 | 0 | 0 | 0 | 0 | L | 27-28 |
| 12/04 | Broncos | Р | 0 | 0 | 0 | 0.0 | 0.0 | 0 | 0 | 0 | 0 | 0 | 0 | 0 | 0 | 0 | 0 | 0 | 0 | 0 | 0 | 0 | 0 | 0 | 0 | 0 | W | 10-9 |
| 12/11 | at Steelers | Р | 0 | 0 | 0 | 0.0 | 0.0 | 0 | 0 | 0 | 0 | 0 | 0 | 0 | 0 | 0 | 0 | 0 | 0 | 0 | 0 | 0 | 0 | 0 | 0 | 0 | W | 16-14 |
| 12/17 | at Browns | Р | 0 | 0 | 0 | 0.0 | 0.0 | 0 | 0 | 0 | 0 | 0 | 0 | 0 | 0 | 0 | 0 | 0 | 0 | 0 | 0 | 0 | 0 | 0 | 0 | 0 | L | 3-13 |
| 12/24 | Falcons | Р | 0 | 0 | 0 | 0.0 | 0.0 | 0 | 0 | 0 | 0 | 0 | 0 | 0 | 0 | 0 | 0 | 0 | 0 | 0 | 0 | 0 | 0 | 0 | 0 | 0 | W | 17-9 |
| 01/01 | Steelers | Р | 0 | 0 | 0 | 0.0 | 0.0 | 0 | 0 | 0 | 0 | 0 | 0 | 0 | 0 | 0 | 0 | 0 | 0 | 0 | 0 | 0 | 0 | 0 | 0 | 0 | L | 13-16 |
| 01/08 | at Bengals | Р | 0 | 0 | 0 | 0.0 | 0.0 | 0 | 0 | 0 | 0 | 0 | 0 | 0 | 0 | 0 | 0 | 0 | 0 | 0 | 0 | 0 | 0 | 0 | 0 | 0 | L | 16-27 |
| 2022 TO | TALS | 17-0 | 1 | 1 | 0 | 0.0 | 0.0 | 0 | 0 | 0 | 0 | 0 | 0 | 0 | 0 | 0 | 0 | 0 | 0 | 2 | 2 | 0 | 0 | 0 | 0 | 0 | 10-7 | |

KRISTIAN WELCH'S 2022 GXG POSTSEASON STATISTICS (RAVENS)

| | | | | | | T | ACKLI | ES | | | II | NTERC | EPT | IONS | ; | | FUM | BLES | 3 | | | ST | | | MIS | SC | | |
|---------|------------|-----|----|---|---|-----|-------|-----|-----|-----|----|-------|-----|------|----|----|-----|------|-----|----|---|----|----|----|-----|----|-----|-------|
| DATE | OPPONENT | P/S | TK | S | Α | SK | YDS | TFL | YDS | QBH | NO | YDS | LG | TD | PD | FF | FR | TD | YDS | TK | S | Α | FF | FR | S | Α | W/L | SCORE |
| 01/15 | at Bengals | Р | 0 | 0 | 0 | 0.0 | 0.0 | 0 | 0 | 0 | 0 | 0 | 0 | 0 | 0 | 0 | 0 | 0 | 0 | 1 | 1 | 0 | 0 | 0 | 0 | 0 | L | 17-24 |
| 2022 TO | TALS | 1-0 | 0 | 0 | 0 | 0.0 | 0.0 | 0 | 0 | 0 | 0 | 0 | 0 | 0 | 0 | 0 | 0 | 0 | 0 | 1 | 1 | 0 | 0 | 0 | 0 | 0 | 0-1 | |

— KEY TRANSACTIONS —

 Damarion Williams was selected by the Ravens in the fourth round (141st overall) of the 2022 NFL Draft...Was the last of six Ravens' picks (T Daniel Faalele, 110th; CB Jalyn Armour-Davis, 119th; TE Charlie Kolar, 128th; P Jordan Stout, 130th and TE Isaiah Likely 139th) selected in the round

— CAREER HIGHLIGHTS —

Played in 14 games as a rookie in 2022, appearing on defense and special teams...Recorded 22 tackles, 1 TFL and 2 PD on defense...Helped Baltimore's defense rank in the Top 5 in four categories: No. 3 in points allowed per game (18.5), No. 3 in defensive red zone TD% (46.4), No. 3 in rushing yards per game (92.1) and No. 4 in third-down efficiency (34.9%)

— PERSONAL —

- Goes by the nickname "Pepe" given to him by his Spanish godmother
- Grew up in Miami, FL, but went to two different high schools in Georgia
- Did not play organized football until his junior year of high school

2022: (BALTIMORE RAVENS – 14/0, 0/0)

 Played in 14 games as a rookie, appearing on defense and special teams...Recorded 22 tackles, 1 TFL and 2 PD on defense...Helped Baltimore's defense rank in the Top 5 in four categories: No. 3 in points allowed per game (18.5), No. 3 in defensive red zone TD% (46.4), No. 3 in rushing yards per game (92.1) and No. 4 in third-down efficiency (34.9%)

- Recorded 5 tackles (1 solo) in the 27-22 win at TB (10/27)...Baltimore's defense limited Tampa Bay to 4-of-13 (30.8%) on third down
- Recorded 4 tackles (3 solo), including his first-career TFL, in the 19-17 win vs. Cin. (10/9)...Baltimore's defense limited Cincinnati to 291 total yards, permitting just 115 receiving yards to a Bengals WRs unit that entered the contest averaging 203.8 receiving yards per game
- Registered 4 tackles (3 solo) and 2 PD the first defensive tackles and PD of his career – vs. Mia. (9/18), before leaving the game in the fourth quarter (ankle)
- Made his NFL debut, seeing action on both defense and special teams (1 ST tackle) in the 24-9 season-opening win at NYJ (9/11)...Baltimore's defense limited New York to 2of-14 (14.3%) on third down

— COLLEGE —

- Totaled 163 tackles (including 8.5 TFL), 24 PD, 3 INTs and 1 PD in 34 career games (33 starts) at Houston
- Was a two-time captain with the Cougars (2020-21) and earned honorable mention All-AAC honors in 2020
- Spent his first two collegiate years (2017-18) at Highland (KS) Community College before earning a scholarship at Houston

— HIGH SCHOOL —

- Prepped at Community Christian School (Stockbridge, GA) his senior year and recorded 19 TDs while playing on both sides of the ball
- Prepped at Loveiov (Hampton, GA) HS his junior year

— WILLIAMS' COMMUNITY IMPACT —

- Participated in the Baltimore Ravens' annual organization-wide volunteer day to build a state-of-the-art playground and provide significant upgrades at Morrell Park Elementary/Middle School and Recreation Center in Baltimore City (2023)...The construction and renovation project marks a \$200,000 community investment fully funded by the Ravens Foundation, Inc., in partnership with KABOOM!, Heart of America, Baltimore City Public Schools and Baltimore City Recreation and Park
- Participated in Ravens annual Holiday Helpers event at Target to shop for holiday gifts with Baltimore youth in need (2022)
- Joined teammates and Ravens President, Sashi Brown for the ribbon cutting ceremony of the new Ravens-themed playground in Northwest Regional Park (2022)
- Participated in the Baltimore Ravens' annual organization-wide volunteer day to establish new educational spaces at Baltimore City's Franklin Square Elementary/Middle School (2022)...Fully funded by the Ravens Foundation, Inc., the \$200,000 investment project featured multiple renovations with the goal to provide inspiring and engaging learning spaces in Baltimore City...The event was coordinated in partnership with Heart of America, a national nonprofit focused on educational equity through space transformation and resource distribution

22 DAMARION WILLIAMS

| | | | DAN | 1ARI | ON V | NIL | LIAM | S' NF | L RE | GULA | R SEA | 4 <i>50</i> N | DEF | ENSI | VE S | STAT | ISTI | CS | | | | | | | | | |
|--------|--------|----|-----|------|------|-----|------|-------|------|------|-------|---------------|-------|------|------|------|------|-----|------|-----|----|---|----|----|----|-----|---|
| | | | | | | | TA | CKLES | ; | | | II | NTERC | EPTI | ONS | | | FUM | BLES | | | | ST | | | MIS | С |
| DATE | TEAM | GP | GS | TK | S | Α | TFL | YDS | SK | YDS | QBH | NO | YDS | LG | TD | PD | FF | FR | TD | YDS | TK | S | Α | FF | FR | S | Α |
| 2022 | Ravens | 14 | 0 | 22 | 14 | 8 | 1 | 1 | 0.0 | 0.0 | 0 | 0 | 0 | 0 | 0 | 2 | 0 | 0 | 0 | 0 | 2 | 1 | 1 | 0 | 0 | 0 | 0 |
| NFL TO | TALS | 14 | 0 | 22 | 14 | 8 | 1 | 1 | 0.0 | 0.0 | 0 | 0 | 0 | 0 | 0 | 2 | 0 | 0 | 0 | 0 | 2 | 1 | 1 | 0 | 0 | 0 | 0 |

| | | | DA | MA | RIO | N V | VILLI | AMS' | NFL | POST | TSEAS | ON I | DEFEN | VSIV | E ST | ATIS | TIC | 5 | | | | | | | | | |
|--------|--------|----|----|----|-----|-----|-------|------|-----|------|-------|------|-------|------|------|------|-----|-----|------|-----|----|---|----|----|----|-----|----|
| | | | | | | | T/ | CKLE | s | | | ı | NTERC | EPTI | ONS | | | FUM | BLES | ; | | | ST | | | MIS | 3C |
| DATE | TEAM | GP | GS | TK | S | Α | TFL | YDS | SK | YDS | QBH | NO | YDS | LG | TD | PD | FF | FR | TD | YDS | TK | S | Α | FF | FR | S | Α |
| 2022 | Ravens | 0 | 0 | 0 | 0 | 0 | 0 | 0 | 0.0 | 0.0 | 0 | 0 | 0 | 0 | 0 | 0 | 0 | 0 | 0 | 0 | 0 | 0 | 0 | 0 | 0 | 0 | 0 |
| NFL TO | TALS | 0 | 0 | 0 | 0 | 0 | 0 | 0 | 0.0 | 0.0 | 0 | 0 | 0 | 0 | 0 | 0 | 0 | 0 | 0 | 0 | 0 | 0 | 0 | 0 | 0 | 0 | 0 |

DAMARION WILLIAMS' SINGLE-GAME HIGHS: DEFENSIVE

Total Tackles 5 at Tampa Bay Buccaneers, Oct 27, 2022 **Solo Tackles** 3 at New York Giants, Oct 16, 2022

...2 more at 3.

Passes Defensed Tackles For Loss

2 vs. Miami Dolphins, Sep 18, 2022 1 vs. Cincinnati Bengals, Oct 09, 2022

DAMARION WILLIAMS' 2022 GXG REGULAR-SEASON STATISTICS (RAVENS)

| | | | | | | T/ | CKLE | S | | | IN | ITERC | EPTI | ONS | | ı | FUMI | BLES | ; | | ; | ST | | | MIS | C | | |
|---------|---------------|------|----|----|---|-----|------|-----|-----|-----|----|-------|------|-------|-----|----|------|------|-----|----|---|----|----|----|-----|---|------|-------|
| DATE | OPPONENT | P/S | TK | S | Α | SK | YDS | TFL | YDS | QBH | NO | YDS | LG | TD | PD | FF | FR | TD | YDS | TK | S | Α | FF | FR | S | Α | W/L | SCORE |
| 09/11 | at Jets | Р | 0 | 0 | 0 | 0.0 | 0.0 | 0 | 0 | 0 | 0 | 0 | 0 | 0 | 0 | 0 | 0 | 0 | 0 | 1 | 0 | 1 | 0 | 0 | 0 | 0 | W | 24-9 |
| 09/18 | Dolphins | Р | 4 | 3 | 1 | 0.0 | 0.0 | 0 | 0 | 0 | 0 | 0 | 0 | 0 | 2 | 0 | 0 | 0 | 0 | 0 | 0 | 0 | 0 | 0 | 0 | 0 | L | 38-42 |
| 09/25 | at Patriots | Р | 1 | 1 | 0 | 0.0 | 0.0 | 0 | 0 | 0 | 0 | 0 | 0 | 0 | 0 | 0 | 0 | 0 | 0 | 0 | 0 | 0 | 0 | 0 | 0 | 0 | W | 37-26 |
| 10/02 | Bills | Р | 0 | 0 | 0 | 0.0 | 0.0 | 0 | 0 | 0 | 0 | 0 | 0 | 0 | 0 | 0 | 0 | 0 | 0 | 0 | 0 | 0 | 0 | 0 | 0 | 0 | L | 20-23 |
| 10/09 | Bengals | Р | 4 | 3 | 1 | 0.0 | 0.0 | 1 | 1 | 0 | 0 | 0 | 0 | 0 | 0 | 0 | 0 | 0 | 0 | 0 | 0 | 0 | 0 | 0 | 0 | 0 | W | 19-17 |
| 10/16 | at Giants | Р | 3 | 3 | 0 | 0.0 | 0.0 | 0 | 0 | 0 | 0 | 0 | 0 | 0 | 0 | 0 | 0 | 0 | 0 | 0 | 0 | 0 | 0 | 0 | 0 | 0 | L | 20-24 |
| 10/23 | Browns | Р | 2 | 1 | 1 | 0.0 | 0.0 | 0 | 0 | 0 | 0 | 0 | 0 | 0 | 0 | 0 | 0 | 0 | 0 | 0 | 0 | 0 | 0 | 0 | 0 | 0 | W | 23-20 |
| 10/27 | at Buccaneers | Р | 5 | 1 | 4 | 0.0 | 0.0 | 0 | 0 | 0 | 0 | 0 | 0 | 0 | 0 | 0 | 0 | 0 | 0 | 0 | 0 | 0 | 0 | 0 | 0 | 0 | W | 27-22 |
| 11/07 | at Saints | Р | 1 | 0 | 1 | 0.0 | 0.0 | 0 | 0 | 0 | 0 | 0 | 0 | 0 | 0 | 0 | 0 | 0 | 0 | 0 | 0 | 0 | 0 | 0 | 0 | 0 | W | 27-13 |
| 11/20 | Panthers | Р | 0 | 0 | 0 | 0.0 | 0.0 | 0 | 0 | 0 | 0 | 0 | 0 | 0 | 0 | 0 | 0 | 0 | 0 | 0 | 0 | 0 | 0 | 0 | 0 | 0 | W | 13-3 |
| 11/27 | at Jaguars | Р | 0 | 0 | 0 | 0.0 | 0.0 | 0 | 0 | 0 | 0 | 0 | 0 | 0 | 0 | 0 | 0 | 0 | 0 | 0 | 0 | 0 | 0 | 0 | 0 | 0 | L | 27-28 |
| 12/04 | Broncos | | | | | | | | | | | ON IN | ACT | IVE L | IST | | | | | | | | | | | | W | 10-9 |
| 12/11 | at Steelers | | | | | | | | | | | ON IN | ACT | IVE L | IST | | | | | | | | | | | | W | 16-14 |
| 12/17 | at Browns | | | | | | | | | | | 11 | NACT | IVE | | | | | | | | | | | | | L | 3-13 |
| 12/24 | Falcons | Р | 0 | 0 | 0 | 0.0 | 0.0 | 0 | 0 | 0 | 0 | 0 | 0 | 0 | 0 | 0 | 0 | 0 | 0 | 1 | 1 | 0 | 0 | 0 | 0 | 0 | W | 17-9 |
| 01/01 | Steelers | Р | 0 | 0 | 0 | 0.0 | 0.0 | 0 | 0 | 0 | 0 | 0 | 0 | 0 | 0 | 0 | 0 | 0 | 0 | 0 | 0 | 0 | 0 | 0 | 0 | 0 | L | 13-16 |
| 01/08 | at Bengals | Р | 2 | 2 | 0 | 0.0 | 0.0 | 0 | 0 | 0 | 0 | 0 | 0 | 0 | 0 | 0 | 0 | 0 | 0 | 0 | 0 | 0 | 0 | 0 | 0 | 0 | L | 16-27 |
| 2022 TO | TALS | 14-0 | 22 | 14 | 8 | 0.0 | 0.0 | 1 | 1 | 0 | 0 | 0 | 0 | 0 | 2 | 0 | 0 | 0 | 0 | 2 | 1 | 1 | 0 | 0 | 0 | 0 | 10-7 | |

DAMARION WILLIAMS' 2022 GXG POSTSEASON STATISTICS (RAVENS)

| | | | | | T | ACKL | ES | | | ll. | NTERC | EPT | IONS | | | FUM | BLES | S | | ; | ST | | | MIS | C | | |
|---------|------------|-----|----|-----|-----|------|-----|-----|-----|-----|-------|------|------|----|----|-----|------|-----|----|---|----|----|----|-----|---|-----|-------|
| DATE | OPPONENT | P/S | TK | S A | SK | YDS | TFL | YDS | QBH | NO | YDS | LG | TD | PD | FF | FR | TD | YDS | TK | S | Α | FF | FR | S | Α | W/L | SCORE |
| 01/15 | at Bengals | | | | | | | | | | | INAC | TIVE | | | | | | | | | | | | | L | 17-24 |
| 2022 TO | TALS | | 0 | 0 0 | 0.0 | 0.0 | 0 | 0 | 0 | 0 | 0 | 0 | 0 | 0 | 0 | 0 | 0 | 0 | 0 | 0 | 0 | 0 | 0 | 0 | 0 | 0-1 | |



318

— KEY TRANSACTIONS —

- Activated from Injured Reserve/Designated for Return on 12/10/22
- Designated to return from Injured Reserve on 11/23/22
- Placed on Injured Reserve (wrist) on 10/11/22
- Signed a five-year contract with the Ravens on 3/17/22
- Signed a one-year contract extension under the franchise tag with New Orleans on 3/9/21
- Originally selected by the New Orleans Saints in the second round (42nd overall) of the 2017 NFL Draft

— HONORS —

PFWA All-Rookie Team (2017)

— CAREER HIGHLIGHTS —

- Has produced at least 50 tackles and multiple INTs in each of his first six NFL seasons (2017-22), joining Tyrann Mathieu, Jordan Poyer and Justin Simmons as the only players to reach those marks each season from 2017-22
- Started all 10 in which he appeared in 2022, spending Weeks 6-13 on Injured Reserve (wrist)...Led the defense with a career-high 4 INTs (tied for 11th in NFL) and 8 PD, while adding 61 tackles, 2 TFL and 1 FR...Helped Baltimore's defense rank in the Top 5 in four categories: No. 3 in points allowed per game (18.5), No. 3 in defensive red zone TD% (46.4), No. 3 in rushing yards per game (92.1) and No. 4 in third-down efficiency (34.9%)
- Recorded a game-high 10 tackles (7 solo) and 2 INTs, marking his second-career multi-INT game and the first since his 2017 campaign, vs. Mia. (9/18/22)...Became the first Raven in franchise history to produce 3 INTs in the first two games of a season...Notched his second-straight game with 10-plus tackles and an INT, becoming the ninth NFL player (third Raven Daryl Smith, 2013; Ray Lewis, 2003) and second NFL DB (George Wilson, 2011) since at least 2000 (when data became available) to accomplish this feat
- Spent the first five years (2017-21) of his career with New Orleans, starting in every game in which he appeared (76), totaling 311 tackles (231 solo), 15 INTs (1 pick-6), 38 PD, 1 sack, 3 FFs and 1 FR
- Started 16 games at safety in 2021, recording a career-high 74 tackles (52 solo), 2 INTs, 8 PD and 1 FF for a Saints defense that finished seventh in yards allowed per game (318.2 ypg) and fourth in points allowed per game (19.7 ppg)
- Helped New Orleans earn a postseason berth in each of his first four seasons with the team (2017-20), including an appearance in the NFC Championship game in 2018...In seven postseason games (all starts), has recorded 38 tackles (24 solo), 1 INT and 3 PD

 Earned PFWA All-Rookie team honors in 2017 after posting 71 tackles (56 solo), 7 PD and 4 INTs...Tied for third in tackles (71) and second in INTs (4) among rookie DBs

- PERSONAL -

- Is an avid gamer and enjoys fishing
- Is the youngest of four boys
- Twice in 2020, won the NFL's "Way to Play" award which features fundamentally sound big plays, awarding him with \$5,000 in equipment grants to benefit youth football programs of his choice

2022: (RAVENS – 10/10, 1/1, INJURED RESERVE)

- Started all 10 in which he appeared, spending Weeks 6-13 on Injured Reserve (wrist)...Led the defense with a careerhigh 4 INTs (tied for 11th in NFL) and 8 PD, while adding 61 tackles, 2 TFL and 1 FR...Helped Baltimore's defense rank in the Top 5 in four categories: No. 3 in points allowed per game (18.5), No. 3 in defensive red zone TD% (46.4), No. 3 in rushing yards per game (92.1) and No. 4 in third-down efficiency (34.9%)
- Registered 3 tackles and 1 INT his fourth of the season, tying a single-season career high (2019 & 2017) in the third quarter of the 16-14 win at Pit. (12/11)...Baltimore's defense held Pittsburgh to 65 rushing yards (3.3 avg.), while adding 3 INTs to tie a season high (Week 3 New England)
- Notched a FR and 4 tackles (3 solo) vs. Buf. (10/2), tying CB Chris McAlister (2008) for the most takeaways (4 3 INTs & 1 FR) by a player through four games of a season in franchise history...Baltimore's defense limited the Bills who entered the contest No. 3 in scoring (30.3 ppg) and No. 1 on third down (61.0%) to 23 points and 4-of-11 (36.4%) on third-down conversion opportunities
- Posted 5 tackles (4 solo), 1 TFL and 1 PD in the 37-26 win at NE (9/25)...Baltimore's defense forced 4 turnovers (3 in the fourth guarter) for the first time since 2017 (12/17 at Cle.)
- Recorded a game-high 10 tackles (7 solo) and 2 INTs, marking his second-career multi-INT game and the first since his 2017 campaign, vs. Mia. (9/18)... Became the first Raven in franchise history to produce 3 INTs in the first two games of a season...Notched his second-straight game with 10-plus tackles and an INT, becoming the ninth NFL player (third Raven Daryl Smith, 2013; Ray Lewis, 2003) and second NFL DB (George Wilson, 2011) since at least 2000 (when data became available) to accomplish this feat
- Started in his Ravens debut, registering a team-high and career-best 12 tackles (10 solo), while adding 1 INT (returned 33 yards) in the 24-9 season-opening win at NYJ (9/11)...Baltimore's defense limited New York to 2-of-14 (14.3%) on third down

32 MARCUS WILLIAMS

2021: (NEW ORLEANS SAINTS - 16/16)

- Started 16 games at safety, recording a career-high 74 tackles (52 solo), 2 INTs, 8 PD and 1 FF for a Saints defense that finished seventh in yards allowed per game (318.2 ypg) and fourth in points allowed per game (19.7 ppg)
- Tallied a career-high-tying 9 tackles (4 solo) vs. Buf. (11/25)
- Registered 7 tackles (5 solo) and a season-high 3 PD at Phi. (11/21)
- Posted 6 tackles (4 solo), 1 INT and 1 FF vs. NYG (10/3)...Was one of seven NFL DBs in 2021 to record at least 1 INT, 1 FF and 5 tackles in a single game
- Recorded an INT in his third-consecutive season opener, picking off QB Aaron Rodgers in the third quarter and returning it 53 yards to set up a New Orleans TD in the 38-3 win vs. GB (9/12)...Helped limit Rodgers to a season-low 133 passing yards and 53.6% completion percentage (15of-28)

2020: (NEW ORLEANS SAINTS – 14/14, 2/2)

- Started in all 14 games he appeared in, posting 59 tackles (39 solo), 3 INTs and 7 PD for a New Orleans defense that finished Top 5 in several defensive categories, including points allowed per game (21.1 – fifth) and yards allowed per game (310.9 – fourth), while tying for the league's third-most takeaways (26)...Registered 8 tackles (7 solo) in two postseason starts
- Posted 7 tackles (5 solo) for the second-consecutive week, at Phi. (12/13)
- Registered 3 tackles (2 solo) and 1 INT in the 24-9 win vs. Atl. (11/22)
- Tied his single-game high with 9 tackles (4 solo), while adding 1 PD, in the 27-13 vs. SF (11/15)
- Recorded 1 tackle and 1 INT in the 38-3 win at TB (11/8)...Helped limit the Buccaneers a season-low 8 rushing yards in the Saints' largest margin of victory (35) of the season...Was one of two players (S Jordan Fuller) with multiple INTs of QB Tom Brady (also Week 1) in 2020
- Tallied a career-high-tying 9 tackles (7 solo) at LV (9/21)
- Recorded 1 tackle and his second-straight season-opening INT vs. TB (9/13)

2019: (NEW ORLEANS SAINTS – 15/15, 1/1)

- Started at safety in all 16 games, racking up 53 tackles (38 solo), a career-high-tying 4 INTs, including 1 pick-6, 1 FF and a single-season best 13 PD...Played an integral role on a Saints defense that boasted the NFL's fourth-ranked rush defense (91.3 ypg) and sixth-best third-down defense (34.8%)...Added a postseason-high 10 tackles (5 solo) in one playoff start
- Recorded a postseason career-high 10 tackles (5 solo) in NFC Wild Card Playoff vs. Min. (1/5/20)
- Posted a season-high-tying 7 tackles (6 solo) in the 26-18 win at Atl. (11/28)
- Notched 4 solo tackles, 2 PD and his first-career pick-6 on a 55-yard return in the 34-17 win at TB (11/17)

- Registered a season-high 7 tackles, while adding 1 INT and a career-high 4 PD vs. Atl. (11/10)
- Tallied 4 tackles (3 solo), 1 PD and 1 FF at Chi. (10/20)
- Totaled 5 tackles (3 solo) and 2 PD in the 13-6 win at Jax. (10/13)...New Orleans' defense permitted a season-low 6 points and 151 passing yards in the contest
- Posted 2 solo tackles and 1 INT vs. Dal. (9/29)
- Recorded 2 tackles (1 solo), 1 INT and 2 PD in the seasonopening win vs. Hou. (9/9)

2018: (NEW ORLEANS SAINTS – 16/16, 2/2)

- Started all 16 games, totaling 55 tackles (46 solo), 1 sack, 2 INTs (100 return yards), 1 FF, 1 FR and 3 PD for the NFL's second-best rush defense (80.2 ypg)...Also started in both postseason contests, tallying 7 tackles (3 solo)
- Posted 5 tackles (1 solo) in the NFC Championship game vs. LAR (1/20/19)
- Tallied 5 solo tackles, 1 sack, 1 FF and 1 FR, becoming the league's only DB with a strip-sack and FR in the same game, in the 31-17 vs. Atl. (11/22)
- Recorded 4 tackles (3 solo) and 1 INT, returning the pick 78 yards and setting up a Saints TD two seconds before the half in the 51-14 win at Cin. (11/11)
- Produced 4 solo tackles and a fourth-quarter INT of QB Tyrod Taylor vs. Cle. (9/16)

2017: (NEW ORLEANS SAINTS – 15/15, 2/2)

- Started in all 15 games he appeared in, posting 71 tackles (56 solo), 7 PD and 4 INTs, en route to earning *PFWA* All-Rookie honors...Tied for third in tackles (71) and second in INTs (4) among rookie DBs...Also started in two postseason contests, registering 9 tackles (5 solo), 1 TFL, 1 INT and 3 PD...Was the NFL's only rookie with a postseason INT
- Recorded 5 tackles (3 solo), 1 INT and 2 PD in the Divisional Playoff at Min. (1/14/18)
- Posted 8 tackles (6 solo) and 1 PD in the Wild Card matchup vs. Car. (1/7/18)
- Recorded a season-high 8 tackles (7 solo) and a career-high 2 INTs in the season finale at TB (12/31)
- Tallied 6 tackles (5 solo) and 1 INT at Atl. (12/7)
- Posted 7 tackles (6 solo) and 1 PD in the OT win vs. Was. (11/19)
- Tied for the team lead with 5 solo tackles, while adding 1 ST stop, in a shutout victory in London's Wembley Stadium at Mia. (10/1)
- Notched 2 solo tackles and his first-career INT at Car. (9/24)
- Posted 5 tackles (3 solo) in his NFL debut at Min. (9/11)

— COLLEGE —

Saw action in 37 games (30 starts) over three years (2014-16) at Utah...Twice named an All-Pac 12 selection after recording 189 tackles (125 solo), 4 TFL, 11 INTs, 8 PD, 4 FFs and 3 FRs with the Utes

32 MARCUS WILLIAMS

- Played in 11 games (all starts) in his final campaign at Utah (2016), recording 64 tackles (46 solo), 1 TFL, 5 INTs, 3 PD, 2 FFs and 2 FRs, en route to being named a *PFF* second-team All-American and second-team All-Pac-12 selection
- Graduated in 2019 with a degree in sociology

- HIGH SCHOOL -

- Prepped at Eleanor Roosevelt (Eastvale, CA) HS, where he played on both sides of the ball...As a senior in 2013, totaled 60 tackles, 6 INTs, 1 PD and 1 FF, while adding 41 receptions for 924 yards and 9 TDs
- Also played basketball and competed in track & field, recording a personal-best 6'5" high jump
- Held a 4.0 grade point average in high school



— WILLIAMS' COMMUNITY IMPACT —

- Joined Jameel McClain's 53 Families Thanksgiving event to serve a warm meal to families in need during the holiday (2022)
- Participated in the organization-wide day of service, Caw to Action a celebration of the NFL's Huddle for 100 initiative (2022)
- Hosted football and cheerleading youth camps at his high school alma mater, Eleanor Roosevelt High School (2022, 2019)
- Hosted Celebrity Golf tournament to raise funds for Marcus Williams Annual Youth Football Camp & Scholarship program (2022)
- Joined teammates to converse and take photos with fans during the Ravens' NFL Draft Party (2022)
- Awarded scholarships to ten college-bound high school seniors (2021)
- Participated in the Saints' Chevron Boys and Girls Club Christmas party (2019)
- Spoke to students at Our Lady of Prompt Succor School in Chalmette (2019)
- Participated in an instruction football camp at the Ochsner Sports Performance Center (2019)
- Participated in the #DoRight4LA event at the NFL YET Center (2018)

| | | | MA | RCU5 | WIL | LIAI | MS' N | VFL R | EGU | LAR S | SEASC | IN D | EFEN | SIVE | STA | TIS | TICS | ; | | | | | | | | | |
|--------|--------|----|----|------|-----|------|-------|-------|-----|-------|-------|------|-------|------|-----|-----|------|-----|------|-----|----|---|----|----|----|-----|---|
| | | | | | | | TAC | KLES | | | | I | NTERC | EPTI | ONS | | | FUM | BLES | | | | ST | | | MIS | С |
| DATE | TEAM | GP | GS | TK | S | Α | TFL | YDS | SK | YDS | QBH | NO | YDS | LG | TD | PD | FF | FR | TD | YDS | TK | S | Α | FF | FR | S | Α |
| 2017 | Saints | 15 | 15 | 71 | 57 | 14 | 1 | 4 | 0.0 | 0.0 | 0 | 4 | 12 | 12 | 0 | 7 | 0 | 0 | 0 | 0 | 2 | 2 | 0 | 0 | 0 | 0 | 0 |
| 2018 | Saints | 16 | 16 | 55 | 46 | 9 | 0 | 0 | 1.0 | 6.0 | 0 | 2 | 100 | 78 | 0 | 3 | 1 | 1 | 0 | 0 | 4 | 3 | 1 | 0 | 0 | 0 | 0 |
| 2019 | Saints | 15 | 15 | 53 | 38 | 15 | 0 | 0 | 0.0 | 0.0 | 0 | 4 | 56 | 55t | 1 | 13 | 1 | 0 | 0 | 0 | 2 | 2 | 0 | 0 | 0 | 0 | 0 |
| 2020 | Saints | 14 | 14 | 59 | 39 | 20 | 0 | 0 | 0.0 | 0.0 | 0 | 3 | 37 | 20 | 0 | 7 | 0 | 0 | 0 | 0 | 0 | 0 | 0 | 0 | 0 | 0 | 0 |
| 2021 | Saints | 16 | 16 | 74 | 52 | 22 | 0 | 0 | 0.0 | 0.0 | 0 | 2 | 56 | 53 | 0 | 8 | 1 | 0 | 0 | 0 | 0 | 0 | 0 | 0 | 0 | 0 | 0 |
| 2022 | Ravens | 10 | 10 | 61 | 44 | 17 | 2 | 6 | 0.0 | 0.0 | 0 | 4 | 33 | 33 | 0 | 8 | 0 | 1 | 0 | 0 | 0 | 0 | 0 | 0 | 0 | 0 | 0 |
| NFL TO | TALS | 86 | 86 | 373 | 276 | 97 | 3 | 10 | 1.0 | 6.0 | 0 | 19 | 294 | 78 | 1 | 46 | 3 | 2 | 0 | 0 | 8 | 7 | 1 | 0 | 0 | 0 | 0 |

| | | | M | 1AR | CUS | WIL | LIAM | 15' NF | L Pl | ISTSL | EASOI | V DEF | ENS | VE : | STA | (15T | ICS | | | | | | | | | | |
|--------|--------|----|----|-----|-----|-----|------|--------|------|-------|-------|-------|-------|------|-----|------|-----|-----|------|-----|----|---|----|----|----|-----|---|
| | | | | | | | TA | CKLES | | | | II | ITERC | EPTI | ONS | | | FUM | BLES | | | | ST | | | MIS | С |
| DATE | TEAM | GP | GS | TK | S | Α | TFL | YDS | SK | YDS | QBH | NO | YDS | LG | TD | PD | FF | FR | TD | YDS | TK | S | Α | FF | FR | S | Α |
| 2017 | Saints | 2 | 2 | 13 | 9 | 4 | 1 | 1 | 0.0 | 0.0 | 0 | 1 | 12 | 12 | 0 | 3 | 0 | 0 | 0 | 0 | 0 | 0 | 0 | 0 | 0 | 0 | 0 |
| 2018 | Saints | 2 | 2 | 7 | 3 | 4 | 0 | 0 | 0.0 | 0.0 | 0 | 0 | 0 | 0 | 0 | 0 | 0 | 0 | 0 | 0 | 0 | 0 | 0 | 0 | 0 | 0 | 0 |
| 2019 | Saints | 1 | 1 | 10 | 5 | 5 | 0 | 0 | 0.0 | 0.0 | 0 | 0 | 0 | 0 | 0 | 0 | 0 | 0 | 0 | 0 | 0 | 0 | 0 | 0 | 0 | 0 | 0 |
| 2020 | Saints | 2 | 2 | 8 | 7 | 1 | 0 | 0 | 0.0 | 0.0 | 0 | 0 | 0 | 0 | 0 | 0 | 0 | 0 | 0 | 0 | 0 | 0 | 0 | 0 | 0 | 0 | 0 |
| 2022 | Ravens | 1 | 1 | 2 | 2 | 0 | 0 | 0 | 0.0 | 0.0 | 0 | 0 | 0 | 0 | 0 | 1 | 0 | 0 | 0 | 0 | 0 | 0 | 0 | 0 | 0 | 0 | 0 |
| NFL TO | TALS | 8 | 8 | 40 | 26 | 14 | 1 | 1 | 0.0 | 0.0 | 0 | 1 | 12 | 12 | 0 | 4 | 0 | 0 | 0 | 0 | 0 | 0 | 0 | 0 | 0 | 0 | 0 |

MARCUS WILLIAMS' SINGLE-GAME HIGHS: DEFENSIVE

Total Tackles
Solo Tackles
Sacks
Passes Defensed
Forced Fumbles

12 at New York Jets, Sep 11, 2022 10 at New York Jets, Sep 11, 2022 1.0 vs. Atlanta Falcons, Nov 22, 2018 4 vs. Atlanta Falcons, Nov 10, 2019 1 vs. New York Giants, Oct 03, 2021 ...2 more at 1.

Fumble Recoveries 1 vs. Buffalo Bills, Oct 02, 2022 ...1 more at 1.

Tackles For Loss 1 at Cincinnati Bengals, Jan 08, 2023 ...2 more at 1.

Interceptions 2 vs. Miami Dolphins, Sep 18, 2022 ...1 more at 2.

Interception Return Yards 78 at Cincinnati Bengals, Nov 11, 2018 2 at Chicago Bears, Oct 20, 2019

32 MARCUS WILLIAMS

MARCUS WILLIAMS' SINGLE-GAME HIGHS - POSTSEASON: DEFENSIVE


Total Tackles Solo Tackles Passes Defensed 10 vs. Minnesota Vikings, Jan 05, 2020 6 vs. Carolina Panthers, Jan 07, 2018 2 at Minnesota Vikings, Jan 14, 2018 Tackles For Loss Interceptions Interception Return Yards 1 vs. Carolina Panthers, Jan 07, 2018 1 at Minnesota Vikings, Jan 14, 2018 12 at Minnesota Vikings, Jan 14, 2018

MARCUS WILLIAMS' 2022 GXG REGULAR-SEASON STATISTICS (RAVENS)

| | | | | | | TA | CKLES | S | | | II. | ITERC | EPT | IONS | | | FUMI | BLES | ; | | | ST | | | MIS | C | | |
|---------|---------------|-------|----|----|----|-----|-------|-----|-----|------|------|-------|------|------------------|-----|-----|------|------|-----|----|---|----|----|----|-----|---|------|-------|
| DATE | OPPONENT | P/S | TK | S | Α | SK | YDS | TFL | YDS | QBH | NO | YDS | LG | TD | PD | FF | FR | TD | YDS | TK | S | Α | FF | FR | S | Α | W/L | SCORE |
| 09/11 | at Jets | S | 12 | 10 | 2 | 0.0 | 0.0 | 0 | 0 | 0 | 1 | 33 | 33 | 0 | 1 | 0 | 0 | 0 | 0 | 0 | 0 | 0 | 0 | 0 | 0 | 0 | W | 24-9 |
| 09/18 | Dolphins | S | 10 | 7 | 3 | 0.0 | 0.0 | 0 | 0 | 0 | 2 | 0 | 0 | 0 | 2 | 0 | 0 | 0 | 0 | 0 | 0 | 0 | 0 | 0 | 0 | 0 | L | 38-42 |
| 09/25 | at Patriots | S | 5 | 4 | 1 | 0.0 | 0.0 | 1 | 4 | 0 | 0 | 0 | 0 | 0 | 1 | 0 | 0 | 0 | 0 | 0 | 0 | 0 | 0 | 0 | 0 | 0 | W | 37-26 |
| 10/02 | Bills | S | 4 | 3 | 1 | 0.0 | 0.0 | 0 | 0 | 0 | 0 | 0 | 0 | 0 | 1 | 0 | 1 | 0 | 0 | 0 | 0 | 0 | 0 | 0 | 0 | 0 | L | 20-23 |
| 10/09 | Bengals | S | 2 | 2 | 0 | 0.0 | 0.0 | 0 | 0 | 0 | 0 | 0 | 0 | 0 | 0 | 0 | 0 | 0 | 0 | 0 | 0 | 0 | 0 | 0 | 0 | 0 | W | 19-17 |
| 10/16 | at Giants | | | | | | | | | | | INJUR | ED R | ESER | VE | | | | | | | | | | | | L | 20-24 |
| 10/23 | Browns | | | | | | | | | | | INJUR | ED R | ESER | VΕ | | | | | | | | | | | | W | 23-20 |
| 10/27 | at Buccaneers | | | | | | | | | | | INJUR | ED R | ESER | VΕ | | | | | | | | | | | | W | 27-22 |
| 11/07 | at Saints | | | | | | | | | | | INJUR | ED R | ESER | VΕ | | | | | | | | | | | | W | 27-13 |
| 11/20 | Panthers | | | | | | | | | | | INJUR | ED R | ESER | VΕ | | | | | | | | | | | | W | 13-3 |
| 11/27 | at Jaguars | | | | | | | | | | | INJUR | ED R | ESER | VΕ | | | | | | | | | | | | L | 27-28 |
| 12/04 | Broncos | | | | | | | | INJ | URED | RESE | RVE - | DESI | GNA [®] | TED | FOR | RET | URN | | | | | | | | | W | 10-9 |
| 12/11 | at Steelers | S | 3 | 2 | 1 | 0.0 | 0.0 | 0 | 0 | 0 | 1 | 0 | 0 | 0 | 1 | 0 | 0 | 0 | 0 | 0 | 0 | 0 | 0 | 0 | 0 | 0 | W | 16-14 |
| 12/17 | at Browns | S | 6 | 4 | 2 | 0.0 | 0.0 | 0 | 0 | 0 | 0 | 0 | 0 | 0 | 0 | 0 | 0 | 0 | 0 | 0 | 0 | 0 | 0 | 0 | 0 | 0 | L | 3-13 |
| 12/24 | Falcons | S | 3 | 2 | 1 | 0.0 | 0.0 | 0 | 0 | 0 | 0 | 0 | 0 | 0 | 0 | 0 | 0 | 0 | 0 | 0 | 0 | 0 | 0 | 0 | 0 | 0 | W | 17-9 |
| 01/01 | Steelers | S | 9 | 5 | 4 | 0.0 | 0.0 | 0 | 0 | 0 | 0 | 0 | 0 | 0 | 1 | 0 | 0 | 0 | 0 | 0 | 0 | 0 | 0 | 0 | 0 | 0 | L | 13-16 |
| 01/08 | at Bengals | S | 7 | 5 | 2 | 0.0 | 0.0 | 1 | 2 | 0 | 0 | 0 | 0 | 0 | 1 | 0 | 0 | 0 | 0 | 0 | 0 | 0 | 0 | 0 | 0 | 0 | L | 16-27 |
| 2022 TO | TALS | 10-10 | 61 | 44 | 17 | 0.0 | 0.0 | 2 | 6 | 0 | 4 | 33 | 33 | 0 | 8 | 0 | 1 | 0 | 0 | 0 | 0 | 0 | 0 | 0 | 0 | 0 | 10-7 | |

MARCUS WILLIAMS' 2022 GXG POSTSEASON STATISTICS (RAVENS)

| | | | | | | Т | ACKLI | ES | | | II. | NTERC | EPT | IONS | ; | | FUM | BLES | ; | | ; | ST | | | MI | SC | | |
|---------|------------|-----|----|---|---|-----|-------|-----|-----|-----|-----|-------|-----|------|----|----|-----|------|-----|----|---|----|----|----|----|----|-----|-------|
| DATE | OPPONENT | P/S | TK | S | Α | SK | YDS | TFL | YDS | QBH | NO | YDS | LG | TD | PD | FF | FR | TD | YDS | TK | S | Α | FF | FR | S | A | W/L | SCORE |
| 01/15 | at Bengals | S | 2 | 2 | 0 | 0.0 | 0.0 | 0 | 0 | 0 | 0 | 0 | 0 | 0 | 1 | 0 | 0 | 0 | 0 | 0 | 0 | 0 | 0 | 0 | 0 | 0 | L | 17-24 |
| 2022 TC | TALS | 1-1 | 2 | 2 | 0 | 0.0 | 0.0 | 0 | 0 | 0 | 0 | 0 | 0 | 0 | 1 | 0 | 0 | 0 | 0 | 0 | 0 | 0 | 0 | 0 | 0 | 0 | 0-1 | |



- Re-signed with Baltimore on 2/15/23
- Activated off Injured Reserve on 1/7/22
- Designated to return to practice from Injured Reserve on 1/4/23
- Placed on Injured Reserve (hamstring) on 12/10/22
- Signed from the Ravens' practice squad to the active roster on 11/26/22
- Activated from the practice squad (standard elevation) on 11/20/22 (vs. Car.)
- Released and signed to the practice squad on 11/1/22
- Signed from the Ravens' practice squad to the active roster on 10/27/22
- Released by Baltimore on 10/24/22 and signed to the practice squad on 10/25/22
- Signed from the Ravens' practice squad to the active roster on 10/22/22
- Signed to Baltimore's practice squad on 10/12/22
- Released by the Ravens on 10/11/22
- Signed from the Ravens' practice squad to the active roster on 10/8/22
- Released by Baltimore on 9/27/22 and signed to the practice squad on 9/28/22
- Signed from the Ravens' practice squad to the active roster on 9/18/22
- Signed to the Ravens' practice squad on 8/31/22
- Released by Baltimore on 8/30/22
- Signed by the Ravens on 8/8/22
- Activated from the practice squad (COVID-19 replacement) on 12/26/21 (at Cin.)
- Signed to the Ravens' practice squad on 12/21/21
- Released by Detroit on 11/4/21
- Signed to the Lions' practice squad on 10/27/21
- Released by Detroit on 10/26/21
- Elevated to the Lions' active roster on 9/22/21
- Signed to the Lions' practice squad on 9/15/21
- Released by the Cardinals on 8/31/21
- Signed a one-year deal with Arizona on 7/26/21
- Signed to the Raiders' 53-man roster off the Bills' practice squad on 12/9/20
- Activated from the practice squad (COVID-19 replacement) on 11/15/20 at Ari.
- Signed to the Bills' practice squad on 11/3/20
- Released by the Cowboys on 10/28/20

- Signed a one-year deal with Dallas on 4/29/20
- Re-signed with Oakland on 4/1/19
- Placed on Injured Reserve (shoulder) on 12/24/18
- Signed by the Raiders on 4/23/18
- Waived by Philadelphia on 4/15/18
- Acquired by the Philadelphia Eagles on 3/14/18 in exchange for WR Torrey Smith
- Selected by the Carolina Panthers in the third round (77th overall) of the 2016 NFL Draft

— CAREER HIGHLIGHTS —

- In 2019, started in all 15 games he appeared in with the Raiders, tallying 58 tackles (51 solo), 1 TFL, 1 INT, 1 FR and 8 PD
- Appeared in 10 games (nine starts) with the Raiders in 2018, compiling 33 tackles (30 solo), 3 TFL, 1 INT and 7 PD
- Appeared in 15 games (14 starts) with the Panthers in 2017, posting 63 total tackles (49 solo), 1 sack, 4 TFL, 2 INTs and 10 PD...Added 6 solo tackles and 1 PD in one postseason contest...Carolina finished seventh in yards allowed per game (317.1), third in rush defense (88.1 ypg) and eighth in red zone defense (47.7%)
- Appeared in 16 games (11 starts) as a rookie with the Carolina Panthers in 2016, posting a career-high 87 tackles (62 solo), 1 sack, 2 TFL, 1 INT and 9 PD

- PERSONAL -

- Married his wife, Sierra Simmons, during a backyard pandemic wedding in 2020...They have one daughter, Karsyn, and one son, Kaiden, together
- He and his wife connected through a Twitter hashtag for West Virginia University, through which they realized they were from the same area and planning to attend the same college...They began dating during their freshman year at West Virginia University
- Majored in media at West Virginia

2022: (BALTIMORE RAVENS – 8/1, 1/0, INJURED RESERVE)

- Played in eight contests (one start), registering 5 tackles, 1 TFL and 2 PD on defense...Helped Baltimore's defense rank in the Top 5 in four categories: No. 3 in points allowed per game (18.5), No. 3 in defensive red zone TD% (46.4), No. 3 in rushing yards per game (92.1) and No. 4 in third-down efficiency (34.9%)
- Registered 5 tackles, including 1 TFL, and 2 PD at Cin. (1/8/23), marking his first game with multiple PD since 2019 (with Raiders)

41 DARYL WORLEY

2021: (BALTIMORE RAVENS / DETROIT LIONS - 4/0)

- Spent part of the season on Baltimore's practice squad, seeing action in one game (63 defensive snaps)...Prior to joining the Ravens on 12/21, saw action in three games with Detroit...Totaled 7 tackles (5 solo) on the year – 5 (all solo) as a Raven and 2 as a Lion
- Saw action on 63 defensive snaps and recorded 5 solo tackles vs. Cin. (12/26) in his first game action as a Raven

2020: (LAS VEGAS / BUFFALO / DALLAS – 10/5)

- Appeared in 10 games (five starts) with the Las Vegas Raiders (two games, one start), Dallas Cowboys (seven games, four starts) and Buffalo Bills (one game)...Totaled 22 tackles (17 solo) and 3 PD
- Notched a season-high 7 tackles (4 solo) and 1 PD in his lone start as a Raider vs. LAC (12/17)
- Posted 5 solo tackles in a start with the Cowboys vs. Cle. (10/4)

2019: (OAKLAND RAIDERS – 15/15)

- Started in all 15 appearances with the Raiders, tallying 58 tackles (51 solo), 1 TFL, 1 INT, 1 FR and 8 PD
- Recorded a season-high 8 tackles (6 solo) and 1 PD vs. Ten. (12/8)
- Posted 2 solo tackles and 2 PD in a 17-10 victory vs. Cin. (11/17), helping the Raiders win their third game in a row for the first time since 2016...The 10 points allowed marked the defense's lowest output of the season
- Tallied 3 solo tackles and 1 INT in the 31-24 win vs. Det. (11/3)...His second-quarter INT of QB Matthew Stafford in the end zone prevented the Lions from capitalizing on a prime scoring opportunity
- Registered 7 solo tackles, including 1 TFL at GB (10/20)
- Notched 2 solo tackles and a career-high 3 PD in a 31-24 win at Ind. (9/29)
- Posted 7 tackles (6 solo) and 1 FR vs. KC (9/15), marking the first FR of his career

2018: (OAKLAND RAIDERS – 10/9)

- Appeared in 10 games (nine starts) with the Raiders, compiling 33 tackles (30 solo), 3 TFL, 1 INT and 7 PD
- Recorded 4 solo tackles in the season finale at Cin. (12/16)
- Posted 5 tackles (4 solo) vs. KC (12/2)
- Registered 2 tackles, including 1 TFL at Ari. (11/18)
- Tallied 3 tackles (2 solo) and his second-consecutive game with multiple PD (2) vs. LAC (11/11)...His 2 PD also led the team, while each of them squandered a Chargers' third-down conversion opportunity
- Notched 3 solo tackles and 2 PD at SF (11/1)
- Posted 5 solo tackles, including 1 TFL, 2 PD and his first INT of the season vs. Sea. (10/14)...The INT occurred at Oakland's 1-yard line, halting a prime scoring opportunity for Seattle

 Registered a season-high 8 tackles (7 solo), including 1 TFL, in his season debut at LAC (10/7)...His TFL forced a Chargers' fourth down

2017: (CAROLINA PANTHERS – 15/14, 1/1)

- Appeared in 15 games (14 starts) with the Panthers, posting 63 total tackles (49 solo), 1 sack, 4 TFL and a career-high 2 INTs and 10 PD...Added 6 solo tackles and 1 PD in one postseason contest...Carolina finished seventh in yards allowed per game (317.1), third in rush defense (88.1 ypg) and eighth in red zone defense (47.7%)
- Posted 6 solo tackles and 1 PD in the Wild Card playoff game at NO (1/7/18)
- Recorded 7 tackles (5 solo), including a career single-game high 2 TFL, in the regular season finale at Atl. (12/31)
- Registered 5 tackles (4 solo) and 1 sack vs. TB (12/24)...His first sack of the season forced a third-and-long and, ultimately, a Tampa Bay missed FG
- Tallied 7 tackles (6 solo) and 1 INT of QB Aaron Rodgers in a 31-24 win vs. GB (12/17)...It marked his second-consecutive game with an INT
- Notched a season-high 9 tackles (8 solo) and 1 INT vs. Min. (12/10)...Carolina scored a TD on the ensuing possession following the pick
- Posted 3 solo tackles and 2 PD at NO (12/3)
- Recorded 7 tackles (4 solo), including 1 TFL, vs. NO (9/24)
- Tallied 4 solo tackles and 2 PD in his season debut at SF (9/10)...Carolina's defense allowed just 3 points in the victory, tying for a season low

2016: (CAROLINA PANTHERS – 16/11)

- Appeared in 16 games (11 starts) as a rookie, posting 87 tackles (62 solo), 1 sack, 2 TFL, 1 INT and 9 PD...His 87 passes defensed were the third most by a rookie in 2016
- Posted a team-leading 10 tackles (8 solo), 2 PD and his first-career INT (returned 22 yards) vs. LAC (12/11)...Carolina scored a TD on the ensuing possession following the pick...Contributed to a defense that recorded a season-high 5 total takeaways
- Recorded a team- and career-high 12 tackles (10 solo), including 1 TFL, and 2 PD at Oak. (11/27)...His 12 tackles also marked a single-game season high among rookie DBs
- Notched 9 tackles (6 solo) in a 23-20 win vs. NO (11/17)
- Registered 7 tackles (6 solo) vs. KC (11/13)
- Tallied 11 tackles (7 solo), his first-career sack and 1 PD in a 30-20 win vs. Ari. (10/30)...Contributed to a defense that tallied 8 sacks, marking the then-second most in franchise history
- Debuted on defense in his second-career appearance, recording 5 tackles (4 solo) and 1 PD vs. SF (9/18)
- Made his NFL debut, seeing 8 special teams snaps at Den. (9/8)

41 DARYL WORLEY

— COLLEGE —

- Played in 34 games (27 starts) at West Virginia (2013-15), earning All-Big 12 Conference honors in 2015 during a career that included 146 tackles (126 solo), 10 INTs, 21 PD, 2 FFs and 1 FR...Ranked among the Mountaineers' team leaders in INTs and PD all three seasons
- Played in 12 games (11 starts) as a junior in 2015, finishing seventh in the nation with a team- and single-season high 6 INTs, while also leading the conference with 12 PD and adding 49 tackles (46 solo), 2 FFs and 1 FR
- Started 11 contests, posting a career-high 52 tackles (44 solo), 3 INTs and 4 PD, en route to being named honorable mention All-Big 12...His 3 INTs tied for the team lead

 Played in 11 games (five starts) as a freshman in 2013, tallying 45 tackles (36 solo), 1 INT (returned 37 yards) and 5 PD...His 5 PD were the second most on the team

— HIGH SCHOOL —

- Prepped at William Penn Charter (Philadelphia, PA) HS, where he played DB and WR
- Earned two first-team nominations as a WR and one first-team honor as a DB...Was rated as Southeastern Pennsylvania's top cornerback by The Philadelphia Inquirer coming out of high school

— WORLEY'S COMMUNITY IMPACT —

- Participated in the Baltimore Ravens' annual organization-wide volunteer day to build a state-of-the-art playground and provide significant upgrades at Morrell Park Elementary/Middle School and Recreation Center in Baltimore City (2023)...The construction and renovation project marks a \$200,000 community investment fully funded by the Ravens Foundation, Inc., in partnership with KABOOM!, Heart of America, Baltimore City Public Schools and Baltimore City Recreation and Park
- Joined teammates to distribute Thanksgiving turkeys and sides to community members in Baltimore (2022)
- Joined teammates to decorate cookies and interact with the families at the Ronald McDonald House of Maryland (2022)

| | | | DA | RYL | WOF | LEY | 'S NF | L RE | GUL | AR SE | ASON | I DEF | ENS | IVE S | STA | TIST | ICS | | | | | | | | | | |
|--------|----------|----|----|-----|-----|-----|-------|---------|---------------|----------|----------------|-------|-------|-------|-----|------|-----|-----|------|-----|----|---|----|----|----|-----|---|
| | | | | | | | TACK | LES | | | | IN | ITERC | EPTI | ONS | | | FUM | BLES | ; | | | ST | | | MIS | С |
| DATE | TEAM | GP | GS | TK | S | Α | TFL | YDS | SK | YDS | QBH | NO | YDS | LG | TD | PD | FF | FR | TD | YDS | TK | S | Α | FF | FR | S | Α |
| 2016 | Panthers | 16 | 11 | 87 | 62 | 25 | 2 | 10 | 1.0 | 7.0 | 1 | 1 | 22 | 22 | 0 | 9 | 0 | 0 | 0 | 0 | 1 | 1 | 0 | 0 | 0 | 0 | 0 |
| 2017 | Panthers | 15 | 14 | 63 | 49 | 14 | 4 | 15 | 1.0 | 2.0 | 1 | 2 | 0 | 0 | 0 | 10 | 0 | 0 | 0 | 0 | 1 | 1 | 0 | 0 | 0 | 0 | 0 |
| 2018 | Raiders | 10 | 9 | 33 | 30 | 3 | 3 | 3 | 0.0 | 0.0 | 0 | 1 | 16 | 16 | 0 | 7 | 0 | 0 | 0 | 0 | 0 | 0 | 0 | 0 | 0 | 0 | 0 |
| 2019 | Raiders | 15 | 15 | 58 | 51 | 7 | 1 | 1 | 0.0 | 0.0 | 0 | 1 | 0 | 0 | 0 | 8 | 0 | 1 | 0 | 6 | 0 | 0 | 0 | 0 | 0 | 0 | 0 |
| 2020 | Cowboys | 7 | 4 | 14 | 12 | 2 | 0 | 0 | 0.0 | 0.0 | 0 | 0 | 0 | 0 | 0 | 1 | 0 | 0 | 0 | 0 | 0 | 0 | 0 | 0 | 0 | 0 | 0 |
| | • | | | | | | ١ | Nent 1 | from I | Dallas | to Buf | falo. | | | | | | | | | | | | | | | |
| 2020 | Bills | 1 | 0 | 0 | 0 | 0 | 0 | 0 | 0.0 | 0.0 | 0 | 0 | 0 | 0 | 0 | 0 | 0 | 0 | 0 | 0 | 0 | 0 | 0 | 0 | 0 | 0 | 0 |
| | | | | | | | We | ent fro | m Bu | ffalo t | o Las | /egas | | | | | | | | | | | | | | | |
| 2020 | Raiders | 2 | 1 | 8 | 5 | 3 | 0 | 0 | 0.0 | 0.0 | 0 | 0 | 0 | 0 | 0 | 2 | 0 | 0 | 0 | 0 | 0 | 0 | 0 | 0 | 0 | 0 | 0 |
| 2020 | TOTAL | 10 | 5 | 22 | 17 | 5 | 0 | 0 | 0.0 | 0.0 | 0 | 0 | 0 | 0 | 0 | 3 | 0 | 0 | 0 | 0 | 0 | 0 | 0 | 0 | 0 | 0 | 0 |
| 2021 | Lions | 3 | 0 | 2 | 0 | 2 | 0 | 0 | 0.0 | 0.0 | 0 | 0 | 0 | 0 | 0 | 0 | 0 | 0 | 0 | 0 | 0 | 0 | 0 | 0 | 0 | 0 | 0 |
| | | | | | | | W | ent fr | om D e | etroit t | o Balti | more. | | | | | | | | | | | | | | | |
| 2021 | Ravens | 1 | 0 | 5 | 5 | 0 | 0 | 0 | 0.0 | 0.0 | 0 | 0 | 0 | 0 | 0 | 0 | 0 | 0 | 0 | 0 | 0 | 0 | 0 | 0 | 0 | 0 | 0 |
| 2021 | TOTAL | 4 | 0 | | 5 | 2 | 0 | 0 | 0.0 | 0.0 | 0 | 0 | 0 | 0 | 0 | 0 | 0 | 0 | 0 | 0 | 0 | 0 | 0 | 0 | 0 | 0 | 0 |
| 2022 | Ravens | 8 | 1 | 5 | 4 | 1 | 1 | 2 | 0.0 | 0.0 | 0 | 0 | 0 | 0 | 0 | 2 | 0 | 0 | 0 | 0 | 3 | 2 | 1 | 0 | 0 | 0 | 0 |
| NFL TO | TALS | 78 | 55 | 275 | 218 | 57 | 11 | 31 | 2.0 | 9.0 | 2 | 5 | 38 | 22 | 0 | 39 | 0 | 1 | 0 | 6 | 5 | 4 | 1 | 0 | 0 | 0 | 0 |

| | | | | DAR | YL | WL | IRLE | Y'S N | FL Pl | OSTSI | EASOI | I DE | FENS | IVE S | STAI | ISTI | CS | | | | | | | | | | |
|--------|----------|----|----|-----|----|----|------|-------|-------|-------|-------|------|-------|-------|------|------|----|-----|------|-----|----|---|----|----|----|-----|---|
| | | | | | | | T/ | CKLES | S | | | I | NTERC | EPTI | ONS | | | FUM | BLES | | | | ST | | | MIS | C |
| DATE | TEAM | GP | GS | TK | S | Α | TFL | YDS | SK | YDS | QBH | NO | YDS | LG | TD | PD | FF | FR | TD | YDS | TK | S | Α | FF | FR | S | Α |
| 2017 | Panthers | 1 | 1 | 6 | 6 | 0 | 0 | 0 | 0.0 | 0.0 | 0 | 0 | 0 | 0 | 0 | 1 | 0 | 0 | 0 | 0 | 0 | 0 | 0 | 0 | 0 | 0 | 0 |
| 2022 | Ravens | 1 | 0 | 0 | 0 | 0 | 0 | 0 | 0.0 | 0.0 | 0 | 0 | 0 | 0 | 0 | 0 | 0 | 0 | 0 | 0 | 0 | 0 | 0 | 0 | 0 | 0 | 0 |
| NFL TO | TALS | 2 | 1 | 6 | 6 | 0 | 0 | 0 | 0.0 | 0.0 | 0 | 0 | 0 | 0 | 0 | 1 | 0 | 0 | 0 | 0 | 0 | 0 | 0 | 0 | 0 | 0 | 0 |

DARYL WORLEY'S SINGLE-GAME HIGHS: DEFENSIVE

Total Tackles
Solo Tackles
12 at Oakland Raiders, Nov 27, 2016
10 at Oakland Raiders, Nov 27, 2016
1.0 vs. Tampa Bay Buccaneers, Dec 24, 2017
...1 more at 1.0.

Passes Defensed Fumble Recoveries3 at Indianapolis Colts, Sep 29, 2019
1 vs. Kansas City Chiefs, Sep 15, 2019

Tackles For Loss2 at Atlanta Falcons, Dec 31, 2017Interceptions1 vs. Detroit Lions, Nov 03, 2019...4 more at 1.

Interception Return Yards 22 vs. San Diego Chargers, Dec 11, 2016
Special Teams Tackles 2 vs. Denver Broncos, Dec 04, 2022
Longest Opponent's Fumble Return 6 vs. Kansas City Chiefs, Sep 15, 2019

41 DARYL WORLEY

DARYL WORLEY'S SINGLE-GAME HIGHS - POSTSEASON: DEFENSIVE

Total Tackles 6 at New Orleans Saints, Jan 07, 2018 **Solo Tackles** 6 at New Orleans Saints, Jan 07, 2018

Passes Defensed

1 at New Orleans Saints, Jan 07, 2018

DARYL WORLEY'S 2022 GXG REGULAR-SEASON STATISTICS (RAVENS)

| | | | | | | T/ | ACKLI | ES | | | IN | ITERC | EPTI | ONS | | FUI | MBLE | S | | | ST | | | MIS | C | | |
|---------|---------------|-----|----|---|---|-----|-------|-----|-----|-----|----|-------|-------------|---------|-----|------|------|-----|----|---|----|----|----|-----|---|------|-------|
| DATE | OPPONENT | P/S | TK | S | Α | SK | YDS | TFL | YDS | QBH | NO | YDS | LG | TD P | D F | F FF | ≀ TD | YDS | TK | S | Α | FF | FR | S | Α | W/L | SCORE |
| 09/11 | at Jets | | | | | | | | | | | PRAC | CTICE | SQUA | D | | | | | | | | | | | W | 24-9 |
| 09/18 | Dolphins | Р | 0 | 0 | 0 | 0.0 | 0.0 | 0 | 0 | 0 | 0 | 0 | 0 | 0 | 0 (| 0 (| 0 | 0 | 0 | 0 | 0 | 0 | 0 | 0 | 0 | L | 38-42 |
| 09/25 | at Patriots | | | | | | | | | | | ON IN | IACT | IVE LIS | T | | | | | | | | | | | W | 37-26 |
| 10/02 | Bills | | | | | | | | | | | PRAC | CTICE | SQUA | D | | | | | | | | | | | L | 20-23 |
| 10/09 | Bengals | Р | 0 | 0 | 0 | 0.0 | 0.0 | 0 | 0 | 0 | 0 | 0 | 0 | 0 | 0 (| 0 (| 0 | 0 | 1 | 0 | 1 | 0 | 0 | 0 | 0 | W | 19-17 |
| 10/16 | at Giants | | | | | | | | | | | PRAC | CTICE | SQUA | D | | | | | | | | | | | L | 20-24 |
| 10/23 | Browns | Р | 0 | 0 | 0 | 0.0 | 0.0 | 0 | 0 | 0 | 0 | 0 | 0 | 0 | 0 (| 0 (| 0 | 0 | 0 | 0 | 0 | 0 | 0 | 0 | 0 | W | 23-20 |
| 10/27 | at Buccaneers | Р | 0 | 0 | 0 | 0.0 | 0.0 | 0 | 0 | 0 | 0 | 0 | 0 | 0 | 0 (| 0 (| 0 | 0 | 0 | 0 | 0 | 0 | 0 | 0 | 0 | W | 27-22 |
| 11/07 | at Saints | | | | | | | | | | | PRAC | CTICE | SQUA | D | | | | | | | | | | | W | 27-13 |
| 11/20 | Panthers | Р | 0 | 0 | 0 | 0.0 | 0.0 | 0 | 0 | 0 | 0 | 0 | 0 | 0 | 0 (| 0 (| 0 | 0 | 0 | 0 | 0 | 0 | 0 | 0 | 0 | W | 13-3 |
| 11/27 | at Jaguars | Р | 0 | 0 | 0 | 0.0 | 0.0 | 0 | 0 | 0 | 0 | 0 | 0 | 0 | 0 (| 0 (| 0 | 0 | 0 | 0 | 0 | 0 | 0 | 0 | 0 | L | 27-28 |
| 12/04 | Broncos | Р | 0 | 0 | 0 | 0.0 | 0.0 | 0 | 0 | 0 | 0 | 0 | 0 | 0 | 0 (| 0 (| 0 | 0 | 2 | 2 | 0 | 0 | 0 | 0 | 0 | W | 10-9 |
| 12/11 | at Steelers | | | | | | | | | | | INJUI | RED F | RESERY | Έ | | | | | | | | | | | W | 16-14 |
| 12/17 | at Browns | | | | | | | | | | | INJUI | RED F | RESERY | Æ | | | | | | | | | | | L | 3-13 |
| 12/24 | Falcons | | | | | | | | | | | INJUI | RED F | RESERY | /Ε | | | | | | | | | | | W | 17-9 |
| 01/01 | Steelers | | | | | | | | | | | INJUI | RED F | RESERY | Æ | | | | | | | | | | | L | 13-16 |
| 01/08 | at Bengals | S | 5 | 4 | 1 | 0.0 | 0.0 | 1 | 2 | 0 | 0 | 0 | 0 | 0 | 2 (| 0 (| 0 | 0 | 0 | 0 | 0 | 0 | 0 | 0 | 0 | L | 16-27 |
| 2022 TO | TALS | 8-1 | 5 | 4 | 1 | 0.0 | 0.0 | 1 | 2 | 0 | 0 | 0 | 0 | 0 | 2 (| 0 (| 0 | 0 | 3 | 2 | 1 | 0 | 0 | 0 | 0 | 10-7 | |

DARYL WORLEY'S 2022 GXG POSTSEASON STATISTICS (RAVENS)

| | | | | | | T. | ACKL | ES | | | II | NTERC | EPT | IONS | ; | | FUM | BLES | S | | | ST | | | MIS | C | | |
|---------|------------|-----|----|---|---|-----|------|-----|-----|-----|----|-------|-----|------|----|----|-----|------|-----|----|---|----|----|----|-----|---|-----|-------|
| DATE | OPPONENT | P/S | TK | S | Α | SK | YDS | TFL | YDS | QBH | NO | YDS | LG | TD | PD | FF | FR | TD | YDS | TK | S | Α | FF | FR | S | Α | W/L | SCORE |
| 01/15 | at Bengals | Р | 0 | 0 | 0 | 0.0 | 0.0 | 0 | 0 | 0 | 0 | 0 | 0 | 0 | 0 | 0 | 0 | 0 | 0 | 0 | 0 | 0 | 0 | 0 | 0 | 0 | L | 17-24 |
| 2022 TO | TALS | 1-0 | 0 | 0 | 0 | 0.0 | 0.0 | 0 | 0 | 0 | 0 | 0 | 0 | 0 | 0 | 0 | 0 | 0 | 0 | 0 | 0 | 0 | 0 | 0 | 0 | 0 | 0-1 | |



325

- Signed a one-year contract with the Ravens on 5/3/23
- Placed on Injured Reserve (knee) on 12/29/22
- Acquired by the Raiders from the Colts in exchange for DE Yannick Ngakoue on 3/16/22
- Drafted by the Indianapolis Colts in the second round (34th overall) of the 2019 NFL Draft

— CAREER HIGHLIGHTS —

- Has played in 52 games (38 starts), posting 181 tackles (152 solo), 2 TFL, 27 PD, 2 INTs, 2 FFs and 2 FRs over three seasons with the Colts (2019-21) and one with the Raiders (2022)
- Recorded his second-career INT, picking off QB Aaron Rodgers at the GB 35-yard line, while adding 4 tackles (3 solo), helping the Colts earn an OT victory vs. GB (11/22/20) and improve to 7-3, the team's best start through 10 games since 2013 (7-3)
- Compiled a single-game career-high 10 tackles (8 solo), including 1 TFL, at NO (12/16)...Joined OLB Shaquille Leonard (12), LB Anthony Walker (10) and S Khari Willis (10) to form 2019's only single-team quartet to each post doubledigit tackles in the same game
- Collected his first-career INT by picking off QB Nick Foles in the second quarter, while adding 6 tackles (5 solo), 1 TFL and 1 PD in the victory vs. Jax. (11/17/19)

- PERSONAL -

- Born Abdurrahman Ibn Ramadan Ya-Sin
- Raised by his mother, Abrenda Kelly
- Mentored by his high school wrestling coach, Keith Johnson, who first encouraged him to play football in the 11th grade
- Given the nickname 'Rock' by an old high school coach
- Aspires to get his undergraduate degree in psychology and pursue a master's degree in physical therapy
- Studied psychology at Temple
- Last name is pronounced: yah-SEEN

2022: (LAS VEGAS RAIDERS – 11/9, INJURED RESERVE)

- Appeared in 11 games (nine starts), totaling 45 tackles (37 solo), 7 PD (second most on the team) and 1 QBH before a season-ending knee injury vs. LAC (12/4) landed him on Injured Reserve (12/29)...Posted 6 tackles on five occasions, marking the most games within a season he's reached that mark
- Posted 4 solo tackles in the OT victory at Sea. (11/27), helping Las Vegas permit its fewest opponent rushing yards (65) all season

- Collected 6 tackles for the third-consecutive game, marking the longest streak of games he's reached that mark, at Jax. (11/6)...His 18 total tackles from Weeks 7-9 tied (2019 – Weeks 14-16) for a career best through any three-game stretch of his career
- Posted 6 tackles (5 solo) and 1 PD at NO (10/30)
- Compiled 6 tackles (4 solo), helping the Raiders claim their largest margin of victory (18 points) of the season in a 38-20 win vs. Hou. (10/23)...Contributed on a defense that limited the Texans to a TD on 1-of-3 red zone drives
- Registered 3 tackles (2 solo) and 1 PD on Monday Night Football at KC (10/10)...Contributed to a secondary that held QB Patrick Mahomes to a season-low (tied) 9 passing first downs
- Posted 6 tackles (5 solo) at Ten. (9/25)
- Recorded a single-game career-high 3 PD, while adding 1 tackle and 1 QBH, playing in a career-high 87 defensive snaps (100%) in the OT contest vs. Ari. (9/18)
- Logged 6 tackles (5 solo) in his Raiders debut at LAC (9/11)

2021: (INDIANAPOLIS COLTS – 13/8)

- Appeared in 13 games (eight starts), recording 31 tackles (27 solo), 8 PD, 1 FF and 1 FR for a team that posted the second-most takeaways (33 19 INTs and 14 FRs) and tied for the fifth-fewest completions of 20+ yards permitted (45)
- Posted 1 solo tackle and 1 PD in the 27-17 victory vs. NE (12/18), marking the Colts' first sweep of the entire AFC East since 2006, winning each game by double digits
- Played 41 snaps on a defense that shut out the Texans and permitted a season-low 141 net yards (84 rushing & 57 passing), 9 first downs, 11 completions and 35.1 combined passer rating vs. Hou. (12/5)...It marked the first Colts shutout since 2018 vs. Dal. (12/16) and first in a road game since 1992 at NE (12/6)...With the 31-0 victory and earlier 31-3 victory over Houston, Indy posted its highest single-season margin of victory against an in-division opponent since outscoring Buffalo 67-0 over two games in 1971 when both clubs belonged to the AFC East
- Tallied 3 solo tackles and 1 PD for a defense that limited the Buccaneers to 1-of-4 (25%) on third down vs TB (11/28)...Logged a PD in his fifth-consecutive outing, marking the longest such streak of his career
- Registered 1 solo tackle and 1 PD in the 23-17 victory vs. Jax. (11/14)
- Recorded a season-high 5 solo tackles and 1 PD for a defense that tied its season high with 6 PD vs. NYJ (11/4)
- Posted 2 solo tackles and 1 PD in the OT contest vs. Ten. (10/31)
- Logged 4 solo tackles in a 31-3 victory vs. Hou. (10/17)

23 ROCK YA-SIN

- Collected 3 tackles (2 solo) and 1 FF, which he recovered and returned 13 yards, at Ten. (9/26)...Was one of 10 DBs in 2021 to post at least 1 FF and 1 FR in a single contest, becoming the first Indy DB to accomplish that feat since Matthias Farley in 2017 (10/22 vs. Jax.)
- Compiled 4 tackles (3 solo) in the season opener vs. Sea. (9/12)

2020: (INDIANAPOLIS COLTS - 13/8, 0/0)

- Played in 13 games (eight starts), totaling 44 tackles (35 solo), 7 PD, 1 INT and 1 FF for the NFL's No. 8 overall defense (332.1 ypg) and No. 2 run defense (90.5 ypg)...The unit also tied (TB) for the league's fifth-most takeaways (25 15 INTs & 10 FRs)
- Was inactive for the Wild Card Playoff at Buf. (1/9/21)
- Recorded 4 tackles (2 solo) and 1 PD at Pit. (12/27)
- Posted 4 solo tackles and 1 PD, breaking up a potential TD completion to force a FG, at LV (12/13)
- Recorded his second-career INT, picking off QB Aaron Rodgers at the GB 35-yard line, while adding 4 tackles (3 solo), helping the Colts earn an OT victory vs. GB (11/22)...Indy improved to 7-3, marking the team's best start through 10 games since 2013 (7-3)
- Tallied 6 solo tackles, 2 PD, marking his first-career multi-PD performance, and 1 FF in the 31-27 comeback victory vs. Cin. (10/18)...Helped the defense record a season-high 11 PD
- Posted a season-high 8 tackles (6 solo) and 1 PD at Cle. (10/11)

2019: (INDIANAPOLIS COLTS – 15/13)

- Played in 15 games (13 starts), registering a career-high 61 tackles (53 solo), including 2 TFL, 5 PD, 1 INT and 1 FR as a rookie...Helped the Colts' defensive unit record the NFL's best opponent goal-to-go TD percentage (51.9%) and eighth-best INT rate (2.7%)
- Compiled a single-game career-high 10 tackles (8 solo), including 1 TFL, at NO (12/16)... Joined OLB Shaquille Leonard (12), LB Anthony Walker (10) and S Khari Willis (10) to form 2019's only single-team quartet to each post doubledigit tackles in the same game
- Registered 4 tackles, 1 PD and his first-career FR at TB (12/8)
- Collected his first-career INT by picking off QB Nick Foles in the second quarter, while adding 6 tackles (5 solo), 1 TFL and 1 PD in the victory vs. Jax. (11/17)
- Logged 4 solo tackles and 1 ST stop in a victory vs. Den. (10/27)

- Posted 7 tackles (6 solo) for a unit that limited the Texans' offense to 4-of-12 (33.3%) on third down, 1-of-3 (33.3%) on fourth down and 2-of-5 (40%) in the red zone vs. Hou. (10/20)
- Tied (LB Bobby Okereke) for a team high in tackles (6 all solo) on a defense that held the reigning AFC West and future Super Bowl LIV Champions to a season-low 13 points vs. KC (10/6)...With the victory, Indy handed the Chiefs their first loss of the season
- Made his NFL debut and recorded 2 solo tackles at LAC (9/8)

— COLLEGE —

- Played in 45 games (35 starts) between his time at Presbyterian College (2015-17) and Temple University (2018), totaling 142 tackles (107 solo), 5 TFL, 7 INTs, 31 PD and 3 FRs
- Appeared in 12 games (11 starts) at Temple in 2018, posting 47 tackles (36 solo), 2 TFL, 2 INTs and 12 PD en route to earning first-team American Athletic Conference honors...His 12 PD were third most in the conference and tied for 14th-most in the nation...Recorded a career-high 10 tackles and an INT that made the top play on SportsCenter vs. Tulsa...Rewarded with the No. 6 jersey at Temple, as single-digit jersey numbers are given to the Owls' toughest players and hardest workers
- Transferred to Temple after three seasons (2015-17) at Presbyterian College (Clinton, SC) due to the Blue Hose decision to switch to non-scholarship Division I...Appeared in 33 games (24 starts) and totaled 95 tackles (71 solo), including 3 TFL, 19 PD, 5 INTs and 2 FRs
- Started 11 games for Presbyterian in 2017, recording 49 tackles (34 solo), 5 INTs then marking a single-season school record 8 PD and 2 FRs en route to first-team All-Big South honors
- Started 11 games as a sophomore in 2016, logging 31 tackles (26 solo), 9 PD, 1 FR and 1 defensive TD
- In 2015, played in 11 games (two starts), recording 15 tackles (11 solo) and 2 PD
- Became the second-ever Presbyterian player to be drafted since the 1970 AFL-NFL merger (CB Justin Bethel)
- Participated in the 2019 Senior Bowl in Alabama

- HIGH SCHOOL -

- Attended Southwest DeKalb (Decatur, GA) HS, where he played DB and was a two-time All-County and All-Region selection...Was the DeKalb County leader in INTs
- Won back-to-back Georgia state wrestling championships as a sophomore and junior in high school...Was recruited by several Division I wrestling programs

23 ROCK YA-SIN

— YA-SIN'S COMMUNITY IMPACT —

- Hosted a Muslim youth football camp in Owings Mills, Maryland (2023)...The two-day camp was designed for young Muslim athletes hoping to develop their skills...It also included mandatory youth lectures and activities with Students of Knowledge
- Participated in the NFL's My Cause My Cleats initiative, representing Kids Against Hunger (2019-20)
- Participated in the Colts' Youth Football Camp and the Lids For Kids event (2019)

| | | | F | POCK | YA- | SIN': | S NFI | L REG | ULA | R SEA | ASON | DEF | ENSIV | /E S | TAT | ISTII | CS | | | | | | | | | | |
|--------|---------|----|----|------|-----|-------|-------|-------|-----|-------|------|-----|-------|------|------|-------|----|------------|------|-----|----|---|----|----|----|-----|---|
| | | | | | | | TAC | KLES | | | | II. | NTERC | EPT | IONS | | | FUM | BLES | | | | ST | | | MIS | C |
| DATE | TEAM | GP | GS | TK | S | Α | TFL | YDS | SK | YDS | QBH | NO | YDS | LG | TD | PD | FF | FR | TD | YDS | TK | S | Α | FF | FR | S | Α |
| 2019 | Colts | 15 | 13 | 61 | 53 | 8 | 2 | 6 | 0.0 | 0.0 | 0 | 1 | 0 | 0 | 0 | 5 | 0 | 1 | 0 | 0 | 1 | 1 | 0 | 0 | 0 | 0 | 0 |
| 2020 | Colts | 13 | 8 | 44 | 35 | 9 | 0 | 0 | 0.0 | 0.0 | 0 | 1 | 0 | 0 | 0 | 7 | 1 | 0 | 0 | 0 | 1 | 1 | 0 | 0 | 0 | 0 | 0 |
| 2021 | Colts | 13 | 8 | 31 | 27 | 4 | 0 | 0 | 0.0 | 0.0 | 0 | 0 | 0 | 0 | 0 | 8 | 1 | 1 | 0 | 13 | 0 | 0 | 0 | 0 | 0 | 0 | 0 |
| 2022 | Raiders | 11 | 9 | 45 | 37 | 8 | 0 | 0 | 0.0 | 0.0 | 1 | 0 | 0 | 0 | 0 | 7 | 0 | 0 | 0 | 0 | 0 | 0 | 0 | 0 | 0 | 0 | 0 |
| NFL TO | TALS | 52 | 38 | 181 | 152 | 29 | 2 | 6 | 0.0 | 0.0 | 1 | 2 | 0 | 0 | 0 | 27 | 2 | 2 | 0 | 13 | 2 | 2 | 0 | 0 | 0 | 0 | 0 |

| | | | | RO | CK | YA | -SIN | 'S NF | L PO | STSE | ASON | DEF | ENSIL | /E S | TATI | STIC | 5 | | | | | | | | | | |
|--------|-------|----|----|----|----|----|------|-------|------|------|------|-----|-------|------|------|------|----|-----|------|-----|----|---|----|----|----|-----|---|
| | | | | | | | T/ | ACKLE | S | | | I | NTERC | EPTI | ONS | | | FUM | BLES | | | | ST | | | MIS | C |
| DATE | TEAM | GP | GS | TK | S | Α | TFL | YDS | SK | YDS | QBH | NO | YDS | LG | TD | PD | FF | FR | TD | YDS | TK | S | Α | FF | FR | S | Α |
| 2020 | Colts | 0 | 0 | 0 | 0 | 0 | 0 | 0 | 0.0 | 0.0 | 0 | 0 | 0 | 0 | 0 | 0 | 0 | 0 | 0 | 0 | 0 | 0 | 0 | 0 | 0 | 0 | 0 |
| NFL TO | TALS | 0 | 0 | 0 | 0 | 0 | 0 | 0 | 0.0 | 0.0 | 0 | 0 | 0 | 0 | 0 | 0 | 0 | 0 | 0 | 0 | 0 | 0 | 0 | 0 | 0 | 0 | 0 |

ROCK YA-SIN'S SINGLE-GAME HIGHS: DEFENSIVE

Total Tackles Solo Tackles **Passes Defensed Forced Fumbles**

10 at New Orleans Saints, Dec 16, 2019 8 at New Orleans Saints, Dec 16, 2019 3 vs. Arizona Cardinals, Sep 18, 2022

...1 more at 1.

Fumble Recoveries

1 at Tennessee Titans, Sep 26, 2021

1 at Tennessee Titans, Sep 26, 2021

...1 more at 1.

Tackles For Loss 1 at New Orleans Saints, Dec 16, 2019

...1 more at 1.

Interceptions 1 vs. Green Bay Packers, Nov 22, 2020

...1 more at 1.

Special Teams Tackles 1 at Houston Texans, Dec 06, 2020

...1 more at 1.

Longest Opponent's Fumble Return 13 at Tennessee Titans, Sep 26, 2021

ROCK YA-SIN'S 2022 GXG REGULAR-SEASON STATISTICS (RAIDERS)

| | | | | | | TA | CKLES | S | | | IN | TERC | EPT | ONS | | - | FUM | BLES | ; | | | ST | | | MIS | C | | |
|---------|-------------|------|----|----|---|-----|-------|-----|-----|-----|----|-------|------|-------|-----|----|-----|------|-----|----|---|----|----|----|-----|---|------|--------|
| DATE | OPPONENT | P/S | TK | S | Α | SK | YDS | TFL | YDS | QBH | NO | YDS | LG | TD | PD | FF | FR | TD | YDS | TK | S | Α | FF | FR | S | Α | W/L | SCORE |
| 09/11 | at Chargers | S | 6 | 5 | 1 | 0.0 | 0.0 | 0 | 0 | 0 | 0 | 0 | 0 | 0 | 0 | 0 | 0 | 0 | 0 | 0 | 0 | 0 | 0 | 0 | 0 | 0 | L | 19-24 |
| 09/18 | Cardinals | S | 1 | 0 | 1 | 0.0 | 0.0 | 0 | 0 | 1 | 0 | 0 | 0 | 0 | 3 | 0 | 0 | 0 | 0 | 0 | 0 | 0 | 0 | 0 | 0 | 0 | L | 23-29+ |
| 09/25 | at Titans | S | 6 | 5 | 1 | 0.0 | 0.0 | 0 | 0 | 0 | 0 | 0 | 0 | 0 | 0 | 0 | 0 | 0 | 0 | 0 | 0 | 0 | 0 | 0 | 0 | 0 | L | 22-24 |
| 10/02 | Broncos | | | | | | | | | | | ON IN | ACT | IVE L | IST | | | | | | | | | | | | W | 32-23 |
| 10/10 | at Chiefs | Р | 3 | 2 | 1 | 0.0 | 0.0 | 0 | 0 | 0 | 0 | 0 | 0 | 0 | 1 | 0 | 0 | 0 | 0 | 0 | 0 | 0 | 0 | 0 | 0 | 0 | L | 29-30 |
| 10/23 | Texans | S | 6 | 4 | 2 | 0.0 | 0.0 | 0 | 0 | 0 | 0 | 0 | 0 | 0 | 0 | 0 | 0 | 0 | 0 | 0 | 0 | 0 | 0 | 0 | 0 | 0 | W | 38-20 |
| 10/30 | at Saints | S | 6 | 5 | 1 | 0.0 | 0.0 | 0 | 0 | 0 | 0 | 0 | 0 | 0 | 1 | 0 | 0 | 0 | 0 | 0 | 0 | 0 | 0 | 0 | 0 | 0 | L | 0-24 |
| 11/06 | at Jaguars | S | 6 | 5 | 1 | 0.0 | 0.0 | 0 | 0 | 0 | 0 | 0 | 0 | 0 | 0 | 0 | 0 | 0 | 0 | 0 | 0 | 0 | 0 | 0 | 0 | 0 | L | 20-27 |
| 11/13 | Colts | S | 2 | 2 | 0 | 0.0 | 0.0 | 0 | 0 | 0 | 0 | 0 | 0 | 0 | 1 | 0 | 0 | 0 | 0 | 0 | 0 | 0 | 0 | 0 | 0 | 0 | L | 20-25 |
| 11/20 | at Broncos | S | 3 | 3 | 0 | 0.0 | 0.0 | 0 | 0 | 0 | 0 | 0 | 0 | 0 | 0 | 0 | 0 | 0 | 0 | 0 | 0 | 0 | 0 | 0 | 0 | 0 | W | 22-16+ |
| 11/27 | at Seahawks | Р | 4 | 4 | 0 | 0.0 | 0.0 | 0 | 0 | 0 | 0 | 0 | 0 | 0 | 0 | 0 | 0 | 0 | 0 | 0 | 0 | 0 | 0 | 0 | 0 | 0 | W | 40-34+ |
| 12/04 | Chargers | S | 2 | 2 | 0 | 0.0 | 0.0 | 0 | 0 | 0 | 0 | 0 | 0 | 0 | 1 | 0 | 0 | 0 | 0 | 0 | 0 | 0 | 0 | 0 | 0 | 0 | W | 27-20 |
| 12/08 | at Rams | | | | | | | | | | | II. | IAC1 | IVE | | | | | | | | | | | | | L | 16-17 |
| 12/18 | Patriots | | | | | | | | | | | II. | IAC1 | IVE | | | | | | | | | | | | | W | 30-24 |
| 12/24 | at Steelers | | | | | | | | | | | II. | IAC1 | IVE | | | | | | | | | | | | | L | 10-13 |
| 01/01 | 49ers | | | | | | | | | | | INJUR | ED F | RESE | RVE | | | | | | | | | | | | L | 34-37+ |
| 01/07 | Chiefs | | | | | | | | | | | INJUR | ED F | RESE | RVE | | | | | | | | | | | | L | 13-31 |
| 2022 TO | TALS | 11-9 | 45 | 37 | 8 | 0.0 | 0.0 | 0 | 0 | 1 | 0 | 0 | 0 | 0 | 7 | 0 | 0 | 0 | 0 | 0 | 0 | 0 | 0 | 0 | 0 | 0 | 6-11 | |

- Signed a three-year contract with the Ravens on 3/15/21
- Released by the Giants on 3/10/21
- Acquired by the Giants, along with a fifth-round draft pick, from Cleveland, on 3/13/19 in exchange for DE Olivier Vernon and a fourth-round draft choice
- Signed with Cleveland as an unrestricted free agent (Cin.) on 3/9/17
- Originally selected by the Cincinnati Bengals in the first round (27th overall) of the 2012 NFL Draft

— CAREER HIGHLIGHTS —

- In 2022, started at LG in all 15 games in which he appeared, helping block for the NFL's No. 2 rush offense (160.2 ypg), which produced the league's most rushes (88) of 10+ yards and most games (12) with 150+ rushing yards
- Played on Bengals teams that reached the playoffs in fourconsecutive seasons (2012-15) and won two AFC North titles
- Started all 17 games at RG in 2021, blocking for the NFL's sixth-ranked offense (378.8 ypg) and third-best rushing attack (145.8 ypg)...Played an NFL-high 1,223 offensive snaps
- Helped block for a Ravens rushing attack that topped 100 rushing yards in 43 consecutive games (2018-21), tying for the longest streak of its kind in NFL history (Pittsburgh – 1974-77)

- PERSONAL -

- In 2018, finished as runner up on the CBS TV show "NFL's Most Valuable Performer," doing tricks with his rescue dog, Amber...Ravens kicker Justin Tucker won the competition with a rousing rendition of Luciano Pavarotti's "Ave Maria"
- Brothers Eric and Matt played football at Wisconsin Lutheran College
- He and his wife Sarah have two daughters, Kaleia Rose and Parker Lou

2022: (BALTIMORE RAVENS – 15/15, 1/1)

- Started at LG in all 15 games in which he appeared, helping block for the NFL's No. 2 rush offense (160.2 ypg), which produced the league's most rushes (88) of 10+ yards and most games (12) with 150+ rushing yards
- Started at RG in the 17-9 victory vs. Atl. (12/24), helping block for a rushing attack that posted 184 yards on 34 attempts (5.4 avg.)...Also helped sustain a clean pocket and protect QB Tyler Huntley, who was kept upright all game (no sacks or QBHs allowed)
- Blocked for an offense that eclipsed 150 rushing yards (188) for the eighth-consecutive game and finished 9-of-15 (60%) on third down in the 27-13 win at NO (11/7)

- Helped block for a Ravens rushing attack that gained 211 yards on 24 carries, averaging a single-game franchise-record 8.8 yards per attempt, at NYG (10/16)
- Started at RG, blocking on an O-line that helped Baltimore rush for a season-high 188 yards and 1 TD on 26 carries (7.2 avg.) in the 37-26 win at NE (9/25)...Protected QB Lamar Jackson, who produced the second game in NFL history (also QB Randall Cunningham in 1990) with 4 passing TDs, 100 rushing yards and 1 rushing TD
- Started at RG, helping QB Lamar Jackson produce 318 passing yards and 119 rushing yards vs. Mia. (9/18)... Jackson threw 3 TDs and ran for another (79 yards), and he set the NFL record for most career 100-yard rushing games (11) by a quarterback

2021: (BALTIMORE RAVENS – 17/17)

- Started all 17 games at RG, blocking for the NFL's sixthranked offense (378.8 ypg) and third-best rushing attack (145.8 ypg)...Played an NFL-high 1,223 offensive snaps
- Started at RG, helping pave the way for a rushing attack that totaled 249 yards and a season-high 6.9 ypc average vs. Pit. (1/9/22)
- Started at RG at Cin. (12/26), helping protect QB Josh Johnson, whose 304 passing yards were the most by a Ravens' QB in his first start with the team...Johnson was sacked just once, finishing 28-of-40 for 2 TDs and 1 INT
- Started at RG and blocked on all 70 offensive snaps vs. GB (12/19)...Blocked for an offense that produced 215 passing yards and 143 rushing yards, while allowing only 1 sack...Helped QB Tyler Huntley become one of seven NFL QBs since 1960 to throw for 200 yards/2 TDs and rush for 70 yards/2 TDs in a single game
- Started at RG, helping block for a rushing attack that posted 148 yards in the 16-10 win vs. Cle. (11/28)...Baltimore's offense notched 22 total first downs, marking its eighthconsecutive game with at least 20
- Started at RG and helped block for an offense that produced 500 yards (253 passing & 247 rushing) and recorded a franchise record in total first downs gained (36) in the 34-31 OT win vs. Min. (11/7)
- Started at right guard, helping block for a rushing attack that totaled 187 yards and 3 TDs in the 34-6 win vs. LAC (10/17)
- Started at RG, helping block for a passing attack that produced a single-game franchise-record 437 passing yards in the 31-25 win vs. Ind. (10/11)...QB Lamar Jackson finished 37-of-43 passing for 442 yards and 4 TDs (140.5 rating), becoming the first QB in NFL history to complete at least 85% of his passes in a 400-yard game

70 KEVIN ZEITLER

- Started at RG, helping block for a ground game that extended its 100-yard rushing streak to an NFL-record-tying 43 straight games, in the 23-7 win at Den. (10/3)...Also protected QB Lamar Jackson, who passed for 316 yards and 1 TD
- Started at RG and blocked on all 58 offensive snaps, while adding 6 special teams plays, including K Justin Tucker's game-winning and NFL-record 66-yard FG, in the 19-17 win at Det. (9/26)
- Started at RG and helped block for a rushing attack that produced 251 yards in the 36-35 win vs KC (9/19)...The Ravens eclipsed 100 rushing yards for the 41st-straight game, as the offense converted 6-of-11 (54.5%) third downs and scored a TD on all four red zone opportunities
- Made his Ravens debut while starting at RG at LV (9/13)...Helped Baltimore gain 189 yards on the ground to extend its 100-yard rushing streak to 40 games...Also blocked for QB Lamar Jackson, who completed 19-of-30 passes for 235 yards and 1 TD, adding 86 rushing yards

2020: (NEW YORK GIANTS - 16/16)

- Started all 16 games at right guard in 2020, helping the Giants average 110.5 rushing yards per game and produce 13 rushing TDs
- Blocked for a rushing attack that totaled a season-high 190 rushing yards at Sea. (12/6)
- Helped the Giants tally a season-high 386 net yards, while not surrendering a sack, at Cin. (11/29)

2019: (NEW YORK GIANTS – 15/15)

- Started 15 games at right guard in his first season with New York...Was a member of an O-line that helped QB Daniel Jones set a franchise rookie record with 24 touchdown passes and RB Saquon Barkley rush for more than 1,000 yards for the second-consecutive season
- Started at RG for the Giants' season-high 552-yard output, which tied for the fifth-most yards in franchise history, at Was. (12/22)...It also marked the second time in franchise history the Giants tallied at least 300 passing yards and 200 rushing yards in a single game

2018: (CLEVELAND BROWNS - 16/16)

- Started all 16 games for the fourth-consecutive season, blocking on all of Cleveland's offensive snaps...Was named a Pro Bowl alternate...The Browns' O-line did not allow a sack in five of the team's final seven games, permitting an NFL-low 3 sacks during that seven-game stretch
- Played in his 100th career game and saw action on every offensive snap for an 0-line that did not surrender a sack for the third-straight contest for the first time since 1988, at Hou. (12/2)
- Helped Cleveland rush for a season-high 211 yards and 1 TD on 29 carries (7.3 avg), while also not permitting a sack in the victory vs. Atl. (11/11)...In 2018, Cleveland was one of five teams (Colts twice, Panthers, Patriots, Saints) to rush for over 200 yards and not allow a sack in a game

- Played every offensive snap at RG, helping the run game total 208 yards and 3 TDs, at Oak. (9/30)...The 3 rushing TDs marked the most in a game by the Browns since 2014 (twice)
- Helped Cleveland rush for 177 yards vs. Pit. (9/9)

2017: (CLEVELAND BROWNS – 16/16)

- Started all 16 games and played on every offensive snap in his first season with Cleveland
- Helped block for a rushing attack that totaled a season-high 201 rushing yards and 2 TDs at Det. (11/12)
- In his Browns debut, started at RG and played every offensive snap vs. Pit. (9/10)

2016: (CINCINNATI BENGALS – 16/16)

- · Started all 16 games at right guard
- Helped block for a rushing attack that totaled 213 rushing vards at Cle. (12/11)
- Helped the Bengals rush for 152 yards and a season-high 3 TDs vs. Was. (10/30)
- Was part of an offense that gained 559 yards, including a season-high 271 on the ground, vs. Cle. (10/23)

2015: (CINCINNATI BENGALS – 16/16, 1/1)

- Started all 16 games and the AFC Wild Card game at right guard...Was a member of an offense that tallied 100-plus rushing yards in 10 games and held opponents without a sack in five games
- Helped block for an offense that registered 321 passing yards and rushed for 4 TDs vs. KC (10/4)...The O-line also did not permit a sack...It marked the second time in franchise history (vs. Dal. – 12/8/1985) Cincinnati totaled at least 300 passing yards and rushed for 4 TDs

2014: (CINCINNATI BENGALS – 12/12, 1/1)

- Started 12 regular season games and the AFC Wild Card game at right guard...Contributed to an O-line unit that did not allow a sack until Week 4 of the season and finished third in the NFL with 23 sacks allowed
- Helped the rushing attack gain a season-high 244 yards, marking the most rushing yards in a game by the Bengals since 2004, at Cle. (12/14)

2013: (CINCINNATI BENGALS – 12/11, 1/1)

- Played in 12 regular season games (11 starts) and started the AFC Wild Card game...Helped the Bengals finish tied for sixth in scoring (26.9 ppg) and 10th in the NFL with 368.2 yards per game
- Helped QB Andy Dalton throw for a career-high 5 TDs vs. NYJ (10/27)

2012: (CINCINNATI BENGALS – 16/16, 1/1)

- Started every game at right guard in his rookie campaign...Helped Bengals RB BenJarvus Green-Ellis eclipse 100 rushing yards four times over a five-game span from Week 11-15
- Blocked for a rushing attack that tallied a season-high 221 rushing yards vs. Oak. (11/25)

70 KEVIN ZEITLER

• Was named to the 2012 PFWA All-Rookie Team

— COLLEGE —

- Played in 43 career games at Wisconsin (36 starts)
- Earned first-team All-America honors as a senior in 2011
- Helped the Badgers to consecutive Big Ten titles and Rose Bowl berths in his junior and senior seasons (2010-11)
- Based on team film study, did not allow a sack in his collegiate career
- · Majored in kinesiology

- HIGH SCHOOL -

- Attended Wisconsin Lutheran (Milwaukee, WI) HS, where he started for a team that twice finished 13-1
- Was named Little Ten Conference Linemen of the Year as a senior
- Ranked as the third-best player in Wisconsin and No. 39
 offensive lineman in the nation by Rivals.com...Also ranked
 the fourth-best player in the state and 22nd-best offensive
 lineman in the nation by Scout.com
- Also was a two-year member of the wrestling team and oneyear participant in track & field
- Member of the National Honor Society



— ZEITLER'S COMMUNITY IMPACT —

- Joined teammates to play games during the Ravens' A Purple Evening, the team's annual event dedicated to female fans (2021-22)
- Alongside his wife, Sara, assisted with funeral and medical expenses by donating to a fund set up by the United Way and the Waukesha County Commission Foundation, following the horrific Christmas parade tragedy in his hometown of Waukesha, WI (2021)
- Honored first responders on the anniversary of 9/11 by joining firefighters from Engine 3 Ladder 12 Battalion 7 for a dinner at their New York City firehouse (2019)
- Served a nutritious Thanksgiving dinner with Food Bank for New York City at the Community Kitchen in Harlem and made a donation to allow young families from the Supper Klub to receive a Thanksgiving take-home meal kit with a turkey (2019)
- Attended the 2019 Giants Draft Party, thanking season-ticket holders for their support and celebrating the new rookie draft class (2019)
- Joined his fellow offensive linemen to make a donation to host a holiday pizza party for youth from local YCS group homes at the Quest Diagnostics Training Center (2019)
- Packed over 1,000 care packages with front office staff, coaches and teammates that were donated to My Sisters' Place, a safe haven for victims of domestic violence and human trafficking (2019)

| | | | | KEVIN ZEITLER'S NFL REGULAR SEASON STATISTICS |
|--------|---------|-----|-----|---|
| DATE | TEAM | GP | GS | |
| 2012 | Bengals | 16 | 16 | |
| 2013 | Bengals | 12 | 11 | |
| 2014 | Bengals | 12 | 12 | |
| 2015 | Bengals | 16 | 16 | |
| 2016 | Bengals | 16 | 16 | |
| 2017 | Browns | 16 | 16 | |
| 2018 | Browns | 16 | 16 | |
| 2019 | Giants | 15 | 15 | |
| 2020 | Giants | 16 | 16 | |
| 2021 | Ravens | 17 | 17 | |
| 2022 | Ravens | 15 | 15 | |
| NFL TO | TALS | 167 | 166 | |

| | | | | KEVIN ZEITLER'S NFL POSTSEASON STATISTICS |
|---------|---------|----|----|---|
| DATE | TEAM | GP | GS | |
| 2012 | Bengals | 1 | 1 | |
| 2013 | Bengals | 1 | 1 | |
| 2014 | Bengals | 1 | 1 | |
| 2015 | Bengals | 1 | 1 | |
| 2022 | Ravens | 1 | 1 | |
| NFL TOT | ALS | 5 | 5 | |


70 KEVIN ZEITLER

KEVIN ZEITLER'S 2022 GXG REGULAR-SEASON STATISTICS (RAVENS)

| DATE | OPPONENT | P/S | | W/L | SCORE |
|---------|---------------|-------|------------------|------|-------|
| 09/11 | at Jets | S | | W | 24-9 |
| 09/18 | Dolphins | S | | L | 38-42 |
| 09/25 | at Patriots | S | | W | 37-26 |
| 10/02 | Bills | S | | L | 20-23 |
| 10/09 | Bengals | S | | W | 19-17 |
| 10/16 | at Giants | S | | L | 20-24 |
| 10/23 | Browns | S | | W | 23-20 |
| 10/27 | at Buccaneers | S | | W | 27-22 |
| 11/07 | at Saints | S | | W | 27-13 |
| 11/20 | Panthers | S | | W | 13-3 |
| 11/27 | at Jaguars | S | | L | 27-28 |
| 12/04 | Broncos | S | | W | 10-9 |
| 12/11 | at Steelers | | ON INACTIVE LIST | W | 16-14 |
| 12/17 | at Browns | S | | L | 3-13 |
| 12/24 | Falcons | S | | W | 17-9 |
| 01/01 | Steelers | S | | L | 13-16 |
| 01/08 | at Bengals | | ON INACTIVE LIST | L | 16-27 |
| 2022 TC | TALS | 15-15 | | 10-7 | |

KEVIN ZEITLER'S 2022 GXG POSTSEASON STATISTICS (RAVENS)

| OPPONENT | P/S | W/L | |
|------------|-----|-----|---|
| at Bengals | S | L | 1 |
| 22 TOTALS | 1-1 | 0-1 | |



BALTIMORE RAVENS 2023 DRAFT PICKS



| NO. | NAME | POS. | HT | WT | AGE | COLLEGE | HOW ACQ. |
|-----|-------------------------|------|-----|-----|-----|-----------------------|----------|
| 4 | Zay Flowers | WR | 5-9 | 182 | 22 | Boston College | D1 '23 |
| 30 | Trenton Simpson | ILB | 6-2 | 238 | 22 | Clemson | D3 '23 |
| 95 | Tavius Robinson | OLB | 6-6 | 258 | 24 | Mississippi | D4 '23 |
| 17 | Kyu Blu Kelly | CB | 6-0 | 192 | 22 | Stanford | D5 '23 |
| 71 | Malaesala Aumavae-Laulu | G/T | 6-5 | 325 | 24 | Oregon | D6 '23 |
| 72 | Andrew Vorhees | G | 6-6 | 310 | 24 | USC | D7 '23 |



 Zay Flowers was selected by the Ravens in the first round (22nd overall) of the 2023 NFL Draft

— COLLEGE HONORS —

- First-team All-ACC (2022, 2020)
- Third-team All-American by the *Associated Press* (2022)
- Biletnikoff Award (nation's top WR) semifinalist (2022)
- Third-team All-ACC (2021)

— COLLEGE HIGHLIGHTS —

- Played in 48 games (37 starts) during his four-year career with Boston College (2019-22), recording 200 receptions for 3,056 yards (15.3 avg.) and 29 TDs...Added 57 rushing attempts for 345 yards (6.1 avg.) and 2 TDs
- Finished his collegiate career as BC's all-time leader in receptions (200), career receiving yards (3,056) and career receiving TDs (29)
- Was named a semifinalist for the Biletnikoff Award as a senior in 2022 after setting the BC single-season mark in receiving TDs (12), tied the record for most receptions in a season (78) and produced the third most receiving yards (1,077) in school history
- Had a breakout sophomore campaign (2020) and became just the second BC wide receiver (Alex Amidon, 2012) to earn first-team All-ACC honors after recording 56 receptions for 892 yards (15.9 avg.) and 9 TDs
- Was initially recruited to Boston College as a defensive back, but guickly transitioned to wide receiver
- Never missed a game throughout his four-year collegiate career with the Eagles

- PERSONAL -

- Xavien "Zay" Kevonn Flowers was the 11th of 14 children (10 boys and 4 girls) born to Willie Flowers and the late Jackie Walden
- Wears the No. 4 because he is the fourth youngest of 14 children
- Attended University School (Fort Lauderdale, FL), where he played varsity HS football with Georgia RB Kenny McIntosh, who was selected in the seventh round of the 2023 NFL Draft by the Seattle Seahawks
- Received multiple NIL deals to transfer after his junior year, but stayed at Boston College for his senior year to become the first in his family to graduate from college
- Majored in communications at Boston College

— NOTE THE QUOTE —

"It was early in the process that we identified Zay as a guy
who we thought would bring a lot of value to this club. His
playmaking ability, who he is as a person, his grit, his
determination, his background ... All of those things factor
in, and he's the guy. We're fired up to get him. I think our fan
base is going to love him; the community is going to love
him."

- EVP & GM Eric DeCosta

2022: (BOSTON COLLEGE – 12/12)

- Started all 12 games for the Eagles and earned first-team All-ACC and third-team All-American honors after setting the single-season school record for receiving TDs (12), tying the record for receptions (78) and recording the third-most receiving yards (1,077) in school history
- Recorded five multi-TD and five 100-yard performances on the season
- Broke the single-season and career receiving TD records after posting 8 catches for 110 yards and 2 TDs in the season finale vs. Syracuse
- Recorded 7 catches for 130 yards and 2 TDs in the victory at No. 16 NC State
- Tied for a season-high 10 catches and recorded 135 receiving yards and 1 TD, including a 61-yarder, at Wake Forest
- Earned ACC Wide Receiver of the Week honors after posting 5 catches for 151 yards and 2 TDs...His TD receptions were from 69 and 57 yards
- Had 8 catches for 89 yards and a 51-yard TD catch vs. Maine

2021: (BOSTON COLLEGE – 12/12)

- Named third-team All-ACC after recording 44 catches for 746 yards (17.0 avg) and 5 TDs...Also had 7 rushing attempts for 69 yards (9.9 avg.), including a season-long run of 47 yards
- Had 2 catches (both TDs 48 and 39 yards) for 87 yards at Georgia Tech
- Hauled in 6 receptions for 116 yards (his second 100-yard game of the season) at Syracuse
- Posted a season-high 8 catches for 62 yards and 1 TD vs. Missouri
- Named ACC Wide Receiver of the Week after recording 7 receptions for 135 yards and 1 TD in the season opener against Colgate

2020: (BOSTON COLLEGE – 11/11)

334

 Earned first-team All-ACC honors (becoming just the second BC wide receiver to do so) after recording 56 catches for 892 yards (15.9 avg.) and 9 TDs...Also had 11 rushes for 41 yards and 1 TD

4 ZAY FLOWERS

- His 892 receiving yards were second-most in the ACC and ranked 18th nationally, while his 9 receiving TDs were second most in school history
- Tied for a season-high 8 catches, recording a career-best 180 yards and 2 TDs in the season finale at Virginia
- Hauled in 6 catches for 162 yards and a career-high 3 TDs vs. Pittsburgh...His 3 TD receptions tied for the most in single-game school history
- Posted 5 receptions for 162 yards and 1 TD (61 yards) in the season opener at Duke

2019: (BOSTON COLLEGE – 13/2)

- As a true freshman, played in all 13 games (two starts) for the Eagles and recorded 22 catches for 341 yards and 3 TDs...Also had a career-high 27 rushing attempts for 195 yards and 1 TD
- Recorded 2 catches for 59 yards and 1 TD, adding 2 rushes for 30 yards at Syracuse
- Had a season-high-tying 3 catches for 31 yards and 1 TD, adding a career-high 4 rushes for 24 yards vs. Wake Forest

 In his first collegiate contest and the team's season opener, hauled in 2 receptions for 91 yards and 1 TD, while adding 3 carries for 25 yards against Virginia Tech

— HIGH SCHOOL —

- Prepped at University School (Fort Lauderdale, FL), where he
 played all four years of varsity football as a wide receiver,
 running back and defensive back...Also lettered in
 basketball at University
- A three-star recruit, Flowers earned nearly 30 scholarship offers from FBS programs...Selected Boston College because of the educational component
- Helped guide a University team that earned back-to-back appearances (2017-18) in the Class 4A state semifinals
- As a senior, recorded 38 catches for 652 yards and 8 TDs, adding 1 rushing TD...Also had 2 INTs (one returned for a TD) on defense
- Had a breakout year as a junior, posting 48 receptions for 631 yards and 10 TDs for University



— FLOWERS' COMMUNITY IMPACT —

- Participated in Lamar Jackson's "Funday with LJ" event in Pompano Beach, FL, providing a day full of football and fun for families in the area (2023)
- Visited The Belair-Edison School, participating in a field day event and distributing bags from Weekend Backpacks and books from the Ravens' Bookmobile (2023)

| ZAY FLOWERS' COLLEGE RECEIVING/RUSHING STATISTICS | | | | | | | | | | | | | |
|---|----------------|----|-----|-------|-------|--------|-----|----|-----|------|-------|-----|----|
| | | | | | REC | EIVING | | ' | | RU | SHING | | |
| YEAR | TEAM | GP | GS | NO. | YDS | AVG | LG | TD | NO. | YDS. | AVG. | LG | TD |
| 2019 | Boston College | 13 | 2 | 22 | 341 | 15.5 | 58 | 3 | 27 | 195 | 7.2 | 46t | 1 |
| 2020 | Boston College | 11 | 11 | 56 | 892 | 15.9 | 77t | 9 | 11 | 41 | 3.7 | 22t | 1 |
| 2021 | Boston College | 12 | 12 | 44 | 746 | 17.0 | 49 | 5 | 7 | 69 | 9.9 | 47 | 0 |
| 2022 | Boston College | 12 | 12 | 78 | 1,077 | 13.8 | 69t | 12 | 12 | 40 | 3.3 | 22 | 0 |
| COLLEG | GE TOTALS | 37 | 200 | 3,056 | 15.3 | 77T | 29 | 57 | 345 | 6.1 | 47 | 2 | |



 Trenton Simpson was selected by the Ravens in the third round (86th overall) of the 2023 NFL Draft

— COLLEGE HONORS —

- Third-team All-ACC (2022)
- Butkus Award (nation's top LB) semifinalist (2022)
- Finalist for the Lott IMPACT Trophy (2022), which recognizes
 the student-athlete who best exhibits the characteristics of
 Pro Football Hall of Famer Ronnie Lott by making an IMPACT
 on and off the field...IMPACT is an acronym for Integrity,
 Maturity, Performance, Academics, Community and Tenacity
- Two-time All-ACC Academic Honor Roll (2021-22)

— COLLEGE HIGHLIGHTS —

- Appeared in 37 games (27 starts) for Clemson during his three-year playing career (2020-22), posting 187 tackles (117 solo), 22.5 TFL, 12.5 sacks, 3 FFs and 6 PD
- Named a Butkus Award semifinalist in 2022 and earned third-team All-ACC honors after registering 77 tackles (51 solo), 4 TFL, 2.5 sacks, 2 FFs and 3 PD in 12 starts for a Clemson defense that finished ranked 28th nationally (334.4 ypg)...Helped lead the Tigers to an 11-3 record, including an undefeated mark (8-0) in ACC play...Clemson won the ACC Championship before falling to Tennessee, 31-14, in the Orange Bowl, a contest in which Simpson didn't participate in (ankle)... Clemson finished No. 13 in the final AP Top 25
- Appeared in 13 games (12 starts) in 2021, tallying a careerhigh 78 tackles (50 solo), 12 TFL and 6 sacks, while adding 3 PD for a Clemson defense that permitted the nation's second-fewest points per game (14.8) and eighth-fewest yards per game (306.3)...The Tigers finished 10-3, defeating lowa State, 20-13, in the Cheez-It Bowl and ranking No. 14 in the AP Top 25 at season's end
- Saw action in 12 games (three starts) as a freshman in 2020, posting 32 tackles (16 solo), 6.5 TFL, 4 sacks and 1 FF for a Clemson defense that ranked 14th in the nation (326.8 ypg), permitting the fourth-fewest first downs per game (16.0) and seventh-fewest yards per rush (7.1)...The Tigers finished 10-2, winning their sixth-consecutive ACC title before falling to Ohio State, 49-28, in the Sugar Bowl (national semifinal) and earning the No. 3 spot in the final AP Top 25

- PERSONAL -

 Father is Timothy Simpson, decorated Command Sergeant Major in the U.S. Army Rangers who was deployed 17 times during a 26-year career in service

- Was born on Fort Benning, a military base in Georgia, on June 14, 2001, sharing a birthday with the same day the U.S. Army was founded (1775)...Grew up a fixture on military bases when his father was stateside
- Credits his father's military background for his discipline
- Was given the honor of running the American Flag down the hill at Clemson, sharing that special moment with his father prior to the Tigers' 44-7 win over UConn on Military Appreciation Day (11/13/22)
- Was teammates with Philadelphia Eagles DT Jordan Davis at Mallard Creek (Charlotte, NC) HS
- Told his mother at 3 years old that he wanted to play in the NFL
- Originally committed to Auburn before ultimately choosing his dream school, Clemson University
- Earned his degree in sports communications in three years (2020-22) from Clemson

— NOTE THE QUOTE —

 "When you put the film on, you watch Trenton Simpson go from sideline to sideline. He can close ground very quickly in pursuit. He's very active on film, and his character is off the charts. At Clemson, they rave about him. We get a lot of information from them about their players, and he comes from a great program and a great place."

- Director of Player Personnel Joe Hortiz

2022: (CLEMSON – 12/12)

- Named a Butkus Award (nation's top LB) semifinalist and received third-team All-ACC honors after registering 77 tackles (51 solo), 4 TFL, 2.5 sacks, 2 FFs and 3 PD in 12 starts for a Clemson defense that finished 28th nationally (334.4 ypg)
- Recorded 8 tackles (5 solo), including 1.5 TFL, in the win vs.
 No. 24 North Carolina...Clemson's defense registered 3 takeaways (2 INTs & 1 FR) in the contest
- Logged 2 sacks, marking his second-career multi-sack game, and 1 FF in the win vs. Miami (FL)...Clemson's defense permitted a season-low 98 yards of offense (68 passing & 30 rushing), while adding 2 takeaways (1 INT & 1 FR)
- Led team with a season-high 10 tackles (5 solo) and 1 PD at Notre Dame
- Tallied 5 tackles (all solo) and 1 PD in the victory at Boston College...Clemson's defense permitted its fewest points (3) and second-fewest rushing yards (25) in a game all season
- Posted 8 tackles (5 solo), tying for the team high, while adding 1 FF and 1 PD in the win at No. 21 Wake Forest

30 TRENTON SIMPSON

 Registered 3 tackles (2 solo) for a defense that permitted a season-low 6 rushing yards on 20 attempts (.3 avg.) in the win vs. Louisiana Tech...Clemson added a season-high 4 takeaways (3 INTs & 1 FR)

2021: (CLEMSON – 13/12)

- Appeared in 13 games (12 starts), tallying a career-high 78 tackles (50 solo), 12 TFL and 6 sacks, while adding 3 PD for a Clemson defense that permitted the nation's second-fewest points per game (14.8) and eighth-fewest yards per game (306.3)
- Posted 6 tackles (4 solo) in the Cheez-It Bowl victory at lowa State...Clemson's defense permitted 66 rushing yards on 21 attempts (3.1 avg.)
- Recorded 4 solo tackles, including 1 TFL, in the shutout victory at South Carolina, marking his eighth-consecutive game contributing to a tackle behind the line of scrimmage...Clemson's defense permitted 206 total yards (163 passing & 43 rushing), marking its fewest in a road contest all season
- Tallied 9 tackles (5 solo), including 1.5 TFL and 1 sack, in the win vs. No. 13 Wake Forest, becoming the first Clemson player with at least a half-sack in five straight games since Kevin Dodd (2015)... Earned Defensive Player of the Game honors for his performance...Clemson's defense permitted 36 rushing yards on 31 carries (1.2 avg.), while adding a season-high 3 takeaways (1 INT & 2 FRs)
- Registered 3 tackles (2 solo), including 1 TFL, for a defense that permitted a season-low 99 total yards (116 passing & -17 rushing) on 58 plays (1.7 avg.) in the win vs. UConn
- Posted a season-high 10 tackles, 3 TFL and 2 sacks in the win at Louisville, marking his second-consecutive game with multiple TFL...Earned Defensive Player of the Game honors for his performance
- Registered 6 tackles (4 solo), including 2.5 TFL and a halfsack, in the win vs. Florida State
- Logged 3 tackles (2 solo), including 1 sack, at No. 23 Pittsburgh
- Recorded 4 tackles (3 solo), a half-TFL and 1 PD for a defense that permitted 57 rushing yards on 33 attempts (1.7 avg.) in the win vs. Boston College

2020: (CLEMSON - 12/3)

 Saw action in 12 games (three starts) as a freshman, posting 32 tackles (16 solo), 6.5 TFL, 4 sacks and 1 FF for a Clemson defense that ranked 14th in the nation (326.8 ypg), permitting the fourth-fewest first downs per game (16.0) and seventhfewest yards per rush (7.1)

- Registered 4 tackles (2 solo), including a season-high 2 TFL, and 1 sack in the ACC Championship Game victory at Notre Dame...It marked his fifth-straight game with at least a half-TFL...Clemson's defense permitted 44 rushing yards on 30 attempts (1.5 avg.)
- Registered 2 solo tackles and 1 sack in the win vs. Pittsburgh...Clemson's defense permitted a season-low 16 rushing yards on 24 attempts (.7 avg.), while adding a season-high 5 takeaways (4 INTs & 1 FR)
- Tied his season high in tackles (6 5 solo), while adding a half-TFL at Notre Dame
- Recorded 3 tackles (1 solo), 1 TFL, 1 sack and 1 FF in the win vs. Boston College, contributing to a defense that permitted 67 rushing yards on 34 attempts (2.0 avg.)
- Tallied 6 tackles (3 solo) in the win at Georgia Tech...Clemson's defense permitted 81 passing yards and forced 3 turnovers (1 INT & 2 FRs)
- Logged 2 tackles (1 solo) and his first-career sack, contributing to a Clemson defense that permitted a seasonlow 162 total yards (76 passing & 86 rushing), in the shutout victory vs. The Citadel

— HIGH SCHOOL —

- Prepped at Mallard Creek (Charlotte, NC) HS, where he starred at both LB and RB
- Recorded 97 carries for 799 yards (8.2 avg.) and 7 TDs throughout his career
- Helped his team to a 10-1 record and No. 3 North Carolina ranking as a senior in 2019...Led the Mallard Creek defense with 20 sacks, while adding 44 carries for 371 yards and 6 TDs...Won the Arnold R. Solomon Award for North Carolina's High School Football Player of the Year and earned an invitation to the Under Armour All-American Game
- Rushed for 428 yards and 1 TD as a sophomore, helping Mallard Creek to a 14-1 record and the 2017 4AA state championship game
- Was a consensus five-star LB and four-star RB who was ranked as high as the No. 13 overall player, second-best LB in the nation and No. 1 player in the state of North Carolina
- Also lettered in basketball and track, setting a personal best in the 100 meters (11.15) as a junior

30 TRENTON SIMPSON



— SIMPSON'S COMMUNITY IMPACT —

- Visited The Belair-Edison School, participating in a field day event and distributing bags from Weekend Backpacks and books from the Ravens' Bookmobile (2023)
- Participated in the Baltimore Ravens' annual organization-wide volunteer day to build a state-of-the-art playground and provide significant upgrades at Morrell Park Elementary/Middle School and Recreation Center in Baltimore City (2023)...The construction and renovation project marks a \$200,000 community investment fully funded by the Ravens Foundation, Inc., in partnership with KABOOM!, Heart of America, Baltimore City Public Schools and Baltimore City Recreation and Park

| | TRENTON SIMPSON'S COLLEGE DEFENSIVE STATISTICS | | | | | | | | | | | | | |
|---------------------|--|----|-----|-----|----|------|------|-----|----|----|----|----|--|--|
| | TACKLES INTERCEPTIONS | | | | | | | | | | | | | |
| YEAR | TEAM | GP | GS | TK | S | A | TFL | SK | NO | PD | FF | FR | | |
| 2020 | Clemson | 12 | 3 | 32 | 16 | 16 | 6.5 | 4 | 0 | 0 | 1 | 0 | | |
| 2021 | Clemson | 13 | 12 | 78 | 50 | 28 | 12 | 6 | 0 | 3 | 0 | 0 | | |
| 2022 | Clemson | 12 | 12 | 77 | 51 | 26 | 4 | 2.5 | 0 | 3 | 2 | 0 | | |
| COLLEGE TOTALS 37 2 | | 27 | 187 | 117 | 70 | 22.5 | 12.5 | 0 | 6 | 3 | 0 | | | |



338

 Tavius Robinson was selected by the Ravens in the fourth round (124th overall) of the 2023 NFL Draft...Declared for the draft following three seasons with Mississippi and two seasons at the University of Guelph (Ontario, Canada)

— COLLEGE HONORS —

- Reese's Senior Bowl Watch List (2022)
- OUA (Ontario University Athletics) Second-Team All-Stars (2019)
- OUA All-Rookie team (2018)
- First-ever player drafted to the NFL from the University of Guelph

— COLLEGE HIGHLIGHTS —

- Recorded 89 total tackles (35 solo), 13 TFL, 10.5 sacks, 1 PD, 2 FRs and 5 FFs as a DE in 34 career games for Ole Miss (2020-22)
- Started all 13 games in his final season with the Rebels (2022) totaling a career-high 44 tackles, including 8 TFL
- Produced the sixth-most sacks (7) by any player in the SEC and tied for the most FFs (5) by any player in the nation in 2022
- Before attending Mississippi, Robinson was a two-year letter-winning defensive lineman at the University of Guelph in Ontario, Canada (2018-19), registering 65 tackles and 13.5 sacks for the Gryphons

- PERSONAL -

- Uncle (Junior) was selected in the second round (11th overall) of the 1983 Canadian Football League (CFL) Draft and competed in the CFL for 10 years as a defensive back...Won two Grey Cups in the CFL (the league's Super Bowl equivalent)...Also played collegiately at the University of Guelph
- Father (Patrick) played football at the high school level, and younger brother (Keyon) currently plays wide receiver at the high school level
- Worked in landscaping during the summer months to help offset the cost of his tuition
- Named to the SEC First-Year Academic Honor Roll (2020-21), SEC Fall Academic Honor Roll (2021), Dean's Honor Roll (2020-21) and Athletic Director's Honor Roll (2021-22)
- Earned his bachelor's degree in multi-disciplinary studies from Mississippi in December 2022
- Full name is Tavius Patrick Robinson

— NOTE THE QUOTE —

 "In Tavius Robinson, I think we got a guy who plays very, very hard. He's big, 6-foot-6, 260 pounds. He runs well, very, very physical, long reach. From a comparison standpoint, he is probably more like a guy like Za'Darius Smith. He can kick inside, can play outside. He is physical."

- EVP & GM Eric DeCosta

2022: (MISSISSIPPI – 13/13)

- Registered 44 tackles (including 8 TFL), a team high 7 sacks and 5 FFs, and added 2 FRs
- Started at DE and tallied 5 tackles, 1 sack and 2 FFs in the TaxAct Texas Bowl vs. Texas Tech
- Had a career day totaling 5 tackles (including 2 TFL), 2 sacks,
 1 FF, 1 FR and 1 QBH in the Egg Bowl vs. Mississippi State
- Posted 5 tackles in three consecutive games (vs. Auburn, at Vanderbilt, vs. Kentucky)
- Tallied 5 tackles (including 2.5 TFL), 2 sacks and a crucial strip-sack in the victory vs. Auburn, ending the Rebels' streak of six consecutive losses to the Tigers
- Collected 5 total tackles, 0.5 TFL, a half-sack and sealed the game with a FR on the final drive of the contest vs. Kentucky

2021: (MISSISSIPPI - 11/0)

- Appeared in 11 games and posted 28 tackles (including 4.5 TFL), 2.5 sacks and 3 QBHs
- Tallied 3 tackles and an 8-yard sack on the final defensive stop to claim victory vs. No. 11 Texas A&M
- Notched 5 tackles and 1 sack vs. Liberty, helping the Rebels defense record the third-most team sacks in a single game in program history (9)
- Sacked the QB for a loss of 16 yards and recorded 2 total tackles vs. LSU, helping the Rebels score 31 unanswered points in the second and third quarter
- Posted a career-high 6 total tackles at Alabama

2020: (MISSISSIPPI - 10/5)

- Played in all 10 games (five starts), recording 18 tackles (including 1.5 TFL) and 2 QBHs
- Tallied 1 tackle in the team's Outback Bowl victory vs. Indiana
- Made his fourth start of the season at DE and totaled 5 tackles (including 2 TFL), 2 sacks and 1 QBH in the Egg Bowl victory vs. Mississippi State
- Recorded his first sack as a Rebel taking down QB Collin Hill vs. South Carolina
- Made his debut with Mississippi and played 47 defensive snaps vs. Florida

95 TAVIUS ROBINSON

2019: (UNIVERSITY OF GUELPH)

- Was named second-team All-OUA (Ontario University Athletics) after posting 39 tackles and 8.5 sacks as a defensive lineman in his second season with the Gryphons
- Notched a single-game high 6 tackles (including 2 TFL) as well as 1.5 sacks vs. Carleton Ravens
- Recorded 3 sacks (-17 yards) as well as 4 TFL at Waterloo Warriors

2018: (UNIVERSITY OF GUELPH)

- Named to the OUA All-Rookie team after posting 29 tackles, 4 sacks and 1 FF as a freshman for Guelph
- Tallied a season-high 4 tackles vs. Waterloo
- Recorded 1 TFL and 1 sack in his collegiate debut at McMaster Marauders

— HIGH SCHOOL —

- Attended Guelph (Ontario, Canada) Collegiate Vocational Institute where he participated in football, basketball and track and field
- Helped lead the team to back-to-back District 10 titles during his junior and senior seasons
- Named District 10 MVP and Lineman of the Year as a senior and was a three-time D10 All-Star



— ROBINSON'S COMMUNITY IMPACT —

- Visited The Belair-Edison School, participating in a field day event and distributing bags from Weekend Backpacks and books from the Ravens' Bookmobile (2023)
- Participated in the Baltimore Ravens' annual organization-wide volunteer day to build a state-of-the-art playground and provide significant upgrades at Morrell Park Elementary/Middle School and Recreation Center in Baltimore City (2023)...The construction and renovation project marks a \$200,000 community investment fully funded by the Ravens Foundation, Inc., in partnership with KABOOM!, Heart of America, Baltimore City Public Schools and Baltimore City Recreation and Park

| TAVIUS ROBINSON'S COLLEGE DEFENSIVE STATISTICS | | | | | | | | | | | | | | |
|--|--------------|----|----|----|----|----|---------|------|-----|-----|-------------|----|--------|----|
| | | | • | | | | TACKLES | | | | INTERCEPTIO | NS | FUMBLE | S |
| YEAR | TEAM | GP | GS | TK | S | A | TFL | YDS | SK | YDS | NO | PD | FF | FR |
| 2018 | Guelph (CAN) | | | | | | | | | | | | | |
| 2019 | Guelph (CAN) | | | | | | | | | | | | | |
| 2020 | Mississippi | 10 | 5 | 18 | 9 | 9 | 1.5 | 8 | 1 | 7 | 0 | 0 | 0 | 0 |
| 2021 | Mississippi | 11 | 0 | 28 | 10 | 18 | 4.5 | 35 | 3.5 | 33 | 0 | 0 | 0 | 0 |
| 2022 | Mississippi | 13 | 13 | 44 | 17 | 27 | 8 | 63 | 7 | 57 | 0 | 1 | 5 | 2 |
| NFL TOTALS 34 18 | | 18 | 90 | 36 | 54 | 14 | 106 | 11.5 | 97 | 0 | 1 | 5 | 2 | |



 Kyu Blu Kelly was selected by the Ravens in the fifth round (157th overall) of the 2023 NFL Draft

— COLLEGE HONORS —

- Two-time second-team All-Pac-12 by coaches, Phil Steele (2021-22)
- Honorable mention All-Pac-12 by coaches (2020)
- Pac-12 Defensive Player of the Week (Sept. 11, 2021)
- Gundelach Award (2021), given to Stanford's most outstanding junior football player
- National Team practice player of the week (2023 Senior Bowl)

— COLLEGE HIGHLIGHTS —

- Four-year (2019-22) starter for the Cardinal, making 38 career appearances (35 starts) and recording 148 tackles (112 solo), 3 INTs (1 returned for a TD), 26 PD, 1 FF and 1 FR
- As a junior, led the Pac-12 and ranked 20th nationally with 12 PD, adding 2 INTs
- At No. 14 USC (9/11/21), scored his first TD on a 31-yard INT return while collecting 7 tackles and 4 PD

- PERSONAL -

- Father (Brian) played CB at USC and was drafted in the second round (45th overall) by the Tampa Bay Buccaneers...Played with TB for 10 seasons (1998-2007)... Led the NFL in INTs in 2002 (8 tied with Rod Woodson) and registered a team-high 8 tackles in the Buccaneers' Super Bowl XXXVII victory...Finished his career with the Detroit Lions (2008)
- Played for Stanford head coach David Shaw, who is a former Ravens QB and WR coach (2002-05)
- Grew up in Calabasas, Calif. and Las Vegas, Nev., where he started playing football at age six and was coached by his father... Continues to work with his father, including weight training and film study
- In eighth grade, moved to Las Vegas to attend football powerhouse Bishop Gorman HS (same HS as Ravens T Ronnie Stanley)...Was high school teammates with Browns QB Dorian Thompson-Robinson, WR Cedric Tillman and Texans TE Brevin Jordan
- Has two siblings, a brother (Brilan) and a sister (Kiaran)
- Has no middle name
- Has an interest in real estate development and video game design...Working on the development of a new video game
- Majored in communication at Stanford

— NOTE THE QUOTE —

• "I think he's going to be a great Raven, great fit. He is one of those high-floor prospects. His dad played in the league; he's been around ball. He is a Stanford kid, smart, tough, competitive, can play man and zone and has good ball skills. He's going to come in and do the right things."

- Director of College Scouting David Blackburn

2022: (STANFORD – 10/10)

- Named second-team All-Pac-12 by coaches and Phil Steele
- Recorded 35 tackles (26 solo) and 6 PD...Missed one game due to injury (at Oregon State)
- Earned Stanford Defensive Player of the Week honors (Week 7), posting 3 tackles and 2 PD in the 16-14 win at Notre Dame

2021: (STANFORD – 11/11)

- Earned second-team All-Pac-12 honors by coaches and Phil Steele
- Honorable mention All-Pac-12 by PFF
- Led the Pac-12 and ranked 20th nationally with 12 PD, including 2 INTs
- Was named Pac-12 Defensive Player of the Week for his career performance at No. 14 USC...Registered 7 tackles and 4 PD in addition to scoring his first-career TD on a 31yard interception return, the first pick-6 by a Stanford player since 2017
- Tied his career-high with 8 tackles at Vanderbilt, adding 2 PD
- Registered 2 PD and 1 FF vs. Washington
- Recorded 1 PD and 1 FR vs. California
- Honored with Gundelach Award (2021), given to Stanford's most outstanding junior football player

2020: (STANFORD – 5/5)

- Honorable mention All-Pac-12 by coaches
- In five games, registered 20 tackles and 1 PD...Missed season opener at Oregon due to injury
- Recorded a career-best 8 tackles (7 solo) in the win at California

2019: (STANFORD - 12/9)

- Played in all 12 games as a freshman, making nine starts
- Registered 35 tackles, including 1.5 TFLs and 1 sack, and added 5 PD and 1 INT
- Recorded the first 2 PD and INT of his career vs. No. 15 Washington

17 KYU BLU KELLY

- HIGH SCHOOL -

- Prepped at Bishop Gorman (Las Vegas, NV) HS under head coach Kenny Sanchez; his new teammate T Ronnie Stanley also attended Gorman
- Three-star recruit who chose Stanford over offers from Arizona State, California, UCLA, Oregon and Utah
- Ranked as the nation's 48th best CB by PrepStar, 56th by ESPN and 58th by 247Sports
- Rated Nevada's third-best recruit by *PrepStar*, third by *247Sports*, fourth by *Rivals* and fifth by *ESPN*
- First- team All-League defense (2018)

- First-team All-League CB and defensive MVP (2018)
- First-team All-League CB (2017)
- Second-team All-State defense (2017)
- As a senior, recorded 23 tackles (18 solo), 1 INT, 3 PD, 2 blocked kicks, 174 receiving yards and 1 TD
- As a junior, registered 18 tackles (11 solo), 4 INTs and 4 PD
- Two-time state champion (2017-18)
- Also earned all-state honors in track...At the 2019 state championships, finished first in the long jump (24 feet 2.5 inches), second in the 200 meters (21.58 seconds) and third in the 100 meters (10.66 seconds)



— KELLY'S COMMUNITY IMPACT —

- Visited The Belair-Edison School, participating in a field day event and distributing bags from Weekend Backpacks and books from the Ravens' Bookmobile (2023)
- Participated in the Baltimore Ravens' annual organization-wide volunteer day to build a state-of-the-art playground and provide significant upgrades at Morrell Park Elementary/Middle School and Recreation Center in Baltimore City (2023)...The construction and renovation project marks a \$200,000 community investment fully funded by the Ravens Foundation, Inc., in partnership with KABOOM!, Heart of America, Baltimore City Public Schools and Baltimore City Recreation and Park

| | KYU BLU KELLY'S COLLEGE DEFENSIVE STATISTICS | | | | | | | | | | | | | | | |
|----------------------|--|-----|-----|----|-----|-----|-----|-----|-----|---------------|-----|----|----|----|---------|--|
| TACKLES INTERC | | | | | | | | | | INTERCEPTIONS | | | | | FUMBLES | |
| YEAR | TEAM | GP | GS | TK | S | Α | TFL | SK | NO | YDS | LG | TD | PD | FF | FR | |
| 2019 | Stanford | 12 | 9 | 35 | 29 | 6 | 1.5 | 1.5 | 1 | 0 | 0 | 0 | 6 | 0 | 0 | |
| 2020 | Stanford | 5 | 5 | 20 | 15 | 5 | 0 | 0 | 0 | 0 | 0 | 0 | 1 | 0 | 0 | |
| 2021 | Stanford | 11 | 11 | 58 | 42 | 16 | 0 | 0 | 2 | 31 | 31t | 1 | 13 | 1 | 1 | |
| 2022 | Stanford | 10 | 10 | 35 | 26 | 9 | 0 | 0 | 0 | 0 | 0 | 0 | 6 | 0 | 0 | |
| COLLEGE TOTALS 38 35 | | 148 | 112 | 36 | 1.5 | 1.5 | 3 | 31 | 31T | 1 | 26 | 1 | 1 | | | |



 Malaesala Aumavae-Laulu was selected by the Ravens in the sixth round (199th overall) of the 2023 NFL Draft

— COLLEGE HONORS —

- Two-time Pac-12 All-Conference honorable mention (2022, 2020)
- Pac-12 Offensive Lineman of the Week (Week 9, 2022)

— COLLEGE HIGHLIGHTS —

- Appeared in 35 games (29 starts), making 2,007 total snaps (1,823 at RT & 184 at RG) over four years at Oregon (2019-22)...Completed a two-year (2017-18) JUCO stint at Navarro (Corsicana, TX) College prior to Oregon
- Started all 13 games at RT for the Ducks in 2022, allowing just 14 total pressures in 442 pass-blocking opportunities, according to *PFF*, earning Pac-12 All-Conference honorable mention from league coaches...Was a key contributor on an Oregon offensive line that led the nation with only 5 sacks allowed and ranked 12th in TFL allowed (52)...Oregon was the nation's only team to post a Top 20 mark in both rushing offense (12th, 215.8 ypg) and passing offense (17th, 284.8 ypg), finishing with the No. 6 total offense (500.5 ypg)...Oregon rushed for at least 100 yards in 12 of 13 games with seven games of 200-plus yards and three games of 300-plus yards
- In 2021, played in all 14 games (10 starts), allowing zero sacks and 1 QBH in 359 pass-blocking snaps...Was a key contributor to an Oregon offense that ranked 24th nationally in rushing offense (202.4 ypg) and tied (Coastal Carolina, Kent State & Northern Illinois) for the sixth-most rushing TDs (36)...Oregon rushed for 200 or more yards seven times, headlined by back-to-back 300-plus yard performances against Washington and Washington State
- Started six games at RT and played valuable snaps at RG for the Ducks during the pandemic-shortened 2020 season, earning Pac-12 All-Conference honorable mention from league coaches...Totaled 360 snaps (235 at RT & 125 at RG)
- Saw action in two games, playing 35 snaps at RG as a redshirt JUCO (Navarro College) transfer for Oregon in 2019
- Helped anchor an offense that averaged 464.4 ypg as a JUCO sophomore at Navarro (Corsicana, TX) College in 2018
- Created lanes and protected for a Navarro College offense that averaged 465.2 ypg and 36.3 ppg during his freshman year in 2017

— PERSONAL —

 Was the nation's top-ranked JUCO lineman following his 2018 campaign at Navarro (Corsicana, TX) College

- Grew up in Palmer, AK, a farming town of less than 10,000 people around 40 miles northeast of Anchorage...His family moved to Las Vegas, NV, in order for Malaesala to receive more recognition as a football standout
- Trains with his uncle, Junior Aumavae, who played college football at Western Washington and later Minnesota State before signing with the Dallas Cowboys as an undrafted DE in 2010 and playing on various NFL practice squads
- Name is pronounced: muh-lie-SAUL-uh, ah-moo-VYE, law-OH-loo

— NOTE THE QUOTE —

 "The things that stand out with 'Sala' are he's huge, he's got explosive power and knocks guys down on down-blocks. He runs really well for a big man. When you watch him pull or get out on leads on the frontside plays, he can really cover ground. He plays with a great temperament. So, there's a lot to like about a big man who plays physical — our brand of football."

- Director of Player Personnel Joe Hortiz

2022: (OREGON - 13/13)

- Started all 13 games at RT for the Ducks, allowing just 14 total pressures in 442 pass-blocking opportunities, according to *PFF*, earning Pac-12 All-Conference honorable mention from league coaches
- Started at RT in the Holiday Bowl victory vs. North Carolina, creating lanes for the rushing attack to total 209 yards and 2 TDs on 32 carries (6.5 avg.)
- Named the Pac-12 Offensive Lineman of the Week after earning a season-high 86.1 pass-blocking grade from PFF, allowing zero pressures in 41 opportunities in the win at California...His 86.1 pass-blocking grade led all Pac-12 tackles and ranked 13th nationally among tackles in Week 9...Oregon totaled 586 yards of offense (412 passing & 174 rushing)
- Started at RT in the win at Arizona, helping block for an offense that averaged a season-high 8.3 yards per play (580 yards on 70 plays)
- Blocked for a rushing attack that totaled a season-high 351 rushing yards on 37 carries (9.5 avg.) in the win vs. Stanford...Oregon's 9.5 yards-per-rush average was the team's highest mark since 2013
- Started at RT, helping Oregon produce a season-high 624 total yards of offense (446 passing & 178 rushing) in the victory at Washington State

71 MALAESALA AUMAVAE-LAULU

 Started at RT for an offense that racked up 604 total yards (341 passing & 263 rushing) and set a program record with 40 first downs (16 via pass, 21 via run & 3 via penalty), while notching a season-high 70 points scored in the win vs. Eastern Washington

2021: (OREGON – 14/10)

- Played in all 14 games (10 starts), allowing zero sacks and 1 QBH in 359 pass-blocking snaps
- Blocked on all 69 offensive snaps (22 passing & 47 rushing) as Oregon rushed for 306 yards and 2 TDs in the victory vs. Washington State, notching back-to-back 300-yard games on the ground for the first time since 2017
- Helped pave the way for Oregon's season-high 329 rushing yards and 2 TDs on 56 carries (5.9 avg.) in the win at Washington
- Started at RT in the win vs. Colorado, helping Oregon produce a season-high in points scored (52) and total yards (568 – 312 passing & 256 rushing)
- Started at RT for an Oregon offense that rushed for 5 TDs, earning his highest overall grade of the year (68.6) by PFF in the win at UCLA
- Earned a season-best 80.3 pass-blocking grade in the win vs. Arizona

2020: (OREGON – 6/6)

 Started six games at RT and played valuable snaps at RG for the Ducks during the pandemic-shortened 2020 season, earning Pac-12 All-Conference honorable mention from league coaches

- Received a season-best 83.0 pass-blocking grade by PFF at California
- Started at RT, helping Oregon's offense produce a seasonhigh 43 points and 581 total yards (312 passing & 269 rushing) in the win at Washington State
- Helped Oregon earn PFF Offensive Line of the Week honors, finishing as one of just four FBS units to earn grades above 80.0 in both pass protection and run blocking, while earning a season-high individual grade of 80.4, in the season-opening win vs. Stanford

2019: (OREGON - 2/0)

 Saw action in two games, playing 35 snaps at RG, as a redshirt JUCO (Navarro College) transfer

2018: (NAVARRO COLLEGE)

 Helped anchor an offense that averaged 464.4 ypg as a JUCO sophomore in 2018

2017: (NAVARRO COLLEGE)

 Created lanes and protected for an offense that averaged 465.2 ypg and 36.3 ppg during his freshman year in 2017

— HIGH SCHOOL —

- Prepped at Liberty (Henderson, NV) HS, where he served as a starting RG and RT from 2014-16, helping lead the Patriots to three straight Sunrise Region Titles and Nevada 5A State Championship appearances
- Was a two-time (2015-16) second-team All-State selection, first-team All-Northwest League selection as a junior (2015) and first-team All-Southeast League selection as a senior (2016)



— AUMAVAE-LAULU'S COMMUNITY IMPACT —

- Visited The Belair-Edison School, participating in a field day event and distributing bags from Weekend Backpacks and books from the Ravens' Bookmobile (2023)
- Participated in the Baltimore Ravens' annual organization-wide volunteer day to build a state-of-the-art playground and provide significant upgrades at Morrell Park Elementary/Middle School and Recreation Center in Baltimore City (2023)...The construction and renovation project marks a \$200,000 community investment fully funded by the Ravens Foundation, Inc., in partnership with KABOOM!, Heart of America, Baltimore City Public Schools and Baltimore City Recreation and Park

| | MALAESALA AUMAVAE-LAULU'S COLLEGE STATISTICS | | | | | | | | | | | |
|-------------------|--|----|------------------------------|--|--|--|--|--|--|--|--|--|
| YEAR | TEAM | GP | GS | NOTES | | | | | | | | |
| 2017 | Navarro College | | | JUCO in Corsicana, TX | | | | | | | | |
| 2018 | 2018 Navarro College | | | JUCO in Corsicana, TX | | | | | | | | |
| 2019 | Oregon | 2 | 0 | Redshirted | | | | | | | | |
| 2020 | Oregon | 6 | 6 | Honorable Mention All-Pac-12; COVID-shortened season | | | | | | | | |
| 2021 | 3 | | 10 | | | | | | | | | |
| 2022 Oregon 13 13 | | 13 | Honorable Mention All-Pac-12 | | | | | | | | | |
| COLLEG | COLLEGE TOTALS 35 29 | | | | | | | | | | | |

 Andrew Vorhees was selected by the Ravens in the seventh round (229th overall) of the 2023 NFL Draft...Baltimore traded a 2024 sixth-round pick to Cleveland in exchange for the pick (229) used to select Vorhees...Declared for the draft following six seasons at USC (2017-22)

— COLLEGE HONORS —

- First-team All-American by AP and PFF (2022)
- First-team All-Pac-12 (2022)
- First-team All-Pac-12 by Phil Steele (2022)
- Second-team All-American by CBS x 247 Sports (2022)
- Second-team All-American by Walter Camp (2022)
- Morris Trophy winner (2022), given annually to the top offensive and defensive lineman in the Pac-12
- First-team All-Pac-12 by AP and PFF (2021)
- Third-team All-American by AP (2021)
- Honorable mention All-Pac-12 (2021)
- Third-team All-Pac-12 by *Phil Steele* (2021)
- USC's Offensive Lineman of the Year (2021)

— COLLEGE HIGHLIGHTS —

- Appeared in 55 games (48 starts) at RG, LG and LT during his six-year career (2017-22) at USC...Also recorded 2 career tackles on defense
- Blocked for QB Caleb Williams (2022), the 2022 Heisman Trophy winner, and QB Sam Darnold (2017), the No. 3 overall pick in the 2018 NFL Draft

- PERSONAL -

- Completed 38 bench press reps at the 2023 NFL Combine after suffering a torn ACL in a drill the day before, the most reps among any prospect at the Combine that week
- Enrolled in USC in the spring of 2017 after graduating from high school a semester early
- Received his bachelor's degree in business administration from USC in spring of 2019
- Also completed his master's degree in communications management at USC
- Would complete 'food tours' with other USC offensive linemen and is known among his teammates for his appetite...Has more than 900 Los Angeles restaurants pinned on his Apple Maps for restaurants he knows and loves
- Is deeply interested in U.S. history and has already visited local landmarks, such as Gettysburg, Pa. and the National Mall in Washington, D.C.

- Participated in a USC football cooking competition...Is an avid griller who has shown off his barbecue skills on Instagram
- Comes from a large Dutch family
- Was 'too big' to play football in second grade, so he turned to wrestling...Won youth state championships in wrestling and was a state qualifier his sophomore year of HS
- Andrew and his wife, Samantha, got married in March of 2018

— NOTE THE QUOTE —

"Andrew is a player who we've admired, and the opportunity
to trade back in to get him was too appealing. We are
getting a tough and physical competitor who is polished and
experienced. We have every expectation that he will be
playing winning football for us in 2024, and this is a move
that really solidified our line for the coming years."

- EVP & GM Eric DeCosta

2022: (USC – 11/11)

- Returned as a fifth-year starter on USC's offensive line as a redshirt senior, starting in all 11 games and helping his team win 10 of those contests
- Blocked for Heisman Trophy winner QB Caleb Williams' outstanding season, allowing him to complete 333-of-500 passes (66.7%) for 4,537 yards and 42 TDs...Five different Trojans combined for a total of 30 rushing TDs
- Helped USC's offense produce the most points scored (579) and the top total offense (7,092 yards) in the Pac-12
- According to PFF (Pro Football Focus), Vorhees finished the season as the fifth-highest graded guard in the country with over 700 snaps
- Paved the way for USC's run game to average 5.1 yards per rush (2,396 yards on 473 carries) and score 29 rushing TDs
- Recipient of the 2022 Morris Trophy for most outstanding offensive and defensive lineman in the Pac-12 Conference

2021: (USC - 12/12)

- Started the first eight games at left guard before starting at left tackle for the final four games
- Helped USC's offense rank first in yards per game (443.9), passing yards (3,580), completions-attempts-interceptions (318-500-13) and passing yards per game 298.3 in the Pac-12 conference
- Named AP first-team All-Pac-12, PFF first-team All-Pac 12, AP third-team All-American, Phil Steele third-team All-Pac-12, All-Pac-12 honorable mention and USC's Offensive Lineman of the Year

72 Andrew Vorhees

2020: (USC - 5/5)

- Started five games at LG (and occasionally appeared at T) as a junior
- Helped the No. 21 nationally ranked Trojans win all five regular season games and qualify for the Pac-12 Championship Game
- Posted 1 solo tackle vs. Oregon

2019: (USC - 2/0)

 Saw action in the first two games of the season (vs. Fresno State and vs. Stanford) before suffering an ankle injury that caused him to redshirt the rest of the season

2018: (USC - 12/11)

 Played in 12 games (11 starts) primarily at RG and occasionally at T

2017: (USC - 13/9)

 Appeared in all 13 games as a freshman and started the final nine games at RG

- Helped the team finish 11-3 in the regular season and defeat Stanford in the Pac-12 Championship
- Blocked for QB Sam Darnold, who completed 303-of-480 passes for 4,143 yards and 26 TDs
- Collected 1 tackle at Notre Dame

— HIGH SCHOOL —

- Prepped at Kingsbury (CA) HS where he was named PrepStar All-American, Tacoma News Tribune Western 100, USA Today second-team All-California, Cal-Hi Sports second-team All-State, Cal-Hi Sports first-team All-State Medium Schools, Fresno Bee All-Star and All-Central Sequoia League Lineman of the Year as a senior (2016)
- Tallied 32 tackles, 4 sacks and 1 FR (returned for a TD) in 2016
- As a junior (2015), posted 38 tackles on defense and earned Cal-Hi Sports second-team All-State Medium Schools, Cal-Hi Sports second-team All-State Junior and Fresno Bee All-Star honors
- Posted 7 tackles and 1 FR as a sophomore in 2014



— VORHEES' COMMUNITY IMPACT —

- Visited The Belair-Edison School, participating in a field day event and distributing bags from Weekend Backpacks and books from the Ravens' Bookmobile (2023)
- Participated in the Baltimore Ravens' annual organization-wide volunteer day to build a state-of-the-art playground and provide significant upgrades at Morrell Park Elementary/Middle School and Recreation Center in Baltimore City (2023)

| | ANDREW VORHEES' COLLEGE STATISTICS | | | | | | | | | | | | |
|----------------|------------------------------------|----|----|--|--|--|--|--|--|--|--|--|--|
| YEAR | TEAM | GP | GS | NOTES | | | | | | | | | |
| 2017 | USC | 13 | 9 | | | | | | | | | | |
| 2018 | USC | 12 | 11 | | | | | | | | | | |
| 2019 | USC | 2 | 0 | Medical redshirt | | | | | | | | | |
| 2020 | USC | 5 | 5 | COVID-shortened season | | | | | | | | | |
| 2021 USC 12 12 | | | 12 | Third-team All-American; Honorable Mention All-Pac-12 | | | | | | | | | |
| 2022 | USC | 11 | 11 | Second-team All-American; First-team All-Pac-12; Morris Trophy (top Pac-12 OL) | | | | | | | | | |
| COLLEG | E TOTALS | 55 | 48 | | | | | | | | | | |





BALTIMORE RAVENS 2023-ROOKIE-FREE AGENTS

| | <u> </u> | | | | | |
|-----|--------------------|------|------|-----|-----|----------------------|
| NO. | NAME | POS. | HT | WT | AGE | COLLEGE |
| 37 | Jaquan Amos | S | 6-0 | 196 | 24 | Ball State |
| 93 | Trey Botts | DT | 6-2 | 292 | 24 | Colorado StPueblo |
| 60 | Kaieem Caesar | DT | 6-2 | 318 | 24 | Ohio |
| 18 | Dontay Demus Jr. | WR | 6-3 | 220 | 22 | Maryland |
| 63 | TyKeem Doss | G | 6-5 | 380 | 23 | Southern Mississippi |
| 67 | Jake Guidone | G | 6-3 | 299 | 24 | Connecticut |
| 59 | Malik Hamm | OLB | 6-3 | 250 | 22 | Lafayette |
| 68 | Brandon Kipper | 45 | 6-6 | 350 | 24 | Oregon State |
| 31 | Jeremy Lucien | CB | 6-1 | 197 | 23 | Vanderbilt |
| 62 | Tashawn Manning | G | 6-3 | 340 | 25 | Kentucky |
| 39 | Corey Mayfield Jr. | CB | 5-10 | 194 | 23 | Texas-San Antonio |
| 34 | Keaton Mitchell | RB | 5-8 | 191 | 21 | East Carolina |
| 82 | Sean Ryan | WR | 6-3 | 200 | 24 | Rutgers |
| 56 | Kelle Sanders | OLB | 6-4 | 256 | 24 | Alabama-Birmingham |
| 33 | Jordan Swann | CB | 5-10 | 194 | 24 | James Madison |
| 69 | Jaylon Thomas | OL | 6-3 | 311 | 23 | Southern Methodist |
| 47 | Travis Vokolek | TE | 6-6 | 260 | 25 | Nebraska |
| 36 | Owen Wright | RB | 5-9 | 217 | 24 | Monmouth |
| | | | | | | |

• Signed with the Ravens as an undrafted rookie free agent on 5/8/23

— COLLEGE —

- Posted 246 tackles (including 12.5 TFL), 1 sack, 3 FFs, 2 FRs, 9 INTs and 30 PD over 48 career games at Ball State (2022), lowa State (2021) and Villanova (2017-19)
- Played in 12 games as a graduate student at Ball State in 2022, totaling 95 tackles (including 6.5 TFL), a half-sack, 1 INT, 1 QBH and 5 PD...Helped the Cardinals' defense rank third in passing yards allowed per game (216.1) in the MAC...Posted a career-high 14 tackles (8 solo) vs. Eastern Michigan...Recorded 12 tackles (4 solo) and 1 INT (returned for 31 yards) vs. NIU
- Appeared in three games for lowa State in 2021, totaling 2 tackles before an ankle injury sidelined him for the rest of the season
- Entered the transfer portal after the COVID-19 pandemic cancelled the CAA football season...Was ineligible to compete during the 2020 season
- Saw action in 33 games over three seasons at Villanova, posting 148 tackles (including 6 TFL), 25 PD, 8 INTs, 3 FFs, 2 FRs and 4
 defensive TDs
- In his final season with Villanova (2019), recorded 49 tackles (including 2.5 TFL), a half-sack, 1 FR, 4 INTs and 7 PD...Compiled 7 tackles, 1 INT (returned for 15 yards) and 2 PD vs. Stony Brook...Posted 6 tackles, 1 FR and 1 INT (returned for 27 yards) in the season opener at Colgate
- Started in all 11 games at Villanova in 2018, leading the team with 57 tackles (including 2 TFL), 2 INTs, 2 FFs and 6 PD...Recorded 3 tackles (including 1 TFL), 1 FF and 1 PD at Delaware...Tallied 7 tackles in the season opener at Temple
- Played in all 11 games, tallying 42 tackles (including 1.5 TFL), 2 INTs, 1 FF and 4 PD in his first season with Villanova in 2017...Posted 3 tackles and 1 INT (returned 35 yards for a TD) vs. Lafayette...Recorded 4 tackles and a 99-yard FR for a TD vs. Maine, earning CAA Football Rookie of the Week honors
- Earned his bachelor's degree in liberal arts and sciences from Villanova in 2021

— HIGH SCHOOL/PERSONAL—

- Attended Northeast (Philadelphia, PA) HS, where he was a four-year letter-winning DB, two-time All-State and All-Conference selection and league MVP during his senior season...Tallied 16 INTs over his high school career
- Has six siblings, including his brother, Tyrik, who played football at Shippensburg and Bloomsburg



— AMOS' COMMUNITY IMPACT —

- Visited The Belair-Edison School, participating in a field day event and distributing bags from Weekend Backpacks and books from the Ravens' Bookmobile (2023)
- Participated in the Baltimore Ravens' annual organization-wide volunteer day to build a state-of-the-art playground and provide significant upgrades at Morrell Park Elementary/Middle School and Recreation Center in Baltimore City (2023)...The construction and renovation project marks a \$200,000 community investment fully funded by the Ravens Foundation, Inc., in partnership with KABOOM!, Heart of America, Baltimore City Public Schools and Baltimore City Recreation and Park

Signed with the Ravens as an undrafted rookie free agent on 5/4/23

— COLLEGE —

- Saw action in 43 games during his four-year playing career (2018-19, 2021-22) at Colorado St.-Pueblo, totaling 153 tackles (57 solo), 25.5 TFL, 8.5 sacks and 1 FR for the Division II ThunderWolves...Helped Colorado St.-Pueblo amass a 36-13 overall record and a 2018 Rocky Mountain Athletic Conference (RMAC) championship during his collegiate career
- In 12 games played as a senior (2022), posted a career-best 66 tackles (22 solo), 16 TFL and 5.5 sacks for a defense that permitted 21.9 ppg and 321.7 ypg, earning All-American, first-team All-RMAC and RMAC Defensive Player of the Year honors...His 66 tackles were the team's third most, while his 5.5 sacks were No. 2, and his 16 TFL led the defense...Recorded a career-high 15 tackles (6 solo), 6 TFL and 3 sacks in the win vs. New Mexico Highlands, being named RMAC Defensive Player of the Week for his standout performance...The ThunderWolves finished with an 8-4 record
- Registered 55 tackles (27 solo), 6.5 TFL, 2 sacks and 1 FR in 2021, earning All-RMAC Honorable Mention honors for the second-consecutive season...Played an integral role on a defense that limited opponents to 17.9 ppg and 307.6 ypg...Notched a season-high 11 tackles (9 solo) and a half-TFL at New Mexico Highlands...Posted his first-career FR in the win at Chadron St...Registered 7 tackles (3 solo) and his second-straight game with a sack in the win at South Dakota Mines
- Colorado St.-Pueblo's 2020 season was cancelled due to the COVID-19 pandemic
- Appeared in 11 games in 2019, earning All-RMAC honorable mention honors after posting 24 tackles (6 solo) and 1.5 TFL for an 11-2 team that permitted 15.0 ppg and 296.1 ypg...Registered a season-high 8 tackles (4 solo) vs. Colorado School of Mines...Made his first-career start in the season-opening win at Dixie State
- Appeared in nine games as a redshirt freshman in 2018, totaling 8 tackles (2 solo) and 1 sack for a defense that permitted 13.2 ppg and 241.8 ypg...Registered a sack in his collegiate debut vs. Dixie State...The 11-2 ThunderWolves finished as RMAC champions for the third-consecutive season, seventh time in eight seasons (2011-14 & 2016-18) and eighth time overall (also 1980)
- Majored in psychology with a minor in legal studies at Colorado St.-Pueblo

- HIGH SCHOOL/PERSONAL

- Was drafted in the eighth round (62nd overall) of the 2023 USFL Draft by the Philadelphia Stars prior to signing with the Ravens as an undrafted rookie free agent
- Aspired to attend law school and become an attorney following his collegiate experience
- Lost his defensive coordinator, Donnell Leomiti, in 2020 after a nearly-seven-year battle with Stage 4 pancreatic neuro endocrine carcinoma...Credits the adversity for helping him grow
- Enjoyed playing baseball as a kid
- Favorite athlete is DT Aaron Donald, favorite artist is J.Cole, favorite movie is Shawshank Redemption and favorite book is The 48 Laws of Power (by Robert Greene)
- Prepped at Lutheran (Parker, CO) HS, where he made 92 career tackles, including a career-high 62 tackles and 15.5 TFL as a senior in 2016



— BOTTS' COMMUNITY IMPACT —

- Visited The Belair-Edison School, participating in a field day event and distributing bags from Weekend Backpacks and books from the Ravens' Bookmobile (2023)
- Participated in the Baltimore Ravens' annual organization-wide volunteer day to build a state-of-the-art playground and provide significant upgrades at Morrell Park Elementary/Middle School and Recreation Center in Baltimore City (2023)...The construction and renovation project marks a \$200,000 community investment fully funded by the Ravens Foundation, Inc., in partnership with KABOOM!, Heart of America, Baltimore City Public Schools and Baltimore City Recreation and Park

• Signed with the Ravens as an undrafted rookie free agent on 5/4/23

— COLLEGE —

- Saw action in 51 games during his six-year (2017-22) career at Ohio, serving as a three-time team captain (2020-22) for the Bobcats...Recorded 88 tackles (32 solo), 8.5 sacks, 3 PD, 1 FF, 1 FR and 3 blocked kicks throughout his time at Ohio
- As a third-year team captain, Caesar appeared in all 14 games as a graduate student in 2022, recording 28 tackles (14 solo), 5.5 sacks, 7 TFL, 1 FF, 1 PD and 1 blocked kick...Posted 3 tackles (2 solo) and 1 sack in Ohio's overtime win against Wyoming in the 2022 Arizona Bowl...Recorded 3 tackles (2 solo), 1 sack and 1 FF in the victory vs. Buffalo...Had a season-high 4 tackles (3 solo) against Kent State...Tallied 3 tackles (1 solo) and a half-sack at No. 7 Penn State
- In 2021, served as a team captain and appeared in all 12 games with Ohio as a redshirt senior, posting 25 tackles (7 solo), 1.5 sacks, 2 PD and 3 QBHs
- Served as a team captain as a redshirt junior in 2020, but played in just one game and did not record any stats during Ohio's COVID-shortened season
- Played in all 13 games (nine starts) as a redshirt sophomore in 2019, recording a career-high 31 total tackles (10 solo), 2 TFL, 1 sack, 1 FR and 1 blocked kick...Had a season-high 5 tackles (1 solo) and 2 QBH against Western Michigan...Recorded 4 tackles (season-high 3 solo) and 1 sack vs. Kent State
- Earned MAC honor roll status and appeared in all 12 games as a redshirt freshman in 2018, recording 4 tackles (1 solo) and a half-sack...Posted his first-career solo stop in the victory at Western Michigan...Recorded his first-career tackles, including a half-sack, in the win over Ball State...Made his collegiate debut in the season-opening victory against Howard
- Redshirted his true freshman year in 2017
- Graduated in 2020 with an undergraduate degree in communication studies and pursued graduate school at Ohio with his first master's in science and management and his second master's in crisis communication

- HIGH SCHOOL/PERSONAL

- Prepped at Cache (OK) HS, where he played WR, DE, TE and FB for the Bulldogs...Also played basketball and ran track for Cache HS
- As a senior team captain, Caesar was named first-team All-State and All-District (DE and WR) after recording 236 receiving yards and producing 66 tackles and 8 sacks on defense...Helped guide his team to a winning campaign and an appearance in the playoffs
- Was named a two-star recruit by *Scout.com*
- In June 2020, Caesar started a nonprofit called "Beyond Yourself," with a goal of helping kids develop mentally, physically, spiritually and helping them find ways to better themselves within their environment
- Originally born in St. Croix and raised in St. Kitts in the U.S. Virgin Islands, Caesar did not play football until he moved to Lawton, OK, when he was around 10 years old
- Nickname is "Kai"



— CAESAR'S COMMUNITY IMPACT —

- Visited The Belair-Edison School, participating in a field day event and distributing bags from Weekend Backpacks and books from the Ravens' Bookmobile (2023)
- Participated in the Baltimore Ravens' annual organization-wide volunteer day to build a state-of-the-art playground and provide significant upgrades at Morrell Park Elementary/Middle School and Recreation Center in Baltimore City (2023)...The construction and renovation project marks a \$200,000 community investment fully funded by the Ravens Foundation, Inc., in partnership with KABOOM!, Heart of America, Baltimore City Public Schools and Baltimore City Recreation and Park

• Signed with the Ravens as an undrafted rookie free agent on 5/4/23

— COLLEGE —

- Appeared in 46 games (34 starts) over a five-year standout career (2018-22) at Maryland, totaling 128 receptions for 2,008 yards (15.7 avg.) and 14 TDs, while adding 5 KORs for 95 yards (19.0 avg.)...Led the Terrapins in receiving for consecutive seasons (2019-20) and earned three straight Honorable Mention All-Big Ten honors (2019-21)...Finished his career in College Park with Top 10 career rankings in several receiving categories, including: 100-yard games (seven, No. 2), touchdowns (14, No. 5), receiving yards (2,008, No. 7) and receptions (128, No. 9)
- Appeared in 12 games (11 starts), catching 22 passes for 233 yards (10.6 avg.) and 1 TD as a redshirt senior in 2022...Led the
 Terps with a season-high 5 receptions and 67 receiving yards vs. No. 2 Ohio State...Posted a 17-yard TD grab at Indiana
- Started in the team's first five games, posting three 100-yard outings, before suffering a season-ending knee injury vs. No. 5 lowa in 2021... Earned Honorable Mention All-Big Ten honors for the third-consecutive season...Finished with 28 receptions for 507 yards (18.1 avg.) and 3 TDs, while adding 5 KORs for 95 yards (19.0 avg.)...Led the Big Ten and ranked 11th in the country in receiving yards (507 yards) at the time of his injury...His 446 receiving yards through the first four games of the season also marked the most by a Terp since former Ravens WR Jermaine Lewis (617) in 1993...Tallied 6 receptions for a career-best 133 yards (22.2 avg.), including a 66-yard TD grab, in the season-opening win vs. West Virginia
- Started all five games in the 2020 COVID-shortened season, leading the Terps in every major receiving category, including receptions (24), receiving yards (365) and TDs (4)...Tabbed Honorable Mention All-Big Ten for the second-consecutive season...Caught a TD pass in each of the final four games of the season, then marking the nation's longest such streak...Registered 6 receptions for a season-best 114 yards (19.0 avg.) and 1 TD at No. 12 Indiana
- Was one of five Maryland players to start all 12 games in 2019, posting career highs and leading the Terps in every major receiving category, including receptions (41), yards (625) and TDs (6), as an Honorable Mention All-Big Ten honoree...Posted two 100-yard receiving games, including a season-high 105 yards on a career-best 10 catches at Purdue...Notched a career-long 80-yard reception in the win at Rutgers...Registered 3 catches for 100 yards and 1 TD in the season-opening win vs. Howard
- Appeared in all 12 games (one start) in 2018, notching his first collegiate start in the season finale at No. 15 Penn State...Totaled 13 receptions for 278 yards (21.4 avg.) as a freshman, including a season-high 4 catches and 98 yards at Indiana
- Graduated from Maryland with a degree in family science

- HIGH SCHOOL/PERSONAL

- Connected with his late father through a shared love of sports...Father, Dontay Demus Sr., was an avid 49ers fans, even donning the San Francisco logo on a hat while wearing a Maryland sweatshirt when Demus Jr. committed to play for the Terrapins...Chose to honor his late father by adding "Jr." to the back of his jersey while at Maryland
- Was always bigger and taller than his peers growing up, initially playing TE and LB in little league
- Prepped at Friendship Collegiate Academy (Washington, DC), where he posted 66 catches for 1,167 receiving yards and 12 TD grabs as a senior second-team All-Metro selection...Friendship finished 8-4 and reached the DCSAA Class AA championship game



— DEMUS JR.'S COMMUNITY IMPACT —

- Visited The Belair-Edison School, participating in a field day event and distributing bags from Weekend Backpacks and books from the Ravens' Bookmobile (2023)
- Participated in the Baltimore Ravens' annual organization-wide volunteer day to build a state-of-the-art playground and provide significant upgrades at Morrell Park Elementary/Middle School and Recreation Center in Baltimore City (2023)...The construction and renovation project marks a \$200,000 community investment fully funded by the Ravens Foundation, Inc., in partnership with KABOOM!, Heart of America, Baltimore City Public Schools and Baltimore City Recreation and Park

• Signed with the Ravens as an undrafted rookie free agent on 5/4/23

— COLLEGE —

- Appeared at LT and LG in 31 games (22 starts) over three years (2020-22) with the Golden Eagles after transferring from East Central Community College (MS)...Helped Southern Mississippi reach its first bowl game since 2019 and first postseason win since 2016...In 2022, blocked for RB Frank Gore Jr. who marked an FBS Bowl and school-record 329 rushing yards in the 38-24 LendingTree Bowl victory over Rice
- Invited to participate in the 2023 Tropical Bowl
- As a senior in 2022, started all 13 contests for the Golden Eagles
- As a redshirt junior in 2021, made three starts in nine appearances
- As a junior in 2020, played in nine games (six starts), helping the Golden Eagles' offensive attack average 372.0 total yards per game
- Played in 11 games over two years (2018-19) at East Central Community College (MACCC)
- NJCAA second-team All-America offense honors (2019)
- NJCAA All-Region 23 team (2019)
- MACJC first-team All-Conference South offense honors (2019)
- MACJC Most Valuable Offensive Lineman (2019)

- HIGH SCHOOL/PERSONAL -

- Prepped at Aliceville (AL) HS, where he played in 37 games over two seasons, registering 82 tackles (18 solo), 23 TFL, 2 sacks and 1 INT
- Was an All-County and All-Conference performer for the Yellow Jackets
- Models his game after Aliceville, AL, native and 13-year NFL pro Walter Jones
- Favorite food is wings & rotel dip
- Is a talented pianist



— DOSS' COMMUNITY IMPACT —

- Visited The Belair-Edison School, participating in a field day event and distributing bags from Weekend Backpacks and books from the Ravens' Bookmobile (2023)
- Participated in the Baltimore Ravens' annual organization-wide volunteer day to build a state-of-the-art playground and provide significant upgrades at Morrell Park Elementary/Middle School and Recreation Center in Baltimore City (2023)...The construction and renovation project marks a \$200,000 community investment fully funded by the Ravens Foundation, Inc., in partnership with KABOOM!, Heart of America, Baltimore City Public Schools and Baltimore City Recreation and Park

• Signed with the Ravens as an undrafted rookie free agent on 5/4/23

— COLLEGE —

- FCS third-team All-America by Associated Press (2021)
- Division I All-New England by New England Football Writers (2021)
- First-team All-lvy League by coaches (2021)
- First-team All-lvy League by Phil Steele (2021)
- Honorable mention All-lvy League by coaches (2019)
- Spent the 2022 season as a graduate transfer with Connecticut after spending his first five years with Dartmouth (2017-21)
- Helped lead Dartmouth to Ivy League championships in 2019 and 2021 before transferring to Connecticut for his final season of eligibility in 2022
- Started all 13 games in 2022 at center for the Huskies, blocking for a rushing attack that averaged 191.0 yards per games...Huskies recorded 200-plus yards of rushing in six games, including three straight to close out the regular season...Led an offensive line unit that ranked 30th nationally in sacks allowed, giving up just 17 QB takedowns on the season (1.42 per game)
- As a fifth-year player in 2021, started all 10 games at LG for Dartmouth...The Big Green registered a conference-leading 193.7 rushing yards per game
- In 2020, the lvy League canceled play due to COVID-19... Earned third-team preseason All-lvy honors by *Phil Steele*
- As a junior in 2019, played in nine games and earned honorable mention All-lvy League honors at TE due to his blocking, despite
 not catching a pass
- As a sophomore in 2018, played in 10 games, seeing action at TE...Recorded a 4-yard receiving TD in the victory vs. Penn and a 27-yard TD grab in the victory at Cornell
- As a freshman in 2017, trained with the Dartmouth junior varsity team
- Majored in government at Dartmouth
- Received his master's in Sport Management from Connecticut

— HIGH SCHOOL/PERSONAL—

- Prepped at Xaverian Brothers (Westwood, MA) HS...Played G and DT, helping Xaverian to a 40-2 record from his sophomore season on...Xaverian ranked No. 25 nationally in the *USA Super 25* rankings his junior year
- As a senior, earned Mass Prep Stars first-team All-State and SuiteSports MIAA second-team All-Star honors
- Son of Jay and Sherri Guidone
- Enjoys hiking, camping and fishing and is a licensed scuba diver
- Last name is pronounced: qee-DOE-nay



— GUIDONE'S COMMUNITY IMPACT —

- Visited The Belair-Edison School, participating in a field day event and distributing bags from Weekend Backpacks and books from the Ravens' Bookmobile (2023)
- Participated in the Baltimore Ravens' annual organization-wide volunteer day to build a state-of-the-art playground and provide significant upgrades at Morrell Park Elementary/Middle School and Recreation Center in Baltimore City (2023)...The construction and renovation project marks a \$200,000 community investment fully funded by the Ravens Foundation, Inc., in partnership with KABOOM!, Heart of America, Baltimore City Public Schools and Baltimore City Recreation and Park

• Signed with the Ravens as an undrafted rookie free agent on 5/4/23

— COLLEGE —

- Saw action in 48 games (46 starts) during his five-year playing career (2018-22) at Lafayette College, totaling 233 tackles (140 solo), 50 TFL, 32 sacks, 8 FFs, 1 FR, 12 PD and 4 blocked kicks...Was a two-time team captain (2021-22), two-time Patriot League Defensive Player of the Year (2022 & 2019) and a conference-record five-time recipient of All-Patriot League laurels (four first-team selections and one second-team selection)...Finished as Lafayette's career sacks leader (32), owning the No. 4 spot in Patriot League history upon graduation
- Saw action in 11 games as a captain for the Leopards in 2022, tallying 49 tackles (27 solo), including a team-high 12.5 TFL and 8.5 sacks, while adding 3 FFs, 4 PD and 3 blocked kicks...Named the Patriot League Defensive Player of the Year for the second time in his career and earned his fourth-career first-team All-Patriot League honor...Registered 6 tackles (3 solo), 2 sacks, 1 FF and 1 blocked kick vs. Princeton...Posted 5 tackles (4 solo), including 3.5 TFL and 1 sack, while adding 1 FF and 1 PD in the season-opening shutout win vs. Sacred Heart
- In 11 games played, garnered 2021 first-team All-Patriot League honors after recording a career-high 64 tackles (37 solo) and team-high 5.5 sacks, while adding 7.5 TFL, 2 FFs and 3 PD as a team captain...Registered a team-high 8 tackles (6 solo) and 2.5 sacks in the win at Georgetown...Posted a season-high 9 tackles (5 solo) vs. Fordham
- Played in three games during the 2020 COVID-shortened campaign, tallying 19 tackles (14 solo), 3.5 TFL, 1.5 sacks, 1 FF and 2 PD for the 2-1 Leopards...Earned first-team All-Patriot League honors after recording at least 5 tackles and 1 TFL in each game
- Appeared in 12 games in 2019, notching 43 tackles (25 solo) and a team-high 11.5 TFL and 8 sacks, while adding 3 PD and 1 blocked kick...Tabbed Patriot League Defensive Player of the Year, earned first-team All-Patriot League honors and was selected by his coaching staff as the winner of the Hugh L. "Stoney" Jones Team MVP Award...Recorded 4 tackles (2 solo), including a season-high 2.5 TFL, 1.5 sacks and 2 PD in the win vs. Fordham...Posted a season-high 9 tackles (6 solo) in the season opener at William & Mary
- Selected as the Patriot League Rookie of the Year, while also being named a second-team All-Patriot League performer after posting 58 tackles (37 solo) and a career-high 15 TFL and 8.5 sacks (tied), while adding 2 FFs and 1 FR in 11 games played for the Leopards in 2018...Was named Patriot League Rookie of the Week for his 3-sack performance in the win at Fordham (Week 9)...Registered a team-high 9 tackles (6 solo), 1.5 sacks and 1 FF at Georgetown
- Majored in psychology at Lafayette College

- HIGH SCHOOL/PERSONAL

- Was drafted in the second round (ninth overall) of the 2023 USFL Draft by the Pittsburgh Maulers prior to signing with the Ravens as an undrafted rookie free agent
- Serves as a "Brothers of Lafayette Football" mentor, which helps provide Lafayette student-athletes with quickly delivered free advice from established alumni in high-level professional positions
- Prepped at City College (Baltimore, MD) HS, where he was an Honor Roll student and played three seasons and was a two-year captain on the football team... Was also a two-year captain as an attacker on the lacrosse team and competed in one season of track & field, specializing in the shot put



— HAM'S COMMUNITY IMPACT —

- Visited The Belair-Edison School, participating in a field day event and distributing bags from Weekend Backpacks and books from the Ravens' Bookmobile (2023)
- Participated in the Baltimore Ravens' annual organization-wide volunteer day to build a state-of-the-art playground and provide significant upgrades at Morrell Park Elementary/Middle School and Recreation Center in Baltimore City (2023)...The construction and renovation project marks a \$200,000 community investment fully funded by the Ravens Foundation, Inc., in partnership with KABOOM!, Heart of America, Baltimore City Public Schools and Baltimore City Recreation and Park

• Signed with the Ravens as an undrafted rookie free agent on 5/4/23

— COLLEGE —

- Appeared in 59 games (45 starts) on offensive lines for Oregon State (2018-22) and Hawaii (2017), earning three career Honorable Mention All-Pac-12 honors (2019 & 2021-22)...Blocked, protected and created lanes for a 2021 (LA Bowl) and 2022 (Las Vegas Bowl) Beavers' team that made it to Bowl games
- Started in all 13 games for the Beavers in 2022, helping Oregon State to a 10-3 overall record, a victory in the Las Vegas Bowl vs. Florida and to the No. 17 spot in college football's final *AP* poll...The offense averaged 32.2 ppg and 396.0 ypg...Earned Honorable Mention All-Pac-12 honors
- Started in all 13 games on an Oregon State offensive line that was named a 2021 finalist for the prestigious Joe Moore Award, honoring college football's most outstanding offensive line unit, while earning individual Honorable Mention All-Pac-12 recognition...Oregon State averaged 31.2 ppg and posted the nation's No. 16 rushing offense (214.3 ypg), finishing undefeated (6-0) at home and earning an appearance in the LA Bowl...RB B.J. Paylor led the Pac-12 in rushing yards (1,337), while Oregon State's offensive line permitted the conference's fewest sacks (14)
- Started all seven games at RT for Oregon State in the 2020 COVID-shortened season...Helped create lanes for the Pac-12's No. 4 ground game (194.0 ypg), which featured the conference's No. 2 rusher (RB Jermar Jefferson 858 yards)...Jefferson's five 100-yard rushing outings led the Pac-12
- Started in all 12 contests as an Honorable Mention All-Pac-12 performer for Oregon State in 2019...The Beavers tallied seven 100-yard rushing outings and the Pac-12's No. 4 rushing attack (156.7 ypg)...Was part of an offensive line that helped Oregon State produce two RBs that averaged over 70 rushing ypg (Jermar Jefferson 76.1 ypg & Artavis Pierce 72.8 ypg), finishing as the conference's only tandem to accomplish that feat
- Played in three games with Oregon State before redshirting his 2018 sophomore season
- Was a reserve lineman and special teams contributor in 11 games as a true freshman with Hawaii in 2017
- Graduated from Oregon State with a degree in psychology

— HIGH SCHOOL/PERSONAL—

- Prepped at Columbia (Nampa, ID) HS, where he was a four-year, two-way starter on the offensive and defensive lines and a two-time All-State and three-time All-League selection
- Was also an elite high school wrestler, finishing as a two-time state champion and the 2017 district champion, earning 2017 All-America honors from USA Wrestling Magazine
- Served as the Associated Student Body (ASB) President while at Columbia HS...Also participated in the National Speech and Debate Association and the National Forensics League
- Nickname is "Mamba"



— KIPPER'S COMMUNITY IMPACT —

- Visited The Belair-Edison School, participating in a field day event and distributing bags from Weekend Backpacks and books from the Ravens' Bookmobile (2023)
- Participated in the Baltimore Ravens' annual organization-wide volunteer day to build a state-of-the-art playground and provide significant upgrades at Morrell Park Elementary/Middle School and Recreation Center in Baltimore City (2023)...The construction and renovation project marks a \$200,000 community investment fully funded by the Ravens Foundation, Inc., in partnership with KABOOM!, Heart of America, Baltimore City Public Schools and Baltimore City Recreation and Park

• Signed with the Ravens as an undrafted rookie free agent on 5/4/23

— COLLEGE —

- Posted 105 tackles (71 solo), 3 TFL, 1 FF, 14 PD and 2 INTs over 41 career games (21 starts) at Vanderbilt (2022) and Connecticut (2018-21)... Played in all 12 games as a fifth-year senior at Vanderbilt after playing in 29 games over four seasons at Connecticut
- Produced 48 tackles (33 solo) and 5 PD in his only season at Vanderbilt (2022), with both ranking as the most among team CBs that season...Tasked with defending talented SEC WRs including, Jalin Hyatt (Tennessee), Malik Heath (Ole Miss) and Antwane Wells Jr. (South Carolina)...Collected a team-high 8 tackles vs. Ole Miss
- Started all nine games he appeared in as a senior at Connecticut (2021), tallying 29 tackles (23 solo), 1 TFL, 6 PD and 2 INTs...Set career highs in PD (6) and INTs (2)...Recorded his first collegiate INT and 2 tackles (1 solo) at Fresno State...Posted a team-high 9 tackles (7 solo) and 1 INT vs. Wyoming
- Did not play football in 2020 after UConn became the first FBS team to cancel its football season due to the COVID-19 pandemic
- Appeared in 11 games (one start) for the Huskies in 2019, collecting 16 tackles (9 solo), 1 FF and 1 PD...Posted his best game with 5 tackles and 1 FF at Massachusetts...Selected to the American Athletic Conference All-Academic Team
- As a freshman in 2018, appeared in nine games (five starts), totaling 12 tackles (6 solo) and 2 PD...Recorded 1 tackle and 1 PD (the first of his career) in the team's first victory of the season vs. Rhode Island...Made 2 tackles in his collegiate debut at Boise State
- Received his degree in mechanical engineering at Connecticut

- HIGH SCHOOL/PERSONAL

- Attended Choate Rosemary Hall (Wallingford, CT) HS and was named Player of the Year Honorable Mention after posting 45 tackles, 10 PD and 2 INTs in his senior season (2017)
- Cited his biggest football influences as Jalen Ramsey and Deion Sanders
- Attended spring and summer camps at Stanford, Northwestern, Virginia, Duke and Tennessee
- Participated in a three-month immersion program in La Coruna, Spain during the spring of his sophomore year
- Has a passion for building robotics



— LUCIEN'S COMMUNITY IMPACT —

- Visited The Belair-Edison School, participating in a field day event and distributing bags from Weekend Backpacks and books from the Ravens' Bookmobile (2023)
- Participated in the Baltimore Ravens' annual organization-wide volunteer day to build a state-of-the-art playground and provide significant upgrades at Morrell Park Elementary/Middle School and Recreation Center in Baltimore City (2023)...The construction and renovation project marks a \$200,000 community investment fully funded by the Ravens Foundation, Inc., in partnership with KABOOM!, Heart of America, Baltimore City Public Schools and Baltimore City Recreation and Park

• Signed with the Ravens as an undrafted rookie free agent on 5/4/23

— COLLEGE —

- Played in 41 career games (26 starts) in five seasons at Auburn (2017-21) and one at Kentucky (2022)
- Started in all 12 games he appeared in as a super senior for Kentucky at RG (2022)...Blocked for QB Will Levis (the 33rd overall pick of the 2023 NFL Draft), allowing him to complete 185-of-283 passes for 2,406 passing yards (8.5 avg.) and 19 TDs
- Appeared in 11 games (three starts) in 2021 at Auburn...Selected to play in the NFLPA Collegiate Bowl...Ranked by *Pro Football Focus* as the team's best run blocker in 2021...Named to the preseason Reese's Senior Bowl watch list
- Started in all 11 games at LG as a junior (2020) and was named to the SEC Fall Academic Honor Roll before earning his degree in December
- Saw action in five games in 2019 at LG with Auburn...Helped block for the fourth-most productive rushing attack in the SEC (199.1 ypg)...Paved the way for Auburn's offense to produce 16 rushing first downs, 293 rushing yards and 4 rushing TDs in the dominant 52-0 victory vs. Samford
- Saw action in two games at LG in his freshman season at Auburn (2018)...Made his collegiate debut vs. Alabama State
- Redshirted in 2017 during his first year at Auburn...Played DT in high school but moved to G at Auburn
- Graduated from Auburn in December of 2020 with an interdisciplinary studies degree emphasizing business, leadership and sports coaching...Worked towards a second degree in sport, fitness and recreation management

- HIGH SCHOOL/PERSONAL

- Attended Wekiva (Apopka, FL) HS and was ranked by 247 Sports and ESPN as a Top 75 DT coming out of high school...Was a
 three-star athlete who also threw shot put and discus
- Named All-Conference Defender and Florida Class 8A first-team All-State (2015)
- · Was born in Charleston, WV
- Hails from an athletic family mother played basketball and father played football at Marshall
- Was diagnosed with acute promyelocytic leukemia as a senior in high school and was declared cancer-free on July 10, 2016 after eight months of chemotherapy
- Dream job (other than playing in the NFL) is to own an urban big man clothing shop
- Name is pronounced: TAY-shawn



— MANNING'S COMMUNITY IMPACT –

- Visited The Belair-Edison School, participating in a field day event and distributing bags from Weekend Backpacks and books from the Ravens' Bookmobile (2023)
- Participated in the Baltimore Ravens' annual organization-wide volunteer day to build a state-of-the-art playground and provide significant upgrades at Morrell Park Elementary/Middle School and Recreation Center in Baltimore City (2023)...The construction and renovation project marks a \$200,000 community investment fully funded by the Ravens Foundation, Inc., in partnership with KABOOM!, Heart of America, Baltimore City Public Schools and Baltimore City Recreation and Park

• Signed with the Ravens as an undrafted rookie free agent on 5/4/23

— COLLEGE —

- First-team All-Conference USA selection (2022)
- Honorable mention All-Conference USA Selection (2020-21)
- Texas Football second-team All-Texas College by *Dave Campbell* (2022)
- Invited to the NFLPA Collegiate Bowl
- In his final year of eligibility in 2022, played in 14 games (13 starts), registering 63 tackles (50 solo team high), 3 sacks, 6 TFL,3 INTs and 16 PD...Tallied 4 tackles, 1 INT and 3 PD vs. North Texas...Recorded 4 tackles, 1 sack, 1 INT (returned 15 yards) and 2 PD at UAB...Recorded a season-high 8 tackles vs. UTEP
- As a senior in 2021, made 13 starts in 14 appearances...Posted 37 tackles (34 solo), 3 TFL, 1 sack, 2 INTs, 3 PD and 1 FF...Returned an INT 49 yards for a TD along with 2 PD and 2 tackles vs. Rice
- As a junior in 2020, started all 12 games, registering 37 tackles (30 solo), 3 TFL, 2 INTs, a team-high 6 PD and 1 FF...Tallied a season-high 6 tackles, 1 PD and a red zone FR at No. 15 BYU
- As a sophomore in 2019, played in 11 games (eight starts)...Posted 19 tackles (13 solo), 1 TFL and 4 PD
- As a freshman in 2018, played in 10 games and made two starts, finishing with 10 tackles and 1 PD
- Majored in multi-disciplinary studies

— HIGH SCHOOL/PERSONAL —

- Transferred to North Forney (TX) HS for his senior year...Registered 23 tackles, 1 sack, 3 PD and 1 FF on defense, while recording 35 receptions for 701 yards and 9 TDs...Helped lead the Falcons to a 10-3 record and the third round of the Class 5A playoffs
- Prior to transferring to North Forney, attended Dallas Parish Episcopal (Dallas, TX), where he was a part of a 2014 team that won a state title
- Was also a regional triple jumper while in high school
- Father (Corey) played DL at Oklahoma and was drafted in the 10th round (269th overall) by the San Francisco 49ers...Also spent time with the Tampa Bay Buccaneers (1992) and Jacksonville Jaguars (1995) before playing in the Arena Football League for multiple teams...Coached in the AFL and Champions Indoor Football League, most recently serving as the defensive coordinator of the Texas Revolution (2015-19)



— MAYFIELD JR.'S COMMUNITY IMPACT —

- Visited The Belair-Edison School, participating in a field day event and distributing bags from Weekend Backpacks and books from the Ravens' Bookmobile (2023)
- Participated in the Baltimore Ravens' annual organization-wide volunteer day to build a state-of-the-art playground and provide significant upgrades at Morrell Park Elementary/Middle School and Recreation Center in Baltimore City (2023)...The construction and renovation project marks a \$200,000 community investment fully funded by the Ravens Foundation, Inc., in partnership with KABOOM!, Heart of America, Baltimore City Public Schools and Baltimore City Recreation and Park

Signed with the Ravens as an undrafted rookie free agent on 5/4/23

— COLLEGE —

- Two-time first-team All-American Athletic Conference (2021-22)
- Honorable mention All-American by PFF (2022)
- First-team All-AAC by PFF and Phil Steele (2022)
- Declared for the NFL following his junior year at East Carolina
- ECU's career leader in rushing yards per game (91.7) and rushing yards per carry (6.54)
- Set ECU's program record for consecutive 100-yard rushing games (seven 2022), in total tallying a single-season program record nine games going over the century mark in rushing yards
- Ranks third all time in program history in rushing yards (3,027) and 100-yard rushing contests (15)
- Did not have a fumble in 462 career carries at ECU
- As a junior in 2022, started all 12 games, rushing for 1,452 yards and 14 rushing TDs, adding 1 receiving TD...Tied (vs. Tulane) for
 a career-high 222 rushing yards at Temple...Also had 100-yard rushing games vs. Old Dominion (160), vs. Campbell (185), vs.
 Memphis (149), vs. UCF (105), at BYU (176), at Cincinnati (112), vs. Houston (128) and vs. Coastal Carolina (127) in the
 TicketSmarter Birmingham Bowl
- As a sophomore in 2021, started all 12 games and led the league in total rushing yards (1,132) and all-purpose yards per game (115.83)...Tallied four 100-yard rushing games, including tying for (at Temple) a career-high 222 yards vs. Tulane...Also registered 22 receptions for 253 yards and 1 TD...Ranked ninth in the nation in rushing yards per attempt (6.5)...Scored a TD on an 88-yard rush at Marshall, the longest rush of his career and fourth-longest rush in program history
- As a freshman in 2020, appeared in nine games (two starts), rushing for over 100 yards twice (124 at Cincinnati and at Temple)

— HIGH SCHOOL/PERSONAL —

- Prepped at Eagles Landing Christian (McDonough, GA) Academy, helping guide the Chargers to four straight Georgia Class A
 Private Championships...Rushed for a combined 4.4 yards (155.3 per game) and 88 TDs as a starter his junior and senior
 seasons...Registered 192 rushing yards and 4 TDs in the 2019 state title game vs. Wesleyan Christian
- Named Class A Region 5 Player-of-the-Year by *The Atlanta Journal-Constitution*
- Father (Anthony) played collegiately at Tuskegee and earned a roster spot with the Baltimore Ravens as an undrafted free agent in 2000...Was a reserve during the Ravens' Super Bowl XXXV championship season...Returned a blocked FG 90 yards for a TD in the 24-10 win at Tennessee in the Divisional Playoff (1/7/2001)



— MITCHELL'S COMMUNITY IMPACT —

- Visited The Belair-Edison School, participating in a field day event and distributing bags from Weekend Backpacks and books from the Ravens' Bookmobile (2023)
- Participated in the Baltimore Ravens' annual organization-wide volunteer day to build a state-of-the-art playground and provide significant upgrades at Morrell Park Elementary/Middle School and Recreation Center in Baltimore City (2023)...The construction and renovation project marks a \$200,000 community investment fully funded by the Ravens Foundation, Inc., in partnership with KABOOM!, Heart of America, Baltimore City Public Schools and Baltimore City Recreation and Park

• Signed with the Ravens as an undrafted rookie free agent on 5/4/23

— COLLEGE —

- Appeared in 53 games (32 starts) during a five-year collegiate career (2018-22) that began at Temple (2018), included three seasons at West Virginia (2019-21) and was capped with a season at Rutgers (2022)...Totaled 107 receptions for 1,484 yards (13.9 avg.) and 7 TDs
- Appeared in 12 games (10 starts) in his final year of eligibility (2022) with Rutgers, recording career highs in all major receiving categories, including receptions (26) yards (440) and TDs (3)...His 16.9 yards-per-reception average led the Big Ten, while his 440 receiving yards and 3 TDs led the Rutgers offense...Tallied a career-long 76-yard grab vs. Penn State...Posted 4 receptions for 54 yards and 1 TD vs. Michigan, logging the Scarlet Knights' only offensive TD in the contest
- Played in all 13 games (10 starts) with West Virginia in 2021, totaling 25 receptions for 399 yards and 3 TDs...Led the team with 5 catches for a season-high 87 yards in the win at Kansas...Posted 4 receptions for 81 yards in the win at TCU...Registered 3 receptions for 77 yards and 1 TD in a shutout victory that gave the Mountaineers their first victory of the season vs. LIU
- Saw action in nine games (six starts) in 2020, totaling 25 catches for 264 yards for a Mountaineers offense that averaged 412.6 total yards per game, including 277.5 through the air...Registered a season-high 5 receptions and 79 yards at lowa State
- Played in eight games (six starts), posting 19 receptions for 219 yards with West Virginia in 2019...The 5-7 Mountaineers averaged 322.1 ypg, including 248.7 through the air...Notched season highs in receptions (5) and receiving yards (70), including a 39-yard catch vs. Texas
- Began his collegiate career with Temple in 2018, seeing action in 11 games for the Owls...Totaled 12 catches for 162 yards and 1 TD on an offense that averaged 411.5 ypg, including 256.3 through the air...Was one of just five Temple true freshmen to see game action (OL Adam Klein, TE David Martin-Robinson, S DaeSean Winston and OL Isaac Moore)...Registered 3 receptions for 44 yards vs. Duke in the Independence Bowl...Posted a season-high 4 receptions, 57 receiving yards and 1 TD grab in the win vs. East Carolina
- Earned his degree in multidisciplinary studies at West Virginia and pursued his graduate degree in Rutgers' adult and continuing education program

— HIGH SCHOOL/PERSONAL—

- Prepped at Erasmus Hall (Brooklyn, NY) HS, where he was a four-year football letterwinner, helping guide the team to a 44-8 overall record
- Was a three-time All-City, Brooklyn 44 and All-Conference performer (2015-17), while also being named 2017 Conference Wide Receiver of the Year after leading a receiving corps that helped Erasmus Hall secure a 12-1 mark
- If not a football player, would be an actor/comedian
- Credits his father for instilling his mental toughness and an ability to overcome adversity
- His favorite food is his mother's lasagna



— RYAN'S COMMUNITY IMPACT —

- Visited The Belair-Edison School, participating in a field day event and distributing bags from Weekend Backpacks and books from the Ravens' Bookmobile (2023)
- Participated in the Baltimore Ravens' annual organization-wide volunteer day to build a state-of-the-art playground and provide significant upgrades at Morrell Park Elementary/Middle School and Recreation Center in Baltimore City (2023)...The construction and renovation project marks a \$200,000 community investment fully funded by the Ravens Foundation, Inc., in partnership with KABOOM!, Heart of America, Baltimore City Public Schools and Baltimore City Recreation and Park

• Signed with the Ravens as an undrafted rookie free agent on 5/4/23

— COLLEGE —

- Saw action in 44 games (19 starts) with Alabama Birmingham (2020-22), Independence Community College (2018) and Snow College (2017)...Finished with 85 career tackles (35 solo) and 5.5 sacks
- Started the first 10 games of the season and posted 36 tackles, 3 sacks, 2 FRs, 1 PD and 2 QBHs for Alabama-Birmingham before a season ending injury in 2022...Helped UAB lead Conference USA in almost every defensive category including points allowed (391)...Posted a career-high 7 tackles (5 solo), 1 TFL, 1 sack and 1 FR at Rice
- Played in all 13 games (nine starts) in 2021, recording 30 tackles, 2 sacks, 1 PD and 2 QBHs...Recorded a season-high 5 tackles vs. Rice and 2 TFL vs. Louisiana Tech
- As a redshirt junior in 2020, played in seven games and recorded 8 tackles (including 2.5 TFL), a half-sack and 2 QBHs in his first season for the Blazers
- Sat out the 2019 football season due to NCAA transfer rules
- Appeared in eight games in 2018 for Independence Community College, totaling 26 tackles (including 3 TFL)
- Played in six games as a true freshman at Snow College (Utah) in 2017 and had 5 tackles (2 solo) and a 57-yard FR
- Named a three-star DE by 247Sports Composite and signed with Washington State out of high school, but began his collegiate career at Snow College

- HIGH SCHOOL/PERSONAL

- Attended River Ridge (Olympia, WA) HS where he played football (QB and TE) and basketball
- Appeared on Netflix's "Last Chance U" season 4, featuring Independence Community College's football head coach Jason Brown
- Originally from Biloxi, MS, Sanders' family lost their house and was displaced after Hurricane Katrina in 2005



— SANDERS' COMMUNITY IMPACT —

- Visited The Belair-Edison School, participating in a field day event and distributing bags from Weekend Backpacks and books from the Ravens' Bookmobile (2023)
- Participated in the Baltimore Ravens' annual organization-wide volunteer day to build a state-of-the-art playground and provide significant upgrades at Morrell Park Elementary/Middle School and Recreation Center in Baltimore City (2023)...The construction and renovation project marks a \$200,000 community investment fully funded by the Ravens Foundation, Inc., in partnership with KABOOM!, Heart of America, Baltimore City Public Schools and Baltimore City Recreation and Park

• Signed with the Ravens as an undrafted rookie free agent on 5/31/23

— COLLEGE —

- In his six-year collegiate career with James Madison (2021-22), Maine (2018-20), and UConn (2017), played in a combined 52 games and recorded 73 tackles (52 solo), 2 sacks, 5.5 TFL, 2 FFs, 5 INTs, 18 PD and 1 blocked FGA, while adding occasional PR and KOR duties...In 25 games with JMU, tallied 42 tackles (27 solo), 2 sacks, 4.5 TFL, 1 FF, 3 INTs, 8 PD and an 18-yard KOR...Appearing in 17 games over three years with Maine, registered 16 tackles (12 solo), 1 INT, 7 PD and 1 blocked FGA...Also added 9 KORs for 203 yards (22.6 avg.) and 6 PRs for 77 yards (12.8 avg.) with the Black Bears...Played in 10 games in his one season at UConn, accumulating 15 tackles (13 solo), 1 TFL, 1 INT, 1 FF and 3 PD, while adding 8 KORs for 207 yards (25.9 avg.) and 3 PRs for 26 yards
- Started all 11 games at CB in 2021 for JMU, earning honorable mention All-Sun Belt Conference honors...Posted 24 tackles (1 solo), 3.5 TFL, 2 sacks, 2 INTs, 1 FF and 4 PD...Recorded 4 tackles (1 solo) and 1 sack against No. 23 Coastal Carolina...Contributed to a TFL for the third-consecutive game, finishing with 1 sack at Louisville...Notched a FF for the first time since 2017, while tallying 3 solo tackles, including 1 TFL, vs. Marshall...Tied a career high with 7 tackles (4 solo), while adding a half-TFL and 1 INT vs. Georgia Southern...Posted his first INT of the season vs. Norfolk State
- Played in all 14 games (one start) at CB for the Dukes in 2021, totaling 18 tackles (12 solo), 1 TFL, 1 INT and 4 PD, while adding an 18-yard KOR...Posted his first INT with JMU, while adding 1 PD, in the FCS quarterfinals against Montana...Recorded a seasonhigh 4 tackles (3 solo) vs. Towson...Recorded his only TFL of the season against Maine
- Appeared in all four games for Maine during the 2020-21 COVID-shortened season...Tallied 9 tackles (6 solo), 1 INT and 4 PD, posting 1 PD in each contest...Also added 3 PRs for 48 yards and 1 27-yard KOR...Recorded a season-high 4 tackles (3 solo) and a 55-yard INT return against No. 25 Delaware
- Saw action in nine games for the Black Bears in 2019, totaling 6 solo tackles and 2 PD, while adding 2 KORs for 71 yards and 3 PRs for 29 yards...Recorded a season-high 2 solo tackles and 1 PD against New Hampshire...Posted 2 KORs for 71 yards, including a season-long 49-yarder, vs. Richmond
- Appeared in four games during his first season with Maine (2018), before suffering a season-ending injury against Yale...Registered 1 tackle, 1 PD and 1 blocked FGA, while adding 6 KORs for 105 yards...Tallied 3 KORs for a season-high 53 yards, including a season-long 36-yarder at Yale...Blocked a potential game-winning FG in the final seconds vs. Western Kentucky, helping secure the victory for Maine...Recorded 1 assisted tackle and 1 PD against New Hampshire
- Saw time in 10 games (three starts) as a true freshman with UConn in 2017...Recorded 15 tackles (13 solo), 1 TFL, 1 FF, 1 INT and 3 PD, while adding 8 KORs for 207 yards (25.9 avg.) and 3 PRs for 26 yards...Registered 4 tackles (3 solo) vs. No. 23 South Florida...Notched 2 tackles (1 solo) and his first-career INT against Tulsa...Started his first collegiate game vs. Temple, registering a career-high 7 solo tackles and his first-career TFL, FF and PD...Tallied 4 KORs for a career-high 126 yards, including a career-long 60 yarder, against Virginia...Made his collegiate debut vs. Holy Cross
- Graduated from Maine with a bachelor's degree in communications and earned a master's degree in public administration at James Madison

- HIGH SCHOOL/PERSONAL

- Spent his senior year (2016) at Saint Frances Academy (Baltimore, MD) after three seasons at Eastern Christian Academy (Elkton, MD)...Played on both sides of the ball, starring at WR and CB
- Posted the state's second-most INTs (10) as a senior in 2016, helping lead the 10-2 Panthers to a MIAA state championship...Earned *Baltimore Sun* All-Metro honors
- Member of the National Honor Society
- Ranked a two-star recruit by *Rivals* and *247 Sports*...Chose UConn over Delaware, Illinois, Kent State and Temple



— SWANN'S COMMUNITY IMPACT —

 Visited The Belair-Edison School, participating in a field day event and distributing bags from Weekend Backpacks and books from the Ravens' Bookmobile (2023)

• Signed with the Rayens as an undrafted rookie free agent on 5/18/23

— COLLEGE —

- Played in 52 games (48 starts) over five seasons (2018-22) at Southern Methodist University (SMU)
- Appeared in 12 games (11 starts) across all five OL positions in 2022...Helped the Mustangs to national rankings of seventh in passing offense (316.7 ypg) and red zone offense (91.9%), 10th in third-down conversions (47.8%), 11th in first-down offense (331) and 15th in total offense (472.8 ypg)...Didn't allow a single QBH or sack...Named All-AAC honorable mention, Senior Bowl Watch List, *PFF* first-team All-AAC, *Phil Steele* fourth-team All-AAC
- Played in all 12 games (nine starts) as a senior in 2022...Helped the Mustangs to national rankings of ninth in scoring offense (38.4 ppg), 13th in total offense (465.9 ypg), 14th in passing offense (304.5 ypg) and 17th in sacks allowed (1.33 sacks per game)...Awarded AAC All-Academic team and invited to the East-West Bowl as well as the NFLPA Collegiate Bowl Big Board...Also named to the Outland Trophy, Reese's Senior Bowl and College Gridiron Showcase watch lists
- As a junior in 2020, started all nine games he appeared in at LT...Helped SMU to national rankings of ninth (first AAC) in red zone offense (92.0%), 13th in passing offense (318.0 ypg) and 15th in scoring offense (38.6 ppg)...Named second-team All-AAC, Dave Campbell's second-team All-Texas College and Outland Trophy watch list
- Started all 13 games at LT as a sophomore in 2019, blocking for an offense that ranked seventh nationally in scoring offense (41.8 ppg), ninth in total offense (489.8 ypg) and 13th in passing offense (309.0 ypg)...Rushed for a 2-point conversion at Memphis, the first score of his career...Also posted 1 tackle at TCU...Named second-team All-AAC
- Played in seven games (six starts) at RT as a freshman for SMU (2018)...Made his collegiate debut vs. HBU
- Majored in sports management

- HIGH SCHOOL/PERSONAL

- Attended Coronado (Lubbock, TX) HS where he played football and basketball...Helped the team earn a 13-1 record and a trip to the 5A Division I quarterfinals in his senior season
- Also received offers from Texas Tech. Stephen F. Austin and Tulsa
- Rated a 3-star recruit out of high school by ESPN and a 2-star recruit by 247 Sports



— THOMAS' COMMUNITY IMPACT —

 Visited The Belair-Edison School, participating in a field day event and distributing bags from Weekend Backpacks and books from the Ravens' Bookmobile (2023)

• Signed with the Ravens as an undrafted rookie free agent on 5/4/23

— COLLEGE —

- Appeared in 45 games (25 starts) at TE for Nebraska (2020-22) and Rutgers (2017-18), sitting out the 2019 season because of transfer rules...Totaled 57 receptions for 656 yards (11.5 avg.) and 4 TDs between both schools...Debuted with the Cornhuskers in 2020 after earning Nebraska's Offensive Scout Team MVP in 2019, posting 40 receptions for 458 yards (11.4 avg.) and 2 TDs over 27 games (16 starts)...Was also a standout student at Nebraska, being named a 2022 Big Ten Distinguished Scholar and earning Academic All-Big Ten Honors for three consecutive seasons (2020-22)...Saw action in 19 games (nine starts) at Rutgers, posting 17 receptions for 198 yards and 2 TDs
- Logged career highs in receptions (20) and receiving yards (240), while tying his best single-season mark in receiving TDs (2) over 10 games played (nine starts) as a team captain with Nebraska in 2022... His 20 receptions and 240 receiving yards were the most by a Cornhuskers TE... Tallied a career-long 56-yard TD reception vs. No. 17 Illinois... Posted 6 receptions for 46 yards and 1 TD in a win against his former team at Rutgers... Registered 5 catches for a season-high 63 yards in the season opener at Northwestern
- Appeared in eight games (three starts), recording 11 receptions for 127 yards on a 2021 Nebraska team that produced the nation's No. 21 total offense (447.6 ypg)...Registered a 33-yard reception in his season debut at No. 3 Oklahoma
- As a junior with Nebraska in 2020, saw action in all eight games (four starts), catching 9 passes for 91 yards
- Sat out the 2019 season after transferring from Rutgers to Nebraska
- Appeared in all 12 games (seven starts) for Rutgers as a sophomore in 2018, tallying 16 receptions for 184 yards (11.5 avg.) and 2 TDs, tying (RB Raheem Blackshear) for the team's most TD grabs...Registered 4 catches for a career-high 69 yards and 1 TD in the season finale at Michigan State...Hauled in 5 catches for 47 yards and his first-career TD vs. Illinois
- Appeared in seven games (two starts) as a freshman at Rutgers (2017), collecting his first-career reception, a 14-yard gain, at Indiana...Earned his first-career start in a win vs. Maryland and made his collegiate debut in a win at Illinois
- Earned his undergraduate degree in child, youth & family studies and is pursuing a master's in youth development from Nebraska

- HIGH SCHOOL/PERSONAL

- Prepped at Kickapoo (Springfield, MO) HS, where he played TE and on defense for the Chiefs
- Finished his 2016 senior season with 17 catches for 205 yards and 2 TDs at TE, while adding 90 tackles, 4 TFL, 1 sack and 1 FF, helping guide Kickapoo to a 9-2 record and an appearance in the Missouri Class 6 state playoffs...Was named a first-team Class 6 All-State selection on defense
- Totaled 82 tackles as a junior for a 2015 Chiefs' team that made it to the state semifinals
- Also played basketball and competed in track & field as a high school athlete
- Father, D.J., was Nebraska's defensive quality control coach in 2022 and is currently Southern Illinois' defensive coordinator
- Uncle is Terry Allen, who served as the head coach at Northern Iowa (1989-96), Kansas (1997-2001) and Missouri State (2006-14)
- Cousin, Bears TE Chase Allen, signed with Chicago as an undrafted rookie free agent in 2022, spending most of the season on the practice squad and appearing in one game...He signed a Reserve/Future contract with the Bears in 2023
- Enjoys playing golf, fishing, mowing the lawn and grilling...His favorite genre of music is country, and his favorite meals are steak, Chinese food and spaghetti



— VOKOLEK'S COMMUNITY IMPACT —

- Visited The Belair-Edison School, participating in a field day event and distributing bags from Weekend Backpacks and books from the Ravens' Bookmobile (2023)
- Participated in the Baltimore Ravens' annual organization-wide volunteer day to build a state-of-the-art playground and provide significant upgrades at Morrell Park Elementary/Middle School and Recreation Center in Baltimore City (2023)...The construction and renovation project marks a \$200,000 community investment fully funded by the Ravens Foundation, Inc., in partnership with KABOOM!, Heart of America, Baltimore City Public Schools and Baltimore City Recreation and Park
- Volunteered his time with the Nebraska Football Road Race and participating in local hospital visits

• Signed with the Ravens as an undrafted rookie free agent on 5/4/23

— COLLEGE —

- Saw action in 45 games (seven starts) at William & Mary (2017-20) before playing at Monmouth (2021-22)...Totaled 355 carries for 1,403 rushing yards (4.0 avg.) and 23 rushing TDs as well as 27 receptions for 203 yards (7.5 avg.) and 2 receiving TDs over his six-year collegiate career...Also posted 425 yards on 21 KORs (20.2 avg.)
- Ranks 10th in Monmouth program history with 18 career rushing TDs
- As a graduate student in 2022, played in all 11 games at RB and on special teams, posting 72 carries for 304 yards (4.2 avg.) and 16 TDs, 2 receptions for 28 yards (14.0 avg.) and 1 TD, 3 KORs for 14 yards and 5 tackles on special teams...Posted at least 1 rushing TD in 10 games (including five games with 2+ TDs)...Awarded first-team All-CAA, Phil Steele/DraftScout FCS Postseason fourth-team All-American, Offensive Ray Michelli Coaches Award, NFF Hampshire Honor Society and was selected to play in the NFLPA Collegiate Bowl
- Appeared in all 11 games (one start) in his first season with Monmouth (2021), finishing with 91 carries for 370 yards (4.1 avg.) and 2 TDs as well as 7 receptions for 51 yards (7.3 avg.) and 1 TD...Scored 3 total TDs (2 rushing and 1 receiving) vs. North Alabama
- In his final season with William & Mary, rushed for 28 yards on 9 carries (3.1 avg.) and 24 yards on 3 receptions (8.0 avg.) vs. Richmond, the only game he appeared in during the condensed spring 2021 season (which was postponed from fall 2020 due to the COVID-19 pandemic)
- Saw action in 12 games (six starts) as a sophomore at William & Mary (2019) as both RB and KOR...Led the team with 584 rushing yards and 5 TDs on 183 carries (4.2 avg.)...Scored the game-winning 2-point conversion in the OT victory at Elon
- Appeared in all 10 games as a reserve RB and KOR...Tallied 117 rushing yards on 45 carries (2.6 avg.) and totaled 108 return yards on 3 KORs...Posted a career-long 57-yard return vs. Albany...Ranked sixth in the conference in yards per return (22.9)
- Redshirted as a scout team RB his freshman season in 2017
- Earned CAA Commissioner's Academic Honor Roll distinction in three seasons (2017, 19-20)
- · Majored in business with a minor in kinesiology

— HIGH SCHOOL/PERSONAL—

- Attended Georgetown Prep (Bethesda, MD) where he played RB and finished with 2,078 rushing yards and 33 TDs on 385 carries (5.4 avg.) over three seasons...Earned first-team All-IAC and second-team All-State accolades after totaling 1,247 rushing yards and 19 TDs as a junior
- Was a member of Government club, College Sports club and Black Students Association (BSA)
- Grandfather, Brig Owens, was an All-American QB at the University of Cincinnati and played safety in the NFL for Washington (1966-77)
- Enjoys community service, working out and watching movies



— WRIGHT'S COMMUNITY IMPACT —

- Visited The Belair-Edison School, participating in a field day event and distributing bags from Weekend Backpacks and books from the Ravens' Bookmobile (2023)
- Participated in the Baltimore Ravens' annual organization-wide volunteer day to build a state-of-the-art playground and provide significant upgrades at Morrell Park Elementary/Middle School and Recreation Center in Baltimore City (2023)...The construction and renovation project marks a \$200,000 community investment fully funded by the Ravens Foundation, Inc., in partnership with KABOOM!, Heart of America, Baltimore City Public Schools and Baltimore City Recreation and Park

ALPHABETICAL ROSTER

| 10. | NAME | POS | HT | WT | | EXP | COLLEGE | HOMETOWN | HOW ACQ |
|--------|---------------------------------------|-----------|-------------|------------|----------|---------|-----------------------|-----------------------------------|-------------------|
| 5 7 | Agholor, Nelson | WR | 6-0 | 200 | 30 | 9 | USC | Tampa, FL | UFA (NE) '23 |
| | Amos, Jaquan | S | 6-0 | 196 | 24 | R | Ball State | Philadelphia, PA | FA '23 |
| | Andrews, Mark | TE | 6-5 | 247 | 27 | 6 | Oklahoma | Scottsdale, AZ | D3b '18 |
| | Armour-Davis, Jalyn | CB | 6-1 | 197 | 23 | 2 | Alabama | Mobile, AL | D4b '22 |
| | Aumavae-Laulu, Malaesala | G/T WR | 6-5 6-1 | 325 197 | 24 | R 3 | Oregon Minnesota | Hilo, HI | D6 '23 D1a '21 |
| | Bateman, Rashod Beckham Jr., Odell | WR | 5-11 | 200 | 23 30 | 9 | LSU | Tifton, GA New Orleans, LA | FA '23 |
| | Black, Tarik | WR | 6-3 | 217 | 25 | 1 | Texas | Hamden, CT | FA '23 |
| | Blackson, Angelo | DT | 6-4 | 305 | 30 | 9 | Auburn | Bear. DE | FA '23 |
| | Botts, Trey | DT | 6-2 | 292 | 24 | Ŕ | Colorado StPueblo | Aurora, CO | FA '23 |
| | Bowser, Tyus | OLB | 6-3 | 250 | 28 | 7 | Houston | Tyler, TX | D2 '17 |
| | Bridges, Shemar | WR | 6-4 | 208 | 25 | 1 | Fort Valley State | Jacksonville, FL | FA '22 |
| | Brown, Anthony | QB | 6-1 | 223 | 24 | 1 | Oregon | Cliffwood, NJ | FA '22 |
| | Caesar, Kaieem | ĎΤ | 6-2 | 318 | 24 | R | Ohio | Cache, OK | FA '23 |
| | Cleveland, Ben | G | 6-6 | 370 | 24 | 3 | Georgia | Toccoa, GA | D3a '21 |
| | Demus Jr., Dontay | WR | 6-3 | 220 | 22 | R | Maryland | Washington, DC | FA '23 |
| | Dobbins, J.K. | RB | 5-10 | 215 | 24 | 4 | Ohio State | La Grange, TX | D2 '20 |
| | Doss, TyKeem | G | 6-5 | 380 | 23 | R | Southern Mississippi | Aliceville, AL | FA '23 |
| | Duvernay, Devin | WR | 5-11 | 202 | 25 | 4 | Texas | Sachse, TX | D3b '20 |
| | Edwards, Gus | RB | 6-1 | 238 | 28 | 6 | Rutgers | Staten Island, NY | FA '18 |
| | Faalele, Daniel | T | 6-8 | 380 | 23 | 2 | Minnesota | Melbourne, Australia | D4a '22 |
| | Flowers, Zay | WR | 5-9 | 182 | 22 | R | Boston College | Fort Lauderdale, FL | D1 '23 |
| | Guidone, Jake | G | 6-3 | 299 | 24 | R | Connecticut | Westwood, MA | FA '23 |
| | Hamilton, Kyle | S | 6-4 | 220 | 22 | 2 | Notre Dame | Atlanta, GA | D1a '22 |
| | Hamm, Malik | OLB | 6-3 | 250 | 22 | R | Lafayette | Baltimore, MD | FA '23 |
| | Harrison, Malik | LB | 6-3 | 259 | 25 | 4 | Ohio State | Columbus, OH | D3c '20 |
| | Hill, Justice | RB CB | 5-10 | 197 | 25 27 | 5 | Oklahoma State | Tulsa, OK | D4a '19 |
| | Humphrey, Marlon | CB | 6-0 6-1 | 201 | 25 | 7 | Alabama | Hoover, AL | D1 '17 FA '20 |
| | Huntley, Tyler | QB WR | 6-1 5-9 | 204 190 | 26 | 5 | Utah Massachusetts | Hallandale Beach, FL | FA '20 FA '22 |
| | Isabella, Andy Jackson, Lamar | WR QB | 6-2 | 215 | | 6 | Louisville | Mayfield, OH Pompano Beach, FL | D1b '18 |
| | Jackson, Lamar Johnson, Josh | QB QB | 6-3 | 215 | 26 37 | 9 | San Diego | Oakland, CA | FA '23 |
| | Jones, Travis | DT | 6-4 | 338 | 23 | 2 | Connecticut | New Haven, CT | D3 '22 |
| | Kelly, Kyu Blu | CB | 6-0 | 192 | 22 | R | Stanford | Las Vegas, NV | D5 '23 |
| | Kipper, Brandon | T | 6-6 | 350 | 24 | R | Oregon State | Caldwell. ID | FA '23 |
| | Kolar. Charlie | ΤΈ | 6-6 | 257 | 24 | 2 | lowa State | Norman, OK | D4c '22 |
| | Likely, Isaiah | ŤĒ | 6-4 | 241 | 23 | 2 | Coastal Carolina | Cambridge, MA | D4e '22 |
| | Linderbaum, Tyler | C | 6-2 | 305 | 23 | 2 | lowa | Solon, IA | D1b '22 |
| | Lucien, Jeremy | CB | 6-1 | 197 | 23 | R | Vanderbilt | Moore Township, PA | FA '23 |
| | Madubuike, Justin | DT | 6-3 | 305 | 25 | 4 | Texas A&M | McKinney, TX | D3a '20 |
| | Manning, Tashawn | G | 6-3 | 340 | 25 | R | Kentucky | Apopka, FL | FA '23 |
| | Mason, Ben | FB/TE | 6-3 | 265 | 24 | 1 | Michigan | Newtown, CT | FA '22 |
| | Mayfield Jr., Corey | CB | 5-10 | 194 | 23 | R | Texas-San Antonio | Terrell, TX | FA '23 |
| | Mekari, Patrick | OL | 6-4 | 305 | 25 | 5 | Cal-Berkeley | Westlake Village, CA | FA '19 |
| | Mitchell, Keaton | RB | 5-8 | 191 | 21 | R | East Carolina | McDonough, GA | FA '23 |
| | Moon, Jeremiah | OLB | 6-5 | 250 | 24 | 1 | Florida | Hoover, AL | FA '22 |
| | Moore, Nick | LS | 6-2 | 260 | 30 | 3 | Georgia | Snellville, GA | FA '20 |
| | Moses, Morgan | T | 6-6 | 320 | | 10 | Virginia | North Chesterfield, VA | UFA (NYJ) '22 |
| | Mullen, Trayvon | CB | 6-2 | 190 | 25 | 5 | Clemson | Coconut Creek, FL | FA '23 |
| | Mustipher, Sam | C | 6-2 | 332 | 26 | 4 | Notre Dame | Owings Mills, Md | FA '23 |
| | Nichols, Rayshad | DT | 6-2 | 305 | 24 | 1 | Stephen F. Austin | Bridge City, LA | FA '22 |
| | Ojabo, David | OLB | 6-4 | 265 | 23 | 2 | Michigan | Aberdeen, Scotland | D2 '22 |
| | Oweh, Odafe | OLB | 6-5 | 257 | 24 | 3 | Penn State | Howell, NJ | D1b '21 |
| | Phillips, Del'Shawn | LB | 6-2 | 230 | 26 | 4 7 | Illinois Samford | Highland Park, MI | FA '22 |
| | Pierce, Michael Proche II, James | NT WR | 6-0 5-11 | 355 191 | 30 26 | 4 | Southern Methodist | Daphne, AL Dallas, TX | FA '22 D6 '20 |
| | Queen, Patrick | ILB | 6-0 | 230 | 23 | 4 | LSU | Ventress, LA | D0 20 D1 '20 |
| | Ricard, Patrick | FB | 6-3 | 305 | 29 | 7 | Maine | Spencer, MA | FA '17 |
| | Robinson, Tavius | OLB | 6-6 | 258 | 24 | R | Mississippi | Guelph, ON, Canada | D4 '23 |
| | Ross, Josh | ILB | 6-0 | 229 | 23 | 2 | Michigan | Southfield, MI | FA '22 |
| | Ryan, Sean | WR | 6-3 | 200 | 24 | R | Rutgers | Brooklyn, NY | FA '23 |
| | Sanders, Kelle | OLB | 6-4 | 256 | 24 | R | Alabama-Birmingham | Lacey, WA | FA '23 |
| | Seymour, Kevon | CB | 6-0 | 188 | 29 | 6 | USC | Pasadena, CA | FA '21 |
| | Sharpe, David | T | 6-6 | 346 | 27 | 5 | Florida | Jacksonville, FL | FA '21 |
| | Simpson, John | Ġ | 6-4 | 330 | 25 | 4 | Clemson | Charleston, SC | FA '22 |
| | Simpson, Trenton | ILB | 6-2 | 238 | 22 | Ŕ | Clemson | Charlotte, NC | D3 '23 |
| | Smith, Roquan | ILB | 6-1 | 236 | 26 | 6 | Georgia | Montezuma, GA | TR (Chi.) '22 |
| | Stanley, Ronnie | Т | 6-6 | 315 | 29 | 8 | Notre Dame | Las Vegas, NV | D1 '16 ´ |
| | Stephens, Brandon | DB | 6-1 | 215 | 25 | 3 | Southern Methodist | Plano, TX | D3b '21 |
| | Stone, Geno | S P | 5-11 | 210 | 24 | 4 | lowa | New Castle, PA | FA '21 |
| | Stout, Jordan | Р | 6-3 | 207 | 24 | 2 | Penn State | Cedar Bluff, VA | D4d '22 |
| | Swann, Jordan | CB | 5-10 | 194 | 24 | R | James Madison | Newark, DE | FA '23 FA '23 |
| | Thomas, Jaylon | OL. | 6-3 | 311 | 23 | R | Southern Methodist | Lubbock, TX | FA '23 |
| | Thomas, Mike | WR | 6-1 | 197 | 28 | 8 | Southern Mississippi | Chicago, IL | FA '22 |
| | Treadwell, Laquon | WR | 6-2 | 215 | 28 | 8 | Mississippi | Chicago, IL | FA '23 |
| | Tucker, Justin | K | 6-1 | 188 | 33 | 12 | Texas | Austin, TX | FA '12 |
| | Urban, Brent | DE | 6-7 | 309 | | 10 | Virginia | Mississauga, ON, Canada | UFA (Chi.) '22 |
| | Vokolek, Travis | TE | 6-6 | 260 | 25 | R | Nebraska | Springfield, MO | FA '23 |
| | Vorhees, Andrew | G | 6-6 | 310 | 24 | R | USC Oklahama Stata | Kingsburg, CA | D7 '23 |
| | Wallace, Tylan | WR | 5-11 | 198 | 24 | 3 | Oklahoma State | Fort Worth, TX | D4 '21 |
| | Washington, Ar'Darius | S | 5-8 | 177 | 23 | 2 | Texas Christian | Shreveport, LA | FA '21 |
| | Washington, Broderick | DT | 6-2 | 315 | 26 | 4 | Texas Tech | Longview, TX | D5 '20 |
| | Welch, Kristian | LB | 6-3 | 240 | 25 | 4 | lowa | lola, WI | FA '20 |
| | Williams, Damarion | CB | 5-10 | 180 | 25 | 2 | Houston | Miami, FL | D4f '22 |
| | Williams, Marcus | S | 6-1 | 207 | 26 | 7 | Utah Waat Virginia | Corona, CA | UFA (NO) '22 |
| | Worley, Daryl | CB | 6-1 | 210 | 28 | 8 | West Virginia | Philadelphia, PA | FA '21 |
| | Wright, Owen | RB CB | 5-9 | 217 | 24 | R | Monmouth | Bethesda, MD | FA '23 |
| | Ya-Sin, Rock | CR | 5-11 | 195 | 27 | 5 12 | Temple | Decatur, GA | FA '23 |

NUMERICAL ROSTER

| Ю. | NAME | POS | HT | WT | AGE | EXP | COLLEGE | HOMETOWN | HOW ACQ |
|----|--------------------------|-----------|------------|------------|-----|-----|------------------------|-------------------------|------------------|
| ٠. | Smith, Roguan | ILB | 6-1 | 236 | 26 | 6 | Georgia | Montezuma, GA | TR (Chi.) '22 |
| | Huntley, Tyler | QB | 6-1 | 204 | 25 | 4 | Utah | Hallandale Beach, FL | FA '20 |
| | Beckham Jr., Odell | WR | 5-11 | 200 | 30 | 9 | LSU | New Orleans, LA | FA '23 |
| | Flowers, Zay | WR | 5-9 | 182 | 22 | Ŕ | Boston College | Fort Lauderdale, FL | D1 '23 |
| | Armour-Davis, Jalyn | CB | 6-1 | 197 | 23 | 2 | Alabama | Mobile, AL | D4b '22 |
| | Treadwell, Laguon | WR | 6-2 | 215 | 28 | 8 | Mississippi | Chicago, IL | FA '23 |
| | Queen, Patrick | ILB | 6-0 | 230 | 23 | 4 | LSU | Ventress, LA | D1 '20 |
| | Bateman, Rashod | WR | 6-1 | 197 | 23 | 3 | Minnesota | Tifton, GA | D1 20 D1a '21 |
| | Jackson, Lamar | QB | 6-2 | 215 | 26 | 6 | Louisville | Pompano Beach, FL | D1b '18 |
| | Tucker, Justin | K | 6-1 | 188 | 33 | 12 | Texas | Austin, TX | FA '12 |
| | Proche II, James | WR | 5-11 | 191 | 26 | 4 | Southern Methodist | Dallas, TX | D6 '20 |
| | Stout, Jordan | P | 6-3 | 207 | 24 | 2 | Penn State | Cedar Bluff, VA | D4d '22 |
| | | QB | 6-1 | 223 | 24 | 1 | Oregon | Cliffwood, NJ | FA '22 |
| | Brown, Anthony | | | | | | | | |
| | Duvernay, Devin | WR | 5-11 | 202 | 25 | 4 | Texas | Sachse, TX | D3b '20 |
| | Hamilton, Kyle | S | 6-4 | 220 | 22 | 2 | Notre Dame | Atlanta, GA | D1a '22 |
| | Agholor, Nelson | WR | 6-0 | 200 | 30 | 9 | USC | Tampa, FL | UFA (NE) '23 |
| | Wallace, Tylan | WR | 5-11 | 198 | 24 | 3 | Oklahoma State | Fort Worth, TX | D4 '21 |
| | Johnson, Josh | QB | 6-3 | 214 | 37 | 9 | San Diego | Oakland, CA | FA '23 |
| | Kelly, Kyu Blu | СВ | 6-0 | 192 | 22 | R | Stanford | Las Vegas, NV | D5 '23 |
| | Demus Jr., Dontay | WR | 6-3 | 220 | 22 | R | Maryland | Washington, DC | FA '23 |
| | Stephens, Brandon | DB | 6-1 | 215 | 25 | 3 | Southern Methodist | Plano, TX | D3b '21 |
| | Williams, Damarion | CB | 5-10 | 180 | 25 | 2 | Houston | Miami, FL | D4f '22 |
| | Ya-Sin, Rock | CB | 5-11 | 195 | 27 | 5 | Temple | Decatur, GA | FA '23 |
| | Seymour, Kevon | CB | 6-0 | 188 | 29 | 6 | USC. | Pasadena, CA | FA '21 |
| | Stone, Geno | S | 5-11 | 210 | 24 | 4 | Iowa | New Castle, PA | FA '21 |
| | Dobbins, J.K. | RB | 5-10 | 215 | 24 | 4 | Ohio State | La Grange, TX | D2 '20 |
| | Mullen, Trayvon | СВ | 6-2 | 190 | 25 | 5 | Clemson | Coconut Creek, FL | FA '23 |
| | Washington, Ar'Darius | S | 5-8 | 177 | 23 | 2 | Texas Christian | Shreveport, LA | FA '21 |
| | Simpson, Trenton | ILB | 6-2 | 238 | 22 | R | Clemson | Charlotte, NC | D3 '23 |
| | Lucien, Jeremy | CB | 6-1 | 197 | 23 | R | Vanderbilt | Moore Township, PA | FA '23 |
| | Williams, Marcus | S | 6-1 | 207 | 26 | 7 | Utah | Corona. CA | UFA (NO) '22 |
| | Swann, Jordan | CB | 5-10 | 194 | 24 | Ŕ | James Madison | Newark, DE | FA '23 |
| | Mitchell, Keaton | RB | 5-8 | 194 | 21 | R | East Carolina | McDonough, GA | FA 23 FA '23 |
| | | RB | | | 28 | | | Staten Island, NY | FA '18 |
| | Edwards, Gus | RB | 6-1 5-9 | 238 217 | 24 | 6 | Rutgers | | FA 18 FA '23 |
| | Wright, Owen | S RB | 6-0 | 196 | | R | Monmouth Pall Ctata | Bethesda, MD | |
| | Amos, Jaquan | | | | 24 | R | Ball State | Philadelphia, PA | FA '23 |
| | Mason, Ben | FB/TE | 6-3 | 265 | 24 | 1 | Michigan | Newtown, CT | FA '22 |
| | Mayfield Jr., Corey | CB | 5-10 | 194 | 23 | R | Texas-San Antonio | Terrell, TX | FA '23 |
| | Harrison, Malik | LB | 6-3 | 259 | 25 | 4 | Ohio State | Columbus, OH | D3c '20 |
| | Worley, Daryl | CB | 6-1 | 210 | 28 | 8 | West Virginia | Philadelphia, PA | FA '21 |
| | Ricard, Patrick | FB | 6-3 | 305 | 29 | 7 | Maine | Spencer, MA | FA '17 |
| | Hill, Justice | RB | 5-10 | 197 | 25 | 5 | Oklahoma State | Tulsa, OK | D4a '19 |
| | Humphrey, Marlon | CB | 6-0 | 201 | 27 | 7 | Alabama | Hoover, AL | D1 '17 |
| | Moore, Nick | LS | 6-2 | 260 | 30 | 3 | Georgia | Snellville, GA | FA '20 |
| | Vokolek, Travis | TE | 6-6 | 260 | 25 | R | Nebraska | Springfield, MO | FA '23 |
| | Moon, Jeremiah | OLB | 6-5 | 250 | 24 | 1 | Florida | Hoover, AL | FA '22 |
| | Ross, Josh | ILB | 6-0 | 229 | 23 | 2 | Michigan | Southfield, MI | FA '22 |
| | Phillips, Del'Shawn | LB | 6-2 | 230 | 26 | 4 | Illinois | Highland Park, MI | FA '22 |
| | Bowser, Tyus | OLB | 6-3 | 250 | 28 | 7 | Houston | Tyler, TX | D2 '17 |
| | Sanders, Kelle | OLB | 6-4 | 256 | 24 | R | Alabama-Birmingham | Lacey, WA | FA '23 |
| | Welch, Kristian | LB | 6-3 | 240 | 25 | 4 | lowa | Iola, WI | FA '20 |
| | Pierce, Michael | NT | 6-0 | 355 | 30 | 7 | Samford | Daphne, AL | FA '22 |
| | Hamm, Malik | OLB | 6-3 | 250 | 22 | R | Lafayette | Baltimore. MD | FA '23 |
| | Caesar, Kaieem | DT | 6-2 | 318 | 24 | R | Ohio | Cache, OK | FA '23 |
| | Mustipher, Sam | C | 6-2 | 332 | 26 | 4 | Notre Dame | Owings Mills, Md | FA '23 |
| | Manning, Tashawn | Ğ | 6-3 | 340 | 25 | R | Kentucky | Apopka, FL | FA '23 |
| | Doss, TyKeem | G | 6-5 | 380 | 23 | R | Southern Mississippi | Aliceville. AL | FA '23 |
| | Lindarhaum Tular | | | | | | | | |
| | Linderbaum, Tyler | C | 6-2 | 305 | 23 | 2 | lowa Cal Parkalov | Solon, IA | D1b '22 |
| | Mekari, Patrick | OL | 6-4 | 305 | 25 | 5 | Cal-Berkeley | Westlake Village, CA | FA '19 |
| | Cleveland, Ben | G | 6-6 | 370 | 24 | 3 | Georgia | Toccoa, GA | D3a '21 |
| | Guidone, Jake | G | 6-3 | 299 | 24 | R | Connecticut | Westwood, MA | FA '23 |
| | Kipper, Brandon | T | 6-6 | 350 | 24 | R | Oregon State | Caldwell, ID | FA '23 |
| | Thomas, Jaylon | 0L | 6-3 | 311 | 23 | R | Southern Methodist | Lubbock, TX | FA '23 |
| | Zeitler, Kevin | G | 6-4 | 340 | 33 | 12 | Wisconsin | Waukesha, WI | FA '21 |
| | Aumavae-Laulu, Malaesala | G/T | 6-5 | 325 | 24 | R | Oregon | Hilo, HI | D6 '23 |
| | Vorhees, Andrew | G | 6-6 | 310 | 24 | R | USC | Kingsburg, CA_ | D7 '23 |
| | Sharpe, David | Ţ | 6-6 | 346 | 27 | 5 | Florida | Jacksonville, FL | FA '21 |
| | Simpson, John | G | 6-4 | 330 | 25 | 4 | Clemson | Charleston, SC | FA '22 |
| | Faalele, Daniel | T | 6-8 | 380 | 23 | 2 | Minnesota | Melbourne, Australia | D4a '22 |
| | Moses, Morgan | T | 6-6 | 320 | 32 | 10 | Virginia | North Chesterfield, VA | UFA (NYJ) '22 |
| | Stanley, Ronnie | T | 6-6 | 315 | 29 | 8 | Notre Dame | Las Vegas, NV | D1 '16 |
| | Likely, Isaiah | TE | 6-4 | 241 | 23 | 2 | Coastal Carolina | Cambridge, MA | D4e '22 |
| | Black, Tarik | WR | 6-3 | 217 | 25 | 1 | Texas | Hamden, CT | FA '23 |
| | Ryan, Sean | WR | 6-3 | 200 | 24 | R | Rutgers | Brooklyn, NY | FA '23 |
| | Isabella, Andy | WR | 5-9 | 190 | 26 | 5 | Massachusetts | Mayfield, OH | FA '22 |
| | Bridges, Shemar | WR | 6-4 | 208 | 25 | 1 | Fort Valley State | Jacksonville, FL | FA '22 |
| | Thomas, Mike | WR | 6-1 | 197 | 28 | 8 | Southern Mississippi | Chicago, IL | FA '22 |
| | Kolar, Charlie | TE | 6-6 | 257 | 24 | 2 | lowa State | Norman, OK | D4c '22 |
| | | TE | | | 27 | 6 | | | |
| | Andrews, Mark | IE OLD | 6-5 | 247 | | | Oklahoma | Scottsdale, AZ | D3b '18 |
| | Ojabo, David | OLB | 6-4 | 265 | 23 | 2 | Michigan | Aberdeen, Scotland | D2 '22 |
| | Nichols, Rayshad | DT | 6-2 | 305 | 24 | 1 | Stephen F. Austin | Bridge City, LA | FA '22 |
| | Madubuike, Justin | DT | 6-3 | 305 | 25 | 4 | Texas A&M | McKinney, TX | D3a '20 |
| | Botts, Trey | DT | 6-2 | 292 | 24 | R | Colorado StPueblo | Aurora, CO | FA '23 |
| | Blackson, Angelo | DT | 6-4 | 305 | 30 | 9 | Auburn | Bear, DE | FA '23 |
| | Robinson, Tavius | OLB | 6-6 | 258 | 24 | R | Mississippi | Guelph, ON, Canada | D4 '23 |
| | Washington, Broderick | DT | 6-2 | 315 | 26 | 4 | Texas Tech | Longview, TX | D5 '20 |
| | Urban, Brent | DE | 6-7 | 309 | 32 | 10 | Virginia | Mississauga, ON, Canada | UFA (Chi.) '22 |
| | | | | 338 | 23 | 2 | Connecticut | New Haven, CT | |
| | Jones, Travis | DT | 6-4 | JJ0 | 20 | _ | Connecticut | New Havell, CT | D3 '22 |

A WONENT

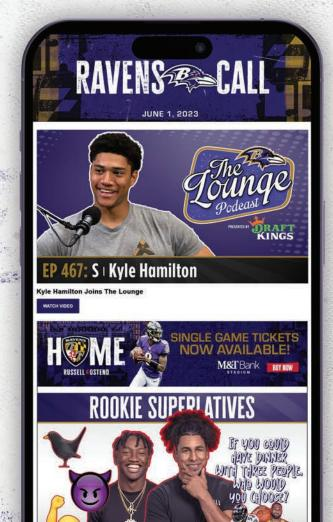
DOWNLOAD THE OFFICIAL MOBILE APP OF THE BALTIMORE RAVENS











RAVENS CALL SUBSCRIBE!

Sign up now for email updates on the latest happenings with the Ravens Flock, including news, events, contests, and promotions. Fans can also stay connected on gameday with scores, stats, highlights, promotions and more exclusive team content.

BaltimoreRavens.com/RavensCall



2022 STATISTICS

| | | | | | | 100 | be. | | - Va |
|---|--------------------------------------|--------------------------------------|--------------------------------------|--------------------------------------|--|---|---------------------------------|----------------------------|--|
| WON 10, LOST 7 | | | | | | HEAD COA | CH: JO | OHN HAR | BAUGH |
| 09/11 | W | | | | | at N.Y. Jets | | | 3,827 |
| 09/18 | L | | | | | Miami | | |),582 |
| 09/25 | W | | | | | at New Engl | and | | 5,878 |
| 10/02 | L | | | | | Buffalo | | |),494 |
| 10/09 | W | | | | | Cincinnati | | |),548 |
| 10/16 | L | | | | | at N.Y. Gian | ts | | 3,019 |
| 10/23 | W | | | | | Cleveland | | |),461 |
| 10/27 | W | | | | | at Tampa Ba | | | 3,912 |
| 11/07 | W | | | | | at New Orle | ans | |),010 |
| 11/20 | W | | | | | Carolina | | |),677 |
| 11/27 | L | | | | | at Jacksonv | ılle | | 9,560 |
| 12/04 | W | | | | | Denver | | |),443 |
| 12/11 | W | | | | | at Pittsburg | | | 5,326 |
| 12/17 | L W | | | | | at Cleveland | | | 7,431 |
| 12/24 | | | | | - | Atlanta | | |),467 |
| 01/01 | L | | | | | Pittsburgh | | | 1,042 |
| 01/08 | L | | | 16 | 5-27 | at Cincinnat | l | 65 | 5,849 |
| TEAM STATISTICS | | | | | | | ٩L | | OPP. |
| FIRST DOWNS | | | | | | | 37 | | 323 |
| Rushing | | | | | | 1 | 67 | | 91 |
| Passing | | | | | | | 49 | | 206 |
| Penalty | | | | | | | 21 | | 26 |
| Third Down-Made/Att | | | | | | 91/2 | | 7 | 73/209 |
| Third Down Efficiency | | | | | | 41.7 | 7% | | 34.9% |
| Fourth Down-Made/Att | | | | | | 8/ | 20 | | 15/24 |
| Fourth Down Efficiency | | | | | | 40.0 |)% | | 62.5% |
| TOTAL NET YARDS | | | | | | 5,7 | 60 | | 5,513 |
| Avg. Per Game | | | | | | 338 | .8 | | 324.3 |
| Total Plays | | | | | | 1,0 | 52 | | 1,047 |
| Avg. Per Play | | | | | | 5 | .5 | | 5.3 |
| NET YARDS RUSHING | | | | | | 2,7 | | | 1,566 |
| Avg. Per Game | | | | | | 160 | .0 | | 92.1 |
| Total Rushes | | | | | | | 26 | | 406 |
| Ava. Per Rush | | | | | | | .2 | | 3.9 |
| NET YARDS PASSING | | | | | | 3,0 | | | 3,947 |
| Avg. Per Game | | | | | | 178 | | | 232.2 |
| Sacked/Yards Lost | | | | | | 38/1 | | | 48/305 |
| Gross Yards | | | | | | 3,2 | | | 4,252 |
| Attempts/Completions | | | | | | 488/3 | | 50 | 93/394 |
| Pct. of Completion | | | | | | 61. | | ٠. | 66.4% |
| Had Intercepted | | | | | | | 13 | | 14 |
| PUNTS/AVERAGE | | | | | | 57/45 | | 6 | 8/46.8 |
| Net Punting Average | | | | | | 40 | | · | 41.6 |
| PUNT RETURN/AVG. | | | | | | 20/10 | | | 22/6.8 |
| KICKOFF RETURN/AVG. | | | | | | 27/24 | | | 6/21.2 |
| NTERCEPTION RETURN/AVG. | | | | | | 14/7 | | | 13/4.8 |
| PENALTIES/YARDS | | | | | | 82/6 | | | 79/650 |
| FUMBLES/BALL LOST | | | | | | 21 | | | 19/11 |
| TOUCHDOWNS | | | | | | | 76 34 | | 32 |
| Rushing | | | | | | | 14 | | 11 |
| Passing | | | | | | | 19 | | 20 |
| Returns | | | | | | | 1 | | |
| | | | | | | 21/ | | | 1 |
| EXTRA POINTS/ATTEMPTS TWO POINT CONVERSION/ATT. | | | | | | 31/3 | /2 | | 28/29 |
| FIELD GOALS/ATTEMPTS | | | | | | 37/ | | | 1/3 31/38 |
| AVG. TIME OF POSSESSION | | | | | | 31: | | | 28:50 |
| | | | | | | | 10 | | |
| * SCORE BY PERIODS | | Q1 | Q2 | | Q3 | Q4 | | OT | PTS |
| TEAM | | 66 | 118 | | 80 | 86 | | 0 | 350 |
| OPPONENTS | | 46 | 86 | | 55 | 128 | | 0 | 315 |
| SCORING | TD | RU | PA | RT | K-PAT | FG | 2PT | S | PTS |
| | 0 | 0 | 0 | 0 | 31/32 | 37/43 | 0 | 0 | 142 |
| | | 0 | 5 | 0 | 0/0 | 0/0 | 1 | 0 | 32 |
| M. Andrews | 5 | | 1 | 0 | 0/0 | 0/0 | 0 | 0 | 30 |
| M. Andrews K. Drake | 5 | 4 | | | | | 0 | | 30 |
| M. Andrews K. Drake D. Duvernay | 5 5 | 1 | 3 | 1 | 0/0 | 0/0 | | 0 | |
| M. Andrews K. Drake D. Duvernay J. Dobbins | 5 5 3 | 1 2 | 3 1 | 1 0 | 0/0 | 0/0 | 0 | 0 | 18 |
| M. Andrews K. Drake D. Duvernay J. Dobbins G. Edwards | 5 5 3 | 1 2 3 | 3 1 0 | 1 0 0 | 0/0 0/0 | 0/0 0/0 | 0 | 0 | 18 18 |
| M. Andrews C. Drake D. Duvernay J. Dobbins G. Edwards L. Jackson | 5 5 3 3 | 1 2 3 3 | 3 1 0 0 | 1 0 0 0 | 0/0 0/0 0/0 | 0/0 0/0 0/0 | 0 0 0 | 0 0 0 | 18 18 18 |
| M. Andrews C. Drake J. Duvernay J. Dobbins 3. Edwards L. Jackson Likely | 5 5 3 3 3 | 1 2 3 3 0 | 3 1 0 0 3 | 1 0 0 0 | 0/0 0/0 0/0 0/0 | 0/0 0/0 0/0 0/0 | 0 0 0 | 0 0 0 | 18 18 18 18 |
| M. Andrews K. Drake D. Duvernay J. Dobbins G. Edwards L. Jackson L. Ikiely R. Bateman | 5 5 3 3 3 2 | 1 2 3 3 0 0 | 3 1 0 0 3 2 | 1 0 0 0 0 | 0/0 0/0 0/0 0/0 0/0 | 0/0 0/0 0/0 0/0 0/0 | 0 0 0 0 | 0 0 0 0 | 18 18 18 18 12 |
| M. Andrews K. Drake D. Duvernay J. Dobbins G. Edwards L. Jackson I. Likely R. Bateman J. Oliver | 5 3 3 3 2 2 | 1 2 3 3 0 0 | 3 1 0 0 3 2 2 | 1 0 0 0 0 0 | 0/0 0/0 0/0 0/0 0/0 0/0 | 0/0 0/0 0/0 0/0 0/0 0/0 0/0 | 0 0 0 0 0 | 0 0 0 0 0 | 18 18 18 18 12 12 |
| J. Tucker M. Andrews K. Drake D. Duvernay J. Dobbins G. Edwards L. Jackson L. Likely R. Bateman J. Oliver J. Robinson | 5 5 3 3 3 2 2 2 | 1 2 3 3 0 0 | 3 1 0 0 3 2 2 2 | 1 0 0 0 0 | 0/0 0/0 0/0 0/0 0/0 | 0/0 0/0 0/0 0/0 0/0 | 0 0 0 0 | 0 0 0 0 0 0 | 18 18 18 18 12 |
| M. Andrews K. Drake D. Duvernay J. Dobbins G. Edwards L. Jackson J. Likely R. Bateman J. Oliver | 5 5 3 3 3 2 2 2 | 1 2 3 3 0 0 0 0 | 3 1 0 0 3 2 2 2 | 1 0 0 0 0 0 0 0 | 0/0 0/0 0/0 0/0 0/0 0/0 0/0 0/0 | 0/0 0/0 0/0 0/0 0/0 0/0 0/0 | 0 0 0 0 0 0 0 | 0 0 0 0 0 0 | 18 18 18 18 12 12 12 |
| M. Andrews K. Drake D. Duvernay J. Dobbins G. Edwards L. Jackson I. Likely R. Bateman J. Oliver D. Robinson | 5 5 3 3 3 2 2 2 | 1 2 3 3 0 0 0 | 3 1 0 0 3 2 2 2 | 1 0 0 0 0 0 0 | 0/0 0/0 0/0 0/0 0/0 0/0 0/0 | 0/0 0/0 0/0 0/0 0/0 0/0 0/0 | 0 0 0 0 0 0 | 0 0 0 0 0 0 | 18 18 18 18 12 12 |

| | | | | 100 | | PA. |
|---|---------------------------------------|---------------------------------------|------------|----------------------------------|----------------------------------|---------------------|
| * RUSHING | NO. | YDS | | AVG | LONG | TD |
| L. Jackson | 112 | 764 | | 6.8 | 79t | 3 |
| J. Dobbins | 92 | 520 | | 5.7 | 44 | 2 |
| K. Drake | 109 | 482 | | 4.4 | 40 | 4 |
| G. Edwards | 87 | 433 | | 5.0 | 37 | 3 |
| J. Hill | 49 43 | 262 137 | | 5.3 3.2 | 34 14 | 0 |
| T. Huntley D. Duvernay | 12 | 84 | | 7.0 | 18 | 1 |
| M. Davis | 8 | 18 | | 2.3 | 10 | 0 |
| P. Ricard | 7 | 16 | | 2.3 | 5 | 0 |
| M. Andrews | 3 | 8 | | 2.7 | 4 | 0 |
| A. Isabella | 11 | 1 | | 1.0 | 1 | 0 |
| A. Brown | 3 | -5 | | -1.7 | -1 | 0 |
| TEAM OPPONENTS | 526 406 | 2,720 1,566 | | 5.2 3.9 | 79t 31 | 14 11 |
| | | - | VDO | | | |
| * RECEIVING M. Andrews | TAR 113 | NO. 73 | YDS 847 | AVG 11.6 | LONG 36 | TD 5 |
| D. Robinson | 75 | 48 | 458 | 9.5 | 31 | 2 |
| D. Duvernay | 49 | 37 | 407 | 11.0 | 31 | 3 |
| I. Likely | 60 | 36 | 373 | 10.4 | 34 | 3 |
| K. Drake | 26 | 17 | 89 | 5.2 | 15 | 1 |
| R. Bateman | 28 | 15 | 285 | 19.0 | 75t | 2 |
| J. Oliver | 25 | 14 | 149 | 10.6 | 40 | 2 |
| J. Hill P. Ricard | 12 13 | 12 11 | 58 74 | 4.8 6.7 | 15 19 | 0 |
| D. Jackson | 17 | 9 | 153 | 17.0 | 62 | 0 |
| J. Proche II | 17 | 8 | 62 | 7.8 | 12 | 0 |
| J. Dobbins | 8 | 7 | 42 | 6.0 | 20 | 1 |
| C. Kolar | 6 | 4 | 49 | 12.3 | 15 | 0 |
| T. Wallace | 7 | 4 | 33 | 8.3 | 12 | 0 |
| S. Watkins M. Davis | 5 2 | 3 2 | 119 4 | 39.7 | 47 7 | 0 |
| M. Davis G. Edwards | 2 | 0 | 0 | 2.0 0.0 | 0 | 0 |
| TEAM | 465 | 300 | 3,202 | 10.7 | 75t | 19 |
| OPPONENTS | 571 | 394 | 4,252 | 10.8 | 60t | 20 |
| * INTERCEPTIONS | NO. | YDS | • | AVG | LONG | TD |
| M. Williams | 4 | 33 | | 8.3 | 33 | 0 |
| M. Humphrey | 3 | 26 | | 8.7 | 26 | 0 |
| P. Queen | 2 | 11 | | 5.5 | 11 | 0 |
| R. Smith | 1 | 19 | | 19.0 | 19 | 0 |
| M. Peters J. Houston | 1 1 | 8 5 | | 8.0 5.0 | 8 5 | 0 |
| J. Pierre-Paul | 1 | 3 | | 3.0 | 3 | 0 |
| J. Bynes | 1 | 0 | | 0.0 | 0 | 0 |
| TEAM | 14 | 105 | | 7.5 | 33 | 0 |
| OPPONENTS | 13 | 62 | | 4.8 | 27 | Ö |
| * OFFENSIVE FUMBLES | | FUM | | LST | REC | TD |
| L. Jackson | | 5 | | 2 | 2 | 0 |
| G. Edwards | | 1 | | 1 | 0 | 0 |
| J. Hill | | 2 | | 1 | 0 | 0 |
| A. Brown | | 1 2 | | 1 | 0 | 0 |
| D. Robinson R. Bateman | | 1 | | 1 | 0 | 0 |
| S. Watkins | | i | | 1 | 0 | 0 |
| M. Davis | | 1 | | 0 | 2 | 0 |
| B. Cleveland | | 0 | | 0 | 1 | 0 |
| T. Linderbaum | | 1 | | 0 | 0 | 0 |
| T. Huntley | | 3 | | 0 | 1 | 0 |
| M. Andrews | | 1 1 | | 0 | 0 | 0 |
| D. Duvernay B. Powers | | 0 | | 0 | 3 1 | 0 |
| K. Drake | | 1 | | 0 | Ö | 0 |
| TEAM | | 21 | | 8 | 10 | 0 |
| OPPONENTS | | 19 | | 11 | 5 | 0 |
| * PUNTING | NO. YDS | AVG | NET | TB | IN LG | В |
| J. Stout | 57 2,618 | 45.9 | 40.9 | 7 | 26 69 | 0 |
| TEAM | 57 2,618 | 45.9 | 40.9 | 7 | 26 69 | 0 |
| OPPONENTS | 68 3,180 | 46.8 | 41.6 | 7 | 23 76 | 0 |
| * PUNT RETURNS | RET | FC | YDS | AVG | LONG | TD |
| D. Duvernay | 16 | 18 | 190 | 11.9 | 46 | 0 |
| J. Proche II | 4 | 20 | 24 | 6.0 10.7 | 9 | 0 |
| TEAM OPPONENTS | 20 22 | 20 20 | 214 149 | 10.7 6.8 | 46 18 | 0 |
| | | | 147 | | | |
| * KICKOFF RETURNS D. Duvernay | NO. 15 | YDS 383 | | AVG 25.5 | LONG 103t | TD 1 |
| J. Hill | 10 | 247 | | 24.7 | 56 | 0 |
| P. Ricard | 1 | 15 | | 15.0 | 15 | 0 |
| | 1 | 14 | | 14.0 | 14 | 0 |
| N. Boyle | | 659 | | 24.4 | 103t | 1 |
| TEAM | 27 | | | | | |
| | 27 26 | 552 | | 21.2 | 47 | 0 |
| TEAM | 27 26 1-19 | 552 20-29 | | 30-39 | 47 40-49 | 50+ |
| TEAM OPPONENTS * FIELD GOALS J. Tucker | 27 26 1-19 0/0 | 20-29 13/13 | | 30-39 11/11 | 47 40-49 4/5 | 50+ 9/14 |
| TEAM OPPONENTS * FIELD GOALS J. Tucker TEAM | 27 26 1-19 0/0 0/0 | 20-29 13/13 13/13 | | 30-39 11/11 11/11 | 47 40-49 4/5 4/5 | 50+ 9/14 9/14 |
| TEAM OPPONENTS * FIELD GOALS J. Tucker | 27 26 1-19 0/0 0/0 0/0 | 552 20-29 13/13 13/13 7/7 | | 30-39 11/11 11/11 15/16 | 47 40-49 4/5 4/5 5/9 | 9/14 9/14 4/6 |

J. Tucker: (24G) (51G) (56G) (42G, 51G) (37G, 58G, 25G, 43G) (56LU, 34G, 23G) (32G, 34G, 55G) (22G, 61B, 30G) (32G, 41G) (32G, 37G) (27G, 29G, 55G, 24G, 67SH) (26G) (42G, 35G, 30G) (53G, 48WL, 50B) (21G, 55B, 27G, 21G) (30G, 51G) (26G, 51G, 27G) (27G, 21G) (30G, 51G) (26G, 51G, 27G) (27G, 21G) (30G, 51G) (26G, 51G, 27G) (27G, 21G) (40G) (34G) (41G, 37G, 60B) (31G, 30G, 26G) (33G, 37G) (32G) (22G, 29G) (52G, 41G, 50G, 63SH) (40B) (47G, 23G, 38WL, 46WR) (32G, 34G, 37G) (21G, 48RU, 51G, 33G) (34G, 26G)

2-Pt Conv: M. Andrews 1, T. Huntley 1, TM 2-2, OPP 1-4

SACKS: J. Houston 9.5. J. Madubuike 5.5, C. Campbell 5.5, P. Queen 5.0, O. Oweh 3.0, J. Pierre-Paul 3.0, M. Humphrey 3.0, K. Hamilton 2.0, T. Bowser 2.0, R. Smith 2.0, T. Jones 1.0, B. Copeland 1.0, J. Bynes 1.0, B. Urban 1.0, B. Washington 1.0, D. Ojabo 1.0, M. Peters 1.0, B. Stephens 0.5, (group) 0.0, TM 48.0, OPP 38.0

| * PASSING | ATT | CMP | YDS | CMP% | YDS/ATT | TD | TD% | INT | INT% | LONG | SACK/LOST | RATING |
|--------------|-----|-----|-------|------|---------|----|-----|-----|-------|------|-----------|--------|
| L. Jackson | 326 | 203 | 2,242 | 62.3 | 6.9 | 17 | 5.2 | 7 | 2.1 | 75t | 26/114 | 91.1 |
| T. Huntley | 112 | 75 | 658 | 67.0 | 5.9 | 2 | 1.8 | 3 | 2.7 | 40 | 7/34 | 77.2 |
| A. Brown | 49 | 22 | 302 | 44.9 | 6.2 | 0 | 0.0 | 2 | 4.1 | 47 | 5/14 | 48.2 |
| J. Proche II | 1 | 0 | 0 | 0.0 | 0.0 | 0 | 0.0 | 1 | 100.0 | 0 | 0/0 | |
| TEAM | 488 | 300 | 3,202 | 61.5 | 6.6 | 19 | 3.9 | 13 | 2.7 | 75t | 38.0/162 | 82.5 |
| OPPONENTS | 593 | 394 | 4,252 | 66.4 | 7.2 | 20 | 3.4 | 14 | 2.4 | 60t | 48.0/305 | 88.7 |

2022 DEFENSIVE & SPECIAL TEAMS STATISTICS

| 2022 REGULAR SEASON BALTIMORE RAVENS DEFENSIVE STATS (THROUGH WEEK 18) | | | | | | | | | | | | |
|---|-------|------|------|------------|-----|-----|----|----|-----------|----|--|--|
| PLAYER | TOTAL | TKL. | ASST | SACKS/YDS. | TFL | QBH | FR | FF | INT./YDS. | PD | | |
| Queen, Patrick | 117 | 79 | 38 | 5.0/24.5 | 9 | 14 | 2 | 1 | 2/11 | 6 | | |
| Clark, Chuck | 101 | 61 | 40 | 0.0/0.0 | 0 | 0 | 1 | 1 | 0/0 | 4 | | |
| Smith, Roquan | 86 | 51 | 35 | 2.0/8.0 | 7 | 1 | 0 | 0 | 1/19 | 3 | | |
| Humphrey, Marlon | 71 | 53 | 18 | 3.0/14.0 | 3 | 4 | 2 | 1 | 3/26 | 7 | | |
| Williams, Marcus | 61 | 44 | 17 | 0.0/0.0 | 2 | 0 | 1 | 0 | 4/33 | 8 | | |
| Hamilton, Kyle | 55 | 41 | 14 | 2.0/15.0 | 4 | 5 | 0 | 1 | 0/0 | 5 | | |
| Washington, Broderick | 49 | 25 | 24 | 1.0/8.0 | 2 | 4 | 0 | 0 | 0/0 | 6 | | |
| Peters, Marcus | 47 | 35 | 12 | 1.0/12.0 | 2 | 1 | 2 | 2 | 1/8 | 6 | | |
| Oweh, Odafe | 43 | 30 | 13 | 3.0/23.5 | 7 | 11 | 1 | 1 | 0/0 | 0 | | |
| Madubuike, Justin | 42 | 25 | 17 | 5.5/20.5 | 8 | 9 | 0 | 0 | 0/0 | 3 | | |
| Campbell, Calais | 36 | 18 | 18 | 5.5/48.5 | 4 | 14 | 0 | 2 | 0/0 | 2 | | |
| Stephens, Brandon | 36 | 30 | 6 | 0.5/3.0 | 0 | 1 | 0 | 0 | 0/0 | 7 | | |
| Stone, Geno | 35 | 32 | 3 | 0.0/0.0 | 0 | 0 | 1 | 1 | 0/0 | 1 | | |
| Bynes, Josh | 29 | 19 | 10 | 1.0/7.0 | 2 | 1 | 0 | 0 | 1/0 | 2 | | |
| Harrison, Malik | 27 | 19 | 8 | 0.0/0.0 | 1 | 0 | 0 | 0 | 0/0 | 0 | | |
| Pierre-Paul, Jason | 26 | 17 | 9 | 3.0/23.0 | 5 | 3 | 0 | 0 | 1/3 | 5 | | |
| Jones, Travis | 24 | 14 | 10 | 1.0/6.0 | 1 | 2 | 0 | 0 | 0/0 | 1 | | |
| Williams, Damarion | 22 | 14 | 8 | 0.0/0.0 | 1 | 0 | 0 | 0 | 0/0 | 2 | | |
| Houston, Justin | 21 | 14 | 7 | 9.5/63.0 | 7 | 17 | 0 | 1 | 1/5 | 1 | | |
| Urban, Brent | 21 | 10 | 11 | 1.0/9.0 | 2 | 1 | 0 | 0 | 0/0 | 3 | | |
| Bowser, Tyus | 13 | 8 | 5 | 2.0/8.0 | 3 | 4 | 0 | 1 | 0/0 | 2 | | |
| Pierce, Michael | 6 | 4 | 2 | 0.0/0.0 | 0 | 1 | 0 | 1 | 0/0 | 0 | | |
| Armour-Davis, Jalyn | 5 | 3 | 2 | 0.0/0.0 | 1 | 0 | 0 | 0 | 0/0 | 1 | | |
| Copeland, Brandon | 5 | 2 | 3 | 1.0/7.0 | 1 | 1 | 0 | 0 | 0/0 | 0 | | |
| Worley, Daryl | 5 | 4 | 1 | 0.0/0.0 | 1 | 0 | 0 | 0 | 0/0 | 2 | | |
| Kennard, Devon | 4 | 4 | 0 | 0.0/0.0 | 1 | 0 | 0 | 0 | 0/0 | 0 | | |
| Klein, A.J. | 4 | 3 | 1 | 0.0/0.0 | 1 | 0 | 0 | 0 | 0/0 | 0 | | |
| Nichols, Rayshad | 4 | 1 | 3 | 0.0/0.0 | 0 | 0 | 0 | 0 | 0/0 | 0 | | |
| Fuller, Kyle | 3 | 3 | 0 | 0.0/0.0 | 0 | 0 | 0 | 0 | 0/0 | 0 | | |
| Mack, Isaiah | 3 | 1 | 2 | 0.0/0.0 | 1 | 0 | 0 | 0 | 0/0 | 0 | | |
| Attaochu, Jeremiah | 2 | 2 | 0 | 0.0/0.0 | 1 | 0 | 0 | 0 | 0/0 | 0 | | |
| Means, Steven | 1 | 1 | 0 | 0.0/0.0 | 0 | 0 | 0 | 0 | 0/0 | 0 | | |
| Ojabo, David | 1 | 1 | 0 | 1.0/5.0 | 0 | 1 | 0 | 1 | 0/0 | 0 | | |
| Washington, Ar'Darius | 1 | 1 | 0 | 0.0/0.0 | 0 | 0 | 0 | 0 | 0/0 | 0 | | |
| Welch, Kristian | 1 | 1 | 0 | 0.0/0.0 | 0 | 0 | 0 | 0 | 0/0 | 0 | | |
| (group) | | | | 0.0/0.0 | | | | - | / | | | |
| TOTALS | 1,007 | 670 | 337 | 48.0/305.0 | 77 | 95 | 10 | 14 | 14/105 | 77 | | |
| | | | | | | | | | | | | |

 $ASST-Assist, TFL=Tackle \ for \ a \ Loss, Int.=Interception, FR=Fumble \ Recovery, FF=Forced \ Fumble, PD=Pass \ Defense$

| 2022 RAVENS SPECIAL TEAMS | | | | | | | | | | | |
|---------------------------|------|------|-------|--|--|--|--|--|--|--|--|
| PLAYER | TTL. | SOLO | ASST. | | | | | | | | |
| Hamilton, Kyle | 7 | 5 | 2 | | | | | | | | |
| Hill, Justice | 6 | 6 | 0 | | | | | | | | |
| Phillips, Del'Shawn | 5 | 3 | 2 | | | | | | | | |
| Harrison, Malik | 4 | 1 | 3 | | | | | | | | |
| Moore, Nick | 4 | 2 | 2 | | | | | | | | |
| Proche II, James | 3 | 0 | 3 | | | | | | | | |
| Seymour, Kevon | 3 | 3 | 0 | | | | | | | | |
| Stone, Geno | 3 | 2 | 1 | | | | | | | | |
| Worley, Daryl | 3 | 2 | 1 | | | | | | | | |
| Oliver, Josh | 2 | 1 | 1 | | | | | | | | |
| Ross, Josh | 2 | 1 | 1 | | | | | | | | |
| Tucker, Justin | 2 | 1 | 1 | | | | | | | | |
| Welch, Kristian | 2 | 2 | 0 | | | | | | | | |
| Williams, Damarion | 2 | 1 | 1 | | | | | | | | |
| Armour-Davis, Jalyn | 1 | 1 | 0 | | | | | | | | |
| Boyle, Nick | 1 | 0 | 1 | | | | | | | | |
| Isabella, Andy | 1 | 1 | 0 | | | | | | | | |
| Klein, A.J. | 1 | 1 | 0 | | | | | | | | |
| Stephens, Brandon | 1 | 1 | 0 | | | | | | | | |
| Victor, Binjimen | 1 | 1 | 0 | | | | | | | | |
| Wallace, Tylan | 1 | 1 | 0 | | | | | | | | |
| Washington, Ar'Darius | 1 | 1 | 0 | | | | | | | | |
| Webb, Raleigh | 1 | 0 | 1 | | | | | | | | |
| TOTALS | 57 | 37 | 20 | | | | | | | | |

| | DEFENSIVE STATS BY RANK | | | | | | | | | | | | |
|-----------------------|-------------------------|--------------------|-----|-----------------------|-----|-----------------------|-----|-----------------------|-----|--|--|--|--|
| SACKS | | INTERCEPTION | S | TACKLES FOR LOS | S | PASSES DEFENSE |) | QBH | | | | | |
| PLAYER | NO. | PLAYER | NO. | PLAYER | NO. | PLAYER | NO. | PLAYER | NO. | | | | |
| Houston, Justin | 9.5 | Williams, Marcus | 4 | Queen, Patrick | 9 | Williams, Marcus | 8 | Houston, Justin | 17 | | | | |
| Campbell, Calais | 5.5 | Humphrey, Marlon | 3 | Madubuike, Justin | 8 | Humphrey, Marlon | 7 | Campbell, Calais | 14 | | | | |
| Madubuike, Justin | 5.5 | Queen, Patrick | 2 | Houston, Justin | 7 | Stephens, Brandon | 7 | Queen, Patrick | 14 | | | | |
| Queen, Patrick | 5.0 | Bynes, Josh | 1 | Oweh, Odafe | 7 | Peters, Marcus | 6 | Oweh, Odafe | 11 | | | | |
| Humphrey, Marlon | 3.0 | Houston, Justin | 1 | Smith, Roquan | 7 | Queen, Patrick | 6 | Madubuike, Justin | 9 | | | | |
| Oweh, Odafe | 3.0 | Peters, Marcus | 1 | Pierre-Paul, Jason | 5 | Washington, Broderick | 6 | Hamilton, Kyle | 5 | | | | |
| Pierre-Paul, Jason | 3.0 | Pierre-Paul, Jason | 1 | Campbell, Calais | 4 | Hamilton, Kyle | 5 | Bowser, Tyus | 4 | | | | |
| Bowser, Tyus | 2.0 | Smith, Roquan | 1 | Hamilton, Kyle | 4 | Pierre-Paul, Jason | 5 | Humphrey, Marlon | 4 | | | | |
| Hamilton, Kyle | 2.0 | | | Bowser, Tyus | 3 | Clark, Chuck | 4 | Washington, Broderick | 4 | | | | |
| Smith, Roquan | 2.0 | | | Humphrey, Marlon | 3 | Madubuike, Justin | 3 | Pierre-Paul, Jason | 3 | | | | |
| Bynes, Josh | 1.0 | | | Bynes, Josh | 2 | Smith, Roquan | 3 | Jones, Travis | 2 | | | | |
| Copeland, Brandon | 1.0 | | | Peters, Marcus | 2 | Urban, Brent | 3 | Bynes, Josh | 1 | | | | |
| Jones, Travis | 1.0 | | | Urban, Brent | 2 | Bowser, Tyus | 2 | Copeland, Brandon | 1 | | | | |
| Ojabo, David | 1.0 | | | Washington, Broderick | 2 | Bynes, Josh | 2 | Ojabo, David | 1 | | | | |
| Peters, Marcus | 1.0 | | | Williams, Marcus | 2 | Campbell, Calais | 2 | Peters, Marcus | 1 | | | | |
| Urban, Brent | 1.0 | | | Armour-Davis, Jalyn | 1 | Williams, Damarion | 2 | Pierce, Michael | 1 | | | | |
| Washington, Broderick | 1.0 | | | Attaochu, Jeremiah | 1 | Worley, Daryl | 2 | Smith, Roquan | 1 | | | | |
| Stephens, Brandon | 0.5 | | | Copeland, Brandon | 1 | Armour-Davis, Jalyn | 1 | Stephens, Brandon | 1 | | | | |
| | | | | Harrison, Malik | 1 | Houston, Justin | 1 | Urban, Brent | 1 | | | | |
| | | | | Jones, Travis | 1 | Jones, Travis | 1 | | | | | | |
| | | | | Kennard, Devon | 1 | Stone, Geno | 1 | | | | | | |
| | | | | Klein, A.J. | 1 | | | | | | | | |
| | | | | Mack, Isaiah | 1 | | | | | | | | |
| | | | | Williams, Damarion | 1 | | | | | | | | |
| | | | | Worley, Daryl | 1 | | | | | | | | |

| | | | 77.75 |
|------------------|-----|------------------|-------|
| FORCED FUMBL | .ES | FUMBLE RECOVER | RIES |
| PLAYER | NO. | PLAYER | NO. |
| Campbell, Calais | 2 | Humphrey, Marlon | 2 |
| Peters, Marcus | 2 | Peters, Marcus | 2 |
| Bowser, Tyus | 1 | Queen, Patrick | 2 |
| Clark, Chuck | 1 | Clark, Chuck | 1 |
| Hamilton, Kyle | 1 | Oweh, Odafe | 1 |
| Houston, Justin | 1 | Stone, Geno | 1 |
| Humphrey, Marlon | 1 | Williams, Marcus | 1 |
| Ojabo, David | 1 | | |
| Oweh, Odafe | 1 | | |
| Pierce, Michael | 1 | | |
| Queen, Patrick | 1 | | |
| Stone, Geno | 1 | | |

2022 POSTSEASON STATISTICS

| WON 0, LOST 1 | | | | | HEA | D COAC | H: J0H | IN HAR | BAUGH |
|-------------------------|-----|-----|----------|--------|--------|--------|--------|--------|--------|
| | | | d Card P | | | | | | |
| 01/15 L | 17- | -24 | a | t Cinc | innati | | | 6 | 6,399 |
| TEAM STATISTICS | | | | | | | BAL | | OPP. |
| FIRST DOWNS | | | | | | | 23 | | 18 |
| Rushing | | | | | | | 10 | | 5 |
| Passing | | | | | | | 11 | | 11 |
| Penalty | | | | | | | 2 | | 2 |
| Third Down-Made/Att | | | | | | | 3/11 | | 7/13 |
| Third Down Efficiency | | | | | | 2 | 27.3% | | 53.8% |
| Fourth Down-Made/Att | | | | | | | 2/3 | | 0/0 |
| Fourth Down Efficiency | | | | | | (| 56.7% | | 0.0% |
| TOTAL NET YARDS | | | | | | | 364 | | 234 |
| Avg. Per Game | | | | | | | 364.0 | | 234.0 |
| Total Plays | | | | | | | 66 | | 54 |
| Avg. Per Play | | | | | | | 5.5 | | 4.3 |
| NET YARDS RUSHING | | | | | | | 155 | | 51 |
| Avg. Per Game | | | | | | | 155.0 | | 51.0 |
| Total Rushes | | | | | | | 35 | | 18 |
| Avg. Per Rush | | | | | | | 4.4 | | 2.8 |
| NET YARDS PASSING | | | | | | | 209 | | 183 |
| Avg. Per Game | | | | | | | 209.0 | | 183.0 |
| Sacked/Yards Lost | | | | | | | 2/17 | | 4/26 |
| Gross Yards | | | | | | | 226 | | 209 |
| Attempts/Completions | | | | | | 2 | 29/17 | | 32/23 |
| Pct. of Completion | | | | | | | 58.6% | | 71.9% |
| Had Intercepted | | | | | | | 1 | | 0 |
| PUNTS/AVERAGE | | | | | | 3 | /47.3 | | 3/50.3 |
| Net Punting Average | | | | | | | 44.3 | | 41.7 |
| PUNT RETURN/AVG. | | | | | | 2 | /13.0 | | 2/4.5 |
| KICKOFF RETURN/AVG. | | | | | | 3 | /21.7 | | 2/21.0 |
| NTERCEPTION RETURN/AV | G. | | | | | | 0/0.0 | | 1/0.0 |
| PENALTIES/YARDS | | | | | | | 4/36 | | 7/42 |
| FUMBLES/BALL LOST | | | | | | | 2/1 | | 2/1 |
| FOUCHDOWNS | | | | | | | 2 | | 3 |
| Rushing | | | | | | | 0 | | 1 |
| Passing | | | | | | | 2 | | 1 |
| Returns | | | | | | | 0 | | 1 |
| XTRA POINTS/ATTEMPTS | | | | | | | 2/2 | | 1/2 |
| TWO POINT CONVERSION/A | TT. | | | | | | 0/0 | | 1/1 |
| FIELD GOALS/ATTEMPTS | | | | | | | 1/1 | | 1/1 |
| AVG. TIME OF POSSESSION | | | | | | ; | 32:26 | | 27:34 |
| SCORE BY PERIODS | | Q1 | 02 | | Q3 | 04 | | OT | PT |
| TEAM | | 0 | 10 | | 7 | 0 | | 0 | 1 |
| OPPONENTS | | 3 | 6 | | 8 | 7 | | 0 | 2 |
| SCORING | TD | RU | PA | RT | K-PAT | FG | 2PT | s | PT |
| J. Dobbins | 1 | 0 | 1 1 | 0 | 0/0 | 0/0 | 0 | 0 | - FI |
| D. Robinson | 1 | 0 | 1 | 0 | 0/0 | 0/0 | 0 | 0 | |
| J. Tucker | 0 | 0 | 0 | 0 | 2/2 | 1/1 | 0 | 0 | |
| TEAM | 2 | 0 | 2 | 0 | 2/2 | 1/1 | 0 | 0 | 1 |
| | 4 | U | | U | 4/4 | 1/1 | U | U | |

| * RUSHING | | NO. | YDS | | AVG | LONG | | TD |
|--------------------------------|-----|-----|-------|------|-------|-------|----------|-----|
| J. Dobbins | | 13 | 62 | | 4.8 | 15 | <u> </u> | 0 |
| T. Huntley | | 9 | 54 | | 6.0 | 35 | | 0 |
| G. Edwards | | 12 | 39 | | 3.3 | 9 | | 0 |
| M. Andrews | | 1 | 0 | | 0.0 | 0 | | 0 |
| TEAM | | 35 | 155 | | 4.4 | 35 | | 0 |
| OPPONENTS | | 18 | 51 | | 2.8 | 11 | | 1 |
| * RECEIVING | TA | ₹ | NO. | YDS | AVG | LO | NG | TD |
| M. Andrews | 10 |) | 5 | 73 | 14.6 | 2 | 29 | 0 |
| J. Dobbins | ; | 5 | 4 | 43 | 10.8 | 2 | 27 | 1 |
| J. Hill | : | 2 | 2 | 10 | 5.0 | | 9 | 0 |
| J. Oliver | : | 2 | 2 | 26 | 13.0 | 1 | 19 | 0 |
| D. Robinson | : | 3 | 2 | 49 | 24.5 | 4 | l1t | 1 |
| G. Edwards | | 1 | 1 | 13 | 13.0 | 1 | 13 | 0 |
| S. Watkins | ; | 3 | 1 | 12 | 12.0 | 1 | 12 | 0 |
| P. Ricard | : | 2 | 0 | 0 | 0.0 | | 0 | 0 |
| TEAM | 28 | 3 | 17 | 226 | 13.3 | 4 | l1t | 2 |
| OPPONENTS | 32 | 2 | 23 | 209 | 9.1 | 1 | 19 | 1 |
| * INTERCEPTIONS | | NO. | YDS | | AVG | LONG | ; | TD |
| OPPONENTS | | 1 | 0 | | 0.0 | 0 | | 0 |
| * OFFENSIVE FUMBLES | | | FUM | | LST | REC | | TD |
| T. Huntley | | | 1 | | 1 | 1 | | 0 |
| T. Linderbaum | | | 1 | | 0 | 0 | | 0 |
| TEAM | | | 2 | | 1 | 1 | | 0 |
| OPPONENTS | | | 2 | | 1 | 0 | | 0 |
| * PUNTING | NO. | YDS | AVG | NET | TB | IN | LG | В |
| J. Stout | 3 | 142 | 47.3 | 44.3 | 0 | 2 | 53 | 0 |
| TEAM | 3 | 142 | 47.3 | 44.3 | 0 | 2 | 53 | 0 |
| OPPONENTS | 3 | 151 | 50.3 | 41.7 | 0 | 2 | 53 | 0 |
| * PUNT RETURNS | RE | Ī | FC | YDS | AVG | LO | NG | TD |
| J. Proche II | | 2 | 1 | 26 | 13.0 | 1 | 16 | 0 |
| TEAM | - : | 2 | 1 | 26 | 13.0 | 1 | 16 | 0 |
| OPPONENTS | : | 2 | 1 | 9 | 4.5 | | 5 | 0 |
| * KICKOFF RETURNS | I | NO. | YDS | | AVG | LONG | ; | TD |
| J. Hill | | 3 | 65 | | 21.7 | 29 | | 0 |
| TEAM | | 3 | 65 | | 21.7 | 29 | | 0 |
| OPPONENTS | | 2 | 42 | | 21.0 | 26 | | 0 |
| * FIELD GOALS | 1 | -19 | 20-29 | | 30-39 | 40-49 |) | 50+ |
| J. Tucker | | 0/0 | 1/1 | | 0/0 | 0/0 | | 0/0 |
| TEAM | | 0/0 | 1/1 | | 0/0 | 0/0 |) | 0/0 |
| OPPONENTS | | 0/0 | 0/0 | | 1/1 | 0/0 | | 0/0 |
| J. Tucker: (22G) OPP: (39G) | | | | | | | | |

7

2-Pt Conv: TM 0-0, OPP 1-1

| SACKS: 0. Oweh 1.0, J. Houston 1.0, T. Bowser 1.0, B. Washington 0.5, J. Pierre-Paul 0.5, (group) 0.0, TM 4.0, OPP 2.0 | | | | | | | | | | | | | |
|--|-----|-----|-----|------|---------|----|-----|-----|------|------|-----------|--------|--|
| * PASSING | ATT | CMP | YDS | CMP% | YDS/ATT | TD | TD% | INT | INT% | LONG | SACK/LOST | RATING | |
| T. Huntley | 29 | 17 | 226 | 58.6 | 7.8 | 2 | 6.9 | 1 | 3.4 | 41t | 2/17 | 92.0 | |
| TEAM | 29 | 17 | 226 | 58.6 | 7.8 | 2 | 6.9 | 1 | 3.4 | 41t | 2.0/17 | 92.0 | |
| OPPONENTS | 32 | 23 | 209 | 71.9 | 6.5 | 1 | 3.1 | 0 | 0.0 | 19 | 4.0/26 | 99.6 | |

2022 POSTSEASON DEFENSIVE & SPECIAL TEAMS STATISTICS

| | | 202 | 2 POSTSEASON | N BALTIMORE | RAVENS DEFENSIVE S | TATS | | | | |
|-----------------------|-------|------|--------------|-------------|--------------------|------|----|----|-----------|----|
| PLAYER | TOTAL | TKL. | ASST | TFL | SACKS/YDS. | QBH | FR | FF | INT./YDS. | PD |
| Hamilton, Kyle | 9 | 5 | 4 | 0 | 0.0/0.0 | 0 | 1 | 1 | 0/0 | 0 |
| Smith, Roquan | 8 | 3 | 5 | 0 | 0.0/0.0 | 0 | 0 | 0 | 0/0 | 0 |
| Humphrey, Marlon | 6 | 6 | 0 | 0 | 0.0/0.0 | 0 | 0 | 0 | 0/0 | 0 |
| Queen, Patrick | 6 | 4 | 2 | 1 | 0.0/0.0 | 0 | 0 | 0 | 0/0 | 0 |
| Peters, Marcus | 4 | 2 | 2 | 0 | 0.0/0.0 | 0 | 0 | 0 | 0/0 | 1 |
| Bowser, Tyus | 3 | 2 | 1 | 1 | 1.0/9.0 | 3 | 0 | 0 | 0/0 | 0 |
| Clark, Chuck | 3 | 3 | 0 | 0 | 0.0/0.0 | 0 | 0 | 0 | 0/0 | 0 |
| Washington, Broderick | 3 | 1 | 2 | 0 | 0.5/1.0 | 1 | 0 | 0 | 0/0 | 0 |
| Campbell, Calais | 2 | 1 | 1 | 0 | 0.0/0.0 | 1 | 0 | 0 | 0/0 | 0 |
| Madubuike, Justin | 2 | 0 | 2 | 0 | 0.0/0.0 | 0 | 0 | 0 | 0/0 | 0 |
| Oweh, Odafe | 2 | 2 | 0 | 1 | 1.0/6.0 | 1 | 0 | 0 | 0/0 | 0 |
| Williams, Marcus | 2 | 2 | 0 | 0 | 0.0/0.0 | 0 | 0 | 0 | 0/0 | 1 |
| Houston, Justin | 1 | 1 | 0 | 1 | 1.0/9.0 | 1 | 0 | 0 | 0/0 | 0 |
| Jones, Travis | 1 | 0 | 1 | 0 | 0.0/0.0 | 0 | 0 | 0 | 0/0 | 0 |
| Pierre-Paul, Jason | 1 | 0 | 1 | 0 | 0.5/1.0 | 1 | 0 | 0 | 0/0 | 0 |
| Urban, Brent | 1 | 1 | 0 | 0 | 0.0/0.0 | 0 | 0 | 0 | 0/0 | 0 |
| (group) | | | | | 0.0/0.0 | - | | | / | |
| TOTALS | 54 | 33 | 21 | 4 | 4.0/26.0 | 8 | 1 | 1 | 0/0 | 2 |

ASST=Assist, TFL=Tackle for a Loss, Int.=Interception, FR=Fumble Recovery, FF=Forced Fumble, PD=Pass Defense

| 2022 RAV | 2022 RAVENS SPECIAL TEAMS | | | | | | | | | | | | |
|---------------------|---------------------------|------|-------|--|--|--|--|--|--|--|--|--|--|
| PLAYER | TTL. | SOLO | ASST. | | | | | | | | | | |
| Hill, Justice | 1 | 1 | 0 | | | | | | | | | | |
| Phillips, Del'Shawn | 1 | 1 | 0 | | | | | | | | | | |
| Stone, Geno | 1 | 1 | 0 | | | | | | | | | | |
| Welch, Kristian | 1 | 1 | 0 | | | | | | | | | | |
| TOTALS | 4 | 4 | 0 | | | | | | | | | | |

| | DEFENSIVE STATS BY RANK | | | | | | | | | | | | |
|----------------------|-------------------------|--------|-------------------------|-----------------|-----|------------------|-----|----------------------|-----|--|--|--|--|
| SACKS | SACKS INTE | | NTERCEPTIONS TACKLES FO | | | PASSES DEFENS | QBH | | | | | | |
| PLAYER | NO. | PLAYER | NO. | PLAYER | NO. | PLAYER | NO. | PLAYER | NO. | | | | |
| Bowser, Tyus | 1.0 | | | Bowser, Tyus | 1 | Peters, Marcus | 1 | Bowser, Tyus | 3 | | | | |
| Houston, Justin | 1.0 | | | Houston, Justin | 1 | Williams, Marcus | 1 | Campbell, Calais | 1 | | | | |
| Oweh, Odafe | 1.0 | | | Oweh, Odafe | 1 | | | Houston, Justin | 1 | | | | |
| Pierre-Paul, Jason | 0.5 | | | Queen, Patrick | 1 | | | Oweh, Odafe | 1 | | | | |
| Washington, Broderic | ck 0.5 | | | | | | | Pierre-Paul, Jason | 1 | | | | |
| | | | | | | | | Washington, Broderic | k 1 | | | | |

| FORCED FUMBLE | ES | FUMBLE RECOVERI | ES |
|----------------|-----|------------------|-----|
| PLAYER | NO. | O. PLAYER | NO. |
| Hamilton, Kyle | 1 | 1 Hamilton, Kyle | 1 |

2022 PRESEASON STATISTICS

| WON 3, LOST 0 | | | | | HEA | D COACH | I: JOH | IN HAR | BAUGH |
|-------------------------|------|-------------|----|---------|-------|---------|--------|--------|--------|
| 08/11 W | | 3-10 | | ennes | | | | | 4,216 |
| 08/21 W | 24 | l-17 | а | t Arizo | na | | | 60 | 0,924 |
| 08/27 W | 17 | '-15 | ٧ | Vashin | gton | | | 70 | 0,411 |
| TEAM STATISTICS | | | | | | I | BAL | | OPP. |
| FIRST DOWNS | | | | | | | 45 | | 57 |
| Rushing | | | | | | | 14 | | 16 |
| Passing | | | | | | | 30 | | 35 |
| Penalty | | | | | | | 1 | | 6 |
| Third Down-Made/Att | | | | | | 12 | /33 | | 19/43 |
| Third Down Efficiency | | | | | | 36 | .4% | | 44.2% |
| Fourth Down-Made/Att | | | | | | | 1/1 | | 3/7 |
| Fourth Down Efficiency | | | | | | 100 | .0% | | 42.9% |
| TOTAL NET YARDS | | | | | | , | 983 | | 993 |
| Avg. Per Game | | | | | | 32 | 7.7 | | 331.0 |
| Total Plays | | | | | | | 160 | | 193 |
| Avg. Per Play | | | | | | | 6.1 | | 5.1 |
| NET YARDS RUSHING | | | | | | | 226 | | 292 |
| Avg. Per Game | | | | | | | 5.3 | | 97.3 |
| Total Rushes | | | | | | • | 71 | | 73 |
| Avg. Per Rush | | | | | | | 3.2 | | 4.0 |
| NET YARDS PASSING | | | | | | | 757 | | 701 |
| Avg. Per Game | | | | | | | 2.3 | | 233.7 |
| Sacked/Yards Lost | | | | | | | /12 | | 10/54 |
| Gross Yards | | | | | | | 769 | | 755 |
| | | | | | | | | | |
| Attempts/Completions | | | | | | | /68 | | 110/65 |
| Pct. of Completion | | | | | | 80 | .0% | | 59.1% |
| Had Intercepted | | | | | | | 1 | _ | 4 |
| PUNTS/AVERAGE | | | | | | 13/4 | | 1 | 0/54.1 |
| Net Punting Average | | | | | | | 3.8 | | 46.2 |
| PUNT RETURN/AVG. | | | | | | | 9.8 | | 6/9.7 |
| KICKOFF RETURN/AVG. | | | | | | | 1.0 | | 0/25.7 |
| INTERCEPTION RETURN/AV | G. | | | | | | 7.3 | | 1/14.0 |
| PENALTIES/YARDS | | | | | | 22/ | | 2 | 20/159 |
| FUMBLES/BALL LOST | | | | | | | 3/1 | | 1/1 |
| TOUCHDOWNS | | | | | | | 7 | | 4 |
| Rushing | | | | | | | 2 | | 2 |
| Passing | | | | | | | 5 | | 2 |
| Returns | | | | | | | 0 | | 0 |
| EXTRA POINTS/ATTEMPTS | | | | | | | 7/7 | | 3/3 |
| TWO POINT CONVERSION/A | ۱TT. | | | | | | 0/0 | | 0/1 |
| FIELD GOALS/ATTEMPTS | | | | | | | 5/5 | | 5/7 |
| AVG. TIME OF POSSESSION | | | | | | 29 | :19 | | 30:41 |
| * SCORE BY PERIODS | | Q1 | Q2 | | Q3 | Q4 | | OT | PTS |
| TEAM | | 10 | 21 | | 27 | 6 | | 0 | 64 |
| OPPONENTS | | 3 | 16 | | 0 | 23 | | 0 | 42 |
| SCORING | TD | RU | PA | RT | K-PAT | FG | 2PT | S | PTS |
| J. Tucker | 0 | 0 | 0 | 0 | 4/4 | 4/4 | 0 | 0 | 10 |
| T. Badie | 1 | 0 | 1 | 0 | 0/0 | 0/0 | 0 | 0 | (|
| S. Bridges | 1 | 0 | 1 | 0 | 0/0 | 0/0 | 0 | 0 | (|
| A. Brown | 1 | 1 | 0 | 0 | 0/0 | 0/0 | 0 | 0 | (|
| M. Davis | 1 | 1 | 0 | 0 | 0/0 | 0/0 | 0 | 0 | (|
| . Likely | 1 | 0 | 1 | 0 | 0/0 | 0/0 | 0 | 0 | (|
| D. Robinson | 1 | 0 | 1 | 0 | 0/0 | 0/0 | 0 | 0 | (|
| | 1 | 0 | 1 | 0 | 0/0 | 0/0 | 0 | 0 | (|
| R. Webb | | 0 | 0 | 0 | 2/2 | 1/1 | 0 | 0 | |
| R. Webb C. Dicker | 0 | U | U | U | 4/4 | 1/1 | | | |
| C. Dicker | 0 | 0 | 0 | 0 | 1/1 | 0/0 | 0 | 0 | |
| | | | | | | | | | 64 |

| * RUSHING | NO. | YDS | | AVG | LONG | TD |
|--|--|---|---|--|---|---|
| T. Badie | 23 | 65 | | 2.8 | 12 | 0 |
| N. McCrary | 10 | 41 | | 4.1 | 21 | 0 |
| M. Davis | 13 | 40 | | 3.1 | 9 | 1 |
| T. Huntley | 5 | 26 | | 5.2 | 14 | 0 |
| A. Brown | 5 | 22 | | 4.4 | 9 | 1 |
| C. Clement | 4 | 17 | | 4.3 | 8 | 0 |
| J. Hill | 8 | 16 | | 2.0 | 8 | 0 |
| B. Hundley | 2 | 3 | | 1.5 | 3 | 0 |
| T. Wallace | 1 | -4 | | -4.0 | -4 | 0 |
| TEAM | 71 | 226 | | 3.2 | 21 | 2 |
| OPPONENTS | 73 | 292 | | 4.0 | 29 | 2 |
| * RECEIVING | TAR | NO. | YDS | AVG | LONG | TD |
| I. Likely | 12 | 12 | 144 | 12.0 | 31 | 1 |
| M. Polk | 11 | 8 | 72 | 9.0 | 23 | 0 |
| B. Victor | 11 | 8 | 104 | 13.0 | 50 | 0 |
| S. Bridges | 10 | 6 | 78 | 13.0 | 38 | 1 |
| J. Oliver | 5 | 5 | 58 | 11.6 | 24 | 0 |
| T. Badie | 5 | 4 | 14 | 3.5 | 9 | 1 |
| D. Robinson | 6 | 4 | 135 | 33.8 | 67t | 1 |
| R. Webb | 5 | 4 | 88 | 22.0 | 38t | 1 |
| B. Mason | 3 | 3 | 10 | 3.3 | 4 | 0 |
| N. McCrary | 3 | 3 | 8 | 2.7 | 7 | 0 |
| , | 2 | 2 | 0 | 0.0 | 4 | 0 |
| N. Boyle | 3 | | | | | |
| B. Gaither | | 2 | 18 | 9.0 | 10 | 0 |
| J. Moore | 2 | 2 | 15 | 7.5 | 9 | 0 |
| M. Davis | 1 | 1 | 5 | 5.0 | 5 | 0 |
| J. Hill | 1 | 1 | 8 | 8.0 | 8 | 0 |
| P. Ricard | 1 | 1 | 1 | 1.0 | 1 | 0 |
| T. Wallace | 2 | 1 | 3 | 3.0 | 3 | 0 |
| D. Williams | 1 | 1 | 8 | 8.0 | 8 | 0 |
| C. Clement | 1 | 0 | 0 | 0.0 | 0 | 0 |
| TEAM | 85 | 68 | 769 | 11.3 | 67t | 5 |
| OPPONENTS | 106 | 65 | 755 | 11.6 | 48 | 2 |
| * INTERCEPTIONS | | | | | | |
| " INTERCEPTIONS | NO. | YDS | | AVG | LONG | TD |
| D. Williams | 1 | 29 | | AVG 29.0 | 29 | 0 |
| | | | | | | |
| D. Williams | 1 | 29 | | 29.0 | 29 | 0 0 0 |
| D. Williams G. Stone | 1 1 | 29 0 | | 29.0 0.0 | 29 0 | 0 0 |
| D. Williams G. Stone K. Fuller | 1 1 1 | 29 0 0 | | 29.0 0.0 0.0 | 29 0 0 | 0 0 0 0 |
| D. Williams G. Stone K. Fuller D. Worley | 1 1 1 1 | 29 0 0 0 | | 29.0 0.0 0.0 0.0 | 29 0 0 0 | 0 0 0 0 |
| D. Williams G. Stone K. Fuller D. Worley TEAM OPPONENTS | 1 1 1 1 4 | 29 0 0 0 29 14 | | 29.0 0.0 0.0 0.0 7.3 | 29 0 0 0 29 14 | 0 0 0 0 0 |
| D. Williams G. Stone K. Fuller D. Worley TEAM OPPONENTS * OFFENSIVE FUMBLES | 1 1 1 1 4 | 29 0 0 0 29 14 | | 29.0 0.0 0.0 0.0 7.3 14.0 | 29 0 0 0 29 14 REC | 0 0 0 0 0 |
| D. Williams G. Stone K. Fuller D. Worley TEAM OPPONENTS * OFFENSIVE FUMBLES B. Hundley | 1 1 1 1 4 | 29 0 0 0 29 14 FUM | ı | 29.0 0.0 0.0 0.0 7.3 14.0 | 29 0 0 0 29 14 REC 0 | 0 0 0 0 0 0 TD |
| D. Williams G. Stone K. Fuller D. Worley TEAM OPPONENTS * OFFENSIVE FUMBLES B. Hundley T. Huntley | 1 1 1 1 4 | 29 0 0 0 29 14 FUM | L | 29.0 0.0 0.0 0.0 7.3 14.0 ST | 29 0 0 0 29 14 REC 0 | 0 0 0 0 0 0 TD 0 |
| D. Williams G. Stone K. Fuller D. Worley TEAM OPPONENTS * OFFENSIVE FUMBLES B. Hundley T. Huntley A. Brown | 1 1 1 1 4 | 29 0 0 29 14 FUM 1 1 | L | 29.0 0.0 0.0 0.0 7.3 14.0 ST 1 | 29 0 0 0 29 14 REC 0 1 | 0 0 0 0 0 0 TD 0 |
| D. Williams G. Stone K. Fuller D. Worley TEAM OPPONENTS * OFFENSIVE FUMBLES B. Hundley T. Huntley A. Brown TEAM | 1 1 1 1 4 | 29 0 0 29 14 FUM 1 1 1 | | 29.0 0.0 0.0 0.0 7.3 14.0 ST 1 0 0 | 29 0 0 0 29 14 REC 0 1 | 0 0 0 0 0 0 TD 0 0 |
| D. Williams G. Stone K. Fuller D. Worley TEAM OPPONENTS * OFFENSIVE FUMBLES B. Hundley T. Huntley A. Brown TEAM OPPONENTS | 1 1 1 1 1 4 1 | 29 0 0 29 14 FUM 1 1 1 3 | | 29.0 0.0 0.0 0.0 7.3 14.0 ST 1 0 0 1 | 29 0 0 29 14 REC 0 1 1 2 | 0 0 0 0 0 0 0 0 0 0 0 0 0 |
| D. Williams G. Stone K. Fuller D. Worley TEAM OPPONENTS * OFFENSIVE FUMBLES B. Hundley T. Huntley A. Brown TEAM OPPONENTS * PUNTING | 1 1 1 1 4 1 | 29 0 0 29 14 FUM 1 1 1 3 1 AVG | NET | 29.0 0.0 0.0 0.0 7.3 14.0 ST 1 0 0 1 1 | 29 0 0 0 29 14 REC 0 1 1 2 0 | 0 0 0 0 0 0 TD 0 0 0 |
| D. Williams G. Stone K. Fuller D. Worley TEAM OPPONENTS * OFFENSIVE FUMBLES B. Hundley T. Huntley A. Brown TEAM OPPONENTS * PUNTING J. Stout | 1 1 1 1 4 1 1 No. YDS 7 345 | 29 0 0 0 29 14 FUM 1 1 1 3 1 AVG 49.3 | NET 47.0 | 29.0 0.0 0.0 0.0 7.3 14.0 ST 1 0 0 1 1 TB 0 | 29 0 0 29 14 REC 0 1 1 2 0 IN L0 | 0 0 0 0 0 0 0 0 0 0 0 0 0 0 0 0 0 0 0 |
| D. Williams G. Stone K. Fuller D. Worley TEAM OPPONENTS * OFFENSIVE FUMBLES B. Hundley T. Huntley A. Brown TEAM OPPONENTS * PUNTING J. Stout C. Dicker | 1 1 1 1 4 1 1 No. YDS 7 345 6 283 | 29 0 0 29 14 FUM 1 1 1 3 1 AVG 49.3 | NET 47.0 40.2 | 29.0 0.0 0.0 0.0 7.3 14.0 ST 1 0 0 1 1 TB 0 | 29 0 0 29 14 REC 0 1 1 2 0 IN LC 4 55 2 5 | 0 0 0 0 0 0 0 0 0 0 0 0 0 0 0 0 0 0 0 |
| D. Williams G. Stone K. Fuller D. Worley TEAM OPPONENTS * OFFENSIVE FUMBLES B. Hundley T. Huntley A. Brown TEAM OPPONENTS * PUNTING J. Stout C. Dicker TEAM | NO. YDS 7 345 6 283 13 628 | 29 0 0 29 14 FUM 1 1 1 3 1 AVG 49.3 47.2 | NET 47.0 40.2 43.8 | 29.0 0.0 0.0 0.0 7.3 14.0 ST 1 0 0 1 1 TB 0 0 | 29 0 0 29 14 REC 0 1 1 2 0 IN L0 4 556 2 5 6 56 | 0 0 0 0 0 0 0 0 0 0 0 0 0 0 0 0 0 0 0 |
| D. Williams G. Stone K. Fuller D. Worley TEAM OPPONENTS * OFFENSIVE FUMBLES B. Hundley T. Huntley A. Brown TEAM OPPONENTS * PUNTING J. Stout C. Dicker TEAM OPPONENTS | NO. YDS 7 345 6 283 13 628 10 541 | 29 0 0 29 14 FUM 1 1 1 3 1 AVG 49.3 47.2 48.3 54.1 | NET 47.0 40.2 43.8 46.2 | 29.0 0.0 0.0 0.0 7.3 14.0 ST 1 0 0 0 1 1 TB 0 0 2 | 29 0 0 29 14 REC 0 1 1 2 0 IN L0 4 55 2 5 6 5 5 66 | 0 0 0 0 0 0 0 0 0 0 0 0 0 0 0 0 0 0 0 |
| D. Williams G. Stone K. Fuller D. Worley TEAM OPPONENTS * OFFENSIVE FUMBLES B. Hundley T. Huntley A. Brown TEAM OPPONENTS * PUNTING J. Stout C. Dicker TEAM OPPONENTS * PUNT RETURNS | NO. YDS 7 345 6 283 13 628 10 541 | 29 0 0 29 14 FUM 1 1 3 1 47.2 48.3 54.1 FC | NET 47.0 40.2 43.8 46.2 YDS | 29.0 0.0 0.0 0.0 7.3 14.0 ST 1 0 0 1 1 TB 0 0 0 2 | 29 0 0 29 14 REC 0 1 1 2 0 IN LC 4 55 5 6 56 5 60 | 0 0 0 0 0 0 0 0 0 0 0 0 0 0 0 0 0 0 0 |
| D. Williams G. Stone K. Fuller D. Worley TEAM OPPONENTS * OFFENSIVE FUMBLES B. Hundley T. Huntley A. Brown TEAM OPPONENTS * PUNTING J. Stout C. Dicker TEAM OPPONENTS * PUNT RETURNS D. Williams | NO. YDS 7 345 6 283 13 628 10 541 RET 2 | 29 0 0 29 14 FUM 1 1 3 1 WG 49.3 47.2 48.3 54.1 FC | NET 47.0 40.2 43.8 46.2 YDS 39 | 29.0 0.0 0.0 0.0 7.3 14.0 ST 1 0 0 1 1 TB 0 0 2 AVG 19.5 | 29 0 0 29 14 REC 0 1 1 2 0 IN LO 4 56 2 5 6 55 5 66 | 0 0 0 0 0 0 0 0 0 0 0 0 0 0 0 0 0 0 0 |
| D. Williams G. Stone K. Fuller D. Worley TEAM OPPONENTS * OFFENSIVE FUMBLES B. Hundley T. Huntley A. Brown TEAM OPPONENTS * PUNTING J. Stout C. Dicker TEAM OPPONENTS * PUNT RETURNS D. Williams D. Robinson | NO. YDS 7 345 6 283 13 628 10 541 RET 2 | 29 0 0 29 14 FUM 1 1 3 1 AVG 49.3 47.2 48.3 54.1 FC 1 0 | NET 47.0 40.2 43.8 46.2 YDS 39 0 | 29.0 0.0 0.0 0.0 7.3 14.0 ST 1 0 0 1 1 TB 0 0 0 2 AVG 19.5 0.0 | 29 0 0 29 14 REC 0 1 1 2 0 IN L0 4 55 2 55 6 56 5 66 5 66 | 0 0 0 0 0 0 0 0 0 0 0 0 0 0 0 0 0 0 0 |
| D. Williams G. Stone K. Fuller D. Worley TEAM OPPONENTS * OFFENSIVE FUMBLES B. Hundley T. Huntley A. Brown TEAM OPPONENTS * PUNTING J. Stout C. Dicker TEAM OPPONENTS * PUNT RETURNS D. Williams D. Wolinson TEAM | NO. YDS 7 345 6 283 13 628 10 541 RET 2 2 | 29 0 0 0 29 14 FUM 1 1 3 1 AVG 49.3 47.2 48.3 54.1 FC | NET 47.0 40.2 43.8 46.2 YDS 39 0 | 29.0 0.0 0.0 0.0 7.3 14.0 ST 1 0 0 1 1 TB 0 0 0 2 AVG 19.5 0.0 9.8 | 29 0 0 0 29 14 REC 0 1 1 2 0 IN L0 4 56 2 55 6 55 5 66 | 0 0 0 0 0 0 0 0 0 0 0 0 0 0 0 0 0 0 0 |
| D. Williams G. Stone K. Fuller D. Worley TEAM OPPONENTS * OFFENSIVE FUMBLES B. Hundley T. Huntley A. Brown TEAM OPPONENTS * PUNTING J. Stout C. Dicker TEAM OPPONENTS * PUNT RETURNS D. Williams D. Robinson | NO. YDS 7 345 6 283 13 628 10 541 RET 2 4 | 29 0 0 29 14 FUM 1 1 3 1 AVG 49.3 47.2 48.3 54.1 FC 1 0 | NET 47.0 40.2 43.8 46.2 YDS 39 0 | 29.0 0.0 0.0 0.0 7.3 14.0 ST 1 0 0 1 1 TB 0 0 0 2 AVG 19.5 0.0 | 29 0 0 29 14 REC 0 1 1 2 0 IN L0 4 55 2 55 6 56 5 66 5 66 | 0 0 0 0 0 0 0 0 0 0 0 0 0 0 0 0 0 0 0 |
| D. Williams G. Stone K. Fuller D. Worley TEAM OPPONENTS * OFFENSIVE FUMBLES B. Hundley T. Huntley A. Brown TEAM OPPONENTS * PUNTING J. Stout C. Dicker TEAM OPPONENTS * PUNT RETURNS D. Williams D. Wolinson TEAM | NO. YDS 7 345 6 283 13 628 10 541 RET 2 2 | 29 0 0 0 29 14 FUM 1 1 3 1 AVG 49.3 47.2 48.3 54.1 FC | NET 47.0 40.2 43.8 46.2 YDS 39 0 | 29.0 0.0 0.0 0.0 7.3 14.0 ST 1 0 0 1 1 TB 0 0 0 2 AVG 19.5 0.0 9.8 | 29 0 0 0 29 14 REC 0 1 1 2 0 IN L0 4 56 2 55 6 55 5 66 | 0 0 0 0 0 0 0 0 0 0 0 0 0 0 0 0 0 0 0 |
| D. Williams G. Stone K. Fuller D. Worley TEAM OPPONENTS * OFFENSIVE FUMBLES B. Hundley T. Huntley A. Brown TEAM OPPONENTS * PUNTING J. Stout C. Dicker TEAM OPPONENTS * PUNT RETURNS D. Williams D. Robinson TEAM OPPONENTS | NO. YDS 7 345 6 283 13 628 10 541 RET 2 4 | 29 0 0 0 29 14 FUM 1 1 3 1 AVG 49.3 47.2 48.3 54.1 FC 1 0 | NET 47.0 40.2 43.8 46.2 YDS 39 0 | 29.0 0.0 0.0 0.0 7.3 14.0 ST 1 0 0 1 1 TB 0 0 0 2 AVG 19.5 0.0 9.8 9.7 | 29 0 0 0 29 14 REC 0 1 1 2 0 IN L0 4 56 2 55 6 55 5 66 27 2 2 27 15 | 0 0 0 0 0 0 0 0 0 0 0 0 0 0 0 0 0 0 0 |
| D. Williams G. Stone K. Fuller D. Worley TEAM OPPONENTS * OFFENSIVE FUMBLES B. Hundley T. Huntley A. Brown TEAM OPPONENTS * PUNTING J. Stout C. Dicker TEAM OPPONENTS * PUNT RETURNS D. Williams D. Robinson TEAM OPPONENTS * KICKOFF RETURNS | NO. YDS 7 345 6 283 13 628 10 541 RET 2 4 6 | 29 0 0 0 29 14 FUM 1 1 1 3 1 AVG 49.3 47.2 48.3 54.1 FC 1 0 1 3 | NET 47.0 40.2 43.8 46.2 YDS 39 0 | 29.0 0.0 0.0 0.0 7.3 14.0 ST 1 0 0 1 1 TB 0 0 0 2 AVG 9.8 9.7 | 29 0 0 29 14 REC 0 1 1 2 0 IN L(4 5; 2 5 6 5 6 5 5 6 1 1 2 1 1 2 1 1 2 5 5 5 6 6 5 6 6 6 7 7 8 8 8 8 8 8 8 8 8 8 8 8 8 | 0 0 0 0 0 0 0 0 0 0 0 0 0 0 0 0 0 0 0 |
| D. Williams G. Stone K. Fuller D. Worley TEAM OPPONENTS * OFFENSIVE FUMBLES B. Hundley T. Huntley A. Brown TEAM OPPONENTS * PUNTING J. Stout C. Dicker TEAM OPPONENTS * PUNTING D. Williams D. Williams D. Robinson TEAM OPPONENTS * KICKOFF RETURNS T. Badie | NO. YDS 7 345 6 283 13 628 10 541 RET 2 2 4 6 | 29 0 0 29 14 FUM 1 1 1 3 1 AVG 49.3 47.2 48.3 54.1 FC 1 0 1 3 3 | NET 47.0 40.2 43.8 46.2 YDS 39 0 | 29.0 0.0 0.0 0.0 7.3 14.0 ST 1 0 0 1 1 TB 0 0 2 AVG 19.5 0.0 9.8 9.7 | 29 0 0 29 14 REC 0 1 1 2 0 IN L0 4 55 2 5 6 5 5 66 LONG 27 2 27 15 | 0 0 0 0 0 0 0 0 0 0 0 0 0 0 0 0 0 0 0 |
| D. Williams G. Stone K. Fuller D. Worley TEAM OPPONENTS * OFFENSIVE FUMBLES B. Hundley T. Huntley A. Brown TEAM OPPONENTS * PUNTING J. Stout C. Dicker TEAM OPPONENTS * PUNT RETURNS D. Williams D. Robinson TEAM OPPONENTS * KICKOFF RETURNS T. Badie C. Clement | NO. YDS 7 345 6 283 13 628 10 541 RET 2 2 4 6 NO. 4 1 | 29 0 0 29 14 FUM 1 1 1 3 1 1 AVG 49.3 47.2 48.3 54.1 FC 1 0 1 3 7 1 8 7 | NET 47.0 40.2 43.8 46.2 YDS 39 0 | 29.0 0.0 0.0 0.0 7.3 14.0 ST 1 0 0 1 1 TB 0 0 0 2 AVG 19.5 0.0 9.8 9.7 | 29 0 0 29 14 REC 0 1 1 2 0 IN LC 4 55 5 6 56 5 65 5 66 LONG 27 2 27 15 LONG 24 18 | 0 0 0 0 0 0 0 0 0 0 0 0 0 0 0 0 0 0 0 |
| D. Williams G. Stone K. Fuller D. Worley TEAM OPPONENTS * OFFENSIVE FUMBLES B. Hundley T. Huntley A. Brown TEAM OPPONENTS * PUNTING J. Stout C. Dicker TEAM OPPONENTS * PUNT RETURNS D. Williams D. Robinson TEAM OPPONENTS * KICKOFF RETURNS T. Badie C. Clement TEAM OPPONENTS | NO. YDS 7 345 6 283 13 628 10 541 RET 2 2 4 6 NO. 4 1 5 10 | 29 0 0 0 29 14 FUM 1 1 1 3 1 AVG 49.3 47.2 48.3 54.1 FC 1 0 1 3 YDS 87 18 18 19 19 19 19 19 19 19 19 19 19 19 19 19 | NET 47.0 40.2 43.8 46.2 YDS 39 0 58 | 29.0 0.0 0.0 0.0 7.3 14.0 ST 1 0 0 1 1 TB 0 0 2 AVG 19.5 0.0 9.8 9.7 AVG 21.8 18.0 25.7 | 29 0 0 0 29 14 REC 0 1 1 2 0 IN LO 4 55 2 55 5 6 56 5 6 56 5 5 65 5 LONG 27 27 15 LONG 24 18 24 48 | 0 0 0 0 0 0 0 0 0 0 0 0 0 0 0 0 0 0 0 |
| D. Williams G. Stone K. Fuller D. Worley TEAM OPPONENTS * OFFENSIVE FUMBLES B. Hundley T. Huntley A. Brown TEAM OPPONENTS * PUNTING J. Stout C. Dicker TEAM OPPONENTS * PUNT RETURNS D. Williams D. Robinson TEAM OPPONENTS * KICKOFF RETURNS T. Badie C. Clement TEAM OPPONENTS * FIELD GOALS | NO. YDS 7 345 6 283 13 628 10 541 RET 2 2 4 6 NO. 4 1 5 10 | 29 0 0 0 29 14 FUM 1 1 1 3 1 AVG 49.3 47.2 48.3 54.1 FC 1 0 1 3 YDS 87 185 205 205 205 205 205 205 205 205 205 20 | NET 47.0 40.2 43.8 46.2 YDS 39 0 58 | 29.0 0.0 0.0 0.0 0.0 7.3 14.0 ST 1 0 0 1 1 TB 0 0 0 2 AVG 19.5 0.0 9.8 9.7 AVG 21.8 21.0 25.7 30-39 | 29 0 0 29 14 REC 0 1 1 2 0 IN LO 4 5 6 5 6 5 5 6 5 5 6 1 1 2 2 5 6 5 5 5 6 5 5 5 6 1 1 1 1 1 1 1 1 1 1 1 1 1 | 0 0 0 0 0 0 0 0 0 0 0 0 0 0 0 0 0 0 0 |
| D. Williams G. Stone K. Fuller D. Worley TEAM OPPONENTS * OFFENSIVE FUMBLES B. Hundley T. Huntley A. Brown TEAM OPPONENTS * PUNTING J. Stout C. Dicker TEAM OPPONENTS * PUNT RETURNS D. Williams D. Robinson TEAM OPPONENTS * KICKOFF RETURNS T. Badie C. Clement TEAM OPPONENTS * FIELD GOALS J. Tucker | NO. YDS 7 345 6 283 13 628 10 541 RET 2 2 4 6 NO. 4 1 5 10 1-19 0/0 | 29 0 0 0 29 14 FUM 1 1 3 1 AVG 49.3 47.2 48.3 54.1 FC 1 0 1 3 YDS 87 18 10 10 10 10 10 10 10 10 10 10 | NET 47.0 40.2 43.8 46.2 YDS 39 0 58 | 29.0 0.0 0.0 0.0 0.0 1 1 TB 0 0 0 2 AVG 19.5 0.0 9.8 9.7 AVG 21.8 18.0 25.7 30-39 0/0 | 29 0 0 29 14 REC 0 1 1 2 0 IN L0 4 55 2 5 6 5 5 6 5 5 5 6 5 5 5 6 5 5 5 6 5 5 6 8 2 2 2 2 2 2 2 4 8 8 8 8 8 8 8 8 8 8 8 8 8 | 0 0 0 0 0 0 0 0 0 0 0 0 0 0 0 0 0 0 0 |
| D. Williams G. Stone K. Fuller D. Worley TEAM OPPONENTS * OFFENSIVE FUMBLES B. Hundley T. Huntley A. Brown TEAM OPPONENTS * PUNTING J. Stout C. Dicker TEAM OPPONENTS * PUNT RETURNS D. Williams D. Robinson TEAM OPPONENTS * KICKOFF RETURNS T. Badie C. Clement TEAM OPPONENTS * FIELD GOALS J. Tucker C. Dicker | NO. YDS 7 345 6 283 13 628 10 541 RET 2 4 6 NO. 4 1 5 10 1-19 0/0 0/0 | 29 0 0 0 29 14 FUM 1 1 1 3 1 AVG 49.3 47.2 48.3 54.1 FC 1 0 1 3 YDS 87 18 105 25/2 2/2 0/0 | NET 47.0 40.2 43.8 46.2 YDS 39 0 58 | 29.0 0.0 0.0 0.0 0.0 7.3 14.0 ST 1 0 0 1 1 TB 0 0 2 AVG 19.5 0.0 9.8 9.7 AVG 21.8 18.0 21.0 25.7 30-39 0/0 1/1 | 29 0 0 29 14 REC 0 1 1 2 0 IN L(4 5; 2 5; 6 5; 6 5; 6 5; 5 6 1 1 2 2 7 1 1 2 2 7 1 1 2 5 5 6 6 5 6 6 7 1 1 2 2 7 1 1 2 2 7 1 1 2 2 4 1 1 2 4 1 1 2 4 1 1 2 4 1 1 2 4 1 1 2 4 1 1 2 4 1 1 2 4 1 1 2 4 1 1 2 4 1 1 2 4 1 1 1 2 4 1 1 2 4 1 1 2 4 1 1 2 4 4 4 4 4 4 4 4 4 4 4 4 4 | 0 0 0 0 0 0 0 0 0 0 0 0 0 0 0 0 0 0 0 |
| D. Williams G. Stone K. Fuller D. Worley TEAM OPPONENTS * OFFENSIVE FUMBLES B. Hundley T. Huntley A. Brown TEAM OPPONENTS * PUNTING J. Stout C. Dicker TEAM OPPONENTS * PUNTING D. Williams D. Robinson TEAM OPPONENTS * KICKOFF RETURNS T. Badie C. Clement TEAM OPPONENTS * FIELD GOALS J. Tucker C. Dicker TEAM OPPONENTS | NO. YDS 7 345 6 283 13 628 10 541 RET 2 2 4 6 NO. 4 1 5 10 1-19 0/0 0/0 0/0 | 29 0 0 0 29 14 FUM 1 1 1 3 1 AVG 49.3 47.2 48.3 54.1 FC 1 3 YDS 87 18 105 257 20-29 2/2 0/0 2/2 | NET 47.0 40.2 43.8 46.2 YDS 39 0 58 | 29.0 0.0 0.0 0.0 0.0 7.3 14.0 ST 1 0 0 0 1 1 TB 0 0 0 2 AVG 19.5 0.0 9.8 9.7 AVG 21.8 18.0 22.0 21.0 25.7 21.0 25.7 27.0 27 | 29 0 0 0 29 14 REC 0 1 1 2 0 IN LONG 27 2 27 15 LONG 24 18 24 18 24 48 40-49 2/2 0/0 2/2 | 0 0 0 0 0 0 0 0 0 0 0 0 0 0 0 0 0 0 0 |
| D. Williams G. Stone K. Fuller D. Worley TEAM OPPONENTS * OFFENSIVE FUMBLES B. Hundley T. Huntley A. Brown TEAM OPPONENTS * PUNTING J. Stout C. Dicker TEAM OPPONENTS * PUNT RETURNS D. Williams D. Robinson TEAM OPPONENTS * KICKOFF RETURNS T. Badie C. Clement TEAM OPPONENTS * FIELD GOALS J. Tucker C. Dicker | NO. YDS 7 345 6 283 13 628 10 541 RET 2 2 4 6 NO. 4 1 5 10 1-19 0/0 0/0 0/0 0/0 | 29 0 0 29 14 FUM 1 1 1 3 1 AVG 49.3 47.2 48.3 54.1 FC 1 3 YDS 87 18 105 257 20-29 2/2 3/3 | NET 47.0 40.2 43.8 46.2 YDS 39 0 39 58 | 29.0 0.0 0.0 0.0 0.0 7.3 14.0 ST 1 0 0 1 1 TB 0 0 2 AVG 19.5 0.0 9.8 9.7 AVG 21.8 18.0 21.0 25.7 30-39 0/0 1/1 | 29 0 0 29 14 REC 0 1 1 2 0 IN L(4 5; 2 5; 6 5; 6 5; 6 5; 5 6 1 1 2 2 7 1 1 2 2 7 1 1 2 5 5 6 6 5 6 6 7 1 1 2 2 7 1 1 2 2 7 1 1 2 2 4 1 1 2 4 1 1 2 4 1 1 2 4 1 1 2 4 1 1 2 4 1 1 2 4 1 1 2 4 1 1 2 4 1 1 2 4 1 1 2 4 1 1 1 2 4 1 1 2 4 1 1 2 4 1 1 2 4 4 4 4 4 4 4 4 4 4 4 4 4 | 0 0 0 0 0 0 0 0 0 0 0 0 0 0 0 0 0 0 0 |

OPP: (33G) (54WR, 21G) (43WL, 44G, 24G, 29G)

2-Pt Conv: TM 0-0, OPP 0-1

SACKS: K. Welch 2.5, S. Means 1.5, C. Wiley 1.5, T. Jones 1.0, I. Mack 0.5, R. Nichols 0.5, G. Stone 0.5, B. Washington 0.5, J. Moon 0.5, D. Worley 0.5, M. Harrison 0.5, (group) 0.0, **TM** 10.0, **OPP** 4.0

| * PASSING | ATT | CMP | YDS | CMP% | YDS/ATT | TD | TD% | INT | INT% | LONG | SACK/LOST | RATING |
|------------|-----|-----|-----|-------|---------|----|-----|-----|------|------|-----------|--------|
| A. Brown | 47 | 35 | 464 | 74.5 | 9.9 | 3 | 6.4 | 1 | 2.1 | 67t | 0/0 | 117.7 |
| T. Huntley | 36 | 31 | 263 | 86.1 | 7.3 | 2 | 5.6 | 0 | 0.0 | 31 | 2/3 | 115.6 |
| B. Hundley | 2 | 2 | 42 | 100.0 | 21.0 | 0 | 0.0 | 0 | 0.0 | 34 | 2/9 | 118.8 |
| TEAM | 85 | 68 | 769 | 80.0 | 9.0 | 5 | 5.9 | 1 | 1.2 | 67t | 4.0/12 | 119.1 |
| OPPONENTS | 110 | 65 | 755 | 59.1 | 6.9 | 2 | 1.8 | 4 | 3.6 | 48 | 10.0/54 | 70.8 |

2022 PRESEASON DEFENSIVE & SPECIAL TEAMS STATISTICS

| 2022 PRESEASON BALTIMORE RAVENS DEFENSIVE STATS (THROUGH WEEK 4) | | | | | | | | | | | | |
|--|-------|------|------|-----|------------|-----|----|----|-----------|----|--|--|
| PLAYER | TOTAL | TKL. | ASST | TFL | SACKS/YDS. | QBH | FR | FF | INT./YDS. | PD | | |
| Ross, Josh | 20 | 13 | 7 | 2 | 0.0/0.0 | 0 | 0 | 0 | 0/0 | 1 | | |
| Jefferson II, Tony | 14 | 11 | 3 | 1 | 0.0/0.0 | 0 | 0 | 0 | 0/0 | 0 | | |
| Welch, Kristian | 13 | 8 | 5 | 1 | 2.5/15.5 | 3 | 0 | 0 | 0/0 | 0 | | |
| Nichols, Rayshad | 12 | 6 | 6 | 0 | 0.5/4.0 | 3 | 0 | 0 | 0/0 | 0 | | |
| Worley, Daryl | 11 | 9 | 2 | 0 | 0.5/0.0 | 1 | 0 | 0 | 1/0 | 1 | | |
| Mack, Isaiah | 10 | 4 | 6 | 0 | 0.5/2.5 | 5 | 0 | 0 | 0/0 | 0 | | |
| McClain, Zakoby | 10 | 5 | 5 | 0 | 0.0/0.0 | 0 | 0 | 0 | 0/0 | 0 | | |
| Stephens, Brandon | 9 | 9 | 0 | 0 | 0.0/0.0 | 0 | 0 | 0 | 0/0 | 0 | | |
| Stone, Geno | 9 | 5 | 4 | 1 | 0.5/0.0 | 2 | 0 | 0 | 1/0 | 2 | | |
| Means, Steven | 8 | 3 | 5 | 1 | 1.5/8.5 | 2 | 0 | 0 | 0/0 | 0 | | |
| Crawford, Aaron | 7 | 4 | 3 | 1 | 0.0/0.0 | 2 | 0 | 0 | 0/0 | 0 | | |
| Seymour, Kevon | 7 | 3 | 4 | 0 | 0.0/0.0 | 0 | 0 | 0 | 0/0 | 1 | | |
| Harrison, Malik | 6 | 4 | 2 | 1 | 0.5/0.0 | 2 | 0 | 1 | 0/0 | 0 | | |
| Washington, Ar'Darius | 6 | 3 | 3 | 0 | 0.0/0.0 | 0 | 0 | 0 | 0/0 | 1 | | |
| Vereen, David | 5 | 4 | 1 | 0 | 0.0/0.0 | 0 | 0 | 0 | 0/0 | 0 | | |
| Wiley, Chuck | 5 | 3 | 2 | 1 | 1.5/11.0 | 5 | 0 | 0 | 0/0 | 0 | | |
| Hamilton, Kyle | 4 | 3 | 1 | 0 | 0.0/0.0 | 0 | 1 | 0 | 0/0 | 1 | | |
| Moon, Jeremiah | 4 | 1 | 3 | 0 | 0.5/0.0 | 3 | 0 | 0 | 0/0 | 0 | | |
| Hayes, Daelin | 3 | 3 | 0 | 0 | 0.0/0.0 | 0 | 0 | 0 | 0/0 | 0 | | |
| Williams, Damarion | 3 | 3 | 0 | 0 | 0.0/0.0 | 0 | 0 | 0 | 1/29 | 1 | | |
| Fagot, Diego | 2 | 2 | 0 | 0 | 0.0/0.0 | 0 | 0 | 0 | 0/0 | 0 | | |
| Jackson, Robert | 2 | 2 | 0 | 1 | 0.0/0.0 | 0 | 0 | 0 | 0/0 | 0 | | |
| Jones, Travis | 2 | 1 | 1 | 1 | 1.0/7.0 | 1 | 0 | 0 | 0/0 | 0 | | |
| Madubuike, Justin | 2 | 0 | 2 | 0 | 0.0/0.0 | 0 | 0 | 0 | 0/0 | 0 | | |
| Urban, Brent | 2 | 1 | 1 | 1 | 0.0/0.0 | 0 | 0 | 0 | 0/0 | 0 | | |
| Washington, Broderick | 2 | 0 | 2 | 0 | 0.5/5.5 | 1 | 0 | 0 | 0/0 | 0 | | |
| Fuller, Kyle | 1 | 1 | 0 | 0 | 0.0/0.0 | 0 | 0 | 0 | 1/0 | 1 | | |
| Oweh, Odafe | 1 | 0 | 1 | 0 | 0.0/0.0 | 0 | 0 | 0 | 0/0 | 0 | | |
| (group) | - | | | | 0.0/0.0 | | | | / | - | | |
| TOTALS | 180 | 111 | 69 | 12 | 10.0/54.0 | 30 | 1 | 1 | 4/29 | 9 | | |

ASST=Assist, TFL=Tackle for a Loss, Int.=Interception, FR=Fumble Recovery, FF=Forced Fumble, PD=Pass Defense

| 2022 RAV | ENS SPECI | AL TEAMS | |
|--------------------|-----------|-----------------|-------|
| PLAYER | TTL. | SOLO | ASST. |
| Fagot, Diego | 3 | 3 | 0 |
| Badie, Tyler | 2 | 2 | 0 |
| Harrison, Malik | 2 | 2 | 0 |
| Welch, Kristian | 2 | 2 | 0 |
| Hamilton, Kyle | 1 | 0 | 1 |
| Jackson, Robert | 1 | 1 | 0 |
| Jefferson II, Tony | 1 | 1 | 0 |
| Moon, Jeremiah | 1 | 1 | 0 |
| Moore, Nick | 1 | 1 | 0 |
| Seymour, Kevon | 1 | 1 | 0 |
| Stone, Geno | 1 | 1 | 0 |
| Webb, Raleigh | 1 | 1 | 0 |
| TOTALS | 17 | 16 | 1 |

| | | | I | DEFENSIVE STATS B | Y RANK | | | | | |
|----------------------|-------|--------------------|-----|--------------------|--------|-----------------------|-----|-----------------------|-----|--|
| SACKS | | INTERCEPTIONS | | TACKLES FOR LO | SS | PASSES DEFENSED | | QBH | | |
| PLAYER | NO. | PLAYER | NO. | PLAYER | NO. | PLAYER | NO. | PLAYER | NO. | |
| Welch, Kristian | 2.5 | Fuller, Kyle | 1 | Ross, Josh | 2 | Stone, Geno | 2 | Mack, Isaiah | 5 | |
| Means, Steven | 1.5 | Stone, Geno | 1 | Crawford, Aaron | 1 | Fuller, Kyle | 1 | Wiley, Chuck | 5 | |
| Wiley, Chuck | 1.5 | Williams, Damarion | 1 | Harrison, Malik | 1 | Hamilton, Kyle | 1 | Moon, Jeremiah | 3 | |
| Jones, Travis | 1.0 | Worley, Daryl | 1 | Jackson, Robert | 1 | Ross, Josh | 1 | Nichols, Rayshad | 3 | |
| Harrison, Malik | 0.5 | | | Jefferson II, Tony | 1 | Seymour, Kevon | 1 | Welch, Kristian | 3 | |
| Mack, Isaiah | 0.5 | | | Jones, Travis | 1 | Washington, Ar'Darius | 1 | Crawford, Aaron | 2 | |
| Moon, Jeremiah | 0.5 | | | Means, Steven | 1 | Williams, Damarion | 1 | Harrison, Malik | 2 | |
| Nichols, Rayshad | 0.5 | | | Stone, Geno | 1 | Worley, Daryl | 1 | Means, Steven | 2 | |
| Stone, Geno | 0.5 | | | Urban, Brent | 1 | | | Stone, Geno | 2 | |
| Washington, Broderic | k 0.5 | | | Welch, Kristian | 1 | | | Jones, Travis | 1 | |
| Worley, Daryl | 0.5 | | | Wiley, Chuck | 1 | | | Washington, Broderick | 1 | |
| | | | | | | | | Worley, Daryl | 1 | |

| FORCED FUMBL | ES | FUMBLE RECOVE | RIES | | |
|-----------------|-----|----------------|------|--|--|
| PLAYER | NO. | PLAYER | NO. | | |
| Harrison, Malik | 1 | Hamilton, Kyle | 1 | | |

2022 PLAYER PARTICIPATION CHART

| PLAYERS | @ NYJ 9/11 | MIA 9/18 | @ NE 9/25 | BUF 10/2 | CIN 10/9 | @ NYG 10/16 | CLE 10/23 | @ TB 10/27 | @ NO 11/7 | CAR 11/20 | @ JAX 11/27 | DEN 12/4 | @ PIT 12/11 | @ CLE 12/17 | ATL 12/24 | PIT 1/1 | @ CIN 1/8 | GP | GS | DNP IN |
|--------------------------------------|---------------|-------------|--------------|-------------|-------------|----------------|--------------|---------------|--------------|--------------|----------------|-------------|----------------|----------------|--------------|------------|--------------|----|------|------------|
| Mark Andrews | TE | 9/18 TE | 9/25 TE | TE | TE | TE | TE | TE | N | TE | TE | TE | TE | TE | 12/24 TE | TE | N N | 15 | 15 | 0 2 |
| Jalyn Armour-Davis | P | P | DB | N | N | N | N | N | Р | N | IR | IR | IR | IR | IR | IR | IR | 4 | 1 | 0 6 |
| Jeremiah Attaochu | NOT | NOT | NOT | PS | PS | P | NOT | NOT | NOT | NOT | NOT | NOT | NOT | NOT | NOT | NOT | NOT | 1 | 0 | 0 0 |
| Tyler Badie Rashod Bateman | PS WR | PS P | PS WR | PS WR | PS N | PS N | PS WR | PS WR | PS IR | PS IR | PS IR | PS IR | PS IR | PS IR | PS IR | IR | NOT IR | 6 | 5 | 0 0 0 |
| Vince Biegel | IR | IR | IR | IR | IR | IR | IR | IR | IR | IR | IR | IR | IR | IR | IR | IR | IR | 0 | 0 | 0 0 |
| Tarik Black Slade Bolden | NOT | NOT | NOT | NOT | NOT | NOT | NOT NOT | NOT NOT | NOT NOT | NOT NOT | NOT NOT | NOT NOT | NOT NOT | NOT | NOT NOT | NOT NOT | PS NOT | 0 | 0 | 0 0 |
| Tyus Bowser | IR R/PUP | IR R/PUP | IR R/PUP | IR R/PUP | IR R/PUP | IR R/PUP | R/PUP | R/PUP | P | P | P | SAM | SAM | NOT SAM | SAM | P | P | 9 | 4 | 0 0 |
| Nick Boyle | N | N | P | P | P | P | P | Р | Р | P | P | P | N | P | P | N | NOT | 12 | 0 | 0 4 |
| Shemar Bridges | NOT | NOT | NOT | NOT | NOT | NOT | NOT | NOT | NOT | NOT | NOT | PS | PS | PS | PS | PS | PS | 0 | 0 | 0 0 |
| Anthony Brown Josh Bynes | PS MLB | PS MLB | PS MLB | PS MLB | PS MLB | PS MLB | PS MLB | PS N | PS N | PS N | PS N | PS N | P N | X N | NOT | PS PS | QB PS | 7 | 7 | 3 0 0 7 |
| Calais Campbell | DE | DE | DE | DE | DE | DE | DE | N | DE | DE | DE | DE | DE | DE | N | N | DE | 14 | 14 | 0 3 |
| T.J. Carrie | NOT | Active | PS | NOT | NOT | NOT | NOT | NOT | NOT | NOT | NOT | NOT | NOT | NOT | NOT | NOT | NOT | 0 | 0 | 0 0 |
| Chuck Clark Ben Cleveland | SS P | SS P | SS P | SS P | SS N | SS N | SS N | SS N | SS N | SS N | SS P | SS P | SS P | SS N | SS N | SS P | SS LG | 17 | 17 | 0 0 |
| Trystan Colon | X | X | X | X | P | X | X | X | X | X | P | X | RG | P | P | N | P | 6 | 1 | 10 1 |
| Brandon Copeland | NOT | NOT | P | Р | Р | PS | NOT | NOT | NOT | NOT | NOT | NOT | NOT | NOT | NOT | NOT | NOT | 3 | 0 | 0 0 |
| Mike Davis J.K. Dobbins | P N | P N | P RB | P RB | P RB | P RB | IR | IR | IR | IR | N ID | IRD | NOT RB | NOT RB | NOT RB | NOT RB | NOT | 8 | 8 | 0 4 |
| Kenyan Drake | RB | RB | N | N N | P | P | P | RB | RB | RB | IR P | P | P | N N | N N | N | N P | 12 | 5 | 0 5 |
| Devin Duvernay | WR | WR | WR | WR | WR | WR | WR | WR | WR | WR | WR | WR | WR | Р | IR | IR | IR | 14 | 13 | 0 0 |
| Gus Edwards | R/PUP | R/PUP | R/PUP | R/PUP | R/PUP | R/PUP | RB | P | N | N | RB | RB | P | P | P | P | RB | 9 | 4 | 0 2 |
| Daniel Faalele Kyler Fackrell | PS PS | P PS | P NOT | LT NOT | P NOT | P NOT | P NOT | P NOT | P NOT | P NOT | P NOT | P NOT | P NOT | P NOT | P NOT | P NOT | P NOT | 16 | 0 | 0 1 0 |
| Kyle Fuller | CB | IR | IR | IR | IR | IR | IR | IR | IR | IR | IR | IR | IR | IR | IR | IR | IR | 1 | 1 | 0 0 |
| Bailey Gaither | NOT | NOT | NOT | NOT | PS | NOT | NOT | NOT | NOT | NOT | NOT | NOT | NOT | NOT | NOT | NOT | NOT | 0 | 0 | 0 0 |
| Kyle Hamilton Malik Harrison | P SAM | P SAM | P | P P | P P | P SAM | P SAM | P SAM | SAM | P SAM | SAM | P P | P | DB P | DB | DB | DB | 16 | 8 | 0 1 |
| Daelin Hayes | IR | IR | IR | IR | IR . | IR | IR | IR | IR | IR | IR | IR | IR | IR | IR | IR | IR | 0 | 0 | 0 0 |
| Justice Hill | P | Р | Р | Р | N | N | Р | P | Р | Р | Р | Р | Р | Р | Р | Р | Р | 15 | 0 | 0 2 |
| Justin Houston Marlon Humphrey | P CB | P CB | SAM CB | N CB | N CB | N CB | P CB | P CB | P CB | P CB | P CB | P CB | P CB | P CB | P CB | P CB | P CB | 14 | 1 17 | 0 3 |
| Brett Hundley | NOT | NOT | NOT | NOT | NOT | NOT | NOT | NOT | PS | NOT | NOT | NOT | PS | PS | PS | PS | X | 0 | 0 | 1 0 |
| Tyler Huntley | Χ | Χ | Χ | Χ | Χ | Χ | Χ | Χ | Χ | Χ | P | Р | QB | QB | QB | QB | N | 6 | 4 | 10 1 |
| Andy Isabella | NOT | NOT | NOT | NOT | NOT | PS | PS | PS | PS | PS | PS | PS | PS | PS | P | P | PS | 2 | 0 | 0 0 |
| DeSean Jackson Lamar Jackson | NOT QB | NOT QB | NOT QB | NOT QB | NOT QB | NOT QB | PS QB | PS QB | WR QB | PS QB | QB | QB | P N | P N | P N | P N | NOT | 12 | 1 12 | 0 0 |
| Ja'Wuan James | LT | IR | IR | IR | IR | IR | IR | IR | IR | IR | IR | IR | IR | IR | IR | IR | IR | 1 | 1 | 0 0 |
| Zack Johnson | NOT | NOT | NOT | PS | PS | PS | PS | PS | PS | PS | PS | PS | PS | PS | NOT | NOT | NOT | 0 | 0 | 0 0 |
| Travis Jones Devon Kennard | NOT | NOT | P NOT | P NOT | P NOT | NOT | NT P | NT RUSH | P PS | P PS | P PS | P PS | P NOT | P NOT | P NOT | P NOT | P NOT | 15 | 3 | 0 2 |
| BoPete Keyes | NOT | NOT | NOT | NOT | NOT | NOT | NOT | NOT | NOT | NOT | NOT | NOT | PS | PS | PS | PS | PS | 0 | 0 | 0 0 |
| A.J. Klein | NOT | NOT | NOT | NOT | N | P | N | MLB | NOT | NOT | NOT | NOT | NOT | NOT | NOT | NOT | NOT | 2 | 1 | 0 2 |
| Charlie Kolar Isaiah Likely | IR P | IR P | IR P | IR P | IR P | IR P | IR P | IR P | IR TE | N P | N N | N P | N P | N P | N P | P P | P TE | 16 | 2 | 0 6 |
| Tyler Linderbaum | C | C | C | C | Ċ | C | C | C | C | C | C | C | C | C | C | C | C | 17 | 17 | 0 0 |
| Isaiah Mack | PS | PS | PS | PS | PS | PS | PS | P | PS | PS | PS | PS | PS | PS | P | NOT | NOT | 2 | 0 | 0 0 |
| Justin Madubuike Ben Mason | PS PS | PS PS | DT PS | P PS | DT PS | PS PS | DT PS | PS PS | PS PS | DT PS | PS PS | PS PS | PS PS | DT PS | PS PS | PS PS | DT PS | 17 | 16 | 0 0 |
| Kahlil McKenzie | PS | PS | PS | PS | PS | PS | PS | PS | PS | PS | PS | PS | PS | PS | PS | PS | PS | 0 | 0 | 0 0 |
| Steven Means | P | P | IR | IR | IR | IR | IR | IR | IR | IR | IR | IR | IR | IR | IR | IR | IR | 2 | 0 | 0 0 |
| Patrick Mekari Jeremiah Moon | P PS | LT PS | PS PS | N PS | P PS | P PS | P PS | P PS | P PS | P PS | LT | PS PS | P PS | P PS | P PS | P PS | P PS | 16 | 0 | 0 1 |
| Nick Moore | P | P | P | P | P | P | P | P | P | P | PS P | P | P | P | P | P | P | 17 | 0 | 0 0 |
| Morgan Moses | RT | RT | RT | RT | RT | RT | RT | RT | RT | RT | RT | RT | RT | RT | RT | RT | RT | 17 | 17 | 0 0 |
| Rayshad Nichols David Oiabo | PS | PS | PS | PS | PS | PS | PS | PS | PS | PS | PS | PS | PS | PS | PS | P | N P | 1 | 0 | 0 1 |
| Josh Oliver | R/NFI P | R/NFI TE | R/NFI P | R/NFI P | R/NFI TE | R/NFI P | R/NFI P | R/NFI P | N TE | N P | N P | N TE | N TE | P TE | N TE | N TE | TE | 17 | 9 | 0 7 |
| Odafe Oweh | RUSH | RUSH | P | RUSH | RUSH | P | P | P | P | P | P | P | P | P | P | RUSH | RUSH | 17 | 6 | 0 0 |
| Marcus Peters | N | CB | CB | CB | CB | CB | CB | СВ | СВ | СВ | СВ | СВ | СВ | СВ | N | N | N | 13 | 13 | 0 4 |
| Del'Shawn Phillips Michael Pierce | P NT | P NT | P NT | P IR | P IR | P IR | P IR | P IR | P IR | P IR | P IR | IR | P IR | P IR | P IR | P IR | P IR | 16 | 3 | 0 1 |
| Jason Pierre-Paul | NOT | NOT | NOT | SAM | SAM | RUSH | RUSH | Р | RUSH | RUSH | RUSH | RUSH | RUSH | RUSH | RUSH | SAM | SAM | 14 | 13 | 0 0 |
| Makai Polk | PS | PS | PS | NOT | NOT | NOT | NOT | NOT | NOT | NOT | NOT | NOT | NOT | NOT | NOT | NOT | NOT | 0 | 0 | 0 0 |
| Ben Powers James Proche II | LG P | LG N | LG N | LG P | LG P | LG P | LG P | LG P | LG P | LG P | LG P | LG P | LG P | LG P | LG P | LG P | LG P | 17 | 17 | 0 0 0 |
| Patrick Queen | WLB | WLB | WLB | WLB | WLB | WLB | WLB | WLB | WLB | WLB | WLB | WLB | WLB | WLB | WLB | WLB | WLB | 17 | 17 | 0 0 |
| Patrick Ricard | FB | FB | FB | FB | FB | FB | FB | FB | P | FB | FB | FB | FB | FB | FB | FB | FB | 17 | 16 | 0 0 |
| Demarcus Robinson Josh Ross | P | P P | P IR | P IR | P IR | WR IR | P IR | IR | P IR | WR IR | WR IR | P IR | IR | WR IR | P IRD | P IRD | WR IRD | 17 | 5 | 0 0 |
| Kevon Seymour | PS | PS | PS | P | P | P | P | Р | P | P | P | P | P | P | P | P | P | 14 | 0 | 0 0 |
| David Sharpe | PS | PS | PS | Χ | PS | PS | PS | PS | PS | PS | PS | PS | PS | PS | PS | PS | PS | 0 | 0 | 1 0 |
| John Simpson Poguan Smith | NOT NOT | NOT NOT | NOT NOT | NOT NOT | NOT NOT | NOT NOT | NOT NOT | NOT NOT | NOT MLB | NOT MLB | NOT MLB | NOT MLB | NOT MLB | NOT MLB | PS MLB | PS MLB | PS MLB | 9 | 9 | 0 0 |
| Roquan Smith Julian Stanford | NOT | NOT | NOT | NOT | NOT | NOT | PS | PS | PS | PS | P P | PS | PS | PS | NOT | NOT | NOT | 1 | 0 | 0 0 |
| Ronnie Stanley | N | N | N | N | LT | LT | LT | LT | LT | LT | N | N | LT | LT | LT | LT | LT | 11 | 11 | 0 6 |
| Brandon Stephens | P | N | P | DB | DB | P | P | P | P | P | P | P | P | P | СВ | CB | N | 15 | 4 | 0 2 |
| Geno Stone Jordan Stout | P | P P | P P | P P | P P | FS P | FS P | FS P | FS P | FS P | FS P | FS P | P P | P P | P P | P P | P P | 17 | 7 | 0 0 |
| Mike Thomas | NOT | NOT | NOT | NOT | NOT | NOT | NOT | NOT | NOT | NOT | NOT | NOT | NOT | NOT | PS | PS | PS | 0 | 0 | 0 0 |
| Justin Tucker | P | P | P | P | Р | P | P | P | P | P | P | P | P | P | Р | P | Р | 17 | 0 | 0 0 |
| Brent Urban Binjimen Victor | P PS | P PS | N PS | P PS | P PS | P PS | P PS | P PS | P | P PS | P PS | P P | P PS | P PS | P PS | P PS | P PS | 16 | 0 | 0 1 |
| Tylan Wallace | P | P | P | PS | P3 P | P | N N | N N | N | P | P | IR | IR | IR | IR IR | IRD | P | 9 | 0 | 0 3 |
| Ar'Darius Washington | PS | PS | PS | PS | PS | P | PS | PS | PS | PS | PS | P | P | PS | PS | PS | PS | 3 | 0 | 0 0 |
| Broderick Washington | P | P | P | DT | P | P | P | DT | NOT | NOT | DT | NOT | NOT | P | DT | DT | P P | 17 | 9 | 0 0 |
| Sammy Watkins Raleigh Webb | NOT PS | NOT P | NOT P | NOT PS | NOT PS | NOT PS | NOT NOT | NOT | NOT | NOT NOT | NOT NOT | NOT NOT | NOT | NOT NOT | WR NOT | WR NOT | NOT | 2 | 0 | 0 0 |
| Kristian Welch | P | P | P | P | Р | P | P | P | P | P | P | P | P | P | Р | P | Р | 17 | 0 | 0 0 |
| Damarion Williams | P | P | P | P | P | P | P | P | P | P | P | N | N | N | P | P | P | 14 | 0 | 0 3 |
| Marcus Williams Daryl Worley | FS PS | FS P | FS N | FS PS | FS P | IR PS | IR P | IR P | IR PS | IR P | IR P | IRD P | FS IR | FS IR | FS IR | FS IR | FS CB | 10 | 10 | 0 0 |
| Kevin Zeitler | RG | RG | RG | RG | RG | RG | RG | RG | RG | RG | RG | RG | N | RG | RG | RG | N | 15 | 15 | 0 2 |
| LEGEND: | | | | | | | | | | | | | | | | | | | | - |

Bold=Starters, P=Player was a substitution, N=On Inactive List, X=Did Not Play (Non-injury), IR=Injured Reserve, NOT=Not on Roster, PS=Practice Squad, R/NFI=Reserve/NFIN, IRD=Injured Reserve - Designated For Return, R/PUP=Reserved/PUP



2022 POSTSEASON PLAYER PARTICIPATION

| PLAYERS | @ CIN 1/15 | GP | GS | DNP | IN |
|--------------------------------------|---------------|----|----|-----|----|
| Mark Andrews | TE | 1 | 1 | 0 | 0 |
| Jalyn Armour-Davis | IR | 0 | 0 | 0 | 0 |
| Rashod Bateman | IR | 0 | 0 | 0 | 0 |
| Vince Biegel | IR | 0 | 0 | 0 | 0 |
| Tarik Black | PS | 0 | 0 | 0 | 0 |
| Tyus Bowser | Р | 1 | 0 | 0 | 0 |
| Nick Boyle | PS | 0 | 0 | 0 | 0 |
| Shemar Bridges | PS | 0 | 0 | 0 | 0 |
| Anthony Brown | Х | 0 | 0 | 1 | 0 |
| Josh Bynes | PS | 0 | 0 | 0 | 0 |
| Calais Campbell | DE | 1 | 1 | 0 | 0 |
| Chuck Clark | SS | 1 | 1 | 0 | 0 |
| Ben Cleveland | P | 1 | 0 | 0 | 0 |
| Trystan Colon | N | 0 | 0 | 0 | 1 |
| J.K. Dobbins | RB | 1 | 1 | 0 | 0 |
| Kenyan Drake | N ID | 0 | 0 | 0 | · |
| Devin Duvernay Gus Edwards | IR P | 0 | 0 | 0 | 0 |
| Daniel Faalele | P | 1 | 0 | 0 | 0 |
| Kyle Fuller | IR | 0 | 0 | 0 | 0 |
| Kyle Hamilton | SS | 1 | 1 | 0 | 0 |
| Malik Harrison | P | 1 | 0 | 0 | 0 |
| Daelin Hayes | IR | 0 | 0 | 0 | 0 |
| Justice Hill | P | 1 | 0 | 0 | 0 |
| Justin Houston | SAM | 1 | 1 | 0 | 0 |
| Marlon Humphrey | СВ | 1 | 1 | 0 | 0 |
| Brett Hundley | PS | 0 | 0 | 0 | 0 |
| Tyler Huntley | QB | 1 | 1 | 0 | 0 |
| Andy Isabella | Р | 1 | 0 | 0 | 0 |
| Lamar Jackson | N | 0 | 0 | 0 | 1 |
| Ja'Wuan James | IR | 0 | 0 | 0 | 0 |
| Travis Jones | P | 1 | 0 | 0 | 0 |
| BoPete Keyes | PS | 0 | 0 | 0 | 0 |
| Charlie Kolar | N P | 0 | 0 | 0 | 1 |
| Isaiah Likely | C | 1 | 0 | 0 | 0 |
| Tyler Linderbaum Justin Madubuike | DT | 1 | 1 | 0 | 0 |
| Ben Mason | PS | 0 | 0 | 0 | 0 |
| Kahlil McKenzie | PS | 0 | 0 | 0 | 0 |
| Steven Means | IR | 0 | 0 | 0 | 0 |
| Patrick Mekari | P | 1 | 0 | 0 | 0 |
| Jeremiah Moon | PS | 0 | 0 | 0 | 0 |
| Nick Moore | Р | 1 | 0 | 0 | 0 |
| Morgan Moses | RT | 1 | 1 | 0 | 0 |
| Rayshad Nichols | PS | 0 | 0 | 0 | 0 |
| David Ojabo | Р | 1 | 0 | 0 | 0 |
| Josh Oliver | TE | 1 | 1 | 0 | 0 |
| Odafe Oweh | P | 1 | 0 | 0 | 0 |
| Marcus Peters | СВ | 1 | 1 | 0 | 0 |
| Del'Shawn Phillips | P | 1 | 0 | 0 | 0 |
| Michael Pierce Jason Pierre-Paul | IR RUSH | 0 | 0 | 0 | 0 |
| Ben Powers | LG | 1 | 1 | 0 | 0 |
| James Proche II | P | 1 | 0 | 0 | 0 |
| Patrick Queen | WLB | 1 | 1 | 0 | 0 |
| Patrick Ricard | FB | 1 | 1 | 0 | 0 |
| Demarcus Robinson | P | 1 | 0 | 0 | 0 |
| Josh Ross | IR . | 0 | 0 | 0 | 0 |
| Kevon Seymour | Р | 1 | 0 | 0 | 0 |
| David Sharpe | PS | 0 | 0 | 0 | 0 |
| John Simpson | PS | 0 | 0 | 0 | 0 |
| Roquan Smith | MLB | 1 | 1 | 0 | 0 |
| Ronnie Stanley | LT | 1 | 1 | 0 | 0 |
| Brandon Stephens | N | 0 | 0 | 0 | 1 |
| Geno Stone | P | 1 | 0 | 0 | 0 |
| Jordan Stout | P | 1 | 0 | 0 | 0 |
| Mike Thomas | PS | 0 | 0 | 0 | 0 |
| Justin Tucker | P P | 1 | 0 | 0 | 0 |
| Brent Urban Binjimen Victor | N P | 0 | 0 | 0 | 0 |
| Tylan Wallace | IR | 0 | 0 | 0 | 0 |
| Ar'Darius Washington | P | 1 | 0 | 0 | 0 |
| Broderick Washington | P | 1 | 0 | 0 | 0 |
| Sammy Watkins | WR | 1 | 1 | 0 | 0 |
| Kristian Welch | P | 1 | 0 | 0 | 0 |
| Damarion Williams | N N | 0 | 0 | 0 | 1 |
| Marcus Williams | FS | 1 | 1 | 0 | 0 |
| Daryl Worley | Р | 1 | 0 | 0 | 0 |
| Kevin Zeitler | RG | 1 | 1 | 0 | 0 |
| LEGEND: | | | | | |

LEGEND:

Bold=Starters, P=Player was a substitution, N=On Inactive List, X=Did Not Play (Non-injury), PS=Practice Squad, IR=Injured Reserve, NOT=Not on Roster

2022 GAME-BY-GAME STARTERS

| | | | | | | 2022 REGULAR | SEASON | | | | | |
|-------|-----------------|-------------------|----------------|-----------------------|---------------|------------------|---------------|--------------|----------------------------|---------------|----------------|--------------|
| | | | | | | OFFENSE | | | | | | |
| DATE | OPPONENT | WR | WR | LT | LG | С | RG | RT | TE | QB | FB | RB |
| 9/11 | at N.Y. Jets | Rashod Bateman | Devin Duvernay | Ja'Wuan James | Ben Powers | Tyler Linderbaum | Kevin Zeitler | Morgan Moses | Mark Andrews | Lamar Jackson | Patrick Ricard | Kenyan Drake |
| 9/18 | Miami | - | Devin Duvernay | Patrick Mekari | Ben Powers | Tyler Linderbaum | Kevin Zeitler | Morgan Moses | Mark Andrews/ Josh Oliver | Lamar Jackson | Patrick Ricard | Kenyan Drake |
| 9/25 | at New England | Rashod Bateman | Devin Duvernay | Patrick Mekari | Ben Powers | Tyler Linderbaum | Kevin Zeitler | Morgan Moses | Mark Andrews | Lamar Jackson | Patrick Ricard | J.K. Dobbins |
| 10/2 | Buffalo | Rashod Bateman | Devin Duvernay | <u>Daniel Faalele</u> | Ben Powers | Tyler Linderbaum | Kevin Zeitler | Morgan Moses | Mark Andrews | Lamar Jackson | Patrick Ricard | J.K. Dobbins |
| 10/9 | Cincinnati | Devin Duvernay | - | Ronnie Stanley | Ben Powers | Tyler Linderbaum | Kevin Zeitler | Morgan Moses | Mark Andrews/ Josh Oliver | Lamar Jackson | Patrick Ricard | J.K. Dobbins |
| 10/16 | at N.Y. Giants | Demarcus Robinson | Devin Duvernay | Ronnie Stanley | Ben Powers | Tyler Linderbaum | Kevin Zeitler | Morgan Moses | Mark Andrews | Lamar Jackson | Patrick Ricard | J.K. Dobbins |
| 10/23 | Cleveland | Rashod Bateman | Devin Duvernay | Ronnie Stanley | Ben Powers | Tyler Linderbaum | Kevin Zeitler | Morgan Moses | Mark Andrews | Lamar Jackson | Patrick Ricard | Gus Edwards |
| 10/27 | at Tampa Bay | Rashod Bateman | Devin Duvernay | Ronnie Stanley | Ben Powers | Tyler Linderbaum | Kevin Zeitler | Morgan Moses | Mark Andrews | Lamar Jackson | Patrick Ricard | Kenyan Drake |
| 11/7 | at New Orleans | DeSean Jackson | Devin Duvernay | Ronnie Stanley | Ben Powers | Tyler Linderbaum | Kevin Zeitler | Morgan Moses | Isaiah Likely/ Josh Oliver | Lamar Jackson | - | Kenyan Drake |
| 11/20 | Carolina | Demarcus Robinson | Devin Duvernay | Ronnie Stanley | Ben Powers | Tyler Linderbaum | Kevin Zeitler | Morgan Moses | Mark Andrews | Lamar Jackson | Patrick Ricard | Kenyan Drake |
| 11/27 | at Jacksonville | Demarcus Robinson | Devin Duvernay | Patrick Mekari | Ben Powers | Tyler Linderbaum | Kevin Zeitler | Morgan Moses | Mark Andrews | Lamar Jackson | Patrick Ricard | Gus Edwards |
| 12/4 | Denver | Devin Duvernay | - | Patrick Mekari | Ben Powers | Tyler Linderbaum | Kevin Zeitler | Morgan Moses | Mark Andrews/ Josh Oliver | Lamar Jackson | Patrick Ricard | Gus Edwards |
| 12/11 | at Pittsburgh | Devin Duvernay | - | Ronnie Stanley | Ben Powers | Tyler Linderbaum | Trystan Colon | Morgan Moses | Mark Andrews/ Josh Oliver | Tyler Huntley | Patrick Ricard | J.K. Dobbins |
| 12/17 | at Cleveland | Demarcus Robinson | - | Ronnie Stanley | Ben Powers | Tyler Linderbaum | Kevin Zeitler | Morgan Moses | Mark Andrews/ Josh Oliver | Tyler Huntley | Patrick Ricard | J.K. Dobbins |
| 12/24 | Atlanta | Sammy Watkins | - | Ronnie Stanley | Ben Powers | Tyler Linderbaum | Kevin Zeitler | Morgan Moses | Mark Andrews/ Josh Oliver | Tyler Huntley | Patrick Ricard | J.K. Dobbins |
| 1/1 | Pittsburgh | Sammy Watkins | - | Ronnie Stanley | Ben Powers | Tyler Linderbaum | Kevin Zeitler | Morgan Moses | Mark Andrews/ Josh Oliver | Tyler Huntley | Patrick Ricard | J.K. Dobbins |
| 1/8 | at Cincinnati | Demarcus Robinson | | Ronnie Stanley | Ben Cleveland | Tyler Linderbaum | Ben Powers | Morgan Moses | Isaiah Likely/ Josh Oliver | Anthony Brown | Patrick Ricard | Gus Edwards |

| | | | | | 2 | 022 REGUI | AR SEASO | N | | | | | |
|-------|-----------------|----------------------|----------------------|----------------------|-------------------|--------------|---------------|-------------------|------------------|-------------|-----------------|-----------------|--------------------|
| | | | | | | DEF | ENSE | | | | | | |
| DATE | OPPONENT | DT | NT | DE | RUSH | MLB | WLB | SAM | СВ | SS | FS | СВ | DB |
| 9/11 | at N.Y. Jets | Justin Madubuike | Michael Pierce | Calais Campbell | Odafe Oweh | Josh Bynes | Patrick Queen | Malik Harrison | Kyle Fuller | Chuck Clark | Marcus Williams | Marlon Humphrey | - |
| 9/18 | Miami | Justin Madubuike | Michael Pierce | Calais Campbell | Odafe Oweh | Josh Bynes | Patrick Queen | Malik Harrison | Marcus Peters | Chuck Clark | Marcus Williams | Marlon Humphrey | |
| 9/25 | at New England | Justin Madubuike | Michael Pierce | Calais Campbell | Justin Houston | Josh Bynes | Patrick Queen | - | Marcus Peters | Chuck Clark | Marcus Williams | Marlon Humphrey | Jalyn Armour-Davis |
| 10/2 | Buffalo | Broderick Washington | - | Calais Campbell | Odafe Oweh | Josh Bynes | Patrick Queen | Jason Pierre-Paul | Marcus Peters | Chuck Clark | Marcus Williams | Marlon Humphrey | Brandon Stephens |
| 10/9 | Cincinnati | Justin Madubuike | - | Calais Campbell | Odafe Oweh | Josh Bynes | Patrick Queen | Jason Pierre-Paul | Marcus Peters | Chuck Clark | Marcus Williams | Marlon Humphrey | Brandon Stephens |
| 10/16 | at N.Y. Giants | Justin Madubuike | <u>Travis Jones</u> | Calais Campbell | Jason Pierre-Paul | Josh Bynes | Patrick Queen | Malik Harrison | Marcus Peters | Chuck Clark | Geno Stone | Marlon Humphrey | |
| 10/23 | Cleveland | Justin Madubuike | Travis Jones | Calais Campbell | Jason Pierre-Paul | Josh Bynes | Patrick Queen | Malik Harrison | Marcus Peters | Chuck Clark | Geno Stone | Marlon Humphrey | - |
| 10/27 | at Tampa Bay | Justin Madubuike | <u>Travis Jones</u> | Broderick Washington | Devon Kennard | A.J. Klein | Patrick Queen | Malik Harrison | Marcus Peters | Chuck Clark | Geno Stone | Marlon Humphrey | - |
| 11/7 | at New Orleans | Justin Madubuike | Broderick Washington | Calais Campbell | Jason Pierre-Paul | Roquan Smith | Patrick Queen | Malik Harrison | Marcus Peters | Chuck Clark | Geno Stone | Marlon Humphrey | - |
| 11/20 | Carolina | Justin Madubuike | Broderick Washington | Calais Campbell | Jason Pierre-Paul | Roquan Smith | Patrick Queen | Malik Harrison | Marcus Peters | Chuck Clark | Geno Stone | Marlon Humphrey | - |
| 11/27 | at Jacksonville | Justin Madubuike | Broderick Washington | Calais Campbell | Jason Pierre-Paul | Roquan Smith | Patrick Queen | Malik Harrison | Marcus Peters | Chuck Clark | Geno Stone | Marlon Humphrey | - |
| 12/4 | Denver | Justin Madubuike | Broderick Washington | Calais Campbell | Jason Pierre-Paul | Roquan Smith | Patrick Queen | Tyus Bowser | Marcus Peters | Chuck Clark | Geno Stone | Marlon Humphrey | - |
| 12/11 | at Pittsburgh | Justin Madubuike | Broderick Washington | Calais Campbell | Jason Pierre-Paul | Roquan Smith | Patrick Queen | Tyus Bowser | Marcus Peters | Chuck Clark | Marcus Williams | Marlon Humphrey | |
| 12/17 | at Cleveland | Justin Madubuike | - | Calais Campbell | Jason Pierre-Paul | Roquan Smith | Patrick Queen | Tyus Bowser | Marcus Peters | Chuck Clark | Marcus Williams | Marlon Humphrey | Kyle Hamilton |
| 12/24 | Atlanta | Justin Madubuike | Broderick Washington | - | Jason Pierre-Paul | Roquan Smith | Patrick Queen | Tyus Bowser | Brandon Stephens | Chuck Clark | Marcus Williams | Marlon Humphrey | Kyle Hamilton |
| 1/1 | Pittsburgh | Justin Madubuike | Broderick Washington | - | Odafe Oweh | Roquan Smith | Patrick Queen | Jason Pierre-Paul | Brandon Stephens | Chuck Clark | Marcus Williams | Marlon Humphrey | Kyle Hamilton |
| 1/8 | at Cincinnati | Justin Madubuike | - | Calais Campbell | Odafe Oweh | Roquan Smith | Patrick Queen | Jason Pierre-Paul | Daryl Worley | Chuck Clark | Marcus Williams | Marlon Humphrey | Kyle Hamilton |

Rookies underlined.

| | | | | | | 2022 PO | STSEASON | | | | | |
|------|---------------|---------------|----|----------------|------------|------------------|---------------|--------------|---------------------------|---------------|----------------|--------------|
| | OFFENSE | | | | | | | | | | | |
| DATE | OPPONENT | WR | WR | LT | LG | С | RG | RT | TE | QB | FB | RB |
| 1/15 | at Cincinnati | Sammy Watkins | - | Ronnie Stanley | Ben Powers | Tyler Linderbaum | Kevin Zeitler | Morgan Moses | Mark Andrews/ Josh Oliver | Tyler Huntley | Patrick Ricard | J.K. Dobbins |

| | 2022 POSTSEASON | | | | | | | | | | | | |
|------|-----------------|------------------|----|-----------------|-------------------|--------------|---------------|----------------|---------------|-------------|-----------------|-----------------|---------------|
| | DEFENSE | | | | | | | | | | | | |
| DATE | OPPONENT | DT | NT | DE | RUSH | MLB | WLB | SAM | СВ | SS | FS | СВ | DB |
| 1/15 | at Cincinnati | Justin Madubuike | | Calais Campbell | Jason Pierre-Paul | Roquan Smith | Patrick Queen | Justin Houston | Marcus Peters | Chuck Clark | Marcus Williams | Marlon Humphrey | Kyle Hamilton |

Rookies <u>underlined</u>.

HOW THE 2022 RAVENS WERE BUILT

| YEAR | DRAFTEES (32) | FREE AGENTS (30) | TRADES (4) | UDFA (13) |
|------|---|--|----------------------------------|--|
| 2012 | DRAFILLS (32) | FREE AGENTS (30) | TRADES (4) | K Justin Tucker (FA '12) |
| 2015 | TE Nick Boyle (5a) ^ | | | , , |
| 2016 | T Ronnie Stanley (1) | | | |
| 2017 | CB Marlon Humphrey (1) OLB Tyus Bowser (2) S Chuck Clark (6) | | | FB Patrick Ricard (FA '17) |
| 2018 | QB Lamar Jackson (1b) TE Mark Andrews (3b) | | | RB Gus Edwards (FA '18) |
| 2019 | RB Justice Hill (4a) G Ben Powers (4b) | | CB Marcus Peters (TR LAR '19) | OL Patrick Mekari (FA '19) |
| 2020 | ILB Patrick Queen (1) RB J.K. Dobbins (2) DT Justin Madubuike (3a) WR Devin Duvernay (3b) * LB Malik Harrison (3c) DT Broderick Washington (5) WR James Proche II (6) | LS Nick Moore (FA '20) | DE Calais Campbell (TR Jax. '20) | C/G Trystan Colon (FA '20) QB Tyler Huntley (FA '20) LB Kristian Welch (FA '20) |
| 2021 | WR Rashod Bateman (1a) * OLB Odafe Oweh (1b) G Ben Cleveland (3a) DB Brandon Stephens (3b) WR Tylan Wallace (4) * OLB Daelin Hayes (5b) * | ILB Josh Bynes (FA '21) ^ OLB Justin Houston (UFA Ind. '21) T Ja'Wuan James (FA '21) * G Kahlil McKenzie (FA '21) ^ CB Kevon Seymour (FA '21) T David Sharpe (FA '21) ^ S Geno Stone (FA '21) WR Binjimen Victor (FA '21) G Kevin Zeitler (FA '21) | TE Josh Oliver (TR Jax. '21) | S Ar'Darius Washington (FA '21) |
| 2022 | S Kyle Hamilton (1a) C Tyler Linderbaum (1b) OLB David Ojabo (2) DT Travis Jones (3) T Daniel Faalele (4a) CB Jalyn Armour-Davis (4b) * TE Charlie Kolar (4c) P Jordan Stout (4d) TE Isaiah Likely (4e) CB Damarion Williams (4f) | LB Vince Biegel (UFA Mia. '22) * WR Tarik Black (FA '23) ^ RB Kenyan Drake (FA '22) CB Kyle Fuller (UFA Den. '22) * QB Brett Hundley (FA '22) ^ WR Andy Isabella (FA '22) ^ FB/TE Ben Mason (FA '22) ^ OLB Steven Means (UFA Atl. '22) * T Morgan Moses (UFA NYJ '22) LB Del'Shawn Phillips (FA '22) NT Michael Pierce (FA '22) * OLB Jason Pierre-Paul (UFA TB '22) WR Demarcus Robinson (FA '22) G John Simpson (FA '22) ^ WR Mike Thomas (FA '22) ^ DE Brent Urban (UFA Chi. '22) WR Sammy Watkins (FA '22) S Marcus Williams (UFA NO '22) CB Daryl Worley (FA '21) | ILB Roquan Smith (TR Chi. '22) | WR Shemar Bridges (FA '22) ^ QB Anthony Brown (FA '22) ^ OLB Jeremiah Moon (FA '22) ^ DT Rayshad Nichols (FA '22) ^ ILB Josh Ross (FA '22) * |

Key: *Injured Reserve, ^Practice Squad, UDFA = Undrafted Free Agent, UFA = Unrestricted Free Agent, FA = Free Agent, TR = Trade, Urban/Mason/Stone all original Ravens draft picks

2022 HONORS

TE MARK ANDREWS

Pro Bowl



DE CALAIS CAMPBELL

- Art Rooney Sportsmanship Award
- AFC Special Teams Player of the Week (Week 14 at Pit.)

S CHUCK CLARK

• Ravens' Walter Payton Man of the Year

RS DEVIN DUVERNAY

Pro Bowl (starter)



S KYLE HAMILTON

• All-Rookie Team (PFWA)

LB JUSTIN HOUSTON

• AFC Defensive Player of the Week (Week 9 at NO)

CB MARLON HUMPHREY

Pro Bowl



QB TYLER HUNTLEY

• Pro Bowl (replacing injured QB Josh Allen)



QB LAMAR JACKSON

AFC Offensive Player of the Month (September)

C TYLER LINDERBAUM

All-Rookie Team (PFWA)

LS NICK MOORE

• Second-Team All-Pro (AP)

FB PATRICK RICARD

Pro Bowl (starter)



LB ROQUAN SMITH

- Pro Bowl (starter)
- First-Team All-Pro (AP)
- AII-AFC (PFWA)
- Butkus Award
- · Local Media's Team MVP
- AFC Defensive Player of the Month (Dec.-Jan.)

LB PATRICK QUEEN

Local Media's "Good Guy" Award

K JUSTIN TUCKER

Pro Bowl (starter)



• Second-Team All-Pro (AP)



TE MARK ANDREWS produced team highs in all major receiving categories, including receptions (73), yards (847) and TDs (5), en route to his third-career Pro Bowl.



RS DEVIN DUVERNAY finished as the NFL's only player with at least 15 KORs and 15 PRs to rank in the Top 10 in both KOR avg. (26.5 - No. 10) & PR avg. (11.9 - No. 5).



ILB ROQUAN SMITH posted 86 tackles, 7 TFL, 2 sacks and 1 INT in nine games played after being traded to Baltimore in Week 9, en route to his first-career Pro Bowl.



K JUSTIN TUCKER connected on 37-of-43 FGs (86.0%) for a career-high and Ravens single-season record 142 points, a figure that also ranked No. 2 in the NFL.

2022 GAME-BY-GAME OFFENSE

| | | | | 000 DE | OLUL A D | 05100 | I BAVEN | | - PV 0 | | FENOE | | | | | | | N.V.N. |
|---|---|--|---|--|--|---|---|--|---|--|--|--|--|--|---|---|---|---|
| | 09/11 | 09/18 | 09/25 | 022 RE 10/02 | 10/09 | 10/16 | N RAVEN 10/23 | S GAMI 10/27 | BY-G/ 11/07 | 11/20 | 11/27 | 12/04 | 12/11 | 12/17 | 12/24 | 01/01 | 01/08 | |
| | @ NYJ | vs. MIA | @ NE | vs. BUF | vs. CIN | @ NYG | vs. CLE | @ TB | @ NO | vs. CAR | @ JAX | vs. DEN | @ PIT | @ CLE | vs. ATL | vs. PIT | @ CIN | Totals |
| FIRST DOWNS | | IVIIA | | | | | ULL | | | UAIN | | DLIN | | | | | CIN | |
| Total | 13 | 23 | 19 | 22 | 22 | 23 | 17 | 27 | 23 | 19 | 24 | 20 9 | 18 | 17 | 15 | 15 | 20 | 337 |
| Rushing Passing | 4 8 | 6 13 | 8 11 | 13 7 | 13 7 | 10 13 | 11 5 | 11 15 | 14 7 | 10 9 | 13 10 | 8 | 12 5 | 10 6 | 10 5 | 6 8 | 7 12 | 167 149 |
| Penalty | 1 | 4 | 0 | 2 | 2 | 0 | 1 | 1 | 2 | Ó | 1 | 3 | 1 | 1 | Ö | 1 | 1 | 21 |
| THIRD DOWNS | | | | | | | | | | | | | | | | | | |
| Attempts | 13 5 | 10 3 | 11 5 | 13 | 11 5 | 10 | 15 | 13 | 15 | 15 | 14 8 | 13 | 13 | 12 5 | 12 | 12 5 | 16 | 218 |
| Converted Percentage | 38.5% | | 5 45.5% | 6 46.2% | | 4 40.0% | 7 46.7% | 6 46.2% | 9 60.0% | 6 40.0% | | 3 23.1% | 4 30.8% | | 4 33 3% | | 6 37.5% | 91 41.7% |
| FOURTH DOWNS | 00.070 | 00.070 | 10.070 | 10.270 | 10.0% | 10.0% | 10.770 | 10.270 | 00.070 | 10.070 | 07.170 | 20.170 | 00.070 | 11.7.0 | 00.070 | 111770 | 07.0% | |
| Attempts | 0 | 3 | 0 | 2 | 1 | 0 | 2 | 1 | 0 | 0 | 1 | 3 | 2 | 3 | 0 | 0 | 2 | 20 |
| Converted | 0 | 1 33.3% | 0 | 1 | 0 | 0 | 2 100.0% | 0 0.0% | 0 0 | 0 | 0 | 3 | 1 | 0 | 0 0 | 0 0 | 0 0.0% | 8 40.0% |
| Percentage TOT. OFFENSE | U | 33.3% | 0 | 50.0% | 0.0% | U | 100.0% | 0.0% | U | U | 0.0% | 100.0% | 50.0% | 0.0% | U | U | 0.0% | 40.0% |
| Net Yards | 274 | 473 | 394 | 296 | 325 | 406 | 254 | 453 | 319 | 308 | 415 | 285 | 309 | 324 | 299 | 240 | 386 | 5,760 |
| Plays | 53 | 54 | 59 | 64 | 61 | 58 | 63 | 74 | 65 | 66 | 68 | 69 | 61 | 61 | 51 | 50 | 75 | 1,052 |
| Avg./Play | 5.2 | 8.8 | 6.7 | 4.6 | 5.3 | 7.0 | 4.0 | 6.1 | 4.9 | 4.7 | 6.1 | 4.1 | 5.1 | 5.3 | 5.9 | 4.8 | 5.1 | 5.5 |
| RUSHING Net Yards | 63 | 155 | 188 | 162 | 155 | 211 | 160 | 231 | 188 | 115 | 162 | 103 | 215 | 198 | 184 | 120 | 110 | 2,720 |
| Rush. Att. | 21 | 25 | 26 | 33 | 28 | 24 | 44 | 33 | 40 | 30 | 35 | 28 | 42 | 28 | 34 | 28 | 27 | 526 |
| Avg./Att. | 3.0 | 6.2 | 7.2 | 4.9 | 5.5 | 8.8 | 3.6 | 7.0 | 4.7 | 3.8 | 4.6 | 3.7 | 5.1 | 7.1 | 5.4 | 4.3 | 4.1 | 5.2 |
| PASSING | 011 | 040 | 001 | 104 | 170 | 105 | 0.4 | 000 | 101 | 100 | 0.50 | 100 | 0.4 | 100 | 115 | 100 | 076 | 0.040 |
| Net Yards Attempts | 211 30 | 318 29 | 206 29 | 134 29 | 170 32 | 195 32 | 94 16 | 222 38 | 131 22 | 193 33 | 253 32 | 182 37 | 94 17 | 126 30 | 115 17 | 120 21 | 276 44 | 3,040 488 |
| Completions | 17 | 21 | 18 | 20 | 19 | 17 | 9 | 27 | 12 | 24 | 16 | 30 | 11 | 17 | 9 | 14 | 19 | 300 |
| Completion Pct | 56.7% | 72.4% | 62.1% | 69.0% | 59.4% | 53.1% | 56.3% | 71.1% | 54.5% | 72.7% | 50.0% | 81.1% | 64.7% | 56.7% | 52.9% | 66.7% | 43.2% | 61.5% |
| Avg. Gain Per Pass Play | 6.6 1 | 11.0 0 | 6.2 1 | 4.3 2 | 5.2 1 | 5.7 1 | 4.9 0 | 5.4 0 | 5.2 0 | 5.4 1 | 7.7 0 | 4.4 2 | 4.9 0 | 3.8 1 | 6.8 0 | 5.5 1 | 5.8 2 | 5.8 13 |
| Intercepted Gross Yards | 213 | 318 | 218 | 144 | 174 | 210 | 120 | 238 | 133 | 209 | 254 | 198 | 104 | 138 | 115 | 130 | 286 | 3,202 |
| Sacked | 2.0 | 0.0 | 4.0 | 2.0 | 1.0 | 2.0 | 3.0 | 3.0 | 3.0 | 3.0 | 1.0 | 4.0 | 2.0 | 3.0 | 0.0 | 1.0 | 4.0 | 38.0 |
| Yards Lost | 2 | 0 | 12 | 10 | 4 | 15 | 26 | 16 | 2 | 16 | 1 | 16 | 10 | 12 | 0 | 10 | 10 | 162 |
| PENALTIES Number | 5 | 1 | 2 | 9 | 6 | 10 | 3 | 7 | 5 | 10 | 3 | 3 | 5 | 3 | 1 | 4 | 5 | 82 |
| Yards | 29 | 5 | 10 | 70 | 48 | 74 | 53 | 101 | 31 | 93 | 20 | 15 | 46 | 25 | 6 | 30 | 22 | 678 |
| FUMBLES | | | | | | | | | | | | | | | | | | |
| Number | 1 0 | 1 0 | 1 1 | 0 0 | 1 0 | 2 1 | 1 | 0 0 | 1 0 | 0 | 3 2 | 1 0 | 2 0 | 4 1 | 1 0 | 0 0 | 2 | 21 |
| Lost PUNTING | U | U | | U | U | _ ' | 1 | U | U | U | | U | U | ı | U | U | | 8 |
| Yards | 291 | 81 | 133 | 152 | 79 | 95 | 181 | 210 | 193 | 251 | 53 | 303 | 124 | 41 | 115 | 179 | 137 | 2,618 |
| Punts | 6 | 2 | 3 | 3 | 2 | 2 | 3 | 4 | 4 | 7 | 1 | 6 | 3 | 1 | 3 | 4 | 3_ | 57 |
| Net Avg. | 40.2 48.5 | 36.5 40.5 | 40.0 44.3 | 41.7 50.7 | 39.5 39.5 | 33.5 47.5 | 49.0 60.3 | 44.3 52.5 | 46.3 48.3 | 33.4 35.9 | 33.0 53.0 | 47.3 50.5 | 41.3 41.3 | 41.0 41.0 | 38.3 38.3 | 39.8 44.8 | 41.7 45.7 | 40.9 45.9 |
| Gross Avg. Touchbacks | 40.5 | 0 | 0 | 1 | 0 | 47.5 | 1 | 0 | 40.3 | 1 | 1 | 0 | 41.3 | 0 | 0 | 44.0 | 45.7 | 7 |
| Punts Blocked | 0 | Ö | 0 | 0 | 0 | Ö | Ö | 0 | 0 | 0 | 0 | Ö | Ö | Ö | 0 | Ö | Ö | 0 |
| Punt Returns | 2 | 1 | 2 | 0 | 1 | 1 | 1 | 3 | 0 | 2 | 0 | 1 | 1 | 1 | 2 | 1 | 1 | 20 |
| Punt Return Yards Punt Return Avg. | 17 8.5 | 5 5.0 | 55 27.5 | 0 0 | 4 4.0 | 12 12.0 | 46 46.0 | 27 9.0 | 0 0 | 5 2.5 | 0 0 | 3 3.0 | 9 9.0 | 7 7.0 | 14 7.0 | 2 2.0 | 8 8.0 | 214 10.7 |
| Inside 20 | 3 | 0 | 1 | Ö | 2 | 0 | 1 | 2 | 2 | 4 | Ö | 5 | 1 | 1 | 1 | 2 | 1 | 26 |
| Fair Catches | 2 | 0 | 0 | 1 | 1 | 3 | 0 | 0 | 3 | 3 | 0 | 3 | 0 | 2 | 1 | 0 | 1 | 20 |
| SCORING Points | 24 | | | | | | | | 07 | | | | | | | | | |
| Q1 | | 38 | 37 | 20 | 10 | 20 | 23 | 27 | 71 | 12 | 27 | 10 | 16 | 2 | 17 | 12 | 16 | 350 |
| ٧. | 24 3 | 38 7 | 37 7 | 20 14 | 19 3 | 20 0 | 23 3 | 27 3 | 27 7 | 13 0 | 27 6 | 10 0 | 16 10 | 3 0 | 17 3 | 13 0 | 16 0 | 350 66 |
| Q2 | 3 7 | 7 21 | 7 7 | 14 6 | 3 7 | 0 10 | 3 10 | 3 0 | 7 7 | 0 | 6 3 | 0 | 10 3 | 0 3 | 3 11 | 0 10 | 0 7 | 66 118 |
| Q2 Q3 | 3 7 14 | 7 21 7 | 7 7 17 | 14 6 0 | 3 7 3 | 0 10 3 | 3 10 7 | 3 0 14 | 7 7 3 | 0 3 0 | 6 3 3 | 0 3 0 | 10 3 0 | 0 3 0 | 3 11 0 | 0 10 3 | 0 7 6 | 66 118 80 |
| Q2 | 3 7 | 7 21 | 7 7 | 14 6 | 3 7 | 0 10 | 3 10 | 3 0 | 7 7 | 0 | 6 3 | 0 | 10 3 | 0 3 | 3 11 | 0 10 | 0 7 | 66 118 |
| Q2 Q3 Q4 OT TD Rushing | 3 7 14 0 0 | 7 21 7 3 0 1 | 7 7 17 6 0 1 | 14 6 0 0 0 | 3 7 3 6 0 | 0 10 3 7 0 | 3 10 7 3 0 2 | 3 0 14 10 0 1 | 7 7 3 10 0 2 | 0 3 0 10 0 | 6 3 3 15 0 | 0 3 0 7 0 1 | 10 3 0 3 0 | 0 3 0 0 0 | 3 11 0 3 0 0 | 0 10 3 0 0 | 0 7 6 3 0 | 66 118 80 86 0 14 |
| Q2 Q3 Q4 OT TD Rushing TD Passing | 3 7 14 0 0 0 3 | 7 21 7 3 0 1 3 | 7 7 17 6 0 1 4 | 14 6 0 0 0 1 1 | 3 7 3 6 0 0 | 0 10 3 7 0 1 | 3 10 7 3 0 2 | 3 0 14 10 0 1 2 | 7 7 3 10 0 2 1 | 0 3 0 10 0 1 | 6 3 3 15 0 1 | 0 3 0 7 0 1 | 10 3 0 3 0 1 | 0 3 0 0 0 0 | 3 11 0 3 0 0 | 0 10 3 0 0 0 | 0 7 6 3 0 1 | 66 118 80 86 0 14 19 |
| Q2 Q3 Q4 OT TD Rushing TD Passing TD KO Returns | 3 7 14 0 0 | 7 21 7 3 0 1 | 7 7 17 6 0 1 | 14 6 0 0 0 | 3 7 3 6 0 | 0 10 3 7 0 | 3 10 7 3 0 2 | 3 0 14 10 0 1 | 7 7 3 10 0 2 | 0 3 0 10 0 | 6 3 3 15 0 | 0 3 0 7 0 1 | 10 3 0 3 0 | 0 3 0 0 0 | 3 11 0 3 0 0 | 0 10 3 0 0 | 0 7 6 3 0 | 66 118 80 86 0 14 |
| Q2 Q3 Q4 OT TD Rushing TD Passing TD KO Returns TD Punt Returns TD Sp. Teams | 3 7 14 0 0 0 3 0 | 7 21 7 3 0 1 3 1 0 | 7 7 17 6 0 1 4 0 0 | 14 6 0 0 1 1 0 0 | 3 7 3 6 0 0 1 0 0 | 0 10 3 7 0 1 1 0 0 | 3 10 7 3 0 2 0 0 0 | 3 0 14 10 0 1 2 0 0 | 7 7 3 10 0 2 1 0 0 | 0 3 0 10 0 1 0 0 0 | 6 3 3 15 0 1 1 0 0 | 0 3 0 7 0 1 0 0 0 | 10 3 0 3 0 1 0 0 0 | 0 3 0 0 0 0 0 0 | 3 11 0 3 0 0 1 0 0 | 0 10 3 0 0 0 1 0 0 | 0 7 6 3 0 1 0 0 | 66 118 80 86 0 14 19 1 |
| Q2 Q3 Q4 OT TD Rushing TD Passing TD KO Returns TD Punt Returns TD Sp. Teams TD Def. Returns | 3 7 14 0 0 0 3 0 0 | 7 21 7 3 0 1 3 1 0 | 7 7 17 6 0 1 4 0 0 0 | 14 6 0 0 1 1 0 0 0 | 3 7 3 6 0 0 1 0 0 | 0 10 3 7 0 1 1 0 0 | 3 10 7 3 0 2 0 0 0 | 3 0 14 10 0 1 2 0 0 0 | 7 7 3 10 0 2 1 0 0 0 | 0 3 0 10 0 1 0 0 0 0 | 6 3 3 15 0 1 1 0 0 | 0 3 0 7 0 1 0 0 0 | 10 3 0 3 0 1 0 0 0 | 0 3 0 0 0 0 0 0 | 3 11 0 3 0 0 1 0 0 0 | 0 10 3 0 0 0 1 0 0 | 0 7 6 3 0 1 0 0 0 | 66 118 80 86 0 14 19 1 0 |
| Q2 Q3 Q4 OT TD Rushing TD Passing TD KO Returns TD Punt Returns TD Sp. Teams TD Def. Returns Total TDs | 3 7 14 0 0 0 3 0 | 7 21 7 3 0 1 3 1 0 | 7 7 17 6 0 1 4 0 0 | 14 6 0 0 1 1 0 0 | 3 7 3 6 0 0 1 0 0 | 0 10 3 7 0 1 1 0 0 | 3 10 7 3 0 2 0 0 0 | 3 0 14 10 0 1 2 0 0 | 7 7 3 10 0 2 1 0 0 | 0 3 0 10 0 1 0 0 0 | 6 3 3 15 0 1 1 0 0 | 0 3 0 7 0 1 0 0 0 | 10 3 0 3 0 1 0 0 0 | 0 3 0 0 0 0 0 0 | 3 11 0 3 0 0 1 0 0 | 0 10 3 0 0 0 1 0 0 | 0 7 6 3 0 1 0 0 | 66 118 80 86 0 14 19 1 |
| Q2 Q3 Q4 OT TD Rushing TD Passing TD KO Returns TD Punt Returns TD Sp. Teams TD Def. Returns Total TDs PAT Attempts PAT Made | 3 7 14 0 0 0 3 0 0 0 0 3 3 3 3 3 | 7 21 7 3 0 1 3 1 0 0 5 5 | 7 7 17 6 0 1 4 0 0 0 0 5 5 | 14 6 0 0 1 1 0 0 0 2 2 2 | 3 7 3 6 0 0 1 0 0 0 1 1 1 1 | 0 10 3 7 0 1 1 0 0 0 2 2 2 | 3 10 7 3 0 2 0 0 0 0 0 2 2 2 2 | 3 0 14 10 0 1 2 0 0 0 0 3 3 3 | 7 7 3 10 0 2 1 0 0 0 0 3 3 3 | 0 3 0 10 0 1 0 0 0 0 0 | 6 3 3 15 0 1 1 0 0 0 2 2 2 | 0 3 0 7 0 1 0 0 0 0 0 | 10 3 0 3 0 1 0 0 0 0 0 | 0 3 0 0 0 0 0 0 0 0 | 3 11 0 3 0 0 1 0 0 0 1 1 0 | 0 10 3 0 0 0 1 0 0 0 0 | 0 7 6 3 0 1 0 0 0 0 0 | 66 118 80 86 0 14 19 1 0 0 34 34 33 |
| Q2 Q3 Q4 OT TD Rushing TD Passing TD KO Returns TD Punt Returns TD Sp. Teams TD Def. Returns Total TDs PAT Attempts PAT Made FG Attempts | 3 7 14 0 0 0 3 0 0 0 0 3 3 3 1 | 7 21 7 3 0 1 3 1 0 0 5 5 5 | 7 7 17 6 0 1 4 0 0 0 0 5 5 4 1 | 14 6 0 0 1 1 0 0 0 2 2 2 2 | 3 7 3 6 0 0 1 0 0 0 1 1 1 1 1 1 | 0 10 3 7 0 1 1 0 0 0 0 2 2 2 3 | 3 10 7 3 0 2 0 0 0 0 0 2 2 2 2 2 2 2 3 | 3 0 14 10 0 1 2 0 0 0 0 3 3 3 3 | 7 7 3 10 0 2 1 0 0 0 0 3 3 3 2 | 0 3 0 10 0 1 0 0 0 0 0 1 1 1 2 | 6 3 3 15 0 1 1 0 0 0 2 2 2 5 | 0 3 0 7 0 1 0 0 0 0 0 0 | 10 3 0 3 0 1 0 0 0 0 0 1 1 1 1 3 | 0 3 0 0 0 0 0 0 0 0 0 0 | 3 11 0 3 0 0 1 0 0 0 0 1 1 1 1 1 4 | 0 10 3 0 0 0 1 0 0 0 1 1 1 1 1 | 0 7 6 3 0 1 0 0 0 0 0 1 1 1 1 3 | 66 118 80 86 0 14 19 1 0 0 34 34 33 43 |
| Q2 Q3 Q4 OT TD Rushing TD Passing TD KO Returns TD Punt Returns TD Sp. Teams TD Def. Returns Total TDs PAT Attempts PAT Made FG Attempts FG Made | 3 7 14 0 0 0 3 0 0 0 0 3 3 3 3 1 1 | 7 21 7 3 0 1 3 1 0 0 5 5 | 7 7 17 6 0 1 4 0 0 0 0 5 5 | 14 6 0 0 1 1 0 0 0 2 2 2 | 3 7 3 6 0 0 1 0 0 0 1 1 1 1 | 0 10 3 7 0 1 1 0 0 0 2 2 2 | 3 10 7 3 0 2 0 0 0 0 0 2 2 2 2 | 3 0 14 10 0 1 2 0 0 0 0 3 3 3 | 7 7 3 10 0 2 1 0 0 0 0 3 3 3 | 0 3 0 10 0 1 0 0 0 0 0 | 6 3 3 15 0 1 1 0 0 0 2 2 2 | 0 3 0 7 0 1 0 0 0 0 0 | 10 3 0 3 0 1 0 0 0 0 0 | 0 3 0 0 0 0 0 0 0 0 | 3 11 0 3 0 0 1 0 0 0 1 1 0 | 0 10 3 0 0 0 1 0 0 0 0 | 0 7 6 3 0 1 0 0 0 0 0 | 66 118 80 86 0 14 19 1 0 0 34 34 33 |
| Q2 Q3 Q4 OT TD Rushing TD Passing TD KO Returns TD Punt Returns TD Sp. Teams TD Def. Returns Total TDs PAT Attempts PAT Made FG Attempts | 3 7 14 0 0 0 3 0 0 0 0 3 3 1 1 0 0 | 7 21 7 3 0 1 3 1 0 0 0 5 5 5 1 1 0 | 7 7 7 17 6 0 1 4 0 0 0 5 5 4 1 1 0 0 | 14 6 0 0 1 1 0 0 0 2 2 2 2 2 0 0 | 3 7 3 6 0 0 1 0 0 0 1 1 1 1 4 4 0 0 | 0 10 3 7 0 1 1 0 0 0 0 2 2 2 2 3 2 0 | 3 10 7 3 0 2 0 0 0 0 0 2 2 2 2 2 2 3 3 0 0 0 0 | 3 0 14 10 0 1 2 0 0 0 0 3 3 3 3 2 0 0 | 7 7 3 10 0 2 1 0 0 0 0 3 3 3 2 2 0 0 | 0 3 0 10 0 1 0 0 0 0 0 1 1 1 2 2 0 | 6 3 3 15 0 1 1 0 0 0 0 2 2 2 5 4 0 1 | 0 3 0 7 0 1 0 0 0 0 0 1 1 1 1 1 | 10 3 0 3 0 1 0 0 0 0 0 1 1 1 3 3 0 0 0 0 | 0 3 0 0 0 0 0 0 0 0 0 0 0 0 0 | 3 11 0 3 0 0 0 1 0 0 0 1 1 1 4 3 0 1 | 0 10 3 0 0 0 1 0 0 0 1 1 1 1 2 2 0 0 | 0 7 6 3 0 1 0 0 0 0 0 1 1 1 1 3 3 0 0 0 0 0 0 | 66 118 80 86 0 14 19 1 0 0 34 34 33 43 37 0 |
| Q2 Q3 Q4 OT TD Rushing TD Passing TD KO Returns TD Punt Returns TD Sp. Teams TD Def. Returns Total TDs PAT Attempts PAT Made FG Attempts FG Made Safety 2-Pt Attempts 2-Pt Made | 3 7 14 0 0 0 3 0 0 0 0 3 3 1 1 0 0 0 0 | 7 21 7 3 0 1 3 1 0 0 5 5 5 1 1 0 0 | 7 7 7 17 6 0 1 4 0 0 0 0 5 5 4 1 1 0 0 0 | 14 6 0 0 1 1 0 0 0 2 2 2 2 2 0 0 | 3 7 3 6 0 0 1 0 0 0 0 1 1 1 1 4 4 0 0 | 0 10 3 7 0 1 1 0 0 0 0 2 2 2 2 3 0 0 | 3 10 7 3 0 2 0 0 0 0 0 0 2 2 2 2 2 2 3 3 0 0 0 0 | 3 0 14 10 0 1 2 0 0 0 0 3 3 3 3 2 0 0 | 7 7 3 10 0 2 1 0 0 0 0 0 3 3 3 2 2 0 0 0 | 0 3 0 10 0 1 0 0 0 0 0 1 1 1 2 2 0 0 | 6 3 3 15 0 1 1 0 0 0 2 2 2 5 4 0 1 1 | 0 3 0 7 0 1 0 0 0 0 0 1 1 1 1 1 1 0 0 0 | 10 3 0 3 0 1 0 0 0 0 0 1 1 1 3 3 0 0 0 0 | 0 3 0 0 0 0 0 0 0 0 0 0 0 0 0 0 0 0 0 0 | 3 11 0 3 0 0 1 0 0 0 0 1 1 1 4 3 0 0 | 0 10 3 0 0 0 1 0 0 0 0 1 1 1 2 2 0 0 | 0 7 6 3 0 1 0 0 0 0 0 1 1 1 3 3 0 0 0 0 0 0 0 | 66 118 80 86 0 14 19 1 0 0 34 34 33 43 37 0 2 2 |
| Q2 Q3 Q4 OT TD Rushing TD Passing TD KO Returns TD Punt Returns TD Sp. Teams TD Def. Returns Total TDs PAT Attempts PAT Made FG Attempts FG Made Safety 2-Pt Attempts 2-Pt Made Time of Possession | 3 7 14 0 0 0 3 0 0 0 0 3 3 1 1 0 0 | 7 21 7 3 0 1 3 1 0 0 0 5 5 5 1 1 0 0 | 7 7 7 17 6 0 1 4 0 0 0 0 5 5 4 1 1 0 0 0 | 14 6 0 0 1 1 0 0 0 2 2 2 2 2 0 0 | 3 7 3 6 0 0 1 0 0 0 1 1 1 1 4 4 0 0 | 0 10 3 7 0 1 1 0 0 0 0 2 2 2 2 3 0 0 | 3 10 7 3 0 2 0 0 0 0 0 2 2 2 2 2 2 3 3 0 0 0 0 | 3 0 14 10 0 1 2 0 0 0 0 3 3 3 3 2 0 0 | 7 7 3 10 0 2 1 0 0 0 0 3 3 3 2 2 0 0 | 0 3 0 10 0 1 0 0 0 0 0 1 1 1 2 2 0 0 | 6 3 3 15 0 1 1 0 0 0 2 2 2 5 4 0 1 1 | 0 3 0 7 0 1 0 0 0 0 0 1 1 1 1 1 | 10 3 0 3 0 1 0 0 0 0 0 1 1 1 3 3 0 0 0 0 | 0 3 0 0 0 0 0 0 0 0 0 0 0 0 0 | 3 11 0 3 0 0 1 0 0 0 0 1 1 1 4 3 0 0 | 0 10 3 0 0 0 1 0 0 0 1 1 1 1 2 2 0 0 | 0 7 6 3 0 1 0 0 0 0 0 1 1 1 3 3 0 0 0 0 0 0 0 | 66 118 80 86 0 14 19 1 0 0 34 34 33 43 37 0 |
| Q2 Q3 Q4 OT TD Rushing TD Passing TD KO Returns TD Punt Returns TD Sp. Teams TD Def. Returns Total TDs PAT Attempts PAT Made FG Attempts FG Made Safety 2-Pt Attempts 2-Pt Made Time of Possession KICKOFFS | 3 7 14 0 0 0 3 0 0 0 0 3 3 1 1 0 0 0 0 | 7 21 7 3 0 1 3 1 0 0 5 5 5 1 1 0 0 | 7 7 7 17 6 0 1 4 0 0 0 0 5 5 4 1 1 0 0 0 | 14 6 0 0 1 1 0 0 0 2 2 2 2 2 0 0 | 3 7 3 6 0 0 1 0 0 0 0 1 1 1 1 4 4 0 0 | 0 10 3 7 0 1 1 0 0 0 0 2 2 2 2 3 0 0 | 3 10 7 3 0 2 0 0 0 0 0 0 2 2 2 2 2 2 3 3 0 0 0 0 | 3 0 14 10 0 1 2 0 0 0 0 3 3 3 3 2 0 0 | 7 7 3 10 0 2 1 0 0 0 0 0 3 3 3 2 2 0 0 0 | 0 3 0 10 0 1 0 0 0 0 0 1 1 1 2 2 0 0 | 6 3 3 15 0 1 1 0 0 0 2 2 2 5 4 0 1 1 | 0 3 0 7 0 1 0 0 0 0 0 1 1 1 1 1 1 0 0 0 | 10 3 0 3 0 1 0 0 0 0 0 1 1 1 3 3 0 0 0 0 | 0 3 0 0 0 0 0 0 0 0 0 0 0 0 0 0 0 0 0 0 | 3 11 0 3 0 0 1 0 0 0 0 1 1 1 4 3 0 0 | 0 10 3 0 0 0 1 0 0 0 0 1 1 1 2 2 0 0 | 0 7 6 3 0 1 0 0 0 0 0 1 1 1 3 3 0 0 0 0 0 0 0 | 66 118 80 86 0 14 19 1 0 0 34 34 33 43 37 0 2 2 |
| Q2 Q3 Q4 OT TD Rushing TD Passing TD KO Returns TD Punt Returns TD Sp. Teams TD Def. Returns Total TDs PAT Attempts PAT Made FG Attempts FG Made Safety 2-Pt Attempts 2-Pt Made Time of Possession | 3 7 14 0 0 0 3 0 0 0 0 3 3 3 1 1 0 0 0 2 7:30 0 0 0 0 0 0 0 0 0 0 0 0 0 0 0 0 0 0 | 7 21 7 3 0 1 3 1 0 0 0 5 5 5 1 1 0 0 25:13 | 7 7 7 17 6 0 1 4 0 0 0 0 5 5 5 4 1 1 0 0 0 3 3 3 3 3 3 3 3 3 3 3 3 3 3 3 | 14 6 0 0 0 1 1 1 0 0 0 0 2 2 2 2 2 0 0 0 3 8 1 9 1 9 9 9 9 9 9 9 9 9 9 9 9 9 9 9 9 | 3 7 3 6 0 0 1 0 0 0 1 1 1 4 4 4 0 0 0 29:59 | 0 10 3 7 0 1 1 0 0 0 0 2 2 2 2 3 2 0 0 0 2 2 2 2 3 2 | 3 10 7 3 0 2 0 0 0 0 0 0 2 2 2 2 2 3 3 0 0 0 0 | 3 0 14 10 0 1 2 0 0 0 0 0 3 3 3 3 2 0 0 0 3 3 3 3 3 3 | 7 7 7 3 10 0 2 1 0 0 0 0 0 3 3 3 2 2 0 0 0 0 3 3 3 3 2 2 0 0 0 0 | 0 3 0 10 0 1 0 0 0 0 0 0 1 1 1 2 2 0 0 0 33:14 | 6 3 3 15 0 1 1 0 0 0 0 2 2 2 2 5 4 0 1 1 1 3 3 3 3 3 3 5 4 6 1 1 1 1 1 1 3 1 3 1 3 1 3 1 3 1 3 1 3 | 0 3 0 7 0 1 0 0 0 0 0 0 1 1 1 1 1 1 0 0 0 0 | 10 3 0 3 0 1 0 0 0 0 0 0 1 1 1 3 3 0 0 0 0 | 0 3 0 0 0 0 0 0 0 0 0 0 0 0 0 0 0 0 0 0 | 3 111 0 3 0 0 0 1 0 0 0 0 1 1 1 4 3 0 0 1 1 1 2 1 1 2 1 1 1 1 2 1 1 1 1 1 1 | 0 10 3 0 0 0 1 0 0 0 0 1 1 1 2 2 0 0 0 2 5 1 0 0 0 0 0 0 0 0 0 0 0 0 0 0 0 0 0 0 | 0 7 6 3 0 1 0 0 0 0 0 0 1 1 1 3 3 0 0 0 0 0 0 | 66 118 80 86 0 14 19 1 0 0 34 33 43 37 0 2 2 2 529:46 |

2022 POSTSEASON GAME-BY-GAME OFFENSE

| | 2022 POSTSEASON RAVENS GAME-BY-GAN | ME OFFENSE |
|---|------------------------------------|-------------|
| | 01/15 @ | |
| FIRST DOWNS | CĬN | Totals |
| FIRST DOWNS Total | 23 | 23 |
| Rushing | 10 | 10 |
| Passing Penalty | 11 2 | 11 2 |
| THIRD DOWNS | | - |
| Attempts | 11 | 11 |
| Converted | 3 27.3% | 3 27.3% |
| Percentage FOURTH DOWNS | 27.3% | 21.3% |
| Attempts | 3 | 3 |
| Converted | 2 66.7% | 2 66.7% |
| Percentage TOT. OFFENSE | 00.7 % | 00.7 % |
| Net Yards | 364 | 364 |
| Plays | 66 | 66 |
| Avg./Play RUSHING | 5.5 | 5.5 |
| Net Yards | 155 | 155 |
| Rush. Att. | 35 | 35 |
| Avg./Att. | 4.4 | 4.4 |
| PASSING Net Yards | 209 | 209 |
| Attempts | 29 | 29 |
| Completions | 17 58.6% | 17 58.6% |
| Completion Pct Avg. Gain Per Pass Play | 6.7 | 6.7 |
| Intercepted | 1 | 1 |
| Gross Yards | 226 2.0 | 226 2.0 |
| Sacked Yards Lost | 2.0 17 | 2.0 17 |
| PENALTIES | ·· | |
| Number | 4 | 4 |
| Yards FUMBLES | 36 | 36 |
| Number | 2 | 2 |
| Lost | 1 | 1 |
| PUNTING Yards | 142 | 142 |
| Punts | 3 | 3 |
| Net Avg. | 44.3 | 44.3 |
| Gross Ávg. Touchbacks | 47.3 0 | 47.3 0 |
| Punts Blocked | 0 | Ö |
| Punt Returns | 2 | 2 26 |
| Punt Return Yards Punt Return Avg. | 26 13.0 | 13.0 |
| Inside 20 | 2 | 2 |
| Fair Catches | 1 | 1 |
| SCORING Points | 17 | 17 |
| 01 | 0 | 0 |
| Q2 | 10 7 | 10 7 |
| Q3 Q4 | 0 | 0 |
| OT | 0 | 0 |
| TD Rushing | 0 2 | 0 2 |
| TD Passing TD KO Returns | 0 | 0 |
| TD Punt Returns | 0 | 0 |
| TD Sp. Teams TD Def. Returns | 0 | 0 0 |
| Total TDs | 2 | 2 |
| PAT Attempts | 2 | 2 |
| PAT Made FG Attempts | 2 1 | 2 1 |
| FG Made | i | i |
| Safety | 0 | 0 |
| 2-Pt Áttempts 2-Pt Made | 0 0 | 0 0 |
| Time of Possession | 32:26 | 32:26 |
| KICKOFFS | • | |
| Kickoff Returns Kickoff Return Yards | 3 65 | 3 65 |
| Kickoff Return Yards Kickoff Return Avg. | 05 21.7 | 21.7 |
| | = | |

2022 GAME-BY-GAME DEFENSE

| | | | 0. | 000 DE0 | UI AB G | EAGON | DAVEN | OANE | DV OAL | E DEEE | NOE | | | | | | | X.20c. |
|---|--------------|--------------|--------------|--------------|--------------|--------------|--------------|----------------------|--------------|--------------|--------------|--------------|-----------|--------------|------------|--------------|--------------|--------------|
| | 09/11 | 09/18 | 09/25 | 10/02 | 10/09 | 10/16 | 10/23 | S GAME- 10/27 | 11/07 | 11/20 | 11/27 | 12/04 | 12/11 | 12/17 | 12/24 | 01/01 | 01/08 | |
| | @ NYJ | vs. MIA | @ NE | vs. BUF | vs. CIN | @ NYG | vs. CLE | @ TB | @ NO | vs. CAR | @ JAX | vs. DEN | @ PIT | @ CLE | vs. ATL | vs. PIT | @ CIN | Totals |
| FIRST DOWNS | | 07 | 00 | 00 | 00 | 10 | 10 | 00 | 10 | 10 | 10 | 10 | | 10 | 17 | 00 | 15 | 200 |
| Total Rushing | 24 3 | 27 5 | 22 10 | 22 7 | 20 7 | 18 5 | 18 8 | 20 4 | 13 2 | 13 4 | 18 1 | 12 4 | 23 3 | 19 8 | 17 5 | 22 13 | 15 2 | 323 91 |
| Passing | 18 | 22 | 12 | 14 | 10 | 11 | 8 | 13 | 10 | 7 | 16 | 7 | 16 | 10 | 11 | 9 | 12 | 206 |
| Penalty | 3 | 0 | 0 | 1 | 3 | 2 | 2 | 3 | 1 | 2 | 1 | 1 | 4 | 1 | 1 | 0 | 1 | 26 |
| THIRD DOWNS | 1.4 | 11 | • | 11 | 10 | 1.4 | 11 | 10 | 11 | 10 | 10 | 10 | • | 1.5 | 1.4 | 1.0 | 15 | 000 |
| Attempts Converted | 14 2 | 11 7 | 9 2 | 11 4 | 10 4 | 14 7 | 11 2 | 13 4 | 11 3 | 12 3 | 13 4 | 12 2 | 8 4 | 15 5 | 14 5 | 16 10 | 15 5 | 209 73 |
| Percentage | 14.3% | | 22.2% | | | 50.0% | | 30.8% | 27.3% | | 30.8% | | | | 35.7% | | | |
| FOURTH DOWNS | | | | | | | | | | | | | | | | | | |
| Attempts | 4 | 2 | 2 1 | 1 | 1 | 0 | 1 1 | 1 1 | 1 1 | 1 | 3 | 0 | 0 | 2 | 4 1 | 0 | 1 | 24 |
| Converted Percentage | 3 75.0% | 100.0% | - | 1 100 0% | 0 0.0% | 0 | - | 100.0% | • | 0 0.0% | 2 66.7% | 0 0 | 0 | 2 100.0% | | 0 | 0 0.0% | 15 62.5% |
| TOT. OFFENSE | 7 0.0 % | 100.0% | 00.070 | 100.070 | 0.0% | - | 100.0% | 100.0% | 100.0% | 0.070 | 00.770 | U | - | 100.070 | 20.070 | | 0.070 | 02.0% |
| Net Yards | 380 | 547 | 447 | 326 | 291 | 238 | 336 | 349 | 243 | 205 | 332 | 272 | 329 | 283 | 327 | 351 | 257 | 5,513 |
| Plays | 79 | 69 | 63 | 62 | 59 | 62 | 56 | 62 | 49 | 54 | 61 | 52 | 53 | 64 | 68 | 70 | 64 | 1,047 |
| Avg./Play | 4.8 | 7.9 | 7.1 | 5.3 | 4.9 | 3.8 | 6.0 | 5.6 | 5.0 | 3.8 | 5.4 | 5.2 | 6.2 | 4.4 | 4.8 | 5.0 | 4.0 | 5.3 |
| RUSHING Net Yards | 83 | 86 | 145 | 125 | 101 | 83 | 113 | 44 | 48 | 36 | 38 | 88 | 65 | 143 | 115 | 198 | 55 | 1,566 |
| Rush. Att. | 17 | 18 | 28 | 25 | 21 | 31 | 24 | 15 | 15 | 17 | 20 | 28 | 20 | 33 | 33 | 41 | 20 | 406 |
| Avg./Att. | 4.9 | 4.8 | 5.2 | 5.0 | 4.8 | 2.7 | 4.7 | 2.9 | 3.2 | 2.1 | 1.9 | 3.1 | 3.3 | 4.3 | 3.5 | 4.8 | 2.8 | 3.9 |
| PASSING Not Vordo | 297 | 461 | 302 | 201 | 190 | 155 | 223 | 305 | 195 | 169 | 294 | 184 | 264 | 140 | 212 | 153 | 202 | 3,947 |
| Net Yards Attempts | 59 | 50 | 32 | 36 | 35 | 27 | 27 | 44 | 30 | 33 | 37 | 22 | 31 | 28 | 33 | 27 | 42 | 593 |
| Completions | 37 | 36 | 22 | 19 | 24 | 19 | 22 | 26 | 20 | 21 | 29 | 17 | 22 | 18 | 22 | 15 | 25 | 394 |
| Completion Pct | 62.7% 4.8 | 72.0% 9.0 | 68.8% 8.6 | 52.8% 5.4 | 68.6% 5.0 | 70.4% 5.0 | 81.5% 7.0 | 59.1% 6.5 | 66.7% 5.7 | 63.6% 4.6 | 78.4% 7.2 | 77.3% 7.7 | 71.0% | 64.3% 4.5 | 66.7% | 55.6% 5.3 | 59.5% 4.6 | 66.4% 6.2 |
| Avg. Gain Per Pass Play Intercepted | 4.6 | 9.0 | 3 | 5.4 1 | 5.0 1 | 0.0 | 7.0 | 0.5 | 5.7 1 | 2 | 0 | 0 | 3 | 4.5 0 | 0.1 | 0.3 | 4.0 | 0.2 14 |
| Gross Yards | 309 | 469 | 321 | 213 | 217 | 173 | 258 | 325 | 223 | 196 | 321 | 189 | 276 | 161 | 218 | 168 | 215 | 4,252 |
| Sacked | 3.0 | 1.0 | 3.0 | 1.0 | 3.0 | 4.0 | 5.0 | 3.0 | 4.0 | 4.0 | 4.0 | 2.0 | 2.0 | 3.0 | 2.0 | 2.0 | 2.0 | 48.0 |
| Yards Lost PENALTIES | 12 | 8 | 19 | 12 | 27 | 18 | 35 | 20 | 28 | 27 | 27 | 5 | 12 | 21 | 6 | 15 | 13 | 305 |
| Number | 6 | 8 | 3 | 4 | 4 | 3 | 6 | 4 | 5 | 9 | 4 | 4 | 2 | 3 | 5 | 6 | 3 | 79 |
| Yards | 81 | 51 | 16 | 31 | 20 | 25 | 45 | 35 | 40 | 66 | 19 | 48 | 15 | 32 | 48 | 43 | 35 | 650 |
| FUMBLES | _ | 0 | 2 | • | 0 | | 2 | 1 | 0 | _ | 0 | 0 | 0 | 0 | 0 | _ | | 10 |
| Number Lost | 2 1 | 0 | 3 1 | 2 1 | 0 | 1 | 3 2 | 1 1 | 0 | 2 1 | 2 1 | 0 0 | 0 0 | 0 | 2 | 0 | 1 1 | 19 11 |
| PUNTING | • | | | • | | | | | | | | | | | • | | | |
| Yards | 253 | 82 | 100 | 136 | 154 | 185 | 173 | 267 | 232 | 265 | 206 | 288 | 111 | 155 | 112 | 99 | 362 | 3,180 |
| Punts | 6 39.3 | 2 38.5 | 2 22.5 | 3 45.3 | 4 37.5 | 4 43.3 | 3 35.7 | 5 44.0 | 5 46.4 | 6 43.3 | 3 55.3 | 7 40.7 | 3 27.3 | 3 49.3 | 3 32.7 | 2 48.5 | 7 44.9 | 68 41.6 |
| Net Avg. Gross Avg. | 42.2 | 41.0 | 50.0 | 45.3 | 38.5 | 46.3 | 57.7 | 53.4 | 46.4 | 44.2 | 68.7 | 41.1 | 37.0 | 51.7 | 37.3 | 49.5 | 51.7 | 46.8 |
| Touchbacks | 0 | 0 | 0 | 0 | 0 | 0 | 1 | 1 | 0 | 0 | 2 | 0 | 1 | 0 | 0 | 0 | 2 | 7 |
| Punts Blocked | 0 | 0 | 0 2 | 0 1 | 0 | 0 | 0 2 | 0 | 0 1 | 0 2 | 0 | 0 3 | 0 2 | 0 | 0 | 0 | 0 | 0 22 |
| Punt Returns Punt Return Yards | 30 | 8 | 13 | 7 | 0 | 8 | 14 | 33 | 8 | -3 | 0 | ა 19 | 0 | 0 | 0 | 0 | 12 | 149 |
| Punt Return Avg. | 15.0 | 8.0 | 6.5 | 7.0 | 0 | 8.0 | 7.0 | 11.0 | 8.0 | -1.5 | 0 | 6.3 | 0.0 | 0 | 0 | 0 | 6.0 | 6.8 |
| Inside 20 | 2 | 1 | 0 | 1 0 | 0 | 2 | 1 0 | 2 1 | 2 | 4 | 1 0 | 2 | 0 1 | 1 | 0 | 1 | 3 1 | 23 20 |
| Fair Catches SCORING | 3 | U | U | U | | U | U | ' | | | U | | ' | - 1 | | 3 | - ' | |
| Points | 9 | 42 | 26 | 23 | 17 | 24 | 20 | 22 | 13 | 3 | 28 | 9 | 14 | 13 | 9 | 16 | 27 | 315 |
| Q1 | 0 | 0 | 0 | 3 | 0 | 0 | 10 | 10 | 0 | 0 | 0 | 3 | 7 | 0 | 0 | 3 | 10 | 46 |
| Q2 Q3 | 3 | 7 7 | 13 7 | 7 10 | 10 0 | 7 | 0 3 | 0 | 3 | 0 3 | 10 0 | 3 | 0 | 6 7 | 3 | 0 | 14 3 | 86 55 |
| Q4 | 6 | 28 | 6 | 3 | 7 | 14 | 7 | 12 | 7 | 0 | 18 | 0 | 7 | 0 | 3 | 10 | 0 | 128 |
| OT | 0 | 0 | 0 | 0 | 0 | 0 | 0 | 0 | 0 | 0 | 0 | 0 | 0 | 0 | 0 | 0 | 0 | 0 |
| TD Rushing TD Passing | 0 1 | 0 6 | 3 0 | 1 1 | 1 1 | 1 2 | 2 0 | 1 1 | 0 1 | 0 | 0 3 | 0 0 | 1 1 | 0 1 | 0 | 0 1 | 1 1 | 11 20 |
| TD KO Returns | 0 | 0 | 0 | 0 | 0 | 0 | 0 | 0 | 0 | 0 | 0 | 0 | 0 | 0 | 0 | 0 | 0 | 0 |
| TD Punt Returns | 0 | 0 | 0 | 0 | 0 | 0 | 0 | 0 | 0 | 0 | 0 | 0 | 0 | 0 | 0 | 0 | 0 | 0 |
| TD Sp. Teams TD Def. Returns | 0 | 0 | 0 | 0 0 | 0 | 0 | 0 0 | 0 | 0 | 0 | 0 0 | 0 0 | 0 0 | 0 | 0 | 0 | 0 1 | 0 1 |
| Total TDs | 1 | 6 | 3 | 2 | 2 | 3 | 2 | 2 | 1 | 0 | 3 | Ö | 2 | 1 | 0 | 1 | 3 | 32 |
| PAT Attempts | 1 | 6 | 3 | 2 | 2 | 3 | 2 | 2 | 1 | 0 | 3 | 0 | 2 | 1 | 0 | 1 | 3 | 32 |
| PAT Made FG Attempts | 0 2 | 6 0 | 2 | 2 | 2 1 | 3 1 | 2 | 1 | 1 2 | 0 1 | 3 2 | 0 4 | 2 1 | 1 4 | 0 | 1 4 | 3 | 29 38 |
| FG Made | 1 | 0 | 2 | 3 | 1 | 1 | 2 | 3 | 2 | 1 | 2 | 3 | 0 | 2 | 3 | 3 | 2 | 31 |
| Safety | 0 | 0 | 0 | 0 | 0 | 0 | 0 | 0 | 0 | 0 | 0 | 0 | 0 | 0 | 0 | 0 | 0 | 0 |
| 2-Pt Attempts 2-Pt Made | 0 | 0 | 1 0 | 0 0 | 0 | 0 | 0 | 1 0 | 0 | 0 | 1 1 | 0 0 | 0 | 0 | 0 | 0 | 0 | 3 1 |
| Time of Possession | 32:30 | | 29:24 | | | 31:52 | | 21:37 | 22:13 | | 27:21 | | | 33:08 | | | - | |
| KICKOFFS | | | | | | | | | | | | _ | | | | | | |
| Kickoff Returns | 2 48 | 1 18 | 2 45 | 2 46 | 2 54 | 1 47 | 1 27 | 0 | 2 33 | 1 8 | 0 | 3 32 | 1 29 | 1 21 | 4 67 | 1 29 | 2 48 | 26 552 |
| Kickoff Return Yards Kickoff Return Avg. | 24.0 | 18.0 | 22.5 | 23.0 | 27.0 | 47.0 | 27.0 | 0 | 16.5 | 8.0 | 0 | 10.7 | 29.0 | 21.0 | 16.8 | 29.0 | 24.0 | 21.2 |
| | | 7.0 | | | | | | | | | | | | | | | | |

2022 POSTSEASON GAME-BY-GAME DEFENSE

| | 2022 POSTSEASON RAVENS GAME-BY-GAN | IE DEFENSE |
|---------------------------------------|------------------------------------|------------|
| | 01/15 | |
| FIRST DOWNS | @ CIN | Totals |
| FIRST DOWNS Total | 18 | 18 |
| Rushing | 5 | 5 |
| Passing Penalty | 11 2 | 11 2 |
| THIRD DOWNS | _ | - |
| Attempts | 13 | 13 |
| Converted | 7 53.8% | 7 53.8% |
| Percentage FOURTH DOWNS | 33.0% | 33.0 % |
| Attempts | 0 | 0 |
| Converted Percentage | 0 0 | 0 0 |
| TOT. OFFENSE | <u> </u> | • |
| Net Yards | 234 | 234 |
| Plays Avg./Play | 54 4.3 | 54 4.3 |
| RUSHING | 4.0 | 4.0 |
| Net Yards | 51 | 51 |
| Rush. Att. Avg./Att. | 18 2.8 | 18 2.8 |
| PASSING | | 2.0 |
| Net Yards | 183 | 183 |
| Attempts Completions | 32 23 | 32 23 |
| Completion Pct | 71.9% | 71.9% |
| Avg. Gain Per Pass Play | 5.1 0 | 5.1 0 |
| Intercepted Gross Yards | 209 | 209 |
| Sacked | 4.0 | 4.0 |
| Yards Lost | 26 | 26 |
| PENALTIES Number | 7 | 7 |
| Yards | 42 | 42 |
| FUMBLES | 2 | 2 |
| Number Lost | 1 | 1 |
| PUNTING | | |
| Yards | 151 3 | 151 3 |
| Punts Net Avg. | 41.7 | 41.7 |
| Gross Avg. | 50.3 | 50.3 |
| Touchbacks Punts Blocked | 0 0 | 0 0 |
| Punt Returns | 2 | 2 |
| Punt Return Yards Punt Return Avg. | 9 4.5 | 9 4.5 |
| Inside 20 | 2 | 2 |
| Fair Catches | 1 | 1 |
| SCORING Points | 24 | 24 |
| 01 | 3 | 3 |
| Q2 | 6 8 | 6 8 |
| Q3 Q4 | 8 7 | 7 |
| OT | 0 | 0 |
| TD Rushing TD Passing | 1 1 | 1 |
| TD KO Returns | O | Ö |
| TD Punt Returns | 0 0 | 0 |
| TD Sp. Teams TD Def. Returns | 1 | 1 |
| Total TDs | 3 | 3 |
| PAT Attempts PAT Made | 3 2 | 3 2 |
| FG Attempts | 1 | ī |
| FG Made | 1 0 | 1 0 |
| Safety 2-Pt Attempts | 1 | 1 |
| 2-Pt Made | 1 | 1 |
| Time of Possession | 27:34 | 27:34 |
| KICKOFFS Kickoff Returns | 2 | 2 |
| Kickoff Return Yards | 42 | 42 |
| Kickoff Return Avg. | 21.0 | 21.0 |



GAME 1: RAVENS 24, JETS 9

Baltimore (1-0) • N.Y. Jets (0-1)

Sunday, September 11, 2022 • 1:00 PM EDT • MetLife Stadium • N.Y. Jets Rain and mid 70s Temp: 73° F, Humidity: 79%, Wind: W 3 mph • Attendance: 78,827 • Time: 3:03



| Baltimore Ravens | 3 | 7 | 14 | 0 — | – 24 |
|------------------|---|---|----|-----|-------------|
| New York Jets | 0 | 3 | 0 | 6 — | _ 9 |

| | | | SCORING DRIVES | | |
|--------|-----|-------|--|-----|-----|
| TEAM | QTR | TIME | SCORING PLAY | BAL | NYJ |
| Ravens | 1 | 03:16 | J.Tucker 24 yd. Field Goal (4-7, 1:40) | 3 | 0 |
| Ravens | 2 | 03:45 | D.Duvernay 25 yd. pass from L.Jackson (J.Tucker kick) (3-62, 0:56) | 10 | 0 |
| Jets | 2 | 00:24 | G.Zuerlein 45 yd. Field Goal (8-48, 3:21) | 10 | 3 |
| Ravens | 3 | 07:14 | D.Duvernay 17 yd. pass from L.Jackson (J.Tucker kick) (6-44, 3:10) | 17 | 3 |
| Ravens | 3 | 02:06 | R.Bateman 55 yd. pass from L.Jackson (J.Tucker kick) (5-88, 2:31) | 24 | 3 |
| Jets | 4 | 01:00 | T.Conklin 3 yd. pass from J.Flacco (kick failed, wl) (11-43, 1:42) | 24 | 9 |

| NEW ' | YORK J | ETS (HEAD COACH: RO | BERT SALEH) | | |
|---|--|--|---|---|---|
| OFFE | NSE | | DEFENS | E | |
| WR | 8 | E. Moore | DE | 91 | J. Franklin-Myers |
| LT | 76 | G. Fant | DL | 98 | S. Rankins |
| LG | 78 | L. Tomlinson | DE | 95 | Q. Williams |
| С | 60 | C. McGovern | LB | 57 | C. Mosley |
| RG | 75 | A. Vera-Tucker | LB | 56 | Q. Williams |
| RT | 61 | M. Mitchell | LB | 58 | C. Lawson |
| TE | 81 | L. Cager | LB | 9 | K. Alexander |
| TE | 83 | T. Conklin | CB | 4 | D. Reed |
| TE | 87 | C. Uzomah | CB | 1 | S. Gardner |
| QB | 19 | J. Flacco | S S | 29 | L. Joyner |
| RB | 32 | M. Carter | S | 3 | J. Whitehead |
| | | RAVENS (HEAD COACH | | | |
| OFFE | MCE | | | | |
| | NO. | | DEFENS | | |
| WR | 7 | R. Bateman | DT | 92 | J. Madubuike |
| WR WR | 7 13 | D. Duvernay | DT NT | 92 58 | M. Pierce |
| WR WR LT | 7 13 71 | D. Duvernay J. James | DT NT DE | 92 58 93 | M. Pierce C. Campbell |
| WR WR LT LG | 7 13 71 72 | D. Duvernay J. James B. Powers | DT NT DE RUSH | 92 58 93 99 | M. Pierce C. Campbell O. Oweh |
| WR WR LT LG C | 7 13 71 72 64 | D. Duvernay J. James B. Powers T. Linderbaum | DT NT DE RUSH MLB | 92 58 93 99 56 | M. Pierce C. Campbell O. Oweh J. Bynes |
| WR WR LT LG C RG | 7 13 71 72 64 70 | D. Duvernay J. James B. Powers T. Linderbaum K. Zeitler | DT NT DE RUSH MLB WLB | 92 58 93 99 56 6 | M. Pierce C. Campbell O. Oweh J. Bynes P. Queen |
| WR WR LT LG C RG RT | 7 13 71 72 64 70 78 | D. Duvernay J. James B. Powers T. Linderbaum K. Zeitler M. Moses | DT NT DE RUSH MLB WLB SAM | 92 58 93 99 56 6 40 | M. Pierce C. Campbell O. Oweh J. Bynes P. Queen M. Harrison |
| WR WR LT LG C RG RT TE | 7 13 71 72 64 70 78 89 | D. Duvernay J. James B. Powers T. Linderbaum K. Zeitler M. Moses M. Andrews | DT NT DE RUSH MLB WLB SAM CB | 92 58 93 99 56 6 40 23 | M. Pierce C. Campbell O. Oweh J. Bynes P. Queen M. Harrison K. Fuller |
| WR WR LT LG C RG RT TE QB | 7 13 71 72 64 70 78 89 8 | D. Duvernay J. James B. Powers T. Linderbaum K. Zeitler M. Moses M. Andrews L. Jackson | DT NT DE RUSH MLB WLB SAM CB SS | 92 58 93 99 56 6 40 23 | M. Pierce C. Campbell O. Oweh J. Bynes P. Queen M. Harrison K. Fuller C. Clark |
| WR WR LT LG C RG RT TE | 7 13 71 72 64 70 78 89 | D. Duvernay J. James B. Powers T. Linderbaum K. Zeitler M. Moses M. Andrews | DT NT DE RUSH MLB WLB SAM CB | 92 58 93 99 56 6 40 23 | M. Pierce C. Campbell O. Oweh J. Bynes P. Queen M. Harrison K. Fuller |

OFFICIALS: Referee: Craig Wrolstad (4), Umpire: Steve Woods (54), Down Judge: Jim Mello (48), Side Judge: Jeff Lamberth (21), Back Judge: Grantis Bell (27), Line Judge: Tripp Sutter (37), Field Judge: Jeff Shears, Replay Official: Kevin Stine, Replay Assistant: Gavin Anderson

| ATT | | | | | | | |
|-----|------|---|---|--|-----------------|-----|----------------------|
| | CP | YDS | SK/YD | TD | LG | INT | RTG |
| 30 | 17 | 213 | 2/2 | 3 | 55t | 1 | 98.3 |
| 30 | 17 | 213 | 2/2 | 3 | 55T | 1 | 98.3 |
| I | ATT | YD | S | AVG | | LG | TD |
| | 11 | 3 | 1 | 2.8 | | 8 | 0 |
| | 6 | 1 | 7 | 2.8 | | 8 | 0 |
| | 2 | 1 | 1 | 5.5 | | 10 | 0 |
| | 2 | | 4 | 2.0 | | 3 | 0 |
| | 21 | 6 | 3 | 3.0 | | 10 | 0 |
| 1 | 10 | YDS | ; | AVG | | LG | TD |
| | 5 | 52 | | 10.4 | | 17 | 0 |
| | 4 | 54 | | 13.5 | | 25t | 2 |
| | 2 | 59 | | 29.5 | | 55t | 1 |
| | 2 | 19 | | 9.5 | | 11 | 0 |
| | 2 | 7 | | 3.5 | | 5 | 0 |
| | 1 | 15 | i | 15.0 | | 15 | 0 |
| | 1 | 7 | | 7.0 | | 7 | 0 |
| | 17 | 213 | } | 12.5 | , | 55T | 3 |
| T01 | | SOLO | AST | SC | K | YDS | INT |
| 12 | 2 | 10 | 2 | 0. | 0 | 0.0 | 1 |
| Ġ |) | 5 | 4 | 0. | 5 | 2.5 | 0 |
| 8 | 3 | 4 | 4 | 0. | 0 | 0.0 | 0 |
| | FGN | 1/FGA | | PERCEN1 | Г | | RESULTS |
| | | 1-1 | | 100.0 |) | | 24G |
| | | 1-1 | | 100.0 |) | | |
| | 30 J | 30 17 ATT 11 6 2 2 21 NO 5 4 2 2 1 1 17 TOT 12 9 8 | 30 17 213 ATT YD 11 3 66 1 2 1 2 21 6 NO YDS 5 52 4 54 2 59 2 19 2 7 1 15 1 7 17 213 TOT SOLO 12 10 9 5 8 4 FGM/FGA 1-1 | ATT YDS 11 31 6 17 2 11 2 4 21 63 NO YDS 5 52 4 54 2 59 2 19 2 7 1 15 1 7 17 213 TOT SOLO AST 12 10 2 9 5 4 8 4 4 FGM/FGA 1-1 | ATT YDS AVG | NO | ATT YDS AVG LG |

| | NEW | YOR | K JETS | | | | | |
|------------------|-----|------|--------|-------|--------|----|-----|---------|
| PASSING | ATT | CP | YDS | SK/YD | TD | LG | INT | RTG |
| Joe Flacco | 59 | 37 | 309 | 3/12 | 1 | 24 | 1 | 74.8 |
| TOTAL | 59 | 37 | 309 | 3/12 | 1 | 24 | 1 | 74.8 |
| RUSHING | A | TT | YDS | | AVG | L | G | TD |
| Michael Carter | | 10 | 60 | | 6.0 | 2 | 2 | 0 |
| Breece Hall | | 6 | 23 | | 3.8 | 1 | 4 | 0 |
| Joe Flacco | | 1 | 0 | | 0.0 | | 0 | 0 |
| TOTAL | | 17 | 83 | | 4.9 | 2 | 2 | 0 |
| | | | | | | | | |
| RECEIVING | N | 0 | YDS | | AVG | L | G | TD |
| Michael Carter | | 7 | 40 | | 5.7 | 1 | 1 | 0 |
| Corey Davis | | 6 | 77 | | 12.8 | 1 | 7 | 0 |
| Breece Hall | | 6 | 38 | | 6.3 | 1 | 6 | 0 |
| Elijah Moore | | 5 | 49 | | 9.8 | 2 | 4 | 0 |
| Braxton Berrios | | 5 | 37 | | 7.4 | 1 | 3 | 0 |
| Garrett Wilson | | 4 | 52 | | 13.0 | 1 | 9 | 0 |
| Tyler Conklin | | 4 | 16 | | 4.0 | | 6 | 1 |
| TOTAL | 3 | 37 | 309 | | 8.4 | 2 | 4 | 1 |
| TOP DEFENSE | TOT | | SOLO | AST | SCK | | YDS | INT |
| C.J. Mosley | 11 | | 7 | 4 | 0.0 | | 0.0 | 0 |
| Quincy Williams | 6 | | 6 | 0 | 1.0 | | 0.0 | 0 |
| Jordan Whitehead | 5 | | 4 | 1 | 0.0 | | 0.0 | 0 |
| FIELD GOALS | | FGM/ | /FGA | P | ERCENT | | R | ESULTS |
| Greg Zuerlein | | | 1-2 | | 50.0 | | 45 | WL, 45G |
| TOTAL | | | 1-2 | | 50.0 | | | |
| | | | | | | | | |

- Baltimore now owns a 10-2 all-time regular season series lead over the Jets, including 4-2 as the visitors, and a 5-1 record against New York during the John Harbaugh Era (since 2008).
- **QB Lamar Jackson** completed 17-of-30 passes for 213 yards and 3 TDs (98.3 rating) with 1 INT, while adding 17 rushing yards on 6 carries. It marks the 14th time in Jackson's career that he's notched at least 3 TD passes, with Baltimore owning a 13-1 record in such contests.
- WR Devin Duvernay posted career highs in receptions (4, tied), receiving yards (54) and TD grabs (2), while WR Rashod Bateman caught a 55-yard TD, marking the longest reception of his career.
- S Marcus Williams had a team-high and career single-game best 12 tackles (10 solo), while adding 1 INT (returned 33 yards) – his first as a Raven.
- The Ravens' defense permitted just 2-of-14 (14.3%) third-down conversions against the Jets.

| Team Statistics | Ravens | Jets |
|------------------------------|----------|----------|
| First Downs | 13 | 24 |
| 3rd-Down Eff. (Made/Att/Pct) | 5/13/38% | 2/14/14% |
| 4th-Down Eff. (Made/Att/Pct) | 0/0/0% | 3/4/75% |
| Total Net Yards | 274 | 380 |
| Total Plays | 53 | 79 |
| Yards Per Play | 5.2 | 4.8 |
| Rushes/Net Yards | 21/63 | 17/83 |
| Net Passing | 211 | 297 |
| Pass Attempts/Completions | 30/17 | 59/37 |
| Had Intercepted | 1 | 1 |
| Sacked/Yards Lost | 2/2 | 3/12 |
| Punts/Average | 6/48.5 | 6/42.2 |
| Penalties/Yards | 5/29 | 6/81 |
| Fumbles/Lost | 1/0 | 2/1 |
| Possession Time | 27:30 | 32:30 |



GAME 2: DOLPHINS 42, RAVENS 38

Miami (2-0) • Baltimore (1-1)

Sunday, September 18, 2022 • 1:00 PM EDT • M&T Bank Stadium • Baltimore Sunny Temp: 82° F, Humidity: 61%, Wind: NE 6 mph • Attendance: 70,582 • Time: 3:20



| Miami Dolphins | 0 | 7 | 7 | 28 — | 42 |
|------------------|---|----|---|-------------|----|
| Raltimore Ravens | 7 | 21 | 7 | 3 — | 38 |

| | | | SCORING DRIVES | | |
|----------|-----|-------|--|-----|-----|
| TEAM | QTR | TIME | SCORING PLAY | MIA | BAL |
| Ravens | 1 | 14:47 | D.Duvernay 103 yd. kickoff return (J.Tucker kick) (0-0, 0:13) | 0 | 7 |
| Dolphins | 2 | 10:54 | J.Waddle 6 yd. pass from T.Tagovailoa (J.Sanders kick) (6-94, 3:49) | 7 | 7 |
| Ravens | 2 | 10:44 | R.Bateman 75 yd. pass from L.Jackson (J.Tucker kick) (1-75, 0:10) | 7 | 14 |
| Ravens | 2 | 04:03 | M.Andrews 1 yd. pass from L.Jackson (J.Tucker kick) (6-66, 2:43) | 7 | 21 |
| Ravens | 2 | 00:29 | D.Robinson 12 yd. pass from L.Jackson (J.Tucker kick) (6-80, 0:51) | 7 | 28 |
| Dolphins | 3 | 07:52 | M.Gesicki 14 yd. pass from T.Tagovailoa (J.Sanders kick) (12-75, 7:08) | 14 | 28 |
| Ravens | 3 | 00:26 | L.Jackson 79 yd. run (J.Tucker kick) (3-87, 1:35) | 14 | 35 |
| Dolphins | 4 | 12:12 | R.Cracraft 2 yd. pass from T.Tagovailoa (J.Sanders kick) (7-75, 3:14) | 21 | 35 |
| Dolphins | 4 | 07:47 | T.Hill 48 yd. pass from T.Tagovailoa (J.Sanders kick) (5-59, 1:24) | 28 | 35 |
| Dolphins | 4 | 05:19 | T.Hill 60 yd. pass from T.Tagovailoa (J.Sanders kick) (3-64, 1:27) | 35 | 35 |
| Ravens | 4 | 02:18 | J.Tucker 51 yd. Field Goal (6-42, 3:01) | 35 | 38 |
| Dolphins | 4 | 00:14 | J.Waddle 7 yd. pass from T.Tagovailoa (J.Sanders kick) (6-68, 2:04) | 42 | 38 |
| | | | | | |

| MIAMI | DOLPHI | NS (HEAD COACH: MIKE MCE | ANIEL) | | |
|---|---|---|--|---|---|
| OFFEN: | SE | | DEFENSE | | |
| WR | 10 | T. Hill | DE | 94 | C. Wilkins |
| WR | 17 | J. Waddle | NT | 92 | Z. Sieler |
| LT | 72 | T. Armstead | DT | 98 | R. Davis |
| LG | 74 | L. Eichenberg | LB | 55 | J. Baker |
| C | 58 | C. Williams | LB | 45 | D. Riley |
| RG | 68 | R. Hunt | LB | 52 | E. Roberts |
| RT | 75 | G. Little | LB | 15 | J. Phillips |
| TE | 81 | D. Smythe | CB | 25 | X. Howard |
| QB | 1 | T. Tagovailoa | CB | 40 | N. Needham |
| FB | 30 | A. Ingold | S S | 8 | J. Holland |
| RB | 31 | R. Mostert | S | 29 | B. Jones |
| RAITIN | IORE RA | VENS (HEAD COACH: JOHN I | JARRAIIGH | N . | |
| | | | | | |
| OFFEN: | | | DEFENSE | | |
| OFFENS WR | 13 | D. Duvernay | | 92 | J. Madubuike |
| WR LT | 13 65 | D. Duvernay P. Mekari | DEFENSE | 92 58 | J. Madubuike M. Pierce |
| OFFENS WR | 13 65 72 | D. Duvernay P. Mekari B. Powers | DEFENSE DT NT DE | 92 58 93 | M. Pierce C. Campbell |
| WR LT LG C | 13 65 72 64 | D. Duvernay P. Mekari B. Powers T. Linderbaum | DEFENSE DT NT DE RUSH | 92 58 93 99 | M. Pierce C. Campbell O. Oweh |
| WR LT LG C RG | 13 65 72 64 70 | D. Duvernay P. Mekari B. Powers T. Linderbaum K. Zeitler | DEFENSE DT NT DE RUSH MLB | 92 58 93 99 56 | M. Pierce C. Campbell |
| WR LT LG C RG RT | 13 65 72 64 70 78 | D. Duvernay P. Mekari B. Powers T. Linderbaum | DEFENSE DT NT DE RUSH | 92 58 93 99 56 6 | M. Pierce C. Campbell O. Oweh |
| WR LT LG C RG RT TE | 13 65 72 64 70 | D. Duvernay P. Mekari B. Powers T. Linderbaum K. Zeitler | DEFENSE DT NT DE RUSH MLB | 92 58 93 99 56 6 40 | M. Pierce C. Campbell O. Oweh J. Bynes |
| WR LT LG C RG RT | 13 65 72 64 70 78 | D. Duvernay P. Mekari B. Powers T. Linderbaum K. Zeitler M. Moses | DEFENSE DT NT DE RUSH MLB WLB | 92 58 93 99 56 6 | M. Pierce C. Campbell O. Oweh J. Bynes P. Queen |
| OFFENS WR LT LG C RG RT TE TE QB | 13 65 72 64 70 78 89 84 8 | D. Duvernay P. Mekari B. Powers T. Linderbaum K. Zeitler M. Moses M. Andrews J. Oliver L. Jackson | DEFENSE DT NT DE RUSH MLB WLB SAM CB SS | 92 58 93 99 56 6 40 24 36 | M. Pierce C. Campbell O. Oweh J. Bynes P. Queen M. Harrison M. Peters C. Clark |
| WR LT LG C RG RT TE TE | 13 65 72 64 70 78 89 84 8 | D. Duvernay P. Mekari B. Powers T. Linderbaum K. Zeitler M. Moses M. Andrews J. Oliver | DEFENSE DT NT DE RUSH MLB WLB SAM CB | 92 58 93 99 56 6 40 24 36 32 | M. Pierce C. Campbell O. Oweh J. Bynes P. Queen M. Harrison M. Peters |
| OFFENS WR LT LG C RG RT TE TE QB | 13 65 72 64 70 78 89 84 8 | D. Duvernay P. Mekari B. Powers T. Linderbaum K. Zeitler M. Moses M. Andrews J. Oliver L. Jackson | DEFENSE DT NT DE RUSH MLB WLB SAM CB SS | 92 58 93 99 56 6 40 24 36 | M. Pierce C. Campbell O. Oweh J. Bynes P. Queen M. Harrison M. Peters C. Clark |

OFFICIALS: Referee: Adrian Hill (29), Umpire: Roy Ellison (81), Down Judge: David Oliver (24), Field Judge: Mearl Robinson (31), Back Judge: Keith Ferguson (61), Side Judge: Jim Quirk (5), Replay Official: Roddy Ames. Line Judge: Kevin Codev (16)

| | MIAM | 11 DC | OLPHIN | 5 | | | |
|-------------------|------|-------|----------------|-------|--------|--------|---------|
| PASSING | ATT | CP | YDS | SK/YD | TD | LG IN | T RTG |
| Tua Tagovailoa | 50 | 36 | 469 | 1/8 | 6 | | 2 124.1 |
| TOTAL | 50 | 36 | 469 | 1/8 | 6 | 60T : | 2 124.1 |
| RUSHING | Α. | TT | ΥI | ne | AVG | LG | TD |
| Raheem Mostert | , n | 11 | | 51 | 46 | 11 | 0 |
| Chase Edmonds | | 5 | | 33 | 6.6 | 28 | 0 |
| Alec Ingold | | 1 | , | 1 | 1.0 | 1 | 0 |
| Tua Tagovailoa | | 1 | | 1 | 1.0 | 1 | 0 |
| TOTAL | | 18 | | 36 | 4.8 | 28 | 0 |
| | | | | | | | |
| RECEIVING | N | 0 | YDS | S | AVG | LG | TD |
| Tyreek Hill | 1 | 1 | 190 |) | 17.3 | 60t | 2 |
| Jaylen Waddle | 1 | 1 | 17 | 1 | 15.5 | 59 | 2 |
| Mike Gesicki | | 4 | 4 | 1 | 10.3 | 14t | 1 |
| Raheem Mostert | | 3 | 28 | 3 | 9.3 | 13 | 0 |
| Alec Ingold | | 2 | 15 | 5 | 7.5 | 13 | 0 |
| Trent Sherfield | | 2 | 9 | 9 | 4.5 | 12 | 0 |
| Chase Edmonds | | 1 | | 3 | 8.0 | 8 | 0 |
| Durham Smythe | | 1 | | 5 | 5.0 | 5 | 0 |
| River Cracraft | | 1 | : | 2 | 2.0 | 2t | 1 |
| TOTAL | 3 | 6 | 469 | 9 | 13.0 | 60T | 6 |
| TOP DEFENSE | тот | | SOLO | AST | SC | CK YDS | int. |
| Christian Wilkins | 8 | | 6 | 2 | | .0 0.0 | |
| Eric Rowe | 6 | | 6 | 0 | - | .0 0.0 | |
| Duke Riley | 4 | | 3 | 1 | - | .0 0.0 | |
| FIELD GOALS | | | M/FGA Goals | | PERCEN | T | RESULTS |

| | BALTII | MORE | RAVE | NS | | | | |
|--------------------------------|--------|--------|-----------|-------|-------|------------|-----|--------|
| PASSING | ATT | СР | YDS | SK/YD | TD | LG | INT | RTO |
| Lamar Jackson | 29 | 21 | 318 | 0/0 | 3 | 75t | 0 | 142.6 |
| TOTAL | 29 | 21 | 318 | 0/0 | 3 | 75T | 0 | 142.6 |
| RUSHING | 1 | ATT | YD | S | AVG | | LG | T |
| Lamar Jackson | | 9 | 11 | 9 | 13.2 | | 79t | |
| Justice Hill | | 3 | 1 | 6 | 5.3 | | 13 | |
| Kenyan Drake | | 6 | | 8 | 1.3 | | 6 | |
| Patrick Ricard | | 1 | | 5 | 5.0 | | 5 | |
| Mike Davis | | 5 | | 4 | 0.8 | | 3 | |
| Mark Andrews | | 1 | | 3 | 3.0 | | 3 | |
| TOTAL | | 25 | 15 | 5 | 6.2 | | 79T | |
| RECEIVING | - | NO | YDS | ; | AVG | | LG | Т |
| Mark Andrews | | 9 | 104 | ļ | 11.6 | | 25 | |
| Rashod Bateman | | 4 | 108 | 3 | 27.0 | | 75t | |
| Isaiah Likely | | 4 | 43 | } | 10.8 | | 34 | |
| Devin Duvernay | | 2 | 42 | 2 | 21.0 | | 26 | |
| Demarcus Robinson | | 1 | 12 | 2 | 12.0 | | 12t | |
| Tylan Wallace | | 1 | ç |) | 9.0 | | 9 | |
| TOTAL | | 21 | 318 | 3 | 15.1 | | 75T | |
| TOP DEFENSE | то | • | SOLO | AST | • | CK | YDS | IN |
| Marcus Williams | 10 | - | 50L0 7 | A51 | - | 0.0 | 0.0 | IN |
| | | ບ 7 | 4 | 3 | | 0.0 0.0 | 0.0 | |
| Marlon Humphrey Chuck Clark | | / 5 | 4 5 | 3 | | | | |
| UNUCK CIAFK | | 5 | 5 | U | | 0.0 | 0.0 | |
| FIELD GOALS | | FGM | I/FGA | | PERCE | T | | RESULT |
| Justin Tucker | | | 1-1 | | 100 | 0.0 | | 51 |
| TOTAL | | | 1-1 | | 100 | .0 | | |

- QB Lamar Jackson (119 rushing yards) eclipsed the century mark for the 11th time, surpassing Michael Vick for the most 100-yard rushing games by a QB in NFL history, also becoming the first player to throw a TD of 75-plus yards and rush for a TD of 75-plus yards in a single game.
- S Marcus Williams had a game-high 10 tackles and 2 INTs, marking his second-career multi-INT game and first since 12/31/17 at TB (w/ N0).
- WR Devin Duvernay registered a 103-yard KOR-TD to open the game, marking the league's first KOR-TD of the 2022 season and the second (93 yards on 9/28/20 vs. KC) of Duvernay's career. It also marked the first opening-game kickoff for a TD in Ravens history.
- TE Mark Andrews' receiving TD was the 30th of his career, passing WR Derrick Mason (29) for third most in team history. Andrews also joined Mike Ditka (32), Antonio Gates (43), Tony Gonzalez (30), Jimmy Graham (51), Rob Gronkowski (54) and Kellen Winslow Sr. (35) as one of seven TEs in NFL history to reach that mark in the first five seasons of a career.

| Team Statistics | Dolphins | Ravens |
|------------------------------|----------|----------|
| First Downs | 27 | 23 |
| 3rd-Down Eff. (Made/Att/Pct) | 7/11/64% | 3/10/30% |
| 4th-Down Eff. (Made/Att/Pct) | 2/2/100% | 1/3/33% |
| Total Net Yards | 547 | 473 |
| Total Plays | 69 | 54 |
| Yards Per Play | 7.9 | 8.8 |
| Rushes/Net Yards | 18/86 | 25/155 |
| Net Passing | 461 | 318 |
| Pass Attempts/Completions | 50/36 | 29/21 |
| Had Intercepted | 2 | 0 |
| Sacked/Yards Lost | 1/8 | 0/0 |
| Punts/Average | 2/41.0 | 2/40.5 |
| Penalties/Yards | 8/51 | 1/5 |
| Fumbles/Lost | 0/0 | 1/0 |
| Possession Time | 34:47 | 25:13 |
| | | |



GAME 3: RAVENS 37, PATRIOTS 26

Baltimore (2-1) • New England (1-2)

Sunday, September 25, 2022 • 1:00 PM EDT • Gillette Stadium • New England Mostly Cloudy Temp: 66° F, Humidity: 61%, Wind: NE 10 mph • Attendance: 65,878 • Time: 3:04



| | | | SCORING DRIVES | | |
|----------|-----|-------|---|-----|----|
| TEAM | QTR | TIME | SCORING PLAY | BAL | NE |
| Ravens | 1 | 04:09 | M.Andrews 5 yd. pass from L.Jackson (J.Tucker kick) (11-69, 6:23) | 7 | 0 |
| Patriots | 2 | 14:57 | N.Folk 35 yd. Field Goal (7-62, 4:12) | 7 | 3 |
| Patriots | 2 | 05:58 | M.Jones 3 yd. run (N.Folk kick) (6-32, 2:14) | 7 | 10 |
| Ravens | 2 | 00:30 | M.Andrews 16 yd. pass from L.Jackson (J.Tucker kick) (9-75, 5:28) | 14 | 10 |
| Patriots | 2 | 00:00 | N.Folk 50 yd. Field Goal (5-43, 0:30) | 14 | 13 |
| Patriots | 3 | 12:14 | D.Harris 2 yd. run (N.Folk kick) (7-75, 2:46) | 14 | 20 |
| Ravens | 3 | 08:39 | J.Oliver 1 yd. pass from L.Jackson (J.Tucker kick) (7-75, 3:35) | 21 | 20 |
| Ravens | 3 | 04:41 | D.Duvernay 4 yd. pass from L.Jackson (J.Tucker kick) (4-44, 1:37) | 28 | 20 |
| Ravens | 3 | 02:33 | J.Tucker 56 yd. Field Goal (4-5, 1:31) | 31 | 20 |
| Patriots | 4 | 12:39 | R.Stevenson 1 yd. run (pass failed) (9-75, 4:54) | 31 | 26 |
| Ravens | 4 | 03:00 | L.Jackson 9 yd. run (kick failed, hlu) (7-73, 2:35) | 37 | 26 |

| NEW 8 | ENGLAN | ID PATRIOTS (HEAD CO | ACH: BILL BELI | CHICK) | | |
|---|---|---|--|---|--|---|
| OFFER | NSE | <u> </u> | DEFENSE | | | |
| WR | 1 | D. Parker | LE | 91 | D. Wise Jr. | |
| LT | 77 | T. Brown | DL | 92 | D. Godchaux | |
| LG | 69 | C. Strange | RE | 93 | L. Guy | |
| С | 60 | D. Andrews | LB | 9 | M. Judon | |
| RG | 71 | M. Onwenu | LB | 8 | J. Bentley | |
| RT | 76 | I. Wynn | LB | 30 | M. Wilson Sr. | |
| TE | 85 | H. Henry | LCB | 31 | J. Jones | |
| WR | 15 | N. Aghólor | RCB | 2 | J. Mills | |
| WR | 84 | K. Bourne | S | 21 | A. Phillips | |
| QB | 10 | M. Jones | S | 32 | D. McCourty | |
| RB | 37 | D. Harris | DB | 3 | J. Peppers | |
| | | RAVENS (HEAD COACH: | | | | L |
| OFFE | | | DEFENSE | | | |
| | | | | | | |
| WR | 7 | R. Bateman | DT | 92 | J. Madubuike | |
| WR | 13 | D. Duvernay | NT | 58 | M. Pierce | |
| WR LT | 13 65 | D. Duvernay P. Mekari | NT DE | 58 93 | M. Pierce C. Campbell | |
| WR LT LG | 13 65 72 | D. Duvernay P. Mekari B. Powers | NT DE RUSH | 58 93 50 | M. Pierce C. Campbell J. Houston | |
| WR LT LG C | 13 65 72 64 | D. Duvernay P. Mekari B. Powers T. Linderbaum | NT DE RUSH MLB | 58 93 50 56 | M. Pierce C. Campbell J. Houston J. Bynes | |
| WR LT LG C RG | 13 65 72 64 70 | D. Duvernay P. Mekari B. Powers T. Linderbaum K. Zeitler | NT DE RUSH MLB WLB | 58 93 50 56 6 | M. Pierce C. Campbell J. Houston J. Bynes P. Queen | |
| WR LT LG C RG RT | 13 65 72 64 70 78 | D. Duvernay P. Mekari B. Powers T. Linderbaum K. Zeitler M. Moses | NT DE RUSH MLB WLB CB | 58 93 50 56 6 24 | M. Pierce C. Campbell J. Houston J. Bynes P. Queen M. Peters | |
| WR LT LG C RG RT TE | 13 65 72 64 70 78 89 | D. Duvernay P. Mekari B. Powers T. Linderbaum K. Zeitler M. Moses M. Andrews | NT DE RUSH MLB WLB CB SS | 58 93 50 56 6 24 36 | M. Pierce C. Campbell J. Houston J. Bynes P. Queen M. Peters C. Clark | |
| WR LT LG C RG RT TE QB | 13 65 72 64 70 78 89 8 | D. Duvernay P. Mekari B. Powers T. Linderbaum K. Zeitler M. Moses M. Andrews L. Jackson | NT DE RUSH MLB WLB CB SS FS | 58 93 50 56 6 24 36 32 | M. Pierce C. Campbell J. Houston J. Bynes P. Queen M. Peters C. Clark M. Williams | |
| WR LT LG C RG RT TE | 13 65 72 64 70 78 89 | D. Duvernay P. Mekari B. Powers T. Linderbaum K. Zeitler M. Moses M. Andrews | NT DE RUSH MLB WLB CB SS | 58 93 50 56 6 24 36 | M. Pierce C. Campbell J. Houston J. Bynes P. Queen M. Peters C. Clark | |

OFFICIALS: Referee: Bill Vinovich (52), Field Judge: Joe Blubaugh (57), Down Judge: Jerry Bergman (91), Line Judge: Mark Perlman (9), Umpire: Alex Moore (49), Side Judge: Jimmy Buchanan (86), Back Judge: Jimmy Russell (82), Replay Official: Mark Butterworth

| | BALTII | MORE | E RAVEN | 15 | | | | |
|----------------|--------|------|---------|-------|--------|----|-----|---------|
| PASSING | ATT | CP | YDS | SK/YD | TD | LG | INT | RTG |
| Lamar Jackson | 29 | 18 | 218 | 4/12 | 4 | 35 | 1 | 110.3 |
| TOTAL | 29 | 18 | 218 | 4/12 | 4 | 35 | 1 | 110.3 |
| RUSHING | | ATT | YDS | ; | AVG | | LG | TD |
| Lamar Jackson | | 11 | 107 | | 9.7 | | 38 | 1 |
| Justice Hill | | 6 | 60 |) | 10.0 | | 34 | 0 |
| J.K. Dobbins | | 7 | 23 | | 3.3 | | 5 | 0 |
| Devin Duvernay | | 2 | -2 | | -1.0 | | 2 | 0 |
| TOTAL | | 26 | 188 | | 7.2 | | 38 | 1 |
| RECEIVING | ı | NO | YDS | | AVG | | LG | TD |
| Mark Andrews | | 8 | 89 | | 11.1 | | 25 | 2 |
| Rashod Bateman | | 2 | 59 | | 29.5 | | 35 | 0 |
| Devin Duvernay | | 2 | 25 | | 12.5 | | 21 | 1 |
| J.K. Dobbins | | 2 | 17 | | 8.5 | | 11 | 0 |
| Josh Oliver | | 2 | 8 | | 4.0 | | 7 | 1 |
| Patrick Ricard | | 1 | 12 | | 12.0 | | 12 | 0 |
| Isaiah Likely | | 1 | 8 | | 8.0 | | 8 | 0 |
| TOTAL | | 18 | 218 | | 12.1 | | 35 | 4 |
| TOP DEFENSE | T01 | Γ | SOLO | AST | SC | CK | YDS | INT |
| Josh Bynes | 10 |) | 8 | 2 | 0 | .0 | 0.0 | 1 |
| Chuck Clark | 8 | 3 | 6 | 2 | 0 | .0 | 0.0 | 0 |
| Patrick Queen | | 5 | 4 | 1 | 1 | .0 | 7.0 | 0 |
| FIELD GOALS | | FGN | I/FGA | | PERCEN | Т | | RESULTS |
| Justin Tucker | | | 1-1 | | 100. | 0 | | 56G |
| TOTAL | | | 1-1 | | 100. | 0 | | |

| | NEW EN | GLAN | D PATRI | OTS | | | | |
|---------------------|--------|---------|---------|---------|---------------|----|-----|---------|
| PASSING | ATT | СР | YDS | SK/YD | TD | LG | INT | |
| Mac Jones | 32 | 22 | 321 | 3/19 | 0 | 40 | 3 | 62.1 |
| TOTAL | 32 | 22 | 321 | 3/19 | 0 | 40 | 3 | 62.1 |
| RUSHING | | ATT | YDS | | AVG | | .G | TE |
| Rhamondre Stevenson | | 12 | 73 | | 6.1 | 1 | 8 | 1 |
| Damien Harris | | 11 | 41 | | 3.7 | 1 | 0 | 1 |
| Mac Jones | | 5 | 31 | | 6.2 | 1 | 5 | 1 |
| TOTAL | | 28 | 145 | | 5.2 | 1 | 8 | 3 |
| RECEIVING | | NO | YDS | | AVG | | G | TD |
| DeVante Parker | | 5 | 156 | | 31.2 | | 0 | |
| Kendrick Bourne | | 4 | | 14.5 | | | 6 | 0 |
| Rhamondre Stevenson | | 4 | | | 7.0 | | 11 | |
| Jonny Smith | | 4 | 25 | | 6.3 | | 8 | C |
| Nelson Agholor | | 2 | 41 | 41 20.5 | | 28 | | C |
| Damien Harris | | 2 | 5 | 5 2.5 | | | 9 | C |
| Hunter Henry | | 1 | 8 | | 8.0 | | 8 | 0 |
| TOTAL | | 22 | 321 | | 14.6 | 4 | 0 | 0 |
| TOP DEFENSE | то | Т | SOLO | AST | SCK | | YDS | INT |
| Devin McCourty | | 8 | 7 | 1 | 0.0 | | 0.0 | 0 |
| Adrian Phillips | | 7 | 3 | 4 | 0.0 | | 0.0 | 0 |
| Jabrill Peppers | | 6 | 5 | 1 | 0.0 | | 0.0 | 0 |
| FIELD GOALS | | FGM/FGA | | | PERCENT | | | RESULTS |
| Nick Folk | | 2-2 | | | 100.0 35G, 50 | | | |
| TOTAL | | | 2-2 | | 100.0 | | | |

- Head coach John Harbaugh has led the Ravens to 150 total wins since his 2008 arrival, ranking as the league's fifth most. (He has compiled an impressive 150-97 overall record.)
- **QB Lamar Jackson** became the first player in the Super Bowl era with 10+ pass TD and 100+ rush yards in the first three games of a season.
- TE Mark Andrews recorded a team-high 8 receptions for 89 yards and 2 TDs. In his seventh-career multi-TD performance, the second most by a Raven (Todd Heap 9), Andrews also surpassed WR Torrey Smith for the second-most TD receptions (31) in team history (Heap 41).
- CB Marcus Peters, who posted 2 takeaways (1 INT & 1 FR), has 41 total takeaways (32 INTs), which are both good for the NFL's most since entering the league in 2015.
- With 1 INT, CB Marlon Humphrey (10 INTs) became the third Raven in franchise history to register double-digit INTs and double-digit FFs (12) throughout a career. In doing so, he joined Hall of Famers LB Ray Lewis (31 INTs & 19 FFs) and S Ed Reed (61 INTs & 11 FFs) as the only Ravens to accomplish that feat.

| Team Statistics | Ravens | Patriots |
|------------------------------|----------|----------|
| First Downs | 19 | 22 |
| 3rd-Down Eff. (Made/Att/Pct) | 5/11/45% | 2/9/22% |
| 4th-Down Eff. (Made/Att/Pct) | 0/0/0% | 1/2/50% |
| Total Net Yards | 394 | 447 |
| Total Plays | 59 | 63 |
| Yards Per Play | 6.7 | 7.1 |
| Rushes/Net Yards | 26/188 | 28/145 |
| Net Passing | 206 | 302 |
| Pass Attempts/Completions | 29/18 | 32/22 |
| Had Intercepted | 1 | 3 |
| Sacked/Yards Lost | 4/12 | 3/19 |
| Punts/Average | 3/44.3 | 2/50.0 |
| Penalties/Yards | 2/10 | 3/16 |
| Fumbles/Lost | 1/1 | 3/1 |
| Possession Time | 30:36 | 29:24 |



GAME 4: BILLS 23, RAVENS 20

Buffalo (3-1) • Baltimore (2-2)





| | | | SCORING DRIVES | | |
|--------|-----|-------|---|-----|-----|
| TEAM | QTR | TIME | SCORING PLAY | BUF | BAL |
| Ravens | 1 | 13:26 | J.Dobbins 1 yd. pass from L.Jackson (J.Tucker kick) (2-4, 0:42) | 0 | 7 |
| Bills | 1 | 10:14 | T.Bass 38 yd. Field Goal (8-37, 3:12) | 3 | 7 |
| Ravens | 1 | 01:06 | J.Dobbins 4 yd. run (J.Tucker kick) (15-81, 9:08) | 3 | 14 |
| Ravens | 2 | 12:54 | J.Tucker 42 yd. Field Goal (5-12, 2:26) | 3 | 17 |
| Ravens | 2 | 03:39 | J.Tucker 51 yd. Field Goal (11-38, 7:40) | 3 | 20 |
| Bills | 2 | 00:09 | I.McKenzie 4 yd. pass from J.Allen (T.Bass kick) (11-76, 1:38) | 10 | 20 |
| Bills | 3 | 09:42 | T.Bass 39 yd. Field Goal (10-51, 4:07) | 13 | 20 |
| Bills | 3 | 03:26 | J.Allen 11 yd. run (T.Bass kick) (9-80, 3:27) | 20 | 20 |
| Bills | 4 | 00:00 | T.Bass 21 yd. Field Goal (12-77, 4:09) | 23 | 20 |

| DUILE | I A DII | LS (HEAD COACH: SEA | N MODERMOTT) | | |
|-------|---------|---------------------|----------------|-----|-----------------------|
| OFFEN | ICE BIL | LS (HEAD CUACH: SEA | DEFENSE | | |
| | | 0.0 | | | 0.0 |
| WR | 13 | G. Davis | EDGE | 50 | G. Rousseau |
| WR | 6 | I. McKenzie | DT | 99 | T. Settle |
| LT | 73 | D. Dawkins | DT | 92 | D. Jones |
| LG | 76 | R. Saffold | EDGE | 40 | V. Miller |
| С | 60 | M. Morse | WLB | 58 | M. Milano |
| RG | 71 | R. Bates | MLB | 49 | T. Edmunds |
| RT | 79 | S. Brown | CB | 7 | T. Johnson |
| TE | 88 | D. Knox | CB | 24 | K. Elam |
| WR | 14 | S. Diggs | CB | 30 | D. Jackson |
| QB | 17 | J. Allen | S | 21 | J. Pover |
| RB | 26 | D. Singletary | S S | 21 | J. Poyer D. Hamlin |
| BALTI | MORE I | RAVENS (HEAD COACH | : JOHN HARBAUG | H) | |
| OFFEN | ISE | · · | DEFENSE | , i | |
| WR | 7 | R. Bateman | DT | 96 | B. Washington |
| WR | 13 | D. Duvernay | DE | 93 | C. Campbell |
| LT | 77 | D. Faalele | RUSH | 99 | O. Oweh |
| LG | 72 | B. Powers | MLB | 56 | J. Bynes |
| С | 64 | T. Linderbaum | WLB | 6 | P. Queen |
| RG | 70 | K. Zeitler | SAM | 4 | J. Pierre-Paul |
| RT | 78 | M. Moses | CB | 24 | M. Peters |
| TE | 89 | M. Andrews | SS | 36 | C. Clark |
| QB | 8 | L. Jackson | FS | 32 | M. Williams |
| FΒ | 42 | P. Ricard | CB | 44 | M. Humphrey |
| RB | 27 | J. Dobbins | DB | 21 | B. Stephens |
| | | | | | |

OFFICIALS: Referee: Jerome Boger (23), Umpire: Barry Anderson (20), Line Judge: Rusty Baynes (59), Down Judge: Frank LeBlanc (44), Field Judge: Alonzo Ramsey III (80), Side Judge: Jonah Monroe (120), Back Judge: Steve Patrick (17), Replay Official: Saleem Choudhry, Replay Assistant: Yvonda Lewis

| | BUF | FALO | BILLS | | | | | |
|------------------|-----|-------|-------|-------|-------|----|--------|---------|
| PASSING | ATT | CP | YDS | SK/YD | TD | LG | INT | RTG |
| Josh Allen | 36 | 19 | 213 | 1/12 | 1 | 23 | 1 | 68.4 |
| TOTAL | 36 | 19 | 213 | 1/12 | 1 | 23 | 1 | 68.4 |
| RUSHING | A | TT | YDS | | AVG | | LG | TD |
| Josh Allen | | 11 | 70 | | 6.4 | | 20 | 1 |
| Devin Singletary | | 11 | 49 | | 4.5 | | 18 | 0 |
| Zack Moss | | 3 | 6 | | 2.0 | | 5 | 0 |
| TOTAL | | 25 | 125 | | 5.0 | | 20 | 1 |
| | | | | | | | | |
| RECEIVING | 1 | 10 | YDS | | AVG | | LG | |
| Stefon Diggs | | 4 62 | | | 15.5 | | 23 | |
| Devin Singletary | | 4 | 47 | | 11.8 | | 16 | |
| Isaiah McKenzie | | 4 | 21 | | 5.3 | 8 | | 1 |
| Dawson Knox | | 3 | 40 | | 13.3 | | 20 | 0 |
| Khalil Shakir | | 2 | 23 | | 11.5 | 14 | | 0 |
| Gabe Davis | | 1 | 13 | | 13.0 | | 13 | 0 |
| Jamison Crowder | | 1 | 7 | | 7.0 | | 7 | 0 |
| TOTAL | | 19 | 213 | | 11.2 | | 23 | 1 |
| TOP DEFENSE | тот | | SOLO | AST | SCK | | YDS | INT |
| Matt Milano | 13 | | 11 | 2 | 0.0 | | 0.0 | 0 |
| Tremaine Edmunds | 9 | | 5 | 4 | 0.0 | | 0.0 | 0 |
| Damar Hamlin | 8 | | 7 | 1 | 0.0 | | 0.0 | 0 |
| FIELD GOALS | | FGM/F | GA | PER | CENT | | R | ESULTS |
| Tyler Bass | | 3-3 | | | 100.0 | | 38G, 3 | 9G, 21G |
| TOTAL | | | 3-3 | | 100.0 | | | |

| BALTIMORE RAVENS | | | | | | | | | | | |
|-------------------|-----|-----|------|--------|---------|----|-----|----------|--|--|--|
| PASSING | ATT | СР | YDS | SK/YD | TD | LG | INT | RTG | | | |
| Lamar Jackson | 29 | 20 | 144 | 2/10 | 1 | 21 | 2 | 63.0 | | | |
| TOTAL | 29 | 20 | 144 | 2/10 | 1 | 21 | 2 | 63.0 | | | |
| RUSHING | | ATT | YDS | | AVG | LG | ì | TD | | | |
| Lamar Jackson | | 11 | 73 | | 6.6 | 18 | } | (| | | |
| Justice Hill | | 8 | 45 | | 5.6 | 14 | ļ | (| | | |
| J.K. Dobbins | | 13 | 41 | | 3.2 | 16 | j | 1 | | | |
| Patrick Ricard | | 1 | 3 | | 3.0 | 3 | } | (| | | |
| TOTAL | | 33 | 162 | | 4.9 | 18 | 3 | 1 | | | |
| RECEIVING | | NO | YDS | | AVG | LG | i | TO | | | |
| Devin Duvernay | | 4 | 51 | | 12.8 | 21 | | (| | | |
| J.K. Dobbins | | 4 | 22 | | 5.5 | 20 | | 1 | | | |
| Rashod Bateman | | 3 | 17 | 5.7 | | 13 | | (| | | |
| Patrick Ricard | | 3 | 17 | 7 5.7 | | 7 | | (| | | |
| Mark Andrews | | 2 | 15 | 15 7.5 | | 9 | | (| | | |
| Justice Hill | | 2 | 12 | 12 6.0 | | 10 | 1 | 0 | | | |
| Demarcus Robinson | | 2 | 10 | 5.0 | | 7 | | 0 | | | |
| TOTAL | | 20 | 144 | | 7.2 | 21 | | 1 | | | |
| TOP DEFENSE | TO | г | SOLO | AST | SCK | Υ | DS | INT | | | |
| Odafe Oweh | | 7 | 6 | 1 | 1.0 | 10 | 2.0 | 0 | | | |
| Chuck Clark | (| б | 3 | 3 | 0.0 | | 0.0 | C | | | |
| Patrick Queen | | 5 | 4 | 1 | 0.0 | | 0.0 | (| | | |
| FIELD GOALS | | FGM | /FGA | ı | PERCENT | | | RESULTS | | | |
| Justin Tucker | | | 2-2 | | 100.0 | | | 42G, 510 | | | |
| TOTAL | | | 2-2 | | 100.0 | | | | | | |

- S Marcus Williams recorded his fourth takeaway of the season on a FR following an OLB Odafe Oweh FF in the first quarter. Williams' 4 takeaways (3 INTs & 1 FR) are tied with CB Chris McAlister (2008 3 INTs & 1 FR) for the most by a player through four games of a season in franchise history.
- Oweh recorded a season-high 7 tackles (6 solo), including 1 sack (-12 yards), while adding 1 FF. The second-year veteran totaled his sixth-career sack and fourth-career FF.
- RB J.K. Dobbins rushed for 41 yards on 13 carries and 1 TD, also recording 1
 TD on a shovel pass from QB Lamar Jackson for the game's first points. It
 marked Dobbins' first-career receiving TD and his first score since the 2020
 season, after missing the entire 2021 campaign due to a knee injury.
- CB Marlon Humphrey recorded an INT on Buffalo's opening possession, marking his second-consecutive game with a pick and the second time in his career he's accomplished that feat (also W15-W16 of 2018). His career-high 26-yard INT return brought Baltimore inside the Bills' 10-yard line and led to the Ravens' opening TD.

| Team Statistics | Bills | Ravens |
|------------------------------|----------|----------|
| First Downs | 22 | 22 |
| 3rd-Down Eff. (Made/Att/Pct) | 4/11/36% | 6/13/46% |
| 4th-Down Eff. (Made/Att/Pct) | 1/1/100% | 1/2/50% |
| Total Net Yards | 326 | 296 |
| Total Plays | 62 | 64 |
| Yards Per Play | 5.3 | 4.6 |
| Rushes/Net Yards | 25/125 | 33/162 |
| Net Passing | 201 | 134 |
| Pass Attempts/Completions | 36/19 | 29/20 |
| Had Intercepted | 1 | 2 |
| Sacked/Yards Lost | 1/12 | 2/10 |
| Punts/Average | 3/45.3 | 3/50.7 |
| Penalties/Yards | 4/31 | 9/70 |
| Fumbles/Lost | 2/1 | 0/0 |
| Possession Time | 21:50 | 38:10 |



GAME 5: BENGALS 17, RAVENS 19

Cincinnati (2-3) • Baltimore (3-2)

Sunday, October 9, 2022 • 8:20 PM EDT • M&T Bank Stadium • Baltimore Clear Temp: 60° F, Humidity: 42%, Wind: SW 3 mph • Attendance: 70,548 • Time: 2:57



| Cincinnati Bengals | 0 | 10 | 0 | 7 — | - 17 |
|--------------------|---|----|---|-----|------|
| Raltimore Ravens | 3 | 7 | 3 | 6 — | - 19 |

| | SCORING DRIVES | | | | | | |
|---------|----------------|-------|---|-----|-----|--|--|
| TEAM | QTR | TIME | SCORING PLAY | CIN | BAL | | |
| Ravens | 1 | 08:03 | J.Tucker 37 yd. Field Goal (10-51, 4:54) | 0 | 3 | | |
| Ravens | 2 | 13:26 | M.Andrews 11 yd. pass from L.Jackson (J.Tucker kick) (7-50, 2:55) | 0 | 10 | | |
| Bengals | 2 | 04:54 | H.Hurst 19 yd. pass from J.Burrow (E.McPherson kick) (7-83, 4:24) | 7 | 10 | | |
| Bengals | 2 | 00:04 | E.McPherson 40 yd. Field Goal (11-62, 1:50) | 10 | 10 | | |
| Ravens | 3 | 10:49 | J.Tucker 58 yd. Field Goal (4-6, 1:35) | 10 | 13 | | |
| Ravens | 4 | 09:42 | J.Tucker 25 yd. Field Goal (15-91, 8:03) | 10 | 16 | | |
| Bengals | 4 | 01:53 | J.Burrow 1 yd. run (E.McPherson kick) (13-75, 7:44) | 17 | 16 | | |
| Ravens | 4 | 00:00 | J.Tucker 43 yd. Field Goal (7-50, 1:58) | 17 | 19 | | |
| | | | | | | | |

| CINCI | NNATI | BENGALS (HEAD COACH | : ZAC TAYLOR) | | |
|-------|--------|---------------------------------|---------------|-----|----------------|
| OFFEN | ISE | · · | DEFENSI | | |
| WR | 1 | J. Chase | LDE | 94 | S. Hubbard |
| WR | 83 | T. Boyd | NT | 68 | J. Tupou |
| LT | 73 | J. Williams | DT | 95 | Z. Carter |
| LG | 67 | C. Volson | DT | 92 | B. Hill |
| C | 64 | T. Karras | RDE | 91 | T. Hendrickson |
| RG | 65 | A. Cappa | LB | 55 | L. Wilson |
| RT | 71 | L. Collins | LB | 57 | G. Pratt |
| TE | 88 | H. Hurst | CB | 20 | E. Apple |
| WR | 85 | T. Higgins | CB | 22 | C. Awuzie |
| QB | 9 | J. Burrow | S S | 24 | V. Bell |
| HB | 28 | J. Mixon | S | 30 | J. Bates III |
| BALTI | MORE I | J. Mixon RAVENS (HEAD COACH: | JOHN HARBAU | GH) | |
| OFFER | ISE | | DEFENSE | | |
| WR | 13 | D. Duvernay | DT | 92 | J. Madubuike |
| LT | 79 | R. Stanley | DE | 93 | C. Campbell |
| LG | 72 | B. Powers | RUSH | 99 | O. Oweh |
| C | 64 | T. Linderbaum | MLB | 56 | J. Bynes |
| RG | 70 | K. Zeitler | WLB | 6 | P. Queen |
| RT | 78 | M. Moses | SAM | 4 | J. Pierre-Paul |
| TE | 89 | M. Andrews | CB | 24 | M. Peters |
| TE | 84 | J. Oliver | SS | 36 | C. Clark |
| QB | 8 | L. Jackson | FS | 32 | M. Williams |
| FB | 42 | P. Ricard | CB | 44 | M. Humphrey |
| RB | 27 | J. Dobbins | DB | 21 | B. Stephens |
| | | | | | |

OFFICIALS: Referee: Scott Novak (1), Umpire: Ramon George (128), Down Judge: Derick Bowers (74), Line Judge: Walt Coleman IV (65), Field Judge: Trawick Boger (2), Back Judge: Terrence Miles (111), Replay Official: Matt Sumstine, Side Judge: Anthony Jeffries (36), Replay Assistant: Tim England

| | CINCIN | NATI | BENGA | LS | | | | |
|----------------|--------|------|-------|-------|---------|----|-----|---------|
| PASSING | ATT | CP | YDS | SK/YD | TD | LG | INT | RTG |
| Joe Burrow | 35 | 24 | 217 | 2/15 | 1 | 33 | 1 | 82.7 |
| Tyler Boyd | 0 | 0 | 0 | 1/12 | 0 | 0 | 0 | 0.0 |
| TOTAL | 35 | 24 | 217 | 3/27 | 1 | 33 | 1 | 82.7 |
| RUSHING | | TT | YDS | | AVG | | LG | TD |
| Joe Mixon | | 14 | 78 | | 5.6 | | 12 | 0 |
| Samaje Perine | | 3 | 17 | | 5.7 | | 9 | 0 |
| Joe Burrow | | 3 | 6 | | 2.0 | | 3 | 1 |
| Ja'Marr Chase | | 1 | 0 | | 0.0 | | 0 | 0 |
| TOTAL | | 21 | 101 | | 4.8 | | 12 | 1 |
| RECEIVING | 1 | 00 | YDS | | AVG | | LG | TD |
| Ja'Marr Chase | 7 | | 50 | | 7.1 | | 13 | |
| Hayden Hurst | | 6 | 53 | | 8.8 | 1 | 9t | 1 |
| Samaje Perine | | 4 | 39 | | 9.8 | | 15 | 0 |
| Tyler Boyd | | 3 | 32 | | 10.7 | | 18 | 0 |
| Joe Mixon | | 3 | 10 | | 3.3 | | 6 | 0 |
| Mike D. Thomas | | 1 | 33 | | 33.0 | | 33 | 0 |
| TOTAL | : | 24 | 217 | | 9.0 | | 33 | 1 |
| TOP DEFENSE | TOT | | SOLO | AST | SCK | | YDS | INT |
| Germaine Pratt | 8 | 3 | 2 | 6 | 1.0 | | 4.0 | 0 |
| Logan Wilson | 7 | 7 | 7 | 0 | 0.0 | | 0.0 | 0 |
| Vonn Bell | 7 | 7 | 5 | 2 | 0.0 | | 0.0 | |
| FIELD GOALS | | FGN | //FGA | - | PERCENT | | F | RESULTS |
| Evan McPherson | | | 1-1 | | 100.0 | | | 40G |
| TOTAL | | | 1-1 | | 100.0 | | | |

| BALTIMORE RAVENS | | | | | | | | | | | |
|-------------------|-----|--------|------|---------|------|------|--------|---------|--|--|--|
| PASSING | ATT | CP | YDS | SK/YD | TD | LG | INT | RTG | | | |
| Lamar Jackson | 32 | 19 | 174 | 1/4 | 1 | 21 | 1 | 71.6 | | | |
| TOTAL | 32 | 19 | 174 | 1/4 | 1 | 21 | 1 | 71.6 | | | |
| RUSHING | | ATT | YDS | | AVG | L | 3 | TC | | | |
| Lamar Jackson | | 12 | 58 | | 4.8 | 1 | 9 | (| | | |
| J.K. Dobbins | | 8 | 44 | | 5.5 | 1 | 7 | (| | | |
| Kenyan Drake | | 4 | 26 | | 6.5 | 1- | 4 | (| | | |
| Devin Duvernay | | 3 | 24 | | 8.0 | 1: | 2 | (| | | |
| Mike Davis | | 1 | 3 | | 3.0 | ; | 3 | (| | | |
| TOTAL | | 28 | 155 | | 5.5 | 19 | 9 | (| | | |
| RECEIVING | | NO | YDS | | AVG | LO | - | TI | | | |
| Mark Andrews | | 8 | | 89 11.1 | | 20 | - | | | | |
| Devin Duvernay | | 5 | 54 | | 10.8 | | 1 | (| | | |
| Isaiah Likely | | 2 | 7 | | 3.5 | | 5 | (| | | |
| Demarcus Robinson | | 1 | 8 | | 8.0 | | 3 | (| | | |
| Tylan Wallace | | 1 | 8 | | 8.0 | | 3 | (| | | |
| James Proche II | | 1 | 7 | | 7.0 | | 7 | (| | | |
| Kenyan Drake | | 1 | 1 | | 1.0 | | 1 | (| | | |
| TOTAL | | 19 | 174 | | 9.2 | 21 | 1 | | | | |
| TOP DEFENSE | TO | Т | SOLO | AST | SCK | Υ | DS | IN | | | |
| Patrick Queen | | 7 | 5 | 2 | 0.0 | | 0.0 | | | | |
| Chuck Clark | | 7 | 3 | 4 | 0.0 | | 0.0 | (| | | |
| Josh Bynes | | 6 | 4 | 2 | 1.0 | | 7.0 | (| | | |
| FIELD GOALS | | FGM/FG | | PERCEN | | | | ESULTS | | | |
| Justin Tucker | | | -4 | 100 | | 37G, | 58G, 2 | 5G, 430 | | | |
| TOTAL | | 4 | -4 | 100 | .0 | | | | | | |

| | GAME HIGHLIGHTS | |
|---|---|------|
| • | K Justin Tucker converted a 37-yard FG for the game's first points, a | ı 58 |

- K Justin Tucker converted a 37-yard FG for the game's first points, a 58-yarder to put Baltimore ahead 13-10, a 25-yarder to extend Baltimore's lead to 16-10 and a 43-yard game-winner as time expired.
- Under John Harbaugh (since 2008), the Ravens are 19-2 at home in primetime games, producing the NFL's best such winning percentage (.905), while Baltimore is 8-1 at home on Sunday Night Football under Harbaugh.
- TE Mark Andrews recorded a TD grab in his fourth-consecutive primetime performance, marking the NFL's longest active streak. He also posted his 23rd-career game with at least 50 receiving yards.
- ILB Patrick Queen posted a team-high 7 tackles (5 solo) and 1 INT. It marks the second INT of his career and the first since his rookie 2020 campaign.
- OLB Jason Pierre-Paul notched his first sack as a Raven on a third-and-12 situation to force a Cincinnati punt. His 92.5 sacks since entering the league in 2010 are the NFL's 10th most among active players.

| Team Statistics | Bengals | Ravens |
|------------------------------|----------|----------|
| First Downs | 20 | 22 |
| 3rd-Down Eff. (Made/Att/Pct) | 4/10/40% | 5/11/45% |
| 4th-Down Eff. (Made/Att/Pct) | 0/1/0% | 0/1/0% |
| Total Net Yards | 291 | 325 |
| Total Plays | 59 | 61 |
| Yards Per Play | 4.9 | 5.3 |
| Rushes/Net Yards | 21/101 | 28/155 |
| Net Passing | 190 | 170 |
| Pass Attempts/Completions | 35/24 | 32/19 |
| Had Intercepted | 1 | 1 |
| Sacked/Yards Lost | 3/27 | 1/4 |
| Punts/Average | 4/38.5 | 2/39.5 |
| Penalties/Yards | 4/20 | 6/48 |
| Fumbles/Lost | 0/0 | 1/0 |
| Possession Time | 30:01 | 29:59 |



GAME 6: RAVENS 20, GIANTS 24

Baltimore (3-3) • N.Y. Giants (5-1)

Sunday, October 16, 2022 • 1:00 PM EDT • MetLife Stadium • N.Y. Giants Fair Temp: 60° F, Humidity: 53%, Wind: E 3 mph • Attendance: 78,019 • Time: 3:02



| Baltimore Ravens | 0 | 10 | 3 | 7 — | - 20 |
|------------------|---|----|---|------|------|
| New York Giants | 0 | 7 | 3 | 14 — | - 24 |

| | SCORING DRIVES | | | | | | | | | |
|--------|----------------|-------|---|-----|-----|--|--|--|--|--|
| TEAM | QTR | TIME | SCORING PLAY | BAL | NYG | | | | | |
| Ravens | 2 | 09:26 | K.Drake 30 yd. run (J.Tucker kick) (8-89, 4:08) | 7 | 0 | | | | | |
| Giants | 2 | 03:31 | W.Robinson 5 yd. pass from D.Jones (G.Gano kick) (10-53, 5:55) | 7 | 7 | | | | | |
| Ravens | 2 | 01:45 | J.Tucker 34 yd. Field Goal (8-59, 1:46) | 10 | 7 | | | | | |
| Ravens | 3 | 09:41 | J.Tucker 23 yd. Field Goal (8-64, 3:12) | 13 | 7 | | | | | |
| Giants | 3 | 02:00 | G.Gano 34 yd. Field Goal (14-59, 7:41) | 13 | 10 | | | | | |
| Ravens | 4 | 12:54 | M.Andrews 12 yd. pass from L.Jackson (J.Tucker kick) (8-75, 4:06) | 20 | 10 | | | | | |
| Giants | 4 | 06:01 | D.Bellinger 8 yd. pass from D.Jones (G.Gano kick) (12-75, 6:53) | 20 | 17 | | | | | |
| Giants | 4 | 01:43 | S.Barkley 1 yd. run (G.Gano kick) (3-13, 1:07) | 20 | 24 | | | | | |
| | | | | | | | | | | |

| NEW Y | ORK G | IANTS (HEAD COACH: BR | IAN DABOLL) | | |
|-------|-------|---|--------------|----|----------------|
| OFFE | ISE | | DEFENSE | | |
| WR | 86 | D. Slayton | DL | 97 | D. Lawrence II |
| WR | 84 | M. Johnson | DL | 99 | L. Williams |
| TE | 82 | D. Bellinger | DL | 93 | N. Williams |
| LT | 78 | A. Thomas | DE | 55 | J. Ward |
| LG | 68 | B. Bredeson | RUSH | 5 | K. Thibodeaux |
| С | 76 | J. Feliciano | MLB | 48 | T. Crowder |
| RG | 64 | M. Glowinski | LCB | 22 | A. Jackson |
| RT | 73 | E. Neal | RCB | 37 | F. Moreau |
| QB | 8 | D. Jones | SS | 20 | J. Love |
| FB | 85 | C. Myarick | FS | 29 | X. McKinney |
| RB | 26 | S. Barkley | FS | 24 | D. Belton |
| BALT | MORE | C. Myarick S. Barkley RAVENS (HEAD COACH: J | IOHN HARBAUG | H) | |
| OFFER | ISE | | DEFENSE | | |
| WR | 10 | D. Robinson | DT | 92 | J. Madubuike |
| WR | 13 | D. Duvernay | NT | 98 | T. Jones |
| LT | 79 | R. Stanley | DE | 93 | C. Campbell |
| LG | 72 | B. Powers | RUSH | 4 | J. Pierre-Paul |
| С | 64 | T. Linderbaum | MLB | 56 | J. Bynes |
| RG | 70 | K. Zeitler | WLB | 6 | P. Queen |
| RT | 78 | M. Moses | SAM | 40 | M. Harrison |
| TE | 89 | M. Andrews | CB | 24 | M. Peters |
| QB | 8 | L. Jackson | SS | 36 | C. Clark |
| FB | 42 | P. Ricard | FS | 26 | G. Stone |
| RB | 27 | J. Dobbins | CB | 44 | M. Humphrey |
| | | | | | |

OFFICIALS: Referee: Clay Martin (19), Umpire: Fred Bryan (11), Down Judge: Jerod Phillips (6), Line Judge: Maia Chaka (100), Field Judge: James Coleman (95), Side Judge: Dave Hawkshaw (107), Back Judge: Gregory Wilson (119), Replay Official: Brian Matoren, Replay Assistant: Richard Loumiet

| BALTIMORE RAVENS | | | | | | | | | | | |
|-------------------|-----|-------|-------|----------|-------|-----|-----|----------------|--|--|--|
| PASSING | ATT | CP | YDS | SK/YD | TD | LG | INT | RTG | | | |
| Lamar Jackson | 32 | 17 | 210 | 2/15 | 1 | 19 | 1 | 71.1 | | | |
| TOTAL | 32 | 17 | 210 | 2/15 | 1 | 19 | 1 | 71.1 | | | |
| RUSHING | Α | TT | YDS | | AVG | - 1 | LG | TD | | | |
| Kenyan Drake | | 10 | 119 | | 11.9 | 3 | 0t | 1 | | | |
| Lamar Jackson | | 7 | 77 | | 11.0 | : | 25 | 0 | | | |
| J.K. Dobbins | | 7 | 15 | | 2.1 | | 6 | 0 | | | |
| TOTAL | | 24 | 211 | | 8.8 | 30 | DΤ | 1 | | | |
| RECEIVING | 1 | 10 | YDS | S AVG | | L | .G | TD | | | |
| Mark Andrews | | 7 | 106 | 15.1 | | 18 | | 1 | | | |
| Demarcus Robinson | | 3 | 27 | | 9.0 | | 15 | | | | |
| Isaiah Likely | | 2 | 30 | | 15.0 | | 19 | | | | |
| Josh Oliver | | 2 | 21 | | 10.5 | | 12 | | | | |
| Devin Duvernay | | 1 | 14 | 14 14.0 | | 14 | | 0 | | | |
| Kenyan Drake | | 1 | 8 | 8 8.0 | | 8 | | 0 | | | |
| Tylan Wallace | | 1 | 4 4.0 | | 4.0 | 4 | | 0 | | | |
| TOTAL | | 17 | 210 | 210 12.4 | | 1 | 9 | 1 | | | |
| | | | | | | | | | | | |
| TOP DEFENSE | TOT | | SOLO | AST | SCK | | YDS | INT | | | |
| Patrick Queen | 7 | | 5 | 2 | 1.0 | | 0.0 | 0 | | | |
| Chuck Clark | 6 | i | 6 | 0 | 0.0 | | 0.0 | 0 | | | |
| Geno Stone | 6 | , | 6 | 0 | 0.0 | | 0.0 | 0 | | | |
| FIELD GOALS | | FGM/F | GA | PERC | RCENT | | R | ESULTS | | | |
| Justin Tucker | | 2-3 | | | 66.7 | | | 56LU, 34G, 23G | | | |
| TOTAL | | 2-3 | | | 66.0 | | | | | | |

| ATT | | NEW YORK GIANTS | | | | | | | | | | | | |
|-----------------|----------------|--|--|--|---|--|-----------------------------------|--|--|--|--|--|--|--|
| | CP | YDS | SK/YD | TD | LG | INT | RTG | | | | | | | |
| 27 | 19 | 173 | 4/18 | 2 | 18 | 0 | 112.1 | | | | | | | |
| 27 | 19 | 173 | 4/18 | 2 | 18 | 0 | 112.1 | | | | | | | |
| | ATT | YDS | | AVG | | LG | TD | | | | | | | |
| | 22 | 83 | | 3.8 | | 8 | 1 | | | | | | | |
| | 6 | 6 | | 1.0 | | 4 | 0 | | | | | | | |
| | 3 | -6 | | -2.0 | | 1 | 0 | | | | | | | |
| | 31 | 83 | | 2.7 | | 8 | 1 | | | | | | | |
| | NO | YDS | | AVG | | LG | TD | | | | | | | |
| | 5 | 38 | | 7.6 | | 10 | 1 | | | | | | | |
| | 3 | | 37 | | 12.3 | | 1 | | | | | | | |
| 3 | | 12 | | 4.0 | | 5 | 0 | | | | | | | |
| | 2 | 25 | | 12.5 | | 18 | C | | | | | | | |
| | 2 | 18 | | 9.0 | | 10 | C | | | | | | | |
| | 2 | 17 | | 8.5 | | 15 | 0 | | | | | | | |
| | 1 | 18 | | 18.0 | | 18 | 0 | | | | | | | |
| | 1 | 8 | | 8.0 | | 8 | 0 | | | | | | | |
| | 19 | 173 | | 9.1 | | 18 | 2 | | | | | | | |
| T01 | Г | SOLO | AST | S | CK | YDS | INT | | | | | | | |
| Ģ |) | 5 | 4 | 0 | 0.0 | 0.0 | 0 | | | | | | | |
| 8 | 3 | 8 | 0 | 0 | 0.0 | 0.0 | C | | | | | | | |
| (| 5 | 5 | 1 | 0 | 0.0 | 0.0 | 0 | | | | | | | |
| | FGM | I/FGA | | PERCEN | T | F | RESULTS | | | | | | | |
| Graham Gano 1-1 | | | | | .0 | | 34G | | | | | | | |
| | | 1-1 | | 100. | .0 | | | | | | | | | |
| | 27 27 27 | 27 19 27 19 27 19 ATT 22 6 3 31 NO 5 3 2 2 2 1 1 19 TOT 9 8 6 | 27 19 173 27 19 173 27 19 173 ATT YDS 22 83 66 66 3 -6 31 83 NO YDS 5 38 3 37 3 12 2 25 2 18 2 17 1 18 1 8 19 173 TOT SOLO 9 5 8 8 8 6 5 FGM/FGA 1-1 | 27 19 173 4/18 27 19 173 4/18 ATT YDS 22 83 6 6 6 3 -6 31 83 NO YDS 5 38 3 37 3 12 2 25 2 18 2 17 1 18 1 8 1 8 19 173 TOT SOLO AST 9 5 4 8 8 8 0 6 5 1 FGM/FGA 1-1 | 27 19 173 4/18 2 27 19 173 4/18 2 27 19 173 4/18 2 ATT YDS AVG 22 83 3.8 6 6 6 1.0 3 -6 -2.0 31 83 2.7 NO YDS AVG 5 38 7.6 3 37 12.3 3 12 4.0 2 25 12.5 2 18 9.0 2 17 8.5 1 18 18.0 1 8 8 8.0 19 173 9.1 TOT SOLO AST SI 9 5 4 (C) 8 8 8 8 0 (C) 6 5 1 (C) FGM/FGA PERCEN 1-1 100 | 27 19 173 4/18 2 18 27 19 173 4/18 2 18 ATT YDS AVG 22 83 3.8 6 6 6 1.0 3 -6 -2.0 31 83 2.7 NO YDS AVG 5 38 7.6 3 37 12.3 3 12 4.0 2 25 12.5 2 18 9.0 2 17 8.5 1 18 18.0 1 8 8.0 19 173 9.1 TOT SOLO AST SCK 9 5 4 0.0 8 8 8 0 0.0 6 5 1 0.0 FGM/FGA PERCENT 1-1 100.0 | 27 19 173 4/18 2 18 0 | | | | | | | |

- RB Kenyan Drake posted 10 carries for 119 yards (11.9 avg.) and 1 TD, marking the eighth 100-yard rushing game of his career and his first as a Raven. Drake capped a balanced 8-play, 89-yard Ravens drive with a 30-yard TD run for the game's first points. It marked Drake's first TD as a Raven and his longest rush since Week 14 of 2020, when he was a member of the Cardinals. He posted another 30-yard run on the following possession, marking his first-career performance with multiple 30-yard rushes.
- QB Lamar Jackson completed 17-of-32 passes for 210 yards, 1 TD and 1 INT (71.1 rating), while adding 77 rushing yards on 7 carries (11.0 avg.). Jackson has now recorded the only two instances (2019 & 2022) of 1,200 passing yards and 400 rushing yards through the first six games of a season since the 1970 AFL-NFL merger.
- ILB Patrick Queen posted a team-high 7 tackles (5 solo), 1 sack and 1 FF. It
 marked his second-straight game leading the defense in tackles.
- With 1 FR (S Chuck Clark), the Ravens have now registered at least 1 takeaway in eight straight games, marking the NFL's longest active streak. The Ravens' 16 takeaways during that span (since Week 17 of 2021) are also an NFL high.

| Team Statistics | Ravens | Giants |
|------------------------------|----------|----------|
| First Downs | 23 | 18 |
| 3rd-Down Eff. (Made/Att/Pct) | 4/10/40% | 7/14/50% |
| 4th-Down Eff. (Made/Att/Pct) | 0/0/0% | 0/0/0% |
| Total Net Yards | 406 | 238 |
| Total Plays | 58 | 62 |
| Yards Per Play | 7.0 | 3.8 |
| Rushes/Net Yards | 24/211 | 31/83 |
| Net Passing | 195 | 155 |
| Pass Attempts/Completions | 32/17 | 27/19 |
| Had Intercepted | 1 | 0 |
| Sacked/Yards Lost | 2/15 | 4/18 |
| Punts/Average | 2/47.5 | 4/46.3 |
| Penalties/Yards | 10/74 | 3/25 |
| Fumbles/Lost | 2/1 | 1/1 |
| Possession Time | 28:08 | 31:52 |



GAME 7: BROWNS 20, RAVENS 23

Cleveland (2-5) • Baltimore (4-3)

Sunday, October 23, 2022 • 1:00 PM EDT • M&T Bank Stadium • Baltimore Cloudy Temp: 64° F, Humidity: 59%, Wind: NNE 6 mph • Attendance: 70,461 • Time: 2:55



 Cleveland Browns
 10
 0
 3
 7
 —
 20

 Baltimore Ravens
 3
 10
 7
 3
 —
 23

| | | | SCORING DRIVES | | |
|--------|-----|-------|---|-----|-----|
| TEAM | QTR | TIME | SCORING PLAY | CLE | BAL |
| Browns | 1 | 08:23 | N.Chubb 2 yd. run (C.York kick) (11-75, 6:37) | 7 | 0 |
| Ravens | 1 | 03:27 | J.Tucker 32 yd. Field Goal (9-61, 4:56) | 7 | 3 |
| Browns | 1 | 00:18 | C.York 41 yd. Field Goal (5-52, 3:09) | 10 | 3 |
| Ravens | 2 | 10:05 | J.Tucker 34 yd. Field Goal (4-5, 1:38) | 10 | 6 |
| Ravens | 2 | 01:57 | G.Edwards 7 yd. run (J.Tucker kick) (10-80, 6:11) | 10 | 13 |
| Ravens | 3 | 07:39 | G.Edwards 1 yd. run (J.Tucker kick) (8-25, 4:18) | 10 | 20 |
| Browns | 3 | 02:40 | C. York 37 yd. Field Goal (10-56, 4:59) | 13 | 20 |
| Ravens | 4 | 11:24 | J.Tucker 55 yd. Field Goal (13-38, 6:16) | 13 | 23 |
| Browns | 4 | 09:00 | K.Hunt 2 yd. run (C.York kick) (7-75, 2:24) | 20 | 23 |

| OL EV | EL ANIB | PROMING (UEAR COACH IS | UN OTEEA | NOW | |
|----------|---------|-------------------------|----------|----------|---------------------------------|
| OFFE | ELAND | BROWNS (HEAD COACH: KE | DEFENSE | NSKI) | |
| TE | 85 | D. Nieler | DE | 95 | M. Garrett |
| TE | 88 | D. Njoku H. Bryant | DT | 99 | T. Bryan |
| ĹŤ | 71 | J. Wills Jr. | DT | 96 | J. Elliott |
| LG | 75 | J. Bitonio | DE | | J. Clowney |
| C | | E. Pocic | WILL | 90 28 | J. Owusu-Koramoah |
| RG | 72 | H. Froholdt | MIKE | 50 | |
| | 78 | J. Conklin | | | J. Phillips M. Emerson Jr. |
| RT WR | /8 | | CB CB | 23 | M. Emerson Jr. G. Newsome II |
| | 2 11 | A. Cooper | | 20 | |
| WR | | D. Peoples-Jones | S | 33 | R. Harrison Jr. |
| QB | 7 | J. Brissett | SS | 22 | G. Delpit |
| RB | 24 | N. Chubb | FS | 43 | J. Johnson III |
| | | RAVENS (HEAD COACH: JOH | | | |
| OFFE | NSE | | DEFENSE | | |
| WR | 7 | R. Bateman | DT | 92 | J. Madubuike |
| WR | 13 | D. Duvernay | NT | 98 | T. Jones |
| LT | 79 | R. Stanley | DE | 93 | C. Campbell |
| LG | 72 | B. Powers | RUSH | 4 | J. Pierre-Paul |
| С | | T. Linderbaum | MLB | 56 | J. Bynes |
| RG | 70 | K. Zeitler | WLB | 6 | P. Queen |
| RT | 78 | M. Moses | SAM | 40 | M. Harrison |
| TE | 89 | M. Andrews | CB | 24 | M. Peters |
| QB | 8 | L. Jackson | SS | 36 | C. Clark |
| FB | | P. Ricard | FS | 26 | G. Stone |
| RB | 35 | G. Edwards | CB | 44 | M. Humphrey |

OFFICIALS: Referee: Shawn Smith (14), Umpire: Bryan Neale (92), Down Judge: Mark Hittner (28), Line Judge: Michael Dolce (123), Field Judge: Dyrol Prioleau (109), Side Judge: Clay Reynard (18), Back Judge: Dino Paganelli (105), Replay Official: Mike Wimmer, Replay Assistant: Sebrina Brunson

| raganem (165), nepray omerai. Wike | *************************************** | , nopic | ay riooiota | iit. oobiii | na Drano | 011 | | | |
|---|---|---------|-------------|-------------|----------|-----|-----|---------------|--|
| ı | CLEVE | LAND | BROW | NS | | | | | |
| PASSING | ATT | СР | YDS | SK/YD | TD | LG | INT | RTG | |
| Jacoby Brissett | 27 | 22 | 258 | 5/35 | 0 | 55 | 0 | 106.5 | |
| TOTAL | 27 | 22 | 258 | 5/35 | 0 | 55 | 0 | 106.5 | |
| RUSHING | | ATT | YDS | ; | AVG | | LG | TD | |
| Nick Chubb | | 16 | 91 | | 5.7 | | 22 | 1 | |
| Jacoby Brissett | | 3 | 18 | | 6.0 | | 10 | 0 | |
| Kareem Hunt | | 5 | 4 | 1 | 0.8 | | 6 | 1 | |
| TOTAL | | 24 | 113 | | 4.7 | | 22 | 2 | |
| RECEIVING | | NO | YDS | | AVG | | LG | TD | |
| David Njoku | 7 | | 71 | | 10.1 | | 22 | 0 | |
| Donovan Peoples-Jones | | 6 | 71 | | 11.8 | | 37 | 0 | |
| Amari Cooper | | 3 | 74 | | 24.7 | | 55 | 0 | |
| Nick Chubb | | 2 | 16 | | 8.0 | | 14 | 0 | |
| Harrison Bryant | | 2 | 15 | | 7.5 | | 14 | 0 | |
| David Bell | | 1 | 7 | | 7.0 | | 7 | 0 | |
| Kareem Hunt | | 1 | 4 | | 4.0 | | 4 | 0 | |
| TOTAL | | 22 | 258 | | 11.7 | | 55 | 0 | |
| TOP DEFENSE | TO | Т | SOLO | AST | sc | :K | YDS | INT | |
| Jacob Phillips | | 7 | 7 | 0 | 0 | .0 | 0.0 | 0 | |
| Grant Delpit | | 7 | 4 | 3 | 0 | .0 | 0.0 | 0 | |
| Sione Takitaki | : | 7 | 4 | 3 | 0 | .0 | 0.0 | 0 | |
| FIELD GOALS | | FGM/ | FGA | PE | RCENT | | F | ESULTS | |
| Cade York | | 2-3 | | | 66.7 | | | 41G, 37G, 60B | |
| TOTAL | | | 2-3 | | 66.0 | | | | |

| | BALTIMORE RAVENS | | | | | | | | |
|----------------|------------------|-------------------|------|--------|-------|----|--------|---------|--|
| PASSING | ATT | CP | YDS | SK/YD | TD | LG | INT | RTG | |
| Lamar Jackson | 16 | 9 | 120 | 3/26 | 0 | 31 | 0 | 80.2 | |
| TOTAL | 16 | 9 | 120 | 3/26 | 0 | 31 | 0 | 80.2 | |
| RUSHING | | ATT | YDS | | AVG | | LG | TI | |
| Gus Edwards | | 16 | 66 | | 4.1 | | 12 | 2 | |
| Lamar Jackson | | 10 | 59 | | 5.9 | | 11 | (| |
| Justice Hill | | 5 | 26 | | 5.2 | | 9 | (| |
| Kenyan Drake | | 11 | 5 | | 0.5 | | 4 | (| |
| Mark Andrews | | 1 | 4 | | 4.0 | | 4 | (| |
| Patrick Ricard | | 1 | 0 | | 0.0 | | 0 | (| |
| TOTAL | | 44 | 160 | | 3.6 | | 12 | : | |
| RECEIVING | I | NO | YDS | | AVG | | _G | TI | |
| Rashod Bateman | | 4 | 42 | | 10.5 | | 26 | (| |
| Devin Duvernay | | 2 | 42 | | 21.0 | ; | 31 | (| |
| Patrick Ricard | | 2 | 20 | | 10.0 | • | 19 | (| |
| Isaiah Likely | | 1 | 16 | | 16.0 | | 16 | (| |
| TOTAL | | 9 | 120 | | 13.3 | ; | 31 | (| |
| TOP DEFENSE | T01 | | SOLO | AST | SCK | | YDS | IN | |
| Patrick Queen | 101 | | 7 | A51 | 1.0 | | 5.0 | IIN | |
| Chuck Clark | 1 | | 6 | 3 | 0.0 | | 0.0 | | |
| Geno Stone | |) 7 | 7 | 3 0 | 0.0 | | 0.0 | | |
| Geno Stone | , | ′ | / | U | 0.0 | | U.U | , | |
| FIELD GOALS | | FGM/F | GA | | CENT | | | ESULTS | |
| Justin Tucker | | | 3-3 | 100.0 | | | 32G, 3 | 4G, 550 | |
| TOTAL | | | 3-3 | 1 | 100.0 | | | | |
| | | | | | | | | | |

CAME HIGHLIGHTS LB Malik Harrison blocked a 60-yard Cleveland FGA with 2:09 remaining in the game to help preserve Baltimore's 23-20 lead. It marked Harrison's first-career block and the Ravens' 17th overall dating back to the 2014 season, marking the NFL's fifth most during that span. DLB Justin Houston registered a season-high 2 sacks on consecutive plays in the second quarter including a strin-sack that stalled a late Cleveland.

| • | OLB Justin Houston registered a season-high 2 sacks on consecutive plays |
|---|---|
| | in the second quarter, including a strip-sack that stalled a late Cleveland |
| | drive. He's the fourth NFL defender this season (Maxx Crosby, Myles Garrett |
| | & Khalil Mack) and first Raven since OLB Matthew Judon (11/25/18 vs. LV) to |
| | notch a sack on back-to-back defensive plays. |

- Playing in his first regular season game since 2020 (1/3/21 at Cin.), RB Gus Edwards produced 16 rushes for 66 yards and 2 TDs, marking his second-career (also 12/14/20 at Cle.) multi-TD outing.
- With his 105th multi-FG outing, K Justin Tucker surpassed K Stephen Gostkowski for the most such performances through the first 11 seasons of an NFL career. Tucker connected on the 53rd 50+ yard FG of his career, surpassing Jason Hanson (52) for the third-most makes from 50+ yards in NFL history. He now trails only Matt Prater (66) and Sebastian Janikowski (58).

| Team Statistics | Browns | Ravens |
|------------------------------|----------|----------|
| First Downs | 18 | 17 |
| 3rd-Down Eff. (Made/Att/Pct) | 2/11/18% | 7/15/47% |
| 4th-Down Eff. (Made/Att/Pct) | 1/1/100% | 2/2/100% |
| Total Net Yards | 336 | 254 |
| Total Plays | 56 | 63 |
| Yards Per Play | 6.0 | 4.0 |
| Rushes/Net Yards | 24/113 | 44/160 |
| Net Passing | 223 | 94 |
| Pass Attempts/Completions | 27/22 | 16/9 |
| Had Intercepted | 0 | 0 |
| Sacked/Yards Lost | 5/35 | 3/26 |
| Punts/Average | 3/57.7 | 3/60.3 |
| Penalties/Yards | 6/45 | 3/53 |
| Fumbles/Lost | 3/2 | 1/1 |
| Possession Time | 25:56 | 34:04 |



GAME 8: RAVENS 27, BUCCANEERS 22

Baltimore (5-3) • Tampa Bay (3-5)





| SCORING DRIVES | | | | | | |
|----------------|-----|-------|---|-----|----|--|
| TEAM | QTR | TIME | SCORING PLAY | BAL | ТВ | |
| Ravens | 1 | 11:03 | J.Tucker 22 yd. Field Goal (4-2, 1:34) | 3 | 0 | |
| Buccaneers | 1 | 06:56 | L.Fournette 1 yd. run (R.Succop kick) (8-75, 4:07) | 3 | 7 | |
| Buccaneers | 1 | 00:26 | R.Succop 31 yd. Field Goal (10-50, 4:41) | 3 | 10 | |
| Ravens | 3 | 09:05 | K.Drake 5 yd. pass from L.Jackson (J.Tucker kick) (9-77, 4:53) | 10 | 10 | |
| Ravens | 3 | 00:05 | I.Likely 10 yd. pass from L.Jackson (J.Tucker kick) (11-80, 6:52) | 17 | 10 | |
| Buccaneers | 4 | 12:26 | R.Succop 30 yd. Field Goal (8-63, 2:39) | 17 | 13 | |
| Ravens | 4 | 06:55 | D.Duvernay 15 yd. run (J.Tucker kick) (9-83, 5:31) | 24 | 13 | |
| Buccaneers | 4 | 04:54 | R.Succop 26 yd. Field Goal (9-67, 2:01) | 24 | 16 | |
| Ravens | 4 | 02:12 | J.Tucker 30 yd. Field Goal (5-49, 2:42) | 27 | 16 | |
| Buccaneers | 4 | 00:49 | J.Jones 8 yd. pass from T.Brady (run failed) (11-75, 1:23) | 27 | 22 | |

| TAMP# | A BAY E | BUCCANEERS (HEAD COACH | : TODD BO | WLES) | |
|----------|---------|------------------------|-----------|-------|-------------------------------|
| OFFEN: | SE | | DEFENSE | | |
| WR | 6 | J. Jones | DL | 56 | R. Nuñez-Roches |
| TE | 88 | C. Otton | NT | 50 | V. Vea |
| TE | 41 | K. Kieft | DL | 92 | W. Gholston |
| LT LG | 76 | D. Smith | OLB | 9 | J. Tryon-Shoyinka D. White |
| LG | 60 | N. Leverett | ILB | 45 | D. White |
| С | 70 | R. Hainsey | ILB | 54 | L. David |
| RG | 69 | S. Mason | OLB | 58 | S. Barrett |
| RT | 78 | T. Wirfs | CB | 22 | K. Neal |
| WR | 13 | M. Evans | CB | 27 | Z. McCollum |
| QB | 12 | T. Brady | S | 35 | J. Dean |
| ŔB | 7 | L. Fournette | S | 32 | M. Edwards |
| | | AVENS (HEAD COACH: JOH | | GH) | |
| OFFEN: | SE | | DEFENSE | | |
| WR | 7 | R. Bateman | DT | 92 | J. Madubuike |
| WR | 13 | D. Duvernay | NT | 98 | T. Jones |
| LT | 79 | R. Stanley | DE | 96 | B. Washington |
| LG | 72 | B. Powers | RUSH | 47 | D. Kennard |
| С | 64 | T. Linderbaum | MLB | 59 | A. Klein |
| RG | 70 | K. Zeitler | WLB | 6 | P. Queen |
| RŤ | 78 | M. Moses | SAM | 40 | M. Harrison |
| TE | 89 | M. Andrews | CB | 24 | M. Peters |
| QB FB | 8 | L. Jackson | SS | 36 | C. Clark |
| FB RB | 42 | P. Ricard | FS | 26 | G. Stone |
| | 17 | K. Drake | CB | 44 | M. Humphrey |

| | BALTII | MORE | RAVE | NS | | | |
|-------------------|--------|------|------|-----------|------|--------|-------------|
| PASSING | ATT | CP | YDS | SK/YD | TD | LG IN | Γ RTG |
| Lamar Jackson | 38 | 27 | 238 | 3/16 | 2 | 22 | 104.9 |
| TOTAL | 38 | 27 | 238 | 3/16 | 2 | 22 | 0 104.9 |
| RUSHING | ı | ATT | YD | S | AVG | LG | TD |
| Gus Edwards | | 11 | 6 | 5 | 5.9 | 22 | 0 |
| Kenyan Drake | | 7 | 6 | 2 | 8.9 | 40 | 0 |
| Lamar Jackson | | 9 | 4 | 3 | 4.8 | 25 | 0 |
| Devin Duvernay | | 2 | 3 | 3 | 16.5 | 18 | 1 |
| Justice Hill | | 4 | 2 | 8 | 7.0 | 12 | 0 |
| TOTAL | | 33 | 23 | 1 | 7.0 | 40 | 1 |
| RECEIVING | | NO | YDS | ; | AVG | LG | TD |
| Isaiah Likely | | 6 | 77 | , | 12.8 | 17 | 1 |
| Demarcus Robinson | | 6 | 64 | ļ | 10.7 | 16 | 0 |
| Devin Duvernay | | 4 | 31 | | 7.8 | 13 | 0 |
| Kenyan Drake | | 4 | 5 | 5 | 1.3 | 5t | 1 |
| Mark Andrews | | 3 | 33 | 3 | 11.0 | 22 | 0 |
| James Proche II | | 3 | 24 | ļ | 8.0 | 12 | 0 |
| Josh Oliver | | 1 | 4 | ļ. | 4.0 | 4 | 0 |
| TOTAL | | 27 | 238 | } | 8.8 | 22 | 2 |
| | | | | | | | |
| TOP DEFENSE | T01 | | SOLO | AST | SC | K YDS | int |
| Geno Stone | 6 | 5 | 6 | 0 | 0. | .0 0.0 |) 0 |
| Damarion Williams | Ę | 5 | 1 | 4 | 0. | .0 0.0 |) 0 |
| Patrick Queen | 4 | 1 | 4 | 0 | 0. | .0 0.0 |) 0 |
| FIELD GOALS | | FGM/ | FGA | A PERCENT | | | RESULTS |
| Justin Tucker | | | 2-3 | | 66.7 | 22 | G, 61B, 30G |
| TOTAL | | | 2-3 | | 66.0 | | |

| | | | | | | | -, | |
|-------------------|---------|-------|--------|-------|-------|----|--------|---------|
| | TAMPA B | AY B | UCCANE | ERS | | | | |
| PASSING | ATT | CP | YDS | SK/YD | TD | LG | INT | RTG |
| Tom Brady | 44 | 26 | 325 | 3/20 | 1 | 51 | 0 | 89.7 |
| TOTAL | 44 | 26 | 325 | 3/20 | 1 | 51 | 0 | 89.7 |
| RUSHING | ı | ATT | YDS | | AVG | LO | 3 | TI |
| Leonard Fournette | | 9 | 24 | | 2.7 | 9 | 9 | 1 |
| Rachaad White | | 4 | 19 | | 4.8 | : | 3 | (|
| Tom Brady | | 1 | 1 | | 1.0 | | 1 | (|
| Julio Jones | | 1 | 0 | | 0.0 | (|) | (|
| TOTAL | | 15 | 44 | | 2.9 | 9 | 9 | 1 |
| RECEIVING | | NO | YDS | | AVG | LG | ; | TD |
| Mike Evans | | 6 | 123 | | 20.5 | 51 | l | (|
| Chris Godwin | | 6 | 75 | | 12.5 | 44 | 1 | (|
| Leonard Fournette | | 3 | 34 | | 11.3 | 15 | 5 | (|
| Rachaad White | | 3 | 24 | | 8.0 | 20 |) | (|
| Julio Jones | | 2 | 21 | | 10.5 | 13 | } | |
| Cade Otton | | 2 | 15 | | 7.5 | 10 |) | (|
| Scotty Miller | | 2 | 13 | | 6.5 | 7 | 7 | (|
| Breshad Perriman | | 1 | 11 | | 11.0 | 11 | | (|
| Ko Kieft | | 1 | 9 | | 9.0 | ġ |) | (|
| TOTAL | | 26 | 325 | | 12.5 | 51 | I | |
| TOP DEFENSE | T01 | | SOLO | AST | SCK | Υ | DS | IN |
| Mike Edwards | 11 | | 8 | 3 | 0.0 | | 0.0 | (|
| Devin White | 10 |) | 6 | 4 | 0.0 | | 0.0 | (|
| Keanu Neal | 8 | 3 | 4 | 4 | 0.0 | | 0.0 | (|
| FIELD GOALS | | FGM/F | GA | | CENT | | | ESULTS |
| Ryan Succop | | | 3-3 | | 100.0 | | 31G, 3 | 0G, 260 |
| TOTAL | | | 3-3 | 1 | 100.0 | | | |
| | | | | | | | | |

| GAME HIGHLIGHTS |
|---|
| Led by RBs Gus Edwards (65 yards on 11 attempts) and Kenyan Drake (62 yards on 7 attempts), as well as QB Lamar Jackson (43 rushing yards on 9 attempts), Baltimore rushed for a season-high 231 rushing yards on 33 attempts (7.0 avg.), extending the NFL's longest active streak of at least 150 rushing yards to seven. |
| OLB Justin Houston posted his second-straight game recording a sack on two consecutive defensive plays and has now produced 6 sacks in five games this season. He's the first Raven since 2017 (OLB Terrell Suggs – W11-W12) |

| First Downs | 27 | 20 |
|------------------------------|----------|----------|
| 3rd-Down Eff. (Made/Att/Pct) | 6/13/46% | 4/13/31% |
| 4th-Down Eff. (Made/Att/Pct) | 0/1/0% | 1/1/100% |
| Total Net Yards | 453 | 349 |
| Total Plays | 74 | 62 |
| Yards Per Play | 6.1 | 5.6 |
| Rushes/Net Yards | 33/231 | 15/44 |
| Net Passing | 222 | 305 |
| Pass Attempts/Completions | 38/27 | 44/26 |
| Had Intercepted | 0 | 0 |
| Sacked/Yards Lost | 3/16 | 3/20 |
| Punts/Average | 4/52.5 | 5/53.4 |
| Penalties/Yards | 7/101 | 4/35 |
| Fumbles/Lost | 0/0 | 1/1 |

Ravens

Buccaneers

• WR Devin Duvernay capped a 9-play, 83-yard drive with his first-career rushing TD on a 15-yard scamper. Duvernay totaled a single-game best 163 all-purpose yards (33 rushing, 31 receiving, 72 KORs and 27 PRs). Duvernay is the first player in franchise history to post a KOR-TD, receiving TD and rushing TD in a Ravens' career. He's also the NFL's only player in 2022 through Week 8 with a TD in each of those three categories.

to notch back-to-back multi-sack games.

Team Statistics

Possession Time



GAME 9: RAVENS 27, SAINTS 13

Baltimore (6-3) • New Orleans (3-6)

Monday, November 7, 2022 • 8:15 PM EST • Caesars Superdome • New Orleans Indoors • Attendance: 70,010 • Time: 2:52



| Baltimore Ravens | 7 | 7 | 3 | 10 — | - 27 |
|--------------------|---|---|---|------|------|
| New Orleans Saints | 0 | 3 | 3 | 7 — | . 13 |

| | SCORING DRIVES | | | | | | | |
|--------|----------------|-------|---|-----|----|--|--|--|
| TEAM | QTR | TIME | SCORING PLAY | BAL | NO | | | |
| Ravens | 1 | 01:23 | I.Likely 24 yd. pass from L.Jackson (J.Tucker kick) (11-76, 7:02) | 7 | 0 | | | |
| Ravens | 2 | 02:00 | K.Drake 1 yd. run (J.Tucker kick) (12-81, 7:05) | 14 | 0 | | | |
| Saints | 2 | 00:00 | W.Lutz 33 yd. Field Goal (12-60, 2:00) | 14 | 3 | | | |
| Ravens | 3 | 08:25 | J.Tucker 32 yd. Field Goal (12-61, 6:35) | 17 | 3 | | | |
| Saints | 3 | 01:25 | W.Lutz 37 yd. Field Goal (12-56, 7:00) | 17 | 6 | | | |
| Ravens | 4 | 08:31 | J.Tucker 41 yd. Field Goal (8-40, 4:39) | 20 | 6 | | | |
| Ravens | 4 | 06:55 | K.Drake 3 yd. run (J.Tucker kick) (3-17, 1:29) | 27 | 6 | | | |
| Saints | 4 | 04:13 | J.Johnson 41 yd. pass from A.Dalton (W.Lutz kick) (9-83, 2:42) | 27 | 13 | | | |
| | | | | | | | | |

| NEW (| DRLEAN | IS SAINTS (HEAD COACH | 1: DENNIS ALLE | N) | |
|-------|--------|-----------------------|----------------|----|----------------|
| OFFEN | | | DEFENSE | | |
| WR | 17 | K. White | RDE | 92 | M. Davenport |
| WR | 12 | C. Olave | DT | 97 | M. Roach |
| LT | 74 | J. Hurst | DT | 93 | D. Onyemata |
| LG | 75 | A. Peat | LDE | 94 | C. Jordan |
| C | 78 | E. McCoy | WILL | 20 | P. Werner |
| RG | 51 | C. Ruiz | MLB | 56 | |
| RT | 71 | R. Ramczyk | LCB | 29 | P. Adebo |
| TE | 83 | J. Johnsón | RCB | 27 | A. Taylor |
| TE | 7 | T. Hill | FS | 32 | T. Mathieu |
| QB | 14 | A. Dalton | S S | 19 | C. Harris |
| RB | 41 | A. Kamara | S | 6 | M. Maye |
| | | RAVENS (HEAD COACH: | | | |
| OFFEN | ISE | | DEFENSE | | |
| WR | 15 | D. Jackson | DT | 92 | J. Madubuike |
| WR | 13 | D. Duvernay | NT | 96 | B. Washington |
| LT | 79 | R. Stanley | DE | 93 | C. Campbell |
| LG | 72 | B. Powers | RUSH | 4 | J. Pierre-Paul |
| С | 64 | T. Linderbaum | MLB | 0 | R. Smith |
| RG | 70 | K. Zeitler | WLB | 6 | P. Queen |
| RT | 78 | M. Moses | SAM | 40 | M. Harrison |
| TE | 80 | I. Likely | CB | 24 | M. Peters |
| TE | 84 | J. Oliver | SS | 36 | C. Clark |
| QB | 8 | L. Jackson | FS | 26 | G. Stone |
| RB | 17 | K. Drake | CB | 44 | M. Humphrey |

OFFICIALS: Referee: Brad Rogers (126), Umpire: Carl Paganelli (124), Down Judge: Kent Payne (79), Line Judge: Thomas Eaton (87), Field Judge: Aaron Santi (50), Side Judge: Anthony Jeffries (36), Back Judge: Greg Steed (12), Replay Official: Bob Hubbell, Replay Assistant: Durwood Manley

| BALTIMORE RAVENS | | | | | | | | |
|-------------------|-----|-----|-------|-------|---------|------|-----|----------|
| PASSING | ATT | CP | YDS | SK/YD | TD | LG | INT | RTG |
| Lamar Jackson | 22 | 12 | 133 | 3/2 | 1 | 24t | 0 | 87.9 |
| TOTAL | 22 | 12 | 133 | 3/2 | 1 | 24T | 0 | 87.9 |
| | | | | | | | | |
| RUSHING | | ATT | YDS | | AVG | LG | | TD |
| Kenyan Drake | | 24 | 93 | | 3.9 | 18 | | 2 |
| Lamar Jackson | | 11 | 82 | | 7.5 | 17 | | 0 |
| Justice Hill | | 4 | 11 | | 2.8 | 9 | | 0 |
| Patrick Ricard | | 1 | 2 | | 2.0 | 2 | | 0 |
| TOTAL | | 40 | 188 | | 4.7 | 18 | | 2 |
| | | | | | | | | |
| RECEIVING | I | NO | YDS | | AVG | LG | | TD |
| James Proche II | | 2 | 22 | | 11.0 | 12 | | 0 |
| Kenyan Drake | | 2 | 16 | | 8.0 | 11 | | 0 |
| Isaiah Likely | | 1 | 24 | | 24.0 | 24t | | 1 |
| Josh Oliver | | 1 | 19 | | 19.0 | 19 | | 0 |
| DeSean Jackson | | 1 | 16 | | 16.0 | 16 | | 0 |
| Demarcus Robinson | | 1 | 12 | | 12.0 | 12 | | 0 |
| Justice Hill | | 1 | 8 | | 8.0 | 8 | | 0 |
| Mike Davis | | 1 | 7 | | 7.0 | 7 | | 0 |
| Devin Duvernay | | 1 | 5 | | 5.0 | 5 | | 0 |
| Patrick Ricard | | 1 | 4 | | 4.0 | 4 | | 0 |
| TOTAL | | 12 | 133 | | 11.1 | 24T | | 1 |
| TOP DEFENSE | то | Г | SOLO | AST | SCI | (YI | os | INT |
| Marlon Humphrey | | 7 | 5 | 2 | 1.0 |) 9 | .0 | 0 |
| Kyle Hamilton | | 5 | 5 | 0 | 0.0 | 0 0 | 0.0 | 0 |
| Patrick Queen | | 5 | 5 | 0 | 0.0 | 0 0 | 0.0 | 0 |
| FIELD GOALS | | FGM | I/FGA | | PERCENT | | | ESULTS |
| Justin Tucker | | 2-2 | | 100.0 | | | 3 | 32G, 41G |
| TOTAL | | | 2-2 | | 100.0 | | | |
| | | | | | | | | |

| | | _ | | | | _ | _ | _ |
|--------------------|-----|-----|-------|-------|---------|-----|-----|----------|
| NEW ORLEANS SAINTS | | | | | | | | |
| PASSING | ATT | CP | YDS | SK/YD | TD | LG | INT | RTG |
| Andy Dalton | 29 | 19 | 210 | 4/28 | 1 | 41t | 1 | 84.0 |
| Taysom Hill | 1 | 1 | 13 | 0/0 | 0 | 13 | 0 | 118.8 |
| TOTAL | 30 | 20 | 223 | 4/28 | 1 | 41T | 1 | 85.8 |
| RUSHING | | ATT | Υ | DS | AVG | | LG | TD |
| Alvin Kamara | | 9 | | 30 | 3.3 | | 10 | 0 |
| Dwayne Washington | | 3 | | 7 | 2.3 | | 5 | 0 |
| Taysom Hill | | 1 | | 6 | 6.0 | | 6 | 0 |
| Andy Dalton | | 2 | | 5 | 2.5 | | 3 | 0 |
| TOTAL | | 15 | | 48 | 3.2 | | 10 | 0 |
| RECEIVING | | NO | YD | S | AVG | | LG | TD |
| Chris Olave | | 6 | 7 | 71 | 11.8 | | 16 | 0 |
| Alvin Kamara | | 3 | 3 | 32 | 10.7 | | 19 | 0 |
| Tre'Quan Smith | | 3 | 2 | 29 | 9.7 | | 13 | 0 |
| Marquez Callaway | | 3 | 2 | 24 | 8.0 | | 12 | 0 |
| Juwan Johnson | | 2 | 4 | 12 | 21.0 | | 41t | 1 |
| Kevin White | | 1 | 1 | 0 | 10.0 | | 10 | 0 |
| Adam Trautman | | 1 | | 8 | 8.0 | | 8 | 0 |
| Dwayne Washington | | 1 | | 7 | 7.0 | | 7 | 0 |
| TOTAL | | 20 | 22 | 23 | 11.2 | | 41T | 1 |
| TOP DEFENSE | TO | · T | SOI 0 | AST | • | CK | YDS | INT |
| | | | 00-0 | | • | | | |
| Marcus Maye | | 11 | 8 | 3 | | 0.0 | 0.0 | 0 |
| Demario Davis | | 7 | 5 | 2 | | 1.0 | 0.0 | 0 |
| Tanoh Kpassagnon | | 5 | 5 | 0 | | 0.0 | 0.0 | 0 |
| FIELD GOALS | | FGN | //FGA | | PERCENT | | | RESULTS |
| Wil Lutz | | 2-2 | | | 100.0 | | | 33G, 37G |
| TOTAL | | | 2-2 | | 100 | .0 | | |
| | | | | | | | | |

| | GAME HIGHLIGHTS |
|---|---|
| • | With 2.5 sacks and 1 INT OLB Justin Houston has recorded multiple sa |

- With 2.5 sacks and 1 INT, OLB Justin Houston has recorded multiple sacks in three consecutive games, marking the longest streak in Ravens franchise history. He owns 6.5 sacks in his past three games and 8.5 sacks in six total games played this season.
- Baltimore rushed for 188 yards and produced its eighth-straight contest with at least 150 rushing yards. (This stands as the NFL's longest such active streak.)
- RB Kenyan Drake led the way with a season-high 93 rushing yards and 2 TDs, marking the fifth game of his career with at least 2 rushing TDs (and his first since 11/29/20 vs. NE while playing for Arizona).
- Baltimore has now recorded a takeaway in 11 consecutive games (dating back to last season), marking the NFL's longest active streak. The Ravens' theft came on Houston's INT late in the third quarter.

| Team Statistics | Ravens | Saints |
|------------------------------|----------|----------|
| First Downs | 23 | 13 |
| Brd-Down Eff. (Made/Att/Pct) | 9/15/60% | 3/11/27% |
| th-Down Eff. (Made/Att/Pct) | 0/0/0% | 1/1/100% |
| Total Net Yards | 319 | 243 |
| Total Plays | 65 | 49 |
| /ards Per Play | 4.9 | 5.0 |
| Rushes/Net Yards | 40/188 | 15/48 |
| Net Passing | 131 | 195 |
| Pass Attempts/Completions | 22/12 | 30/20 |
| Had Intercepted | 0 | 1 |
| Sacked/Yards Lost | 3/2 | 4/28 |
| Punts/Average | 4/48.3 | 5/46.4 |
| Penalties/Yards | 5/31 | 5/40 |
| Fumbles/Lost | 1/0 | 0/0 |
| Possession Time | 37:47 | 22:13 |



GAME 10: PANTHERS 3, RAVENS 13

Carolina (3-8) • Baltimore (7-3)

Sunday, November 20, 2022 • 1:00 PM EST • M&T Bank Stadium • Baltimore Sunny Temp: 36° F, Humidity: 28%, Wind: WNW 18 mph • Attendance: 70,677 • Time: 3:12



 Carolina Panthers
 0
 0
 3
 0
 —
 3

 Baltimore Ravens
 0
 3
 0
 10
 —
 13

| | | | SCORING DRIVES | | |
|----------|-----|-------|--|-----|-----|
| TEAM | QTR | TIME | SCORING PLAY | CAR | BAL |
| Ravens | 2 | 00:00 | J.Tucker 32 yd. Field Goal (15-76, 3:38) | 0 | 3 |
| Panthers | 3 | 08:07 | E.Pineiro 32 yd. Field Goal (9-40, 3:15) | 3 | 3 |
| Ravens | 4 | 08:27 | J.Tucker 37 yd. Field Goal (12-67, 7:00) | 3 | 6 |
| Ravens | 4 | 07:16 | L.Jackson 1 yd. run (J.Tucker kick) (2-31, 0:58) | 3 | 13 |

| CAROL | INA PAI | NTHERS (HEAD COACH: STEV | E WILKS) | | |
|---|---|---|---|---|--|
| OFFENS | SE . | | DEFENSÉ | | |
| LT | 79 | I. Ekwonu | DE | 97 | Y. Gross-Matos |
| LG | 70 | B. Christensen | DT | 95 | D. Brown |
| С | 56 | B. Bozeman | DT | 93 | B. Roy |
| RG | 63 | A. Corbett | DE | ## | B. Burns |
| RT | | T. Moton | SAM | 55 | C. Littleton |
| TE | 80 | I. Thomas | MIKE | 7 | S. Thompson |
| WR | 2 | D. Moore | WILL | 49 | F. Luvu |
| WR | 5 | L. Shenault Jr. | CB | 23 | C. Henderson |
| WR | | T. Marshall Jr. | CB | 8 | J. Horn |
| WR | 12 | S. Smith | S S | 25 | X. Woods |
| RB | 33 | D. Foreman | S | 21 | J. Chinn |
| QB | 6 | B. Mayfield | | | |
| BALTIN | IORE RA | AVENS (HEAD COACH: JOHN | | 1) | |
| OFFENS | | | DEFENSE | | |
| WR | 10 | D. Robinson | DT | 92 | J. Madubuike |
| WR | | | | | |
| | 13 | D. Duvernay | NT | 96 | B. Washington |
| LT | 79 | D. Duvernay R. Stanley | DE | 93 | C. Campbell |
| LT LG | 79 72 | D. Duvernay R. Stanley B. Powers | DE RUSH | 93 4 | C. Campbell J. Pierre-Paul |
| LT LG C | 79 72 64 | D. Duvernay R. Stanley B. Powers T. Linderbaum | DE RUSH MLB | 93 4 0 | C. Campbell J. Pierre-Paul R. Smith |
| LT LG C RG | 79 72 64 70 | D. Duvernay R. Stanley B. Powers T. Linderbaum K. Zeitler | DE RUSH MLB WLB | 93 4 0 6 | C. Campbell J. Pierre-Paul R. Smith P. Queen |
| LT LG C RG RT | 79 72 64 70 78 | D. Duvernay R. Stanley B. Powers T. Linderbaum K. Zeitler M. Moses | DE RUSH MLB WLB SAM | 93 4 0 6 40 | C. Campbell J. Pierre-Paul R. Smith P. Queen M. Harrison |
| LT LG C RG RT TE | 79 72 64 70 78 89 | D. Duvernay R. Stanley B. Powers T. Linderbaum K. Zeitler M. Moses M. Andrews | DE RUSH MLB WLB SAM CB | 93 4 0 6 40 24 | C. Campbell J. Pierre-Paul R. Smith P. Queen M. Harrison M. Peters |
| LT LG C RG RT TE QB | 79 72 64 70 78 89 8 | D. Duvernay R. Stanley B. Powers T. Linderbaum K. Zeitler M. Moses M. Andrews L. Jackson | DE RUSH MLB WLB SAM CB SS | 93 4 0 6 40 24 36 | C. Campbell J. Pierre-Paul R. Smith P. Queen M. Harrison M. Peters C. Clark |
| LT LG C RG RT TE QB FB | 79 72 64 70 78 89 8 42 | D. Duvernay R. Stanley B. Powers T. Linderbaum K. Zeitler M. Moses M. Andrews L. Jackson P. Ricard | DE RUSH MLB WLB SAM CB SS FS | 93 4 0 6 40 24 36 26 | C. Campbell J. Pierre-Paul R. Smith P. Queen M. Harrison M. Peters C. Clark G. Stone |
| LT LG C RG RT TE QB | 79 72 64 70 78 89 8 | D. Duvernay R. Stanley B. Powers T. Linderbaum K. Zeitler M. Moses M. Andrews L. Jackson | DE RUSH MLB WLB SAM CB SS | 93 4 0 6 40 24 36 | C. Campbell J. Pierre-Paul R. Smith P. Queen M. Harrison M. Peters C. Clark |

OFFICIALS: Referee: Jerome Boger (123), Umpire: Barry Anderson (20), Down Judge: Frank LeBlanc (44), Line Judge: Rusty Baynes (59), Field Judge: Alonzo Ramsey III (80), Side Judge: Jonah Monroe (120), Back Judge: Steve Patrick (17), Replay Official: Saleem Choudhry, Replay Assistant: Yvonda Lewis

| | CAROLI | NA F | PANTHER | 75 | | | |
|----------------------|--------|------|---------|-------|---------|-------|---------|
| PASSING | ATT | CP | YDS | SK/YD | TD | LG II | IT RTG |
| Baker Mayfield | 33 | 21 | 196 | 4/27 | 0 | 34 | 2 54.6 |
| TOTAL | 33 | 21 | 196 | 4/27 | 0 | 34 | 2 54.6 |
| | | | | | | | |
| RUSHING | , , | TT | YDS | | AVG | LG | TD |
| D'Onta Foreman | | 11 | 24 | | 2.2 | 10 | 0 |
| Baker Mayfield | | 2 | 12 | | 6.0 | 8 | 0 |
| Chuba Hubbard | | 4 | 0 | | 0.0 | 2 | 0 |
| TOTAL | | 17 | 36 | | 2.1 | 10 | 0 |
| | | | | | | | |
| RECEIVING | 1 | 10 | YDS | | AVG | LG | TD |
| Shi Smith | | 4 | 26 | | 6.5 | 10 | 0 |
| Laviska Shenault Jr. | | 4 | 7 | | 1.8 | 5 | 0 |
| Terrace Marshall Jr. | | 3 | 76 | | 25.3 | 34 | 0 |
| DJ Moore | | 3 | 24 | | 8.0 | 12 | 0 |
| Ian Thomas | | 3 | 24 | | 8.0 | 12 | 0 |
| Chuba Hubbard | | 2 | 25 | | 12.5 | 15 | 0 |
| Raheem Blackshear | | 2 | 14 | | 7.0 | 10 | 0 |
| TOTAL | | 21 | 196 | | 9.3 | 34 | 0 |
| | | | | | | | |
| TOP DEFENSE | TOT | | S0L0 | AST | SCK | YDS | , |
| CJ Henderson | 10 | | 10 | 0 | 0.0 | 0.0 | |
| Frankie Luvu | 10 | | 6 | 4 | 1.0 | 1.0 | - |
| Jeremy Chinn | ģ | 1 | 7 | 2 | 0.0 | 0.0 | 0 |
| FIELD GOALS | | FGN | 1/FGA | F | PERCENT | | RESULTS |
| Eddy Pineiro | | | 1-1 | | 100.0 | | 32G |
| TOTAL | | | 1-1 | | 100.0 | | |
| | | | | | | | |

| | BALTI | MORE | E RAVEN | 15 | | | | |
|-------------------|-------|------|---------|-------|--------|-----|-----|----------|
| PASSING | ATT | СР | YDS | SK/YD | TD | LG | INT | RTG |
| Lamar Jackson | 33 | 24 | 209 | 3/16 | 0 | 31 | 1 | 76.5 |
| TOTAL | 33 | 24 | 209 | 3/16 | 0 | 31 | 1 | 76.5 |
| RUSHING | | ATT | YDS | | AVG | L | G | TD |
| Kenyan Drake | | 10 | 46 | | 4.6 | 2 | 9 | 0 |
| Lamar Jackson | | 11 | 31 | | 2.8 | 1 | 0 | 1 |
| Justice Hill | | 7 | 30 | | 4.3 | 1 | 1 | 0 |
| Devin Duvernay | | 1 | 4 | | 4.0 | | 4 | 0 |
| Patrick Ricard | | 1 | 4 | | 4.0 | | 4 | 0 |
| TOTAL | | 30 | 115 | | 3.8 | 2 | 9 | 1 |
| RECEIVING | | NO | YDS | | AVG | L | G | TD |
| Demarcus Robinson | | 9 | 128 | | 14.2 | 3 | 1 | 0 |
| Mark Andrews | | 6 | 63 | | 10.5 | 1 | 6 | 0 |
| Justice Hill | | 3 | 8 | | 2.7 | | 7 | 0 |
| Kenyan Drake | | 2 | 7 | | 3.5 | | 5 | 0 |
| Devin Duvernay | | 1 | 3 | | 3.0 | | 3 | 0 |
| Josh Oliver | | 1 | 2 | | 2.0 | | 2 | 0 |
| Isaiah Likely | | 1 | 1 | | 1.0 | | 1 | 0 |
| Mike Davis | | 1 | -3 | | -3.0 | -5 | 3 | 0 |
| TOTAL | | 24 | 209 | | 8.7 | 3 | 1 | 0 |
| TOP DEFENSE | TO | Т | SOLO | AST | SCK | ١ ١ | /DS | INT |
| Patrick Queen | 1 | 2 | 9 | 3 | 0.5 | | 4.5 | 0 |
| Roquan Smith | | 7 | 6 | 1 | 1.0 | | 1.0 | 0 |
| Marcus Peters | | 5 | 4 | 1 | 0.0 | | 0.0 | 0 |
| FIELD GOALS | | FGN | //FGA | P | ERCENT | | | RESULTS |
| Justin Tucker | | | 2-2 | | 100.0 | | | 32G, 37G |
| TOTAL | | | 2-2 | | 100.0 | | | |
| | | | | | | | | |

| | GAME HIGHLIGH 15 |
|---|---|
| • | Baltimore's defense permitted season lows in points (3), total yards (205), |
| | yards-per-play average (3.8) and rushing yards (36), while recording 3 |

- yards-per-play average (3.8) and rushing yards (36), while recording 3 takeaways (2 INTs & 1 FR) and 4 sacks.

 Baltimore has held opponents scoreless in the first half an NFL-high 29 times
- since 2008. In such games under head coach **John Harbaugh**, the Ravens are 28-1, including victories in 22 straight games.

 TE Mark Andrews (4,017) became the third Ravens player in franchise
- TE Mark Andrews (4,017) became the third Ravens player in franchise history to reach 4,000 receiving yards (TE Todd Heap & WR Derrick Mason). Additionally, he became the fifth tight end since the 1970 AFL-NFL merger to tally 4,000 receiving yards and 30 TD receptions within the first five years of a career.
- Since their 1996 inception, the Ravens are 19-8 in games immediately following a bye, tying the Philadelphia Eagles (.704) for the NFL's best mark during this span.

| Team Statistics | Panthers | Ravens |
|------------------------------|----------|----------|
| First Downs | 13 | 19 |
| 3rd-Down Eff. (Made/Att/Pct) | 3/12/25% | 6/15/40% |
| 4th-Down Eff. (Made/Att/Pct) | 0/1/0% | 0/0/0% |
| Total Net Yards | 205 | 308 |
| Total Plays | 54 | 66 |
| Yards Per Play | 3.8 | 4.7 |
| Rushes/Net Yards | 17/36 | 30/115 |
| Net Passing | 169 | 193 |
| Pass Attempts/Completions | 33/21 | 33/24 |
| Had Intercepted | 2 | 1 |
| Sacked/Yards Lost | 4/27 | 3/16 |
| Punts/Average | 6/44.2 | 7/35.9 |
| Penalties/Yards | 9/66 | 10/93 |
| Fumbles/Lost | 2/1 | 0/0 |
| Possession Time | 26:46 | 33:14 |



GAME 11: RAVENS 27, JAGUARS 28

Baltimore (7-4) • Jacksonville (4-7)

Sunday, November 27, 2022 • 1:00 PM EST • TIAA Bank Field • Jacksonville Temp: 74° F, Humidity: 91%, Wind: SW 14 mph • Attendance: 59,560 • 3:15



Baltimore Ravens 6 3 3 15 — 27 Jacksonville Jaguars 0 10 0 18 — 28

| | | | SCORING DRIVES | | |
|---------|-----|-------|---|-----|-----|
| TEAM | QTR | TIME | SCORING PLAY | BAL | JAX |
| Ravens | 1 | 09:23 | J.Tucker 27 yd. Field Goal (11-65, 5:37) | 3 | 0 |
| Ravens | 1 | 02:03 | J.Tucker 29 yd. Field Goal (8-38, 3:58) | 6 | 0 |
| Jaguars | 2 | 09:57 | J.Hasty 28 yd. pass from T.Lawrence (R.Patterson kick) (4-50, 1:55) | 6 | 7 |
| Ravens | 2 | 04:51 | J.Tucker 55 yd. Field Goal (12-38, 5:06) | 9 | 7 |
| Jaguars | 2 | 00:09 | R.Patterson 22 yd. Field Goal (12-71, 4:42) | 9 | 10 |
| Ravens | 3 | 07:51 | J.Tucker 24 yd. Field Goal (10-74, 5:29) | 12 | 10 |
| Ravens | 4 | 13:07 | G.Edwards 1 yd. run (J.Tucker kick) (7-25, 2:12) | 19 | 10 |
| Jaguars | 4 | 05:55 | J.Agnew 1 yd. pass from T.Lawrence (R.Patterson kick) (14-75, 7:12) | 19 | 17 |
| Jaguars | 4 | 04:19 | R.Patterson 29 yd. Field Goal (4-5, 1:23) | 19 | 20 |
| Ravens | 4 | 02:02 | J.Oliver 12 yd. pass from L.Jackson (L.Jackson-M.Andrews pass) (6-75, 2:17) | 27 | 20 |
| Jaguars | 4 | 00:14 | M. Jones 10 yd. pass from T. Lawrence (T. Lawrence-Z. Jones pass) (10-75, 1.48) | 27 | 28 |

| JACK | SONVI | LLE JAGUARS (HEAD (| COACH: DOUG P | EDERS | ON) |
|------|-------|--------------------------|---------------|-------|-------------------------------|
| OFFE | NSE | | DEFENSE | | |
| WR | 7 | Z. Jones | DL | 94 | F. Fatukasi |
| WR | 13 | C. Kirk | DL | 95 | R. Robertson-Harris |
| LT | 74 | C. Robinson | OLB | 44 | T. Walker |
| LG | 69 | T. Shatley | LB | 23 | F. Oluokun |
| C | 79 | L. Fortner | LB | 48 | C. Muma |
| RG | 68 | B. Scherff | OLB | 41 | J. Allen |
| RT | 75 | J. Taylor | CB | 32 | T. Campbell D. Williams |
| TE | 17 | E. Engram | CB | 31 | D. Williams |
| QB | 16 | T. Lawrence | FS | 5 | A. Cisco |
| RB | 1 | T. Etienne Jr. | SS | 2 | R. Jenkins |
| TF | 84 | C. Manhertz | SS S | 42 | A. Wingard |
| BALT | IMORE | RAVENS (HEAD COAC | H: JOHN HARBA | (UGH) | · · |
| OFFE | NSE | , | DEFENSE | | |
| WR | 10 | D. Robinson | DT | 92 | J. Madubuike |
| WR | 13 | D. Duvernay | NT | 96 | B. Washington |
| LT | 65 | P. Mekari | DE | 93 | C. Campbell J. Pierre-Paul |
| LG | 72 | B. Powers | RUSH | 4 | J. Pierre-Paul |
| С | 64 | T. Linderbaum | MLB | 0 | R. Smith |
| RG | 70 | K. Zeitler | WLB | 6 | P. Oueen |
| RT | 78 | M. Moses | SAM | 40 | M. Harrison |
| TE | 89 | M. Andrews | CB | 24 | M. Peters |
| QB | 8 | L. Jackson | SS | 36 | C. Clark |
| FΒ | 42 | P. Ricard | FS | 26 | G. Stone |
| RB | 35 | G. Edwards | CB | 44 | M. Humphrey |

OFFICIALS: Referee: Land Clark (130), Umpire: Paul King (121), Down Judge: Tom Stephan (68), Line Judge: Brian Bolinger (40), Field Judge: Michael Banks (72), Side Judge: Dominique Pender (114), Back Judge: Greg Meyer (78), Replay Official: Randy Campbell, Replay Assistant: Desiree Abrams

| | BALTII | MORE | RAVEN | IS | | | | |
|-------------------|--------|-------|-------|-------|------|---------|---------|----------|
| PASSING | ATT | CP | YDS | SK/YD | TD | LG | INT | RTG |
| Lamar Jackson | 32 | 16 | 254 | 1/1 | 1 | 62 | 0 | 87.2 |
| TOTAL | 32 | 16 | 254 | 1/1 | 1 | 62 | 0 | 87.2 |
| RUSHING | 1 | ΛTT | YDS | | AVG | | LG | TD |
| Lamar Jackson | | 14 | 89 | | 6.4 | | 12 | 0 |
| Gus Edwards | | 16 | 52 | | 3.3 | | 16 | 1 |
| Devin Duvernay | | 2 | 16 | | 8.0 | | 9 | 0 |
| Justice Hill | | 1 | 3 | | 3.0 | | 3 | 0 |
| Kenyan Drake | | 2 | 2 | | 1.0 | | 6 | 0 |
| TOTAL | | 35 | 162 | | 4.6 | | 16 | 1 |
| RECEIVING | - | 10 | YDS | | AVG | | LG | TD |
| Josh Oliver | | 4 | 76 | | 19.0 | | 40 | 1 |
| Mark Andrews | | 4 | 50 | | 12.5 | | 25 | 0 |
| Devin Duvernay | | 3 | 23 | | 7.7 | | 11 | 0 |
| DeSean Jackson | | 2 | 74 | | 37.0 | | 62 | 0 |
| Patrick Ricard | | 2 | 14 | | 7.0 | | 10 | 0 |
| Demarcus Robinson | | 1 | 17 | | 17.0 | | 17 | 0 |
| TOTAL | | 16 | 254 | | 15.9 | | 62 | 1 |
| TOP DEFENSE | T01 | | SOLO | AST | SC | K | YDS | INT |
| Marcus Peters | 8 | } | 6 | 2 | 0. | 0 | 0.0 | 0 |
| Roquan Smith | 8 | } | 5 | 3 | 0. | 0 | 0.0 | 0 |
| Chuck Clark | 7 | ' | 4 | 3 | 0. | 0 | 0.0 | 0 |
| FIELD GOALS | FG | M/FGA | PE | RCENT | | | R | ESULTS |
| Justin Tucker | | 4-5 | i | 80.0 | 27 | 7G, 29G | 55G, 24 | IG, 67SH |
| TOTAL | | 4-5 | ; | 80.0 | | | | |

| | JACKSO | NVILL | E JAGU | IARS | | | |
|--------------------|--------|-------|--------|-------|---------------------|-------|----------|
| PASSING | ATT | СР | YDS | SK/YD | TD | LG IN | IT RTG |
| Trevor Lawrence | 37 | 29 | 321 | 4/27 | 3 | 29 | 0 129.8 |
| TOTAL | 37 | 29 | 321 | 4/27 | 3 | 29 | 0 129.8 |
| RUSHING | | ATT | YDS | 3 | AVG | LG | TD |
| JaMycal Hasty | | 12 | 28 | 3 | 2.3 | 13 | 0 |
| Snoop Conner | | 3 | 11 | 1 | 3.7 | 5 | 0 |
| Travis Etienne Jr. | | 2 | 3 | 3 | 1.5 | 3 | 0 |
| Trevor Lawrence | | 2 | 1 | 1 | 0.5 | 1 | 0 |
| Christian Kirk | | 1 | -(| 5 | -5.0 | -5 | 0 |
| TOTAL | | 20 | 38 | 3 | 1.9 | 13 | 0 |
| RECEIVING | | NO | YDS | | AVG | LG | TD |
| Zay Jones | | 11 | 145 | | 13.2 | 29 | 0 |
| JaMycal Hasty | | 5 | 67 | | 13.4 | 28t | 1 |
| Jamal Agnew | | 5 | 37 | | 7.4 | 17 | 1 |
| Christian Kirk | | 4 | 46 | | 11.5 | 17 | 0 |
| Marvin Jones Jr. | | 3 | 22 | | 7.3 | 10t | 1 |
| Evan Engram | | 1 | 4 | | 4.0 | 4 | 0 |
| TOTAL | | 29 | 321 | | 11.1 | 29 | 3 |
| TOP DEFENSE | TO | T | SOLO | AST | SC | K YD | S INT |
| Foyesade Oluokun | 1 | 18 | 13 | 5 | 0. | .0 0. | .0 0 |
| Chad Muma | | 9 | 4 | 5 | 0. | .0 0. | .0 0 |
| Andre Cisco | | 7 | 6 | 1 | 0. | .0 0. | .0 0 |
| FIELD GOALS | | FGN | //FGA | | PERCEN [®] | Г | RESULTS |
| Riley Patterson | | | 2-2 | | 100.0 |) | 22G, 29G |
| TOTAL | | | 2-2 | | 100.0 | 0 | |
| | | | | | | | |

GAME HIGHLIGHTS

- With severe weather and lightning in Jacksonville, kickoff was pushed back 25 minutes (1:25 p.m.).
- **K Justin Tucker** made FGs from 24, 27, 29 and 55 yards, while coming up just short on a last-second 67-yarder the longest try of his career. With his 13 points, Tucker (1,458) surpassed Stephen Gostkowski (1,457) for the most points scored by a player in the first 11 years of a career in NFL history.
- Baltimore's defense permitted 38 rushing yards on 20 carries (1.9 avg.), while
 adding four sacks (1 each by DT Broderick Washington, OLB Tyus
 Bowser, CB Marlon Humphrey and DT Calais Campbell). Baltimore set a
 franchise record of consecutive games (7) registering at least 3 sacks.
- QB Lamar Jackson had a game-high 89 rushing yards on 14 carries (6.4 avg.). In doing so, he posted his fifth-career game with at least 250 passing yards and 75 rushing yards, tying QB Russell Wilson for the most such performances in NFL history.
- WR DeSean Jackson collected a 62-yard reception on a 6-play, 75-yard drive that was capped with a 12-yard TD reception by TE Josh Oliver. Including the TD grab, Oliver posted team and career highs in receptions (4) and receiving yards (76), while notching a career long 40-yard catch.

| Team Statistics | Ravens | Jaguars |
|------------------------------|----------|----------|
| First Downs | 24 | 18 |
| 3rd-Down Eff. (Made/Att/Pct) | 8/14/57% | 4/13/31% |
| 4th-Down Eff. (Made/Att/Pct) | 0/1/0% | 2/3/67% |
| Total Net Yards | 415 | 332 |
| Total Plays | 68 | 61 |
| Yards Per Play | 6.1 | 5.4 |
| Rushes/Net Yards | 35/162 | 20/38 |
| Net Passing | 253 | 294 |
| Pass Attempts/Completions | 32/16 | 37/29 |
| Had Intercepted | 0 | 0 |
| Sacked/Yards Lost | 1/1 | 4/27 |
| Punts/Average | 1/53.0 | 3/68.7 |
| Penalties/Yards | 3/20 | 4/19 |
| Fumbles/Lost | 3/2 | 2/1 |
| Possession Time | 32:39 | 27:21 |
| | | |



GAME 12: BRONCOS 9, RAVENS 10

Denver (3-9) • Baltimore (8-4)





3 3 Baltimore Ravens 0 3 0 7 — 10

| | | | SCORING DRIVES | | |
|---------|-----|-------|---|-----|-----|
| TEAM | QTR | TIME | SCORING PLAY | DEN | BAL |
| Broncos | 1 | 09:03 | B.McManus 52 yd. Field Goal (11-49, 5:57) | 3 | 0 |
| Ravens | 2 | 05:55 | J.Tucker 26 yd. Field Goal (10-62, 5:02) | 3 | 3 |
| Broncos | 2 | 00:37 | B.McManus 41 yd. Field Goal (8-70, 2:18) | 6 | 3 |
| Broncos | 3 | 03:58 | B.McManus 50 yd. Field Goal (4-8, 2:01) | 9 | 3 |
| Ravens | 4 | 00:28 | T.Huntley 2 yd. run (J.Tucker kick) (16-91, 4:34) | 9 | 10 |

| DENVE | R BRON | COS (HEAD COACH: NATHAN | IEL HACKE | TT) | |
|---|---|--|---|---|--|
| OFFEN: | | | DEFENSE | | |
| TE | 87 | E. Tomlinson | DE | 93 | D. Jones |
| TE | 82 | E. Saubert | DT | 97 | D. Jones |
| LT | 76 | C. Anderson | DE | 99 | D. Williams |
| LG | 66 | D. Risner | SLB | 53 | J. Cooper |
| C | 61 | G. Glasgow | WLB | 56 | B. Browning |
| RG | 77 | Q. Meinerz | ILB | 47 | J. Jewell |
| RT | 73 | C. Fleming | ILB | 49 | A. Singleton |
| WR | 14 | C. Sutton | LCB | 2 | P. Surtain II |
| WR | 9 | K. Hinton | RCB | 27 | D. Mathis |
| QB | 3 | R. Wilson | SS | 22 | K. Jackson |
| RB | 28 | L. Murray | FS | 31 | J. Simmons |
| | | VENS (HEAD COACH: JOHN | |) | |
| OFFEN: | 3 - | | DEFENSE | | |
| | 3.E | | | | |
| WR | 13 | D. Duvernay | DT | 92 | J. Madubuike |
| WR LT | 13 65 | P. Mekari | DT NT | 96 | B. Washington |
| WR LT LG | 13 65 72 | P. Mekari B. Powers | DT NT DE | 96 93 | B. Washington C. Campbell |
| WR LT LG C | 13 65 72 64 | P. Mekari B. Powers T. Linderbaum | DT NT DE RUSH | 96 93 4 | B. Washington C. Campbell J. Pierre-Paul |
| WR LT LG C RG | 13 65 72 64 70 | P. Mekari B. Powers T. Linderbaum K. Zeitler | DT NT DE RUSH MLB | 96 93 4 0 | B. Washington C. Campbell J. Pierre-Paul R. Smith |
| WR LT LG C RG RT | 13 65 72 64 70 78 | P. Mekari B. Powers T. Linderbaum K. Zeitler M. Moses | DT NT DE RUSH MLB WLB | 96 93 4 0 6 | B. Washington C. Campbell J. Pierre-Paul R. Smith P. Queen |
| WR LT LG C RG RT TE | 13 65 72 64 70 78 89 | P. Mekari B. Powers T. Linderbaum K. Zeitler M. Moses M. Andrews | DT NT DE RUSH MLB WLB SAM | 96 93 4 0 6 54 | B. Washington C. Campbell J. Pierre-Paul R. Smith P. Queen T. Bowser |
| WR LT LG C RG RT TE TE | 13 65 72 64 70 78 89 84 | P. Mekari B. Powers T. Linderbaum K. Zeitler M. Moses M. Andrews J. Oliver | DT NT DE RUSH MLB WLB SAM CB | 96 93 4 0 6 54 24 | B. Washington C. Campbell J. Pierre-Paul R. Smith P. Queen T. Bowser M. Peters |
| WR LT LG C RG RT TE TE QB | 13 65 72 64 70 78 89 84 8 | P. Mekari B. Powers T. Linderbaum K. Zeitler M. Moses M. Andrews J. Oliver L. Jackson | DT NT DE RUSH MLB WLB SAM CB SS | 96 93 4 0 6 54 24 36 | B. Washington C. Campbell J. Pierre-Paul R. Smith P. Queen T. Bowser M. Peters C. Clark |
| WR LT LG C RG RT TE TE | 13 65 72 64 70 78 89 84 | P. Mekari B. Powers T. Linderbaum K. Zeitler M. Moses M. Andrews J. Oliver | DT NT DE RUSH MLB WLB SAM CB | 96 93 4 0 6 54 24 | B. Washington C. Campbell J. Pierre-Paul R. Smith P. Queen T. Bowser M. Peters |

OFFICIALS: Referee: Alex Kemp (55), Side Judge: Dale Shaw (104), Umpire: Mike Morton (89), Down Judge: Danny Short (113), Line Judge: Jeff Bergman (32), Field Judge: John Jenkins (117), Back Judge: Scott Helverson (93), Replay Official: Mike Chase, Replay Assistant: Durwood Manley

| | DENV | ER B | RONCO: | 5 | | | |
|---------------------|------|-------|--------|----------|------|-----------|-----------|
| PASSING | ATT | CP | YDS | SK/YD | TD | LG INT | RTG |
| Russell Wilson | 22 | 17 | 189 | 2/5 | 0 | 40 0 | 102.3 |
| TOTAL | 22 | 17 | 189 | 2/5 | 0 | 40 0 | 102.3 |
| RUSHING | | \TT | YDS | i | AVG | LG | TD |
| Latavius Murray | - | 17 | 47 | , | 2.8 | 7 | 0 |
| Russell Wilson | | 2 | 21 | | 10.5 | 17 | 0 |
| Mike Boone | | 6 | 18 | | 3.0 | 10 | 0 |
| Marlon Mack | | 2 | 3 | 3 | 1.5 | 4 | 0 |
| Montrell Washington | | 1 | -1 | | -1.0 | -1 | 0 |
| TOTAL | | 28 | 88 | 3 | 3.1 | 17 | 0 |
| RECEIVING | | 10 | YDS | | AVG | LG | TD |
| Greg Dulcich | | 6 | 85 | | 14.2 | 30 | 0 |
| Jerry Jeudy | | 4 | 65 | | 16.3 | 40 | 0 |
| Latavius Murray | | 4 | 14 | | 3.5 | 6 | 0 |
| Kendall Hinton | | 1 | 11 | | 11.0 | 11 | 0 |
| Mike Boone | | 1 | | | 8.0 | 8 | 0 |
| Marlon Mack | | 1 | 6 | | 6.0 | 6 | 0 |
| TOTAL | | 17 | 189 | | 11.1 | 40 | 0 |
| | | | | | | | |
| TOP DEFENSE | TOT | | SOLO | AST | SCK | YDS | INT |
| Josey Jewell | 18 | 3 | 8 | 10 | 0.0 | 0.0 | 0 |
| Alex Singleton | 16 | , | 8 | 8 | 0.0 | 0.0 | 0 |
| Pat Surtain II | 7 | , | 6 | 1 | 0.0 | 0.0 | 0 |
| FIELD GOALS | F | GM/FG | A | PERCEN | IT | | RESULTS |
| Brandon McManus | | 3- | 4 | 75. | .0 | 52G, 41G, | 50G, 63SH |
| TOTAL | | 3- | 4 | 75. | .0 | | |

| | BALTI | MORE | RAVEN | IS . | | | | |
|-------------------|-------|------|-------|-------|--------|----|-----|---------|
| PASSING | ATT | CP | YDS | SK/YD | TD | LG | INT | RTG |
| Tyler Huntley | 32 | 27 | 187 | 2/6 | 0 | 22 | 1 | 78.0 |
| Lamar Jackson | 4 | 3 | 11 | 2/10 | 0 | 5 | C | 77.1 |
| James Proche II | 1 | 0 | 0 | 0/0 | 0 | 0 | 1 | 0.0 |
| TOTAL | 37 | 30 | 198 | 4/16 | 0 | 22 | 2 | 66.4 |
| RUSHING | | ATT | YDS | | AVG | | LG | TD |
| Tyler Huntley | | 10 | 41 | | 4.1 | | 14 | 1 |
| Kenyan Drake | | 7 | 29 | | 4.1 | | 12 | (|
| Gus Edwards | | 6 | 12 | | 2.0 | | 4 | (|
| Devin Duvernay | | 2 | 9 | | 4.5 | | 10 | 0 |
| Lamar Jackson | | 1 | 9 | | 9.0 | | 9 | 0 |
| Justice Hill | | 1 | 2 | | 2.0 | | 2 | 0 |
| Mark Andrews | | 1 | 1 | | 1.0 | | 1 | (|
| TOTAL | | 28 | 103 | | 3.7 | | 14 | 1 |
| RECEIVING | | NO | YDS | | AVG | | LG | TD |
| Demarcus Robinson | | 7 | 41 | | 5.9 | | 10 | (|
| Devin Duvernay | | 6 | 34 | | 5.7 | | 13 | (|
| Mark Andrews | | 4 | 53 | | 13.3 | | 22 | (|
| Isaiah Likely | | 4 | 30 | | 7.5 | | 12 | (|
| Kenyan Drake | | 2 | 17 | | 8.5 | | 13 | (|
| DeSean Jackson | | 2 | 10 | | 5.0 | | 5 | (|
| James Proche II | | 2 | 9 | | 4.5 | | 7 | (|
| Justice Hill | | 2 | 4 | | 2.0 | | 5 | (|
| Patrick Ricard | | 1 | 0 | | 0.0 | | 0 | (|
| TOTAL | | 30 | 198 | | 6.6 | | 22 | (|
| TOP DEFENSE | TO | Т | SOLO | AST | SCK | | YDS | INT |
| Roquan Smith | 1 | 1 | 6 | 5 | 0.0 | | 0.0 | (|
| Patrick Queen | | 9 | 7 | 2 | 0.0 | | 0.0 | (|
| Chuck Clark | | 8 | 2 | 6 | 0.0 | | 0.0 | (|
| FIELD GOALS | | FGN | I/FGA | P | ERCENT | | | RESULTS |
| Justin Tucker | | | 1-1 | | 100.0 | | | 260 |
| TOTAL | | | 1-1 | | 100.0 | | | |

| GAME HIGHLIGHTS |
|--|
| The Ravens are 8-6 in regular season play vs. Denver, including a 6-1 mark in Charm City. Under head coach John Harbaugh, Baltimore is 5-3 against the |
| Broncos during the regular season, posting a 4-1 mark at home, and 18-12 |

- against AFC West teams, including an 11-5 mark at home.
- In relief of QB Lamar Jackson (knee), QB Tyler Huntley led the Ravens on his second-career game-winning drive.
- Baltimore's defense held Denver to 2-of-12 (16.7%) on third down, marking the Ravens' best third-down defensive performance since Week 1 at NYJ (14.3%). It also marked the fifth time of the season that Baltimore held an opponent under 300 total yards.
- Including 2 TFL, ILB Roquan Smith posted a team-high 11 tackles.

| Team Statistics | Broncos | Ravens |
|------------------------------|----------|----------|
| First Downs | 12 | 20 |
| 3rd-Down Eff. (Made/Att/Pct) | 2/12/17% | 3/13/23% |
| 4th-Down Eff. (Made/Att/Pct) | 0/0/0% | 3/3/100% |
| Total Net Yards | 272 | 285 |
| Total Plays | 52 | 69 |
| Yards Per Play | 5.2 | 4.1 |
| Rushes/Net Yards | 28/88 | 28/103 |
| Net Passing | 184 | 182 |
| Pass Attempts/Completions | 22/17 | 37/30 |
| Had Intercepted | 0 | 2 |
| Sacked/Yards Lost | 2/5 | 4/16 |
| Punts/Average | 7/41.1 | 6/50.5 |
| Penalties/Yards | 4/48 | 3/15 |
| Fumbles/Lost | 0/0 | 1/0 |
| Possession Time | 27:31 | 32:29 |
| | | |



GAME 13: RAVENS 16, STEELERS 14

Baltimore (9-4) • Pittsburgh (5-8)

Sunday, December 11, 2022 • 1:00 PM EST • Acrisure Stadium • Pittsburgh Cloudy Temp: 43° F, Humidity: 88%, Wind: NW 6 mph • Attendance: 66,326 • Time: 2:46



| Baltimore Ravens | 10 | 3 | 0 | 3 — | 16 |
|---------------------|----|---|---|-----|----|
| Pittshurgh Steelers | 7 | 0 | 0 | 7 — | 14 |

| | | | SCORING DRIVES | | |
|----------|-----|-------|--|-----|-----|
| TEAM | QTR | TIME | SCORING PLAY | BAL | PIT |
| Ravens | 1 | 04:46 | J.Tucker 42 yd. Field Goal (11-51, 5:38) | 3 | 0 |
| Ravens | 1 | 02:31 | J.Dobbins 4 yd. run (J.Tucker kick) (2-48, 0:45) | 10 | 0 |
| Steelers | 1 | 00:13 | N.Harris 1 yd. run (C.Boswell kick) (5-64, 2:18) | 10 | 7 |
| Ravens | 2 | 01:03 | J.Tucker 35 yd. Field Goal (10-54, 4:32) | 13 | 7 |
| Ravens | 4 | 03:19 | J.Tucker 30 yd. Field Goal (13-57, 7:55) | 16 | 7 |
| Steelers | 4 | 02:30 | P.Freiermuth 10 yd. pass from M.Trubisky (C.Boswell kick) (5-75, 0:49) | 16 | 14 |

| PITTS | BURGH | I STEELERS (HEAD COAC | H: MIKE TUMLI | N) | |
|----------------------|---------------------|---|------------------------|---------------------|--|
| OFFE | | | DEFENSE | | |
| WR | 14 | G. Pickens | DT | 97 | C. Heyward |
| LT | 65 | D. Moore Jr. | NT | 57 | M. Adams Sr. |
| LG | 69 | K. Dotson | DL | 99 | L. Ogunjobi |
| C | 61 | M. Cole | LOLB | 90 | T. Watt |
| RG | 78 | J. Daniels | LILB | 55 | D. Bush |
| RT | 76 | C. Okorafor | RILB | 51 | M. Jack |
| TE | 88 | P. Freiermuth | ROLB | 56 | A. Highsmith |
| RB | 22 | N. Harris | FS | 39 | M. Fitzpatrick |
| QB | 8 | K. Pickett | SS | 34 | T. Edmunds |
| WR | 18 | D. Johnson | RCB | 20 | C. Sutton |
| FB | 81 | Z. Gentry | S | 23 | D. Kazee |
| | | RAVENS (HEAD COACH: | | | |
| OFFE | | | DEFENSE | | |
| WR | 13 | D. Duvernay | DT | 92 | J. Madubuike |
| LT | 79 | R. Stanley | NT | 96 | B. Washington |
| LG | 72 | B. Powers | DE | 93 | C. Campbell |
| C | 64 | T. Linderbaum | RUSH | 4 | J. Pierre-Paul |
| | | | | | |
| RG | 63 | T. Colon | MLB | 0 | R. Smith |
| RT | 78 | M. Moses | WLB | 6 | P. Queen |
| RT TE | 78 89 | M. Moses M. Andrews | WLB SAM | 6 54 | P. Queen T. Bowser |
| RT TE TE | 78 89 84 | M. Moses M. Andrews J. Oliver | WLB SAM CB | 6 54 24 | P. Queen T. Bowser M. Peters |
| RT TE TE OB | 78 89 84 2 | M. Moses M. Andrews J. Oliver T. Huntley | WLB SAM CB SS | 6 54 24 36 | P. Queen T. Bowser M. Peters C. Clark |
| RT TE TE | 78 89 84 | M. Moses M. Andrews J. Oliver | WLB SAM CB | 6 54 24 | P. Queen T. Bowser M. Peters |

OFFICIALS: Referee: Adrian Hill (29), Umpire: Roy Ellison (81), Down Judge: David Oliver (24), Line Judge: Kevin Codey (16), Field Judge: Mearl Robinson (31), Field Judge: Mike Weatherford (116), Back Judge: Keith Ferguson (61), Replay Official: Roddy Ames, Replay Assistant: Joe Wollan

| | BALTII | MORE | RAVEN | 5 | | | | |
|-------------------|--------|-------|-------|-------|-------|---------------|--------|---------|
| PASSING | ATT | СР | YDS | SK/YD | TD | LG | INT | RTG |
| Tyler Huntley | 12 | 8 | 88 | 1/6 | 0 | 25 | 0 | 88.2 |
| Anthony Brown | 5 | 3 | 16 | 1/4 | 0 | 7 | 0 | 65.4 |
| TOTAL | 17 | 11 | 104 | 2/10 | 0 | 25 | 0 | 81.5 |
| RUSHING | - | ATT | YDS | | AVG | LG | ì | TD |
| J.K. Dobbins | | 15 | 120 | | 8.0 | 44 | ļ | 1 |
| Gus Edwards | | 13 | 66 | | 5.1 | 16 | i | 0 |
| Tyler Huntley | | 9 | 31 | | 3.4 | 11 | | 0 |
| Patrick Ricard | | 1 | 2 | | 2.0 | 2 | 2 | 0 |
| Kenyan Drake | | 1 | 1 | | 1.0 | 1 | | 0 |
| Anthony Brown | | 3 | -5 | | -1.7 | -1 | | 0 |
| TOTAL | | 42 | 215 | | 5.1 | 44 | l | 1 |
| RECEIVING | - 1 | NO | YDS | | AVG | LG | | TD |
| Demarcus Robinson | | 5 | 52 | | 10.4 | 23 | | 0 |
| DeSean Jackson | | 2 | 34 | | 17.0 | 25 | | 0 |
| Mark Andrews | | 2 | 17 | | 8.5 | 10 | | 0 |
| Kenyan Drake | | 2 | 1 | | 0.5 | 1 | | 0 |
| TOTAL | | 11 | 104 | | 9.5 | 25 | | 0 |
| TOP DEFENSE | T01 | Γ | SOLO | AST | SCK | Υ | DS | INT |
| Marlon Humphrey | e | 5 | 5 | 1 | 0.0 | | 0.0 | 0 |
| Chuck Clark | Ć | 5 | 4 | 2 | 0.0 | (| 0.0 | 0 |
| Patrick Queen | 6 | 5 | 4 | 2 | 0.0 | (| 0.0 | 1 |
| FIELD GOALS | | FGM/I | FGA | PER | CENT | | R | ESULTS |
| Justin Tucker | | | 3-3 | | 100.0 | | 12G, 3 | 5G, 30G |
| TOTAL | | | 3-3 | | 100.0 | .20, 000, 000 | | |
| | | | | | | | | |

| | PITTSB | URGH | STEELE | RS | | | | |
|--------------------|--------|------|--------|-------|--------|----|-----|---------|
| PASSING | ATT | CP | YDS | SK/YD | TD | LG | INT | RTG |
| Mitch Trubisky | 30 | 22 | 276 | 1/5 | 1 | 42 | 3 | 73.1 |
| Kenny Pickett | 1 | 0 | 0 | 1/7 | 0 | 0 | 0 | 39.6 |
| TOTAL | 31 | 22 | 276 | 2/12 | 1 | 42 | 3 | 69.5 |
| RUSHING | | ATT | YDS | | AVG | LG | | TD |
| Najee Harris | | 12 | 33 | | 2.8 | 8 | | 1 |
| Kenny Pickett | | 2 | 16 | | 8.0 | 13 | | 0 |
| Jaylen Warren | | 3 | 11 | | 3.7 | 8 | | 0 |
| Benny Snell Jr. | | 2 | 4 | | 2.0 | 3 | | 0 |
| Steven Sims | | 1 | 1 | | 1.0 | 1 | | 0 |
| TOTAL | | 20 | 65 | | 3.3 | 13 | | 1 |
| | | | | | | | | |
| RECEIVING | | NO | YDS | | AVG | LG | | TD |
| Diontae Johnson | | 6 | 82 | | 13.7 | 37 | | 0 |
| Steven Sims | | 4 | 30 | | 7.5 | 11 | | 0 |
| George Pickens | | 3 | 78 | | 26.0 | 42 | | 0 |
| Pat Freiermuth | | 3 | 33 | | 11.0 | 14 | | 1 |
| Najee Harris | | 2 | 17 | | 8.5 | 10 | | 0 |
| Jaylen Warren | | 2 | 16 | 8.0 | | 14 | | 0 |
| Connor Heyward | | 1 | 13 | | 13.0 | 13 | | 0 |
| Gunner Olszewski | | 1 | 7 | | 7.0 | 7 | | 0 |
| TOTAL | | 22 | 276 | | 12.5 | 42 | | 1 |
| TOP DEFENSE | TO | T | SOLO | AST | SCK | YI | DS | INT |
| Minkah Fitzpatrick | 1 | 11 | 6 | 5 | 0.0 | 0 | 0.0 | 0 |
| Terrell Edmunds | | 9 | 3 | 6 | 0.0 | 0 | 0.0 | 0 |
| Myles Jack | | 7 | 4 | 3 | 0.0 | 0 | 0.0 | 0 |
| FIELD GOALS | | FGM | I/FGA | P | ERCENT | | | RESULTS |
| Chris Boswell | | | 0-1 | | 0.0 | | | 40E |
| TOTAL | | | 0-1 | | 0.0 | | | |
| | | | | | | | | |

GAME HIGHLIGHTS • Backup QB Tyler Huntley started in place of QB Lamar Jackson (knee),

- Backup QB Tyler Huntley started in place of QB Lamar Jackson (knee), but left in the third quarter (concussion). Third-string rookie free agent QB Anthony Brown then entered, helping lead Baltimore to the victory.
- RB J.K. Dobbins eclipsed 1,000 career rushing yards in his 20th-career game, becoming the second-fastest Raven to ever reach that mark (Jamal Lewis – 13). Dobbins became the fastest Raven (20 games) to record at least 1,000 rush yards and 10 rush TDs in a career.
- With his 42-yard FG in the first quarter, **K Justin Tucker** (1,466 points scored) surpassed K Matt Stover (1,464) for the most points scored in Ravens franchise history. He now owns a franchise-record 1,473 points scored.
- **DE Calais Campbell** posted his ninth-career blocked FGA on a fourth-quarter 40-yard try by K Chris Boswell to keep the score, 13-7, in favor of the Ravens. Campbell's 9 blocked FGAs are the most among active players.
- Of the last 15 matchups between these clubs in Pittsburgh, 11 have been decided by three or fewer points.

| Team Statistics | Ravens | Steelers |
|------------------------------|----------|----------|
| First Downs | 18 | 23 |
| 3rd-Down Eff. (Made/Att/Pct) | 4/13/31% | 4/8/50% |
| 4th-Down Eff. (Made/Att/Pct) | 1/2/50% | 0/0/0% |
| Total Net Yards | 309 | 329 |
| Total Plays | 61 | 53 |
| Yards Per Play | 5.1 | 6.2 |
| Rushes/Net Yards | 42/215 | 20/65 |
| Net Passing | 94 | 264 |
| Pass Attempts/Completions | 17/11 | 31/22 |
| Had Intercepted | 0 | 3 |
| Sacked/Yards Lost | 2/10 | 2/12 |
| Punts/Average | 3/41.3 | 3/37.0 |
| Penalties/Yards | 5/46 | 2/15 |
| Fumbles/Lost | 2/0 | 0/0 |
| Possession Time | 32:59 | 27:01 |
| | | |



GAME 14: RAVENS 3, BROWNS 13

Baltimore (9-5) • Cleveland (6-8)

Saturday, December 17, 2022 • 4:30 PM EST • FirstEnergy Stadium • Cleveland Cloudy Temp: 32° F, Humidity: 66%, Wind: NE 12 mph • Attendance: 67,431 • Time: 2:43



Baltimore Ravens 0 3 0 0 — 3 Cleveland Browns 0 6 7 0 — 13

| | | | SCORING DRIVES | | |
|--------|-----|-------|--|-----|-----|
| TEAM | QTR | TIME | SCORING PLAY | BAL | CLE |
| Browns | 2 | 14:10 | C.York 47 yd. Field Goal (14-64, 7:42) | 0 | 3 |
| Ravens | 2 | 05:31 | J.Tucker 53 yd. Field Goal (9-27, 4:26) | 3 | 3 |
| Browns | 2 | 01:52 | C.York 23 yd. Field Goal (11-71, 3:39) | 3 | 6 |
| Browns | 3 | 02:10 | D.Peoples-Jones 3 yd. pass from D.Watson (C.York kick) (12-91, 6:08) | 3 | 13 |

| tt |
|--------|
| |
| |
| zyk |
| zyk |
| 1 |
| II . |
| ome II |
| |
| |
| on III |
| |
| |
| ouike |
| bell |
| Paul |
| |
| 1 |
| er |
| S |
| |
| ms |
| hrey |
| ton ´ |
| |

OFFICIALS: Referee: Brad Allen (122), Umpire: Duane Heydt (42), Down Judge: Sarah Thomas (53), Line Judge: Daniel Gallagher (85), Field Judge: Rick Patterson (15), Side Judge: Boris Cheek (41), Back Judge: Greg Yette (38), Replay Official: Artenzia Young-Seigler, Replay Assistant: Larry Hanson

| BALTIMORE RAVENS | | | | | | | | | | |
|-------------------|-----|-------|------|---------|------|----|---------|---------|--|--|
| PASSING | ATT | CP | YDS | SK/YD | TD | LG | INT | RTG | | |
| Tyler Huntley | 30 | 17 | 138 | 3/12 | 0 | 19 | 1 | 54.6 | | |
| TOTAL | 30 | 17 | 138 | 3/12 | 0 | 19 | 1 | 54.6 | | |
| RUSHING | | ATT | YDS | | AVG | L | G | TD | | |
| J.K. Dobbins | | 13 | 125 | | 9.6 | 3 | 7 | 0 | | |
| Gus Edwards | | 7 | 55 | | 7.9 | 2 | 5 | 0 | | |
| Tyler Huntley | | 6 | 15 | | 2.5 | | 9 | 0 | | |
| Justice Hill | | 1 | 3 | | 3.0 | | 3 | 0 | | |
| Patrick Ricard | | 1 | 0 | | 0.0 | | 0 | 0 | | |
| TOTAL | | 28 | 198 | | 7.1 | 3 | 7 | 0 | | |
| RECEIVING | | NO | YDS | | AVG | L | G | TD | | |
| Demarcus Robinson | | 6 | 29 | | 4.8 | | 4 | 0 | | |
| Mark Andrews | | 3 | 31 | | 10.3 | | 9 | 0 | | |
| Devin Duvernay | | 2 | 29 | | 14.5 | | 9 | 0 | | |
| Isaiah Likely | | 2 | 18 | 9.0 | | 9 | | 0 | | |
| Josh Oliver | | 2 | 13 | 6.5 | | | 8 | 0 | | |
| Justice Hill | | 1 | 15 | 15.0 | | 1 | 5 | 0 | | |
| J.K. Dobbins | | 1 | 3 | 3.0 | | | 3 | 0 | | |
| TOTAL | | 17 | 138 | | 8.1 | 1 | 9 | 0 | | |
| | | | | | | | | | | |
| TOP DEFENSE | TO | Γ | SOLO | AST | SCK | , | YDS | INT | | |
| Roquan Smith | 1 | 1 | 6 | 5 | 0.0 | | 0.0 | 0 | | |
| Kyle Hamilton | | 3 | 6 | 2 | 1.0 | | 7.0 | 0 | | |
| Marlon Humphrey | | 5 | 6 | 0 | 0.0 | | 0.0 | 0 | | |
| FIELD GOALS | | FGM/F | GA | PERCENT | | | RESULTS | | | |
| Justin Tucker | | | 1-3 | 33.3 | | | 3G, 48 | WL, 50B | | |
| TOTAL | | 1 | 1-3 | ; | 33.0 | | | | | |
| | | | | | | | | | | |

| CLEVELAND BROWNS | | | | | | | | | | |
|-----------------------|-----|-------|------|---------|------|--------|---------|---------|--|--|
| PASSING | ATT | CP | YDS | SK/YD | TD | LG | INT | RTG | | |
| Deshaun Watson | 28 | 18 | 161 | 3/21 | 1 | 28 | 0 | 91.5 | | |
| TOTAL | 28 | 18 | 161 | 3/21 | 1 | 28 | 0 | 91.5 | | |
| RUSHING | 1 | ATT | YI | S | AVG | | LG | TD | | |
| Nick Chubb | | 21 | 9 | 99 | 4.7 | | 18 | 0 | | |
| Kareem Hunt | | 4 | : | 24 | 6.0 | | 9 | 0 | | |
| Deshaun Watson | | 6 | | 22 | 3.7 | | 17 | 0 | | |
| Jacoby Brissett | | 1 | | 3 | 3.0 | | 3 | 0 | | |
| Mike Woods | | 1 | | -5 | -5.0 | | -5 | 0 | | |
| TOTAL | | 33 | 14 | 13 | 4.3 | | 18 | 0 | | |
| RECEIVING | | NO | YD | S | AVG | | LG | TD | | |
| Amari Cooper | | 4 | 5 | 8 | 14.5 | | 28 | 0 | | |
| Donovan Peoples-Jones | | 4 | 3 | 1 | 7.8 | | 14 | 1 | | |
| David Njoku | | 3 | 2 | 8 | 9.3 | | 13 | 0 | | |
| Daylen Baldwin | | 2 | 2 | 5 | 12.5 | | 15 | 0 | | |
| Harrison Bryant | | 2 | | 7 | 3.5 | | 5 | 0 | | |
| Demetric Felton Jr. | | 1 | | 5 | 5.0 | | 5 | 0 | | |
| Mike Woods | | 1 | | 4 | 4.0 | | 4 | 0 | | |
| Kareem Hunt | | 1 | | 3 | 3.0 | | 3 | 0 | | |
| TOTAL | | 18 | 16 | 1 | 8.9 | | 28 | 1 | | |
| TOP DEFENSE | TO | г | SOLO | AST | SC | CK | YDS | INT | | |
| Grant Delpit | 9 | 9 | 8 | 1 | 0 | .0 | 0.0 | 0 | | |
| John Johnson III | 9 | 9 | 8 | 1 | 0 | .0 | 0.0 | 0 | | |
| Tony Fields II | | 6 | 4 | 2 | 0 | .0 | 0.0 | 0 | | |
| FIELD GOALS | F | GM/FG | A | PERCENT | г | | F | ESULTS | | |
| Cade York | | 2- | 4 | 50.0 |) | 47G, 2 | 3G, 38W | L, 46WR | | |
| TOTAL | | 2- | 4 | 50.0 |) | | | | | |

| GAME HIGHLIGHTS |
|--|
| Delkins are much ad fan 100 warde are 20 aprilia /7.1 aven branching its NEL b |

- Baltimore rushed for 198 yards on 28 carries (7.1 avg.), marking its NFL-high 11th game this season with at least 150 rushing yards.
- Since 2019, when Greg Roman was elevated to offensive coordinator, Baltimore has had multiple 50+ yard rushers (J.K. Dobbins – 125 & Gus Edwards – 55) in an NFL-high 34 contests. Philadelphia owns the NFL's next best mark since 2019, accomplishing this feat in 23 games.
- With 700 receiving yards in 2022, TE Mark Andrews became the fourth TE in NFL history (Antonio Gates, Jimmy Graham & Kellen Winslow Sr.) to record at least 700 receiving yards and 5 receiving TDs in four of the first five seasons of a career.
- Baltimore leads the all-time series vs. Cleveland, 35-13. Under head coach John Harbaugh, the Ravens are 24-6 vs. the Browns, including 11-4 in Cleveland, splitting the 2022 season series 1-1.

| Team Statistics | Ravens | Browns |
|------------------------------|----------|----------|
| First Downs | 17 | 19 |
| 3rd-Down Eff. (Made/Att/Pct) | 5/12/42% | 5/15/33% |
| 4th-Down Eff. (Made/Att/Pct) | 0/3/0% | 2/2/100% |
| Total Net Yards | 324 | 283 |
| Total Plays | 61 | 64 |
| Yards Per Play | 5.3 | 4.4 |
| Rushes/Net Yards | 28/198 | 33/143 |
| Net Passing | 126 | 140 |
| Pass Attempts/Completions | 30/17 | 28/18 |
| Had Intercepted | 1 | 0 |
| Sacked/Yards Lost | 3/12 | 3/21 |
| Punts/Average | 1/41.0 | 3/51.7 |
| Penalties/Yards | 3/25 | 3/32 |
| Fumbles/Lost | 4/1 | 0/0 |
| Possession Time | 26:52 | 33:08 |
| | | |



GAME 15: FALCONS 9, RAVENS 17

Atlanta (5-10) • Baltimore (10-5)





| | SCORING DRIVES | | | | | | | | |
|---------|----------------|-------|--|-----|-----|--|--|--|--|
| TEAM | QTR | TIME | SCORING PLAY | ATL | BAL | | | | |
| Ravens | 1 | 08:02 | J.Tucker 21 yd. Field Goal (5-47, 2:41) | 0 | 3 | | | | |
| Ravens | 2 | 12:42 | J.Tucker 27 yd. Field Goal (7-47, 3:03) | 0 | 6 | | | | |
| Ravens | 2 | 02:23 | D.Robinson 6 yd. pass from T.Huntley (T.Huntley run) (13-70, 6:46) | 0 | 14 | | | | |
| Falcons | 2 | 00:00 | Y.Koo 32 yd. Field Goal (11-54, 2:23) | 3 | 14 | | | | |
| Falcons | 3 | 07:01 | Y.Koo 34 yd. Field Goal (17-63, 7:59) | 6 | 14 | | | | |
| Ravens | 4 | 14:10 | J.Tucker 21 yd. Field Goal (6-55, 2:32) | 6 | 17 | | | | |
| Falcons | 4 | 02:03 | Y.Koo 37 yd. Field Goal (9-35, 2:56) | 9 | 17 | | | | |

| ATLA | NTA FA | LCONS (HEAD COACH: AF | RTHUR SMITH) | ı | |
|------|--------|--|--------------|----------|-----------------|
| OFFE | ISE | | DEFENSÉ | | |
| WR | 14 | D. Byrd | OLB | 92 | A. Ogundeji |
| TE | 46 | P. Hesse | DL | 97 | G. Jarrett |
| LT | 70 | J. Matthews | DL | 98 | T. Horne |
| LG | 68 | E. Wilkinson | DL | 98 | A. Anderson |
| С | 67 | D. Dalman | OLB | ## | L. Carter |
| RG | 63 | C. Lindstrom | ILB | 54 | R. Evans |
| RT | 76 | K. McGary | ILB | 44 | T. Andersen |
| WR | 17 | O. Zacchéaus | CB | 24 | A. Terrell |
| WR | 5 | D. London | SS | 27 | |
| QB | 9 | D. Ridder | FS | 32 23 | J. Hawkins |
| RB | 84 | C. Patterson | CB | 23 | D. Hall |
| BALT | MORE I | D. Ridder C. Patterson RAVENS (HEAD COACH: J | OHN HARBAU | GH) | |
| OFFE | ISE | | DEFENSE | | |
| WR | 82 | S. Watkins | DT | 92 | J. Madubuike |
| LT | 79 | R. Stanley | NT | 96 | B. Washington |
| LG | 72 | B. Powers | RUSH | 4 | J. Pierre-Paul |
| C | 64 | T. Linderbaum | MLB | 0 | R. Smith |
| RG | 70 | K. Zeitler | WLB | 6 | P. Queen |
| RT | 78 | M. Moses | SAM | 54 | T. Bowser |
| TE | 89 | M. Andrews | CB | 21 | B. Stephens |
| TE | 84 | J. Oliver | SS | 36 | C. Clark |
| QB | 2 | T. Huntley | FS | 32 | M. Williams |
| FΒ | 42 | P. Ricard | CB | 44 | M. Humphrey |
| RB | 27 | J. Dobbins | DB | 14 | K. Hamilton |
| ILD | | | | | rt. ridiiiitoii |

OFFICIALS: Referee: Bill Vinovich (52), Umpire: Alex Moore (49), Down Judge: Jerry Bergman (91), Line Judge: Mark Perlman (9), Field Judge: Joe Blubaugh (57), Side Judge: Jimmy Buchanan (86), Back Judge: Jimmy Russell (82), Replay Official: Mark Butterworth, Replay Assistant: Meddie Kalegi

| ATLANTA FALCONS | | | | | | | | | | |
|-----------------------|------------|------|------|---------|-------|----|---------|---------|--|--|
| PASSING | ATT | CP | YDS | SK/YD | TD | LG | INT | RTG | | |
| Desmond Ridder | 33 | 22 | 218 | 2/6 | 0 | 26 | 0 | 85.2 | | |
| TOTAL | 33 | 22 | 218 | 2/6 | 0 | 26 | 0 | 85.2 | | |
| RUSHING | I | ATT | YDS | | AVG | | LG | TD | | |
| Tyler Allgeier | | 18 | 74 | | 4.1 | | 16 | C | | |
| Cordarrelle Patterson | | 8 | 17 | | 2.1 | | 7 | C | | |
| Avery Williams | | 3 | 16 | | 5.3 | | 13 | 0 | | |
| Desmond Ridder | | 4 | 8 | | 2.0 | | 5 | 0 | | |
| TOTAL | 33 | | 115 | | 3.5 | | 16 | 0 | | |
| RECEIVING | - | NO | YDS | | AVG | 1 | LG | TD | | |
| Drake London | | 7 | 96 | | 13.7 | | 20 | | | |
| Tyler Allgeier | | 4 | 43 | | 10.8 | | 26 | 0 | | |
| Olamide Zaccheaus | | 4 | 18 | | 4.5 | | 10 | 0 | | |
| Avery Williams | | 2 | 14 | | 7.0 | | 7 | 0 | | |
| Anthony Firkser | | 2 | 10 | 5.0 | | 5 | | 0 | | |
| Damiere Byrd | | 1 | 15 | 15.0 | | | 15 | 0 | | |
| Cordarrelle Patterson | | 1 | 14 | 14.0 | | | 14 | 0 | | |
| Parker Hesse | | 1 | 8 | 8.0 | | | 8 | 0 | | |
| TOTAL | | 22 | 218 | | 9.9 | | 26 | 0 | | |
| TOP DEFENSE | T01 | | SOLO | AST | SCK | | YDS | INT | | |
| Richie Grant | 10 |) | 7 | 3 | 0.0 | | 0.0 | 0 | | |
| Rashaan Evans | ϵ | j | 2 | 4 | 0.0 | | 0.0 | 0 | | |
| Lorenzo Carter | į | 5 | 3 | 2 | 0.0 | | 0.0 | 0 | | |
| FIELD GOALS | | FGM/ | FGA | PERCENT | | | RESULTS | | | |
| Younghoe Koo | | | 3-3 | 3 100.0 | | | 32G, 3 | 4G, 37G | | |
| TOTAL | | | 3-3 | | 100.0 | | | | | |

| BALTIMORE RAVENS | | | | | | | | | | |
|-------------------|-----|-------|------|--------|------|----|----------|---------|--|--|
| PASSING | ATT | СР | YDS | SK/YD | TD | LG | INT | RTG | | |
| Tyler Huntley | 17 | 9 | 115 | 0/0 | 1 | 40 | 0 | 94.0 | | |
| TOTAL | 17 | 9 | 115 | 0/0 | 1 | 40 | 0 | 94.0 | | |
| RUSHING | | ATT | YDS | | AVG | | .G | TE | | |
| Gus Edwards | | 11 | 99 | | 9.0 | 3 | 37 | (| | |
| J.K. Dobbins | | 12 | 59 | | 4.9 | 1 | 4 | (| | |
| Tyler Huntley | | 11 | 26 | | 2.4 | | 8 | (| | |
| TOTAL | | 34 | 184 | | 5.4 | 3 | 37 | (| | |
| RECEIVING | | NO | YDS | | AVG | L | G | TE | | |
| Mark Andrews | | 3 | 45 | | 15.0 | 3 | 6 | (| | |
| Sammy Watkins | | 1 | 40 | | 40.0 | 4 | 0 | (| | |
| DeSean Jackson | | 1 | 10 | | 10.0 | 1 | 0 | | | |
| Josh Oliver | | 1 | 6 | | 6.0 | | 6 | 1 | | |
| Demarcus Robinson | | 1 | 6 | | 6.0 | 6 | 5t | | | |
| Justice Hill | | 1 | 4 | | 4.0 | | 4 | | | |
| Isaiah Likely | | 1 | 4 | | 4.0 | | 4 | | | |
| TOTAL | | 9 | 115 | | 12.8 | 4 | 0 | | | |
| TOP DEFENSE | TO | т | SOLO | AST | SCK | , | YDS | IN | | |
| Roquan Smith | | 4 | 7 | 7 | 0.0 | | 0.0 | | | |
| Patrick Queen | | 9 | 1 | 8 | 0.5 | | 3.0 | | | |
| Marlon Humphrey | | 7 | 7 | 0 | 0.0 | | 0.0 | | | |
| FIELD GOALS | | FGM/F | GA | PERCEN | | R | ESULT | | | |
| Justin Tucker | | 3 | 3-4 | 75.0 | | | , 55B, 2 | 7G, 210 | | |
| TOTAL | | 3 | 3-4 | 75. | 0 | | | | | |

| GAME HIGHLIGHTS |
|-----------------|
| |

- Baltimore has outrushed its opponent in 14 straight games, marking the longest streak in franchise history. It's also the league's longest streak since the 2015-16 Panthers outrushed their opponents in 15 straight contests.
- In 2022, the Ravens' offense has racked up an NFL-high 12 games with at least 150 rushing yards, while their seven contests with 175+ rushing yards are tied (Chi.) for the league's most.
- Baltimore is 24-7 (.774) in home games vs. the NFC during the John Harbaugh Era (2008-22), marking the NFL's best home record in non-conference matchups during the span. The Ravens finished 4-0 vs. the NFC South this season, sweeping an NFC division for the fourth time in franchise history and for the third time in the past four seasons (2014, 2019-20 & 2022).
- Kickoff temperature of the game was 17° (with a 2° wind chill), marking the coldest home game in franchise history. The previous record was 19° (7° with wind chill) on 12/31/17 vs. Cincinnati.

| Team Statistics | Falcons | Ravens |
|------------------------------|----------|----------|
| First Downs | 17 | 15 |
| 3rd-Down Eff. (Made/Att/Pct) | 5/14/36% | 4/12/33% |
| 4th-Down Eff. (Made/Att/Pct) | 1/4/25% | 0/0/0% |
| Total Net Yards | 327 | 299 |
| Total Plays | 68 | 51 |
| Yards Per Play | 4.8 | 5.9 |
| Rushes/Net Yards | 33/115 | 34/184 |
| Net Passing | 212 | 115 |
| Pass Attempts/Completions | 33/22 | 17/9 |
| Had Intercepted | 0 | 0 |
| Sacked/Yards Lost | 2/6 | 0/0 |
| Punts/Average | 3/37.3 | 3/38.3 |
| Penalties/Yards | 5/48 | 1/6 |
| Fumbles/Lost | 2/1 | 1/0 |
| Possession Time | 32:44 | 27:16 |



GAME 16: STEELERS 16, RAVENS 13

Pittsburgh (8-8) • Baltimore (10-6)

Sunday, January 1, 2023 • 8:20 PM EST • M&T Bank Stadium • Baltimore Clear Temp: 50° F, Humidity: 68%, Wind: WSW 0 mph • Attendance: 71,042 • Time: 2:51



| Pittsburgh Steelers | 3 | 0 | 3 | 10 — | 16 |
|---------------------|---|----|---|------|----|
| Raltimore Ravens | 0 | 10 | 3 | 0 — | 13 |

| | SCORING DRIVES | | | | | | | | |
|----------|----------------|-------|--|-----|-----|--|--|--|--|
| TEAM | QTR | TIME | SCORING PLAY | PIT | BAL | | | | |
| Steelers | 1 | 07:01 | C.Boswell 21 yd. Field Goal (15-73, 7:59) | 3 | 0 | | | | |
| Ravens | 2 | 14:09 | J.Tucker 30 yd. Field Goal (15-61, 7:52) | 3 | 3 | | | | |
| Ravens | 2 | 00:07 | I.Likely 7 yd. pass from T.Huntley (J.Tucker kick) (11-62, 3:23) | 3 | 10 | | | | |
| Ravens | 3 | 09:31 | J.Tucker 51 yd. Field Goal (8-42, 5:29) | 3 | 13 | | | | |
| Steelers | 3 | 03:42 | C.Boswell 51 yd. Field Goal (12-43, 5:49) | 6 | 13 | | | | |
| Steelers | 4 | 09:44 | C.Boswell 33 yd. Field Goal (13-80, 6:02) | 9 | 13 | | | | |
| Steelers | 4 | 00:56 | N.Harris 10 yd. pass from K.Pickett (C.Boswell kick) (11-80, 3:20) | 16 | 13 | | | | |

| PITTS | BURGH | STEELERS (HEAD COAD | CH: MIKE TOMLI | N) | |
|-------|-------|---------------------|----------------|----|----------------|
| OFFE | | | DEFENSE | | |
| WR | 18 | D. Johnson | DE | 99 | L. Ogunjobi |
| LT | 65 | D. Moore Jr. | DT | 97 | C. Heyward |
| LG | 69 | K. Dotson | DE | 98 | D. Leál |
| С | 61 | M. Cole | NT | 57 | M. Adams Sr. |
| RG | 78 | J. Daniels | LOLB | 90 | T. Watt |
| RT | 76 | C. Okorafor | LILB | 41 | R. Spillane |
| TE | 81 | Z. Gentry | RILB | 93 | M. Robinson |
| RB | 22 | N. Harriś | ROLB | 56 | A. Highsmith |
| QB | 8 | K. Pickett | FS | 39 | M. Fitzpatrick |
| WR | 82 | S. Sims | SS | 34 | T. Edmunds |
| WR | 14 | G. Pickens | RCB | 20 | C. Sutton |
| | | RAVENS (HEAD COACH: | | | |
| OFFE | | | DEFENSE | | |
| WR | 82 | S. Watkins | DT | 92 | J. Madubuike |
| LT | 79 | R. Stanley | NT | 96 | B. Washington |
| LG | 72 | B. Powers | RUSH | 99 | O. Oweh |
| С | 64 | T. Linderbaum | MLB | 0 | R. Smith |
| RG | 70 | K. Zeitler | WLB | 6 | P. Queen |
| RT | 78 | M. Moses | SAM | 4 | J. Pierre-Paul |
| TE | 89 | M. Andrews | CB | 21 | B. Stephens |
| TE | 84 | J. Oliver | SS | 36 | C. Clark |
| QB | 2 | T. Huntley | FS | 32 | M. Williams |
| FB | 42 | P. Ricard | CB | 44 | M. Humphrey |
| RB | 27 | J. Dobbins | DB | 14 | K. Hamilton * |
| | | | | | |

OFFICIALS: Referee: Land Clark (130), Umpire: Paul King (121), Down Judge: Tom Stephan (68), Down Judge: Brian Bolinger (40), Field Judge: Michael Banks (72), Side Judge: Dominique Pender (114), Back Judge: Greg Meyer (78), Replay Official: Randy Campbell, Replay Assistant: Desiree Abrams

| PITTSBURGH STEELERS | | | | | | | | |
|---------------------|-----|--------|------|----------|------|---------------------|---------|--|
| PASSING | ATT | CP | YDS | SK/YD | TD | | NT RTG | |
| Kenny Pickett | 27 | 15 | 168 | 2/15 | 1 | 28 | 0 86.7 | |
| TOTAL | 27 | 15 | 168 | 2/15 | 1 | 28 | 0 86.7 | |
| RUSHING | | ATT | YDS | 6 | AVG | LG | TD | |
| Najee Harris | | 22 | 111 | | 5.0 | 15 | 0 | |
| Jaylen Warren | | 12 | 76 | <u> </u> | 6.3 | 31 | 0 | |
| Gunner Olszewski | | 1 | 6 | j . | 6.0 | 6 | 0 | |
| Derek Watt | | 1 | 3 | 3 | 3.0 | 3 | 0 | |
| Kenny Pickett | | 5 | 2 | <u> </u> | 0.4 | 2 | 0 | |
| TOTAL | | 41 | 198 | } | 4.8 | 31 | 0 | |
| RECEIVING | | NO | YDS | | AVG | LG | TD | |
| Pat Freiermuth | | 3 | 36 | | 12.0 | 20 | 0 | |
| Steven Sims | | 3 | 34 | | 11.3 | 28 | 0 | |
| Jaylen Warren | | 3 | 22 | | 7.3 | 10 | 0 | |
| Diontae Johnson | | 2 | 35 | | 17.5 | 21 | 0 | |
| George Pickens | | 2 | 29 | | 14.5 | 15 | 0 | |
| Najee Harris | | 2 | 12 | | 6.0 | 10t | 1 | |
| TOTAL | | 15 | 168 | | 11.2 | 28 | 1 | |
| TOP DEFENSE | TO | Т | SOLO | AST | SCK | YD | S INT | |
| Robert Spillane | | 9 | 8 | 1 | 0.0 | 0. | 0 0 | |
| Minkah Fitzpatrick | 1 | 9 | 4 | 5 | 0.0 | 0. | 0 1 | |
| Mark Robinson | | 7 | 2 | 5 | 0.0 | 0. | 0 0 | |
| FIELD GOALS | - | FGM/FG | βA | PERCEN | IT | | RESULTS | |
| Chris Boswell | 3-4 | | -4 | 75 | .0 | 21G, 48RU, 51G, 33G | | |
| TOTAL | | 3- | -4 | 75 | .0 | | | |

| | BALTIMORE RAVENS | | | | | | | | |
|-------------------|------------------|------|------|-------|--------|----|-----|----------|--|
| PASSING | ATT | CP | YDS | SK/YD | TD | LG | INT | RTG | |
| Tyler Huntley | 21 | 14 | 130 | 1/10 | 1 | 19 | 1 | 79.5 | |
| TOTAL | 21 | 14 | 130 | 1/10 | 1 | 19 | 1 | 79.5 | |
| RUSHING | ı | TT | YDS | | AVG | L | .G | TD | |
| J.K. Dobbins | | 17 | 93 | | 5.5 | 2 | 22 | 0 | |
| Tyler Huntley | | 7 | 24 | | 3.4 | 1 | 10 | 0 | |
| Gus Edwards | | 3 | 2 | | 0.7 | | 2 | 0 | |
| Andy Isabella | | 1 | 1 | | 1.0 | | 1 | 0 | |
| TOTAL | | 28 | 120 | | 4.3 | 2 | 22 | 0 | |
| RECEIVING | ı | 10 | YDS | | AVG | | .G | TD | |
| Mark Andrews | | 9 | 100 | | 11.1 | | 19 | (| |
| Isaiah Likely | | 3 | 12 | | 4.0 | 1 | 11 | 1 | |
| DeSean Jackson | | 1 | 9 | | 9.0 | | 9 | (| |
| Demarcus Robinson | | 1 | 9 | | 9.0 | | 9 | (| |
| TOTAL | | 14 | 130 | | 9.3 | 1 | 19 | 1 | |
| TOP DEFENSE | тот | | SOLO | AST | SCK | | YDS | INT | |
| Chuck Clark | 10 | | 6 | 4 | 0.0 | | 0.0 | 0 | |
| Marcus Williams | g | | 5 | 4 | 0.0 | | 0.0 | 0 | |
| Roquan Smith | 9 | | 4 | 5 | 0.0 | | 0.0 | 0 | |
| FIELD GOALS | | FGM. | /FGA | P | ERCENT | | | RESULTS | |
| Justin Tucker | | | 2-2 | | 100.0 | | | 30G, 51G | |
| TOTAL | | | 2-2 | | 100.0 | | | | |
| | | | | | | | | | |

| | GAME HIGHLIGHTS |
|---|--|
| • | Since 2008, 18 of 30 Ravens-Steelers games have been decided by 3 or fewer |

- Since 2008, 18 of 30 Ravens-Steelers games have been decided by 3 or fewer points, marking the most such games among NFL division foes. (This includes four straight matchups.)
- Since 2008, 24 of 30 Ravens-Steelers games have been decided by one score, marking the most among NFL division foes. (This includes six straight matchups.)
- This was the 33rd meeting (including playoffs) between Pittsburgh's Mike Tomlin and Baltimore's John Harbaugh. Only Curly Lambeau and George Halas (49) have more head-to-head matchups in league history.
- With 9 catches for 100 yards, TE Mark Andrews set the Ravens' career record for 100-yard receiving games, notching his 10th such performance. Entering tonight's game, Andrews had been tied with WR Mark Clayton (nine apiece).
- K Justin Tucker tied Marshal Yanda and Jonathan Ogden for the fifth-most games played (177) in franchise history.

| Team Statistics | Steelers | Ravens |
|------------------------------|-----------|----------|
| First Downs | 22 | 15 |
| 3rd-Down Eff. (Made/Att/Pct) | 10/16/63% | 5/12/42% |
| 4th-Down Eff. (Made/Att/Pct) | 0/0/0% | 0/0/0% |
| Total Net Yards | 351 | 240 |
| Total Plays | 70 | 50 |
| Yards Per Play | 5.0 | 4.8 |
| Rushes/Net Yards | 41/198 | 28/120 |
| Net Passing | 153 | 120 |
| Pass Attempts/Completions | 27/15 | 21/14 |
| Had Intercepted | 0 | 1 |
| Sacked/Yards Lost | 2/15 | 1/10 |
| Punts/Average | 2/49.5 | 4/44.8 |
| Penalties/Yards | 6/43 | 4/30 |
| Fumbles/Lost | 0/0 | 0/0 |
| Possession Time | 34:14 | 25:46 |



GAME 17: RAVENS 16, BENGALS 27

Baltimore (10-7) • Cincinnati (12-4)

Sunday, January 8, 2023 • 1:00 PM EST • Paycor Stadium • Cincinnati Cloudy Temp: 40° F, Humidity: 68%, Wind: ENE 5 mph • Attendance: 65,849 • Time: 3:22



Baltimore Ravens 0 7 6 3 16 3 Cincinnati Bengals 10 14 0 27

| | | | SCORING DRIVES | | |
|---------|-----|-------|---|-----|-----|
| TEAM | QTR | TIME | SCORING PLAY | BAL | CIN |
| Bengals | 1 | 05:01 | E.McPherson 34 yd. Field Goal (17-63, 7:49) | 0 | 3 |
| Bengals | 1 | 01:11 | J.Mixon 1 yd. run (E.McPherson kick) (8-48, 3:38) | 0 | 10 |
| Bengals | 2 | 14:12 | J.Chase 26 yd. pass from J.Burrow (E.McPherson kick) (3-32, 0:43) | 0 | 17 |
| Ravens | 2 | 01:57 | K.Drake 4 yd. run (J.Tucker kick) (10-76, 4:08) | 7 | 17 |
| Bengals | 2 | 00:30 | J.Ossai fumble recovery in end zone (E.McPherson kick) | 7 | 24 |
| Ravens | 3 | 10:34 | J.Tucker 26 yd. Field Goal (4-1, 0:52) | 10 | 24 |
| Bengals | 3 | 06:27 | E.McPherson 26 yd. Field Goal (8-67, 4:07) | 10 | 27 |
| Ravens | 3 | 01:59 | J.Tucker 51 yd. Field Goal (11-42, 4:28) | 13 | 27 |
| Ravens | 4 | 12:17 | J.Tucker 27 yd. Field Goal (9-73, 3:40) | 16 | 27 |

| CINCINNATI BENGALS (HEAD COACH: ZAC TAYLOR) | | | | | | | | | |
|---|--------|--|-------------|-----|-----------------|--|--|--|--|
| OFFEN | ISE | · · | DEFENSÉ | | | | | | |
| WR | 1 | J. Chase | LDE | 94 | S. Hubbard | | | | |
| LT | 73 | J. Williams | NT | 98 | D. Reader | | | | |
| LG | 67 | C. Volson | DT | 92 | B. Hill | | | | |
| С | 64 | T. Karras | RDE | 91 | T. Hendrickson | | | | |
| RG | 65 | A. Cappa | LB | 55 | L. Wilson | | | | |
| RT | 77 | H. Adeniji | LB | 57 | G. Pratt | | | | |
| TE | 88 | H. Hurst | NCB | 21 | M. Hilton | | | | |
| WR | 83 | T. Boyd | CB | 20 | E. Apple | | | | |
| WR | 85 | T. Higgins | CB | 29 | C. Taylor-Britt | | | | |
| QB | 9 | J. Burrow | S | 24 | V. Beİl | | | | |
| HB | 28 | J. Burrow J. Mixon RAVENS (HEAD COACH: | S | 30 | J. Bates III | | | | |
| BALTI | MORE I | RAVENS (HEAD COACH: | JOHN HARBAU | GH) | | | | | |
| OFFEN | | | DEFENSE | | | | | | |
| WR | 10 | D. Robinson | DT | 92 | J. Madubuike | | | | |
| LT | 79 | R. Stanley | DE | 93 | C. Campbell | | | | |
| LG | 66 | B. Cleveland | RUSH | 99 | O. Oweh | | | | |
| C | 64 | T. Linderbaum | MLB | 0 | R. Smith | | | | |
| RG | 72 | B. Powers | WLB | 6 | P. Queen | | | | |
| RT | 78 | M. Moses | SAM | 4 | J. Pierre-Paul | | | | |
| TE | 80 | I. Likely | CB | 41 | D. Worley | | | | |
| TE | 84 | J. Oliver | SS | 36 | C. Clark | | | | |
| QB | 12 | A. Brown | FS | 32 | M. Williams | | | | |
| FB | 42 | P. Ricard | CB | 44 | M. Humphrey | | | | |
| RB | 35 | G. Edwards | DB | 14 | K. Hamilton | | | | |
| | | | | | | | | | |

OFFICIALS: Referee: Ronald Torbert (62), Umpire: Mark Pellis (131), Line Judge: Tim Podraza (47), Side Judge: Keith Washington (7), Down Judge: Max Causey (84), Field Judge: Ryan Dickson (25), Back Judge: Tony Josselyn (67), Replay Official: Denise Crudu

| | BALTIN | 10RE | RAVEN | 5 | | | | |
|-------------------|--------|------|--------|-------|-----------|-----|---------|---------|
| PASSING | ATT | CP | YDS | SK/YD | TD | LG | INT | RTG |
| Anthony Brown | 44 | 19 | 286 | 4/10 | 0 | 47 | 2 | 46.2 |
| TOTAL | 44 | 19 | 286 | 4/10 | 0 | 47 | 2 | 46.2 |
| RUSHING | A | TT | YDS | | AVG | L | .G | TD |
| Kenyan Drake | | 16 | 60 | | 3.8 | 1 | 18 | 1 |
| Justice Hill | | 7 | 34 | | 4.9 | 1 | 12 | 0 |
| Gus Edwards | | 4 | 16 | | 4.0 | • | 11 | 0 |
| TOTAL | | 27 | 110 | | 4.1 | 1 | 18 | 1 |
| RECEIVING | | 10 | YDS | | AVG | - 1 | G | TD |
| Isaiah Likely | | 8 | 103 | 12.9 | | | 28 | 0 |
| Charlie Kolar | | 4 | 49 | 12.3 | | | 5 | 0 |
| Sammy Watkins | | 2 | 79 | 39.5 | | 47 | | 0 |
| Demarcus Robinson | | 2 | 24 | 12.0 | | 13 | | 0 |
| Kenyan Drake | | 2 | 19 | | 9.5 | 1 | 0 | 0 |
| Tylan Wallace | | 1 | 12 | | 12.0 | 1 | 2 | 0 |
| TOTAL | | 19 | 286 | | 15.1 | 4 | 17 | 0 |
| | | | | | | | | |
| TOP DEFENSE | ТОТ | | SOLO | AST | SCK | | YDS | INT |
| Roquan Smith | 16 | | 12 | 4 | 0.0 | | 0.0 | 0 |
| Marcus Williams | 7 | | 5 | 2 | 0.0 | | 0.0 | 0 |
| Patrick Queen | 5 | i | 4 | 1 | 0.0 | | 0.0 | 0 |
| FIELD GOALS | FGM/ | | FGA PE | | PERCENT | | RESULTS | |
| Justin Tucker | | | 3-3 1 | | 100.0 260 | | 26G, 5 | 1G, 27G |
| TOTAL 3-3 100.0 | | | | | | | | |

| | CINCIN | MATI | BENGAL | e | | | | |
|------------------|--------|---------|--------|-----------|---------|---------|-----|--------|
| | LINLIN | NAII | DENUAL | .3 | | | | |
| PASSING | ATT | CP | YDS | SK/YD | TD | LG | INT | RT |
| Joe Burrow | 42 | 25 | 215 | 2/13 | 1 | 33 | 0 | |
| TOTAL | 42 | 25 | 215 | 2/13 | 1 | 33 | 0 | 81. |
| RUSHING | | ATT | YDS | | AVG | L | G | Т |
| Joe Mixon | | 11 | 27 | | 2.5 | | 8 | |
| Samaje Perine | | 6 | 18 | | 3.0 | | 6 | |
| Joe Burrow | | 3 | 10 | | 3.3 | | 6 | |
| TOTAL | | 20 | 55 | | 2.8 | | 8 | |
| RECEIVING | | NO | YDS | | AVG | L | G | Т |
| Ja'Marr Chase | | 8 | 86 | 10.8 | | 26t | | |
| Tyler Boyd | | 5 | 51 | | 10.2 | 2 | 2 | |
| Joe Mixon | | 5 | 41 | | 8.2 | | 33 | |
| Hayden Hurst | | 4 | 14 | | 3.5 | 7 | | |
| Trenton Irwin | | 1 | 12 | | 12.0 | 1 | 2 | |
| Tee Higgins | | 1 | 7 | | 7.0 | | 7 | |
| Samaje Perine | | 1 | 4 | | 4.0 | 4 | | |
| TOTAL | | 25 | 215 | | 8.6 | 3 | 3 | |
| TOP DEFENSE | T01 | Г | SOLO | AST | SCK | , | YDS | IN |
| Cam Taylor-Britt | ġ |) | 3 | 6 | 0.0 | | 0.0 | |
| Logan Wilson | 3 | 3 | 4 | 4 | 0.0 | | 0.0 | |
| Jessie Bates III | 8 | 3 | 3 | 5 | 0.0 | | 0.0 | |
| FIELD GOALS | | FGM/FGA | | | PERCENT | | | RESULT |
| an McPherson 2-2 | | 100.0 | | | | 34G, 26 | | |
| TOTAL | | | 2-2 | 2-2 100.0 | | | | |

| | GAME HIGHLIGHTS |
|---|--|
| • | QB Anthony Brown completed 19-of-44 passes for 286 yards and 2 INTs in his first-career start. Brown's 286 passing yards mark the most in the first |

- start of a career by a Ravens' QB in franchise history.
- TE Isaiah Likely recorded a career-high 8 catches for 103 yards (12.9 avg.). His 103 receiving yards mark a Ravens' single-game record by a rookie TE and a single-game high among NFL rookie TEs in 2022.
- OLB David Ojabo recorded a strip-sack of QB Joe Burrow to give Baltimore possession at Cincinnati's 9-yard line. He became the third Ravens' rookie in as many years (Patrick Queen in 2020 & Odafe Oweh in 2021) to record a strip-sack.
- With FGM from 26, 27 & 51 yards with 1 extra point, K Justin Tucker set a new single-season high in points scored (142 points), surpassing his previous career-best 141-point seasons (2016-19). He now owns 69 career games with double-digit points scored, marking the second most among active kickers (Robbie Gould – 77).

| First Downs 20 15 3rd-Down Eff. (Made/Att/Pct) 6/16/38% 5/15/33% 4th-Down Eff. (Made/Att/Pct) 0/2/0% 0/10% Total Net Yards 386 257 Total Plays 75 64 Yards Per Play 5.1 4.0 Rushes/Net Yards 27/110 20/55 Net Passing 276 202 Pass Attempts/Completions 44/19 42/25 Had Intercepted 2 0 Sacked/Yards Lost 4/10 2/13 Punts/Average 3/45.7 7/51.7 Penalties/Yards 5/22 3/35 Fumbles/Lost 2/2 1/1 | Team Statistics | Ravens | Bengals |
|--|------------------------------|----------|----------|
| 4th-Down Eff. (Made/Att/Pct) 0/2/0% 0/1/0% Total Net Yards 386 257 Total Plays 75 64 Yards Per Play 5.1 4.0 Rushes/Net Yards 27/110 20/55 Net Passing 276 202 Pass Attempts/Completions 44/19 42/25 Had Intercepted 2 0 Sacked/Yards Lost 4/10 2/13 Punts/Average 3/45.7 7/51.7 Penalties/Vards 5/22 3/35 Fumbles/Lost 2/2 1/1 | First Downs | 20 | 15 |
| Total Net Yards 386 257 Total Plays 75 64 Yards Per Play 5.1 4.0 Rushes/Net Yards 27/110 20/55 Net Passing 276 202 Pass Attempts/Completions 44/19 42/25 Had Intercepted 2 0 Sacked/Yards Lost 4/10 2/13 Punts/Average 3/45.7 7/51.7 Penalties/Yards 5/22 3/35 Fumbles/Lost 2/2 1/1 | 3rd-Down Eff. (Made/Att/Pct) | 6/16/38% | 5/15/33% |
| Total Plays 75 64 Yards Per Play 5.1 4.0 Rushes/Net Yards 27/110 20/55 Net Passing 276 202 Pass Attempts/Completions 44/19 42/25 Had Intercepted 2 0 Sacked/Yards Lost 4/10 2/13 Punts/Average 3/45.7 7/51.7 Penalties/Yards 5/22 3/35 Fumbles/Lost 2/2 1/1 | 4th-Down Eff. (Made/Att/Pct) | 0/2/0% | 0/1/0% |
| Yards Per Play 5.1 4.0 Rushes/Net Yards 27/110 20/55 Net Passing 276 202 Pass Attempts/Completions 44/19 42/25 Had Intercepted 2 0 Sacked/Yards Lost 4/10 2/13 Punts/Average 3/45.7 7/51.7 Penalties/Yards 5/22 3/35 Fumbles/Lost 2/2 1/1 | Total Net Yards | 386 | 257 |
| Rushes/Net Yards 27/110 20/55 Net Passing 276 202 Pass Attempts/Completions 44/19 42/25 Had Intercepted 2 0 Sacked/Yards Lost 4/10 2/13 Punts/Average 3/45.7 7/51.7 Penalties/Yards 5/22 3/35 Fumbles/Lost 2/2 1/1 | Total Plays | 75 | 64 |
| Net Passing 276 202 Pass Attempts/Completions 44/19 42/25 Had Intercepted 2 0 Sacked/Yards Lost 4/10 2/13 Punts/Average 3/45.7 7/51.7 Penalties/Yards 5/22 3/35 Fumbles/Lost 2/2 1/1 | Yards Per Play | 5.1 | 4.0 |
| Pass Attempts/Completions 44/19 42/25 Had Intercepted 2 0 Sacked/Yards Lost 4/10 2/13 Punts/Average 3/45.7 7/51.7 Penalties/Yards 5/22 3/35 Fumbles/Lost 2/2 1/1 | Rushes/Net Yards | 27/110 | 20/55 |
| Had Intercepted 2 0 Sacked/Yards Lost 4/10 2/13 Punts/Average 3/45.7 7/51.7 Penalties/Yards 5/22 3/35 Fumbles/Lost 2/2 1/1 | Net Passing | 276 | 202 |
| Sacked/Yards Lost 4/10 2/13 Punts/Average 3/45.7 7/51.7 Penalties/Yards 5/22 3/35 Fumbles/Lost 2/2 1/1 | Pass Attempts/Completions | 44/19 | 42/25 |
| Punts/Average 3/45.7 7/51.7 Penalties/Yards 5/22 3/35 Fumbles/Lost 2/2 1/1 | Had Intercepted | 2 | 0 |
| Penalties/Yards 5/22 3/35 Fumbles/Lost 2/2 1/1 | Sacked/Yards Lost | 4/10 | 2/13 |
| Fumbles/Lost 2/2 1/1 | Punts/Average | 3/45.7 | 7/51.7 |
| | Penalties/Yards | 5/22 | 3/35 |
| | Fumbles/Lost | 2/2 | 1/1 |
| Possession Time 28:41 31:19 | Possession Time | 28:41 | 31:19 |



AFC WILD CARD PLAYOFF GAME 1: RAVENS 17, BENGALS 24

Baltimore (0-1) • Cincinnati (1-0)





| | | | SCORING DRIVES | | |
|---------|-----|-------|--|-----|-----|
| TEAM | QTR | TIME | SCORING PLAY | BAL | CIN |
| Bengals | 1 | 08:22 | E.McPherson 39 yd. Field Goal (14-54, 6:38) | 0 | 3 |
| Bengals | 2 | 14:56 | J.Chase 7 yd. pass from J.Burrow (kick failed, wr) (10-60, 6:07) | 0 | 9 |
| Ravens | 2 | 04:53 | J.Dobbins 2 yd. pass from T.Huntley (J.Tucker kick) (17-75,10:03) | 7 | 9 |
| Ravens | 2 | 00:07 | J.Tucker 22 yd. Field Goal (9-40, 2:31) | 10 | 9 |
| Bengals | 3 | 05:02 | J.Burrow 1 yd. run (J.Burrow-T.Higgins pass) (12-83, 7:08) | 10 | 15 |
| Ravens | 3 | 02:13 | D.Robinson 41 yd. pass from T.Huntley (J.Tucker kick) (5-81, 2:49) | 17 | 17 |
| Bengals | 4 | 11:39 | S.Hubbard 98 yd. fumble return (E.McPherson kick) | 17 | 24 |

| CINCI | NNATI | BENGALS (HEAD COACH | : ZAC TAYLOR) | | | |
|----------------------|---------------------------|--|-----------------------------|----------------------------|---|--|
| OFFE | VSE | · · | DEFENSE | | | |
| WR | 1 | J. Chase | LDE | 94 | S. Hubbard | |
| LT | 73 | J. Williams | NT | 98 | D. Reader | |
| LG | 67 | C. Volson | DT | 92 | B. Hill | |
| С | 64 | T. Karras | DT | 95 | Z. Carter | |
| RG | 74 | M. Scharping | RDE | 91 | T. Hendrickson | |
| RT | 77 | H. Adeniji | LB | 55 | L. Wilson | |
| TE | 88 | H. Hurst | LB | 57 | G. Pratt | |
| WR | 83 | T. Boyd | CB | 20 | E. Apple | |
| WR | 85 | T. Higgins | CB | 29 | C. Taylor-Britt | |
| QB | 9 | J. Burrow | S S | 24 | V. Bell | |
| HB | 28 | J. Mixon RAVENS (HEAD COACH: | S | 30 | J. Bates III | |
| BALT | IMORE | RAVENS (HEAD COACH: | JOHN HARBAU | GH) | | |
| OFFE | | | DEFENSE | | | |
| WR | 82 | S. Watkins | DT | 92 | J. Madubuike | |
| LT | 79 | R. Stanley | DE | 93 | C. Campbell | |
| LG | 72 | B. Powers | RUSH | 4 | J. Pierre-Paul | |
| C | 64 | T. Linderbaum | MLB | 0 | R. Smith | |
| RG | 70 | K. Zeitler | WLB | 6 | P. Queen | |
| | | | | | | |
| RT | 78 | M. Moses | SAM | 50 | J. Houston | |
| TE | 78 89 | M. Moses M. Andrews | SAM CB | 50 24 | J. Houston M. Peters | |
| TE TE | 78 89 84 | M. Moses M. Andrews J. Oliver | SAM CB SS | 50 24 36 | J. Houston M. Peters C. Clark | |
| TE TE QB | 78 89 84 2 | M. Moses M. Andrews J. Oliver T. Huntley | SAM CB SS FS | 50 24 36 32 | J. Houston M. Peters C. Clark M. Williams | |
| TE TE QB FB | 78 89 84 2 42 | M. Moses M. Andrews J. Oliver T. Huntley P. Ricard | SAM CB SS FS CB | 50 24 36 32 44 | J. Houston M. Peters C. Clark M. Williams M. Humphrey | |
| TE TE QB | 78 89 84 2 | M. Moses M. Andrews J. Oliver T. Huntley | SAM CB SS FS | 50 24 36 32 | J. Houston M. Peters C. Clark M. Williams | |

OFFICIALS: Referee: Clay Martin (19), Umpire: Fred Bryan (11), Line Judge: Thomas Eaton (70), Side Judge: Jonah Monroe (120), Down Judge: Patrick Holt (106), Field Judge: Aaron Santi (50), Back Judge: Greg Wilson (119), Replay Official: Brian Matoren

| | BALTII | MORE | RAVEN | IS | | | |
|-------------------|--------|------|-------|-------|---------|-------|---------|
| PASSING | ATT | CP | YDS | SK/YD | TD | LG IN | T RTG |
| Tyler Huntley | 29 | 17 | 226 | 2/17 | 2 | 41t | 1 92.0 |
| TOTAL | 29 | 17 | 226 | 2/17 | 2 | 41T | 1 92.0 |
| RUSHING | ı | ATT | YDS | | AVG | LG | TD |
| J.K. Dobbins | | 13 | 62 | | 4.8 | 15 | 0 |
| Tyler Huntley | | 9 | 54 | | 6.0 | 35 | 0 |
| Gus Edwards | | 12 | 39 | | 3.3 | 9 | 0 |
| Mark Andrews | | 1 | 0 | | 0.0 | 0 | 0 |
| TOTAL | | 35 | 155 | | 4.4 | 35 | 0 |
| RECEIVING | 1 | 10 | YDS | | AVG | LG | TD |
| Mark Andrews | | 5 | 73 | | 14.6 | 29 | 0 |
| J.K. Dobbins | | 4 | 43 | | 10.8 | 27 | 1 |
| Demarcus Robinson | | 2 | 49 | | 24.5 | 41t | 1 |
| Josh Oliver | | 2 | 26 | | 13.0 | 19 | 0 |
| Justice Hill | | 2 | 10 | | 5.0 | 9 | 0 |
| Gus Edwards | | 1 | 13 | | 13.0 | 13 | 0 |
| Sammy Watkins | | 1 | 12 | | 12.0 | 12 | 0 |
| TOTAL | | 17 | 226 | | 13.3 | 41T | 2 |
| TOP DEFENSE | T01 | | SOLO | AST | SC | K YDS | INT |
| Kyle Hamilton | ġ |) | 5 | 4 | 0. | 0.0 | 0 |
| Roquan Smith | 8 | } | 3 | 5 | 0. | 0.0 | 0 |
| Marlon Humphrey | 6 | i i | 6 | 0 | 0. | 0.0 | 0 |
| FIELD GOALS | | FGN | I/FGA | | PERCENT | Г | RESULTS |
| Justin Tucker | | | 1-1 | | 100.0 |) | 22G |
| TOTAL | | | 1-1 | | 100.0 |) | |

| | CINCIN | NATI | BENGAI | LS | | | | |
|------------------|--------|------|--------|---------|-------|----|-----|---------|
| PASSING | ATT | СР | YDS | SK/YD | TD | LG | INT | RTG |
| Joe Burrow | 32 | 23 | 209 | 4/26 | 1 | 19 | 0 | 99.6 |
| TOTAL | 32 | 23 | 209 | 4/26 | 1 | 19 | 0 | 99.6 |
| RUSHING | | ATT | YDS | | AVG | - | LG | TD |
| Joe Mixon | | 11 | 39 | | 3.5 | | 11 | 0 |
| Joe Burrow | | 5 | 9 | | 1.8 | | 4 | 1 |
| Samaje Perine | | 2 | 3 | | 1.5 | | 2 | 0 |
| TOTAL | | 18 | 51 | | 2.8 | | 11 | 1 |
| RECEIVING | | NO | YDS | | AVG | | _G | TD |
| Ja'Marr Chase | | 9 | 84 | | 9.3 | | 19 | 1 |
| Hayden Hurst | | 4 | 45 | | 11.3 | | 18 | 0 |
| Tee Higgins | | 4 | 37 | | 9.3 | | 18 | 0 |
| Tyler Boyd | | 3 | 26 | | 8.7 | | 11 | 0 |
| Joe Mixon | | 3 | 17 | | 5.7 | | 8 | 0 |
| TOTAL | | 23 | 209 | | 9.1 | | 19 | 1 |
| 10172 | | 20 | 207 | | , | , | | |
| TOP DEFENSE | T0 | Т | SOLO | AST | SCK | | YDS | INT |
| Logan Wilson | 1 | 0 | 6 | 4 | 0.0 | | 0.0 | 0 |
| Jessie Bates III | | 9 | 8 | 1 | 0.0 | | 0.0 | 0 |
| Germaine Pratt | | 8 | 5 | 3 | 0.0 | | 0.0 | (|
| FIELD GOALS | | FGM. | /FGA | PERCENT | | | | RESULTS |
| Evan McPherson | | | 1-1 | | 100.0 | | | 39G |
| TOTAL | | | 1-1 | | 100.0 | | | |
| | | | | | | | | |

| GAME HIGHLIGHTS |
|---|
| • Baltimore's defense limited Cincinnati to 234 total yards (51 rushing & 183 |

passing) in the game.

The Ravens posted 4 team sacks (1 each by OLBs Tyus Bowser, Justin Houston & Odafe Oweh and a split-sack by OLB Jason Pierre-Paul and DT Broderick Washington) of QB Joe Burrow. It marked the most sacks the

Ravens had registered in postseason play since 1/3/15 at Pit.

• **QB Tyler Huntley** became the 10th QB since the 1970 merger to post at least 200 passing yards and 50 rushing yards in the first postseason start of a career, joining Josh Allen, Daunte Culpepper, Daniel Jones, Colin Kaepernick, Joe Montana, Cam Newton, Tim Tebow, Deshaun Watson, & Steve Young. He's also the second Raven overall to reach 200 passing yards and 50 rushing yards in a postseason game (QB Lamar Jackson — twice).

| Team Statistics | Ravens | Bengals |
|------------------------------|----------|----------|
| First Downs | 23 | 18 |
| 3rd-Down Eff. (Made/Att/Pct) | 3/11/27% | 7/13/54% |
| 4th-Down Eff. (Made/Att/Pct) | 2/3/67% | 0/0/0% |
| Total Net Yards | 364 | 234 |
| Total Plays | 66 | 54 |
| Yards Per Play | 5.5 | 4.3 |
| Rushes/Net Yards | 35/155 | 18/51 |
| Net Passing | 209 | 183 |
| Pass Attempts/Completions | 29/17 | 32/23 |
| Had Intercepted | 1 | 0 |
| Sacked/Yards Lost | 2/17 | 4/26 |
| Punts/Average | 3/47.3 | 3/50.3 |
| Penalties/Yards | 4/36 | 7/42 |
| Fumbles/Lost | 2/1 | 2/1 |
| Possession Time | 32:26 | 27:34 |
| | | |

2022 NFL RANKINGS

| | NATION | AL FOOTBAL | L LEAGUE | | | |
|-----------------------|-------------|----------------|--------------|-------|---------|------|
| | | OFFENSE | | | DEFENSE | |
| | TOTAL | RUSH | PASS | TOTAL | RUSH | PASS |
| Arizona Cardinals | 22 | 22 | 18 | 21 | 14 | 24 |
| Atlanta Falcons | 24 | 3 | 31 | 27 | 23 | 25 |
| Baltimore Ravens | 16 | 2 | 28 | 9 T | 3 | 26 |
| Buffalo Bills | 2 | 7 | 7 | 6 | 5 | 15 |
| Carolina Panthers | 29 | 10 | 29 | 22 | 18 | 22 |
| Chicago Bears | 28 | *1 | 32 | 29 | 31 | 17 |
| Cincinnati Bengals | 8 | 29 | 5 | 16 | 7 | 23 |
| Cleveland Browns | 14 | 6 | 22 | 14 | 25 | 5 |
| Dallas Cowboys | 11 | 9 | 14 | 12 | 22 | 8 |
| Denver Broncos | 21 | 21 | 19 | 7 | 10 | 12 |
| Detroit Lions | 4 | 11 | 8 | 32 | 29 | 30 |
| Green Bay Packers | 17 | 15 | 17 | 17 | 26 | 6 |
| Houston Texans | 31 | 31 | 25 | 30 | 32 | 10 |
| Indianapolis Colts | 27 | 23 | 23 | 15 | 21 | 11 |
| Jacksonville Jaguars | 10 | 14 | 10 | 24 | 12 | 28 |
| Kansas City Chiefs | *1 | 20 | *1 | 11 | 8 | 18 |
| Las Vegas Raiders | 12 | 17 | 11 T | 28 | 19 | 29 |
| Los Angeles Chargers | 9 | 30 | 3 | 20 | 28 | 7 |
| Los Angeles Rams | 32 | 27 T | 27 | 19 | 13 | 21 |
| Miami Dolphins | 6 | 25 T | 4 | 18 | 4 | 27 |
| Minnesota Vikings | 7 | 27 T | 6 | 31 | 20 | 31 |
| New England Patriots | 26 | 24 | 20 | 8 | 6 | 16 |
| New Orleans Saints | 19 | 19 | 16 | 5 | 24 | 2 |
| New York Giants | 18 | 4 | 26 | 25 | 27 | 14 |
| New York Jets | 25 | 25 T | 15 | 4 | 16 T | 3 |
| Philadelphia Eagles | 3 | 5 | 9 | 2 | 16 T | *1 |
| Pittsburgh Steelers | 23 | 16 | 24 | 13 | 9 | 19 |
| San Francisco 49ers | 5 | 8 | 13 | *1 | 2 | 20 |
| Seattle Seahawks | 13 | 18 | 11 T | 26 | 30 | 13 |
| Tampa Bay Buccaneers | 15 | 32 | 2 | 9 T | 15 | 9 |
| Tennessee Titans | 30 | 13 | 30 | 23 | *1 | 32 |
| Washington Commanders | 20 | 12 | 21 | 3 | 11 | 4 |
| | * = NFL lea | der I T = Tied | for position | | | |

| | | N FOOTBALL (| | | | | |
|----------------------|----------|--------------|----------|----------|-------|---------|------|
| | | OFFENSE | | | | DEFENSE | |
| | TOTAL | RUSH | PASS | | TOTAL | RUSH | PASS |
| Baltimore Ravens | 9 | *1 | 15 | <u> </u> | 5 | 2 | 12 |
| Buffalo Bills | 2 | 3 | 5 | | 2 | 4 | 7 |
| Cincinnati Bengals | 4 | 14 | 4 | | 10 | 6 | 11 |
| Cleveland Browns | 8 | 2 | 11 | | 8 | 14 | 2 |
| Denver Broncos | 10 | 9 | 9 | | 3 | 9 | 6 |
| Houston Texans | 16 | 16 | 14 | | 16 | 16 | 4 |
| Indianapolis Colts | 14 | 10 | 12 | | 9 | 13 | 5 |
| Jacksonville Jaguars | 6 | 5 | 6 | | 14 | 10 | 14 |
| Kansas City Chiefs | *1 | 8 | *1 | | 6 | 7 | 9 |
| Las Vegas Raiders | 7 | 7 | 7 | | 15 | 12 | 15 |
| Los Angeles Chargers | 5 | 15 | 2 | | 12 | 15 | 3 |
| Miami Dolphins | 3 | 12 T | 3 | | 11 | 3 | 13 |
| New England Patriots | 13 | 11 | 10 | | 4 | 5 | 8 |
| New York Jets | 12 | 12 T | 8 | | *1 | 11 | *1 |
| Pittsburgh Steelers | 11 | 6 | 13 | | 7 | 8 | 10 |
| Tennessee Titans | 15 | 4 | 16 | | 13 | *1 | 16 |
| | NATIONAL | L FOOTBALL (| CONFEREN | ICE | | | |

| | NATIONA | L FOOTBALL | CONFEREN | ICE | | |
|-----------------------|---------|------------|----------|------|---------|------|
| | | OFFENSE | | | DEFENSE | |
| | TOTAL | RUSH | PASS | TOTA | . RUSH | PASS |
| Arizona Cardinals | 12 | 13 | 10 | 1 | 4 | 13 |
| Atlanta Falcons | 13 | 2 | 15 | 1: | 3 10 | 14 |
| Carolina Panthers | 15 | 7 | 14 | 1 | 7 | 12 |
| Chicago Bears | 14 | *1 | 16 | 1. | 16 | 9 |
| Dallas Cowboys | 5 | 6 | 7 | | 9 | 5 |
| Detroit Lions | 2 | 8 | 3 | 1 | 5 14 | 15 |
| Green Bay Packers | 8 | 10 | 9 | | 12 | 4 |
| Los Angeles Rams | 16 | 14 T | 13 | | 3 | 11 |
| Minnesota Vikings | 4 | 14 T | 2 | 1. | 5 8 | 16 |
| New Orleans Saints | 10 | 12 | 8 | | 11 | 2 |
| New York Giants | 9 | 3 | 12 | 1 | 13 | 8 |
| Philadelphia Eagles | *1 | 4 | 4 | | 2 6 | *1 |
| San Francisco 49ers | 3 | 5 | 6 | * | *1 | 10 |
| Seattle Seahawks | 6 | 11 | 5 | 1: | 2 15 | 7 |
| Tampa Bay Buccaneers | 7 | 16 | *1 | | 5 5 | 6 |
| Washington Commanders | 11 | 9 | 11 | | 3 2 | 3 |
| | | | | | | |

2022 NFL STANDINGS

| | AMERICAN FOOTBALL CONFERENCE | | | | | | | | | | | | | |
|----------------------|------------------------------|----|---|------|-----|-----|---------|-------|-------|-------|-------|--------|--|--|
| EAST DIVISION | | | | | | | | | | | | | | |
| TEAM | W | L | Т | PCT | PF | PA | NET PTS | HOME | AWAY | CONF | DIV | STREAK | | |
| Buffalo Bills | 13 | 3 | 0 | .813 | 455 | 286 | 169 | 7-1-0 | 6-2-0 | 9-2-0 | 4-2-0 | Won 7 | | |
| Miami Dolphins | 9 | 8 | 0 | .529 | 397 | 399 | -2 | 6-2-0 | 3-6-0 | 7-5-0 | 3-3-0 | Won 1 | | |
| New England Patriots | 8 | 9 | 0 | .471 | 364 | 347 | 17 | 4-4-0 | 4-5-0 | 6-6-0 | 3-3-0 | Lost 1 | | |
| New York Jets | 7 | 10 | 0 | .412 | 296 | 316 | -20 | 3-5-0 | 4-5-0 | 5-7-0 | 2-4-0 | Lost 6 | | |

| NORTH DIVISION | NORTH DIVISION | | | | | | | | | | | | | |
|---------------------|----------------|----|---|------|-----|-----|---------|-------|-------|-------|-------|--------|--|--|
| TEAM | W | L | Т | PCT | PF | PA | NET PTS | HOME | AWAY | CONF | DIV | STREAK | | |
| Cincinnati Bengals | 12 | 4 | 0 | .750 | 418 | 322 | 96 | 6-1-0 | 6-3-0 | 8-3-0 | 3-3-0 | Won 8 | | |
| Baltimore Ravens | 10 | 7 | 0 | .588 | 350 | 315 | 35 | 5-3-0 | 5-4-0 | 6-6-0 | 3-3-0 | Lost 2 | | |
| Pittsburgh Steelers | 9 | 8 | 0 | .529 | 308 | 346 | -38 | 4-4-0 | 5-4-0 | 5-7-0 | 3-3-0 | Won 4 | | |
| Cleveland Browns | 7 | 10 | 0 | .412 | 361 | 381 | -20 | 4-4-0 | 3-6-0 | 4-8-0 | 3-3-0 | Lost 1 | | |

| SOUTH DIVISION | | | | | | | | | | | | |
|----------------------|---|----|---|------|-----|-----|---------|-------|-------|-------|-------|--------|
| TEAM | W | L | T | PCT | PF | PA | NET PTS | HOME | AWAY | CONF | DIV | STREAK |
| Jacksonville Jaguars | 9 | 8 | 0 | .529 | 404 | 350 | 54 | 5-3-0 | 4-5-0 | 8-4-0 | 4-2-0 | Won 5 |
| Tennessee Titans | 7 | 10 | 0 | .412 | 298 | 359 | -61 | 3-5-0 | 4-5-0 | 5-7-0 | 3-3-0 | Lost 7 |
| Indianapolis Colts | 4 | 12 | 1 | .265 | 289 | 427 | -138 | 2-6-0 | 2-6-1 | 4-7-1 | 1-4-1 | Lost 7 |
| Houston Texans | 3 | 13 | 1 | .206 | 289 | 420 | -131 | 0-7-1 | 3-6-0 | 3-8-1 | 3-2-1 | Won 1 |

| WEST DIVISION | | | | | | | | | | | | |
|----------------------|----|----|---|------|-----|-----|---------|-------|-------|-------|-------|--------|
| TEAM | W | L | Т | PCT | PF | PA | NET PTS | HOME | AWAY | CONF | DIV | STREAK |
| Kansas City Chiefs | 14 | 3 | 0 | .824 | 496 | 369 | 127 | 7-1-0 | 7-2-0 | 9-3-0 | 6-0-0 | Won 5 |
| Los Angeles Chargers | 10 | 7 | 0 | .588 | 391 | 384 | 7 | 5-3-0 | 5-4-0 | 7-5-0 | 2-4-0 | Lost 1 |
| Las Vegas Raiders | 6 | 11 | 0 | .353 | 395 | 418 | -23 | 4-4-0 | 2-7-0 | 5-7-0 | 3-3-0 | Lost 3 |
| Denver Broncos | 5 | 12 | 0 | .294 | 287 | 359 | -72 | 4-4-0 | 1-8-0 | 3-9-0 | 1-5-0 | Won 1 |

| NATIONAL FOOTBALL CONFERENCE | | | | | | | | | | | | |
|------------------------------|----|---|---|------|-----|-----|---------|-------|-------|-------|-------|--------|
| EAST DIVISION | | | | | | | | | | | | |
| TEAM | W | L | Т | PCT | PF | PA | NET PTS | HOME | AWAY | CONF | DIV | STREAK |
| Philadelphia Eagles | 14 | 3 | 0 | .824 | 477 | 344 | 133 | 7-2-0 | 7-1-0 | 9-3-0 | 4-2-0 | Won 1 |
| Dallas Cowboys | 12 | 5 | 0 | .706 | 467 | 342 | 125 | 8-1-0 | 4-4-0 | 8-4-0 | 4-2-0 | Lost 1 |
| New York Giants | 9 | 7 | 1 | .559 | 365 | 371 | -6 | 5-3-1 | 4-4-0 | 4-7-1 | 1-4-1 | Lost 1 |
| Washington Commanders | 8 | 8 | 1 | .500 | 321 | 343 | -22 | 4-5-0 | 4-3-1 | 5-6-1 | 2-3-1 | Won 1 |

| NORTH DIVISION | | | | | | | | | | | | |
|-------------------|----|----|---|------|-----|-----|---------|-------|-------|--------|-------|---------|
| TEAM | W | L | Т | PCT | PF | PA | NET PTS | HOME | AWAY | CONF | DIV | STREAK |
| Minnesota Vikings | 13 | 4 | 0 | .765 | 424 | 427 | -3 | 8-1-0 | 5-3-0 | 8-4-0 | 4-2-0 | Won 1 |
| Detroit Lions | 9 | 8 | 0 | .529 | 453 | 427 | 26 | 5-4-0 | 4-4-0 | 7-5-0 | 5-1-0 | Won 2 |
| Green Bay Packers | 8 | 9 | 0 | .471 | 370 | 371 | -1 | 5-4-0 | 3-5-0 | 6-6-0 | 3-3-0 | Lost 1 |
| Chicago Bears | 3 | 14 | 0 | .176 | 326 | 463 | -137 | 2-7-0 | 1-7-0 | 1-11-0 | 0-6-0 | Lost 10 |

| SOUTH DIVISION | | | | | | | | | | | | |
|----------------------|---|----|---|------|-----|-----|---------|-------|-------|-------|-------|--------|
| TEAM | W | L | Т | PCT | PF | PA | NET PTS | HOME | AWAY | CONF | DIV | STREAK |
| Tampa Bay Buccaneers | 8 | 9 | 0 | .471 | 313 | 358 | -45 | 5-4-0 | 3-5-0 | 8-4-0 | 4-2-0 | Lost 1 |
| Carolina Panthers | 7 | 10 | 0 | .412 | 347 | 374 | -27 | 5-4-0 | 2-6-0 | 6-6-0 | 4-2-0 | Won 1 |
| Atlanta Falcons | 7 | 10 | 0 | .412 | 365 | 386 | -21 | 6-3-0 | 1-7-0 | 6-6-0 | 2-4-0 | Won 2 |
| New Orleans Saints | 7 | 10 | 0 | .412 | 330 | 345 | -15 | 4-5-0 | 3-5-0 | 5-7-0 | 2-4-0 | Lost 1 |

| WEST DIVISION | | | | | | | | | | | | |
|---------------------|----|----|---|------|-----|-----|---------|-------|-------|--------|-------|--------|
| TEAM | W | L | Т | PCT | PF | PA | NET PTS | HOME | AWAY | CONF | DIV | STREAK |
| San Francisco 49ers | 13 | 4 | 0 | .765 | 450 | 277 | 173 | 8-1-0 | 5-3-0 | 10-2-0 | 6-0-0 | Won 10 |
| Seattle Seahawks | 9 | 8 | 0 | .529 | 407 | 401 | 6 | 5-4-0 | 4-4-0 | 6-6-0 | 4-2-0 | Won 2 |
| Los Angeles Rams | 5 | 12 | 0 | .294 | 307 | 384 | -77 | 4-5-0 | 1-7-0 | 3-9-0 | 1-5-0 | Lost 2 |
| Arizona Cardinals | 4 | 13 | 0 | .235 | 340 | 449 | -109 | 1-8-0 | 3-5-0 | 3-9-0 | 1-5-0 | Lost 7 |

RAVENS 2022 HIGHLIGHTS

TOP TIER DEFENSE -

Baltimore boasted a Top 5 defense in multiple categories, including the NFL's No. 3 unit in points allowed per game.

POINTS PER GAME ALLOWED **RUSHING YPG ALLOWED** 1. San Francisco16.3 2. San Francisco77.7 Buffalo......17.9 **Baltimore** 18.5 3. **Baltimore** 92.1 4. NY Jets 18.6 DEFENSIVE RED ZONE TD% THIRD-DOWN DEFENSE 1. Washington......31.9 Buffalo......44.9 2. **Baltimore** 46.4 **Baltimore**34.9 NY Jets 47.8

TOUGH ON TOUCHDOWNS

Baltimore allowed the NFL's second-fewest total TDs (32, tied w/ Buf. & Cin.), while also permitting the fewest 20+ yard TDs (5, tied w/ Cin.).

TOTAL TDs ALLOWED / 2022

| Rk. | Team | <u>TDs</u> |
|-----|------------|------------|
| 1. | NY Jets | 31 |
| 2. | Baltimore | 32 |
| | Buffalo | 32 |
| | Cincinnati | 32 |

BIG-PLAY TDs ALLOWED / 2022

| Rk. | Team | <u>TDs</u> |
|-----|-------------|------------|
| 1. | Baltimore | 5 |
| | Cincinnati | 5 |
| 3. | Dallas | 6 |
| | Kansas City | 6 |

SWARM THE QUARTERBACK

- X During the 2022 regular season, Baltimore registered the NFL's fifth-most sacks (48, tied w/ NO).
- X Baltimore recorded multiple sacks in 13 consecutive games to close out the 2022 regular season, marking the NFL's longest active streak.
- X Dating back to 2021, the Ravens have recorded at least 1 sack in 21 straight games, tying (Buf.) for the NFL's longest active streak. The 2022 season marks the third time in franchise history (2019 & 2006) that Baltimore notched a QB takedown in every game.
- X Seventeen different Rayens recorded at least 1 sack in 2022. tying (Hou.) for the second-most players with at least 1 sack on a single team. The 17 also mark the most players with 1+ sack in Ravens single-season history.

WELCOME, ROQUAN

- X The Ravens traded for ILB Roguan Smith in Week 9. Dating back to that week (the season's final nine games). Baltimore allowed the NFL's second-fewest points per game (14.7) and the third-fewest yards per contest (288.8).
- X In nine games as a Raven, Smith tallied 86 total tackles, 2 sacks, 1 INT and 3 PD, earning his first-career Pro Bowl.

NO. 2 RUSHING ATTACK

The Ravens produced the NFL's No. 2 rushing offense (160.0 ypg) and the league's third-best average per rushing attempt (5.17).

RUSHING YARDS PER GAME

| k. | Team | YPG |
|----|-----------|-------|
| 1. | Chicago | 177.3 |
| | Baltimore | |
| 3. | Atlanta | 159.9 |
| 4. | NY Giants | 148.2 |

RUSHING YPC AVERAGE

| Rk. | Team | Avg. |
|-----|-----------|--------|
| 1. | Chicago | 5.40 |
| 2. | Buffalo | 5.19 |
| 3. | Baltimore | . 5.17 |
| 4. | Atlanta | 4.86 |

PILE UP THE GROUND YARDS

The Ravens' offense racked up an NFL-high 12 games with at least 150 rushing yards. Baltimore's seven contests with 175+ rushing yards ranked as the league's second most.

150+ RUSHING GAMES / 2022

| Rk. | Team | Game |
|-----|---------------|------|
| 1. | Baltimore | 12 |
| 2. | Chicago | 11 |
| 3. | Atlanta | 10 |
| | San Francisco | |

175+ RUSHING GAMES / 2022

| Rk. | Team | Games |
|-----|--------------------|-------|
| 1. | Chicago | 8 |
| 2. | Baltimore | 7 |
| 3. | Atlanta, Cleveland | 5 |
| | Green Bay, NYG | 5 |

X Dating back to 2019, the Ravens own an NFL-high 31 games with 175+ rushing yards. (Cleveland and Tennessee are second with 18 such performances.) Baltimore has also posted 200+ rushing yards in an NFL-best 21 games since 2019, with Tennessee (12) ranking second.

PLAYER NUMBERS TO NOTE

- **2** NFL defensive backs (CB Marlon Humphrey & KC's CB L'Jarius Sneed) to record at least 3 sacks and 3 INTs in 2022.
- **37** An NFL-high FGMs by K Justin Tucker, who also produced a single-season career-high 142 points. Tucker was 1 point shy of K Jason Myers' league-leading 143 points with Seattle.
- 99 Career sacks for DE Calais Campbell, who posted 5.5 ΩB takedowns in 2022. The 5.5 sacks tied DT Justin Madubuike for second most on the team, while OLB Justin Houston tallied a Ravens-best 9.5 sacks on the season.
- **99.3** Rushing yards per game by RB J.K. Dobbins in the four games he played between Weeks 14-17. (Dobbins sat out the Week 18 contest at Cincy.) Dobbins rushed for 6.96 yards per carry in those games, which followed his return from in-season knee surgery.
- **169** Total tackles for LB Roquan Smith in 2022, ranking as the NFL's third most. Smith became the first NFL defender since at least 2000 to record 75+ tackles with multiple teams (Chi. – 83; Bal. - 86) in a single season.
- **847** Receiving yards for TE Mark Andrews, ranking as the NFL's third most among tight ends. He posted 73 receptions, which tied Jaguars TE Evan Engram for the league's third most among all TEs.





SUPER BOWL XLVII



An emotionally-charged and thrilling six weeks kicked off the Baltimore Ravens' 2012 campaign. Despite playing their first four games in an 18-day span, the Ravens produced a 5-1 record, marking the best start ever under John Harbaugh. Highlighted by a season-opening victory on Monday Night Football against division foe Cincinnati and an exhilarating, last-second triumph over AFC rival

New England, the Ravens immediately demonstrated the type of heart and resolve that would allow them to conquer anything in an NFL season.

Climbing to 9-2, Baltimore tied (2006) the then-best record to begin a season in franchise history. Following their Bye Week, the battle-tested Ravens won four-straight games — three of which occurred in hostile road clashes. Though a rash of injuries to key contributors left them shorthanded, the Ravens remained relentless and emerged victorious in hard-fought contests at Cleveland and Pittsburgh. Baltimore's grit was never more on display than in Week 12 at San Diego, when Ray Rice converted a fourth-and-29 catch — later voted "NFL Play of the Year" — to send the game into overtime and help capture the comeback win.

While able to secure the AFC North Title with a decisive victory over the New York Giants in Week 16, the Ravens closed out the regular season by dropping four of their last five games. This stretch included three-consecutive defeats — two by three points — to begin December, all against emerging playoff contenders. Many outsiders

perceived the run of losses to be Baltimore's late-season demise, but the Ravens felt otherwise. As each wintry week passed, the team's resilient chemistry never faded, nor did its genuine belief that the best was yet to come.


On Wild Card weekend, before a sellout M&T Bank Stadium crowd that celebrated and saluted Ray Lewis in his final home game, Baltimore pummeled the Colts, 24-9, kick-starting an incredible playoff run. Holding Indy without a touchdown, the Ravens' defense was led by Lewis, who returned to action for the first time since tearing his triceps in Week 6.

"I think we're all appreciative, grateful for the opportunity to be here and to witness this historic moment in sports," head coach John Harbaugh said after the win. "And, it wasn't just about one guy [Lewis]. Nobody understands it more than the one guy we're talking about. It was about a team. It was about a city, a fan base, a great sport, about a great career."

Fresh off an emotional victory over Indianapolis, Baltimore traveled to No. 1 seed Denver for a Divisional Playoff bout. Riding an 11-game win streak, the heavily-favored Broncos had beaten the Ravens, 34-17, in Charm City four weeks prior.

But despite its underdog status, Baltimore approached the game with the brazen attitude of a champion. It was a boldness reinforced by strength gained while facing adversity throughout the season. It was also a resiliency the team had developed and a brotherhood that leaders such as Harbaugh, Lewis, Terrell Suggs, Joe Flacco, Anquan Boldin and Rice had cultivated from Day One.

In what became the fourth-longest game (4:11) in NFL history, the Ravens outlasted the Broncos, 38-35, in double OT, producing an electrifying victory-turned instant classic.



LB Ray Lewis emerges from the M&T Bank Stadium tunnel for the final home intro of his career prior to the Wild Card win over Indianapolis (1/6/13).



WR Jacoby Jones secures QB Joe Flacco's deep pass, connecting for a 70-yard TD to send the Divisional Playoff at Denver (1/12/13) into overtime.



SUPER BOWL XLVII



As part of 21 unanswered points by Baltimore, WR Anquan Boldin scores a fourthquarter TD in the 28-13 AFC Championship victory at New England (1/20/13).

Facing third-and-3 with 31 seconds remaining in regulation, Flacco found Jacoby Jones, who had blazed past defenders down the right sideline, to manufacture an improbable 70-yard touchdown bomb. The crowd-silencing connection cut the deficit to 1, with Justin Tucker then quickly tying the game at 35 to force overtime. Near the end of the extra period, Corey Graham intercepted Peyton Manning, ultimately setting up a 47-yard game-winning field goal by Tucker in double OT and sealing the Ravens' 38-35 win.

"Thanks for bearing witness to one of the greatest football games you're ever going to see," stated Harbaugh after the victory, which sent Baltimore to the AFC Championship for a second-straight season and third time in five years. "That football game did the game of football proud."

Next up was an AFC Title bout with the No. 2 seed Patriots, who just 12 months prior had knocked out Baltimore in the exact same setting. Though the Ravens' hearts were battered following the 2011 playoff loss, the defeat served as an influential lesson and a unifying force. It was an outcome that simultaneously marked the bitter end of a poignant journey, but also some inspiration for a determined 2012 Ravens team.

All season long, as they grinded away for a chance to finish what they had started the year before, the Ravens got what they wanted. And this time, they didn't disappoint.

The Patriots, who owned the NFL's No. 1-ranked and highest-scoring offense, were shut out in the second half by a dominant Ravens "D" that found ways to constantly frazzle Tom Brady and pummel his normally-potent attack. In defeating New England, 28-13, Baltimore clinched a berth in Super Bowl XLVII, seizing the franchise's second conference title.

"Congratulations to our players, to our coaches," Harbaugh said. "[Tonight] was about a football team playing really good football in one of the biggest moments that football has to offer, and that's what I am so proud of as a football coach."

On Feb. 3, 2013, the AFC Champion Ravens battled the NFC Champion 49ers in Super Bowl XLVII. It was the first time in NFL history that two brothers, John and Jim Harbaugh, faced each other as head coaches in a championship game.

"We've seen it all this year," Harbaugh stated before the game. "We've had injuries; we've had adversity; we've had exhilaration; we've had great moments. That's what a season is made of. The team that navigates all these things the best, in the end, will be the one true champion."

And in the end, no team navigated its voyage better than the 2012 Ravens. In what would become a timeless NFL masterpiece — one bursting with drama at every turn — Baltimore defeated San Francisco, 34-31, becoming the NFL's one true champion.

After taking an early 28-6 lead, the Ravens produced a valiant goal-line stand to clinch their second Super Bowl title. Overcoming a feverish 49ers' second-half comeback and a bizarre 34-minute power outage in the third quarter, Baltimore started fast and finished strong, all while entertaining millions of spectators around the globe.

Spurred by Flacco, who was named the game's MVP after completing 22-of-33 passes for 287 yards and three touchdowns, the Ravens capped a remarkable journey – one that will forever live in football lore.


"We've got a lot of resolve. That's why we won the game," stated Harbaugh, who with the victory set an NFL record for most playoff wins (nine) in a head coach's first five seasons. "It wasn't perfect, it wasn't pretty, but it was us."



John Harbaugh hoists the Lombardi Trophy following the Ravens' thrilling 34-31 victory over San Francisco in Super Bowl XLVII (2/3/13).

SUPER

SUPER BOWL XXXV



The young and brash Baltimore Ravens began the 2000 NFL season talking playoffs and ended the year as World Champions, thanks to one of the most dominant defenses in pro football history.

The Ravens' "Super Journey" began with an ominous regular season schedule that included five road games in seven weeks. In the middle of it all was a five-game streak without a touchdown.

Thankfully, the drought never divided the team.

The race toward the Lombardi Trophy was not without its hurdles: Ray Lewis rebounded from a trying offseason; Trent Dilfer, now a Raven, returned to Tampa Bay for the Super Bowl; an emotional Jermaine Lewis dedicated a superb performance to the memory of his stillborn son. Still, the team rallied through the season, and it made the hard-fought victory that much sweeter.

The journey was about the coming of age for talented young players like Jamal Lewis, Chris McAlister and Duane Starks. It also belonged to tough veterans like Rod Woodson, Ray Lewis, Rob Burnett, Shannon Sharpe, Matt Stover, Michael McCrary and Jonathan Ogden.

And the journey also belonged to the fans of Baltimore. The fans numbered in the thousands at the downtown sendoff at Harbor Place. Banners and promises hung in the air, and none would be broken.

While the hometown fans would celebrate with sevenstraight days of purple pride, the team took off for Tampa for a week of preparation before the ultimate contest. On Sunday, Jan. 28, 2001, the Ravens kept their promise and defeated the New York Giants. 34-7.


Ray Lewis earned Super Bowl XXXV MVP honors, as well as Defensive Player of the Year. The Ravens tied a then-Super Bowl record with four INTs, and their +5 overall turnover margin ranks as the second-best mark in a Super Bowl. The most exciting new record? Perhaps three successive scores on three seesaw plays. The back-to-back kickoff returns for TDs were yet another new record.

Following the game, owner Art Modell lifted the Lombardi Trophy in the air and said: "To the people of Baltimore City, Baltimore County and the State of Maryland, this belongs to you. From the bottom of my heart, thank you."

When the Ravens flew home on that beautiful, blue-sky Monday after the Super Bowl, they heard about the parade scheduled in their honor for the next day. The icy downpour that Tuesday phased no one. Hundreds of thousands of fans ignored the rain and cold and waited for their heroes to ride by on Baltimore's crowded city streets.

Later, the entire organization was invited to the White House in June to meet President George W. Bush.

Francine Lubera and Kevin Byrne of the Ravens' public relations office chronicled the run to the Super Bowl in the book "Super Journey: Diary of the Ravens World Championship Season" (above left), published in July of 2001.



COLTS HISTORY

- **12/28/46** Baltimore was awarded the bankrupt Miami Seahawks franchise of the All-America Football Conference. Re-named Colts via a fan contest.
- **12/8/49** AAFC/NFL reached merger agreement. Colts entered the NFL for 1950 season.
- **12/19/50** Colts finished 1-11 in their first NFL season with a 15-14 loss to the New York Yanks at Yankee Stadium. The Yanks later became the Baltimore Colts.
- **1/18/51** Franchise withdrew from league and received \$50,000 for players by the NFL.
- **1951-52** No Colts team existed.
- **12/3/52** Commissioner Bert Bell challenged Baltimore to sell 15,000 tickets in six weeks to re-enter NFL. The ticket drive reached its quota in four weeks and three days.
- **10/1/53** Carroll Rosenbloom headed an ownership group and Baltimore was awarded the Dallas Texans' franchise.
- **12/28/58** Colts defeated NYG, 23-17, at Yankee Stadium for the World Championship. That game sparked the emergence of the NFL as a televised sports giant and was later deemed "The Greatest Game Ever Played."
- **12/27/59** The Colts won their second-straight World Championship over the Giants, in Baltimore, 31-16.
- 1/8/63 Don Shula replaced Weeb Ewbank as head coach.
- **12/27/64** Browns beat Colts, 27-0, in Cleveland for NFL title. Art Modell wins first title.
- **6/8/66** NFL and AFL announced plans to merge in 1970. Colts, Browns and Steelers later joined AFC in NFL's realignment.
- **1/12/69** Jets defeated Colts, 16-7, in Super Bowl III at the Orange Bowl after Joe Namath guaranteed a New York victory.
- **3/3/70** Don Shula resigned to become head coach of the Miami Dolphins.
- 1/17/71 Jim O'Brien kicked a 32-yard FG with five seconds left as Colts won Super Bowl V vs. Dallas, 16-13, in first AFC-NFC Super Bowl.
- **7/26/72** Robert Irsay traded the L.A. Rams to Carroll Rosenbloom for the Colts.
- 1/15/75 Ted Marchibroda named head coach.
- **4/26/83** Colts selected John Elway with No. 1 pick in NFL draft, but traded him to Denver for T Chris Hinton, QB Mark Herrmann and Denver's top pick in 1984.
- **12/18/83** In the last NFL regular season game in Memorial Stadium (until 1996), the Colts beat the Oilers, 20-10. TE Pat Beach scored the last TD on a 12-yard pass from QB Mike Pagel.
- **3/28/84** Colts franchise relocated to Indianapolis.

RAVENS HISTORY

1995

11/6 - Cleveland Browns announced intention to move to Baltimore for 1996 season.

1996

- 2/9 NFL approved franchise move.
- **2/15** Ted Marchibroda was named the Ravens' first head coach 21 years and one month to the day he was hired by the Baltimore Colts in 1975.
- **3/29** Baltimore's NFL franchise was officially named "Ravens" after a *Baltimore Sun* telephone poll received a record number of calls supporting the name.
- **4/1** The Ravens opened their first Owings Mills training facility with start of offseason program.
- **6/5** The new Ravens' logo, colors and uniforms were unveiled in a fashion show at Harborplace in downtown Baltimore City.
- 6/14 Ravens sold over 50,000 season tickets in 14 days.
- **9/1** The Ravens' first-ever regular season game was played before 64,124 fans at Memorial Stadium, the largest crowd in Baltimore professional sports history. QB Vinny Testaverde scored the first TD on a 9-yard run to propel the Ravens to a 19-14 win over the Baiders.
- **12/22** The Ravens concluded their inaugural season with a 4-12 record following a 24-21 loss to the Houston Oilers. The Ravens were 4-4 at home and 0-8 on the road. The team sold out all 10 home games, including the two preseason games. Baltimore held a second-half lead in 10 of its 11 final games, but won only two. QB Vinny Testaverde was voted to the Pro Bowl after throwing for 4,177 yards and 33 TDs. WRs Michael Jackson and Derrick Alexander both eclipsed the 1,000-yard receiving mark and combined for 23 TDs.

1997

- **3/18** The Ravens and Western Maryland College (now McDaniel College) entered into a five-year agreement to hold training camp at the Westminster, MD, campus.
- **12/14** Baltimore defeated Tennessee, 21-19, in the final game at Memorial Stadium. Of the 16 regular season games played by the Ravens at Memorial Stadium, 13 were televised and all were sold out.
- **12/21** Baltimore dropped a 16-14 game at Cincinnati to finish the season 6-9-1. T Jonathan Ogden was named consensus All-Pro and voted as a starter to the Pro Bowl. LB Ray Lewis led the NFL in tackles with 210 and was voted first alternate to the Pro Bowl, then selected as a "needs" player by coach Bill Cowher.

1998

- **2/14** The Ravens traded for QB Jim Harbaugh (from Ind.), the first of several key offseason acquisitions, including RB Errict Rhett (2/17), FB Roosevelt Potts (2/24) and CB Rod Woodson (2/25).
- 9/5 The new NFL Stadium at Camden Yards (later named

PSINet Stadium) was the backdrop for an opening gala that included fireworks, a Stevie Wonder/Baltimore Symphony Orchestra concert and a spectacular laser show.

9/6 - The Ravens opened their new NFL Stadium in downtown Baltimore before a host of dignitaries, a packed house and the Steelers. The Ravens lost, 20-13.

12/28 - After a 6-10 finish, the Ravens did not renew Ted Marchibroda's contract. Six Ravens represented the AFC in the Pro Bowl: LB Peter Boulware, WR/RS Jermaine Lewis, LB Ray Lewis, DE Michael McCrary, T Jonathan Ogden and S Bennie Thompson (special teamer).

1/19 - Brian Billick became the second head coach in Ravens history when he accepted a six-year contract from owner Art Modell. Billick, the highly successful offensive coordinator for Minnesota, directed a Vikings' attack that set a variety of NFL and team records, including the league's single-season then-scoring mark of 556 points in 1998.

1/26 - PSINet Inc., the first and largest independent commercial Internet provider, announced a 20-year partnership to develop a global network for the Ravens. With the agreement, the new facility was named PSINet Stadium.

1/30 - Ravens executive vice president of player personnel Ozzie Newsome was selected for induction into the Pro Football Hall of Fame, along with Lawrence Taylor, Eric Dickerson, Tom Mack and Billy Shaw. Newsome was the NFL's all-time leading tight end in pass receptions until Shannon Sharpe eclipsed the record in 2001.

9/12 - Brian Billick's debut as head coach was spoiled in the season opener, as St. Louis defeated the Ravens, 27-10, in the TransWorld Dome. QB Kurt Warner had his first NFL start.

12/26 - The Ravens recorded their first-ever shutout, a 22-0 win over Cincinnati. The victory completed a perfect December and gave the Ravens a franchise-high eight victories. Five players (LB Peter Boulware, LB Ray Lewis, DE Michael McCrary, T Jonathan Ogden and S Rod Woodson) were named to the Pro Bowl. The Ravens' defense finished second in the NFL (21.3 ppg allowed), and in the team's 6-3 finish, Baltimore outscored opponents, 324-277.

2000

2/22 - The Ravens signed seven-time Pro Bowl TE Shannon Sharpe, an unrestricted free agent who had starred for 10 years with the Denver Broncos. Sharpe caught 552 passes for 6,983 yards and 44 TDs for Denver.

3/27 - NFL owners approved the sale of 49% of the Ravens to Anne Arundel County (MD) business executive Steve Bisciotti. In it, Bisciotti had an option to purchase the remaining 51% for \$325 million in 2004.

SEPT. - The Ravens opened the 2000 season with a 16-0 win at Pittsburgh in their last visit to Three Rivers Stadium on 9/3. They won three of their first four games, including a dramatic 39-36 win over Jacksonville (their first win over the Jaguars) and a 37-0 shutout over Cincinnati.

OCT. - Baltimore finished October at 2-3, and did not score a TD during the month. Trent Dilfer replaced Tony Banks at QB on 10/29 vs. Pittsburgh.

NOV./DEC. - Baltimore won its final seven regular season games by a combined score of 193-63. On 11/26, Earnest Byner was the first inductee to the Ravens' Ring of Honor (Ravens won 44-7 vs. Cleveland). On 12/10, Art Modell was honored in pre-game ceremonies for his 40 years of ownership. That day, the Ravens earned their first playoff berth, defeating San Diego, 24-3.

12/24 - The Ravens' defense set a 16-game record by allowing only 165 total points. Baltimore also set an NFL record by allowing only 970 yards rushing. The Ravens finished 12-4 after beating the NY Jets, 34-20, on Christmas Eve. Rookie RB Jamal Lewis rushed for a team-record 1,364 yards in 2000.


12/31 - The Ravens defeated the Denver Broncos, 21-3, in an AFC Wild Card Playoff at PSINet Stadium, the first home playoff game in Baltimore since 1977, Jamal Lewis rushed for 110 yards on 30 carries and scored twice, while the defense allowed Denver's rushing attack only 42 yards on the ground.

2001

1/2 - LB Ray Lewis won NFL Defensive Player of the Year honors from The Associated Press.

1/7 - The Ravens scored 14 fourth quarter points to defeat Tennessee, 24-10, at Adelphia Coliseum to advance to the AFC Championship. The go-ahead TD was a 90-yard return by Anthony Mitchell off a blocked FG. Then, Ray Lewis scored on a 50-yard INT return to seal the win.

1/14 - The Ravens traveled to Oakland and defeated the Raiders, 16-3, in the AFC Championship game to advance to Super Bowl XXXV. TE Shannon Sharpe scored on an NFL postseason-record 96-yard pass from Trent Dilfer. The Ravens limited the Raiders to 24 rushing yards.



LB Ray Lewis was named the 2000 NFL Defensive Player of the Year and Super Bowl XXXV MVP after the Ravens' win (34-7) over the New York Giants.

- 1/28 The Ravens defeated the New York Giants, 34-7, to capture their first World Championship in Super Bowl XXXV, played at Raymond James Stadium in Tampa, FL. Ray Lewis was named Super Bowl MVP and only Ron Dixon's 97-yard KOR for a TD averted a shutout against the Giants. A Super Bowl record was set when three TDs were scored in a span of 36 seconds, including Duane Starks' 49-yard INT return and Jermaine Lewis' 84-yard KOR.
- **1/30** Over 200,000 people turned out on a cold, rainy day to attend the Baltimore Ravens' victory parade.
- **JULY/AUG.** The Ravens opened training camp as defending World Champions with the entire nation watching, as HBO's *Hard Knocks: Training Camp with the Baltimore Ravens* debuted with the Ravens as the featured team.
- **9/9** The Ravens won their 12th-consecutive game and second-consecutive opener with a 17-6 win over the Chicago Bears at PSINet Stadium. On 9/11, the World Trade Center collapsed and the Pentagon was hit, following terrorist attacks.
- **10/21** Matt Stover broke the NFL record for most consecutive games with a FG, snapping Fred Cox's old mark of 31, when he booted two three-pointers in a 24-14 loss to the Browns at Cleveland Browns Stadium. Stover's streak ended at 38 games with a missed FGA on 12/16 vs. Pittsburgh.
- 11/18 TE Shannon Sharpe became the NFL's all-time leading pass-catching TE (surpassing Ozzie Newsome's mark of 662), when Sharpe caught a 29-yard pass on the fifth play of the game vs. the Cleveland Browns. He finished the 2001 season with 692 career receptions for 8,604 yards, both then-all-time NFL highs for a TE.
- **12/2** S Rod Woodson set an NFL record by returning a Peyton Manning INT 47 yards for a TD, his 10th career TD on an INT return, in a 39-27 win over Indy. Woodson's TD snapped a tie with Ken Houston (nine career INT-TDs).
- 12/23 RB Corey Dillon of the Bengals rushed for 127 yards, snapping the Ravens' streak of 50 games (including playoffs) of not allowing a 100-yard rusher, the longest streak since the 1989-1992 Eagles kept a 53-game streak. The Ravens scored their third-consecutive home shutout over the Bengals (16-0), the first time in 24 years (1975-77, Oakland over San Diego) that a team had three straight home shutouts over the same opponent.

2002

- 1/2 Six Ravens from the 2001 season were selected to play in the Pro Bowl, tying the team mark set in 1998. Selected were LB Ray Lewis, T Jonathan Ogden, DT Sam Adams, RS Jermaine Lewis, TE Shannon Sharpe and S Rod Woodson.
- 1/7 The Ravens played a postponed regular season game against Minnesota at Ravens Stadium and defeated the Vikings, 19-3, allowing Baltimore to advance to the playoffs. The game had been scheduled for Monday, 9/17, but was re-scheduled because of the 9/11 terrorist attacks on the United States. The victory gave the Ravens a 10-6 record and clinched a Wild Card spot as the AFC's fifth seed. LB Peter

- Boulware set a team record with four sacks vs. the Vikings to finish as the AFC's leading sacker with 15.
- 1/13 The Baltimore Ravens traveled to Miami and defeated the Dolphins, 20-3, in an AFC Wild Card Playoff game. Baltimore set a playoff team record with 226 rushing yards on 50 carries. The Ravens became the first team in NFL history to win its first five playoff games. Only Joe Gibbs, who won his first six playoff games, surpassed Brian Billick's mark of five (tied with Tom Flores).
- 1/20 After five-consecutive playoff wins (including the Super Bowl run in 2000), the Ravens were stopped at Heinz Field with a 27-10 loss to the Pittsburgh Steelers in the AFC Divisional Playoff game. The Steelers jumped to a 20-0 first-half lead and stifled Baltimore's offense. Baltimore's only TD came when RS Jermaine Lewis set a then NFL playoff record with an 88-yard punt return for a score in the third quarter.
- **5/15** The Ravens and McDaniel College (formerly Western Maryland College) announced a three-year contract extension to keep Ravens training camp in Westminster, MD, through the 2004 season.
- **9/8** With the youngest team in NFL history (19 first-year players), the Ravens dropped their first two games at Carolina (10-7) and at home (9/15) vs. the Buccaneers (25-0). A moving tribute was paid to Hall of Fame QB Johnny Unitas prior to the game, and QB Chris Redman, a close friend and admirer, wore black hightops in honor of his hero. Johnny Unitas passed away on 9/11/02.
- **9/30** CB Chris McAlister ran into the NFL record books against Denver. With one second remaining in the first half, Broncos K Jason Elam's FGA was short. McAlister caught it in the end zone and returned it 107 yards for a TD the then-longest play of any kind in league history. The previous record was 106 yards (3 KORs), last accomplished by Roy Green in 1979. Baltimore won 34-23. S Ed Reed blocked the first punt in Ravens history, leading to the Ravens' second TD of the second quarter against the Broncos.
- 10/20 QB Johnny Unitas and seven of his Hall of Fame Colts teammates were enshrined into the Ring of Honor at Ravens Stadium in front of a sellout crowd of 69,173 fans. Enshrined with Unitas were: WR Raymond Berry, RB Lenny Moore, DT Art Donovan, DE Gino Marchetti, TE John Mackey, OT Jim Parker and LB Ted Hendricks. A bronze statue of Unitas' likeness was sculpted by local Baltimore artist Frederick Kail and dedicated at Gate A, newly-named Unitas Plaza. In a joint effort, the Baltimore Ravens, Art Modell, the Steve Bisciotti family, and others commissioned the project.
- **12/29** The Ravens lost their final game of the season at Pittsburgh (34-31) in a heart-breaking nail-biter. Hopes of a playoff berth ended, as the Ravens finished with a 7-9 record. Three Ravens players traveled to Hawaii for the Pro Bowl: T Jonathan Ogden, LB Peter Boulware and first-timer TE Todd Heap.

2003

- JAN./FEB. Ozzie Newsome was named the NFL's first minority general manager. The executive VP and GM promoted three members of his staff: Phil Savage, player personnel director; George Kokinis, pro personnel director; and Eric DeCosta, college scouting director. Former Bears Hall of Fame LB Mike Singletary launched his coaching career when he was hired by the Ravens as the team's LBs coach. Art Modell entered his 43rd (and final) year in the NFL as a franchise owner.
- **5/6** Ravens Stadium was re-named M&T Bank Stadium in a press conference held at the stadium. The 15-year, \$75 million agreement included naming rights, as well as jointly administered community-based programs. The then-147-year-old M&T Bank was headquartered in Buffalo, NY.
- **9/2** The average age of the Ravens was only 25.8 years at roster cutdown. Baltimore had 11 first-year players on the roster (seven rookies) and 11 second-year veterans. The average years of experience was just four. The Ravens were the third-youngest team in the NFL (Cleveland, 24.8 and Chicago, 25.3).
- **9/14** Baltimore rolled over the Cleveland Browns, 33-13, at M&T Bank Stadium. In that home opener, RB Jamal Lewis broke a then-NFL record with 295 yards rushing on 30 carries and 2 TDs. In the game at Cleveland (12/21), Lewis rushed for 205 yards, setting the NFL mark for rushing yards in a season versus the same team $-500\,\mathrm{yards}$.
- **12/18** A then-team-record eight players were voted to the Pro Bowl (most in NFL, tied with the Chiefs): LB Ray Lewis, S Ed Reed, LB Peter Boulware, T Jonathan Ogden, TE Todd Heap, RB Jamal Lewis, CB Chris McAlister and LB/Special Teamer Adalius Thomas.
- **12/28** Art Modell was inducted into the Ring of Honor at M&T Bank Stadium in the final game of the season, a 13-10 OT win over Pittsburgh. Baltimore finished 10-6, winning its first-ever AFC North Division title.
- **12/31** RB Jamal Lewis and LB Ray Lewis were named *The Associated Press* NFL Offensive and Defensive Players of the Year, respectively, while LB Terrell Suggs was named *AP* NFL Defensive Rookie of the Year.

2004

- 1/3 The Ravens lost, 20-17, to the Titans in the AFC Wild Card game at M&T Bank Stadium on Gary Anderson's gamewinning kick (46-yard FG), with 29 seconds remaining.
- **2/4** The late Jim Fassel, former head coach of the NY Giants, was named senior consultant/offense for the Ravens. It marked the first time two Super Bowl head coaches (Brian Billick being the other) were on the same staff.
- **4/9** The NFL approved Ravens new owner Steve Bisciotti's purchase of the club.
- **4/13** The Ravens and McDaniel College extended their partnership six years to keep training camp in Westminster. The deal included installation of Sportexe Momentum Turf on the college's main athletic field, with both parties sharing costs.



The NFL approved new owner Steve Bisciotti's purchase of the Baltimore Ravens in April 2004.

- **10/4** Former Pro Bowl DE Michael McCrary, who retired in 2002, was inducted into the Ravens Ring of Honor at halftime of Baltimore's' Monday Night ABC contest vs. KC. The Chiefs won, 27-24.
- **10/15** Ravens moved into their new 200,000-sq.ft. training facility in Owings Mills, MD, during the Bye Week. The new state-of-the-art headquarters became home to over 200 Ravens employees.
- **12/22** Five Ravens were named to the Pro Bowl: T Jonathan Ogden (eighth), LB Ray Lewis (seventh), S Ed Reed (second), CB Chris McAlister (second) and LB Terrell Suggs (first).

2005

- 1/2 Finishing the 2004 season with a 9-7 record, the Ravens fell one game short of the playoffs. Baltimore produced a 6-2 mark at M&T Bank Stadium and a 3-5 record on the road. Injuries caused regular starters to miss 53 games, including the entire season for Pro Bowl LB Peter Boulware. Other Pro Bowlers who missed considerable time included: TE Todd Heap (10), RB Jamal Lewis (four), LT Jonathan Ogden (four), and CB Deion Sanders (seven). C Mike Flynn missed the first seven games.
- 1/7 S Ed Reed was named the 2004 NFL Defensive Player of the Year by the *Associated Press*, becoming the second Raven in as many years to win the award. LB Ray Lewis won the award twice (2000, 2003).
- 1/12 Jim Fassel and Rex Ryan (1/20) were promoted to offensive and defensive coordinators, respectively. Clarence Brooks (formerly with Miami) replaced Rex Ryan as D-line coach. Chris Foerster (former Miami offensive coordinator) was named offensive line/assistant head coach. Rick Neuheisel was named QBs coach. Fassel's son, John, was hired as an offensive assistant.

2006

1/1 - Baltimore finished 2005 with a disappointing 6-10 record, going 6-2 at home and netting zero wins on the road. The 67 games lost to injured starters were third most in the NFL,

with 10 games to Ray Lewis (thigh), six to Ed Reed (ankle) and seven to Kyle Boller (toe). Season highlights included two nationally-televised games, a 48-3 win over Green Bay (12/19) and a 30-23 win against Minnesota (12/25) on Christmas night that knocked the Vikings out of the playoffs. One of the victories was a 16-13 OT win over the eventual Super Bowl Champion Steelers. T Jonathan Ogden was selected to his 10th-straight Pro Bowl appearance.

6/8 - Three-time Pro Bowler and 2003 co-MVP QB Steve McNair joined the Ravens in a trade with Tennessee, in exchange for a 2007 Baltimore draft pick. McNair would go on to start at QB for the Ravens in 2006, and he became just the third player in NFL history to throw for 30,000 career passing yards and rush for 3,500 yards. He joined Hall of Famers Fran Tarkenton and Steve Young in that group.

9/10 - Baltimore shut out Tampa Bay (27-0) in the opener at Raymond James Stadium and posted a second shutout vs. Pittsburgh (also 27-0) on Nov. 26.

10/16 - Head coach Brian Billick took over coordinating the offense after the Ravens lost two in a row, falling to 4-2. Baltimore won five-straight games and four out of the last five contests on the season.

11/5 - Former LB Peter Boulware, who retired in 2006, was inducted into the Ravens Ring of Honor at M&T Bank Stadium in an emotional halftime ceremony. In addition to family and former teammates, he was joined by Steve Bisciotti and Art Modell. Peter's younger brother Michael, a Seahawks' safety, spoke in personal terms to his brother in a pre-recorded message that was shown on the RavensVision video boards. Boulware, genuinely moved, spoke to the crowd of 69,143 Ravens fans. Baltimore defeated Cincinnati, 26-20, and carried a 6-2 record into the second half of the season.

12/22 - Three Ravens were named as starters in the Pro Bowl: T Jonathan Ogden, LB Adalius Thomas and S Ed Reed. CB Chris McAlister and LB Terrell Suggs received Pro Bowl nods as reserves. LB Ray Lewis and QB Steve McNair were named as backups, but were replaced [because of injuries] with LB Bart Scott and the Titans' QB Vince Young, respectively.

12/24 - For the first time in Ravens history, Baltimore swept AFC North rival Pittsburgh at Heinz Field, 31-7, after posting an earlier 27-0 shutout on Nov. 26 at M&T Bank Stadium. The Ravens' "D" dominated Pittsburgh in both games, sacking QB Ben Roethlisberger 14 times and intercepting him four.

12/31 - The Ravens finished 13-3, earning the AFC North Division title and a Bye Week prior to the AFC Divisional Playoffs. The Ravens' No. 1-ranked defense was elite: first in points allowed (201, including just 64 [9.1 per game] in the final seven games – 26 teams allowed 300 or more points for the season); first in total defense (264.1 ypg); first in red zone (33.3% TDs allowed); fewest third downs converted (28.8%) and fewest first downs permitted (236); first in turnover margin (+17) and second in takeaways (40 to Chicago's 44); first in INTs (28, including five for TDs); and second in sacks



In 2006, Baltimore swept the Steelers, 27-0 (M&T Bank Stadium) and 31-7 at Heinz Field, for a 58-7 point differential. LB Bart Scott posted 1.5 sacks of QB Ben Roethlisberger.

(60 to San Diego's 61). The offense led the NFL in time of possession (32:49) and sack ratio (+43); the 17 sacks allowed set a franchise record and were No. 2 in the NFL to Indy's 15.

1/13 - In a Divisional Playoff game that provided great angst for Baltimore's loyal fans, the Ravens were on the wrong side of a 15-6 decision vs. Indianapolis. Not a single TD was scored in this kicking contest between Baltimore's Matt Stover and the Colts' Adam Vinatieri.

1/17 - Head coach Brian Billick signed a new four-year contract with the Ravens. Defensive coordinator Rex Ryan signed a new two-year deal with the team.

12/18 - T Jonathan Ogden was named to his 11th-straight Pro Bowl, along with LB Ray Lewis (ninth), S Ed Reed (fourth) and RB Willis McGahee (first).

12/31 - Prompted by a dismal 5-11 season in 2007, Ravens owner Steve Bisciotti, president Dick Cass and GM Ozzie Newsome held a press conference announcing the decision to relieve head coach Brian Billick and his staff of their coaching duties. Despite an injury report that would have paralyzed most teams, the Ravens never quit. In 2007, the number of games missed by starters was 77, up from just 24 in 2006. By the final game, the Ravens had started three different QBs, including rookie Troy Smith. Baltimore had 12 rookies and one first-year player on the roster, which (13) was the third-most in the NFL to close the year. Baltimore started six different rookies, tying four teams for second most in the NFL. Smith posted only one win versus the AFC North, a 27-21 nailbiter vs. Pittsburgh on 12/30.

1/19 - Steve Bisciotti hired his first head coach - and just the third in Ravens history – John Harbaugh, former special teams/defensive backs coach for the Philadelphia Eagles under Andy Reid. Harbaugh's special teams ranked in the Top 10 of special teams rankings every year from 2000-06,

including two first-place finishes. From 2000-06, no team had a higher overall ranking (attribution: The Dallas Morning News). Harbaugh was originally hired in Philadelphia by Ray Rhodes in 1998 and was then retained by Reid.



John Harbaugh became the third head coach in franchise history in 2008.

- 1/23 Cam Cameron, head coach of the Dolphins in 2007, was hired to be the Ravens' new offensive coordinator by head coach John Harbaugh.
- 1/28 Rex Ryan was retained as the team's defensive coordinator and also named the Ravens' assistant head coach by John Harbaugh.
- **4/17** QB Steve McNair retired after a 13-year NFL career.
- 6/12 T Jonathan Ogden retired after a 12-year NFL career.
- 9/7 John Harbaugh won his first game as an NFL head coach with a 17-10 victory over Cincinnati in Week 1 at M&T Bank Stadium. A pair of rookie players started the game on offense: QB Joe Flacco and RB Ray Rice.
- 9/14 The Ravens' Bye Week was unexpectedly moved to Week 2 after Hurricane Ike ravaged Texas' Gulf Coast area and forced the postponement of Baltimore's game at Houston until Week 10. Due to this schedule change, Baltimore would play 18-consecutive games, including three in the playoffs, before the season concluded.
- 10/26 Longtime Ravens T Jonathan Ogden was inducted into the Rayens Ring of Honor during a win over Oakland just four months after his retirement from football.
- 12/20 In the last NFL game to ever be played at the Cowboys' historic Texas Stadium, the Ravens defeated Dallas, 33-24, with FB Le'Ron McClain recording the longest run in Texas Stadium history with a career-long 82-yard TD scamper.
- 12/28 With a Wild Card playoff spot on the line, Baltimore closed out the regular season with a 9-2 record to earn a No. 6 seed in the postseason. The Ravens beat Jacksonville in the season finale, 27-7, to earn their fifth-ever postseason appearance. After starting the year 2-3, the Ravens rallied to end the regular season with an 11-5 record to earn second place in the AFC North and a Wild Card Playoff berth. The 11 regular season wins set an NFL record for the most by a rookie QB (Joe Flacco) and a first-year head coach (John Harbaugh) tandem. Including the playoffs, Harbaugh and Flacco ended 2008 with 13 wins, a new NFL rookie benchmark.

2009

- 1/4 In the 27-9 Wild Card win at Miami, the Ravens' 4 INTs off Dolphins QB Chad Pennington (who threw only 7 during the regular season) tied for the most in team playoff history. S Ed Reed stole two from Pennington, returning the first pick 64 yards for a TD.
- 1/10 The Ravens defeated the top-seeded Tennessee Titans at LP Field, 13-10, getting Joe Flacco his second playoff win the most for a rookie QB in NFL history. A last-minute, 43yard field goal by K Matt Stover gave Baltimore the win.
- 1/18 In the AFC Championship, Baltimore suffered a narrow 23-14 loss to the Pittsburgh Steelers at Heinz Field in a hardhitting defensive battle, ending the Ravens' playoff run. John Harbaugh solidified himself as one of 12 first-year head coaches in the Super Bowl era to lead his team to the conference championship game.

The Ravens finished the season No. 2 in the NFL with 19 players on IR, the most in team history (at the time). According to Rick Gosselin of *The Dallas Morning News*, Baltimore lost 64 games by starters.

Baltimore's defense concluded the 2008 season ranked No. 2 in the NFL. In addition to not allowing a 100-yard rusher for the second-straight season (an NFL-best 35 games dating back to 2006), it set three team records: opponent QB rating (60.6), rushing TDs allowed (4) and rushing first downs allowed (58). A league-high 9 INTs by S Ed Reed contributed to the team's NFL top-ranked status for INTs with 26.

- 1/21 Rex Ryan, Baltimore's defensive coordinator from 2005-08 and a member of the coaching staff since 1999, was hired by the New York Jets as their head coach.
- **1/26** Having served as LBs coach in 2008, Greg Mattison was named the Ravens' new defensive coordinator. Also, special teams coordinator Jerry Rosburg earned the title of assistant head coach.
- 2/8 The Baltimore coaching staff led the AFC squad in the Pro Bowl. Five Ravens were voted into the All-Star game for the 2008 season, including ST Brendon Ayanbadejo (third), LB Ray Lewis (10th), FB Le'Ron McClain (first), S Ed Reed (fifth) and LB Terrell Suggs (third).

1/3 - To cap the 2009 regular season, the Ravens produced their sixth playoff team of the decade (2000-09), which ranked third best (tied with Pittsburgh) in the AFC behind Indianapolis (9) and New England (7).

With a 21-13 win at Oakland (1/3), John Harbaugh and Joe Flacco, who set the NFL record for most wins ever (13, including playoffs) by a rookie head coach starting a rookie QB in 2008, achieved the league mark for clinching the playoffs in their first two seasons by such a tandem.

Harbaugh also became the 10th coach since 1990 to reach the playoffs in his first two seasons as a head coach, while Flacco became the fourth starting QB since the 1970 merger to reach the playoffs in his first two NFL seasons.

The Ravens' "D" finished third in the NFL in total yards (300.5)

and third in points allowed (16.3). It was the seventh-straight season Baltimore's defense finished in the NFL's top six.

For the first time in team history, Baltimore had a 3,000-yard passer (Joe Flacco - 3,613), a 1,000-yard rusher (Ray Rice -1,339) and a 1,000-yard receiver (Derrick Mason - 1,028) in the same season.

1/10 - In the Wild Card game at New England, Baltimore beat the Patriots, 33-14, serving the team its first home playoff defeat since 1978. Baltimore snapped New England's 11-game home playoff winning streak and halted QB Tom Brady's 23-game overall winning streak at home.

The Ravens forced QB Tom Brady into four turnovers (3 INTs and a fumble), finishing the game with a +2 ratio. Baltimore scored 20 points off its 4 turnovers on the day.

Baltimore scored 33 points against the Patriots, the thensecond most in Ravens playoff history (34 vs. NYG in Super Bowl XXXV). Twenty-four of the Ravens' points came in the first quarter, tying for the second-most points in the opening quarter of any playoff game in NFL history.

Ray Rice ran for a playoff franchise-record 159 yards and 2 TDs on 22 carries (7.2 avg.), spurring the Ravens' 234-yard rushing output (the then-most in team playoff history).

1/16 - Baltimore fell at Indianapolis in the Divisional game, 20-3. The Ravens held the Colts to 275 net yards (including just 42 rushing), but Baltimore's four turnovers proved too costly.

1/31 - The NFL held its annual Pro Bowl in South Florida, an honor five Ravens earned: LB Ray Lewis (11th), FB Le'Ron McClain (second), DT Haloti Ngata (first), S Ed Reed (sixth) and RB Ray Rice (first).

1/2 - To finish the 2010 season, Baltimore tied Pittsburgh for the best record in the division at 12-4, but lost the AFC North on the division-record tiebreaker (5-1 to 4-2). Baltimore, Indv (a then-NFL record nine in a row) and Philadelphia became the only teams to make the playoffs from 2008-10.

The 2010 campaign also marked the first time the Ravens ever clinched the postseason three years in a row.

This was the third year in a row – the best run in team history - that the Ravens finished third in the NFL in fewest points allowed (16.9 ppg). S Ed Reed missed the first six games of the season rehabbing a hip injury, and despite that, still led the NFL with 8 INTs and 183 INT return yards.

Joe Flacco became the third starting QB since the 1970 merger to make the playoffs in his first three seasons, joining Dan Marino and Bernie Kosar. Flacco posted a Ravens' thenseason best 93.6 QB rating and established then-career highs with 3,622 yards and 25 TDs. RB Ray Rice posted 1,776 yards from scrimmage, third most in the NFL, while WR Derrick Mason became the third player in NFL annals to post 11 consecutive seasons with at least 60 catches (Jerry Rice and Tony Gonzalez).

1/9 - In the Wild Card game at Kansas City, the Ravens prevailed 30-7, becoming the only NFL team to win at least



RB Ray Rice bolted for an 83-yard TD run on the first play from scrimmage in the Ravens' Wild Card win over New England during the 2009 playoffs.

one playoff game in each of the last three seasons (2008-10). Harbaugh also became the first head coach in NFL history to win a playoff game in each of his first three seasons (2008-10).

In the victory, the Rayens set then-franchise playoff singlegame records for the following offensive marks: total net yards (390), first downs (26) and passing yards (248). Baltimore's stingy defense allowed just 161.0 yards of total offense. The Chiefs recorded just 53 net passing yards, which set a Ravens' postseason record.

Flacco set Ravens playoff records (since broken) with 25 completions, 265 yards passing and 2 TDs (on 34 attempts), also producing a then-franchise postseason-record 115.4 QB rating. He earned his fourth-career playoff win and tied Dan Marino for the most combined victories (36) by a QB in his first three seasons.

1/15 - After holding a 21-7 halftime lead, the Ravens fell at Pittsburgh in the Divisional Playoff, 31-24. OLB Terrell Suggs (10) became the Ravens' career postseason sacks leader with his 3-sack performance, and Baltimore's 6 total sacks on the night also set a team playoff record.

1/19 - Becoming the team's fifth defensive coordinator, Chuck Pagano was promoted from secondary coach after Greg Mattison left to coach at the University of Michigan.

1/30 - The Pro Bowl was played in Hawaii, with five Ravens earning 2010 All-Star honors: K Billy Cundiff (first), LB Ray Lewis (12th), DT Haloti Ngata (second), S Ed Reed (seventh) and OLB Terrell Suggs (fourth).

2/14 - Harbaugh and the Ravens agreed to a contract extension (with terms undisclosed).

3/4 - The NFL's Collective Bargaining Agreement between the clubs and NFL Players Association, which was signed in March of 2006, expired.

3/11 - The NFL Players Association decertified, declaring itself out of the business of representing players. In exchange for giving up rights under union labor law, the players were able to take their chances in court under antitrust law.


3/12 - NFL owners lock out the players – creating the NFL's first work stoppage since 1987.

7/25 - Following an offseason that contained no minicamps, OTAs or workout programs due to the lockout, the NFL Players Association and the league's owners reached an agreement in principle on their 10-year labor deal, creating a new CBA. After a 31-0 vote by the owners to approve the deal on July 21 (the Oakland Raiders abstained), the NFLPA would later ratify the CBA on Aug. 5.

9/11 - Marking the 10th Anniversary of the Sept. 11, 2001 terrorist attacks, the Ravens honored all military and those whose lives have been lost in the home opener against Pittsburgh. Baltimore prevailed, 35-7, in a contest that saw the Ravens force a franchise-record 7 takeaways.

11/20 - K Matt Stover, the franchise's all-time leading scorer, was inducted into the team's Ring of Honor during halftime of the Ravens' 31-24 win over Cincinnati.

12/24 - With a 20-14 win vs. Cleveland, the Ravens went undefeated at M&T Bank Stadium, matching the Packers and Saints as the only teams to go undefeated at home in 2011. Following the victory, John Harbaugh dedicated the "game ball" to the team's fans for their support during the undefeated home campaign, which marked a franchise first.



WR Torrey Smith's game-winning TD catch at Pittsburgh helped the Ravens go 12-4 in 2011 and sweep the AFC North for the first time in team histor .

1/1 - After a 24-16 victory at Cincinnati, the Ravens became the only NFL team to earn a playoff berth the past four seasons (2008-11), also winning the AFC North by sweeping the division for the first time in franchise history.

The Ravens, producing a second-straight 12-4 campaign, went 6-0 against playoff teams during the regular season, matching Green Bay as the only clubs to go undefeated in division play and against other postseason qualifiers.

QB Joe Flacco, who started every game under head coach John Harbaugh, produced his 44th regular season win as a starter, marking the most ever (at the time) by an NFL QB in his initial four seasons (2008-11).

The Ravens, who finished No. 3 in the league in fewest points permitted (16.6 ppg) for the fourth-straight year, tied an NFL record for consecutive seasons of being in the Top

3 for points allowed. Overall, Baltimore's "D" ranked third in both yards allowed (288.9 ypg) and sacks (48).

Despite playing eight games against defenses ranked in the NFL's Top 8, the Ravens were 12th in scoring (23.6 ppg), seventh in third-down offense (42.4%) and 10th in rushing (124.8 ypg). RB Ray Rice produced a career-high and NFLbest 2,068 yards from scrimmage, ranking second in the league in rushing. Rice also set a team mark with 15 total TDs and was second in the NFL among RBs with a teamhigh 76 catches (704 receiving yards). Flacco produced his third-consecutive 3,500-yard/20-TD season and was 13 yards shy of his then-career high with 3,610 passing yards (3.622). WR Torrey Smith was third among NFL rookies with 841 receiving yards (50 catches); his receptions and yards, plus 7 TDs, set new Ravens first-year standards.

1/15 - Baltimore earned a 20-13 Divisional Round victory over Houston at home, helping John Harbaugh become the first head coach in NFL history (since the 1970 merger) to win a playoff game in each of his first four seasons (2008-11). The Ravens forced 4 turnovers against the Texans, and for the first time in team history (regular season or playoffs), Baltimore did not commit a single penalty.

1/22 - The Ravens' Super Bowl hopes came to a devastating end in New England with a 23-20 loss in the AFC Championship game. It came down to Baltimore's final drive in the fourth quarter, when the Ravens had a chance to win or tie the game. But, a QB Joe Flacco-to-WR Lee Evans pass fell incomplete, and K Billy Cundiff's last-second 32-yard FG attempt sailed wide left, sealing the victory for New England.

1/27 - Dean Pees was named the Ravens' new defensive coordinator after Chuck Pagano left to become head coach of the Indianapolis Colts.

1/29 - Played in Hawaii to honor the NFL's 2011 Pro Bowlers, eight Ravens earned All-Star honors: LB Ray Lewis (13th), S Ed Reed (eighth), OLB Terrell Suggs (fifth), DT Haloti Ngata (third), FB Vonta Leach (second), RB Ray Rice (second), G Ben Grubbs (first) and G Marshal Yanda (first).

2/4 - OLB Terrell Suggs was named the 2011 Associated Press Defensive Player of the Year. It marked the fourth time in 12 seasons that a Raven had earned the prestigious honor: Suggs (2011), S Ed Reed (2004) and LB Ray Lewis (2003 & 2000). Additionally, C Matt Birk was named the 2011 NFL Walter Payton Man of the Year. The award recognizes a player's off-the-field community service as well as his playing excellence.

6/8 - The Ravens and Under Armour, whose global headquarters are located in downtown Baltimore, joined forces in a wideranging collaboration that features multiple communityfocused initiatives. The 10-year agreement included naming rights for the team's practice facility in Owings Mills, which was renamed the Under Armour Performance Center.

9/6 - Art Modell, whose remarkable 43-year NFL career made him a regular finalist for the Pro Football Hall of Fame, died of natural causes at Johns Hopkins Hospital at the age of 87. As owner of both the Cleveland Browns (1961-1995) and the



OLB Terrell Suggs was named the 2011 AP NFL Defensive Player of the Year.

Baltimore Ravens (1996-2003), Modell directed teams that produced 28 winning seasons, 28 playoff games, two NFL Championships (1964 and 2000), three other appearances in NFL title contests (1965, '68 and '69) and four visits (1986, '87, '89 and 2000) to AFC championships.

9/27 - RB Jamal Lewis, the Ravens' all-time leading rusher, was inducted into the team's Ring of Honor during halftime of the Rayens' 23-16 win over Cleveland on Thursday night.

12/26 - For their 2012 season efforts, six Ravens earned Pro Bowl honors: S Ed Reed (ninth), DT Haloti Ngata (fourth), FB Vonta Leach (third), RB Ray Rice (third), G Marshal Yanda (second) and RS Jacoby Jones (first).

12/30 - The 2012 Ravens finished with a 10-6 record en route to earning their fifth-straight playoff berth and secondconsecutive AFC North title. Under head coach John Harbaugh, Baltimore became the only NFL team to make the playoffs in each of the past five seasons (2008-12). The Ravens, who earned the playoffs in six of the past seven seasons, seized the franchise's fourth-ever division title with a 4-2 mark in AFC North play and an 8-4 conference record.

The Ravens set a then-single-season franchise record by scoring 398 points, averaging the NFL's 10th-most per game (24.9). Baltimore scored a team-record 254 points at home, producing the NFL's fourth-best home average of 31.8 ppg. Baltimore also surrendered just 16 give-aways, setting a then-franchise single-season record low.

The Ravens' special teams units were spectacular. In addition to posting a league-best (tied, Darius Reynaud) 3 kick return TDs (108- & 105-yard KORs and 63-yard PR), RS Jacoby Jones led the NFL in KOR average (30.7). Rookie K Justin Tucker made 30 of 33 FGAs (90.9%), producing the then-second-best success rate in Ravens single-season history and also the then-second-best mark by a rookie kicker in NFL history.

Harbaugh became just the third coach in NFL history (since 1970 merger) to guide his team to the postseason in each of his first five seasons (2008-12), joining Bill Cowher and Chuck Knox. "Harbs" also became the first head coach in NFL history to win a playoff game in each of his first four and five seasons.

2013

1/2 - LB Ray Lewis announced that he would retire at the end of the Ravens' playoff run, closing one of the greatest careers in NFL history. "I talked to my team today," Lewis said. "I talked to them about life in general. And everything that starts has an end. For me, today, I told my team that this will be my last ride."

1/6 - Before a sellout M&T Bank Stadium crowd that celebrated and saluted LB Ray Lewis in his final home game, the Ravens held the Colts without a touchdown, winning 24-9 in the 2012 Wild Card Playoff. Lewis, in his 17th and final season, finished with 13 tackles and 1 PD in his first game since tearing his triceps on Oct. 14.

1/12 - In what became the fourth-longest game in NFL history, the Ravens outlasted the Broncos, 38-35, in double overtime of the 2012 Divisional Playoff at Denver, producing a thrilling victory that will go down as one of the greatest wins in franchise history. Rookie K Justin Tucker's 47-vard field goal in the second overtime period sent Baltimore into the AFC Championship for the second-straight season. The Ravens tied the contest at 35 with :31 remaining in regulation on a remarkable QB Joe Flacco-to-WR Jacoby Jones 70yard TD bomb, spurring the incredible comeback.

1/20 - The Ravens earned a trip to their second Super Bowl in franchise history, defeating the No. 2-seeded Patriots, 28-13, in the AFC Championship at New England. The Ravens' defense shut out the NFL's No. 1-ranked and highest-scoring offense in the second half, and QB Joe Flacco threw 3 TDs in leading Baltimore to victory.

2/1 - In a ceremony held in New Orleans two days before Super Bowl XLVII, Jonathan Ogden, an 11-time Pro Bowler and the Ravens' first-ever draft pick (fourth overall in 1996), was announced as a 2013 Pro Football Hall of Fame inductee.

2/3 - For the first time in any of the four major pro sports, two head-coaching brothers (John and Jim Harbaugh) faced each other in a championship game. After taking an early 28-6 lead. the Baltimore Ravens needed a goal-line stand to clinch their second World Championship, defeating the San Francisco 49ers, 34-31, in Super Bowl XLVII in New Orleans, LA, at the



For the final time in his legendary career, LB Ray Lewis performed his famous intro dance at M&T Bank Stadium before the 2012 Wild Card win vs. the Colts.

Mercedes-Benz Superdome. The Ravens' "D" delivered the critical stand late in the fourth quarter, overcoming a furious second-half comeback and a 34-minute power outage.

With a 3-TD performance vs. the 49ers, QB Joe Flacco threw 11 TD passes in the postseason, tying the NFL single-postseason record shared by Joe Montana (1989) and Kurt Warner (2008). Flacco and Montana did not throw an INT during those respective postseasons. Flacco finished the game 22-of-33 for 287 yards to produce a 124.2 rating.

In 2012, Flacco also became the first starting QB in NFL history (since 1970 merger) to make the playoffs in each of his first five seasons. Also winning at least one playoff game in each of those postseasons, he compiled nine playoff victories, which tie (Tom Brady) for the most among QBs in the first five seasons of a career.

The Ravens produced one of the most electrifying postseasons in NFL history. Averaging 410.3 yards of offense (134.8 rush & 275.5 pass), Baltimore scored 31.0 points per game while allowing just 22.0. WR Anquan Boldin recorded 22 catches for 380 yards and 4 TDs, while WR Jacoby Jones posted a 29.4 receiving average (5 for 147), catching TDs of 70 and 56 yards. (Jones also had a 108-yard KOR-TD in the Super Bowl.)

The Ravens' defense registered 10 takeaways (6 INTs and 4 FRs), helping produce a +6 overall turnover differential during their playoff run. The unit also posted 9 sacks in four playoff games, including 4.5 by OLB Paul Kruger.

2/5 - Baltimore celebrated the Ravens' Super Bowl XLVII Championship as thousands of fans lined the streets of Charm City and completely filled M&T Bank Stadium for a celebration. Fans also gathered at City Hall and cheered when the Ravens arrived to kick off the parade route with the franchise's second Lombardi Trophy.

6/5 - As guests of President Barack Obama, the Ravens visited The White House and were honored for winning Super Bowl XLVII. Said the President: "Now, I imagine there were times last year when these players were the only ones who knew that they'd make it here to show off this trophy. Because, during the year, they lost player after player to injury; they



WR/RS Jacoby Jones posted a 108-yard KOR-TD to open the second half of Super Bowl XLVII. Jones also added a 56-yard TD catch during the game, helping set a Super Bowl single-game record for most combined yards (290).



QB Joe Flacco was named Super Bowl XLVII MVP in the Ravens' 34-31 win.

dropped four of their last five regular season games. In the playoffs, they trailed Denver by a touchdown with 70 yards and less than a minute to go. ... And then, in the Super Bowl, just when it looked like they had the momentum, the lights went out for a half hour. ... But these Ravens always pulled through."

8/3 - T Jonathan Ogden, an 11-time Pro Bowler and the Ravens' first-ever draft pick (fourth overall in 1996), was inducted into the Pro Football Hall of Fame during a ceremony in Canton, OH. Ogden was presented by Ravens GM and executive VP Ozzie Newsome. Stated Ogden: "[The Ravens were] a new team, and we were new to the city [in 1996]. We were all rookies together. I watched us grow, myself as a player and the fans as an NFL city from infancy to one of – if not the best – football towns in the National Football League, with undoubtedly the best and most passionate fans that I've ever seen, and I want to thank you guys for being that."

9/22 - LB Ray Lewis, the Ravens' all-time leading tackler and second-ever draft choice, was inducted into the team's Ring of Honor during halftime of the 30-9 win over Houston.

12/8 - In a remarkable and most-memorable contest that set NFL records for the most points scored (36) in the last 2:05 of a game and most lead changes (six) in a fourth quarter, the Ravens found a way to beat the Vikings, 29-26. In the span of 121 seconds late in the game, 36 points were scored, including the winning TD by Baltimore with 4 seconds left. That score came when Joe Flacco, who led the game-winning, 5-play, 80-yard drive, hit rookie WR Marlon Brown with a 9-yard TD strike. This wild battle started with a near-blizzard snowfall that made it difficult for QBs to find receivers beyond the line of scrimmage.

12/27 - For their 2013 season production, four Ravens earned Pro Bowl honors: DT Haloti Ngata (fifth), OLB Terrell Suggs (sixth), K Justin Tucker (first) and G Marshal Yanda (third).

12/29 - For the first time since 2008 – the year the Ravens hired John Harbaugh – Baltimore did not make the playoffs, coming one game short with an 8-8 mark and placing third in the AFC North after falling 34-17 in the finale at Cincinnati. Tied 17-17 near the end of the third quarter of the game, Baltimore needed only that win to clinch a postseason berth.



Ray Lewis (above) was inducted into the Ravens' Ring of Honor (detailed on previous page) in 2013, following his incredible 17-year NFL career.

2014

- **1/27** Gary Kubiak was hired as the team's offensive coordinator following the departure of Jim Caldwell, who was named Detroit's new head coach.
- **5/21** M&T Bank and the Ravens announced a 10-year, \$60 million extension of their partnership, which includes the continuation of naming rights to M&T Bank Stadium and an array of community-focused programs, including a new initiative focused on helping at-risk children in Baltimore.
- **10/12** QB Joe Flacco became the fastest player in NFL history (since 1970 merger) to toss 5 TDs (16 minutes and 3 seconds into the game) in the 48-17 victory at Tampa Bay. The Ravens' offense gained 475 yards vs. the Bucs, with the 48 points scored marking the most in Ravens road game history.
- **10/19 -** TE Todd Heap, the Ravens' all-time leader in receiving TDs (41), was inducted into the team's Ring of Honor during halftime of the 29-7 win over Atlanta.
- **12/23** For their 2014 season production, four Ravens earned Pro Bowl honors: OLB Elvis Dumervil (fourth), RB Justin Forsett (first, originally voted a first alternate), LB C.J. Mosley (first, becoming the first Ravens rookie to earn the distinction) and G Marshal Yanda (fourth).
- **12/28** Beating the Browns 20-10, the Ravens produced a 10-6 regular season record en route to earning their sixth playoff berth in seven seasons. The Ravens set then-single-season franchise records by scoring 409 points (including a team-best 206 on the road) and producing 5,838 yards of offense. QB Joe Flacco posted career bests in yards (3,986) and touchdown passes (27). Baltimore tallied the NFL's second-most sacks (49, tied with Philadelphia) and boasted the No. 2 red zone defense (42.6), also allowing the league's sixth-fewest points per game (18.9). P Sam Koch produced the NFL's No. 3 gross average (47.4) and No. 1 net average (43.3), setting the Ravens' single-season records for each.

2015

1/3 - Behind an offensive line that included two rookie starters (LT James Hurst and RG John Urschel), the Ravens won, 30-17, at the host Steelers in a Wild Card matchup, producing their NFL-best 10th playoff victory since 2008. Baltimore's defense was stout, holding Pittsburgh out of the end zone for

three quarters and sacking QB Ben Roethlisberger five times. The win marked Baltimore's first-ever playoff triumph in the Steel City and gave the Ravens their 10th all-time postseason road victory, tying Green Bay (existing since 1919) for the most in pro football history.

- 1/10 In a tense Divisional battle at New England, the Ravens' bid to play in their fourth AFC Championship game in seven seasons came to an abrupt end in Foxborough with a narrow 35-31 defeat to the Patriots. New England erased two 14-point Baltimore leads to win the contest, becoming the first team in NFL history to accomplish the feat.
- **1/20** Marc Trestman was hired as the team's offensive coordinator following the departure of Gary Kubiak, who was named Denver's new head coach.
- **7/28** Constellation and the Ravens announced an agreement to construct a 375-kilowatt (DC) solar generation project at the team's headquarters and training facility in Owings Mills...The roof-mounted solar power system expanded the current energy services relationship...Constellation owns and operates the solar power system, while the Ravens finance the electricity generated by the solar panels from Constellation under a 20-year power purchase agreement...The solar power system went into full operation on May 26, 2016.
- **8/5** The Ravens announced fan experience and gameday enhancements at M&T Bank Stadium, including a \$6.5 million investment in an expansive Wi-Fi system, a revolutionary 3-D video system called *freeD* that shows replays from every possible angle and new safety measures to ease entry into the stadium and ensure top-of-the-line security for everyone.
- **8/18-21** Leading up to their second preseason game at Philadelphia, the Ravens traveled to the City of Brotherly Love for three days of practice at the NovaCare Center against the host Eagles.
- 9/13-10/26 Starting with a season-opening loss at Denver, five of Baltimore's first seven games of the 2015 campaign were on the road, with the Ravens dropping close contests at the Broncos, at Oakland, at San Francisco and at Arizona... The last time an NFL team opened the season playing five of its first seven games on the road was in 2000...That team 16 years prior was the eventual Super Bowl XXXV-winning Ravens...Following the Sept. 13 game at Denver, the Ravens traveled to San Jose, CA, where they stayed and practiced for an entire week at San Jose State leading up to a Week 2 matchup with the Raiders in Oakland...Baltimore also held the Saturday pre-game walk-through at Stanford University.
- **11/22** S Ed Reed, the Ravens' all-time leader in interceptions (61) and NFL's all-time record-holder in INT return yards (1,590), was inducted into the team's Ring of Honor during halftime of the 16-13 win over St. Louis.
- **12/22** For their 2015 season production, four Ravens earned Pro Bowl honors: LS Morgan Cox (first, who was selected in January as a "need" player), OLB Elvis Dumervil (fifth, who was added as an alternate in January), P Sam Koch (first) and G Marshal Yanda (fifth)...Each player represented the Ravens in Hawaii on Jan. 31, 2016.



Legendary safety Ed Reed, who ranks first in NFL history with 1,590 INT return yards, was inducted into the Ravens Ring of Honor in 2015.

2016

1/3 - The Ravens concluded their 5-11 season with a 24-16 defeat at Cincinnati...Baltimore played an NFL-record 14 games decided by 8 points or fewer (tied, 1994 NYG) and posted a season-high (tied, Chi.) seven games decided by 3 points or fewer (4-3 record)...Baltimore had 20 players on Injured Reserve (the NFL's second most), including eight starters, with 12 starters missing a combined 71 games... Additionally, the Ravens played four different starting QBs (Joe Flacco, Matt Schaub, Jimmy Clausen & Ryan Mallett) for the first time in franchise history.

1/16 - Ted Marchibroda, former head coach of the Baltimore Colts and the first head coach in Baltimore Ravens history, passed away peacefully at his home in Virginia at the age of 84...Marchibroda spent 12 seasons as an NFL head coach, including time with the Baltimore Colts (1975-79), Indianapolis Colts (1992-95) and Baltimore Ravens (1996-98). Stated Ravens GM Ozzie Newsome: "Ted is a founding father of the Ravens. He was a tremendous competitor and a tough man with a gentle soul. In a way, he set the Ravens' path. He wanted players who owned what he called 'a football temperament.' Those are players who love all aspects of the game – the mental part, lifting weights, practice and the physicality. That eventually became what we now call 'Playing Like a Raven.' Ted taught me more about football. He was classy in every way."

3/18 - CB Tray Walker, a 2015 fourth-round draft selection, passed away following a serious motorbike accident in Southeast Florida...Walker was involved in the accident on March 17...On March 26, approximately 45 members of the Ravens organization – teammates, coaches and front office staff – joined Walker's family and friends at the 93rd Street Community Baptist Church to celebrate his life.

Said John Harbaugh: "Tray was a young man with a good and kind heart. He was humble and loved everything about being part of the Ravens' team. He loved his teammates, the practice and the preparation, and that showed every day. He was coachable, did his most to improve and worked to

become the best. I'll never forget that smile."

5/10 - For the first time since 2002, the Ravens returned to natural grass on the playing field of M&T Bank Stadium... Baltimore grounds crews removed the artificial Shaw Sports Turf in February and began laying sod in the stadium in early May.

"To me, [playing on grass is] Baltimore," John Harbaugh stated. "It epitomizes what Baltimore is all about, the history of football in Baltimore. A Baltimore football team should be playing on a grass field, ultimately. It's a recognition of that. I like the grass. I think it's the AFC North, it's the Baltimore Ravens – it just seems right."

9/17 - At the age of 65, Clarence Brooks, the Ravens' longest-tenured assistant coach, passed away at a hospital in Weston, Fla., following a battle with esophageal and stomach cancer...The beloved Brooks – referred to by most as "C.B." – originally joined the organization in 2005 and served 11 seasons as defensive line coach...The following day (9/18), Baltimore played at Cleveland and rallied from 20 points down to beat the Browns, 25-20.

11/6 - With the Ravens' 21-14 victory over the Pittsburgh Steelers, head coach John Harbaugh (81) surpassed Brian Billick (80) for the most regular season wins by a head coach in team history.

11/10 - Baltimore debuted an all-purple uniform as part of the NFL's "Color Rush" game for the Week 10 matchup against the Cleveland Browns...The Ravens won, 28-7, in a game that was played on Thursday Night Football at M&T Bank Stadium...Unlike the purple jerseys the Ravens typically wear, the Color Rush uniforms (shown on WR Steve Smith Sr. below) displayed gold numbers and stripes on the pants.

11/20 - With 93,056 fans watching at Dallas' AT&T Stadium, the Ravens played in front of the largest crowd in their franchise's history...The Cowboys emerged victorious, however, 27-17.



WR Steve Smith Sr. seen above in the Ravens' all-purple "Color Rush" uniforms for the 11/10/16 game vs. Cleveland, which the Ravens won, 28-7.

12/20 - For their 2016 season production, seven Ravens earned Pro Bowl honors: LS Morgan Cox (second, who was selected in January as a "need" player), FB Kyle Juszczyk (first), LB C.J. Mosley (second), K Justin Tucker (second), S Eric Weddle (fourth, who was added as an alternate in January), G Marshal Yanda (sixth) and C Jeremy Zuttah (first, who was added as an alternate in January)...These players represented the Ravens in Orlando on Jan. 29, 2017.

2017

1/1 - For the 12th time in the past 14 seasons, the Ravens boasted a Top 10 defense and became one of three teams — Den. & Sea. — to finish ranked in the NFL's Top 10 in each of the past three years (2014-16)...The Ravens' defense ranked seventh overall (322.1 ypg) after the team played its final game of the season at Cincinnati (27-10 defeat) on New Year's Day.

Additionally, WR Steve Smith Sr. played in the final game of his storied 16-year NFL career, capping one of the greatest runs by a receiver in league history...Smith Sr. finished with the seventh-most receiving yards (14,731) in NFL history and with 1,031 receptions (12th in league annals).

Producing arguably the best season ever by a kicker, All-Pro K Justin Tucker connected on 38 of 39 FGAs (lone miss was a block), posting the then-fifth-best percentage in NFL single-season history...In addition to making 35-straight FGs at one point (tied for the fifth-best streak ever at the time), Tucker's 38 FGs ranked No. 1 in the league, while an NFL single-season record 24 of his 38 FGs came from 40 yards or beyond.

1/13 - David Modell, the son of Art, passed away after battling cancer for almost two years. Modell, 55, served as president of the Ravens from the team's beginning in 1996 through the Super Bowl XXXV championship in 2000 and continued in that capacity until 2004. From the selection of the team name and colors, to the move to M&T Bank Stadium in 1998, to the hiring of Brian Billick, David coordinated the efforts as team president. His fingerprints are still present on many of what have become Ravens favorites and traditions.



In January of 2017, the Ravens announced a three-year, \$120 million selffunded investment that will enhance the fan experience at M&T Bank Stadium, including the addition of new 4K ultra-high definition video displays.

1/31 - The Ravens announced a three-year, approximately \$120 million self-funded investment that enhanced the fan experience at M&T Bank Stadium...Improvements included new 4K ultra-high definition video displays, escalators and elevators to the upper deck, a new sound system, upgraded kitchen facilities and club level enhancements...In January, the Ravens also launched a \$45 million construction project to upgrade their Owings Mills training facility (the Under Armour Performance Center).

JULY/AUG. - Due to renovations and construction at the Under Armour Performance Center, for just the second time in team history, the Ravens did not have fans attend training camp...The other occurrence came in 2011 following the NFL lockout...However, Baltimore still held three free and open stadium practices for fans to attend in 2017 (two at M&T Bank Stadium and one at Navy-Marine Corps Memorial Stadium in Annapolis).

9/23 - The Ravens, playing in their first-ever international game, lost, 44-7, to the Jaguars in front of 84,592 fans at London's Wembley Stadium...It marked the third-largest crowd to ever watch a Ravens' game.

10/26 - In front of a national audience on Thursday Night Football, the Ravens notched the franchise's 200th victory (regular season & playoffs combined) with a dominating 40-0 performance vs. Miami at M&T Bank Stadium.

11/19 - Baltimore posted its third shutout of the season and first-ever win at historic Lambeau Field by defeating the Packers, 23-0...The Ravens became the first team to register three shutouts in a single season since the 2003 Patriots and recorded their 13th overall in franchise history (most in the NFL, tied with NE, since their 1996 inception).

12/19 - For their 2017 season production, three Ravens earned Pro Bowl honors: LB C.J. Mosley (third), OLB Terrell Suggs (seventh) and S Eric Weddle (fifth)...These players represented the Ravens in Orlando on Jan. 28, 2018.

12/31 - Winning six of its last nine games, Baltimore finished second in the AFC North with a 9-7 record in 2017, falling one game short of earning a playoff berth (lost on tiebreaker) for the seventh time in John Harbaugh's 10-year tenure.

All the Ravens needed to make the 2017 playoffs was a home win over Cincinnati in Week 17 (Dec. 31)...However, Baltimore's hopes were dashed when the Bengals produced a 49-yard touchdown pass on fourth-and-12 with just 44 seconds remaining to earn a hard-fought, 31-27 victory that closed out the Ravens' season in heartbreaking fashion.

The Ravens produced NFL bests in INTs (22), takeaways (34) and shutouts (3 – the most in a season since the 2003 Patriots)...Baltimore's +17 turnover differential ranked No. 1 in the NFL, while its defensive passer rating (72.4) and 5 defensive TDs (tied with Det. & Phi.) were each second best. Over the season's last nine games, Baltimore scored the

Over the season's last nine games, Baltimore scored the NFL's second-most points per contest (29.4)...During this span, the Ravens also ranked No. 1 in fewest giveaways (5) and No. 2 in sacks allowed (10).

Football Outsiders tabbed Baltimore's special teams as the NFL's No. 1 overall unit in 2017...The Ravens' ranking was the NFL's eighth highest in a season since 1986...In the annual ST report from senior writer Rick Gosselin, Baltimore finished No. 4 and has ranked in the Top 5 for six-straight seasons.



The night before Super Bowl LII, it was announced that LB Ray Lewis would be inducted into the Pro Football Hall of Fame Class of 2018. In the picture above, Lewis is fitted for his HOF gold jacket.

2018

- 1/9 Don "Wink" Martindale was hired as the Ravens' new defensive coordinator following the retirement of Dean Pees.
- 1/21 Ravens TE Benjamin Watson, Panthers TE Greg Olsen and Texans DE J.J. Watt were named the three finalists for the prestigious 2017 Walter Payton NFL Man of the Year Award. (Watt was eventually named the winner on Feb. 3.)
- 2/3 In a ceremony held in Minneapolis the night before Super Bowl LII, Ray Lewis, a 13-time Pro Bowler and the Ravens' second-ever draft pick (26th overall in 1996), was announced as a 2018 Pro Football Hall of Fame inductee.
- 2/13 It was announced that the Ravens and Bears would play on Aug. 2 in the annual Hall of Fame Game to kick off the 2018 Pro Football Hall of Fame Enshrinement Week in Canton, OH.
- 5/17 The Ravens introduced their new Flock Friendly Fare, dramatically reducing pricing on gameday concessions to further enhance the fan experience at M&T Bank Stadium.

In total, 21 of the most popular menu items were reduced, creating up to 53 percent savings on a single item and a 33 percent average price reduction.

"We constantly ask our fans for feedback, and the price of concessions has regularly been discussed," Ravens president Dick Cass stated. "We listened, and we have made adjustments. This price reduction, along with the \$120 million we've invested in stadium enhancements over the last three years, will make our gameday experience better."

Of all the items receiving reductions, 12 included food options, while nine beverage items reduced in cost. The menu also included a \$5 domestic beer (12 ounces) option for the first time ever.

7/12 - The Ravens announced an enhanced ticketing process, providing fans a simple, smart and secure way to enter games at M&T Bank Stadium...Beginning in 2018, traditional paper tickets were no longer used. Instead, the following two options were implemented:

Ravens season ticket holders received a PSL Owner Season Ticket card – much like a credit card – to enter the stadium. Or, fans could now access tickets via their smartphone by using the Ravens Mobile App.

- 8/2 For the first time in team history, the Ravens played in the annual Pro Football Hall of Fame game in Canton, OH... Baltimore bested the Bears, 17-16, just two nights prior to LB Ray Lewis' Hall of Fame induction.
- 8/4 LB Ray Lewis, a 13-time Pro Bowler and the Ravens' second-ever draft pick (26th overall in 1996), was inducted into the Pro Football Hall of Fame during a ceremony in Canton, OH. Lewis was presented by his daughter, Diaymon. Stated Ravens longtime GM/EVP Ozzie Newsome, who drafted Lewis in 1996: "For 17 years, we could point to No. 52 and tell the other players: 'Follow his lead. Practice like Ray practices. Prepare like Ray prepares. Be a great teammate like him.' It was our privilege to have him as a Raven. We are all better for having him here. His play on gamedays speaks for itself. Even in that small group who have the honor of being a Hall of Famer, Ray stands out. When you talk about the great players of all time, no matter position, he is among the greatest of the great."
- 8/6-9 Prior to their second preseason game vs. the Rams, Baltimore hosted Los Angeles for several joint practices at the Under Armour Performance Center.
- 8/17-20 Leading up to their third preseason game at Indy, the Ravens traveled to the Hoosier State for three days of practice at Grand Park Sports Campus in Westfield, IN.
- 10/14 The Ravens dominated the Titans in a 21-0 shutout at Nissan Stadium...Baltimore's "D," under first-year coordinator Don Martindale, set a team record with 11 sacks...Tennessee produced just 106 total yards, marking the second fewest ever allowed by a Ravens' defense (this figure included 51 net passing yards, which set a new singlegame Baltimore record at the time)...Baltimore also became the first team since the 1934 Lions to not allow a TD after halftime in each of its first six games of a season.



Baltimore produced a franchise-record 11 sacks during a 21-0 shutout of the Titans in Tennessee (Oct. 14).

11/18 - In a 24-21 home win over Cincinnati, Baltimore produced the then-fifth-most rushing yards (267, tied) in franchise history....Rookies QB Lamar Jackson (117) and RB Gus Edwards (115) each rushed for over 100 yards, marking the first time in NFL history that a team had a rookie QB & RB each surpass 100 rushing yards in a game (Jackson's 117 also stand as the most in league history by a QB in his starting debut)...Filling in for injured Joe Flacco (hip), Jackson completed 13 of 19 passes for 150 yards, 0 TDs and 1 INT.

11/25 - John Harbaugh notched his 100th regular season win as head coach of the Ravens in a 34-17 victory over Oakland at M&T Bank Stadium.

12/18 - The NFL announced that three Ravens were voted to the Pro Bowl for their outstanding performances during the 2018 season: LB C.J. Mosley (fourth), S Eric Weddle (sixth) and G Marshal Yanda (seventh)...DT Brandon Williams was later added to the squad on Jan. 15 after originally being selected as an alternate.

12/30 - Winning six of its last seven games – all with QB Lamar Jackson as the starter - Baltimore (10-6) captured its first AFC North Division title since 2012 (and fifth ever) by beating Cleveland, 26-24, at M&T Bank stadium...The Ravens earned a playoff berth for the seventh time during head coach John Harbaugh's 11-year tenure, returning to the postseason for the first time since 2014.

In 2018, the Ravens produced the NFL's No. 1 defense, allowing 292.9 yards per game...Baltimore permitted the league's second-fewest points per game (17.9), behind Chicago's 17.7...The Ravens ranked No. 1 in total defense for the second time (2006) in team history and produced a Top 10 defense for the eighth time during Harbaugh's 11 seasons.

Boasting the NFL's No. 2 rushing attack (152.6 ypg), the Ravens racked up the then-second-most rushing yards (2.441) in franchise history...Baltimore also produced a thenfranchise-record 5,999 total yards...Over the team's final seven games (with Jackson as starter), the Ravens piled up an NFL-high 1,607 rushing yards (229.6 ypg), with Seattle (1,190) rushing for the next-highest total.

Baltimore was one of two teams (Pittsburgh) to rank in the NFL's Top 10 in both total defense (first) and total offense (ninth)...Prior to 2018, this feat had never been accomplished by a Ravens team.

2019

1/6 - Baltimore fell at home in the Wild Card round, 23-17, to the Los Angeles Chargers...LAC then lost at eventual Super Bowl Champion New England in the Divisional round...Lamar Jackson (21) became the youngest QB to ever start an NFL postseason game.

1/11 - Greg Roman was promoted to be the team's offensive coordinator, succeeding Marty Mornhinweg.

2/2 - In a ceremony held in Atlanta the night before Super Bowl LIII, Ed Reed, a nine-time Pro Bowler and the Ravens' all-time leader in INTs (61), was announced as a 2019 Pro Football Hall of Fame inductee.



S Ed Reed became the third "homegrown" Raven (T Jonathan Ogden - 2013 & LB Ray Lewis - 2018) to be inducted into the Pro Football Hall of Fame.

3/15 - Eleven-year special teams coordinator/associate head coach Jerry Rosburg announced his retirement...Chris Horton was named Baltimore's new special teams coach.

8/3 - S Ed Reed, a nine-time Pro Bowler and the Ravens' top draft pick (24th overall) in 2002, was inducted into the Pro Football Hall of Fame during a ceremony in Canton, OH.

Stated Reed, during his 36-minute induction speech: "Baltimore, I love that city. You all are the reason why I did it so hard, why I gave so much on that football field."

8/4-7 - Prior to their first preseason game vs. the Jaguars, Baltimore hosted Jacksonville for several joint practices at the Under Armour Performance Center.

8/19-21 - Prior to their third preseason game at Philadelphia, the Eagles hosted the Ravens for several joint practices at the NovaCare Complex.

9/8 - Setting team records for the most points (59) and vards (643) in a game, the Ravens won spectacularly in their season opener at Miami, drubbing the Dolphins, 59-10...Baltimore set an NFL record for most points (42) in the first half of a season opener while establishing a team mark for scoring in any half...QB Lamar Jackson produced a perfect passer rating (158.3), throwing a team-tying-record 5 TDs and completing 17 of 20 passes for 324 yards.

9/29 - Brian Billick, the first coach in Ravens history to win a Super Bowl (2000 season), was inducted into the team's Ring of Honor at halftime of the game against the Browns... Billick led Baltimore to four playoff berths in nine seasons (1999-2007), producing an 85-67 overall record, including a 13-3 mark in 2006.

10/6 - The Ravens stopped the Steelers, 26-23, in overtime, at Heinz Field when K Justin Tucker nailed a 46-yard FG with 5:26 left in the extra period...Entering the contest, Baltimore had lost two in a row, but with this victory, kicked off what would become a franchise-record 12-game winning streak during the 2019 regular season.

12/12 - The Ravens clinched a second-consecutive AFC North title when they overwhelmed the Jets, 42-21, at M&T Bank Stadium on Thursday Night Football...For the first time in team history, the Ravens improved to 12-2, with QB Lamar Jackson throwing 5 TD passes and breaking the single-

season NFL record for rushing yards by a QB (Michael Vick - 1,039 in 2006).

12/17 - The NFL announced that 12 Ravens were voted to the Pro Bowl, tying the 1973 Dolphins for the most-ever selections on an initial Pro Bowl roster: TE Mark Andrews (first), LS Morgan Cox (third), CB Marlon Humphrey (first), RB Mark Ingram II (third), QB Lamar Jackson (first), OLB Matthew Judon (first), CB Marcus Peters (third), FB Patrick Ricard (first), T Ronnie Stanley (first), S Earl Thomas III (seventh), K Justin Tucker (third) and G Marshal Yanda (eighth)...T Orlando Brown Jr. (first) was later added to the squad after originally being selected as an alternate, giving the Ravens 13 All-Stars, which tied the 2007 Cowboys for the most-ever selections on a Pro Bowl roster.

12/22 - The Ravens clinched homefield advantage for the AFC playoffs and their first-ever No. 1 playoff seed by winning their 11th-consecutive game in a 31-15 victory at the Browns.

12/29 - With a 28-10 home victory over Pittsburgh in Week 17, Baltimore set a team record by winning its 12th-straight game and finished the season with a franchise-best 14-2 record (which also was the NFL's best mark in 2019).

The Ravens finished the regular season ranking No. 1 in points (33.2) and rushing yards (206.0) per game, while they were No. 2 in total yards (407.6)...Baltimore became the first team ever to average 200 passing and 200 rushing yards per game...The Ravens set a new NFL single-season rushing record (3,296 yards), besting the 1978 Patriots' 3,165... Baltimore set season team records for TDs (64), points (531), net yards (6,521), first downs (386) and fewest turnovers (15). QB Lamar Jackson accounted for a league-high 43 total TDs, including a league-best and franchise-record 36 passing scores...Jackson also rushed for 1,206 yards (sixth most in the league), setting a new NFL single-season record by a QB...TE Mark Andrews had 10 receiving TDs, ranking No.1 among NFL tight ends and tying WR Cooper Kupp for second by all players...RB Mark Ingram II posted 15 total TDs, tying Ray Rice's 2011 single-season team record and ranking fourth overall in the NFL.

Baltimore allowed the NFL's third-fewest points (17.6) and fourth-fewest net yards (300.6) per game. The Ravens notched the league's No. 5 run "D" (93.4 ypg) and were No. 6



In 2019, led by QB Lamar Jackson and RB Mark Ingram II, the Ravens set a new NFL single-season rushing record (3,296 yards), besting the 1978 Patriots' 3,165.



John Harbaugh became the first Ravens coach to take home AP NFL Coach of the Year honors following the 2019 season.

vs. the pass (207.2 ypg)...During their 12-game winning streak (starting in Week 5), the Ravens allowed the NFL's fewest yards (268.9) and points (15.2) per game...Baltimore allowed just 18 TDs (a league low) in its final 12 games, also scoring 6 defensive TDs of its own during this span.

2020

1/11 - Baltimore fell at home in the Divisional round, 28-12, to the Tennessee Titans, who advanced to play Kansas City (the eventual Super Bowl Champions) in the AFC Championship.

2/1 - It was a huge night for the Ravens at the annual NFL Honors ceremony, as John Harbaugh (*AP* Coach of the Year), Lamar Jackson (*AP* NFL MVP) and Greg Roman (*AP* Assistant Coach of the Year) took home three of the night's top accolades...Jackson became the NFL's second-ever unanimous MVP (Tom Brady, 2010), also producing the Ravens' first-ever NFL MVP...Harbaugh and Roman also became the first-ever Ravens to win their respective awards.

2/29 - At the 50th Annual NFL 101 Awards, held in Kansas City, MO, John Harbaugh and QB Lamar Jackson were named the 2019 AFC Coach of the Year and AFC Offensive Player of the Year, respectively.

3/6 - At the annual Maxwell Club Awards ceremony, held in Atlantic City, NJ, QB Lamar Jackson was named the Bert Bell Professional Player of the Year, and John Harbaugh received the Greasy Neale Professional Coach of the Year Award for their outstanding 2019 seasons.

3/11 - Ravens G Marshal Yanda announced his retirement from the NFL...A 13-year veteran, Yanda played in 177 regular season games, all with Baltimore, tying T Jonathan Ogden for the most by an offensive lineman in team history...Including playoffs (14 games), Yanda saw action in 191 total games, which are the most ever by a Ravens' offensive lineman... During the ceremony, it was announced by Ravens EVP & GM Eric DeCosta that Yanda would enter the Ravens' Ring of Honor at a future date.

3/16 - Ravens employees at the team's Owings Mills training facility (the Under Armour Performance Center) and M&T Bank Stadium began working from home in the midst of the COVID-19 global pandemic...For several months, extending into late June and early July, nearly all team operations were

conducted remotely...This included the NFL's offseason program, which was held virtually via Zoom meetings... Additionally, for the first time in league history, the NFL Draft (April 23-25) was conducted virtually from personnel staff and coach homes all around the country, with NFL leadership setting up personal offices and broadcasting rooms to carry out the selection of players.

- **6/8** John Harbaugh and his coaching staff returned to the Under Armour Performance Center for the first time in nearly three months...Throughout the offseason, coaches conducted virtual training and meeting sessions with players prior to training camp due to the COVID-19 pandemic.
- **7/15** With NFL/NFLPA protocols prohibiting teams from having fans at training camp due to the COVID-19 pandemic, the Ravens announced that they would not be able to host fans during their 2020 training camp.
- **8/10** The Stephen and Renee Bisciotti Foundation and the Ravens jointly distributed \$1 million to support social justice reform throughout the Baltimore community...A committee of current and former Ravens players determined which Baltimore-area organizations would receive the funds, with 28 total programs ultimately chosen.
- **8/24** After consulting with government officials and public health experts, the Ravens announced that, due to the COVID-19 pandemic, they would not host fans at M&T Bank Stadium for at least the initial part of the 2020 season.
- **10/23** The Ravens received approval from Maryland Governor Larry Hogan and Baltimore City Mayor Bernard "Jack" Young to host approximately 4,000 fans for the Nov. 1 game vs. Pittsburgh.
- 11/16 After consulting with the offices of Maryland Governor Larry Hogan and Baltimore Mayor Bernard "Jack" Young, in addition to public health officials, the decision was made not to host fans for the Nov. 22 game vs. Tennessee...In giving the matter careful consideration, due to the rise of Maryland's COVID-19 infection rate and increased hospitalizations, the Ravens made this decision in an effort to protect the wellbeing and safety of the Baltimore community...Baltimore would not host fans at M&T Bank Stadium for the remainder of the 2020 season.
- 11/30 The NFL announced that the Ravens' game at Pittsburgh (originally scheduled for Thanksgiving Night) was moved to Wednesday, Dec. 2, at 3:40 p.m. due to the emergence of multiple COVID-19 cases in the Ravens organization... Additionally, it was announced that the Week 13 game vs. Dallas would be moved to Tuesday, Dec. 8 at 8:05 p.m.... During that Steelers game, which Baltimore dropped, 19-14, nine starters (including QB Lamar Jackson and six other Pro Bowlers) were absent due to COVID-19.
- **12/21** Seven Ravens were voted to the Pro Bowl for their standout performances during the 2020 season: T Orlando Brown Jr. (second), DE Calais Campbell (sixth), LS Morgan Cox (fourth), CB Marlon Humphrey (second), OLB Matthew Judon (second), FB Patrick Ricard (second) and K Justin Tucker (fourth) were selected to the AFC squad.

2021

1/3 - With a 38-3 victory at Cincinnati in Week 17, Baltimore clinched its third-straight playoff berth and the ninth overall during head coach John Harbaugh's 13-year tenure.

The 2020 Ravens' rushing attack finished No. 1 in the NFL (191.9 ypg) and produced the third-most yards (3,071) in a 16-game NFL season...Baltimore had three players — QB Lamar Jackson (1,005), RB J.K. Dobbins (805) & RB Gus Edwards (723) — rush for over 700 yards each, while Jackson became the first QB in NFL history to surpass the 1,000-yard rushing milestone in multiple seasons...Dobbins set a Ravens' rookie record by scoring 9 TDs (all rushing), including at least 1 TD in his final six games to close out the regular season... Dobbins' 6.01 ypc average ranked No. 1 among all NFL RBs, while Jackson's 6.32 ypc average was No. 1 overall...TE Mark Andrews had 58 catches for 701 yards and 7 TDs, becoming the first TE in Ravens history with multiple seasons of at least 700 receiving yards and 7 receiving TDs.

Baltimore allowed the NFL's second-fewest points (18.9) and seventh-fewest yards (329.8) per game...The Ravens also owned the No. 2 third-down defense (34.0%) and produced a league-high 25 FFs...CB Marlon Humphrey led the NFL with a Ravens' single-season record 8 FFs, also registering a teamhigh 11 PD...CB Marcus Peters tied (two players) to produce the NFL's third-most takeaways (4 INTs & 2 FRs), while rookie LB Patrick Queen posted a team-high 105 tackles, becoming the NFL's only defender with at least 70 tackles, 3 sacks, 2 FFs, 2 FRs, 1 INT and 1 defensive TD.

- 1/10 Baltimore prevailed, 20-13, in the Wild Card round at Tennessee...The Ravens trailed 10-0 in the first quarter, but overcame that deficit to produce the largest comeback in postseason franchise history...Baltimore's 236 rushing yards marked the most in franchise playoff history.
- 1/16 The Ravens fell, 17-3, at second-seeded Buffalo in the Divisional Playoff...QB Lamar Jackson suffered a concussion on the final play of the third quarter, and backup QB Tyler Huntley, and undrafted rookie free agent, was forced into action to attempt a comeback.
- **5/4** In a letter to PSL Owners, the Ravens announced their intentions to have a full capacity at M&T Bank Stadium during the 2021 season: "We are optimistic that we will have a full stadium of fans this season. We will continue to work diligently with state and local agencies to prepare to host fans safely."
- **6/3** Ravens owner Steve Bisciotti and his wife, Renee, announced that they would honor Ozzie Newsome the Ravens' longtime personnel executive and Pro Football Hall of Famer by making a \$4 million gift in his name to Maryland's Historically Black Colleges and Universities (HBCUs)...Through The Stephen and Renee Bisciotti Foundation, the \$4 million donation will create the Ozzie Newsome Scholars Program, which will fund scholarships for Baltimore City Public Schools graduates who attend an HBCU in Maryland.
- **8/18-19** Leading up to their second preseason game at Carolina, the Ravens and Panthers held two days of joint practices at Wofford College in Spartanburg, SC.

8/28 - The Ravens rolled into the NFL record books by winning their 20th consecutive preseason game, 37-3, over Washington at FedExField...Baltimore's streak surpassed the 19 straight preseason games won by the Green Bay Packers (1959-62), coached by the legendary Vince Lombardi.

9/12 - K Justin Tucker converted a 66-yard game-winning FG as time expired at Detroit, giving Baltimore a 19-17 victory... Tucker surpassed K Matt Prater's 64-yarder in 2013 as the longest FG made in NFL history.



K Justin Tucker booted an NFL-record 66-yard FG to help Baltimore beat Detroit.

10/3 - With 102 yards on the ground in a 23-7 win at Denver, Baltimore rushed for 100+ yards in its 43rd-straight game, tying (Pittsburgh, 1974-77) for the longest streak in profootball history.

10/11 - In a 31-25 OT win at home against Indianapolis on Monday Night Football, QB Lamar Jackson threw for a singlegame franchise-record 442 yards...In the contest, Jackson also passed for 4 TDs and completed 86% of his passes (37-of-43), becoming the first player in NFL history to pass for 400 yards with an 85%-or-better completion percentage...Adding 62 yards on the ground, he became the first player in NFL history to post 400 yards passing, 4 TD passes, 0 INTs and at least 50 yards rushing in a single game.

TE Mark Andrews posted a Ravens' tight end single-game record 147 receiving yards, while his 11 receptions tied (Dennis Pitta in 2016) a previous single-game high for a Baltimore TE...Andrews also became the first NFL player since the 1970 merger to record 2 receiving TDs and 2 two-point conversions in a game.

During halftime of the game, former DT Haloti Ngata, a five-time Pro Bowler and two-time first-team All-Pro, was inducted into the Ravens Ring of Honor.

10/17 - With a 34-6 win over the LA Chargers at M&T Bank Stadium, QB Lamar Jackson surpassed Hall of Famer Dan Marino to become the first QB in league history to reach 35 career victories before the age of 25.

12/22 - Five Ravens were voted to the Pro Bowl for their standout performances in 2021: TE Mark Andrews (second), WR/RS Devin Duvernay (first), QB Lamar Jackson (second), FB Patrick Ricard (fourth), K Justin Tucker (fifth).

2022

1/9 - After starting the season with an AFC-best 8-3 record, the Ravens dropped their last six games – five of which came by a combined 8 points...With a final 8-9 mark, Baltimore missed the playoffs for the first time in four seasons and for just the fifth time during head coach John Harbaugh's 14-year tenure...Ravaged by injuries throughout the year, projected 2021 starters missed a combined 114 games due to injury/illness, with a total of 19 players finishing the season on Injured Reserve...Despite facing consistent adversity, the Ravens continuously fought and remained in playoff contention entering their Week 18 game vs. Pittsburgh...For the season, Baltimore's offense ranked No. 6 in total yards (378.8 ypg) and posted the No. 3 rush attack (145.8 ypg).

1/27 - Mike Macdonald was hired as the Ravens' new defensive coordinator following the departure of Don "Wink" Martindale...Macdonald re-joined the Ravens after spending 2021 as Michigan's defensive coordinator...Prior to his time with the Wolverines, he spent seven seasons (2014-20) as an assistant coach in Baltimore.

4/1 - Longtime sports executive Sashi Brown became the Ravens' new team president, following the retirement of Dick Cass, who held the position for 18 seasons (2004-21)... Throughout his Ravens career, Cass made an indelible impression while guiding every facet of the organization... When Steve Bisciotti became the team's majority owner in 2004, his first hire was naming Cass as president...For the nearly two decades after that, Cass provided a wealth of business knowledge, legal and negotiating expertise, philanthropic principles, and a calm and consistent leadership style.



Sashi Brown (right) became the Ravens' third-ever team president following the retirement of Dick Cass (left), who held the role for 18 seasons (2004-21).

5/19 - Ravens P Sam Koch announced his retirement as an NFL player and joined the Ravens' coaching staff as a special teams consultant...A 16-year veteran, Koch appeared in a franchise-record 256 regular season games — 239 of which came consecutively from 2006-20 (also a team record)...He produced franchise records in punts (1,168), punt yardage (52,868), career gross average (45.3), career net average (39.7) and punts inside the 20 (453)...His 1,168 career punts are the most by one player with a single team in NFL history.

5/23 - Several members of the Ravens' Super Bowl XXXV team – including Brian Billick, Ray Lewis, Shannon Sharpe, Rod Woodson, Tony Siragusa, Trent Dilfer, Jamal Lewis, Marvin Lewis and Jack del Rio – appeared together on stage at the Joseph Meyerhoff Symphony Hall in Baltimore, MD... The ticketed event, dubbed, "A Championship Celebration," was open to fans and filmed by NFL Films as part of a future ESPN 30 for 30 documentary.

6/21-6/22 - Ravens OLB Jaylon Ferguson (a 2019 third-round pick) and Ravens Legend DT Tony Siragusa both died unexpectedly, marking one of the most somber 24 hours in franchise history.

Said John Harbaugh on Ferguson: "Jaylon was a goodhearted, gentle person who loved his family and his team. He was a joy to talk with and be around every day. You always wanted to see and talk to 'Ferg.'"

Said Steve and Renee Bisciotti on Siragusa: "He was a special person and clearly one of the most popular players in Ravens history. Tony's larger-than-life personality made an enormous impact on our organization and throughout the Baltimore community."

7/16 - The Ravens and M&T Bank Stadium hosted "The Charm City Match," a preseason soccer game between English Premier League clubs Arsenal and Everton.

9/18 - In a Week 2 game vs. Miami, QB Lamar Jackson (119 rushing yards) eclipsed the century mark in rushing yards for the 11th time in his career, surpassing Michael Vick for the most 100-yard rushing games by a QB in NFL history.

WR Devin Duvernay recorded the first opening-game KOR-TD (103 yards) in franchise history.

10/23 - Over 50 members of the Ravens' Super Bowl XLVII-winning team gathered on the field before kickoff of the 23-20 win against Cleveland to celebrate the 10-year anniversary of the franchise's second world championship.

11/1 - The Ravens agreed to terms with the Chicago Bears on a trade for ILB Roquan Smith, in exchange for ILB A.J. Klein and 2023 second- and fifth-round draft picks.

12/4 - G Marshal Yanda, an eight-time Pro Bowler who spent his entire 13-year career in Baltimore, was inducted into the Ravens Ring of Honor at halftime of the 10-9 win over Denver.

12/11 - With his 42-yard FG in the first quarter of the 16-14 win at Pittsburgh, K Justin Tucker surpassed K Matt Stover (1,464) for the most points scored in franchise history.

12/17 - With a 53-yard FG in the Week 15 game at Cleveland, K Justin Tucker surpassed K Matt Stover (354) for the most field goals made in franchise history.

12/21 - Six Baltimore Ravens were initially voted to the Pro Bowl for their standout performances during the 2022 season: TE Mark Andrews (third), WR/RS Devin Duvernay (second), CB Marlon Humphrey (third), FB Patrick Ricard (fourth), ILB Roquan Smith (first) and K Justin Tucker (sixth)... QB Tyler Huntley (first) was later named a replacement.

2023

1/4 - The Ravens renewed their lease at M&T Bank Stadium, keeping them in Baltimore playing home games at the venue through at least the end of the 2037 NFL season... The agreement between the Ravens and Maryland Stadium Authority, which will provide opportunities to expand the economic impact of games and other year-round activities at the stadium, was presented to the Maryland Board of Public Works and received unanimous approval...The deal included two five-year options to extend the lease beyond 2037.

1/8 - Baltimore finished with a 10-7 regular season record, clinching a playoff berth and the AFC's No. 6 seed despite QB Lamar Jackson (knee) missing the season's final six games and losing both starting WRs – Rashod Bateman (foot, 10/27) and Devin Duvernay (foot, 12/20) – to season-ending injuries.

Baltimore boasted a Top 5 defense in multiple categories, including the NFL's No. 3 unit in points allowed per game (18.5)...The Ravens were also third against the run (92.1) and in defensive red zone TD% (46.4), while finishing fourth on third down (34.9%)...Baltimore allowed the NFL's ninth-fewest yards per game (324.3), tied with Tampa Bay.

Baltimore produced the NFL's No. 2 rush offense (160.0 ypg) and No. 3 yards-per-carry average (5.17), while also totaling an NFL-high 12 games with at least 150 rushing yards.

1/11 - The Ravens signed ILB Roquan Smith to a contract extension, agreeing to a five-year deal with the star linebacker who arrived in a 2022 mid-season trade from Chicago.



Roquan Smith (above) earned his first-career Pro Bowl nod and was named first-team All-Pro after being acquired by Baltimore in a 2022 mid-season trade.

1/12 - Music legends Billy Joel and Stevie Nicks announced one unforgettable evening of live music at M&T Bank Stadium in Baltimore, MD, on Saturday, Oct. 7, 2023...The spectacular one-night show marks the first time the two have performed on the same stage in Maryland.

1/19 - The Boys & Girls Clubs of Metropolitan Baltimore (BGCMB) announced it received a \$20 million commitment from the Ravens and The Stephen and Renee Bisciotti Foundation to create the Baltimore Ravens Boys & Girls Club at Hilton Recreation Center.

- **2/1** On National Girls and Women in Sports Day, the Ravens and Under Armour announced their partnership with Frederick County Public Schools (FCPS) to provide grant funding and uniforms for the development of high school girls' flag football programs in the fall of 2023.
- **2/5** The "Bullies of Baltimore" 30 for 30 documentary aired on ESPN, highlighting the Ravens' Super Bowl XXXV-winning team and some of its special characters.
- **2/9** DE Calais Campbell was selected as the winner of the 2022 Art Rooney Sportsmanship Award at the annual NFL Honors Awards Show, held in Phoenix, Ari.
- **2/14** Todd Monken was hired as the Ravens' offensive coordinator following the departure of Greg Roman... Monken joined the staff after serving as the University of Georgia's offensive coordinator/quarterbacks coach for three seasons (2020-22), helping guide the Bulldogs to backto-back national championships...He joined the Ravens with 34 years of coaching experience, including eight in the NFL and four coordinating NFL offenses.
- **4/20** M&T Bank and the Ravens reached an agreement to extend their strategic partnership for another 10 years beyond the current contract, which was set to expire after the 2027 season...This marked the second time M&T and the Ravens extended their partnership, which began as a 15-year agreement in 2003...The two sides also announced in May 2014 a 10-year extension that took the partnership through the 2027 NFL season...With five more seasons remaining on that contract, the latest agreement extends the partnership through 2037.
- **4/27** The Ravens agreed to terms on a five-year contract extension with QB Lamar Jackson, keeping him under contract through the 2027 season, executive vice president & general manager Eric DeCosta announced.



Lamar Jackson (above), the 2019 unanimous MVP, is one of six QBs in NFL history to notch at least 10,000 passing yards and 4,000 rushing yards in a career.

5/10 - The NFL announced that the Ravens will travel to London to play the Tennessee Titans in Week 6 (Oct. 15) of the 2023 season...The game, which is scheduled to kick off at 9:30 a.m. ET, will be held at Tottenham Hotspur Stadium and televised on the NFL Network.

2022 HONOR ROLL

TE MARK ANDREWS

Pro Bowl



DE CALAIS CAMPBELL

- Art Rooney Sportsmanship Award
- AFC Special Teams Player of the Week (Week 14 at Pit.)

S CHUCK CLARK

• Ravens' Walter Payton Man of the Year

RS DEVIN DUVERNAY

• Pro Bowl (starter)



S KYLE HAMILTON

• All-Rookie Team (PFWA)

LB JUSTIN HOUSTON

• AFC Defensive Player of the Week (Week 9 at NO)

CB MARLON HUMPHREY

Pro Bowl



QB TYLER HUNTLEY

Pro Bowl (replacing injured QB Josh Allen)



QB LAMAR JACKSON

• AFC Offensive Player of the Month (September)

C TYLER LINDERBAUM

All-Rookie Team (PFWA)

LS NICK MOORE

• Second-Team All-Pro (AP)

FB PATRICK RICARD

Pro Bowl (starter)

LB ROQUAN SMITH



- Pro Bowl (starter)
 First-Team All-Pro (AP)
- All-AFC (PFWA)
- All-Al C (I I WA
- Butkus Award
- Local Media's Team MVP
- AFC Defensive Player of the Month (Dec.-Jan.)

LB PATRICK QUEEN

Local Media's "Good Guy" Award

K JUSTIN TUCKER



- Pro Bowl (starter)
- Second-Team All-Pro (AP)

HALL OF FAMER JONATHAN OGDEN



75 Jonathan Ogden HT: 6-9 TACKLE

BORN: 7/31/74, WASHINGTON, D.C. GP/GS (PLAYOFFS): 177/176 (8/8)

HALL OF FAME: 2013 PRO BOWLS: 11

EXP. (NFL/RAVENS): 12/12 DRAFTED: 1996, Fourth Overall: Ravens First-Ever Draft Choice

CAREER SNAPSHOT

Jonathan Ogden, an 11-time Pro Bowler and the Ravens' first-ever draft choice (fourth overall in 1996), ranks sixth in career regular season games played by a Raven (177, tied with Marshal Yanda) and is third in games started (176). Only four offensive linemen in NFL history (Bruce Matthews - 14, Randall McDaniel - 12, Jim Otto - 12 and Will Shields -12) have earned more Pro Bowl honors.

COLLEGE: UCLA

- Pro Football Hall of Fame (2013)
- Baltimore's first-ever draft pick (fourth overall) in 1996 NFL Draft
- 11-time Pro Bowler (1997-2007, 11-consecutive seasons)
- Nine-time All-Pro honoree (1997-2004, 2006)
- Super Bowl XXXV Champion (2000)
- Helped RB Jamal Lewis set a franchise record with 2.066 rushing yards in 2003, the third-most single-season rushing yards in NFL history. It included the second-highest single-game rushing total in NFL history (295 yards) against Cleveland (9/14/03).
- Ranks sixth in career regular season games played by a Raven (177, tied with Marshal Yanda) and is third in games started (176).
- Anchored an offensive line that allowed a franchise-low 17 sacks in 2006, the second-fewest (Ind. -15) in the NFL that season.

YEAR-BY-YEAR GLANCE

2007: Named to his 11th-consecutive Pro Bowl, playing in 11 games (10 starts)...Missed five games due to a toe injury suffered in 2006... Helped protect Ravens QBs, allowing them to complete a thenfranchise-record 341 passes (61.2%) for 3,308 yards and helped allow the Ravens to rush for 1,797 yards and 11 TDs.

2006: Named to his 10th-consecutive Pro Bowl as a starter...Earned Sports Illustrated All-Pro, AP second-team All-Pro and NFL.com All-Pro honors...Started 14 games, missing the final two with a toe injury in 2006...Anchored a line that allowed a franchise-recordlow 17 sacks, the second-fewest (Ind. - 15) in the NFL, and helped Ravens QBs post the then-fourth-highest completion percentage (62.6%) in franchise history...Also helped the Ravens rush for 1,637 yards and 11 TDs.

2005: Named to his ninth-consecutive Pro Bowl...Started all 16 games at LT and helped protect Ravens QBs, allowing them to complete 59.6% of their passes...Also helped the Ravens rush for 1,605 yards, averaging 3.6 yards per carry.

2004: Voted to his eighth-consecutive Pro Bowl and was also named first-team All-Pro by Football Digest, second-team All-Pro by the AP, and All-Conference by the Pro Football Writers Association... Helped the Ravens rush for 2,063 yards...Along with the rest of the

O-line, helped RB Jamal Lewis (who missed four games) eclipse the 1,000-yard rushing mark...Started 12 games...Missed the first game of the season at Cleveland and three others in midseason (at Phi., vs. Cle., at NYJ), with a hamstring injury.

2003: Earned his seventh-consecutive Pro Bowl...Also earned AP first-team All-Pro for the fourth time, Sports Illustrated All-Pro, Pro Football Weekly All-AFC, All-NFL, Football Digest first-team All-Pro and The Sporting News All-Pro honors...Started all 16 regular season games and one postseason contest and helped RB Jamal Lewis set a franchise record with 2,066 rushing yards, the thirdmost single-season rushing yards in NFL history (Eric Dickerson - 2,105 in 1984 and Adrian Peterson - 2,097 in 2012).

2002: Named to his sixth-consecutive Pro Bowl and garnered NFL Alumni Offensive Lineman of the Year honors...One of only three Ravens offensive players (TE Todd Heap and G Bennie Anderson) to start all 16 games.

2001: Was selected to start in his fifth-consecutive Pro Bowl and earned second-team All-Pro honors, when he started all 16 games.

2000: First-team AP All-Pro...Pro Bowl starter for the fourthstraight season...Also earned first-team All-Pro from Sports Illustrated, The Sporting News, Football Digest, USA Today and Pro Football Weekly...Started 15 games in the regular season and four playoff games, en route to the Ravens' Super Bowl XXXV Championship.

1999: Started every game at LT, earning his third-consecutive Pro Bowl start...Also named second-team All-Pro by AP and earned Football Digest first-team All-Pro and Pro Football Weekly All-AFC accolades.

1998: Pro Bowl starter for second-consecutive season... AP secondteam All-Pro...Missed the final three games with an ankle injury.

1997: Selected to start in his first-career Pro Bowl at LT... Earned All-Pro honors from Sports Illustrated, The Sporting News, Pro Football Weekly, College & Pro Football Weekly and Football Digest...Started 16 games at LT.

1996: Capped tremendous rookie season with All-Pro selections by Sports Illustrated and The Dallas Morning News while playing his only season at LG...Consensus All-Rookie choice...Named to USA Today's All-Rookie team...Permitted 1 sack all season and 3 penalties (1 of those on special teams)...Started all 16 games.

HALL OF FAMER RAY LEWIS



52 RAY LEWIS

LINEBACKER HT: 6-1

WT: 245



COLLEGE: MIAMI (FL) EXP. (NFL/RAVENS): 17/17 BORN: 5/15/75, LAKELAND, FL GP/GS (PLAYOFFS): 228/227 (21/21) HALL OF FAME: 2018 PRO BOWLS: 13

DRAFTED: 1996, 26th Overall: Ravens Second-Ever Draft Choice

CAREER SNAPSHOT

Ray Lewis, a 2018 Pro Football Hall of Fame inductee and 13-time Pro Bowler, was the Ravens' second-ever draft choice (26th overall in 1996). Lewis helped guide the Ravens to two Super Bowl titles during his career, capturing the Lombardi Trophy in 2000 and 2012.

Following the 2012 campaign, Lewis, who will be forever known as the greatest linebacker of his generation and one of the best defensive players in NFL history, retired after 17 seasons. Here is a brief look at his storied pro career:

- In 2000, Lewis led a defense that established a 16-game singleseason record for fewest points (165) and fewest rushing yards allowed (970), recorded four shutouts (one shy of the post-1970 merger record), and finished first league-wide in six key defensive categories.
- Was the second player in NFL history to win both NFL Defensive Player of the Year and Super Bowl MVP awards (2000)...DT Harvey Martin of Dallas won Defensive Player of the Year in 1977 and was co-MVP of Super Bowl XXII with DT Randy White.
- Is the only player in NFL history with at least 40 career sacks and 30 career INTs (41.5 sacks and 31 INTs).
- Posted a franchise-record 2,643 career tackles, including a single-season team-best 225 stops in 2003.
- Led the Ravens in tackles in 14 of his 17 seasons, registering at least 150 stops 11 times.
- Returned 3 of his 31 INTs for TDs.
- Had a team-record and career-high 25 tackles at NYG (9/14/97).
- Posted seven career 20-tackle games.
- Is second only to Jack Ham (53) in takeaways by a LB in NFL history with 50 total (31 INTs and 19 FRs).

PERENNIAL PRO BOWLER

LB Ray Lewis was invited to 13 Pro Bowls during his career, tying Hall of Famer Reggie White for the most by a defender in NFL history. Lewis played in 12 Pro Bowls, missing the 2006 Hawaiian classic due to a hand injury. Here are the defenders who have earned the most Pro Bowls during their careers.

MOST PRO BOWL INVITATIONS / DEFENSIVE PLAYERS (NFL History)

| ₹k. | Player | Pro Bowl Invites |
|-----|-----------------|-------------------------|
| 1. | LB Ray Lewis | 13 |
| | DL Reggie White | 13 |
| 2. | CB Champ Bailey | y 12 |
| | LB Junior Seau | 12 |
| | | |

CAREER HONORS

- Pro Football Hall of Fame (2018)
- Invited to 13 Pro Bowls (1997-2001, 2003-04 and 2006-11)...Did not play in 2006 game due to a hand injury
- Two-time NFL Defensive Player of the Year (2000 & 2003) one of eight players in NFL history to win multiple times (Lawrence Taylor, J.J. Watt & Aaron Donald – three; Joe Greene, Mike Singletary, Bruce Smith & Reggie White – two)
- Seven-time AP first-team All-Pro (1999-2001, 2003-04, 2008-09)
- Three-time AP second-team All-Pro (1997-98, 2010)
- Super Bowl XXXV MVP (2000)
- Named to the NFL All-Decade (2000s) team, chosen every 10 years by the Pro Football Hall of Fame Selection Committee
- AFC Defensive Player of the Week (Week 3, 2011; Week 10, 2008; Week 1, 2006; Week 17, 2003; Week 4, 2002; Week 15, 2001; Week 9, 1997; Week 1, 1996)
- AFC Defensive Player of the Month (November, 2003)
- College & Pro Football Weekly first-team All-Pro (1997, 2000-01)
- College & Pro Football Weekly second-team All-Pro (1999, 2004)
- Football Digest Defensive Player of the Year (2003)
- Football Digest All-Pro (1999, 2000-01, 2003)
- Football Digest second-team All-Pro (2004)
- Football Digest second-team All-NFL (1997)
- Football News All-Pro (2000-01)
- KC 101 Defensive Player of the Year (2000-01, 2003)
- NFL Alumni Linebacker of the Year (1999, 2003)
- PFW/PFWA first-team All-NFL (2000, 2003, 2008)
- PFW/PFWA first-team All-AFC (1999, 2000, 2003, 2008)
- PFW/PFWA and Football Digest Defensive MVP (2003)
- Pro Football Weekly All-Pro (1999-2001 and 2003-04)
- Pro Football Weekly Defensive Player of the Week (1997)
- USA Today first-team All-Pro (1998-2000)
- USA Today All-Rookie Team (1996)
- Sporting News All-Pro (1998-2001, 2003-04)
- Sports Illustrated All-Pro (1997-2001, 2003-04, 2009-10)
- John Mackey Award (1997), AFC's best LB, as voted by peers
- NFLPA Linebacker of the Year (1997)
- Walter Payton Man of the Year Finalist (2003)
- NFL's Most Dominant Player, voted by league coaches through CBS Sports (2003)

HALL OF FAMER RAY LEWIS

| REGL | JLAR SE | A SOI | ا مرد | and a | | Ma | - | | | | | | | | | |
|--------|-----------|-------|-------|--------|---------|-------|------|-------|-----|-------|-------|------|-----|----|-------|-------|
| | | | | 3.15 | TACKLES | | SA | ACKS | | INTE | RCEPT | IONS | | | FUMBI | ES |
| Year | Team | GP | GS | ÍΤ | Solo | Asst. | No. | Yards | No. | Yards | LG | TD | PD | FF | FR | Yards |
| 1996 | Baltimore | 14 | 13 | *142 | *104 | 38 | 2.5 | 8.5 | 1 | 0 | 0 | 0 | 6 | 0 | 0 | 0 |
| 1997 | Baltimore | 16 | 16 | **210 | **163 | 47 | 4.0 | 27.0 | 1 | 18 | 18 | 0 | 9 | 1 | - 1 | 0 |
| 1998 | Baltimore | 14 | 14 | *154 | *119 | 35 | 3.0 | 14.0 | 2 | 25 | 26 | 0 | 10 | 1 | 0 | 0 |
| 1999 | Baltimore | 16 | 16 | **198 | **131 | 67 | 3.5 | 20.5 | 3 | 97 | 60 | 0 | 8 | 1 | 0 | 0 |
| 2000 | Baltimore | 16 | 16 | *187 | *120 | 67 | 3.0 | 33.0 | 2 | 1 | 1 | 0 | 7 | 0 | 3 | 0 |
| 2001 | Baltimore | 16 | 16 | **196 | **130 | 66 | 3.5 | 26.0 | 3 | 115 | 64 | 0 | 10 | 1 | - 1 | 0 |
| 2002 | Baltimore | 5 | 5 | 85 | 57 | 28 | 0.0 | 0.0 | 2 | 4 | 4 | 0 | 2 | 1 | - 1 | 0 |
| 2003 | Baltimore | 16 | 16 | #**225 | **160 | 65 | 1.5 | 11.0 | 6 | 99 | 37 | 1 | 13 | 2 | 2 | 1 1 |
| 2004 | Baltimore | 15 | 15 | **200 | **122 | 78 | 1.0 | 9.0 | 0 | 0 | 0 | 0 | 3 | 1 | 2 | 0 |
| 2005 | Baltimore | 6 | 6 | 77 | 47 | 30 | 1.0 | 1.0 | 1 | 0 | 0 | 0 | 3 | 0 | 1 | 0 |
| 2006 | Baltimore | 14 | 14 | *164 | *106 | 58 | 5.0 | 36.5 | 2 | 27 | 27 | 0 | 9 | 1 | - 1 | 0 |
| 2007 | Baltimore | 14 | 14 | *184 | *108 | 76 | 2.0 | 7.0 | 2 | 35 | 35t | 1 | 10 | 2 | - 1 | 0 |
| 2008 | Baltimore | 16 | 16 | *160 | *84 | 76 | 3.5 | 32.5 | 3 | 43 | 29 | 0 | 12 | 1 | 2 | 0 |
| 2009 | Baltimore | 16 | 16 | *164 | *100 | 64 | 3.0 | 16.0 | 0 | 9 | 9 | 0 | 6 | 3 | - 1 | 0 |
| 2010 | Baltimore | 16 | 16 | *145 | *103 | 42 | 2.0 | 8.0 | 2 | 26 | 24t | 1 | 4 | 2 | 3 | 0 |
| 2011 | Baltimore | 12 | 12 | *95 | *72 | 23 | 2.0 | 16.0 | 1 | 4 | 4 | 0 | 7 | 2 | 0 | 0 |
| 2012 | Baltimore | 6 | 6 | 57 | 44 | 13 | 1.0 | 0.0 | 0 | 0 | 0 | 0 | 1 | 1 | 1 | 0 |
| Totals | | 228 | 227 | 2,643 | 1,770 | 873 | 41.5 | 266.0 | 31 | 503 | 64 | 3 | 120 | 20 | 20 | 1 |

*LED TEAM; **LED TEAM AND NFL #FRANCHISE SINGLE-SEASON RECORD

CAREER SINGLE-GAME HIGHS [REGULAR SEASON]

Total Tackles: 25 (9/14/97 at NYG) Sacks:

Solo Tackles: 18 (9/14/97 at NYG) INTs:

2 (11/26/00 vs. Cle.) Forced Fumbles: 1 20 times (last: 9/16/12 at Phi.) 2 (12/28/08 vs. Jax.)

2 3 times (last: 11/9/08 at Hou.) **Fumble Recoveries:**

Passes Defensed:

3 6 times (last: 10/14/07 vs. STL)



PLAYOFFS

| | 197 | | | | | | TA | CKLE | S | SA | CKS | | INTER | RCEPTI | ONS | | | FUMBI | _ES |
|-----|--------------|-----------|------|-----|----|-----|----|------|-------|-----|-------|-----|-------|--------|-----|----|----|-------|-------|
| Yea | ır Team | GP | ● GS | | | TT. | | Solo | Asst. | No. | Yards | No. | Yards | LG | TD | PD | FF | FR | Yards |
| 200 | 00 Baltimore | 4 | 4 | | | 44 | | 28 | 16 | 0.0 | 0.0 | 2 | 54 | 50t | 1 | 7 | 0 | - 1 | 0 |
| 200 | 11 Baltimore | 2 | 2 | | | 17 | | 10 | 7 | 0.0 | 0.0 | 0 | 0 | 0 | 0 | 0 | 2 | 0 | 0 |
| 200 | 3 Baltimore | 1 | 1 | | | 18 | | 12 | 6 | 0.0 | 0.0 | 0 | 0 | 0 | 0 | 0 | 0 | 0 | 0 |
| 200 | 6 Baltimore | ^1 | 1 | | 77 | 23 | | 13 | 10 | 0.0 | 0.0 | 0 | 0 | 0 | 0 | 3 | 0 | 0 | 0 |
| 200 | 8 Baltimore | 7 3 | 3 | 1 | | 29 | | 23 | 6 | 0.0 | 0.0 | 0 | 0 | 0 | 0 | 1 | 2 | 0 | 0 |
| 200 | 9 Baltimore | 2 | 2 | | | 21 | 1 | 10 | 11 | 1.0 | 7.0 | 0 | 0 | 0 | 0 | 1 | 0 | 0 | 0 |
| 201 | 0 Baltimore | 2 | 2 | .0 | | 13 | | 9 | 4 | 1.0 | 10.0 | 0 | 0 | 0 | 0 | 0 | 1 | 0 | 0 |
| 201 | 1 Baltimore | 2 | 2 | 57 | | 20 | | 12 | ♦ | 0.0 | 0.0 | 0 | 0 | 0 | 0 | 1 | 0 | 0 | 0 |
| 201 | 2 Baltimore | _ 4 | 4 | V | | 51 | | 29 | 22 | 0.0 | 0.0 | 0 | 0 | 0 | 0 | 1 | 0 | 0 | 0 |
| Tot | als | 21 | 21 | 7.3 | | 236 | | 146 | 90 | 2.0 | 17.0 | 2 | 54 | 50t | 1 | 14 | 5 | 1 | 0 |

RAVENS DEFENSIVE RECORDS

RAVENS CAREER DEFENSIVE RECORDS (All-Time History)

| (All-lille History) | |
|---|---|
| TACKLES | |
| 1. Ray Lewis (1996-2012)2,643 | |
| Terrell Suggs (2003-18) | |
| 3. Kelly Gregg (2001-10)721 | |
| 4. Ed Reed (2002-12) | |
| 5. C.J. Mosley (2014-18)574 | r |
| INTERCEPTIONS | |
| 1. Ed Reed (2002-12) 61 | |
| 2. Ray Lewis (1996-2012)31 | |
| 3. Chris McAlister (1999-2008) | j |
| FUMBLES RECOVERED | |
| 1. Ray Lewis (1996-2012)20 | |
| 2. Terrell Suggs (2003-18) | |
| 3. Ed Reed (2002-12)10 | 1 |
| | |

TURNOVER MACHINE

MOST CAREER TAKEAWAYS BY A LINEBACKER (Since 1970 Merger)

| Rk. | Player | Takeaways | INTs | FRs |
|-----|------------|-----------|------|-----|
| 1. | Jack Ham | 53 | 32 | 21 |
| 2. | Ray Lewis | 50 | 31 | 19* |
| 3. | Stan White | 48 | 34 | 14 |

*Has 20-career overall FRs, but 1 came after teammate Jamie Sharper fumbled an INT that Lewis would then recover; thus, Lewis has 19 FR takeaways.

Impressively, LB Ray Lewis is the only player in NFL history to record at least 40 sacks and 30 INTs in a career.

NFL PLAYERS W/ 30+ SACKS & 25+ INTS (Since 1970 Merger)

| Player | Games | Sacks | INTs |
|-----------------------------|-------|-------|------|
| Ray Lewis (1996-2012) | 228 | 41.5 | 31 |
| Rodney Harrison (1994-2008) | 186 | 30.5 | 34 |
| William Thomas (1991-2001) | 172 | 37.0 | 27 |

HALL OF FAMER ED REED



20 ED REED SAFETY HT: 5-11

WT: 205



COLLEGE: MIAMI (FL)

EXP. (NFL/RAVENS): 12/11

DRAFTED: 2002, First Round (24th Overall)

BORN: 9/11/78, ST. ROSE, LA GP/GS (PLAYOFFS): 174/169 (15/15) HALL OF FAME: 2019 PRO BOWLS: 9

CAREER SNAPSHOT

- Reed's 64 career INTs rank seventh in NFL history, while his 1,590 INT return yards stand No. 1.
- Produced a Ravens' franchise-record 61 INTs for 1,541 return yards and 7 TDs.
- Posted an NFL-record 107-yard return TD (vs. Phi. 11/23/08), breaking the previous long of 106, which he set vs. Cle. (11/7/04).
- Reed's career INT return yard average of 24.8 yards ranks No. 3 in NFL history (min. 30 INTs). (Marcus Peters is first at 25.7, and Deion Sanders is second at 25.1.)
- Scored 14 TDs in his career (including playoffs) and became the first player in NFL history to score return TDs off a punt, blocked punt, INT and fumble recovery. (Ronde Barber is the second.)
- Posted 9 regular season defensive touchdowns during his Baltimore career. Reed's 9 "D-TDs" are the most in Ravens franchise history, while his 7 INT-TDs also rank first.
- Blocked 4 punts in his career, returning 3 for TDs (ties an NFL record).
- Reed tallied 12 multi-INT games (13 including playoffs), tied for the most in the Super Bowl Era (since 1966).
- Owns 9 career postseason INTs, tying the NFL playoff record shared by Charlie Waters, Bill Simpson & Ronnie Lott.
- Finished his career with 699 total tackles, 6 sacks, 154 passes defensed, 12 forced fumbles and 10 fumble recoveries. (His 661 total tackles as a Raven rank fourth in team history.)

KEY HONORS

- Pro Football Hall of Fame (2019)
- Super Bowl XLVII Champion
- Nine-time Pro Bowler (2003-04, 2006-12)
- Associated Press NFL Defensive Player of the Year (2004)
- PFW/PFWA NFL Defensive Player of the Year (2004)
- The Sporting News All-Decade Team (2000s)
- USA Today All-Decade Team (2000s)
- Five-time AP first-team All-Pro (2004, 2006-08, 2010)
- Three-time AP second-team All-Pro (2003, 2009, 2011)
- Six-time PFW/PFWA All-NFL (2003-04, 2006-08, 2010)
- The Sporting News All-Pro (2003-04, 2006, 2007, 2008, 2010)
- AFC Defensive Player of the Month (Dec. 2010; Dec. 2008; Nov. 2004)
- AFC Defensive Player of the Week (Week 16, 2010; Week 14, 2008; Week 12, 2008; Week 9, 2004)
- AFC Special Teams Player of the Week (Week 6, 2003)

NFL INTERCEPTION RETURN YARDS

S Ed Reed's 64 career interceptions rank seventh all time, while his 1,590 INT return yards stand No. 1. Reed also owns the third-best INT return average (24.8) in league history.

ALL-TIME NFL INTERCEPTION RETURN YARDS

| Rk. | Player | G | INT | Yards | Avg. | LG | TD |
|-----|------------------|-----|-----|-------|------|------|----|
| 1. | Ed Reed | 174 | 64 | 1,590 | 24.8 | 107t | 7 |
| 2. | Rod Woodson | 238 | 71 | 1,483 | 20.9 | 98t | 12 |
| 3. | Darren Sharper | 205 | 63 | 1,412 | 22.4 | 99t | 11 |
| 4. | Deion Sanders | 188 | 53 | 1,331 | 25.1 | 93t | 9 |
| 5. | Emlen Tunnell | 167 | 79 | 1,282 | 16.2 | 55t | 4 |
| 6. | Night Train Lane | 157 | 68 | 1,207 | 17.8 | 80t | 5 |
| 7. | Paul Krause | 226 | 81 | 1,185 | 14.6 | 81 | 3 |

GOING THE DISTANCE

LONGEST INTERCEPTION RETURNS / NFL HISTORY

| Rk. | Player | Yards | Date/Game |
|-----|--------------|-------|-------------------|
| 1. | Ed Reed | 107t | 11/23/08 vs. Phi. |
| 2. | Ed Reed | 106t | 11/7/04 vs. Cle. |
| | Marcus Maye | 104 | 10/7/18 vs. Den. |
| 4. | Vencie Glenn | 103t | 11/29/87 vs. Den. |
| | Louis Oliver | 103t | 10/4/92 at Buf. |
| | Aqib Talib | 103t | 9/17/17 vs. Dal. |

WHILE WITH THE RAVENS [2002-12]

While playing in Baltimore from 2002-12, Reed had 61 INTs for 1,541 return yards, the most among all NFL players during this span.

| NFL INTERCEPTION (2002-12) | IS | NFL INT RETURN Y/ (2002-12) | ARDS | | |
|---------------------------------|-----|----------------------------------|-------|--|--|
| Rk. Player | INT | Rk. Player | Yards | | |
| 1. Ed Reed | 61 | 1. Ed Reed | 1,541 | | |
| Asante Samuel | 50 | Darren Sharper | 1,143 | | |
| 3. Charles Woodson | 44 | 3. DeAngelo Hall | 789 | | |

DUAL INTERCEPTION GAMES

S Ed Reed registered 12 dual-INT games (13 including playoffs) during his career, tied for the most such performances among players in the Super Bowl Era (since 1966).

MOST GAMES WITH 2+ INTERCEPTIONS / SUPER BOWL ERA

| | 2+ INT Game |
|----------------|-------------|
| Ed Reed | 12 |
| Paul Krause | 12 |
| Johnny Robinso | n 12 |
| Ronnie Lott | 11 |

HALL OF FAMER ED REED

REGULAR SEASON

| - | | | | | | | TACKLE | S | | , s | ACKS | | | INT | ERCEPT | rions | _ | | FUMB | LES | |
|--------|-----------|------------|-----|----|-----|---|---------------|-------|----|-----|-------|----|-----|--------|--------|------------|-----|----|------|-------|--|
| Year | Team | GP | GS | | T P | 1 | Solo | Asst. | | No. | Yards | | No. | Yards | LG | TD | PD | FF | FR | Yards | |
| 2002 | Baltimore | 16 | 16 | | 8 | 6 | 69 | 17 | | 1.0 | 3.0 | | 5 | 167 | 59 | 0 | 13 | 1 | 0 | 0 | |
| 2003 | Baltimore | 1 6 | 15 | - | 9 | 2 | 77 | 15 | | 1.0 | 12.0 | | *7 | 132 | 54t | 1 | *19 | 1 | 0 | 0 | |
| 2004 | Baltimore | 16 | _16 | 1 | 8 | 9 | 80 | 9 | | 2.0 | 28.0 | | **9 | **358 | 106t | A 1 | *17 | 3 | 2 | 44 | |
| 2005 | Baltimore | 10 | 10 | | 4 |) | 36 | 4 | | 0.0 | 0.0 | | 1 | 23 | 23 | 0 | 12 | 0 | 0 | 0 | |
| 2006 | Baltimore | 16 | 16 | ٠, | 6 | 3 | 61 | 5 | | 0.0 | 0.0 | | 5 | 70 | 37 | | 16 | 1 | 1 | 32 | |
| 2007 | Baltimore | 16 | 16 | | 4 | 5 | 36 | 9 | | 0.0 | 0.0 | | *7 | 130 | 32 | 0 | 13 | 0 | 1 | 6 | |
| 2008 | Baltimore | 16 | 16 | | 4 |) | 32 | 8 | | 1.0 | 9.0 | | **9 | *264 | ^107t | 2 | 15 | 1 | 2 | 27 | |
| 2009 | Baltimore | 12 | 12 | | 5 | 4 | 50 | 4 6 4 | | 0.0 | 0.0 | | 3 | 111 | 52t | 1 | 6 | 3 | 1 | 13 | |
| 2010 | Baltimore | 10 | 10 | | 3 | 9 | 29 | 10 | | 0.0 | 0.0 | | **8 | **183 | 44 | 0 | *16 | 1 | 0 | 0 | |
| 2011 | Baltimore | 16 | 16 | | 5 | 2 | 44 | 8 | | 1.0 | 4.0 | Ь. | 3 | 25 | 16 | 0 | 8 | 1 | 0 | 0 | |
| 2012 | Baltimore | 16 | 10 | Ab | _ 5 | 3 | 49 | 9 | | 0.0 | 0.0 | | *4 | 78 | 34t | 1 | 15 | 0 | *3 | 31 | |
| 2013 | Hou./NYJ | 14 | 10 | | 3 | 3 | 27 | 11 | 30 | 0.0 | 0.0 | | 3 | 49 | 25 | 0 | 4 | 0 | 0 | 0 | |
| Totals | | 174 | 169 | 4 | 69 | 9 | 590 | 109 | | 6.0 | 56.0 | | #64 | ^1,590 | ^107t | 7 | 154 | 12 | 10 | 153 | |

^NFL RECORD

#FRANCHISE RECORD (61 WITH THE RAVENS) **LED NFL

*LED TEAM

SPECIAL TEAMS TACKLES (8): 2002 (8)

CAREER SINGLE-GAME HIGHS [REGULAR SEASON]

Total Tackles: 14 (9/7/03 at Pit.)

Sacks:

1 6 times (last: 10/2/11 vs. NYJ) Forced Fumbles:

1 12 times (last: 10/2/11 vs. NYJ) Passes Defensed:

5 (11/28/10 vs. TB)

Solo Tackles:

10 2 times (last: 11/16/03 at Mia.) INTs:

2 12 times (last: 9/11/11 vs. Pit.)

Fumble Recoveries:

1 10 times (last: 12/2/12 vs. Pit.)



Additional Statistics: Returned 29 punts for 204 yards, including 1 return for a 63-yard TD (9/10/07 at Cin.)...Returned a fumble recovery (which he forced) 22 yards for a TD (10/10/04 at Was.)...Posted a safety on 10/1/06 vs. SD...Returned a fumble recovery (which he forced) 22 yards for a TD (12/7/08 vs. Was.)

Punt Blocks: Blocked 4 punts in his career, returning 3 for TDs (tied for NFL record): 9/30/02 vs. Den., first punt block in franchise history; 11/24/02 vs. Ten., returned 11 yards for a TD; 10/12/03 at Ari., returned 22 yards for a TD; 11/23/03 vs. Sea., returned 16 yards for a TD.

PLAYOFFS

| | | | | | TACKLES | 3 | SA | CKS | | INTER | FUMBLES | | | | | |
|--------|-----------|----|----|----|---------|-------|-----|-------|-----|-------|---------|----|----|----|-----|-------|
| Year | Team | GP | GS | TT | Solo | Asst. | No. | Yards | No. | Yards | LG | TD | PD | FF | FR | Yards |
| 2003 | Baltimore | 1 | 1 | 3 | 3 | 0 | 0.0 | 0.0 | 1 | 23 | 23 | 0 | 2 | 0 | 0 | 0 |
| 2006 | Baltimore | 1 | 1 | 2 | 2 | 0 | 0.0 | 0.0 | 2 | 0 | 0 | 0 | 3 | 0 | 0 | 0 |
| 2008 | Baltimore | 3 | 3 | 7 | 6 | 1 | 0.0 | 0.0 | 2 | 76 | 64t | 1 | 3 | 0 | 0 | 0 |
| 2009 | Baltimore | 2 | 2 | 6 | 3 | 3 | 0.0 | 0.0 | 2 | 63 | 38 | 0 | 3 | 0 | 0 | 0 |
| 2010 | Baltimore | 2 | 2 | 7 | 6 | 1 | 0.0 | 0.0 | 0 | 0 | 0 | 0 | 0 | 0 | - 1 | 0 |
| 2011 | Baltimore | 2 | 2 | 10 | 9 | 1 | 0.0 | 0.0 | 1 | 0 | 0 | 0 | 6 | 0 | 0 | 0 |
| 2012 | Baltimore | 4 | 4 | 15 | 14 | 1 | 0.0 | 0.0 | 1 | 6 | 6 | 0 | 3 | 0 | 0 | 0 |
| Totals | | 15 | 15 | 50 | 43 | 7 | 0.0 | 0.0 | 9 | 168 | 64t | 1 | 20 | 0 | 1 | 0 |

PLAYOFF BALLHAWK

S Ed Reed tallied 9 INTs in 15 career playoff games, tying for the most all time. Reed's 168 return yards stand fourth all time, while he also posted 50 tackles (43 solo) and 20 PD in postseason play.

POSTSEASON INTERCEPTION LEADERS (NFL History)

| Rk. | Player | INT | Yards | TDs | Games |
|-----|----------------|-----|-------|-----|-------|
| 1. | Ed Reed | 9 | 168 | 1 | 15 |
| | Ronnie Lott | 9 | 187 | 2 | 11 |
| | Bill Simpson | 9 | 149 | 1 | 6 |
| | Charlie Waters | 9 | 124 | 0 | 10 |

REED'S CAREER TOUCHDOWNS [14 OVERALL]

| Date/Game | Result | Touchdown |
|---------------------|--------|----------------------------------|
| 09/10/12 vs. Cin. | W | 34-yard INT return |
| 10/11/09 vs. Cin. | L | 52-yard INT return |
| 1/4/09 at Mia. (WC) | W | 64-yard INT return |
| 12/7/08 vs. Was. | W | 22-yard FR return |
| 11/23/08 vs. Phi. | W | 107-yard INT return (NFL record) |
| 9/21/08 vs. Cle. | W | 32-yard INT return |
| 9/10/07 at Cin. | L | 63-yard punt return |
| 11/5/06 vs. Cin. | W | 25-yard INT return |
| 11/7/04 vs. Cle. | W | 106-yard INT return |
| 10/10/04 at Was. | W | 22-yard FR return |
| 11/23/03 vs. Sea. | W | 16-yard punt block return |
| 10/12/03 at Ari. | W | 22-yard punt block return |
| 9/14/03 vs. Cle. | W | 54-yard INT return |
| 11/24/02 vs. Ten. | W | 11-yard punt block return |

ALL-TIME TRADES

MARCH 12, 1996

Traded 1997 fourth-round pick to Seattle for G Jeff Blackshear.

FEBRUARY 14, 1997

Traded T Tony Jones to Denver for Broncos 1997 second-round pick (S Kim Herring).

AUGUST 24, 1997

Traded 1998 seventh-round pick to Pittsburgh for OL Bernard Dafney.

AUGUST 24, 1997

Traded 1999 seventh-round pick to Philadelphia for G Ben Cavil.

FEBRUARY 14, 1998

Traded 1998 third- and fourth-round picks to Indianapolis for QB Jim Harbaugh and Colts 1998 fourth-round pick.

FEBRUARY 18, 1998

Traded 1999 third-round pick to Tampa Bay for RB Errict Rhett.

MARCH 22, 1999

Traded 1999 third-round pick and conditional 2000 fifth-round pick to Detroit for QB Scott Mitchell.

MARCH 30, 1999

Traded 1999 sixth-round pick to New England for TE Lovett Purnell.

APRIL 17, 1999

Traded 1999 fifth-round pick and 2000 seventh-round pick to St. Louis for QB Tony Banks.

MARCH 16, 2004

In a three-team trade, the Ravens sent a second-round pick to the 49ers in exchange for WR Terrell Owens (3/3), then reached a settlement prior to arbitration when Baltimore acquired a fifthround compensatory pick from Philadelphia, re-acquired the original second-round pick, and the Eagles acquired Owens.

APRIL 25, 2004

Traded fourth-round pick to Jacksonville for WR Kevin Johnson.

JUNE 8, 2006

Traded 2007 fourth-round draft pick (128th overall) to Tennessee for QB Steve McNair.

JUNE 19, 2006

Traded 2007 conditional draft pick to Indianapolis for S Gerome Sapp.

MARCH 9, 2007

Traded three draft picks (third and seventh in 2007; third in 2008) to Buffalo for RB Willis McGahee, who signed a six-year deal with the Ravens.

APRIL 27, 2008

Traded 2008 fourth-round draft pick (125th overall) to Oakland for CB Fabian Washington.

MARCH 5, 2010

Traded 2010 third- and fourth-round draft picks to Arizona for WR Anquan Boldin and a 2010 fifth-round draft choice.

SEPTEMBER 1, 2010

Traded 2011 conditional draft pick to Seattle for CB Josh Wilson. (Trade yielded a fifth-round choice for the Seahawks.)

AUGUST 12, 2011

Traded a 2012 fourth-round draft pick to Buffalo for WR Lee Evans.

MARCH 11, 2013

Traded WR Anquan Boldin to San Francisco for a 2013 sixth-round draft choice.

MAY 9, 2013

Traded a conditional 2014 draft choice to Indianapolis in exchange for G/C A.Q. Shipley.

AUGUST 21, 2013

Traded WR/RS David Reed to Indianapolis in exchange for RB Delone Carter.

OCTOBER 3. 2013

Traded a 2014 fourth- and fifth-round pick to Jacksonville in exchange for T Eugene Monroe.

OCTOBER 21, 2013

Traded T Bryant McKinnie to Miami in exchange for a conditional 2015 draft choice.

MARCH 26, 2014

Traded a 2015 draft pick to Tampa Bay in exchange for C Jeremy Zuttah.

MARCH 10, 2015

Traded DT Haloti Ngata and a 2015 seventh-round draft choice to Detroit for 2015 fourth- and fifth-round draft picks.

APRIL 1, 2015

Traded C/G Gino Gradkowski and a 2016 fifth-round draft choice to Denver in exchange for a 2016 fourth-round pick.

SEPTEMBER 5, 2015

Traded C Nick Easton to the San Francisco 49ers in exchange for a 2016 conditional draft pick.

SEPTEMBER 21, 2015

Traded a 2016 seventh-round draft choice to Miami in exchange for CB Will Davis.

OCTOBER 3, 2015

Traded a conditional draft pick to St. Louis in exchange for WR Chris Givens.

MARCH 15, 2017

Traded C Jeremy Zuttah and a 2017 sixth-round pick to San Francisco in exchange for a 2017 sixth-round choice.

APRIL 4, 2017

Traded DT Timmy Jernigan and the 99th-overall selection (a third-round compensatory choice) in the 2017 NFL Draft to Philadelphia in exchange for the 74th-overall pick in the 2017 draft.

SEPTEMBER 1, 2017

Traded a 2018 conditional seventh-round

draft pick to Arizona in exchange for G/C Tony Bergstrom.

SEPTEMBER 2, 2017

Traded an undisclosed draft pick to Jacksonville in exchange for C Luke Bowanko.

ALL-TIME TRADES

AUGUST 28, 2018

Traded OLB Kamalei Correa to Tennessee to obtain a 2019 sixth-round draft choice.

OCTOBER 30, 2018

Traded a future draft pick to Green Bay in exchange for RB/WR Ty Montgomery.

MARCH 13, 2019

Traded QB Joe Flacco to Denver in exchange for a 2019 fourth-round draft choice.

AUGUST 5, 2019

Traded G Alex Lewis to the NY Jets for a 2020 seventh-round draft pick.

AUGUST 11, 2019

Traded K/P Kaare Vedvik to Minnesota in exchange for a 2020 fifthround draft pick.

AUGUST 28, 2019

Traded G/T Jermaine Eluemunor to New England in exchange for a 2020 fourth-round draft pick.

OCTOBER 15, 2019

Traded LB Kenny Young and a 2020 fifth-round draft pick to the LA Rams in exchange for CB Marcus Peters.

MARCH 18, 2020

Traded TE Hayden Hurst and a 2020 fourth-round draft choice to Atlanta in exchange for second- and fifth-round selections in 2020.

MARCH 19, 2020

Traded a 2020 fifth-round draft choice to Jacksonville in exchange for DE Calais Campbell.

MARCH 20, 2020

Traded DE Chris Wormley and a seventh-round pick in the 2021 draft to Pittsburgh in exchange for a fifth-round pick in 2021.

OCTOBER 22. 2020

Traded a 2021 third-round pick and a conditional 2022 pick to Minnesota in exchange for OLB Yannick Ngakoue.

MARCH 18, 2021

Traded a conditional 2022 pick to Jacksonville in exchange for TE Josh Oliver.

APRIL 23, 2021

Traded T Orlando Brown Jr., a 2021 second-round pick and a 2022 sixth-round pick to Kansas City in exchange for a 2021 first-round pick, 2021 third-round pick, 2021 fourth-round pick and 2022 fifth-round pick.

AUGUST 26, 2021

Traded CB Shaun Wade to New England in exchange for a 2022 seventh-round pick and a 2023 fifth-round pick.

AUGUST 28, 2021

Traded C Greg Mancz and a 2022 seventh-round pick to Miami in exchange for a 2022 sixth-round pick.

AUGUST 31, 2021

Traded G Ben Bredeson, a 2022 fifth-round pick and a 2023 seventh-round pick to the New York Giants in exchange for a 2022 fourth-round pick.

APRIL 28, 2022


Traded WR Marquise Brown & a 2022 third-round pick to Arizona in exchange for a 2022 first-round pick (23rd overall).

NOVEMBER 1. 2022

Traded ILB A.J. Klein and 2023 second- and fifth-round draft choices to Chicago in exchange for ILB Roguan Smith.

MARCH 15, 2023

Traded S Chuck Clark to the New York Jets for a 2024 seventh-round draft pick.



Roquan Smith (above) earned his first-career Pro Bowl nod and was named first-team All-Pro after being acquired by Baltimore in 2022 mid-season trade.

ALL-TIME AP HONORS

ASSOCIATED PRESS PLAYERS & COACHES OF THE YEAR



LB Peter Boulware - 1997 **Defensive Rookie of the Year**



LB Ray Lewis - 2000 & 2003 **Defensive Player of the Year**



RB Jamal Lewis – 2003 Offensive Player of the Year



S Ed Reed - 2004 **Defensive Player of the Year**



OLB Terrell Suggs - 2003 DROY & 2011 Def. Player of the Year



QB Lamar Jackson - 2019 **Unanimous NFL MVP**



John Harbaugh – 2019 **NFL Coach of the Year**



Greg Roman - 2019 NFL Asst. Coach of the Year

ASSOCIATED PRESS ALL-PRO HONOREES

| Year | Player | Team | Year | Player | Team | Year | Player | Team |
|------|--------------------|--------|------|-------------------|--------|------|--------------------|--------|
| 1997 | T Jonathan Ogden | First | 2006 | S Ed Reed | First | 2013 | K Justin Tucker | First |
| 1998 | RS Jermaine Lewis | First | 2006 | LB Bart Scott | Second | 2014 | OLB Elvis Dumervil | First |
| 1998 | LB Ray Lewis | Second | 2006 | K Matt Stover | Second | 2014 | LB C.J. Mosley | Second |
| 1998 | T Jonathan Ogden | Second | 2006 | LB Adalius Thomas | First | 2014 | DT Haloti Ngata | Second |
| 1999 | LB Peter Boulware | Second | 2007 | S Ed Reed | First | 2014 | G Marshal Yanda | First |
| 1999 | LB Ray Lewis | First | 2008 | LB Ray Lewis | First | 2015 | P Sam Koch | Second |
| 1999 | T Jonathan Ogden | Second | 2008 | FB Le'Ron McClain | First | 2015 | G Marshal Yanda | First |
| 2000 | DT Sam Adams | Second | 2008 | DT Haloti Ngata | Second | 2016 | LB Zachary Orr | Second |
| 2000 | DE Rob Burnett | Second | 2008 | S Ed Reed | First | 2016 | K Justin Tucker | First |
| 2000 | LB Ray Lewis | First | 2008 | LB Terrell Suggs | Second | 2016 | G Marshal Yanda | Second |
| 2000 | T Jonathan Ogden | First | 2009 | LB Ray Lewis | First | 2017 | LB C.J. Mosley | Second |
| 2000 | K Matt Stover | First | 2009 | FB Le'Ron McClain | Second | 2017 | K Justin Tucker | Second |
| 2000 | S Rod Woodson | Second | 2009 | DT Haloti Ngata | Second | 2018 | K Justin Tucker | First |
| 2001 | RS Jermaine Lewis | Second | 2009 | S Ed Reed | Second | 2018 | LB C.J. Mosley | Second |
| 2001 | LB Ray Lewis | First | 2009 | RB Ray Rice | Second | 2018 | G Marshal Yanda | Second |
| 2001 | T Jonathan Ogden | Second | 2010 | K Billy Cundiff | First | 2019 | CB Marlon Humphrey | First |
| 2002 | T Jonathan Ogden | First | 2010 | LB Ray Lewis | Second | 2019 | QB Lamar Jackson | First |
| 2003 | TE Todd Heap | Second | 2010 | DT Haloti Ngata | First | 2019 | CB Marcus Peters | First |
| 2003 | RB Jamal Lewis | First | 2010 | S Ed Reed | First | 2019 | T Ronnie Stanley | First |
| 2003 | LB Ray Lewis | First | 2011 | FB Vonta Leach | First | 2019 | K Justin Tucker | First |
| 2003 | CB Chris McAlister | First | 2011 | DT Haloti Ngata | First | 2019 | G Marshal Yanda | Second |
| 2003 | T Jonathan Ogden | First | 2011 | S Ed Reed | Second | 2020 | LS Morgan Cox | First |
| 2003 | S Ed Reed | Second | 2011 | RB Ray Rice | Second | 2020 | K Justin Tucker | Second |
| 2004 | LB Ray Lewis | First | 2011 | LB Terrell Suggs | First | 2021 | TE Mark Andrews | First |
| 2004 | CB Chris McAlister | Second | 2011 | G Marshal Yanda | Second | 2021 | RS Devin Duvernay | First |
| 2004 | T Jonathan Ogden | Second | 2012 | RS Jacoby Jones | First | 2021 | K Justin Tucker | First |
| 2004 | S Ed Reed | First | 2012 | FB Vonta Leach | First | 2022 | LS Nick Moore | Second |
| 2006 | FB Ovie Mughelli | Second | 2012 | DT Haloti Ngata | Second | 2022 | ILB Roquan Smith | First |
| 2006 | T Jonathan Ogden | Second | 2012 | G Marshal Yanda | Second | 2022 | K Justin Tucker | Second |

ALL-TIME HONORS

AFC PLAYERS OF THE MONTH

| Year | Month | Player | Honor | Year | Month | Player | Honor |
|------|-------|----------------------|---------------|------|-----------|------------------|---------------|
| 1997 | Sept. | K Matt Stover | Special Teams | 2010 | Dec. | S Ed Reed | Defense |
| 1998 | Sept. | PR Jermaine Lewis | Special Teams | 2011 | Dec. | LB Terrell Suggs | Defense |
| 2000 | Sept. | DE Rob Burnett | Defense | 2012 | Nov. | RS Jacoby Jones | Special Teams |
| 2000 | Nov. | K Matt Stover | Special Teams | 2013 | Nov. | K Justin Tucker | Special Teams |
| 2000 | Dec. | KR/PR Jermaine Lewis | Special Teams | 2014 | Nov. | K Justin Tucker | Special Teams |
| 2003 | Nov. | LB Ray Lewis | Defense | 2016 | Sept. | K Justin Tucker | Special Teams |
| 2003 | Dec. | RB Jamal Lewis | Offense | 2017 | Nov. | K Justin Tucker | Special Teams |
| 2004 | Oct. | KR/PR B.J. Sams | Special Teams | 2018 | Sept. | K Justin Tucker | Special Teams |
| 2004 | Nov. | S Ed Reed | Defense | 2018 | Nov. | K Justin Tucker | Special Teams |
| 2006 | Sept. | LB Bart Scott | Defense | 2019 | Oct. | K Justin Tucker | Special Teams |
| 2006 | Sept. | K Matt Stover | Special Teams | 2019 | Nov. | QB Lamar Jackson | Offense |
| 2008 | Dec. | S Ed Reed | Defense | 2022 | Sept. | QB Lamar Jackson | Offense |
| 2010 | Nov. | LB Terrell Suggs | Defense | 2022 | Dec./Jan. | ILB Roquan Smith | Defense |

NFL ROOKIES OF THE MONTH

| Year | Month | Player | Honor | Year | Month | Player | Honor |
|------|-------|-------------------|---------|------|-----------|------------------|---------|
| 1997 | Sept. | LB Peter Boulware | Defense | 2009 | Dec./Jan. | T Michael Oher | Offense |
| 2000 | Nov. | RB Jamal Lewis | Offense | 2014 | Oct. | LB C.J. Mosley | Defense |
| 2003 | Sept. | OLB Terrell Suggs | Defense | 2014 | Dec. | LB C.J. Mosley | Defense |
| 2008 | Nov. | QB Joe Flacco | Offense | 2018 | Dec. | QB Lamar Jackson | Offense |

AFC PLAYER OF THE WEEK HONORS

| | | | . Car | AFLI | LAY | ER UF THE WEEK | HUNUKS | | 1 | 10 46 | |
|------|-----|------------------------|-------|------|-----|-----------------------|--------|------|-----|----------------------|-------|
| Year | Wk. | Player | Honor | Year | Wk. | Player | Honor | Year | Wk. | Player | Honor |
| 1996 | 1 | LB Ray Lewis | Def. | 2004 | 9 | S Ed Reed | Def. | 2013 | 12 | K Justin Tucker | ST |
| 1996 | 5 | RB Earnest Byner | Off. | 2004 | 10 | QB/P Kordell Stewart | ST | 2013 | 15 | K Justin Tucker | ST |
| 1996 | 9 | QB Vinny Testaverde | Off. | 2004 | 14 | QB Kyle Boller | Off. | 2014 | 3 | K Justin Tucker | ST |
| 1996 | 14 | WR Derrick Alexander | Off. | 2005 | 11 | K Matt Stover | ST | 2014 | 6 | QB Joe Flacco | Off. |
| 1997 | 9 | LB Ray Lewis | Def. | 2005 | 13 | OLB Terrell Suggs | Def. | 2014 | 10 | RB Justin Forsett | Off. |
| 1997 | 15 | WR/RS Jermaine Lewis | ST | 2006 | 1 | LB Ray Lewis | Def. | 2014 | 12 | RB Justin Forsett | Off. |
| 1998 | 2 | CB Rod Woodson | Def. | 2006 | 10 | DE Trevor Pryce | ST | 2014 | 14 | OLB Elvis Dumervil | Def. |
| 1998 | 4 | RB Priest Holmes | Off. | 2006 | 11 | RS B.J. Sams | ST | 2015 | 4 | K Justin Tucker | ST |
| 1998 | 4 | KR Jermaine Lewis | ST | 2006 | 17 | CB Chris McAlister | Def. | 2015 | 8 | K Justin Tucker | ST |
| 1998 | 10 | DE Michael McCrary | Def. | 2007 | 3 | WR/RS Yamon Figurs | ST | 2015 | 12 | S Will Hill III | ST |
| 1999 | 3 | LB Peter Boulware | Def. | 2007 | 6 | K Matt Stover | ST | 2016 | 2 | DE Lawrence Guy | ST |
| 1999 | 11 | K Matt Stover | ST | 2008 | 7 | OLB Terrell Suggs | Def. | 2016 | 12 | K Justin Tucker | ST |
| 1999 | 13 | DE Michael McCrary | Def. | 2008 | 9 | QB Joe Flacco | Off. | 2017 | 11 | OLB Matthew Judon | Def. |
| 1999 | 14 | WR Qadry Ismail | Off. | 2008 | 10 | LB Ray Lewis | Def. | 2017 | 12 | P Sam Koch | ST |
| 1999 | 16 | K Matt Stover | ST | 2008 | 12 | S Ed Reed | Def. | 2017 | 13 | S Eric Weddle | Def. |
| 2000 | 1 | DE Rob Burnett | Def. | 2008 | 14 | S Ed Reed | Def. | 2017 | 15 | P Sam Koch | ST |
| 2000 | 2 | QB Tony Banks | Off. | 2008 | 16 | P Sam Koch | ST | 2018 | 3 | K Justin Tucker | ST |
| 2000 | 5 | S Rod Woodson | Def. | 2009 | 3 | LB Brendon Ayanbadejo | Def. | 2018 | 6 | OLB Za'Darius Smith | Def. |
| 2000 | 6 | K Matt Stover | ST | 2009 | 15 | CB Domonique Foxworth | Def. | 2018 | 12 | RS Cyrus Jones | ST |
| 2000 | 16 | LB Jamie Sharper | Def. | 2009 | 17 | RB Willis McGahee | Off. | 2018 | 16 | ILB Patrick Onwuasor | Def. |
| 2000 | 17 | WR/RS Jermaine Lewis | ST | 2010 | 3 | WR Anquan Boldin | Off. | 2018 | 17 | K Justin Tucker | ST |
| 2001 | 3 | S Corey Harris | Def. | 2010 | 9 | DT Haloti Ngata | Def. | 2019 | 1 | QB Lamar Jackson | Off. |
| 2001 | 8 | K Matt Stover | ST | 2010 | 14 | WR/RS David Reed | ST | 2019 | 5 | K Justin Tucker | ST |
| 2001 | 12 | DE Adalius Thomas | Def. | 2010 | 15 | RB Ray Rice | Off. | 2019 | 6 | K Justin Tucker | ST |
| 2001 | 15 | LB Ray Lewis | Def. | 2010 | 16 | S Ed Reed | Def. | 2019 | 9 | QB Lamar Jackson | Off. |
| 2001 | 17 | LB Peter Boulware | Def. | 2011 | 1 | OLB Terrell Suggs | Def. | 2019 | 10 | QB Lamar Jackson | Off. |
| 2002 | 4 | LB Ray Lewis | Def. | 2011 | 3 | LB Ray Lewis | Def. | 2019 | 12 | QB Lamar Jackson | Off. |
| 2002 | 4 | CB Chris McAlister | ST | 2011 | 4 | LB Jarret Johnson | Def. | 2019 | 15 | QB Lamar Jackson | Off. |
| 2002 | 10 | WR/RS Lamont Brightful | ST | 2011 | 11 | WR Torrey Smith | Off. | 2020 | 1 | QB Lamar Jackson | Off. |
| 2002 | 12 | LB Ed Hartwell | Def. | 2011 | 12 | OLB Terrell Suggs | Def. | 2020 | 5 | LB Patrick Queen | Def. |
| 2002 | 13 | S Chad Williams | Def. | 2011 | 13 | RB Ray Rice | Off. | 2020 | 6 | DE Calais Campbell | Def. |
| 2003 | 2 | RB Jamal Lewis | Off. | 2011 | 14 | OLB Terrell Suggs | Def. | 2020 | 14 | QB Lamar Jackson | Off. |
| 2003 | 6 | S Ed Reed | ST | 2011 | 17 | RB Ray Rice | Off. | 2021 | 2 | OLB Odafe Oweh | Def. |
| 2003 | 12 | QB Anthony Wright | Off. | 2012 | 1 | QB Joe Flacco | Off. | 2021 | 3 | K Justin Tucker | ST |
| 2003 | 16 | RB Jamal Lewis | Off. | 2012 | 6 | RS Jacoby Jones | ST | 2021 | 5 | QB Lamar Jackson | Off. |
| 2003 | 17 | LB Ray Lewis | Def. | 2012 | 16 | RB Ray Rice | Off. | 2022 | 9 | OLB Justin Houston | Def. |
| 2004 | 7 | CB Deion Sanders | Def. | 2013 | 10 | K Justin Tucker | ST | 2022 | 14 | DE Calais Campbell | ST |
| | | | | | | | | | | | |

RAVENS PRO ROWLERS

| | | | No. | | | 1 | - |
|------|------------------|--------|---|------|-------------------------------|----------|--------------|
| 1996 | | 2005 | | 2013 | | 2020 | |
| QB | Vinny Testaverde | Z003 | Jonathan Ogden | DT | Haloti Ngata | | Orlando |
| S | Eric Turner | | oonathan ogach | OLB | Terrell Suggs | DĖ | Calais (|
| U | LITO TUTTICI | 2006 | | K | Justin Tucker | LS | Morgar |
| 1997 | | T | Jonathan Ogden* | G | Marshal Yanda | CB | Marlon |
| LB | Ray Lewis | LB | Ray Lewis* | " | Warshar Tanaa | OLB | Matthe |
| T | Jonathan Ogden | CB | Chris McAlister | 2014 | | FB | Patrick |
| ' | oonathan ogach | QB | Steve McNair* | OLB | Elvis Dumervil | K | Justin 7 |
| 1998 | | S | Ed Reed | RB | Justin Forsett | | |
| LB | Peter Boulware | LB | Bart Scott | LB | C.J. Mosley | | 2020 Pro Boy |
| RS | Jermaine Lewis | LB | Terrell Suggs | G | Marshal Yanda | due | to the COVI |
| LB | Ray Lewis | LB | Adalius Thomas | " | Warshar Tanaa | 0004 | |
| DE | Michael McCrary | | (toe) went to the Pro Bowl | 2015 | | 2021 | |
| T | Jonathan Ogden | | not play; Scott went instead | LS | Morgan Cox | TE | Mark A |
| ST | Bennie Thompson | | s (hand); QB Vince Young | OLB | Elvis Dumervil | RS | Devin D |
| 01 | Deninie Thompson | | .) went in lieu of McNair. | P | Sam Koch | QB | Lamar |
| 1999 | | (1011) | ., went in nea or wicivan. | Ġ | Marshal Yanda | FB | Patrick |
| LB | Peter Boulware | 2007 | | " | Warshar Tanaa | K | Justin 7 |
| LB | Ray Lewis | | Jonathan Ogden | 2016 | | 0000 | |
| DE | Michael McCrary | LB | Ray Lewis | LS | Morgan Cox | 2022 | N / I - A |
| T | Jonathan Ogden | RB | Willis McGahee | FB | Kyle Juszczyk | TE | Mark A |
| Ś | Rod Woodson | S | Ed Reed | LB | C.J. Mosley* | RS | Devin D |
| Ū | 1104 110040011 | | 24 11004 | K | Justin Tucker | CB | Marlon |
| 2000 | | 2008 | | S | Eric Weddle | QB FB | Tyler Hu |
| DT | Sam Adams | ST | Brendon Ayanbadejo | Ğ | Marshal Yanda | | Patrick |
| LB | Ray Lewis | LB | Ray Lewis | Č | Jeremy Zuttah | ILB K | Roquan |
| T | Jonathan Ogden | FB | Le'Ron McClain | _ | y (calf injury) did not play. | K | Justin 1 |
| K | Matt Stover | S | Ed Reed | | , (oanja. , , a.ao. p.a , . | | |
| S | Rod Woodson | LB | Terrell Suggs | 2017 | | MG | CT DDG |
| • | | | ionion odggo | LB | C.J. Mosley | MU | ST PRO |
| 2001 | | 2009 | | OLB | Terrell Suggs | Ray Le | ewis* |
| DT | Sam Adams | LB | Ray Lewis | S | Eric Weddle | | |
| RS | Jermaine Lewis | FB | Le'Ron McClain | | | | han Ogde |
| LB | Ray Lewis | DT | Haloti Ngata | 2018 | | | ed* |
| Т | Jonathan Ogden | S | Ed Reed* | LB | C.J. Mosley | Marsh | nal Yanda |
| TE | Shannon Sharpe | RB | Ray Rice | S | Eric Weddle | Terrell | l Suggs. |
| S | Rod Woodson | | injured hip/ankle) did not play. | DT | Brandon Williams | | Tucker |
| | | | ,,,, | G | Marshal Yanda | | Ngata . |
| 2002 | | 2010 | | | | | _ |
| Т | Jonathan Ogden | K | Billy Cundiff | 2019 | | | Boulwar |
| LB | Peter Boulware | LB | Ray Lewis | TE | Mark Andrews | | an Cox |
| TE | Todd Heap | DT | Haloti Ngata | T | Orlando Brown Jr. | C.J. M | losley |
| | ' | S | Ed Reed* | LS | Morgan Cox | Patric | k Ricard |
| 2003 | | OLB | Terrell Suggs | CB | Marlon Humphrey | | ootball Hal |
| LB | Peter Boulware | | death in family) did not play. | RB | Mark Ingram II | 11010 | Jordan Hai |
| TE | Todd Heap | | , | QB | Lamar Jackson | | |
| RB | Jamal Lewis | 2011 | | OLB | Matthew Judon | | |
| LB | Ray Lewis | G | Ben Grubbs | СВ | Marcus Peters* | | |

2004

CB

Т

S

Jonathan Ogden Τ

Ed Reed

Chris McAlister

Jonathan Ogden

Adalius Thomas

Note: Tied (Kansas City) for the

NFL's most selections in 2003.

LB Ray Lewis

CB Chris McAlister

S Ed Reed

LB Terrell Suggs

2012

FΒ

LB

DT

RB

0LB

S

G

Jacoby Jones RS

Vonta Leach

Haloti Ngata

Terrell Suggs*

Marshal Yanda

* Reed (injury), Rice (family matter)

and Suggs (injury) did not play.

Ray Lewis

Ed Reed*

Ray Rice*

FΒ Vonta Leach DT

Haloti Ngata S Ed Reed

RB Ray Rice

G Marshal Yanda

| ZUZU | |
|------|-------------------|
| T | Orlando Brown Jr. |
| DE | Calais Campbell |
| LS | Morgan Cox |
| CB | Marlon Humphrey |
| OLB | Matthew Judon |
| FB | Patrick Ricard |
| K | Justin Tucker |

wl was not played D-19 pandemic.)

| TE | Mark Andrews |
|----|----------------|
| RS | Devin Duvernay |
| QB | Lamar Jackson |
| FB | Patrick Ricard |
| K | Justin Tucker |

| UZZ | |
|-----|-----------------|
| TE | Mark Andrews |
| RS | Devin Duvernay |
| CB | Marlon Humphrey |
| QB | Tyler Huntley |
| FB | Patrick Ricard |
| ILB | Roquan Smith |
| K | Justin Tucker |
| | |

BOWLS

| · | |
|------------------------------|----|
| Ray Lewis*1 | 13 |
| Jonathan Ogden*1 | 11 |
| Ed Reed* | 9 |
| Marshal Yanda | 8 |
| Terrell Suggs | 7 |
| Justin Tucker | 6 |
| Haloti Ngata | 5 |
| Peter Boulware | 4 |
| Morgan Cox | 4 |
| C.J. Mosley | |
| Patrick Ricard | |
| * Pro Football Hall of Famer | |
| | |



FΒ

Т

S

Patrick Ricard

Ronnie Stanley

Earl Thomas III

Justin Tucker

Marshal Yanda

* Peters (injured) did not play.

Note: Ravens tied (Dallas in 2007)

for the NFL's most-ever selections

on a Pro Bowl roster.

RING OF HONOR & WALTER PAYTON MAN OF THE YEAR

The Ravens' Ring of Honor, presented by Meritage Jewelers, salutes special inductees at M&T Bank Stadium with banners. Each member is recognized for his extraordinary contributions to the NFL, the Ravens and the Baltimore community.



G MARSHAL YANDA Dec. 4 vs. Denver



2021 DT HALOTI NGATA Nov. 28 vs. Cleveland



2019 **HC BRIAN BILLICK** Sept. 30 vs. Cleveland



2015 **S ED REED** Nov. 22 vs. St. Louis



2014 **TE TODD HEAP** Sept. 28 vs. Carolina



2013 **LB RAY LEWIS** Sept. 22 vs. Houston



2012 **RB JAMAL LEWIS** Sept. 9 vs. Cleveland



2011 K MATT STOVER Nov. 20 vs. Cincinnati



T JONATHAN OGDEN Oct. 26 vs. Oakland



2006 **LB PETER BOULWARE** Nov. 5 vs. Cincinnati



DE MICHAEL McCRARY Oct. 4 vs. Kansas City



OWNER ART MODELL Dec. 28 vs. Pittsburgh



2002 **EIGHT BALTIMORE COLTS (ALL HALL OF FAMERS)**



Oct. 20 vs. Jacksonville



2000 **RB EARNEST BYNER** Nov. 26 vs. Cleveland



WALTER PAYTON MAN OF THE YEAR



The Walter Payton NFL Man of the Year Award recognizes an NFL player for his excellence on and off the field. The award was established in 1970 and then renamed in 1999 after the late Hall of Fame Chicago Bears running back, Walter Payton. Each team nominates one player who has had a significant positive impact on his community. In 2011, Ravens C Matt Birk (left) won the prestigious NFL honor.

2022 - Chuck Clark

2021 - Bradley Bozeman

2020 - Bradley Bozeman

2019 - Brandon Carr

2018 - Brandon Carr 2017 - Benjamin Watson

2016 - Steve Smith Sr.

2015 - Steve Smith Sr.

2014 - Torrey Smith

2013 - Torrey Smith

2012 - Anguan Boldin

2011 - Matt Birk (NFL MOTY)

2010 - Anguan Boldin

2009 - Ed Reed

2008 - Ray Lewis

2007 - Ray Lewis

2006 - Ray Lewis

2005 - Edwin Mulitalo

2004 - Rav Lewis

2003 - Ray Lewis

2002 - Jonathan Ogden

2001 - Michael McCrary

| 12 | Abney, Derek (WR/RS) Kentucky, 2004 | 53 | Bradley, Bam (LB) Pittsburgh, 2017-18 |
|----------|---|----|--|
| 95 | Adams, Sam (DT)Texas A&M, 2000-01 | 24 | Brady, Donny (DB) Wisconsin, 1996-98 |
| 43 | Adams, Vashone (S) Eastern Michigan, 1996 | 67 | Bredeson, Ben (G) Michigan, 2020 |
| 16 | Adeboyejo, Quincy (WR)Mississippi, 2017-18 | 88 | Breeland, Jake (TE) Oregon, 2020 |
| 51 | Adeoye, Aaron (OLB) Southeast Missouri State, 2020 | 22 | Brew, Dorian (CB) |
| 11 | Aiken, Kamar (WR) Central Florida, 2014-16 | 57 | Brigance, O.J. (LB) |
| 51 | Alaka, Otaro (LB)Texas A&M, 2019-21 | 45 | Brightful, Lamont (RS) E. Washington, 2002-03 |
| 82 | Alexander, Derrick (WR)Michigan, 1996-97 | 16 | Britton, Eddie (WR) Central State (OH), 1997 |
| 35 | Allen, Anthony (RB) Georgia Tech, 2011-12 | 44 | Brookins, Jason (RB)Lane College, 2000-01 |
| 37 | Allen, Javorius (RB)Southern California, 2015-18 | 77 | Brooks, Ethan (T) Williams College, 2002-04 |
| 29 | Allen, Terry (RB) | 17 | Brooks, Nate (DB) |
| 38 | Ali, Charles (FB) Arkansas-Pine Bluff, 2009 | 31 | Brooks, Terrence (S) |
| 66 | Anderson, Bennie (OL) Tennessee State, 2001-04 | 12 | Brown, Anthony (QB) |
| 14 | Anderson, Derek (QB) Oregon State, 2005 | 59 | Brown, Arthur (LB) Kansas State, 2013-15 |
| 38 | Anderson, Mike (RB) | 23 | Brown, Chykie (CB) |
| 79 | Anderson, Willie (T) | 51 | Brown, Cornell (LB) |
| 89 | Andrews, Mark (TE) | 18 | Brown, Curtis (WR) |
| 5 | Armour-Davis, Jalyn (CB) | 83 | Brown, Daniel (WR/TE)James Madison, 2015-16 |
| 88 | Armour, Justin (WR) | 60 | Brown, Jason (G/C) |
| 35 | Arrington, Kyle (CB) | 13 | Brown, John (WR) Pittsburg State, 2018 |
| | Arrica Harman (OL) | | Drown Loon (C) |
| 70 | Arvie, Herman (OL) | 69 | Brown, Leon (G) |
| 74 | Attacky James (UL) | 14 | Brown, Marlon (WR) |
| 47 | Attaochu, Jeremiah (OLB) | 5 | Brown, Marquise (WR) Oklahoma, 2019-21 |
| 23 | Averett, Anthony (CB) Alabama, 2018-21 | 31 | Brown, Omar (S) |
| 51 | Ayanbadejo, Brendon (LB) | 78 | Brown, Orlando (T)S. Carolina St., 1996-98, 2003-05 |
| 30 | Ayanbadejo, Obafemi (FB)San Diego State, 1999-2001 | 78 | Brown Jr., Orlando (T) |
| 56 | Babin, Jason (OLB) Western Michigan, 2015 | 47 | Brown, Ricky (LB) |
| 3 | Bahar, Kenji (QB) Monmouth, 2021 | 88 | Bryant, Dez (WR) Oklahoma State, 2020 |
| 35 | Bailey, Robert (DB) | 49 | Bryant, D.J. (LB)James Madison, 2013 |
| 86 | Bajema, Billy (TE)Oklahoma State, 2012-13 | 10 | Bulger, Mark (QB) |
| 23 | Baldwin, Randy (RB) Mississippi, 1996 | 54 | Burgess, Prescott (LB)Michigan, 2007-11 |
| 12 | Banks, Tony (QB) Michigan State, 1999-2000 | 90 | Burnett, Rob (DE) |
| 94 | Bannan, Justin (DT) | 85 | Burrough, Jonathan (TE) New Mexico, 2001 |
| 80 | Bannister, Alex (WR) Eastern Kentucky, 2006 | 17 | Butler, Jeremy (WR) Tennessee-Martin, 2014-15 |
| 50 | Barnes, Antwan (LB) Florida International, 2007-09 | 38 | Butler, Robb (DB) |
| 7 | Bateman, Rashod (WR) Minnesota, 2021-22 | 21 | Byner, Earnest (RB) East Carolina, 1996-97 |
| 28 | Baxter, Gary (DB) | 56 | Bynes, Josh (LB) |
| 12 | Beck, John (QB) | 25 | Byrdsong, Shawn (DB)Mississippi State, 2002 |
| 47 | Biegel, Vince (OLB) Wisconsin, 2022 | 17 | Cain, Deon |
| 17 | Bell, Le'Veon (RB) Michigan State, 2021 | | Caldwell, Mike (LB) Middle Tennessee State, 1996 |
| 28 | Bethel, Justin (CB) | 12 | |
| 70 | Bergstrom, Tony (G/T) | 93 | Campbell, Calais (DT) |
| /b | Bernstein, Alex (OL) | | Canady, Maurice (CB) |
| 28 45 | Berry, Damien (RB) Miami (FL), 2011-12 | | Cannon, Trenton (RB)Virginia State, 2021 |
| 45 | Beyer, Brennen (OLB) | 99 | Canty, Chris (DE) |
| 68 | Bilukidi, Christo (DT) | | Carpenter, James (G) |
| 77 | Birk, Matt (C) | 39 | Carr, Brandon (CB) |
| 89 | Bishop, Harold (TE) LSU, 1996 Blackshear, Jeff (G) NE Louisiana, 1996-99 | 25 | Carr, Chris (CB/RS) |
| 69 | Plake Left (OP) Foot Caroline 2002 | | Carter, Chris (OLB)Fresno State, 2015-16 |
| 11 | Blake, Jeff (QB) East Carolina, 2002 | | Carter, Dale (DB) |
| 49 | Board, Chris (LB) | 10 | Case, Stoney (QB) New Mexico, 1999 |
| 74 | Bobo, Orlando (OL) | 23 | Cason, Antoine (CB) Arizona, 2014 |
| 82 | Bolden, Slade (WR) | | Cavil, Ben (OL) Oklahoma, 1997-98 |
| 81 | Boldin, Anquan (WR) | 65 | Caylor, Drew (OL) |
| 7 | Boller, Kyle (QB) | 9Z | Chase, Martin (DT) |
| 70 | Bolling, Nate (DT)Wake Forest, 2003 | 00 | Chester, Chris (G/C) Oklahoma, 2006-10 |
| 38 | Bonds, Terrell (CB) | | Clark, Chuck (S) |
| 36 | Booth, Isaac (DB) | 87 | Clark, Dallas (TE) lowa, 2013 |
| 67 | Boulware, Peter (OLB)Florida State, 1997-2005 | 55 | Clark, Sedric (LB)Tulsa, 1996 Clausell, Blaine (T)Mississippi State, 2015 |
| 58 2 | Bouman, Todd (QB) | | Clausen, Jimmy (QB) |
| | Bowanko, Luke (C/G)Virginia, 2017 | 16 | Clay, Kaelin (WR/RS) |
| 61 54 | Bowser, Tyus (OLB) | 16 | Clayton, Mark (WR) Oklahoma, 2005-09 |
| 35 | Boykin, Brandon (CB) | | Cleveland, Ben (G) |
| 80 | Boykin, Miles (WR) | 81 | Coates, Ben (TE)Livingstone, 2000 |
| 86 | Boyle, Nick (TE) Delaware, 2015-22 | | Cody, Dan (LB/DE) Oklahoma, 2005-07 |
| 77 | Bozeman, Bradley (G/C) Alabama, 2018-21 | คว | Cody, Terrence (DT)Alabama, 2010-14 |
| 11 | Dozonian, Drauley (0/0/ Alabania, 2010-21 | UZ | Outy, Terrefice (DT) |

| 34 | Collins, Alex (RB) | 81 | Escobar, Gavin (TE) | San Diego State, 2017 |
|----|---|----|--------------------------|------------------------------|
| 63 | Collins, Mike (G) | 85 | Ethridge, Ray (WR) | |
| 49 | Collins, Ryan (TE) St. Thomas (MN), 1999 | 29 | Evans, Charles (FB) | |
| | Colon Truston (C) Missouri 2020 22 | | | |
| 63 | Colon, Trystan (C) | 83 | Evans, Lee (WR) | |
| 37 | Considine, Sean (S) lowa, 2012 | | Everitt, Steve (C) | |
| 72 | Cook, Damion (T) Bethune-Cookman, 2002-04 | 77 | Faalele, Daniel (T) | Minnesota, 2022 |
| 26 | Cook, Emanuel (S) South Carolina, 2011-12 | 45 | Ferguson, Jaylon (OLB) | Louisiana Tech, 2019-21 |
| 49 | Copeland, Brandon (OLB)Pennsylvania, 2022 | 16 | Figurs, Yamon (WR/RS) | Kansas State, 2007-08 |
| 15 | Copper, Terrance (WR) East Carolina, 2008 | 8 | Finnerty, Cullen (QB) | Grand Valley State, 2007 |
| 51 | Correa, Kamalei (LB) Boise State, 2016-17 | 98 | Fitch, Zarnell (DT) | TCU, 2007 |
| 23 | Cotton, Kenyon (FB)SW Louisiana, 1997-98 | 37 | Fitzhugh, Keith (S) | Mississippi State, 2009 |
| 64 | Cousins, Oniel (G/T)UTEP, 2008-10 | 5 | Flacco, Joe (QB) | Delaware 2008-18 |
| 46 | Cox, Morgan (LS) | 70 | | Alahama 2020 |
| 15 | Crabtree, Michael (WR)Texas Tech, 2018 | | Flynn, Mike (C) | Maina 1007 2007 |
| 97 | Crawford, Aaron (DT) | 71 | Folau, Spencer (T) | Maine, 1997-2007 |
| | Crandius Dandin (C/T) | | Factor Day (DI) | Iudilo, 1990-2000 |
| 60 | Crecelius, Randin (G/T)Portland State, 2019 | 78 | Footman, Dan (DL) | |
| 51 | Croel, Mike (LB) Nebraska, 1996 | 48 | Ford, Chase (TE) | |
| 84 | Culkin, Sean (TE) Missouri, 2020 | | Forsett, Justin (RB) | |
| 7 | Cundiff, Billy (K) | | Fort, L.J. (LB) | |
| 1 | Cunningham, Randall (QB) UNLV, 2001 | 91 | | Georgia Tech, 1996 |
| 80 | Curtis, Tony (TE) Portland State, 2009 | 24 | Foxworth, Domonique (CB) | |
| 72 | Dafney, Bernard (OL) Tennessee, 1997 | 91 | | Tennessee, 2003-06 |
| 91 | Dalton, Lional (DT) Eastern Michigan, 1998-2001 | 38 | Franks, Dominique (CB) | Oklahoma, 2014 |
| 30 | Daniel, Eugene (CB) Louisiana State, 1997 | 97 | Frase, Paul (DE) | Svracuse, 1998 |
| 31 | Daniel, Robertson (DB) | 94 | Frederick, Mike (DL) | Virginia, 1996-98 |
| 53 | Daniels, Dexter (LB) | | Freeman, Devonta (RB) | Florida State 2021 |
| 30 | Daniels, P.J. (RB) Georgia Tech, 2006-08 | 58 | Freeny, Jonathan (LB) | |
| 81 | Daniels, Owen (TE) | | Fuller, Corey (CB/S) | Florida State 2003-04 |
| 81 | Darling, Devard (WR) | 23 | Fuller, Kyle (CB) | |
| 56 | Davis, Anthony (LB) | 71 | Gaither, Jared (T) | |
| | Davis, Pilly (M/D) Dittaburah 1000 2000 | | | |
| 86 | Davis, Billy (WR) | 35 | Gardner, Carwell (FB) | Down Ctate 2000 02 |
| 94 | Davis, Carl (DT)lowa, 2015-17 | | Gash, Sam (FB) | |
| 28 | Davis, Mike (RB)South Carolina, 2022 | 44 | Gaston, Willie (CB) | |
| 39 | Davis, Will (CB) | 40 | | Northern Arizona, 2009 |
| 85 | DeLong, Greg (HB)North Carolina, 1999 | 61 | Gibson, Gary (DT) | |
| 47 | Demps, Will (S)San Diego State, 2002-05 | 33 | Gilchrist, Marcus (S) | Clemson, 2020 |
| 47 | Desir, Pierre (DB) Lindenwood, 2020 | 80 | Gillmore, Crockett (TE) | Colorado State, 2014-17 |
| 60 | DeVries, Jed (OL) | 13 | Givens, Chris (WR) | |
| 84 | Dickson, Ed (TE) Oregon, 2010-13 | 73 | | |
| 8 | Dilfer, Trent (QB)Fresno State, 2000 | 62 | Goeas, Leo (OL) | |
| 87 | Dinkins, Darnell (TE) Pittsburgh, 2004-05 | 50 | Goganious, Keith (LB) | Penn State, 1996 |
| 96 | Divens, Lamar (DT) Tennessee State, 2008-10 | 56 | Gooden, Tavares (LB) | Miami (FL), 2008-10 |
| 30 | Dixon, Kenneth (RB) Louisana Tech, 2016-18 | 76 | Gordon, Amon (DT) | Stanford, 2007 |
| 27 | Dobbins, J.K. (RB) Ohio State, 2020-22 | 85 | Gordon, Richard (TE) | Miami (FL), 2015 |
| 70 | Donnal, Andrew (G/T) | 37 | Gorrer, Danny (DB) | Texas A&M, 2011, 2014 |
| 31 | Dorsey, Khalil (CB)Northern Arizona, 2020-21 | 66 | Gradkowski, Gino (C/G) | Delaware, 2012-14 |
| 17 | Doss, Tandon (WR) Indiana, 2011-13 | 24 | Graham, Corey (CB) | New Hampshire, 2012-13 |
| 94 | Douglas, Marques (DL) Howard, 1999, 2001-04, 2008 | 34 | Graham, Jay (RB) | Tennessee 1997-99 |
| 36 | Dowden, Corey (DB) | 12 | Graham, Shayne (K) | West Virginia 2011 |
| 17 | Drake, Kenyan (RB) Alabama, 2022 | 84 | Grant, Janarion (WR/RS) | Rutgers 2018 |
| 38 | Draughn, Shaun (RB)North Carolina, 2013 | 63 | Grasu, Hroniss (G/C) | |
| 80 | Drew, Davon (TE) East Carolina, 2009-11 | 18 | Grbac, Elvis (QB) | |
| 62 | Ducasse, Vladimir (G) | 86 | Green, Eric (TE) | Liborty 1006-08 |
| | Dumervil, Elvis (OLB)Louisville, 2013-16 | | Green, Howard (DT) | Lauisiana Ctata 2002 |
| 58 | Dullier VII, Elvis (ULD) | 95 | Croop Justin (FD) | Montone 2005 07 |
| 13 | Duvernay, Devin (WR) | 33 | Green, Justin (FB) | Control Missouri Ct. 2004 OF |
| 40 | Edison, Pedro (TE) E. Tennessee State, 2000 | 54 | Green, Roderick (LB) | |
| 93 | Edwards, Dwan (DE) Oregon State, 2004-09 | | Greenwood, Chris (CB) | Albion, 2014 |
| 35 | Edwards, Gus (RB)Rutgers, 2018-22 | 97 | Gregg, Kelly (DT) | Uklahoma, 2000-10 |
| 70 | Ehinger, Parker (G) | 59 | Greisen, Nick (LB) | Wisconsin, 2007-08 |
| 33 | Elam, Matt (S) Florida, 2013-16 | 3 | Griffin III, Robert (QB) | Baylor, 2018-20 |
| 59 | Ellerbe, Dannell (LB) Georgia, 2009-12 | 66 | Grubbs, Ben (G) | |
| 8 | Elling, Aaron (K) | 65 | Gurode, Andre (G/C) | Colorado, 2011 |
| 32 | Elliott, DeShon (S) Texas, 2018-21 | 93 | Guy, Lawrence (DE) | Arizona State, 2014-16 |
| 71 | Ellis, Justin (DT) Louisiana Tech, 2019-21 | 62 | Hale, David (G/T) | Weber State, 2008-10 |
| 72 | Ellison, Atiyyah (DT) Missouri, 2006 | 58 | Haley, Dennis (LB) | Virginia, 2005-06 |
| 61 | Elmore, John (OL)Texas, 1997 | 95 | Hall, Bryan (DT) | Arkansas State, 2012 |
| 71 | Eluemunor, Jermaine (G/T)Texas A&M, 2017-18 | 81 | Hambrick, Kenyon (WR) | Alabama A&M, 2001 |
| | | | • • • | , |

| 54 | Hamilton, Adrian (OLB) Prairie View A&M, 2012-13 | 39 | Johnson, Chris (CB) | Louisville, 2012 |
|----------|---|----------|----------------------------|---|
| 14 | Hamilton, Kyle (S) | 55 | Johnson, J.R. (LB) | Syracuse, 2002 |
| 22 | Hamlin, Ken (S) Arkansas, 2010 | 95 | Johnson, Jarret (LB/DE) | Alabama, 2003-11 |
| 4 | Harbaugh, Jim (QB) Michigan, 1998 | 15 | Johnson, Josh (QB) | San Diego, 2021 |
| 70 | Harewood, Ramon (G/T) Morehouse, 2010-12 | 62 | Johnson, Kaleb (G) | Rutgers, 2015 |
| 82 | Harper, Justin (WR) Virginia Tech, 2008-10 | 85 | | Syracuse, 2004 |
| 51 | Harris, Bernardo (LB) North Carolina, 2002-03 | 83 | Johnson, Patrick (WR) | Oregon, 1998-2001, 2004-05 |
| 45 | Harris, Corey (S)Vanderbilt, 1998-2001 | 83 | Johnson, Ron (WR) | Minnesota, 2002-03 |
| 33 | Harris, Davontae (CB) Illinois State, 2020 | 58 | Johnson, Steven (LB) | Kansas, 2017 |
| 67 | Harrison, Chris (G) Virginia, 1999 | 50 | | Youngstown State, 2001, 06 |
| 40 | Harrison, Malik (LB)Ohio State, 2020-22 | 58 | | UTEP, 2019 |
| 48 | Hartley, Frank (TE) Illinois, 1996 | 97 | Jones, Arthur (DE) | Syracuse, 2010-13 |
| 56 | Hartwell, Edgerton (LB) | 27 | Jones, Cyrus (CB/RS) | Alabama, 2018-19 |
| 6 | Hauschka, Steve (K)North Carolina State, 2008-09 | 56 | Jones, Edgar (LB/TE) | SE Missouri State, 2007-11 |
| 59 | Hayes, Daelin (OLB) | 12 | | Lane College, 2012-14 |
| 86 | Heap, Todd (TE) Arizona State, 2001-10 | 97 | | Northern Iowa, 1996-98 |
| 70 | Hellestrae, Dale (LS) Southern Methodist, 2001 | 88 | | Indiana (PA), 2000-03 |
| 69 | Henry, Willie (DT)Michigan, 2016-18 | 31 | | North Carolina, 1997 |
| 67 20 | Hernandez, Adam (OL) | 82 66 | Jones, Terry (TE) | Alabama, 2002-05 Western Carolina, 1996 |
| | Hester Sr., Devin (WR/RS) Miami, 2016 | | Jones, Tony (1) | Connection 2022 |
| 14 43 | Hill, Jaylen (CB)Jacksonville State, 2017-18 | 98 | Jones Smith Jaryd (T) | Connecticut, 2022 Pittsburgh, 2021 |
| 43 | Hill, Justice (RB)Oklahoma State, 2019-22 | 78 | Joseph Diguant (T) | Florida International, 2017 |
| 33 | Hill III, Will (S)Florida, 2014-15 | 99 | | Grand Valley State, 2016-20 |
| 33 | Hoard, Leroy (RB) | 44 | | |
| 66 | Holden, Will (G)Vanderbilt, 2020 | 92 | | Miami (FL), 2019 |
| 33 | Holmes, Priest (RB) | 70 | Katula Matt (IS) | |
| 15 | Horsey, Albert (WR) | 92 | Kaufusi Bronson (DF) | BYU, 2016-17 |
| 70 | Houser, Kevin (LS) Ohio State, 2010 | 91 | Kelly, Xavier (DT) | Arkansas, 2021 |
| 84 | Houshmandzadeh, T.J. (WR) Oregon State, 2010 | 96 | Kemoeatu, Ma'ake (DT) | Utah, 2002-05, 2012 |
| 50 | Houston, Justin (OLB) | 47 | Kennard, Devon (OLB) | USC, 2022 |
| 77 | Howard, Austin (T)Northern Iowa, 2017 | 12 | | Augusta State, 2001 |
| 66 | Hudson, John (LS) Auburn, 2000 | 88 | Kinchen, Brian (TE) | Louisiana State, 1996-98 |
| 42 | Huff, Marqueston (S)Wyoming, 2016 | 94 | Kindle, Sergio (OLB) | Texas, 2010-12 |
| 29 | Huff, Michael (S)Texas, 2013 | 59 | Klein, A.J. (ILB) | Iowa State, 2022 |
| 33 | Hughley, Delvin (CB) Jacksonville State, 2001 | 34 | Knight, Tom (CB) | lowa, 2002-03 |
| 44 | Humphrey, Marlon (CB) Alabama, 2017-22 | 4 | Koch, Sam (P) | Nebraska, 2006-21 |
| 5 | Hundley, Brett (QB) | 88 | | Iowa State, 2022 |
| 23 | Hunter, Dameon (RB) | 60 | Kooistra, Scott (G/T) | North Carolina State, 2010 |
| 23 | Hunter, Earnest (RB) SE Oklahoma, 1996 | 57 | Kopp, Jeff (LB) | USC, 1998-99 |
| 84 | Hunter, Javin (WR) | 74 | Kracalik, Mike (1) | San Diego State, 2006-08 |
| 2 | Huntley, Tyler (QB) | 99 | Kruger, Paul (OLB/DE) | |
| | Hurst, Hayden (TE)South Carolina, 2018-19 | 60 | Kublanow, Brandon (C) | Georgia, 2017 |
| 74 | Hurst, James (G/T) | | Kunn, Scott (IE) | Louisville, 2008 |
| 80 | Hymes, Randy (WR) | 37 | Lake, Carnell (5) | UCLA, 2001 |
| 32 21 | Ihedigbo, James (S) | 26 38 | Langford Joromy (PP) | Georgia Tech, 2006-10 Michigan State, 2017 |
| 83 | Isabella, Andy (WR) | 38 | Langham Antonio (DR) | Alabama, 1996-97 |
| 64 | Isaia, Sale (G) | 17 | Larigitatii, Attionio (DD) | UCLA, 2018 |
| 87 | Ismail, Qadry (WR)Syracuse, 1999-2001 | | Lawrence Matt (RR) | Massachusetts, 2009-11 |
| 35 | Ivy, Corey (CB) Oklahoma, 2006-09 | | | East Carolina, 2011-13 |
| 29 | Jackson, Asa (CB/RS) | | | Colorado State, 1998 |
| 33 | Jackson, Bennett (S) | 36 | Leonhard, Jim (S) | Wisconsin, 2008 |
| 50 | Jackson, Brad (LB) Cincinnati, 1998-2001 | 41 | | Tennessee State, 2012-21 |
| 15 | Jackson, DeSean (WR) | | | Notre Dame, 2011 |
| 8 | Jackson, Lamar (QB)Louisville, 2018-22 | 72 | | Nebraska, 2016-18 |
| 81 | Jackson, Michael (WR)Southern Miss., 1996-98 | 31 | | Tennessee, 2000-06 |
| 17 | Jackson, Robert (CB)UNLV, 2021 | | | Maryland, 1996-2001 |
| 39 | Jacobs, Tramain (CB)Texas A&M, 2014 | 23 | Lewis, Kendrick (S) | Mississippi, 2015-16 |
| 71 | James, Ja'Wuan (T) Tennessee, 2021-22 | 52 | Lewis, Ray (LB) | Miami (FL), 1996-2012 |
| 54 | James, Robert (LB) Arizona State, 2013 | 31 | Lewis-Harris, Chris (CB) | Chattanooga, 2016 |
| 25 | Jenkins, DeRon (DB) | | Lewis-Moore, Kapron (DE) | Notre Dame, 2013-15 |
| 38 | Jean-Baptiste, Stanley (CB) Nebraska, 2017-18 | 80 | Likely, Isaiah (TE) | Coastal Carolina, 2022 |
| 31 | Jefferson II, Tony (S) Oklahoma, 2017-19, 2021 | | | lowa, 2022 |
| 6 | Jenkins, J.R. (K) | 61 | | Mississippi, 1999 |
| 66 | Jensen, Ryan (G/C) Colorado State-Pueblo, 2013-17 | 5 | Lloyd, Rhys (K) | Minnesota, 2007 |
| 99 | Jernigan, Timmy (DT)Florida State, 2014-16 | 50 | Lopez, Nicholas (LB) | Texas Southern, 1997 |

| | | | 10 1999 | |
|----------|--|----------|--------------------------|--|
| 59 | Louis, Lamar (LB) LSU, 2016 | 27 | Mouton, Cash (CB) | Louisiana-Monroe, 2005 |
| 35 | Love, Clarence (DB) | 34 | | |
| 6 | Lucas, Ray (QB) | 64 | | Arizona, 1999-2006 |
| 39 | Luchey, Nick (FB) | 28 | | Central Florida, 2021 |
| 49 | Luckett, Cavellis (LB) Middle Tennessee State, 2016 | 16 | Murphy, Nick (P) | Arizona State, 2004 |
| 95 | Lyle, Rick (DL) | 43 | Nakamura, Haruki (S) | Cincinnati, 2008-11 |
| 29 | Lyons, Lamar (DB) Washington, 1997 | 11 | | Tennessee, 1999-2000 |
| 18 | Maclin, Jeremy (WR) Missouri, 2017 | 42 | Neal, Lorenzo (FB) | Fresno State, 2008 |
| 94 | Mack, Daylon (DT) | 63 | Ndukwe, Ikechuku (G) | Northwestern, 2006-07 |
| 94 | Mack, Isaiah (NT) | 6 | Nedney, Joe (K) | San Jose State, 1999 |
| 92 | Madubuike, Justin (DT)Texas A&M, 2020-22 | 56 | | Penn State, 2005 |
| 59 | Maese, Joe (LS) | 67 | Nembot, Stephane (1) | Colorado, 2016-17 |
| 30 | Magee, Terrence (RB)Louisiana State, 2015 | 67 | | Kansas State, 1996-97 |
| 15 | Mallett, Ryan (QB) | 92 | Ngata, Haioti (DT) | Oregon, 2006-14 |
| 37 | Marshall, Iman (CB) | 91 | Ngakoue, Yannick (DE) | Maryland, 2020 |
| 29 85 | Martin, Derrick (CB) | 91 | | Stephen F. Austin, 2022 |
| 13 | Mason, Derrick (WR)Michigan State, 2005-10 Matthews, Chris (WR)Kentucky, 2015-17 | 82 42 | | Northern Illinois, 2007 Cincinnati, 2004-05 |
| 72 | Mattison, Bryan (DL/OL) | 95 | Nugant Dayo (DE) | Cincilinati, 2004-05 |
| 17 | Maxwell, Marcus (WR) | 89 | Ofodile A I (TE) | Missouri, 1996-99 |
| 88 | Mayle, Vince (WR/TE)Washington State, 2016-17 | 67 | Orbushi Cadric (T) | Texas A&M, 2021 |
| 58 | McAdoo, Michael (OLB) | 87 | Onden Jeff (WR) | Eastern Washington, 2002 |
| 21 | McAlister, Chris (CB) | 75 | Ogden Jonathan (T) | |
| 98 | McBean, Ryan (DT) Oklahoma State, 2012 | 25 | | North Alabama, 2005-06, 2008 |
| 37 | McCann, Bryan (CB) Southern Methodist, 2010-11 | 74 | Oher, Michael (T) | Mississippi, 2009-13 |
| 53 | McClain, Jameel (LB)Syracuse, 2008-13 | 90 | Oiabo, David (OLB) | Michigan, 2022 |
| 33 | McClain, Le'Ron (FB) Alabama, 2007-10 | 84 | Oliver, Josh (TE) | San Jose State, 2021-22 |
| 50 | McClellan, Albert (LB) Marshall, 2011-18 | 56 | Olsavsky, Jerry (LB) | Pittsburgh, 1998 |
| 54 | McCloud, Tyrus (LB)Louisville, 1997-98 | 48 | Onwuasor, Patrick (LB) | Portland State, 2016-19 |
| 33 | McRae, Tony (CB) North Carolina A&T, 2017 | 54 | | North Texas, 2014-16 |
| 99 | McCrary, Michael (DE) Wake Forest, 1997-2002 | 72 | | Iowa State, 2012-15 |
| 47 | McCrary, Nate (RB) Saginaw Valley State, 2021 | 6 | | Glenville St. (WV), 1996 |
| 58 | McCune, Robert (LB)Louisville, 2007-08 | 99 | Oweh, Odafe (OLB) | Penn State, 2021-22 |
| 47 | McDermott, Kevin (LS) | | Parker, J'Vonne (DT) | |
| 23 | McGahee, Willis (RB) Miami (FL), 2007-10 | 91 | Parker, Riddick (DE) | North Carolina, 2002-03 |
| 69 | McKenzie, Kahlil (G/DT) Tennessee, 2021 | | Parmele, Jalen (RB) | Toledo, 2008-10 |
| 38 | McKie, Jason (FB) | 30 | | lowa, 2009 |
| 91 78 | McKinney, Brandon (DT) Michigan State, 2008-11 McKinnie, Bryant (T) Miami (FL), 2011-13 | 79 59 | | Illinois, 2003-06 Michigan, 2000 |
| 76 9 | McNair, Steve (QB) Alcorn State, 2006-07 | 96 | Paka Cr. Domata (DT) | |
| 90 | McPhee, Pernell (OLB) Mississippi State, 2011-14, 2019-21 | 11 | | Central Florida, 2015-17 |
| 7 | McSorley, Trace (QB) | | | Northern Arizona, 2002 |
| | Means, Steven (DE) | 24 | Peters Marcus (CR) | Washington, 2019-22 |
| 65 | Mekari, Patrick (OL) | 53 | | Oklahoma, 1997-99 |
| 13 | Mellette, Aaron (WR) Elon, 2013 | 24 | | Penn State, 2008 |
| 38 | Melvin, Rashaan (CB)Northern Illinois, 2014-15 | 53 | | Illinois, 2022 |
| 21 | Metcalf, Eric (RB)Texas, 1996-98 | 58 | Phillips, Jason (LB) | TCU, 2009-11 |
| 36 | Miles, Jeromy (S) Massachusetts, 2013-14 | 74 | Phillips, Tyre (G/T) | Mississippi State, 2020-21 |
| 30 | Miller, Prince (CB) | 81 | Pierce, Aaron (TE) | Washington, 1999 |
| 97 | Missouri, Dwayne (DE) Northwestern, 2001 | 30 | | Temple, 2012-14 |
| 42 | Mitchell, Anthony (DB) Tuskegee, 1999-2002 | 58 | | Samford, 2016-19, 2022 |
| 60 | Mitchell, Jeff (C) | 4 | Pierre-Paul, Jason (OLB) | South Florida, 2022 |
| 19 | Mitchell, Scott (QB)Utah, 1999 | 88 | Pitta, Dennis (TE) | BYU, 2010-16 |
| 79 | Moll, Tony (G/T) | 24 | | Northwestern State, 2006-07 |
| 60 | Monroe, Eugene (T) | 98 | | Tennessee State, 1996 |
| 9 | Montgomery, Greg (P) Michigan State, 1996-97 | 43 | | Virginia, 1999-2000 |
| 88 | Montgomery, Ty (WR/RB)Stanford, 2018 | 83 | Poljan, Iony (TE) | Virginia, 2021 |
| 10 | Moore, Chris (WR/RS) | 31 | Pollard, Bernard (S) | Purdue, 2011-12 |
| 84 | Moore, Clarence (WR)Northern Arizona, 2004-06 | 50 | Polley, Iommy (LB) | |
| 46 | Moore, Nick (LS) | 24 | Potte Possevelt /FP\ | Oklahoma State, 2001-02 |
| 27 16 | Moore, Stevon (S) Mississippi, 1996-99 | 42 | | NE Louisiana, 1998 Louisville, 2000 |
| 16 33 | Morgan, Joe (WR) | 76 59 | | Ohio State, 1996 |
| 33 | Morrow, Harold (FB) | 72 | | Oklahoma, 2019-22 |
| აა 78 | Moses, Morgan (T) | 26 | | Auburn, 2016 |
| 57 | Mosley, C.J. (LB) Alabama, 2014-18 | 27 | Price, Sheldon (CB) | UCLA, 2015-17 |
| 43 | Mostert, Raheem (RB/RS) Purdue, 2015 | 61 | Prince, R.J. (G) | North Carolina, 2020 |
| . • | | | | |

442

| 3 | Proche II, James (WR) Southern Methodist, 2020-22 | 87 | Singleton, Nate (WR) Grambling State, 1997 |
|----|--|----|---|
| 27 | Prude, Ronnie (CB) Louisiana State, 2006-07 | 65 | Siragusa, Nico (G) San Diego State, 2017 |
| 90 | Pryce, Trevor (DE) | 98 | Siragusa, Tony (DT) Pittsburgh, 1997-2001 |
| | | | |
| 80 | Purnell, Lovett (TE) | 94 | Simon, John (OLB) |
| 6 | Queen, Patrick (LB) Louisiana State, 2020-22 | 68 | Skura, Matt (C/G) |
| 61 | Rabach, Casey (C/G) Wisconsin, 2001-04 | 69 | Slaughter, Chad (T)Alcorn State, 2008 |
| 67 | Rackley, Will (G)Lehigh, 2014 | 53 | Slaughter, T.J. (LB)So. Mississippi, 2003-04 |
| 31 | Rainey, Bobby (RB) Western Kentucky, 2012, 2017 | 76 | Smith, Andre (T) Alabama, 2019, 2021 |
| 93 | Redding, Cory (DE)Texas, 2010-11 | 51 | Smith, Daryl (LB) Georgia Tech, 2013-15 |
| 7 | Redman, Chris (QB) Louisville, 2000-03 | 96 | Smith, Fernando (DE) |
| 33 | Redmon, Tellis (RB) Minnesota, 2002 | 22 | Smith, Jimmy (CB) Colorado, 2011-21 |
| | Dedmand Adam (C) | | Conit Lawrence (T) Towns of Chats 2002 |
| 53 | Redmond, Adam (C) | 73 | Smith, Lawrence (T) |
| 16 | Reed, David (WR/RS) | 82 | |
| 20 | Reed, Ed (S)Miami (FL), 2002-12 | 11 | Smith, Marcus (WR)New Mexico, 2008-10 |
| 76 | Reid, Jah (G/T) Central Florida, 2011-14 | 51 | Smith, Mike (LB) Texas Tech, 2005-07 |
| 85 | Reisner, Allen (TE) lowa, 2015 | 32 | Smith, Musa (RB) |
| 77 | Reitz, Joe (T) Western Michigan, 2008 | 18 | Smith, Roquan (ILB)Georgia, 2022 |
| 7 | Renner, Bryn (QB)North Carolina, 2015 | 82 | |
| 86 | Reuland, Konrad (TE) | 88 | Smith, Trent (TE)Oklahoma, 2003-04 |
| 81 | Reynolds, Keenan (WR/RS) Navy, 2016 | 10 | Smith, Troy (QB) Ohio State, 2007-09 |
| | | | |
| 79 | Reynolds, Micajah (DT) Michigan State, 2015 | 90 | Smith, Za'Darius (OLB) Kentucky, 2015-18 |
| 32 | Rhett, Errict (RB) | 89 | Smith Sr., Steve (WR) Utah, 2014-16 |
| 39 | Ricard, Alan (FB) NE Louisiana, 2000-05 | 46 | Smithson, Fish (DB) Kansas, 2019 |
| 42 | Ricard, Patrick (FB/DL) Maine, 2017-22 | 83 | Snead IV, Willie (WR/RS) Ball State, 2018-20 |
| 27 | Rice, Ray (RB)Rutgers, 2008-14 | 43 | Solwold, Mike (LS)Wisconsin, 2003-04 |
| 48 | Richards, Jordan (S) Stanford, 2019-21 | 96 | Spears, Marcus (DE)Louisiana State, 2013 |
| 5 | Richardson, Kyle (P) Arkansas State, 1998-2001 | 18 | Stallworth, Donté (WR) |
| 14 | Richardson, Wally (QB) | 49 | Stanford, Julian (OLB) |
| 9 | Richey, Wade (K) Louisiana State, 2003-04 | 79 | Stanley, Ronnie (T) |
| | Dimmt Drian (C) | | |
| 69 | Rimpf, Brian (G) East Carolina, 2004-06 | 14 | St. Pierre, Brian (QB) |
| 97 | Rivers, Chauncey (OLB)Mississippi State, 2020 | 11 | Stark, Jon (QB)Trinity International, 1996 |
| 11 | Roberts, Seth (WR)West Alabama, 2019 | 22 | |
| 30 | Robertson, Rob (FB) Northwestern State (LA), 1998 | 41 | Staten, Ralph (S) Alabama, 1997-98 |
| 10 | Robinson, Demarcus (WR)Florida, 2022 | 21 | Stephens, Brandon (DB) Southern Methodist, 2021-22 |
| 61 | Robinson, Kareem (DE)TennChattanooga, 1998 | 24 | |
| 87 | Robinson, Marcus (WR) South Carolina, 2003 | 10 | Stewart, Kordell (QB) Colorado, 2004-05 |
| 76 | Rodgers, Jake (T)Eastern Washington, 2020 | 56 | Stills, Gary (LB) |
| 69 | Rodgers, Stefan (G/T) Lambuth, 2010 | 80 | Stokley, Brandon (WR) SW Louisiana, 1999-2002, 2013 |
| 83 | Roe, James (WR) Norfolk State, 1996-98 | 39 | |
| | Rolle, Jumal (CB) Catawba, 2015-16 | | |
| 38 | | | Stone, Geno (S) |
| 22 | Rolle, Samari (CB) Florida State, 2005-09 | 11 | |
| 38 | Ross, Aaron (CB) | 3 | |
| 40 | Ross, Cory (RB) Nebraska, 2006-07 | | Streeter, Tommy (WR) Miami (FL), 2012 |
| 10 | Ross, Jeremy (WR) California, 2015 | | Suggs, Terrell (OLB) Arizona State, 2003-18 |
| 51 | Ross, Josh (ILB) Michigan, 2022 | 84 | Supernaw, Phillip (TE) Ouachita Baptist, 2014 |
| 95 | Salave'a, Joe (DT) Arizona, 2003 | 54 | Sutter, Ed (LB) |
| 36 | Sams, B.J. (DB/RS) McNeese State, 2004-07 | 70 | Swayne, Harry (T) Rutgers, 1999-2000 |
| 67 | Sanders, Daniel (G/C) Colorado, 2010 | 88 | Sypniewski, Quinn (TE) Colorado, 2006-09 |
| 37 | Sanders, Deion (CB) Florida State, 2004-05 | 63 | Szalay, Thatcher (C) |
| 81 | Sanders, Frank (WR) Auburn, 2003 | 98 | Talavou, Kelly (DT) |
| | Sapp, Gerome (S) | 34 | Taliaforra Laranza (DD) Canatal Carolina 2014 16 |
| 42 | Calarada 1000 | - | Taliaferro, Lorenzo (RB) Coastal Carolina, 2014-16 |
| 80 | Savoy, Phil (WR) | 22 | Tate, Robert (CB) |
| 48 | Scales, Patrick (LS) Utah State, 2014 | 29 | Taylor, Chester (RB) Toledo, 2002-05 |
| 8 | Schaub, Matt (QB)Virginia, 2015 | 92 | Taylor, Leland (DL) Louisville, 1997 |
| 57 | Scott, Bart (LB)Southern Illinois, 2002-08 | 54 | Taylor, Shannon (LB) Virginia, 2001-02 |
| 34 | Scott, Bernard (RB) Abilene Christian, 2013 | 89 | Taylor, Travis (WR) Florida, 2000-04 |
| 12 | Scott, Jaleel (WR) New Mexico State, 2018-19 | 2 | Taylor, Tyrod (QB)Virginia Tech, 2011-14 |
| 72 | Searcy, Leon (T) Miami (FL), 2001 | 78 | Terry, Adam (T)Syracuse, 2005-09 |
| 93 | Sears, Corey (DL)Mississippi State, 1996 | 12 | Testaverde, Vinny (QB) Miami (FL), 1996-97 |
| 64 | Senat, Greg (T) | 96 | Thomas, Adalius (DE/LB)So. Mississippi, 2000-06 |
| 25 | Seymour, Kevon (DB) Southern California, 2021-22 | 72 | Thomas, Benard (DE) |
| | Shakir Maurquico (G) Middle Tappassas State 2017 | | Thomas, De'Anthony (WR/RS) |
| 76 | Shakir, Maurquice (G) Middle Tennessee State, 2017 | 16 | Thomas III Fort (C) |
| 74 | Sharpe, David (T) | 29 | Thomas III, Earl (S)Texas, 2019 |
| 82 | Sharpe, Shannon (TE) Savannah State, 2000-01 | 65 | Thomas, Jason (G) |
| 55 | Sharper, Jamie (LB) Virginia, 1997-2001 | 58 | Thomas, Joe (LB) South Carolina State, 2021 |
| 68 | Shipley, A.Q. (G/C) Penn State, 2013 | 37 | Thompson, Bennie (DB) Grambling, 1996-99 |
| 95 | Sieler, Zach (DT)Ferris State, 2018-19 | 33 | Thompson, Christian (S) South Carolina State, 2012-13 |
| | | | |

| 83 | | |
|--|--|--|
| | Thompson Deonte (WR/RS) | Florida, 2012-14 |
| 16 | Thompson, Germany (MR) | New Mexico, 2000 |
| 92 | Thompson, 7ach (NLR) | |
| 85 | Tomlineon Frie (TE) | UTEP, 2020-21 |
| 43 | Toussaint Fitzgarald (PR) | Michigan, 2014 |
| | Towns and Johnny (D) | iviidiliyali, 2014 |
| 6 | Townsend, Johnny (P) | Florida, 2020 |
| 38 | Trapp, James (DB) | Clemson, 1999-2002 |
| 31 | Trawick, Brynden (S) | Troy, 2013-15, 2019 |
| 9 | Tucker, Justin (K) | Texas, 2012-22 |
| 29 | Turner, Eric (DB) | UČLA, 1996 |
| 47 | Turner, De Lance | Alcorn State, 2018 |
| 87 | Turner, Floyd (WR) | Northwestern State (LA), 1996-98 |
| 17 | Tyree, David (WR) | Syracuse, 2009 |
| 93 | | Georgia, 2012-14 |
| 91 | Upshaw, Courtney (OLB) | Alabama, 2012-15 |
| 97 | Urban, Brent (DE) | Virginia, 2014-18, 2022 |
| 64 | Urschel, John (G/C) | Penn State, 2014-16 |
| 40 | | Mississippi, 2015 |
| 77 | Vickers Kinn (NI) | Miami, 2000-01 |
| 80 | Vickers Lee (TF) | North Alabama, 2007 |
| 81 | Victor Rinimen (MR) | Ohio State, 2022 |
| 78 | Villanuova Aloiandro (T) | Army, 2021 |
| 68 | Vincent Koydrick (C) | Mississippi, 2005-06 |
| | Vincen Teny (DD) | |
| 44 | VINSON, IONY (KB) | Towson, 1997-99 |
| 33 | vvaddell, Reggle (DB) | W. Illinois, 2001 |
| 71 | Wagner, Rick (1) | |
| 88 | | N. Colorado, 1999-2000 |
| 79 | Walker, Casey (DT) | Oklahoma, 2014 |
| 41 | Walker, Frank (CB) | Tuskegee, 2008-09 |
| 25 | Walker, Tray (CB) | Texas Southern, 2015 |
| 17 | Wallace, Mike (WR) | Mississippi, 2016-17 |
| 16 | Wallace, Tylan (WR) | Oklahoma State, 2021-22 Georgia Tech, 2015-16 |
| 84 | Waller, Darren (WR/TE) | Georgia Tech, 2015-16 |
| 38 | Walls, Raymond (CB) | Southern Mississippi, 2003-04 |
| 46 | Ward, B.J. (S) | Florida Ctata 2005 |
| | | Florida State. Zuub |
| 95 | Ward Chris (DI) | Kentucky 1997 |
| 95 85 | Ward, Chris (DL) | Kentucky, 1997 |
| 85 | Ward, Chris (DL) Ward, Dedric (WR/RS) | Kentucky, 1997 Northern Iowa, 2003 |
| 85 53 | Ward, Chris (DL) Ward, Dedric (WR/RS) Ward, Jihad (DE) | Kentucky, 1997 Northern Iowa, 2003 Illinois, 2019-20 |
| 85 53 29 | Ward, Chris (DL) | Kentucky, 1997 Northern Iowa, 2003 Illinois, 2019-20 TCU, 2021-22 |
| 85 53 29 96 | Ward, Chris (DL) | |
| 85 53 29 96 31 | Ward, Chris (DL) | |
| 85 53 29 96 31 93 | Ward, Chris (DL) | |
| 85 53 29 96 31 93 15 | Ward, Chris (DL) | |
| 85 53 29 96 31 93 15 82 | Ward, Chris (DL) | |
| 85 53 29 96 31 93 15 82 82 | Ward, Chris (DL) | |
| 85 53 29 96 31 93 15 82 82 98 | Ward, Chris (DL) | |
| 85 53 29 96 31 93 15 82 82 | Ward, Chris (DL) | |
| 85 53 29 96 31 93 15 82 82 98 | Ward, Chris (DL) | |
| 85 53 29 96 31 93 15 82 82 98 21 | Ward, Chris (DL) | |
| 85 53 29 96 31 93 15 82 82 98 21 87 79 | Ward, Chris (DL) | |
| 85 53 29 96 31 93 15 82 82 98 21 87 79 32 | Ward, Chris (DL) | |
| 85 53 29 96 31 93 15 82 82 98 21 87 79 32 57 | Ward, Chris (DL) | |
| 85 53 29 96 31 93 15 82 82 98 21 87 79 32 57 84 | Ward, Chris (DL) | |
| 85 53 29 96 31 93 15 82 82 98 21 87 79 32 57 84 77 | Ward, Chris (DL) | |
| 85 53 29 96 31 93 15 82 82 98 21 87 79 32 57 84 77 28 | Ward, Chris (DL) | |
| 85 53 29 96 31 93 15 82 82 98 21 87 79 32 57 84 77 28 30 | Ward, Chris (DL) | |
| 85 53 29 96 31 93 15 82 82 98 21 87 79 32 57 84 77 28 30 14 | Ward, Chris (DL) | |
| 85 53 29 96 31 93 15 82 98 21 87 79 32 57 84 77 28 30 14 12 | Ward, Chris (DL) | |
| 85 53 29 96 31 93 15 82 82 98 21 87 79 32 57 84 77 28 30 14 12 18 | Ward, Chris (DL) | |
| 85 53 29 96 31 93 15 82 82 98 21 87 79 32 57 84 77 28 30 14 12 18 30 | Ward, Chris (DL) | |
| 85 53 29 96 31 93 15 82 82 98 21 87 79 32 57 84 77 28 30 14 12 18 30 14 | Ward, Chris (DL) | |
| 85 53 29 96 31 93 15 82 82 98 21 87 79 32 57 84 77 28 30 14 12 18 30 14 40 | Ward, Chris (DL) | |
| 85 53 29 96 31 93 15 82 82 98 21 87 79 32 57 84 77 28 30 14 40 83 | Ward, Chris (DL) | |
| 85 53 29 96 31 93 15 82 82 98 21 87 79 32 57 84 77 28 30 14 40 83 54 | Ward, Chris (DL) | |
| 85 53 29 96 31 93 15 82 82 98 21 87 79 32 57 84 77 28 30 14 40 83 54 39 39 39 39 39 40 40 40 40 40 40 40 40 40 40 | Ward, Chris (DL) | |
| 85 53 29 96 31 93 15 82 82 98 21 87 79 32 57 84 77 28 30 14 40 83 54 39 63 63 63 63 63 63 63 63 63 63 | Ward, Chris (DL) | |
| 85 53 29 96 31 93 15 82 82 98 21 87 79 32 57 84 77 28 30 14 40 83 54 39 63 98 98 98 98 98 98 98 98 98 98 | Ward, Chris (DL) | |
| 85 53 29 96 31 93 15 82 82 98 21 87 79 32 57 84 77 28 30 14 40 83 54 39 63 63 63 63 63 63 63 63 63 63 | Ward, Chris (DL) | |

| 29 Williams, Chad (S) Southern Mississippi, 2002-05 47 Williams, Chavis (OLB) Alabama, 2011 28 Williams, Darious (CB) Houston, 2022 27 Williams, Darious (CB) Alabama-Birmingham, 2018 87 Williams, Demetrius (WR) Oregon, 2006-09 76 Williams, Erik (OL) Central State (OH), 2001 57 Williams, John (CB) Purdue, 1996 36 Williams, John (CB) Southern, 1997-98 15 Williams, John (CB) Southern, 1997-98 15 Williams, Marcus (S) Utah, 2022 27 Williams, Marcus (S) Utah, 2022 28 Williams, Marcus (S) Utah, 2022 30 Williams, Max (TE) Minnesota, 2015-18 23 Williams, Moe (RB) Kentucky, 2001 34 Williams, Sammy (OL) Oklahoma, 1998-2001 35 Williams, Sammy (OL) Oklahoma, 1998-2001 36 Williams, Tim (OLB) Alabama, 2017-19 39 Williams, Tim (OLB) Alabama, 2017-19 40 <t< th=""><th>00</th><th>)A(:II: 0 (0D)</th><th>14/ 11 0000 40</th></t<> | 00 |)A(:II: 0 (0D) | 14/ 11 0000 40 |
|--|----|--------------------------|-------------------------------|
| Williams, Chavis (OLB) | 29 | Williams, Cary (CB) | |
| 22 Williams, Darious (CB) Alabama-Birmingham, 2018 87 Williams, Demetrius (WR) Oregon, 2006-09 76 Williams, Demetrius (WR) Oregon, 2006-09 76 Williams, Demetrius (WR) Oregon, 2006-09 76 Williams, Jerroll (LB) Purdue, 1996 36 Williams, Jerroll (LB) Purdue, 1996 36 Williams, LaQuan (WR) Maryland, 2011-12 32 Williams, Marcus (S) Utah, 2022 37 Williams, Maxx (TE) Minnesota, 2015-18 38 Williams, Maxx (TE) Minnesota, 2015-18 38 Williams, Rokey (RB) Kentucky, 2001 34 Williams, Ricky (RB) Texas, 2011 72 Williams, Sammy (OL) Oklahoma, 1998-2001 34 Williams, Tramon (CB) Louisiana Tech, 2020 34 Williams, Tramon (CB) Louisiana Tech, 2020 34 Williams, Wally (OL) Florida A&M, 1996-98 37 Williams, Wally (OL) Florida A&M, 1996-98 38 Williams, Wally (OL) | | Williams, Chad (S) | Southern Mississippi, 2002-05 |
| 27 Williams, Darious (CB) Alabama-Birmingham, 2018 87 Williams, Demetrius (WR) Oregon, 2006-09 76 Williams, Erik (OL) Central State (OH), 2001 57 Williams, LaQuan (WR) Purdue, 1996 36 Williams, John (CB) Southern, 1997-98 15 Williams, LaQuan (WR) Maryland, 2011-12 28 Williams, Maxx (TE) Minnesota, 2015-18 29 Williams, Maxx (TE) Minnesota, 2015-18 20 Williams, Moe (RB) Kentucky, 2001 34 Williams, Ricky (RB) Texas, 2011 72 Williams, Tim (OLB) Alabama, 2017-19 20 Williams, Tim (OLB) Louisiana Tech, 2020 34 Williams, Ty'Son (RB) BYU, 2020-21 63 Williams, Wally (OL) Florida A&M, 1996-98 74 Williams, Wally (OL) Florida A&M, 1996-98 75 Wilson, Josh (CB) Maryland, 2010 76 Williams, Wally (OL) Florida A&M, 1996-98 77 Wilson, Josh (CB) Maryland, 2010 78 | | Williams, Chavis (OLB) | Alabama, 2011 |
| 87 Williams, Demetrius (WR) Oregon, 2006-09 76 Williams, Erik (OL) Central State (OH), 2001 57 Williams, Jerroll (LB) Purdue, 1996 36 Williams, John (CB) Southern, 1997-98 15 Williams, LaQuan (WR) Maryland, 2011-12 22 Williams, Marcus (S) Utah, 2022 87 Williams, Mac (RB) Kentucky, 2001 24 Williams, Moe (RB) Kentucky, 2001 25 Williams, Ricky (RB) Texas, 2011 26 Williams, Sammy (OL) Oklahoma, 1998-2001 27 Williams, Tim (OLB) Alabama, 2017-19 28 Williams, Tramon (CB) Louisiana Tech, 2020 29 Williams, Tramon (CB) Louisiana Tech, 2020 20 Williams, Wally (OL) Florida A&M, 1996-98 20 Williams, Wally (OL) Florida A&M, 1996-98 20 Williams, Vally (OL) Florida A&M, 1996-98 21 Williams, Vally (OL) Florida A&M, 1996-98 22 Williams, Vally (OL) Florida A&M, 1996-98 23 | | Williams, Damarion (CB) | Houston, 2022 |
| 87 Williams, Demetrius (WR) Oregon, 2006-09 76 Williams, Erik (OL) Central State (OH), 2001 57 Williams, Jerroll (LB) Purdue, 1996 36 Williams, John (CB) Southern, 1997-98 15 Williams, LaQuan (WR) Maryland, 2011-12 22 Williams, Marcus (S) Utah, 2022 87 Williams, Mac (RB) Kentucky, 2001 24 Williams, Moe (RB) Kentucky, 2001 25 Williams, Ricky (RB) Texas, 2011 26 Williams, Sammy (OL) Oklahoma, 1998-2001 27 Williams, Tim (OLB) Alabama, 2017-19 28 Williams, Tramon (CB) Louisiana Tech, 2020 29 Williams, Tramon (CB) Louisiana Tech, 2020 20 Williams, Wally (OL) Florida A&M, 1996-98 20 Williams, Wally (OL) Florida A&M, 1996-98 20 Williams, Vally (OL) Florida A&M, 1996-98 21 Williams, Vally (OL) Florida A&M, 1996-98 22 Williams, Vally (OL) Florida A&M, 1996-98 23 | 27 | Williams, Darious (CB) | Alabama-Birmingham, 2018 |
| 76 Williams, Jerroll (LB). Central State (OH), 2001 57 Williams, Jerroll (LB). Purdue, 1996 36 Williams, John (CB). Southern, 1997-98 15 Williams, LaQuan (WR). Maryland, 2011-12 22 Williams, Marcus (S). Utah, 2022 87 Williams, Max (TE). Minnesota, 2015-18 23 Williams, Moe (RB). Kentucky, 2001 24 Williams, Ricky (RB). Texas, 2011 25 Williams, Ricky (RB). Texas, 2011 26 Williams, Ricky (RB). Alabama, 2017-19 27 Williams, Tim (OLB). Alabama, 2017-19 28 Williams, Tramon (CB). Louisiana Tech, 2020 34 Williams, Ty Son (RB) BYU, 2020-21 35 Williams, Wally (OL). Florida A&M, 1996-98 36 Williams, Wally (OL). Florida A&M, 1996-98 37 Willison, Josh (CB). Maryland, 2010 47 Wilson, Josh (CB). Maryland, 2010 47 Wilson, Kris (TE). Pittsburgh, 2011 48 | 87 | Williams, Demetrius (WR) | Oregon, 2006-09 |
| 57 Williams, John (CB) Southern, 1997-98 36 Williams, John (CB) Southern, 1997-98 15 Williams, LaQuan (WR) Maryland, 2011-12 22 Williams, Marcus (S) Utah, 2022 87 Williams, Maxx (TE) Minnesota, 2015-18 23 Williams, Moe (RB) Kentucky, 2001 34 Williams, Ricky (RB) Texas, 2011 72 Williams, Tim (OLB) Alabama, 2017-19 26 Williams, Tim (OLB) Louisiana Tech, 2020 34 Williams, Tramon (CB) Louisiana Tech, 2020 34 Williams, Tramon (CB) BYU, 2020-21 63 Williams, Wally (OL) Florida A&M, 1996-98 17 Williams, Wally (OL) Florida A&M, 1996-98 17 Williams, Wally (OL) Florida A&M, 1996-98 17 Williams, Matt (WR) UCLA, 2007 37 Wilson, Julian (S) Marlyand, 2011 40 Wilson, Julian (S) Michand, 2015 41 Wilson, Luke (TE) Rice, 2020 <tr< td=""><td>76</td><td>Williams, Erik (OL)</td><td> Central State (OH), 2001</td></tr<> | 76 | Williams, Erik (OL) | Central State (OH), 2001 |
| 36 Williams, LaQuan (WR) | 57 | Williams, Jerroll (LB) | Purdue, 1996 |
| 15 Williams, LaQuan (WR) | 36 | Williams, John (CB) | Southern, 1997-98 |
| Williams, Marcus (S) Utah, 2022 | 15 | Williams, LaQuan (WR) | Marvland, 2011-12 |
| 87 Williams, Maxx (TE) Minnesota, 2015-18 23 Williams, Moe (RB) Kentucky, 2001 34 Williams, Ricky (RB) Texas, 2011 72 Williams, Sammy (OL) Oklahoma, 1998-2001 56 Williams, Tim (OLB) Alabama, 2017-19 29 Williams, Tramon (CB) Louisiana Tech, 2020 34 Williams, Ty'Son (RB) BYU, 2020-21 63 Williams, Wally (OL) Florida A&M, 1996-98 17 Williams, Wally (OL) Florida A&M, 1996-98 17 Willis, Matt (WR) UCLA, 2007 37 Wilson, Josh (CB) Maryland, 2010 47 Wilson, Josh (CB) Maryland, 2011 87 Wilson, Kris (TE) Pittsburgh, 2011 88 Wilson, Luke (TE) Rice, 2020 28 Winborne, Jamaine (DB) Virginia, 2005-07 95 Wolfe, Derek (DE) Cincinnati, 2020-21 59 Woodfin, Zac (LB) AlaBirmingham, 2005 39 Woodfin, Zac (LB) AlaBirmingham, 2005 39 Woodfin, Zac (LB) | 32 | Williams, Marcus (S) | |
| 23 Williams, Moe (RB) Kentucky, 2001 34 Williams, Ricky (RB) Texas, 2011 72 Williams, Sammy (OL) Oklahoma, 1998-2001 56 Williams, Tim (OLB) Alabama, 2017-19 29 Williams, Tramon (CB) Louisiana Tech, 2020 34 Williams, Ty'Son (RB) BYU, 2020-21 63 Williams, Wally (OL) Florida A&M, 1996-98 17 Willisms, Wally (OL) Florida A&M, 1996-98 18 Willison, Josh (CB) Maryland, 2010 47 Wilson, Josh (CB) Maryland, 2010 47 Wilson, Josh (CB) Maryland, 2011 48 Wilson, Josh (CB) Maryland, 2010 47 Wilson, Josh (CB) Maryland, 2010 48 Wilson, Josh (CB) Maryland, 2010 49 Wilson, Josh (CB) Maryland, 2011 80 Wilson, Luke (TE) Rice, 2020 81 Wilson, Luke (TE) Rice, 2020 82 Winson, Luke (TE) Rice, 2020 83 Wolfe, Derek (DE) Cincinnati, 2020-21 84 Wolfe, Derek (DE) Cincinnati, 2020-21 | 87 | Williams, Maxx (TE) | Minnesota, 2015-18 |
| 34 Williams, Ricky (RB). Texas, 2011 72 Williams, Sammy (OL). Oklahoma, 1998-2001 56 Williams, Tim (OLB). Alabama, 2017-19 29 Williams, Tramon (CB). Louisiana Tech, 2020 34 Williams, Ty'Son (RB) BYU, 2020-21 63 Williams, Wally (OL). Florida A&M, 1996-98 17 Willis, Matt (WR). UCLA, 2007 37 Wilson, Josh (CB). Maryland, 2010 47 Wilson, Julian (S). Oklahoma, 2015 87 Wilson, Kris (TE). Pittsburgh, 2011 82 Wilson, Luke (TE). Rice, 2020 28 Winborne, Jamaine (DB) Virginia, 2005-021 95 Wolfe, Derek (DE). Cincinnati, 2020-21 95 Woodfin, Zac (LB) AlaBirmingham, 2005 94 Woodfin, Zac (LB) AlaBirmingham, 2005 95 Woodfin, Zac (LB) Purdue, 1998-2001 41 Worley, Daryl (CB) West Virginia, 2021-22 93 Woodson, Rod (CB/S) Purdue, 1998-2001 41 Worley, Dar | | Williams Moe (RB) | Kentucky 2001 |
| 72 Williams, Sammy (OL) Oklahoma, 1998-2001 56 Williams, Tim (OLB) Alabama, 2017-19 29 Williams, Tramon (CB) Louisiana Tech, 2020 34 Williams, Ty'Son (RB) BYU, 2020-21 63 Williams, Wally (OL) Florida A&M, 1996-98 17 Wilson, Luke (WR) Oklahoma, 2015 28 Wilson, John (CB) Wilson, Maryland, 2011 29 Wilson, John (CB) Virginia, 2005-07 29 Woodson, Kris (TE) Cincinnati, 2020-21 29 Woodfin, Zac (LB) AlaBirmingham, 2005 39 Woodson, Rod (CB/S) Purdue, 1998-2001 41 Worley, Daryl (CB) West Virginia, 2021-22 | _ | Williams Ricky (RB) | Texas 2011 |
| 56 Williams, Tim (OLB) Alabama, 2017-19 29 Williams, Tramon (CB) Louisiana Tech, 2020 34 Williams, Ty'Son (RB) BYU, 2020-21 63 Williams, Wally (OL) Florida A&M, 1996-98 17 Willis, Matt (WR) UCLA, 2007 37 Wilson, Josh (CB) Maryland, 2010 47 Wilson, Julian (S) Oklahoma, 2015 87 Wilson, Kris (TE) Pittsburgh, 2011 82 Wilson, Luke (TE) Rice, 2020 28 Winborne, Jamaine (DB) Virginia, 2005-07 95 Wolfe, Derek (DE) Cincinnati, 2020-21 59 Woodfin, Zac (LB) AlaBirmingham, 2005 39 Woodhead, Danny (RB) Chadron State, 2017 26 Woodson, Rod (CB/S) Purdue, 1998-2001 41 Worley, Daryl (CB) West Virginia, 2021-22 93 Wormley, Chris (DE) Michigan, 2017-19 81 Worthy, Cam (WR) East Carolina, 2015-16 82 Wright, Anthony (DB) South Carolina, 2002-05 24 Wright, S | | Williams Sammy (OL) | Oklahoma 1998-2001 |
| 29 Williams, Tramon (CB) Louisiana Tech, 2020 34 Williams, Ty'Son (RB) BYU, 2020-21 63 Williams, Wally (OL) Florida A&M, 1996-98 17 Willis, Matt (WR) UCLA, 2007 37 Wilson, Josh (CB) Maryland, 2010 47 Wilson, Julian (S) Oklahoma, 2015 87 Wilson, Kris (TE) Pittsburgh, 2011 82 Willson, Luke (TE) Rice, 2020 28 Winborne, Jamaine (DB) Virginia, 2005-07 95 Wolfe, Derek (DE) Cincinnati, 2002-21 59 Woodfin, Zac (LB) AlaBirmingham, 2005 39 Woodhead, Danny (RB) Chadron State, 2017 26 Woodson, Rod (CB/S) Purdue, 1998-2001 41 Worley, Daryl (CB) West Virginia, 2021-22 93 Wormley, Chris (DE) Michigan, 2017-19 81 Worthy, Cam (WR) East Carolina, 2015-19 82 Wright, Anthony (QB) South Carolina, 2002-05 24 Wright, Shareece (CB) Southern California, 2015-16 85 | | Williams Tim (OLR) | Δlahama 2017-19 |
| 34 Williams, Ty'Son (RB) BYU, 2020-21 63 Williams, Wally (OL) Florida A&M, 1996-98 17 Willis, Matt (WR) UCLA, 2007 37 Wilson, Josh (CB) Maryland, 2010 47 Wilson, Julian (S) Oklahoma, 2015 87 Wilson, Kris (TE) Pittsburgh, 2011 82 Willson, Luke (TE) Rice, 2020 28 Winborne, Jamaine (DB) Virginia, 2005-07 95 Wolfe, Derek (DE) Cincinnati, 2020-21 59 Woodfin, Zac (LB) AlaBirmingham, 2005 39 Woodhead, Danny (RB) Chadron State, 2017 26 Woodson, Rod (CB/S) Purdue, 1998-2001 41 Worley, Daryl (CB) West Virginia, 2021-02 93 Wormley, Chris (DE) Michigan, 2017-19 81 Worrly, Cam (WR) East Carolina, 2017-19 82 Wright, Anthony (QB) South Carolina, 2002-05 24 Wright, Shareece (CB) Southern California, 2015-16 85 Wynn, Milton (WR) Washington State, 2002 73 Yanda, Marshal (G/T) Iowa, 2007-19 80 | | | |
| 63 Williams, Wally (OL). Florida A&M, 1996-98 17 Willis, Matt (WR) UCLA, 2007 37 Wilson, Josh (CB). Maryland, 2010 47 Wilson, Julian (S). Oklahoma, 2015 87 Wilson, Kris (TE). Pittsburgh, 2011 82 Willson, Luke (TE). Rice, 2020 28 Winborne, Jamaine (DB) Virginia, 2005-07 95 Wolfe, Derek (DE). Cincinnati, 2020-21 59 Woodfin, Zac (LB) AlaBirmingham, 2005 39 Woodhead, Danny (RB). Chadron State, 2017 26 Woodson, Rod (CB/S) Purdue, 1998-2001 41 Worley, Daryl (CB) West Virginia, 2021-22 93 Wormley, Chris (DE). Michigan, 2017-19 81 Worthy, Cam (WR) East Carolina, 2002-05 24 Wright, Anthony (QB) Southern California, 2015-16 85 Wynn, Milton (WR). Washington State, 2002 73 Yanda, Marshal (G/T). Jowa, 2007-19 80 Yarborough, Ryan (WR). Wyoming, 1997-98 40 Young, Kenny (LB) UCLA, 2018-19 25 | | | |
| 17 Willis, Matt (WR) UCLA, 2007 37 Wilson, Josh (CB) Maryland, 2010 47 Wilson, Julian (S) Oklahoma, 2015 87 Wilson, Kris (TE) Pittsburgh, 2011 82 Willson, Luke (TE) Rice, 2020 28 Winborne, Jamaine (DB) Virginia, 2005-07 95 Wolfe, Derek (DE) Cincinnati, 2020-21 59 Woodfin, Zac (LB) AlaBirmingham, 2005 39 Woodhead, Danny (RB) Chadron State, 2017 26 Woodson, Rod (CB/S) Purdue, 1998-2001 41 Worley, Daryl (CB) West Virginia, 2021-22 93 Wormley, Chris (DE) Michigan, 2017-19 81 Worthy, Cam (WR) East Carolina, 2015 2 Wright, Anthony (QB) Southern California, 2015-16 85 Wynn, Milton (WR) Washington State, 2002 73 Yanda, Marshal (G/T) lowa, 2007-19 80 Yarborough, Ryan (WR) Wyoming, 1997-98 40 Young, Kenny (LB) UCLA, 2018-19 25 Young, Tavon (CB) Temple, 2016-21 15 Zastudil, Dave (P) | | Williams Wally (NI) | Florida Δ&M 1996-98 |
| 37 Wilson, Josh (CB). Maryland, 2010 47 Wilson, Julian (S). Oklahoma, 2015 87 Wilson, Kris (TE). Pittsburgh, 2011 82 Willson, Luke (TE). Rice, 2020 28 Winborne, Jamaine (DB) Virginia, 2005-07 95 Wolfe, Derek (DE). Cincinnati, 2020-21 59 Woodfin, Zac (LB) AlaBirmingham, 2005 39 Woodhead, Danny (RB). Chadron State, 2017 26 Woodson, Rod (CB/S) Purdue, 1998-2001 41 Worley, Daryl (CB) West Virginia, 2021-22 93 Wormley, Chris (DE). Michigan, 2017-19 81 Worthy, Cam (WR) East Carolina, 2015 2 Wright, Anthony (QB) Southern California, 2015-16 85 Wynn, Milton (WR). Washington State, 2002 73 Yanda, Marshal (G/T). Jowa, 2007-19 80 Yarborough, Ryan (WR). Wyoming, 1997-98 40 Young, Kenny (LB) UCLA, 2018-19 25 Young, Tavon (CB) Temple, 2016-21 15 Zastudil, Dave (P). Ohio, 2002-05 28 Zbi | | Willis Matt (WR) | ΙΙCΙ Δ 2007 |
| 47 Wilson, Julian (S) Oklahoma, 2015 87 Wilson, Kris (TE) Pittsburgh, 2011 82 Willson, Luke (TE) Rice, 2020 28 Winborne, Jamaine (DB) Virginia, 2005-07 95 Wolfe, Derek (DE) Cincinnati, 2020-21 59 Woodfin, Zac (LB) AlaBirmingham, 2005 39 Woodhead, Danny (RB) Chadron State, 2017 26 Woodson, Rod (CB/S) Purdue, 1998-2001 41 Worley, Daryl (CB) West Virginia, 2021-22 93 Wormley, Chris (DE) Michigan, 2017-19 81 Worthy, Cam (WR) East Carolina, 2015 2 Wright, Anthony (QB) Southern California, 2015-16 85 Wynn, Milton (WR) Washington State, 2002 73 Yanda, Marshal (G/T) Iowa, 2007-19 80 Yarborough, Ryan (WR) Wyoming, 1997-98 40 Young, Kenny (LB) UCLA, 2018-19 25 Young, Tavon (CB) Temple, 2016-21 15 Zastudil, Dave (P) Ohio, 2002-05 28 Zbikowski, Tom (S) Notre Dame, 2008-11 10 Zeier, E | | Wilson Josh (CR) | Maryland 2010 |
| 87 Wilson, Kris (TE) Pittsburgh, 2011 82 Willson, Luke (TE) Rice, 2020 28 Winborne, Jamaine (DB) Virginia, 2005-07 95 Wolfe, Derek (DE) Cincinnati, 2020-21 59 Woodfin, Zac (LB) AlaBirmingham, 2005 39 Woodhead, Danny (RB) Chadron State, 2017 26 Woodson, Rod (CB/S) Purdue, 1998-2001 41 Worley, Daryl (CB) West Virginia, 2021-22 93 Wormley, Chris (DE) Michigan, 2017-19 81 Worthy, Cam (WR) East Carolina, 2015 2 Wright, Anthony (QB) Southern California, 2015-16 85 Wynn, Milton (WR) Washington State, 2002 73 Yanda, Marshal (G/T) Iowa, 2007-19 80 Yarborough, Ryan (WR) Wyoming, 1997-98 40 Young, Kenny (LB) UCLA, 2018-19 25 Young, Tavon (CB) Temple, 2016-21 15 Zastudil, Dave (P) Ohio, 2002-05 28 Zbikowski, Tom (S) Notre Dame, 2008-11 10 Zeier, Eric (QB) Georgia, 1996-98 70 Zielinsk | | Wilson Julian (S) | Oklahoma 2015 |
| 82 Willson, Luke (TE). Rice, 2020 28 Winborne, Jamaine (DB) Virginia, 2005-07 95 Wolfe, Derek (DE). Cincinnati, 2020-21 59 Woodfin, Zac (LB) AlaBirmingham, 2005 39 Woodson, Rod (CB/S) Purdue, 1998-2001 41 Worley, Daryl (CB) West Virginia, 2021-22 93 Wormley, Chris (DE) Michigan, 2017-19 81 Worthy, Cam (WR) East Carolina, 2015 2 Wright, Anthony (QB) Southern California, 2015-16 85 Wynn, Milton (WR) Washington State, 2002 73 Yanda, Marshal (G/T) lowa, 2007-19 80 Yarborough, Ryan (WR) Wyoming, 1997-98 40 Young, Kenny (LB) UCLA, 2018-19 25 Young, Tavon (CB) Temple, 2016-21 15 Zastudil, Dave (P) Ohio, 2002-05 28 Zbikowski, Tom (S) Notre Dame, 2008-11 10 Zeier, Eric (QB) Georgia, 1996-98 70 Zeitler, Kevin (G) Wisconsin, 2021-22 70 Zielinski, Matt (DT) Duke, 2004 63 Zittelli, Em | | Wilson Kris (TF) | Pittshurah 2011 |
| 28 Winborne, Jamaine (DB) Virginia, 2005-07 95 Wolfe, Derek (DE) Cincinnati, 2020-21 59 Woodfin, Zac (LB) AlaBirmingham, 2005 39 Woodson, Rod (CB/S) Purdue, 1998-2001 41 Worley, Daryl (CB) West Virginia, 2021-22 93 Wormley, Chris (DE) Michigan, 2017-19 81 Worthy, Cam (WR) East Carolina, 2015 2 Wright, Anthony (QB) South Carolina, 2002-05 24 Wright, Shareece (CB) Southern California, 2015-16 85 Wynn, Milton (WR) Washington State, 2002 73 Yanda, Marshal (G/T) lowa, 2007-19 80 Yarborough, Ryan (WR) Wyoming, 1997-98 40 Young, Kenny (LB) UCLA, 2018-19 25 Young, Tavon (CB) Temple, 2016-21 15 Zastudil, Dave (P) Ohio, 2002-05 28 Zbikowski, Tom (S) Notre Dame, 2008-11 10 Zeier, Eric (QB) Georgia, 1996-98 70 Zeitler, Kevin (G) Wisconsin, 2021-22 70 Zielinski, Matt (DT) Duke, 2004 63 <t< td=""><td></td><td>Willson Luke (TF)</td><td>Rice 2020</td></t<> | | Willson Luke (TF) | Rice 2020 |
| 95 Wolfe, Derek (DE). Cincinnati, 2020-21 59 Woodfin, Zac (LB). AlaBirmingham, 2005 39 Woodhead, Danny (RB). Chadron State, 2017 26 Woodson, Rod (CB/S). Purdue, 1998-2001 41 Worley, Daryl (CB). West Virginia, 2021-22 93 Wormley, Chris (DE). Michigan, 2017-19 81 Worthy, Cam (WR). East Carolina, 2015 2 Wright, Anthony (QB). South Carolina, 2002-05 24 Wright, Shareece (CB). Southern California, 2015-16 85 Wynn, Milton (WR). Washington State, 2002 73 Yanda, Marshal (G/T). Iowa, 2007-19 80 Yarborough, Ryan (WR). Wyoming, 1997-98 40 Young, Kenny (LB) UCLA, 2018-19 25 Young, Tavon (CB) Temple, 2016-21 15 Zastudil, Dave (P). Ohio, 2002-05 28 Zbikowski, Tom (S) Notre Dame, 2008-11 10 Zeier, Eric (QB). Georgia, 1996-98 70 Zielinski, Matt (DT). Duke, 2004 63 <td></td> <td>Winhorne Jamaine (DR)</td> <td>Virginia 2005-07</td> | | Winhorne Jamaine (DR) | Virginia 2005-07 |
| 59 Woodfin, Zac (LB) AlaBirmingham, 2005 39 Woodhead, Danny (RB) Chadron State, 2017 26 Woodson, Rod (CB/S) Purdue, 1998-2001 41 Worley, Daryl (CB) West Virginia, 2021-22 93 Wormley, Chris (DE) Michigan, 2017-19 81 Worthy, Cam (WR) East Carolina, 2015 2 Wright, Anthony (QB) South Carolina, 2002-05 24 Wright, Shareece (CB) Southern California, 2015-16 85 Wynn, Milton (WR) Washington State, 2002 73 Yanda, Marshal (G/T) lowa, 2007-19 80 Yarborough, Ryan (WR) Wyoming, 1997-98 40 Young, Kenny (LB) UCLA, 2018-19 25 Young, Tavon (CB) Temple, 2016-21 15 Zastudil, Dave (P) Ohio, 2002-05 28 Zbikowski, Tom (S) Notre Dame, 2008-11 10 Zeier, Eric (QB) Georgia, 1996-98 70 Zeitler, Kevin (G) Wisconsin, 2021-22 70 Zielinski, Matt (DT) Duke, 2004 63 Z | | Wolfe Derek (DF) | Cincinnati 2020-21 |
| 39 Woodhead, Danny (RB). Chadron State, 2017 26 Woodson, Rod (CB/S) Purdue, 1998-2001 41 Worley, Daryl (CB) West Virginia, 2021-22 93 Wormley, Chris (DE) Michigan, 2017-19 81 Worthy, Cam (WR) East Carolina, 2015 2 Wright, Anthony (QB) South Carolina, 2002-05 24 Wright, Shareece (CB) Southern California, 2015-16 85 Wynn, Milton (WR) Washington State, 2002 73 Yanda, Marshal (G/T) lowa, 2007-19 80 Yarborough, Ryan (WR) Wyoming, 1997-98 40 Young, Kenny (LB) UCLA, 2018-19 25 Young, Tavon (CB) Temple, 2016-21 15 Zastudil, Dave (P) Ohio, 2002-05 28 Zbikowski, Tom (S) Notre Dame, 2008-11 10 Zeier, Eric (QB) Georgia, 1996-98 70 Zeitler, Kevin (G) Wisconsin, 2021-22 70 Zielinski, Matt (DT) Duke, 2004 63 Zitelli, Emmett (C) Purdue, 1999 53 Zuttah, Jeremy (C) Rutgers, 2014-16 | | Woodfin Zac (IR) | Ala -Rirmingham 2005 |
| 26 Woodson, Rod (CB/S) Purdue, 1998-2001 41 Worley, Daryl (CB) West Virginia, 2021-22 93 Wormley, Chris (DE) Michigan, 2017-19 81 Worthy, Cam (WR) East Carolina, 2015 2 Wright, Anthony (QB) South Carolina, 2002-05 24 Wright, Shareece (CB) Southern California, 2015-16 85 Wynn, Milton (WR) Washington State, 2002 73 Yanda, Marshal (G/T) lowa, 2007-19 80 Yarborough, Ryan (WR) Wyoming, 1997-98 40 Young, Kenny (LB) UCLA, 2018-19 25 Young, Tavon (CB) Temple, 2016-21 15 Zastudil, Dave (P) Ohio, 2002-05 28 Zbikowski, Tom (S) Notre Dame, 2008-11 10 Zeier, Eric (QB) Georgia, 1996-98 70 Zeitler, Kevin (G) Wisconsin, 2021-22 70 Zielinski, Matt (DT) Duke, 2004 63 Zitelli, Emmett (C) Purdue, 1999 53 Zuttah, Jeremy (C) Rutgers, 2014-16 | | Woodhead Danny (RR) | Chadron State 2017 |
| 41 Worley, Daryl (CB) West Virginia, 2021-22 93 Wormley, Chris (DE) Michigan, 2017-19 81 Worthy, Cam (WR) East Carolina, 2015 2 Wright, Anthony (QB) South Carolina, 2002-05 24 Wright, Shareece (CB) Southern California, 2015-16 85 Wynn, Milton (WR) Washington State, 2002 73 Yanda, Marshal (G/T) lowa, 2007-19 80 Yarborough, Ryan (WR) Wyoming, 1997-98 40 Young, Kenny (LB) UCLA, 2018-19 25 Young, Tavon (CB) Temple, 2016-21 15 Zastudil, Dave (P) Ohio, 2002-05 28 Zbikowski, Tom (S) Notre Dame, 2008-11 10 Zeier, Eric (QB) Georgia, 1996-98 70 Zeitler, Kevin (G) Wisconsin, 2021-22 70 Zielinski, Matt (DT) Duke, 2004 63 Zitelli, Emmett (C) Purdue, 1999 53 Zuttah, Jeremy (C) Rutgers, 2014-16 | | Woodson Rod (CR/S) | Purdua 1998-2001 |
| 93 Wormley, Chris (DE). Michigan, 2017-19 81 Worthy, Cam (WR). East Carolina, 2015 2 Wright, Anthony (QB) South Carolina, 2002-05 24 Wright, Shareece (CB) Southern California, 2015-16 85 Wynn, Milton (WR). Washington State, 2002 73 Yanda, Marshal (G/T). lowa, 2007-19 80 Yarborough, Ryan (WR). Wyoming, 1997-98 40 Young, Kenny (LB) UCLA, 2018-19 25 Young, Tavon (CB) Temple, 2016-21 15 Zastudil, Dave (P). Ohio, 2002-05 28 Zbikowski, Tom (S) Notre Dame, 2008-11 10 Zeier, Eric (QB) Georgia, 1996-98 70 Zeitler, Kevin (G) Wisconsin, 2021-22 70 Zielinski, Matt (DT) Duke, 2004 63 Zitelli, Emmett (C) Purdue, 1999 53 Zuttah, Jeremy (C) Rutgers, 2014-16 | | Worlow Daryl (CR) | Wost Virginia 2021-22 |
| 81 Worthy, Cam (WR) East Carolina, 2015 2 Wright, Anthony (QB) South Carolina, 2002-05 24 Wright, Shareece (CB) Southern California, 2015-16 85 Wynn, Milton (WR) Washington State, 2002 73 Yanda, Marshal (G/T) Iowa, 2007-19 80 Yarborough, Ryan (WR) Wyoming, 1997-98 40 Young, Kenny (LB) UCLA, 2018-19 25 Young, Tavon (CB) Temple, 2016-21 15 Zastudil, Dave (P) Ohio, 2002-05 28 Zbikowski, Tom (S) Notre Dame, 2008-11 10 Zeier, Eric (QB) Georgia, 1996-98 70 Zeitler, Kevin (G) Wisconsin, 2021-22 70 Zielinski, Matt (DT) Duke, 2004 63 Zitelli, Emmett (C) Purdue, 1999 53 Zuttah, Jeremy (C) Rutgers, 2014-16 | | Wormlov Chris (DE) | Michigan 2017-10 |
| 2 Wright, Anthony (QB) South Carolina, 2002-05 24 Wright, Shareece (CB) Southern California, 2015-16 85 Wynn, Milton (WR) Washington State, 2002 73 Yanda, Marshal (G/T) Iowa, 2007-19 80 Yarborough, Ryan (WR) Wyoming, 1997-98 40 Young, Kenny (LB) UCLA, 2018-19 25 Young, Tavon (CB) Temple, 2016-21 15 Zastudil, Dave (P) Ohio, 2002-05 28 Zbikowski, Tom (S) Notre Dame, 2008-11 10 Zeier, Eric (QB) Georgia, 1996-98 70 Zeitler, Kevin (G) Wisconsin, 2021-22 70 Zielinski, Matt (DT) Duke, 2004 63 Zitelli, Emmett (C) Purdue, 1999 53 Zuttah, Jeremy (C) Rutgers, 2014-16 | | Worthy Cam (M/P) | East Carolina 2015 |
| 24 Wright, Shareece (CB) Southern California, 2015-16 85 Wynn, Milton (WR) Washington State, 2002 73 Yanda, Marshal (G/T) Iowa, 2007-19 80 Yarborough, Ryan (WR) Wyoming, 1997-98 40 Young, Kenny (LB) UCLA, 2018-19 25 Young, Tavon (CB) Temple, 2016-21 15 Zastudil, Dave (P) Ohio, 2002-05 28 Zbikowski, Tom (S) Notre Dame, 2008-11 10 Zeier, Eric (QB) Georgia, 1996-98 70 Zeitler, Kevin (G) Wisconsin, 2021-22 70 Zielinski, Matt (DT) Duke, 2004 63 Zitelli, Emmett (C) Purdue, 1999 53 Zuttah, Jeremy (C) Rutgers, 2014-16 | | Wright Anthony (OD) | Courth Coroling 2002 05 |
| 85 Wynn, Milton (WR) Washington State, 2002 73 Yanda, Marshal (G/T)lowa, 2007-19 80 Yarborough, Ryan (WR) Wyoming, 1997-98 40 Young, Kenny (LB) UCLA, 2018-19 25 Young, Tavon (CB) Temple, 2016-21 15 Zastudil, Dave (P) Ohio, 2002-05 28 Zbikowski, Tom (S) Notre Dame, 2008-11 10 Zeier, Eric (QB) Georgia, 1996-98 70 Zeitler, Kevin (G) Wisconsin, 2021-22 70 Zielinski, Matt (DT) Duke, 2004 63 Zitelli, Emmett (C) Purdue, 1999 53 Zuttah, Jeremy (C) Rutgers, 2014-16 | | Wright Characas (CD) | Court orn Colifornia 2015 16 |
| 73 Yanda, Marshal (G/T). lowa, 2007-19 80 Yarborough, Ryan (WR). Wyoming, 1997-98 40 Young, Kenny (LB). UCLA, 2018-19 25 Young, Tavon (CB). Temple, 2016-21 15 Zastudil, Dave (P). Ohio, 2002-05 28 Zbikowski, Tom (S). Notre Dame, 2008-11 10 Zeier, Eric (QB). Georgia, 1996-98 70 Zeitler, Kevin (G). Wisconsin, 2021-22 70 Zielinski, Matt (DT). Duke, 2004 63 Zitelli, Emmett (C). Purdue, 1999 53 Zuttah, Jeremy (C). Rutgers, 2014-16 | | Wright, Shareece (CD) | Washington Ctate 2002 |
| 80 Yarborough, Ryan (WR). Wyoming, 1997-98 40 Young, Kenny (LB). UCLA, 2018-19 25 Young, Tavon (CB). Temple, 2016-21 15 Zastudil, Dave (P). Ohio, 2002-05 28 Zbikowski, Tom (S). Notre Dame, 2008-11 10 Zeier, Eric (QB). Georgia, 1996-98 70 Zeitler, Kevin (G). Wisconsin, 2021-22 70 Zielinski, Matt (DT). Duke, 2004 63 Zitelli, Emmett (C). Purdue, 1999 53 Zuttah, Jeremy (C). Rutgers, 2014-16 | | Vonda Marahal (C/T) | Washington State, 2002 |
| 40 Young, Kenny (LB) | _ | Yanda, Marshal (6/1) | |
| 25 Young, Tavon (CB) Temple, 2016-21 15 Zastudil, Dave (P) Ohio, 2002-05 28 Zbikowski, Tom (S) Notre Dame, 2008-11 10 Zeier, Eric (QB) Georgia, 1996-98 70 Zeitler, Kevin (G) Wisconsin, 2021-22 70 Zielinski, Matt (DT) Duke, 2004 63 Zitelli, Emmett (C) Purdue, 1999 53 Zuttah, Jeremy (C) Rutgers, 2014-16 | | Yarborough, Kyan (VVK) | |
| 15 Zastudil, Dave (P) Ohio, 2002-05 28 Zbikowski, Tom (S) Notre Dame, 2008-11 10 Zeier, Eric (QB) Georgia, 1996-98 70 Zeitler, Kevin (G) Wisconsin, 2021-22 70 Zielinski, Matt (DT) Duke, 2004 63 Zitelli, Emmett (C) Purdue, 1999 53 Zuttah, Jeremy (C) Rutgers, 2014-16 | | Young, Kenny (LB) | |
| 28 Zbikowski, Tom (S) Notre Dame, 2008-11 10 Zeier, Eric (QB) Georgia, 1996-98 70 Zeitler, Kevin (G) Wisconsin, 2021-22 70 Zielinski, Matt (DT) Duke, 2004 63 Zitelli, Emmett (C) Purdue, 1999 53 Zuttah, Jeremy (C) Rutgers, 2014-16 | | Young, lavon (CB) | lemple, 2016-21 |
| 10 Zeier, Eric (QB) Georgia, 1996-98 70 Zeitler, Kevin (G) Wisconsin, 2021-22 70 Zielinski, Matt (DT) Duke, 2004 63 Zitelli, Emmett (C) Purdue, 1999 53 Zuttah, Jeremy (C) Rutgers, 2014-16 | | Zastudii, Dave (P) | |
| 70 Zeitler, Kevin (G) Wisconsin, 2021-22 70 Zielinski, Matt (DT) Duke, 2004 63 Zitelli, Emmett (C) Purdue, 1999 53 Zuttah, Jeremy (C) Rutgers, 2014-16 | | | |
| 70 Zielinski, Matt (DT) Duke, 2004 63 Zitelli, Emmett (C) Purdue, 1999 53 Zuttah, Jeremy (C) Rutgers, 2014-16 | | Zeier, Eric (UB) | Georgia, 1996-98 |
| 63 Zitelli, Emmett (C) | | | |
| 53 Zuttah, Jeremy (C) Rutgers, 2014-16 | | Zielinski, iviatt (DT) | Duke, 2004 |
| | | Zitelli, Emmett (U) | Purdue, 1999 |
| | 53 | | |

Note: The all-time alphabetical roster lists the last-known inseason jersey number worn by a player. The roster includes every year a player was on the team, whether active, IR or PUP list. Additionally, if a player was on the Ravens' 53-man roster at any time, he appears. (However, the roster does not include players who solely spent time on the practice squad or in training camp.)

The all-time numerical roster on the following pages lists all of the jersey numbers worn by a Raven in a game. An example would be NT Kelly Gregg, who wore both 73 and 97 jerseys.

| 1 | Cunningham, Randall QB | | Smith, Troy QB | I | Butler, JeremyWR |
|----|------------------------|----|-------------------------|----|-----------------------|
| 2 | Bouman, Todd | | Stark, Jon | | Cain, DeonWR |
| 2 | | | | | |
| | Clausen, Jimmy QB | | Stokley, Brandon WR | | Doss, Tandon |
| | Huntley, Tyler | | Stout, Jordan P | | Drake, Kenyon RB |
| | Taylor, Tyrod | 12 | Abney, DerekWR/RS | | Lasley, JordanWR |
| | Wright, Anthony QB | | Banks, TonyQB | | Jackson, RobertWR |
| 3 | Bahar, Kenji | | Bateman, RashodWR | | Maxwell, MarcusWR |
| J | | | | | |
| | Fort, L.JLB | | Beck, John | | Tyree, DavidWR |
| | Griffin III, Robert QB | | Brown, AnthonyQB | | Wallace, MikeWR |
| | Proche II, James WR | | Campanaro, MichaelWR | | Willis, Matt |
| | Stover, MattK | | Graham, ShayneK | 18 | Brown, Curtis WR |
| 4 | Harbaugh, Jim | | Jones, Jacoby WR/RS | ' | Grbac, Elvis |
| 7 | Koch, SamP | | | | Maclin, JeremyWR |
| | | | Kight, Danny | | |
| _ | Pierre-Paul, Jason OLB | | Scott, Jaleel | | Perriman, BreshadWR |
| 5 | Armour-Davis, Jalyn CB | | St. Pierre, Brian | | Smith, RoquanILB |
| | Brown, MarquiseWR | | Testaverde, Vinny QB | | Stallworth, DontéWR |
| | Flacco, Joe QB | | Waller, DarrenTE/WR | | White, DeAndrewWR |
| | Hundley, Brett | | Wheelwright, Ernie WR | 19 | Mitchell, Scott |
| | | 10 | | | |
| | Lloyd, RhysK | 13 | Brown, John | 20 | Herring, KimS |
| | Richardson, KyleP | | Davis, BillyWR | | Reed, EdS |
| 6 | Hauschka, Steve K | | Duvernay, DevinWR/RS | 21 | Byner, Earnest RB |
| | Jenkins, J.R | | Givens, ChrisWR | | Ingram II, Mark RB |
| | Nedney, Joe | | Matthews, ChrisWR | | Elliott, DeShon |
| | Otis, Scott | | Mellette, AaronWR | | McAlister, Chris CB |
| | | | | | |
| | Queen, Patrick LB | 14 | Anderson, Derek QB | | Metcalf, Eric RB |
| | Townsend, JohnnyP | | Brown, MarlonWR | | Stephens, Brandon DB |
| | White, Tim | | Hamilton, KyleS | | Webb, Lardarius CB |
| 7 | Bateman, RashodWR | | Harper, JustinWR | | Williams, John CB |
| • | Boller, Kyle | | Hester Sr., DevinWR/RS | 22 | Brew, Dorian |
| | Cundiff, Billy | | | | Carter, Dale |
| | | | Richardson, Wally | | |
| | Mallett, Ryan QB | | St. Pierre, Brian | | Hamlin, KenS |
| | McSorley, Trace QB | | Stokley, Brandon | | Knight, Tom CB |
| | Redman, Chris QB | | Watkins, SammyWR | | Rolle, Samari CB |
| | Renner, Bryn QB | | Whalen, GriffWR | | Smith, Jimmy CB |
| 8 | Boller, Kyle | | White, TimWR/RS | | Starks, Duane |
| U | Dilfer, Trent | 15 | Armour, Justin WR | | Tate, Robert CB |
| | | 15 | · | | |
| | Elling, Aaron | | Brown, MarquiseWR | | Williams, DamarionCB |
| | Finnerty, Cullen QB | | Campanaro, MichaelWR | 23 | Averett, Anthony CB |
| | Jackson, Lamar | | Copper, Terrance | | Baldwin, Randy RB |
| | Schaub, Matt QB | | Crabtree, Michael WR | | Brown, Chykie CB |
| 9 | McNair, Steve | | Horsey, AlbertWR | | Cason, Antoine |
| Ū | Montgomery, GregP | | Jackson, DeSeanWR | | Cotton, KenyonFB |
| | | | | | |
| | Richey, Wade | | Johnson, Josh | | Fuller, Kyle |
| | Tucker, Justin | | Mallett, Ryan QB | | Jefferson II, TonyS |
| 10 | Bulger, MarcQB | | Washington, Kelley WR | | Hunter, Dameon RB |
| | Case, StoneyQB | | Williams, LaQuanWR | | Hunter, Earnest RB |
| | Moore, ChrisWR | | Zastudil, DaveP | | Lewis, Kendrick |
| | Robinson, DemarcusWR | 16 | Adeboyejo, QuincyWR | | McGahee, Willis RB |
| | Ross, Jeremy WR | 10 | Britton, EddieWR | | Williams, Moe RB |
| | | | | | |
| | Smith, Troy | | Clay, Kaelin | | Winborne, JamaineDB |
| | Stewart, Kordell QB | | Figurs, YamonWR/RS | 24 | Arrington, Kyle CB |
| | Zeier, Eric QB | | Mayle, VinceWR | | Brady, Donny DB |
| 11 | Aiken, KamarWR | | Moore, Clarence WR | | Carr, Brandon CB |
| - | Blake, Jeff QB | | Morgan, Joe WR | | Carter, Dale |
| | Darling, DevardWR | | Reed, David | | Foxworth, DomoniqueCB |
| | | | | | |
| | Johnson, Patrick | | Thomas, De'AnthonyWR/RS | | Graham, Corey CB |
| | Nash, MarcusWR | | Thompson, GermanyWR | | Peters, Marcus CB |
| | Perriman, BreshadWR | | Wallace, Tylan WR | | Phillips, AnwarCB |
| | Proche II, JamesWR | | Wynn, MiltonWR | | Pittman, David CB |
| | Roberts, Seth WR | 17 | Bell, Le'VeonRB | | Porter, Alvin |
| | Smith, Marcus WR | '' | Brooks, Nate | | Stewart, Darian |
| | Omital, Ivial das | | D100K3, 140t0 | | Otovvart, Darram |

| | Wright, Shareece CB | | Dixon, KennethRB | | Boykin, Brandon CB |
|----------|------------------------|----|------------------------|----|--------------------------|
| 25 | Carr, Chris CB/RS | | Magee, Terrence RB | | Edwards, Gus RB |
| 20 | Cook, Emanuel | | Miller, Prince | | Gardner, Carwell FB |
| | | | Paschal, Marcus | | |
| | Jackson, Asa CB/RS | | | | Ivy, Corey |
| | Jenkins, De'Ron | | Pierce, Bernard RB | | Love, Clarence |
| | Love, Clarence DB | | Robertson, RobFB | | Waddell, ReggieDB |
| | Oglesby, Evan CB | | Westry, Chris CB | | Wright, Shareece CB |
| | Seymour, KevonCB | | White, Jamel RB | 36 | Booth, Isaac DB |
| | Walker, Tray CB | 31 | Brooks, Terrence | | Clark, ChuckS |
| | Young, TavonCB | | Brown, OmarS | | Dowden, CoreyDB |
| | Zbikowski, TomS | | Daniel, Robertson DB | | Gorrer, DannyCB |
| 26 | Canady, Maurice CB | | Dorsey, Khalil CB | | Leonhard, JimS |
| 20 | Cook, Emanuel | | Jefferson II, TonyS | | McCann, Bryan CB |
| | | | | | |
| | Elam, MattS | | Jones, Rondell | | Miles, JeromyS |
| | Fuller, Corey CB/S | | Lewis, JamalRB | | Sams, B.J DB/RS |
| | Holmes, Priest RB | | Lewis-Harris, Chris CB | | Williams, John CB |
| | Landry, Dawan S | | Pollard, BernardS | | Young, Tavon CB |
| | Powers, Jerraud CB | | Rainey, Bobby RB | 37 | Allen, Javorius RB |
| | Stone, GenoS | | Trawick, BryndenS | | Considine, SeanS |
| | Woodson, Rod CB/S | | Washington, Fabian CB | | Fitzhugh, Keith |
| 27 | Dobbins, J.KRB | 32 | Elliott, DeShon | | Gorrer, DannyCB |
| _, | Jackson, Asa CB/RS | 02 | Gash, SamFB | | Lake, CarnellS |
| | Jones, Cyrus | | Ihedigbo, JamesS | | Marshall, Iman |
| | Moore, Stevon | | | | McCann, Bryan CB/RS |
| | | | Lawrence, Matt | | |
| | Mouton, Cash | | Price, Sheldon | | McClain, Le'RonFB |
| | Price, Sheldon CB | | Rhett, ErrictRB | | Sanders, DeionCB |
| | Prude, RonnieCB | | Smith, Musa RB | | Thompson, BennieDB |
| | Rice, Ray RB | | Weddle, Eric | | Waddell, ReggieDB |
| | Sapp, GeromeS | | Williams, MarcusS | | Wilson, Josh CB |
| | West, Terrance RB | 33 | Elam, MattS | 38 | Ali, Charles |
| | Williams, DariousCB | | Freeman, Devonta RB | | Anderson, Mike RB |
| 28 | Averett, Anthony CB | | Gilchrist, Marcus | | Bonds, Terrell CB |
| | Baxter, Gary DB | | Green, Justin FB | | Brown, OmarS |
| | Berry, DamienRB | | Harris, Davontae CB | | Butler, Robb DB |
| | Bethel, Justin CB | | Hill III, WillS | | Draughn, ShaunRB |
| | Davis, Mike RB | | Hoard, LeroyRB | | Franks, Dominique |
| | McAlister, Chris CB | | Holmes, Priest RB | | Jean-Baptiste, StanleyCB |
| | Murray, Latavius RB | | Hughley, Delvin CB | | Langford, Jeremy |
| | Richards, Jordan | | Jackson, BennettS | | Langham, Antonio |
| | | | | | Makin Japan ED |
| | Trawick, BryndenS | | McClain, Le'RonFB | | McKie, Jason |
| | West, Terrance | | McCrae, Tony CB | | Melvin, Rashaan CB |
| | Winborne, Jamaine DB | | Morris, Byron "Bam" RB | | Parmele, Jalen RB |
| | Zbikowski, TomS | | Morrow, Harold | | Rolle, Jumal CB |
| 29 | Allen, Terry RB | | Thompson, Christian | | Ross, Aaron CB |
| | Evans, Charles | | Waddell, ReggieDB | | Seymour, Kevon DB |
| | Forsett, JustinRB | 34 | Averett, Anthony CB | | Trapp, James DB |
| | Huff, Michael S | | Collins, Alex RB | | Walls, Raymond CB |
| | Humphrey, Marlon CB | | Graham, Jay RB | 39 | Canady, Maurice CB |
| | Jackson, Asa CB | | Knight, TomCB | | Cannon, TrentonRB |
| | Lyons, LamarDB | | Mughelli, OvieFB | | Carr, Brandon CB |
| | Martin, Derrick | | Parmele, Jalen RB | | Davis, Will CB |
| | Taylor, Chester | | Rainey, BobbyRB | | Jacobs, Tramain |
| | Thomas III, Earl | | | | Johnson, Chris CB |
| | | | Ross, CoryRB | | |
| | Turner, Eric | | Scott, Bernard RB | | Luchey, NickFB |
| | Washington, Ar'Darius | | Taliaferro, Lorenzo RB | | Ricard, AlanFB |
| | Williams, Cary CB | | Williams, John CB | | Stone, Daren |
| | Williams, Tramon CB | | Williams, RickyRB | | Wilkins, Mazzi DB |
| <i>-</i> | Worley, Daryl CB | | Williams, Ty'SonRB | | Woodhead, Danny |
| 30 | Ayanbadejo, Obafemi FB | 35 | Allen, Anthony RB | 40 | Cotton, KenyonFB |
| | Daniel, EugeneCB | | Arrington, Kyle CB | | Daniel, Robertson CB |
| | Daniels, P.J RB | | Bailey, Robert | | Edison, Pedro TE |
| | | | | | |

| | Gerard, K.JS | | Hartley, Frank TE | | Bynes, JoshLB |
|----|---------------------------|-----|------------------------|----|----------------------|
| | Harrison, MalikLB | | Johnson, TimLB | | Caldwell, Mike LB |
| | Juszczyk, KyleFB | | Jones, EdgarLB/TE | | Carter, Chris OLB |
| | | | Ma Clair James I.D. | | |
| | Ross, CoryRB | | McClain, Jameel LB | | Davis, AnthonyLB |
| | Vaughn, Cassius | | Onwuasor, PatrickLB | | Gooden, Tavares LB |
| | Whitehead, Jermaine CB | | Purnell, LovettTE | | Haley, Dennis LB |
| | Young, KennyLB | | Queen, Patrick LB | | Hartwell, EdgertonLB |
| 41 | Levine Sr., Anthony DB/LB | | Richards, Jordan | | Jones, EdgarOLB |
| | Staten, Ralph | | Scales, PatrickLS | | Means, Steven DE |
| | Walker, Frank CB | 49 | Board, Chris LB | | Nelson, JimLB |
| | | 43 | | | |
| | Worley, Daryl CB | | Bryant, D.JOLB | | Olsavsky, JerryLB |
| 42 | Brew, Dorian | | Copeland, Brandon OLB | | Stills, GaryLB |
| | Greenwood, Chris CB | | Luckett, CavellisLB | | Williams, TimOLB |
| | Huff, MarquestonS | | Stanford, Julian OLB | 57 | Brigance, O.JLB |
| | Mitchell, Anthony DB | | Williams, Chad S | | Bynes, JoshLB |
| | Neal, Lorenzo | 50 | Alaka, Otaro LB | | Kopp, Jeff LB |
| | Norton, Zach | 50 | Barnes, Antwan LB | | Mosley, C.J LB |
| | Dette Deservelt FD | | | | |
| | Potts, RooseveltFB | | Goganious, Keith LB | | Scott, BartLB |
| | Ricard, Patrick | | Houston, Justin OLB | | Welch, KristianLB |
| | Sapp, GeromeS | | Jackson, BradLB | | Williams, JerrollLB |
| 43 | Adams, VashoneS | | Johnson, Tim LB | 58 | Boulware, Peter OLB |
| | Hill, Jaylen CB | | Lopez, Nicholas LB | | Dumervil, Elvis OLB |
| | Hill, Justice RB | | McClellan, AlbertLB | | Fort, L.JLB |
| | Mostert, Raheem | | Polley, TommyLB | | Freeny, Jonathan LB |
| | | E1 | | | |
| | Nakamura, Haruki | 51 | Adeoye, Aaron OLB | | Haley, Dennis LB |
| | Poindexter, Anthony | | Alaka, OtaroLB | | Johnson, StevenLB |
| | Solwold, MikeLS | | Ayanbadejo, BrendonLB | | Jones, AlvinLB |
| | Toussaint, Fitzgerald RB | | Brown, Cornell LB | | McAdoo, Michael OLB |
| 44 | Brookins, Jason RB | | Correa, Kamalei LB | | McCune, RobertLB |
| | Gaston, Willie CB | | Croel, Mike LB | | Phillips, JasonLB |
| | Humphrey, Marlon | | Harris, BernardoLB | | Pierce, Michael NT |
| | Luczozyk Kylo ED | | | | Thomas, Joe LB |
| | Juszczyk, KyleFB | | Ross, JoshILB | F0 | |
| | Leach, VontaFB | | Smith, DarylLB | 59 | Brown, ArthurLB |
| | Vinson, Tony RB | | Smith, MikeLB | | Ellerbe, DannellLB |
| | Wilcox, DanielTE | 52 | Lewis, RayLB | | Greisen, NickLB |
| 45 | Beyer, Brennen OLB | 53 | Bradley, Bam LB | | Hayes, Daelin OLB |
| | Brightful, Lamont RS | | Cody, Dan LB/DE | | Klein, A.J ILB |
| | Ferguson, Jaylon OLB | | Daniels, DexterLB | | Louis, Lamar LB |
| | Harris, CoreyS | | McClain, Jameel LB | | Maese, Joe LS |
| 46 | Cox, Morgan LS | | | | Payno Rod |
| 40 | Manua Niak | | Peters, TyrellLB | | Payne, Rod |
| | Moore, Nick LS | | Phillips, Del'Shawn LB | | Powell, CraigLB |
| | Smithson, Fish DB | | Redmond, Adam | | Woodfin, ZacLB |
| | Ward, B.JS | | Slaughter, T.JLB | 60 | Brown, Jason |
| 47 | Attaochu, Jeremiah OLB | | Ward, Jihad DE | | Crecelius, RandinG/T |
| | Biegel, VinceLB | | Zuttah, Jeremy | | DeVries, Jed |
| | Brown, RickyLB | 54 | Bowser, Tyus OLB | | Kooistra, Scott |
| | Desir, Pierre DB | ١٠. | Burgess, PrescottLB | | Kublanow, Brandon |
| | | | | | Means, Steven |
| | Demps, WillS | | Green, RoderickLB | | |
| | Hunter, Javin WR/CB | | Hamilton, Adrian OLB | | Mitchell, Jeff |
| | Jones, JohnTE | | James, Robert LB | | Monroe, EugeneT |
| | Kennard, Devon OLB | | Johnson, TimLB | | Moore, NickLS |
| | Kuhn, Scott TE | | McCloud, TyrusLB | 61 | Bowanko, LukeC/G |
| | McCrary, Nate RB | | Orr, ZacharyLB | | Elmore, JohnOL |
| | McDermott, Kevin LS | | Sutter, EdLB | | Everitt, Steve |
| | Turner, De'Lance | | Taylor, Shannon LB | | Gibson, Gary |
| | | | Williams Coluin | | |
| | Williams, Chavis OLB | | Wilkinson, Calvin LB | | Grasu, Hroniss |
| | Wilson, JulianS | 55 | Clark, Sedric LB | | Jones, Arthur DT |
| 48 | Collins, RyanTE | | Johnson, J.R LB | | Jones-Smith, JarydT |
| | Edison, Pedro TE | | Sharper, JamieLB | | Lindsay, Everett |
| | Ford, ChaseTE | | Suggs, Terrell OLB | | Prince, R.J |
| | Gooden, Tavares LB | 56 | Babin, JasonOLB | | Rabach, Casey |
| | | 1 | , | 1 | |

| | Robinson, Kareem DE | | Rimpf, Brian | | Faalele, Daniel | T |
|-----|------------------------|-----|-------------------------|----|-----------------------|-------|
| 62 | Cody, TerrenceDT | | Rodgers, Stefan | | Howard, Austin | |
| | Ducasse, Vladimir | | Slaughter, Chad | | Jensen, Ryan | |
| | Flynn, Mike | 70 | Arvie, HermanOL | | Reitz, Joe | |
| | Goeas, LeoOL | | Bergstrom, Tony | | Vickers, Kipp | |
| | Hale, David | | Donnal, Andrew | | Wesley, De'Ondre | |
| | Johnson, KalebG | | Ehinger, ParkerG | 78 | Brown, Orlando | |
| | Sharpe, DavidT | | Fluker, D.J | ' | Brown Jr., Orlando | |
| 63 | Cody, Terrence | | Harewood, Ramon | | Fitzpatrick, Larry | |
| | Collins, Mike | | Houser, Kevin LS | | Footman, Dan | |
| | Colon, Trystan | | Katula, Matt LS | | Moses, Morgan | |
| | Grasu, Hroniss | | Nugent, Dave DT | | McKinnie, Bryant | |
| | Ndukwe, Ikechuku | | Swayne, HarryT | | Pierce, Michael | |
| | Szalay, Thatcher | | Zeitler, Kevin | | Terry, Adam | |
| | Williams Robbio G | | | | Villanueva, Alejandro | |
| | Williams, Bobbie | 71 | Zielinski, MattDT | | | |
| | Williams, WallyOL | 71 | Ellis, Justin DT | 70 | Williams, Sammy | |
| C 4 | Zitelli, Emmett | | Eluemunor, Jermaine G/T | 79 | Anderson, Willie | |
| 64 | Carpenter, James | | Folau, Spencer | | LeVoir, Mark | |
| | Cousins, Oniel | | Gaither, JaredT | | Moll, Tony | |
| | Isaia, Sale | | James, Ja'Wuan | | Pashos, Tony | |
| | Linderbaum, Tyler | | Wagner, Rick | | Reynolds, Micajah | |
| | Mulitalo, Edwin | 72 | Cook, Damion | | Stanley, Ronnie | |
| | Senat, Greg | | Dafney, BernardOL | | Walker, Casey | |
| | Urschel, John | | Ellison, Atiyyah DT | | Webster, Larry | |
| 65 | Cavil, BenOL | | Lewis, Alex G/T | 80 | Bannister, Alex | |
| | Caylor, DrewOL | | Mattison, Bryan | | Bishop, Harold | TE |
| | Chester, Chris | | Osemele, KelechiG/T | | Boykin, Miles | WF |
| | Gurode, AndreG/C | | Parker, J'vonne DT | | Curtis, Tony | TE |
| | Mekari, Patrick | | Powers, Ben | | Dickson, Ed | TE |
| | Siragusa, Nico | | Searcy, LeonT | | Drew, Davon | TE |
| | Thomas, Jason | | Thomas, Benard DE | | Gillmore, Crockett | |
| 66 | Anderson, Bennie | | Williams, Sammy | | Hymes, Randy | WF |
| | Bolling, Nate DT | 73 | Goad, Tim DT | | Likely, İsaiah | |
| | Cleveland, Ben | _ | Gregg, Kelly DT | | Purnell, Lovett | |
| | Gradkowski, GinoC | | Yanda, Marshal | | Sanders, Frank | |
| | Grubbs, Ben | 74 | Atkins, James | | Savoy, Phil | |
| | Hellestrae, Dale LS | ′ ' | Bobo, OrlandoOL | | Stokley, Brandon | |
| | Holden, Will | | Hurst, James | | Vickers, Lee | |
| | Hudson, John LS | | Kracalik, Mike | | Williams, Calvin | |
| | Jensen, Ryan | | Oher, MichaelT | | Yarborough, Ryan | |
| | Jones, TonyT | | Phillips, Tyre | 81 | Boldin, Anquan | \/\/E |
| 67 | Boren, Justin | | Sharpe, DavidT | 01 | Clay, Kaelin | |
| 07 | | | | | | |
| | Bredeson, Ben | | Webster, Larry DT | | Coates, Ben | |
| | Guy, Lawrence DE | 75 | Williams, Larry DT | | Daniels, Owen | |
| | Hernandez, AdamOL | 75 | Ogden, Jonathan | | Darling, Devard | |
| | Lewis-Moore, Kapron DE | 76 | Bernstein, Alex | | Escobar, Gavin | |
| | Nembot, StephaneT | | Gordon, Amon DT | | Hambrick, Kenyon | VVF |
| | Neujahr, Quentin | | Hale, David | | Hurst, Hayden | |
| | Ogbuehi, CedricT | | James, Ja Wuan | | Hymes, Randy | |
| | Rackley, Will | | Johnson, Jarret OLB | | Jackson, Michael | |
| | Sanders, Daniel | | Powell, Carl DE | | Moore, Clarence | |
| 86 | Bilukidi, Christo DT | | Reid, Jah | | Pierce, Aaron | |
| | McKinney, BrandonDT | | Robinson, Kareem DE | | Reynolds, Keenan | |
| | Shipley, A.Q | | Rodgers, JakeT | | Smith, Marcus | |
| | Skura, MattC/G | | Shakir, Maurquice | | Victor, Binjimen | WF |
| | Vincent, Keydrick | | Smith, AndreT | | Worthy, Cam | |
| 69 | Blackshear, Jeff | | Williams, ErikOL | 82 | Alexander, Derrick | WF |
| | Crawford, Aaron DT | 77 | Birk, MattC | | Bolden, Slade | |
| | Franklin, Aubrayo DT | | Bozeman, Bradley | | Boyle, Nick | |
| | Henry, Willie DT | | Brooks, EthanT | | Harper, Justin | |
| | McKenzie, Kahlil G/DT | | Brown Orlando T | | Jones, Terry | |

| | LeBel, Harper | | Ismail, QadryWR | | Washington, Keith | DE |
|-----|----------------------------------|----|-----------------------------------|----|--------------------------------|----|
| | Nordin, Jake TE | | Ogden, JeffWR | | Wormley, Chris | |
| | Sanders, FrankWR | | Robinson, Marcus WR | 94 | Bannan, Justin | |
| | Sharpe, Shannon TE | | Singleton, NateWR | | Davis, Carl | |
| | Smith, L.J TE | | Turner, Floyd WR | | Douglas, Marques | |
| | Smith, TorreyWR | | Webb, Raleigh WR | | Frederick, Mike | |
| | Wainwright, FrankTE | | Williams, Demetrius WR | | Kindle, Sergio | |
| | Watkins, SammyWR | | Williams, MaxxTE | | Mack, Daylon | |
| | Watson, Benjamin TE | | Wilson, KrisTE | | Mack, Isaiah | |
| | Willson, Luke TE | 88 | Armour, JustinWR | | Simon, John | |
| 83 | Brown, DanielWR/TE | | Breeland, JakeTE | | Zielinski, Matt | |
| 00 | Dickson, EdTE | | Bryant, Dez | 95 | Adams, Sam | |
| | Drew, DavonTE | | Jones, JohnTE | | Frase, Paul | |
| | Evans, LeeWR | | Kinchen, Brian TE | | Green, Howard | |
| | Isabella, AndyWR | | Kolar, CharlieTE | | Hall, Bryan | |
| | Johnson, Patrick WR | | Mayle, VinceTE/WR | | Hamilton, Adrian | |
| | Johnson, Ron | | Montgomery, Ty RB/WR | | Johnson, Jarret | |
| | Poljan, TonyTE | | Pitta, Dennis TE | | Lewis-Moore, Kapron | |
| | Roe, James | | Smith, TrentTE | | Nugent, Dave | |
| | Snead IV, Willie | | Sypniewski, QuinnTE | | Salave'a, Joe | |
| | Thompson, DeonteWR/RS | | Turner, Floyd | | Sieler, Zach | |
| | Wilcox, DanielTE | | Wainwright, Frank TE | | Ward, Chris | |
| 84 | Culkin, SeanTE | 89 | Andrews, MarkTE | | Wolfe, Derek | |
| U-T | Dickson, EdTE | 03 | Bishop, Harold TE | 96 | Divens, Lamar | |
| | Grant, JanarionWR/RS | | Clayton, MarkWR | 30 | Kemoeatu, Ma'ake | |
| | Houshmandzadeh, T.J WR | | Ofodile, A.J | | Peko Sr., Domata | |
| | Hunter, Javin WR/CB | | Smith Sr., SteveWR | | Smith, Fernando | |
| | Jones, EdgarLB/TE | | Taylor, TravisWR | | Spears, Marcus | |
| | Lewis, JermaineWR/KR | | Williams, Calvin | | Thomas, Adalius | |
| | Matthews, ChrisWR | 90 | Brown, Cornell LB | | Urban, Brent | |
| | Moore, Clarence | 30 | | | Washington, Broderick. | |
| | | | Burnett, Rob DE | 97 | | |
| | Oliver, JoshTE Purnell, LovettTE | | McPhee, Pernell OLB | 37 | Crawford, Aaron Frase, Paul | |
| | Savoy, PhilWR | | Ojabo, David OLB Pryce, Trevor DE | | Gregg, Kelly | |
| | Supernaw, PhillipTE | | Smith, Za'DariusOLB | | Jernigan, Timmy | |
| | Waller, DarrenWR/TE | 91 | Dalton, Lional DT | | Jones, Arthur | |
| | Wesley, AntoineWR | 31 | Douglas, MarquesDT | | Jones, James | |
| | Williams, Calvin | | Fortune, ElliottDL | | Missouri, Dwayne | |
| | Wynn, MiltonWR | | Franklin, Aubrayo | | Pierce, Michael | |
| | Yarborough, RyanWR | | Jones, EdgarTE/LB | | Rivers, Chauncey | |
| 85 | Burrough, JonathanTE | | Judon, MatthewOLB | | Urban, Brent | |
| 00 | DeLong, Greg | | Kelly, Xavier DT | 98 | Jones, Travis | |
| | Ethridge, RayWR | | McKinney, Brandon | 30 | McBean, Ryan | |
| | Gordon, RichardTE | | Nichols, Rayshad | | Pleasant, Anthony | |
| | Green, EricTE | | Ngakoue, Yannick DE | | Siragusa, Tony | |
| | Johnson, KevinWR | | Parker, Riddick DE | | Talavou, Kelly | |
| | Johnson, Patrick | | Upshaw, Courtney OLB | | Weaver, Anthony | |
| | Jones, JohnTE | 92 | Chase, Martin | | Williams, Brandon | |
| | Mason, DerrickWR | 32 | Kamalu, Ufomba DE | 99 | Canty, Chris | |
| | Reisner, Allen TE | | Kaufusi, Bronson DE | 00 | Jernigan, Timmy | |
| | Tomlinson, Eric TE | | Lyle, RickDL | | Judon, Matthew | |
| 86 | Bajema, BillyTE | | Madubuike, Justin | | Kruger, Paul | |
| | Boyle, Nick | | Ngata, Haloti | | McCrary, Michael | DF |
| | Davis, BillyWR | | Taylor, Leland | | Oweh, Odafe | |
| | DeLong, Greg | | Thompson, Zach OLB | | , oaa.o | |
| | Ethridge, RayWR | 93 | Campbell, Calais DT | | | |
| | Green, EricTE | | Edwards, Dwan DE | | | |
| | Heap, ToddTE | | Guy, Lawrence DE | | | |
| | Reuland, KonradTE | | Redding, Cory DE | | | |
| 87 | Clark, Dallas TE | | Sears, CoreyDL | | | |
| | Dinkins Darnell TF | | Tyson DeAngelo DF | | | |

| | | | 1996 | |
|-----|-----|------|----------------|---------------|
| Rd. | Pk. | Pos. | Player | College |
| 1a | 4 | G/T | Jonathan Ogden | UCLA |
| 1b | 26 | LB | Ray Lewis | Miami |
| 2b | 55 | CB | DeRon Jenkins | Tennessee |
| 5b | 153 | WR | Jermaine Lewis | Maryland |
| 6a | 172 | LB | Dexter Daniels | Florida |
| 6b | 186 | WR | James Roe | Norfolk State |
| 7b | 238 | QΒ | Jon Stark | Trinity Intl. |

Obtained second 1st-round choice (26) from SF along with 49ers 1995 1st-, 3rd- and 4th- (from KC) round picks for Cle. 1995 1st-round pick (obtained from Atl. for RB Eric Metcalf and Cle. original 1995 1st-round pick). First 2nd-round choice (35) was traded to TB for TE Harold Bishop. Obtained second 2nd-round choice (55) from Den. for 1996 3rd-, 4th- and 7th-round picks. First 5th-round choice (136) was traded to NO for DB Reginald Jones. Obtained second 5th-round pick (153) from Atl. for G Gene Williams. Third 5th-round choice (157) obtained from Phi. to Dal. for 1997 4th-round pick. Obtained second 6th-round choice (186) from Jax. (supplemental) along with Jaguars 1995 5th-round pick for Cle. 1995 4th-round pick. Obtained second 7th-round choice (238) from Phi. for DL Ronnie Dixon.

1007

| | | | 133/ | |
|-----|-----|------|-------------------|---------------|
| Rd. | Pk. | Pos. | Player | College |
| 1 | 4 | LB | Peter Boulware | Florida State |
| 2a | 34 | LB | Jamie Sharper | Virginia |
| 2b | 58 | S | Kim Herring | Penn State |
| 3 | 64 | RB | Jay Graham | Tennessee |
| 4b | 118 | LB | Tyrus McCloud | Louisville |
| 5 | 134 | С | Jeff Mitchell | Florida |
| 6a | 167 | FB | Steve Lee | Indiana |
| 6b | 194 | LB | Cornell Brown* | Virginia Tech |
| 7a | 205 | DE | Chris Ward | Kentucky |
| 7b | 234 | QΒ | Wally Richardson* | Penn State |
| 7c | 236 | S | Ralph Staten* | Alabama |
| 7d | 238 | DT | Leland Taylor* | Louisville |
| | | | | |

Obtained second 2nd-round choice (58) from Den. for T Tony Jones. First 4th-round choice (100) was traded to Atl. through Sea. for G Jeff Blackshear. Obtained second 4th-round pick from Dal. for 1996 5th-round pick (obtained from Phi.).

1998

| Rd. | Pk. | Pos. | Player | College |
|-----|-----|------|-----------------|--------------|
| 1 | 10 | CB | Duane Starks | Miami |
| 2 | 42 | WR | Patrick Johnson | Oregon |
| 5a | 124 | DT | Martin Chase | Oklahoma |
| 5b | 133 | S | Ryan Sutter | Colorado |
| 6a | 154 | LB | Ron Rogers | Georgia Tech |
| 6b | 164 | Τ | Sammy Williams | Oklahoma |
| 7b | 241 | TE | Cam Quayle* | Weber State |

Traded 3rd-round choice (71) along with 1998 4th-round pick (93) to Ind. for QB Jim Harbaugh and Colts 1998 4th-round pick. Traded first 4th-round choice (from Ind.) to Ind. for 1998 4th-, 5th- and 6th-round picks. Traded second 4th-round pick (104) to TB for 1999 3rd-round pick. Traded first 7th-round choice (199) to Atl. through Pit. for OL Bernard Dafney.

* Compensatory Pick

| | | | 1999 | |
|-----|-----|------|---------------------------|--------------|
| Rd. | Pk. | Pos. | Player | College |
| 1 | 10 | CB | Chris McAlister | Arizona |
| 4a | 105 | WR | Brandon Stokley | SW Louisiana |
| 4b | 129 | G | Edwin Mulitalo* | Arizona |
| 7 | 216 | S | Anthony Poindexter | Virginia |

Traded 2nd-round choice (42) to Atl. for Atl. 2000 1st-round pick. Traded 3rd-round pick (72) to Det. along with cond. 2000 5th-round pick for QB Scott Mitchell. Traded 5th-round choice (145) to STL along with 2000 7th-round pick for QB Tony Banks. Traded first 6th-round choice (180) to NE for TE Lovett Purnell. Traded second 6th-round choice (185, from Ind.) to Min. for OL Everett Lindsay.

2000

| Rd. | Pk. | Pos. | Player | College |
|-----|-----|------|-----------------|-----------------|
| 1a | 5 | RB | Jamal Lewis | Tennessee |
| 1b | 10 | WR | Travis Taylor | Florida |
| 3 | 75 | QB | Chris Redman | Louisville |
| 5 | 148 | 0L | Richard Mercier | Miami |
| 6a | 186 | DE | Adalius Thomas | So. Mississippi |
| 6b | 191 | DT | Cedric Woodard | Texas |

Acquired first 1st-round pick (5) from Atl. for a 1999 2nd-round choice.

2001

| Rd. | Pk. | Pos. | Player | College |
|-----|-----|------|-------------------|----------------|
| 1 | 31 | TE | Todd Heap | Arizona State |
| 2 | 62 | DB | Gary Baxter | Baylor |
| 3 | 92 | C/G | Casey Rabach | Wisconsin |
| 4 | 126 | LB | Edgerton Hartwell | W. Illinois |
| 5 | 161 | RB | Chris Barnes | New Mexico St. |
| 6 | 194 | LS | Joe Maese | New Mexico |
| 7 | 231 | DE | Dwayne Missouri | Northwestern |
| | | | | |

2002

| Rd. | Pk. | Pos. | Player | College |
|-----|-----|------|------------------|-------------------|
| 1 | 24 | S | Ed Řeed | Miami |
| 2 | 52 | DE | Anthony Weaver | Notre Dame |
| 4a | 112 | Р | Dave Zastudil | Ohio |
| 4b | 123 | WR | Ron Johnson | Minnesota |
| 5 | 155 | TE | Terry Jones | Alabama |
| 6a | 195 | DB | Lamont Brightful | E. Washington |
| 6b | 206 | WR | Javin Hunter* | Notre Dame |
| 6c | 207 | RB | Chester Taylor* | Toledo |
| 6d | 209 | S | Chad Williams* | So. Mississippi |
| 7 | 236 | QB | Wes Pate | Stephen F. Austin |

Traded 3rd-round choice (96) to Den. for 4th- (112) and 5th-round (155) picks (Bal. traded its 5th [159] to Was. to draft Weaver).



| | 2003 | | | | | |
|-----|------|------|-------------------|-----------------|--|--|
| Rd. | Pk. | Pos. | Player | College | | |
| 1a | 10 | LB | Terrell Suggs | Arizona State | | |
| 1b | 19 | QB | Kyle Boller | California | | |
| 3 | 77 | RB | Musa Smith | Georgia | | |
| 4a | 109 | LB | Jarret Johnson | Alabama | | |
| 4b | 134 | FB | Ovie Mughelli* | Wake Forest | | |
| 5a | 146 | DT | Aubrayo Franklin | Tennessee | | |
| 5b | 173 | Τ | Tony Pashos* | Illinois | | |
| 6 | 182 | S | Gerome Sapp | Notre Dame | | |
| 7a | 223 | TE | Trent Smith | Oklahoma | | |
| 7b | 250 | С | Mike Mabry* | Central Florida | | |
| 7c | 258 | S | Antwoine Sanders* | Utah | | |

Traded 2nd-round choice (41) to NE with 2004 1st-round pick for NE's 1st-round pick (19/Boller).

| | | | 2004 | |
|-----|-----|------|-----------------|-------------------|
| Rd. | Pk. | Pos. | Player | College |
| 2 | 51 | DT | Dwan Edwards | Oregon State |
| 3 | 82 | WR | Devard Darling | Washington St. |
| 5 | 153 | OLB | Roderick Green | Cen. Missouri St. |
| 6a | 187 | QΒ | Josh Harris | Bowling Green |
| 6b | 199 | WR | Clarence Moore* | N. Arizona |
| 7a | 244 | WR | Derek Abney* | Kentucky |
| 7b | 246 | G | Brian Rimpf* | East Carolina |

Traded 1st-round pick to NE for Pats' 2003 1st-round selection (19) to draft QB Kyle Boller. Traded 4th-round pick (120) to Jax. for WR Kevin Johnson.

| | 2005 | | | | | |
|-----|------|------|-----------------|----------------|--|--|
| Rd. | Pk. | Pos. | Player | College | | |
| 1 | 22 | WR | Mark Clayton | Oklahoma | | |
| 2a | 53 | OLB | Dan Cody | Oklahoma | | |
| 2b | 64 | Τ | Adam Terry | Syracuse | | |
| 4 | 124 | G/C | Jason Brown | North Carolina | | |
| 5 | 158 | FB | Justin Green | Montana | | |
| 6 | 213 | QB | Derek Anderson* | Oregon State | | |
| 7 | 234 | LB | Mike Smith | Texas Tech | | |

Obtained second 2nd-round choice (64) from NE in exchange for Ravens 3rd- (84) and 6th-round (195) picks in 2005 and a 3rd-round selection in 2006.

| | | | 2006 | |
|-----|-----|-------|--------------------|--------------|
| Rd. | Pk. | Pos. | Player | College |
| 1 | 12 | DT | Haloti Ngata | Oregon |
| 2 | 56 | C/G | Chris Chester | Oklahoma |
| 3 | 87 | CB | David Pittman | NW State |
| 4a | 111 | WR | Demetrius Williams | Oregon |
| 4b | 132 | RB | P.J. Daniels* | Georgia Tech |
| 5a | 146 | S | Dawan Landry | Georgia Tech |
| 5b | 166 | TE | Quinn Sypniewski* | Colorado |
| 6a | 203 | Р | Sam Koch* | Nebraska |
| 6b | 208 | CB | Derrick Martin* | Wyoming |
| 7 | 219 | LB/DE | Ryan LaCasse | Syracuse |

Obtained 1st-round choice (12) from Cle. for Baltimore's 1st-round (13) and 6th-round (181) picks. Obtained 2nd-round (56) and 3rd-round (87) choices from the N.Y. Giants for the Ravens' 2nd-round pick (44).

| | | | 2007 | |
|-----|-----|------|-------------------|---------------|
| Rd. | Pk. | Pos. | Player | College |
| 1 | 29 | G | Ben Grubbs | Auburn |
| 3a | 74 | WR | Yamon Figurs | Kansas State |
| 3b | 86 | G/T | Marshal Yanda | lowa |
| 4a | 134 | OLB | Antwan Barnes* | Florida Intl. |
| 4b | 137 | FB | Le'Ron McClain* | Alabama |
| 5 | 174 | QB | Troy Smith* | Ohio State |
| 6 | 207 | ILB | Prescott Burgess* | Michigan |

Obtained first 3rd-round pick (74) and a 4th-round choice (101) from Det. for the Ravens' 2nd-round (61) pick. Acquired second 3rd-round choice (86) from Jax. for 4th-round (101), 5th-round (166) and 6th-round (203) picks.

2008

David Hale*

Justin Harper

Allen Patrick*

Haruki Nakamura*

Pos.

QB

RB

ILB

S

Т

WR

G/T

WR

RB

S

Rd.

3a

3b

3с

4a

4b

6

7a

1

Pk. 18

55

71

99

106

133

206

215

240

| 2000 | |
|----------------|------------|
| Player | College |
| Joe Flacco | Delaware |
| Ray Rice | Rutgers |
| Tavares Gooden | Miami |
| Tom Zbikowski | Notre Dame |
| Oniel Cousins* | UTEP |
| Marcus Smith | New Mexico |

Weber State

Virginia Tech

Cincinnati

Oklahoma

Obtained 1st-round (18) choice from Houston for the Ravens' 1st-round (26) and 3rd-round (89) picks that Baltimore received from Jacksonville, plus the Ravens' 6th-round (173) choice. Baltimore began the day with the 8th-overall pick and traded it to Jacksonville for the Jaguars' 1st-round (26), both 3rd-round (71 and 89) and 4th-round (125) selections. Obtained 2nd-round (55) choice from Seattle for the Ravens' 2nd-round (38) pick. Acquired second 3rd-round (86) choice, along with 2nd-round pick (Rice, 55) from Seattle for the Ravens' 2nd-round (38) pick. Traded 4th-round (125) choice to Oakland for CB Fabian Washington.

Note: In 2007, the Ravens used a 5th-round pick in the July Supplemental Draft to tab T Jared Gaither.

| 2009 | | | | |
|------|------------------------------|---|--|--|
| Pk. | Pos. | Player | College | |
| 23 | Τ | Michael Oher | Mississippi | |
| 57 | LB/DE | Paul Kruger | Utah | |
| 88 | DB | Lardarius Webb | Nicholls State | |
| 137 | LB | Jason Phillips | TCU | |
| 149 | TE | Davon Drew | East Carolina | |
| 185 | RB | Cedric Peerman | Virginia | |
| | 23 57 88 137 149 | 23 T 57 LB/DE 88 DB 137 LB 149 TE | Pk.Pos.Player23TMichael Oher57LB/DEPaul Kruger88DBLardarius Webb137LBJason Phillips149TEDavon Drew | |

Obtained 1st-round choice (23) from NE for the Ravens' 1st-round (26) and 5th-round (162) picks. Acquired two 5th-round choices (137 and 141) from NE for the Ravens' 4th-round (123) pick. Obtained 5th-round (149) and 6th-round (185) choices from Denver for the 5th-round (141) pick.

* Compensatory Pick

| 2010 | | | | |
|------|-----|------|----------------|-----------|
| Rd. | Pk. | Pos. | Player | College |
| 2a | 43 | LB | Sergio Kindle | Texas |
| 2b | 57 | DT | Terrence Cody | Alabama |
| 3 | 70 | TE | Ed Dickson | Oregon |
| 4 | 114 | TE | Dennis Pitta | BYU |
| 5a | 156 | WR | David Reed | Utah |
| 5b | 157 | DT | Arthur Jones | Syracuse |
| 6 | 194 | T | Ramon Harewood | Morehouse |

Acquired first 2nd-round (43), 3rd-round (70) and 4th-round (114) choices from Den. for the Ravens' 1st-round (25) pick. Traded original 3rd-round (88) and 4th-round (123) choices to Ari. for WR Anquan Boldin and a 5th-round pick (157).

| 2 | n | и | 4 |
|---|---|---|---|
| Z | u | ш | |

| Rd. | Pk. | Pos. | Player | College | |
|-----|-----|------|-----------------|-----------------|--|
| 1 | 27 | CB | Jimmy Smith | Colorado | |
| 2 | 58 | WR | Torrey Smith | Maryland | |
| 3 | 85 | Τ | Jah Reid | Central Florida | |
| 4 | 123 | WR | Tandon Doss | Indiana | |
| 5a | 164 | CB | Chykie Brown* | Texas | |
| 5b | 165 | DE | Pernell McPhee* | Mississippi St. | |
| 6 | 180 | QB | Tyrod Taylor | Virginia Tech | |
| 7 | 225 | RB | Anthony Allen | Georgia Tech | |
| | | | | | |

Traded 3rd-round pick (90) and a 6th-round pick (191) to Phi. in exchange for Eagles' 85th selection to acquire Reid.

2012

| Kd. | PK. | Pos. | Player | College |
|-----|-----|-------|---------------------|--------------------|
| 2a | 35 | OLB | Courtney Upshaw | Alabama |
| 2b | 60 | G/T | Kelechi Osemele | Iowa State |
| 3 | 84 | RB | Bernard Pierce | Temple |
| 4a | 98 | G/C | Gino Gradkowski | Delaware |
| 4b | 130 | S | Christian Thompson* | South Carolina St. |
| 5 | 169 | CB/RS | Asa Jackson* | Cal Poly |
| 6 | 198 | WR | Tommy Streeter | Miami |
| 7 | 236 | DE | DeAngelo Tyson | Georgia |
| | | | | |

Obtained 2nd-round pick (35) and 4th-round choice (98) in a trade with Min. in exchange for the Ravens' 1st-round (29) selection. Obtained the 84th-overall pick in a trade with Atl. for the Ravens' 3rd-round (91) and 5th-round (164) selections.

2013

| Pk. | Pos. | Player | College |
|-----|--|---|---|
| 32 | S | Matt Elam | Florida |
| 56 | LB | Arthur Brown | Kansas State |
| 94 | DT | Brandon Williams | Missouri Southern St. |
| 129 | OLB | John Simon | Ohio State |
| 130 | FB | Kyle Juszczyk* | Harvard |
| 168 | G/T | Rick Wagner* | Wisconsin |
| 200 | DE | Kapron Lewis-Moore | Notre Dame |
| 203 | С | Ryan Jensen* | Colorado StPueblo |
| 238 | WR | Aaron Mellette | Elon |
| 247 | CB | Marc Anthony* | California |
| | 32 56 94 129 130 168 200 203 238 | 32 S 56 LB 94 DT 129 OLB 130 FB 168 G/T 200 DE 203 C 238 WR | 32 S Matt Elam 56 LB Arthur Brown 94 DT Brandon Williams 129 OLB John Simon 130 FB Kyle Juszczyk* 168 G/T Rick Wagner* 200 DE Kapron Lewis-Moore 203 C Ryan Jensen* 238 WR Aaron Mellette |

Obtained 56th pick in a trade with Seattle for the Ravens' 2nd-round pick (62nd), 5th-round choice (165th) and 6th-round selection (199th).

2014

| Rd. | Pk. | Pos. | Player | College |
|-----|-----|-------|---------------------|------------------|
| 1 | 17 | LB | C.J. Mosley | Alabama |
| 2 | 48 | DT | Timmy Jernigan | Florida State |
| 3a | 79 | S | Terrence Brooks | Florida State |
| 3b | 99 | TE | Crockett Gillmore* | Colorado State |
| 4a | 134 | DE | Brent Urban* | Virginia |
| 4b | 138 | RB | Lorenzo Taliaferro* | Coastal Carolina |
| 5 | 175 | G/C | John Urschel* | Penn State |
| 6 | 194 | QB | Keith Wenning | Ball State |
| 7 | 218 | WR/RS | Michael Campanaro | Wake Forest |

Acquired 218th pick from Cle. in exchange for a 2015 draft choice.

2015

| Rd. | Pk. | Pos. | Player | College |
|-----|-----|------|-----------------------|-----------------|
| 1 | 26 | WR | Breshad Perriman | Central Florida |
| 2 | 55 | TE | Maxx Williams | Minnesota |
| 3 | 90 | DT | Carl Davis | lowa |
| 4a | 122 | OLB | Za'Darius Smith | Kentucky |
| 4b | 125 | RB | Javorius "Buck" Allen | Southern Cal |
| 4c | 136 | CB | Tray Walker* | Texas Southern |
| 5a | 171 | TE | Nick Boyle* | Delaware |
| 5b | 176 | G | Robert Myers* | Tennessee State |
| 6 | 204 | WR | Darren Waller | Georgia Tech |

Acquired 55th choice from Arizona in exchange for the Ravens' 58th (second round) and 158th (fifth round) picks.

2016

| Rd. | Pk. | Pos. | Player | College |
|-----|-----|-------|-----------------|--------------------|
| 1 | 6 | Τ | Ronnie Stanley | Notre Dame |
| 2 | 42 | OLB | Kamalei Correa | Boise State |
| 3 | 70 | DE | Bronson Kaufusi | Brigham Young |
| 4a | 104 | CB | Tavon Young | Temple |
| 4b | 107 | WR | Chris Moore | Cincinnati |
| 4c | 130 | G/T | Alex Lewis | Nebraska |
| 4d | 132 | DT | Willie Henry* | Michigan |
| 4e | 134 | RB | Kenneth Dixon* | Louisiana Tech |
| 5 | 146 | OLB | Matthew Judon | Grand Valley State |
| 6a | 182 | WR/RS | Keenan Reynolds | Navy |
| 6b | 209 | CB | Maurice Canady* | Virginia |

Ravens traded the 36th-overall choice to Jacksonville in exchange for the draft's 38th pick and a fifth-round pick (146th overall). Traded the 38th pick to Miami in exchange for the 42nd-overall pick and a fourth-round pick (107th overall).

2017

| Rd. | Pk. | Pos. | Player | College |
|-----|-----|------|--------------------|-----------------|
| 1 | 16 | CB | Marlon Humphrey | Alabama |
| 2 | 47 | OLB | Tyus Bowser | Houston |
| 3 | 74 | DE | Chris Wormley | Michigan |
| 3 | 78 | OLB | Tim Williams | Alabama |
| 4 | 122 | G | Nico Siragusa | San Diego State |
| 5 | 159 | G/T | Jermaine Eluemunor | Texas A&M |
| 6 | 186 | S | Chuck Clark | Virginia Tech |

* Compensatory Pick

| | 2018 | | | | |
|-----|------|------|-------------------|------------------|--|
| Rd. | Pk. | Pos. | Player | College | |
| 1a | 25 | TE | Hayden Hurst | South Carolina | |
| 1b | 32 | QB | Lamar Jackson | Louisville | |
| 3a | 83 | Τ | Orlando Brown Jr. | Oklahoma | |
| 3b | 86 | TE | Mark Andrews | Oklahoma | |
| 4a | 118 | CB | Anthony Averett | Alabama | |
| 4b | 122 | LB | Kenny Young | UCLA | |
| 4c | 132 | WR | Jaleel Scott | New Mexico State | |
| 5 | 162 | WR | Jordan Lasley | UCLA | |
| 6a | 190 | S | DeShon Elliott | Texas | |
| 6b | 212 | Τ | Greg Senat | Wagner | |
| 6c | 215 | С | Bradley Bozeman* | Alabama | |
| 7 | 238 | DT | Zach Sieler | Ferris State | |

Ravens traded the 16th-overall pick (first round) and their fifthround selection (154 overall) to the Bills for the 22nd pick in the first round and 65th-overall pick (third round). Baltimore traded the 22nd-overall selection and the 215th pick (sixth round) to Tennessee in exchange for the 25th-overall selection (used on Hayden Hurst) and the 125th pick (fourth round). Ravens traded picks in the second (52nd) and fourth (118th) rounds, as well as their 2019 second-round pick, to Philadelphia for the No. 32 overall pick (used on Lamar Jackson) and the Eagles' 2018 fourth-rounder (132nd). Ravens traded the 75th-overall pick to Kansas City in exchange for the 86th and 122nd picks. Baltimore traded the 152nd pick to Tennessee for the 162nd and 215th picks. Ravens traded the 65th pick to Oakland in exchange for the 75th-, 152nd- and 212th-overall selections. Traded the 152nd pick to Tennessee for the 162nd- and 215th-overall selections.

| Rd. | Pk. | Pos. | Player | College |
|-----|-----|------|-----------------|----------------|
| 1 | 25 | WR | Marquise Brown | Oklahoma |
| 3a | 85 | OLB | Jaylon Ferguson | Louisiana Tech |
| 3b | 93 | WR | Miles Boykin | Notre Dame |
| 4a | 113 | RB | Justice Hill | Oklahoma St. |
| 4b | 123 | G | Ben Powers | Oklahoma |
| 4c | 127 | CB | Iman Marshall | Southern Cal |
| 5 | 160 | DT | Daylon Mack | Texas A&M |
| 6 | 197 | QB | Trace McSorley | Penn State |

Ravens traded the 22nd-overall pick to Philadelphia in exchange for the 25th, 127th (fourth round) and 197th (sixth round) picks. Traded picks 102 (third round), 191 (sixth round) and 193 (sixth round) to Minnesota in exchange for the 93rd-overall selection.

2020

| | | | 2020 | |
|-----|-----|------|-----------------------------|-------------------|
| Rd. | Pk. | Pos. | Player | College |
| 1 | 28 | LB | Patrick Queen | LSU |
| 2 | 55 | RB | J.K. Dobbins | Ohio State |
| 3a | 71 | DL | Justin Madubuike | Texas A&M |
| 3b | 92 | WR | Devin Duvernay | Texas |
| 3c | 98 | LB | Malik Harrison | Ohio State |
| 3d | 106 | G | Tyre Phillips* | Mississippi State |
| 4 | 143 | G | Ben Bredeson* | Michigan |
| 5 | 170 | DL | Broderick Washington | Texas Tech |
| 6 | 201 | WR | James Proche | SMU |
| 7 | 219 | S | Geno Stone | lowa |

Ravens traded their 60th-overall (second round) and 129th-overall (fourth round) picks to New England in exchange for the 71st and 98th (third round) picks. Baltimore traded its 225th-overall pick and a 2021 fifth-round pick to Minnesota in exchange for the 201st and 219th (seventh round) picks.

| | 2021 | | | | | | | | |
|-----|------|------|-------------------|--------------------|--|--|--|--|--|
| Rd. | Pk. | Pos. | Player | College | | | | | |
| 1a | 27 | WR | Rashod Bateman | Minnesota | | | | | |
| 1b | 31 | OLB | Odafe Oweh | Penn State | | | | | |
| 3a | 94 | G | Ben Cleveland | Georgia | | | | | |
| 3b | 104 | CB | Brandon Stephens* | Southern Methodist | | | | | |
| 4 | 131 | WR | Tylan Wallace | Oklahoma State | | | | | |
| 5a | 160 | CB | Shaun Wade | Ohio State | | | | | |
| 5b | 171 | OLB | Daelin Hayes | Notre Dame | | | | | |
| 5c | 184 | TE | Ben Mason* | Michigan | | | | | |

Ravens traded the 136th (fourth round) & 210th (sixth round) picks to Arizona for the 160th pick and a 2022 fourth-round pick.

2022

| Rd. | Pk. | Pos. | Player | College |
|-----|-----|------|--------------------|------------------|
| 1a | 14 | S | Kyle Hamilton | Notre Dame |
| 1b | 25 | С | Tyler Linderbaum | lowa |
| 2 | 45 | OLB | David Ojabo | Michigan |
| 3 | 76 | DT | Travis Jones | Connecticut |
| 4a | 110 | Τ | Daniel Faalele | Minnesota |
| 4b | 119 | CB | Jalyn Armour-Davis | Alabama |
| 4c | 128 | TE | Charlie Kolar | Iowa State |
| 4d | 130 | Р | Jordan Stout | Penn State |
| 4e | 139 | TE | Isaiah Likely* | Coastal Carolina |
| 4f | 141 | CB | Damarion Williams* | Houston |
| 6 | 196 | RB | Tyler Badie | Missouri |
| | | | | |

Ravens traded Marquise Brown & pick 100 to Arizona in exchange for pick 23. Ravens traded 23 to Buffalo for picks 25 and 130.

2023

| Rd. | Pk. | Pos. | Player | College |
|-----|-----|------|-------------------------|---------------------|
| 1 | 22 | WR | Zay Flowers | Boston College |
| 3 | 86 | ILB | Trenton Simpson | Clemson |
| 4 | 124 | OLB | Tavius Robinson | Mississippi |
| 5 | 157 | CB | Kyu Blu Kelly | Stanford |
| 6 | 199 | Τ | Malaesala Aumavae-Laulu | Oregon |
| 7 | 229 | G | Andrew Vorhees | Southern California |

Ravens traded a 2024 sixth-round pick to Cleveland in exchange for pick 229.

ALL-TIME DRAFT PICK BREAKDOWN

(28 Ravens Drafts - 236 Picks)

| Schools w/ Most Selections Alabama (12), Oklahoma (11) |
|--|
| Offensive Players Selected |
| Defensive Players Selected |
| Specialists Selected4 |
| First-Round Offensive Players |
| First-Round Defensive Players |
| Homegrown Pro Bowl Players |
| First-Team All-Pro Players17 |
| Hall of Famers 3 (Jonathan Ogden, Ray Lewis, Ed Reed) |
| NFL MVP (Lamar Jackson) |
| Defensive POY 3 (Ray Lewis - twice, E. Reed, T. Suggs) |
| Offensive POY 1 (Jamal Lewis) |
| Defensive ROY 2 (Peter Boulware, Terrell Suggs) |
| Super Bowl MVP |
| • |

| UB13 | IE Ib | וו | 5 18 |
|-------|-------|----------|------|
| RB 17 | T 13 | CB 23 | P3 |
| FB5 | G 21 | LB 21 | K 0 |
| WR34 | C7 | OLB/DE27 | LS1 |

RAVENS ATTENDANCE & SHUTOUTS

ALL-TIME ATTENDANCE FIGURES

| Year | Home Attend. | Home Average | Road Attend. | Road Average | Preseason Attend. | Playoffs Attend. | Total Attend. | Average |
|---------------|-----------------|-----------------|-----------------|-----------------|----------------------|---------------------|------------------|----------------|
| 1996 | 471,665 | 58,958 | 434,075 | 54,259 | 217,533 | Attenu. | 1,123,273 | 56,164 |
| 1997 | 475,236 | 59,404 | 465,680 | 58,210 | 189,179 | | 1,130,095 | 56,505 |
| 1998 | 549,531 | 68,691 | 434,548 | 54,318 | 228,568 | | 1,212,647 | 60,632 |
| 1999 | 547,127 | 68,391 | 458,844 | 57,356 | 214,734 | | 1,220,705 | 61,035 |
| 2000 | 551,695 | 68,961 | 510,678 | 63,834 | 281,125 | 272,870 | 1,616,368 | 67,349 |
| 2001 | 554,991 | 69,374 | 508,251 | 63,531 | 209,222 | 136,227 | 1,408,691 | 67,080 |
| 2002 | 554,724 | 69,341 | 519,740 | 64,925 | 270,117 | | 1,344,581 | 67,229 |
| 2003 | 556,634 | 69,579 | 450,295 | 56,287 | 275,416 | 69,452 | 1,351,797 | 64,371 |
| 2004 | 558,594 | 69,824 | 564,694 | 70,586 | 281,567 | | 1,404,855 | 70,243 |
| 2005 | 563,076 | 70,385 | 533,939 | 66,742 | 251,796 | | 1,348,811 | 67,441 |
| 2006 | 566,547 | 70,818 | 558,640 | 69,830 | 264,087 | 71,162 | 1,460,436 | 69,545 |
| 2007 | 569,226 | 71,153 | 542,974 | 67,872 | 273,271 | | 1,385,471 | 69,274 |
| 2008 | 570,152 | 71,269 | 545,313 | 68,164 | 270,352 | 208,733 | 1,594,550 | 69,328 |
| 2009 | 568,660 | 71,083 | 505,417 | 63,177 | 278,713 | 136,291 | 1,489,081 | 67,686 |
| 2010 | 569,817 | 71,227 | 553,619 | 69,202 | 256,642 | 137,069 | 1,517,147 | 68,961 |
| 2011 | 569,792 | 71,224 | 514,110 | 64,264 | 277,681 | 140,303 | 1,501,886 | 68,268 |
| 2012 | 570,229 | 71,279 | 539,175 | 67,397 | 262,889 | 287,891 | 1,660,184 | 69,174 |
| 2013 | 569,084 | 71,136 | 536,938 | 67,117 | 242,044 | | 1,348,066 | 67,403 |
| 2014 | 568,353 | 71,044 | 527,776 | 65,972 | 292,033 | 131,536 | 1,519,698 | 69,077 |
| 2015 | 568,018 | 71,002 | 515,901 | 64,488 | 278,422 | | 1,362,341 | 68,117 |
| 2016 | 568,823 | 71,103 | 565,310 | 70,664 | 279,483 | | 1,413,616 | 70,681 |
| 2017 | 564,709 | 70,589 | 523,347 | 65,418 | 278,259 | | 1,366,315 | 68,31 <u>6</u> |
| 2018 | 563,451 | 70,431 | 489,932 | 61,242 | 280,695 | 70,432 | 1,404,510 | 63,841 |
| 2019 | 565,020 | 70,628 | 526,343 | 65,793 | 243,499 | 71,254 | 1,406,116 | 66,958 |
| <u>2020**</u> | 4,345 | 543 | 40,173 | 5,022 | | 20,801 | 65,319 | 3,629 |
| 2021 | 634,840 | 70,537 | 506,317 | 63,289 | 179,337 | | 1,320,494 | 66,02 <u>5</u> |
| 2022 | 564,714 | 70,589 | 620,812 | 68,979 | 195,551 | 66,399 | 1,447,476 | 68,927 |
| Total | 14,539,053 | 69,544^ | 13,492,841 | 64,367^ | 6,572,215 | 1,820,420 | 36,424,529 | 66,592^ |
| # of Ga | ames 217 | | 217 | | 102* | 28 | 564 | |

^{**}Reduced capacities due to COVID-19 pandemic *8/13/01 @ Philadelphia canceled: field conditions

[^]Total Averages do not include the limited capacity for 2020 season Three preseason games and 17 regular season games beginning in 2021.

| | 18. 3 m | 11.1 | The Contract of the Contract o | | | |
|----------|------------------------|-------|--|-----------|----------|------------------------|
| DATE | OPPONENT | SCORE | YARDS ALLOWED | SACKS/YDS | INTs/YDS | LEADING TACKLER |
| 12/26/99 | Cincinnati Bengals | 22-0 | 280 | 7/39 | 2/53 | Ray Lewis (11) |
| 09/03/00 | @ Pittsburgh Steelers | 16-0 | 229 | 1/6 | 0/0 | Ray Lewis (7) |
| 09/24/00 | Cincinnati Bengals | 37-0 | 109 | 4/15 | 2/15 | Michael McCrary (7) |
| 10/01/00 | @ Cleveland Browns | 12-0 | 230 | 1/9 | 3/5 | Ray Lewis (10) |
| 11/19/00 | Dallas Cowboys | 27-0 | 193 | 1/1 | 3/42 | Ray Lewis (8) |
| 12/23/01 | Cincinnati Bengals | 16-0 | 305 | 3/22 | 3/94 | Ray Lewis (12) |
| 12/21/03 | @ Cleveland Browns | 35-0 | 241 | 5/30 | 1/52 | Ray Lewis (12) |
| 09/10/06 | @ Tampa Bay Buccaneers | 27-0 | 142 | 3/21 | 3/123 | Ray Lewis (10) |
| 11/26/06 | Pittsburgh Steelers | 27-0 | 172 | 9/73 | 2/7 | Ray Lewis (9) |
| 11/16/09 | @ Cleveland Browns | 16-0 | 160 | 4/25 | 2/59 | Ray Lewis (8) |
| 09/10/17 | @ Cincinnati Bengals | 20-0 | 221 | 5/26 | 4/69 | Tony Jefferson (9) |
| 10/26/17 | Miami Dolphins | 40-0 | 196 | 3/25 | 2/113 | Brandon Carr (7) |
| 11/19/17 | @ Green Bay Packers | 23-0 | 265 | 6/49 | 3/18 | Patrick Onwuasor (10) |
| 10/14/18 | @ Tennessee Titans | 21-0 | 106 | 11/66 | 0/0 | Za'Darius Smith (5) |

Shutout Fast Fact:

[•] The Ravens have posted the NFL's second-most shutouts (14) since their 1996 inception, trailing only the Patriots (15). This mark includes four opponent "blankings" in 2000 and three in 2017. Baltimore's four shutouts in 2000 are the most since the 1976 Steelers produced an NFL-record five such performances. No team since the 2017 Ravens has produced more than two shutouts in a single season.

RAVENS IN PRIMETIME

| RECORDS IN PRIMETIME [NATIONAL GAMES STARTING AFTER 7 P.M. ET] Total Primetime Games | | | | | | |
|---|--|---------------------------|---|------------------------|--|--|
| | metime Record46-34 metime18-14 | | metime1-0 rimetime9-6 | | time | |
| 2022 | | 2016 | | 2010 | | |
| Sun. 10/09 | Cincinnati at Baltimore | Thu. 11/10 | | Mon. 09/13 | Baltimore at New York Jets | |
| Thu. 10/27 | W, 19-17 (NBC) Baltimore at Tampa Bay W, 27-22 (Prime Video) | Mon. 12/12 | W, 28-7 (NFLN) Baltimore at New England L, 23-30 (ESPN) | Thu. 11/11 | W, 10-9 (ESPN) Baltimore at Atlanta L, 21-26 (NFL Network) | |
| Mon. 11/07 | Baltimore at New Orleans | 0045 | 2, 20 00 (201 14) | Sun. 12/05 | Pittsburgh at Baltimore | |
| Sun. 1/1/23 | W, 27-13 (ESPN) Pittsburgh at Baltimore L, 13-16 (NBC) | 2015 Thu. 10/01 | Baltimore at Pittsburgh W, 23-20 OT (CBS/NFLN) | Mon. 12/13 | L, 10-13 (NBC) Baltimore at Houston W, 34-28 OT (ESPN) | |
| 2021 | _, (, | Mon. 10/26 | Baltimore at Arizona | 2000 | , | |
| Mon. 09/13 | Baltimore at Las Vegas | | L, 18-26 (ESPN) | 2009 Mon. 11/16 | Baltimore at Cleveland | |
| Sun. 09/19 | L, 27-33 OT (ESPN/ABC) Kansas City at Baltimore | Mon. 11/30 | Baltimore at Cleveland W, 33-27 (ESPN) | Sun. 11/29 | W, 16-0 (ESPN) Pittsburgh at Baltimore | |
| Mon. 10/11 | W, 36-35 (NBC) Indianapolis at Baltimore W, 31-25 OT (ESPN) | 2014 Thu. 09/11 | Pittsburgh at Baltimore | Mon. 12/07 | W, 20-17 OT (NBC) Baltimore at Green Bay L, 14-27 (ESPN) | |
| Thu. 11/11 | Baltimore at Miami | | W, 26-6 (CBS/NFLN) | | L, IT ZI (LOI IV) | |
| Sun. 11/28 | L, 10-22 (FOX) Cleveland at Baltimore | Sun. 11/02 | Baltimore at Pittsburgh L, 23-43 (NBC) | 2008 Mon. 09/29 | Baltimore at Pittsburgh | |
| | W, 16-10 (NBC) | Mon. 11/24 | | Sun. 12/07 | L, 20-23 (ESPN) Washington at Baltimore | |
| 2020 Mon. 09/28 | Kansas City at Baltimore | 2013 | | Sat. 12/20 | W, 24-10 (NBC) Baltimore at Dallas | |
| Sun. 11/15 | L, 20-34 (ESPN) Baltimore at New England | Thu. 09/05 | Baltimore at Denver L, 27-49 (NBC) | | W, 33-24 (NFL Network) | |
| Tues. 12/08 | L, 17-23 (NBC) Dallas at Baltimore | Thu. 11/28 | Pittsburgh at Baltimore W, 22-20 (NBC) | 2007 Mon. 09/10 | Baltimore at Cincinnati | |
| | W, 34-17 (FOX/NFLN) | Mon. 12/16 | Baltimore at Detroit | | L, 20-27 (ESPN) | |
| Mon. 12/14 | Baltimore at Cleveland W, 47-42 (ESPN) | | W, 18-16 (ESPN) | Mon. 11/05 | Baltimore at Pittsburgh L, 7-38 (ESPN) | |
| 2019 | | 2012 Mon. 09/10 | Cincinnati at Baltimore | Mon. 12/03 | New England at Baltimore L, 24-27 (ESPN) | |
| Sun. 11/03 | New England at Baltimore W, 37-20 (NBC) | Sun. 09/23 | W, 44-13 (ESPN) | Sun. 12/09 | Indianapolis at Baltimore L, 20-44 (NBC) | |
| Mon. 11/25 | Baltimore at LA Rams | | W, 31-30 (NBC) | 2006 | , , , , , | |
| Thu. 12/12 | | Thu. 09/27 | W, 23-16 (NFL Network) | Mon. 10/09 | Baltimore at Denver | |
| | W, 42-21 (NFLN) | Sun. 11/18 | Baltimore at Pittsburgh W, 13-10 (NBC) | Thu. 11/30 | L, 3-13 (ESPN) Baltimore at Cincinnati | |
| 2018 | D. Id. | 0044 | vv, 10 10 (IVD0) | 1110. 11/00 | L, 7-13 (NFL Network) | |
| Thu. 09/13 | Baltimore at Cincinnati L, 23-34 (FOX/NFLN) | 2011 Sun. 10/02 | New York Jets at Baltimore | 2005 | | |
| Sun. 09/30 | Baltimore at Pittsburgh | | W, 34-17 (NBC) | Sun. 09/11 | Indianapolis at Baltimore | |
| Sat. 12/22 | W, 26-14 (NBC) Baltimore at LA Chargers | Mon. 10/24 | L, 7-12 (ESPN) | Mon. 10/31 | L, 7-24 (ESPN) Baltimore at Pittsburgh | |
| | W, 22-10 (NFLN) | Sun. 11/06 | Baltimore at Pittsburgh W, 23-20 (NBC) | Mon. 12/19 | L, 19-20 (ABC) Green Bay at Baltimore | |
| 2017 | Miomi et Deltinours | Thu. 11/24 | San Francisco at Baltimore | | W, 48-3 (ABC) | |
| Thu. 10/26 | Miami at Baltimore W, 40-0 (CBS/NFLN) | Sun. 12/18 | W, 16-6 (NFL Network) Baltimore at San Diego | Sun. 12/25 | Minnesota at Baltimore W, 30-23 (ESPN) | |
| Mon. 11/27 | Houston at Baltimore W, 23-16 (ESPN) | - | L, 14-34 (NBC) | loon | tinued on next page) | |
| Sun. 12/10 | Baltimore at Pittsburgh | | | (COII | unueu on next paye/ | |

L, 38-39 (NBC)

RAVENS IN PRIMETIME [CONT'D]

| 2004 | | | 2002 | | |
|------|-------|--|------|-------|-------------------|
| Mon. | 10/04 | Kansas City at Baltimore L, 24-27 (ABC) | Mon. | 09/30 | Denve W, 34 |
| Sun. | 10/10 | Baltimore at Washington W, 17-10 (ESPN) | Sun. | 10/06 | Baltin W, 26 |
| Sun. | 11/07 | Cleveland at Baltimore W, 27-13 (ESPN) | 2001 | | |
| Sun. | 12/19 | Baltimore at Indianapolis L, 10-20 (ESPN) | Mon. | 11/12 | Baltin W, 16- |
| 2003 | | | Sun. | 12/16 | Pittsb L, 21-2 |
| Sun. | 11/09 | Baltimore at St. Louis L, 22-33 (ESPN) | Sat. | 12/29 | Baltim L, 10-2 |

Sun. 12/28 Pittsburgh at Baltimore

W, 13-10 OT (ESPN)

| Mon. 09/30 | Denver at Baltimore W, 34-23 (ABC) | Sun. | 09/17 | Baltimore at Miami L, 6-19 (ESPN) |
|--------------------------|--|---------------------|-------|--|
| Sun. 10/06 | Baltimore at Cleveland W, 26-21 (ESPN) | Sun. | 10/08 | Baltimore at Jacksonville W, 15-10 (ESPN) |
| 2001 Mon. 11/12 | Baltimore at Tennessee W. 16-10 (ABC) | 1999 Thu. | 10/21 | Kansas City at Baltimore L, 8-35 (ESPN) |
| Sun. 12/16 Sat. 12/29 | Pittsburgh at Baltimore L, 21-26 (ESPN) Baltimore at Tampa Bay | 1998 Sun. | 09/27 | Cincinnati at Baltimore W, 31-24 (ESPN) |
| Mon. 01/07 | L, 10-22 (ABC) Minnesota at Baltimore W, 19-3 (ABC) | 1997 Sun. | 11/09 | Baltimore at Pittsburgh L, 0-37 (ESPN) |
| | | 1996 Sun. | 10/13 | Baltimore at Indianapolis L, 21-26 (ESPN) |

2000

COLDEST HOME GAMES

On Dec. 24, 2022 vs. Atlanta, it was 17°F (felt like 2° with wind chill) at kickoff, marking the coldest home game in Ravens history. The previous record was 19°F (7° wind chill) on 12/31/17 vs. Cincinnati.

COLDEST HOME GAMES RAVENS FRANCHISE HISTORY

| Date | Opponent | Kickoff Temp. | Wind Chill |
|----------|----------------|---------------|------------|
| 12/24/22 | Atlanta | 17 | 2 |
| 12/31/17 | Cincinnati | 19 | 7 |
| 12/31/00 | Denver (WC) | 22 | 5 |
| 12/07/08 | Washington | 29 | 12 |
| 12/19/05 | Green Bay | 29 | 19 |
| 01/15/12 | Houston (Div.) | 31 | 24 |



2023 PRIMETIME NOTES

- Baltimore is scheduled to play four primetime games (Thursday vs. Cincinnati, Sunday at Los Angeles Chargers, Sunday at Jacksonville & Monday at San Francisco), with three taking place on the road, including the Christmas Night contest at the 49ers. All four primetime foes Baltimore is scheduled to face earned a playoff berth in 2022.
- The Ravens are scheduled to play their first primetime game in Week 11 and have four of their final seven games slated for a primetime audience (Week 11 vs. Cincinnati, Week 12 at Los Angeles Chargers, Week 15 at Jacksonville & Week 16 at San Francisco).
- Under John Harbaugh, the Ravens are 35-17 in primetime games (entering 2023), producing the NFL's second-best winning percentage (.673) since his 2008 Baltimore arrival (Seattle – .684). Baltimore's 16-14 (.533) record in primetime road contests under Coach Harbaugh ranks seventh during that span.



ALL-TIME WIN / LOSS RESULTS

| REGULAR SEASON WIN/LOSS RESULTS | | | | |
|---|--|---|---------------------------------------|--|
| • | Overall Record | | Home | Away |
| Overall | | | | |
| In M&T Bank Stadium (since 1998) | | | 141-60 | n/a |
| Coached by Ted Marchibroda | 16-31-1 | | 1-12-1 | 5-19 |
| Coached by Brian Billick | 80-64 | | 50-22 | |
| Coached by John Harbaugh | | | | |
| vs. AFC Teams | | | | |
| vs. AFC North | | | | |
| vs. AFC Central (1996-2001) | 26-28 | | 13-14 | 13-14 |
| vs. AFC East | | | | |
| vs. AFC South | 23-19 | | . 15-6 | 8-13 |
| vs. AFC West | 29-22 | | . 19-8 | 10-14 |
| vs. NFC Teams | | | | |
| vs. NFC North | | | | |
| vs. NFC Central (1996-2001) | 3-5 | | 3-1 | |
| vs. NFC East | 17-10-1 | | 10-2-1 | 7-8 |
| vs. NFC South | 16-8 | | 8-4 | 8-4 |
| vs. NFC West | 18-10 | | . 12-2 | 6-8 |
| On Primetime (7 p.m. ET or later) | | | | |
| On Monday Night Football | 16-13 | | 6-3 | 10-10 |
| On Tuesday | 1-0 | | 1-0 | 0-0 |
| On Wednesday | 0-1 | | 0-0 | 0-1 |
| On Thursday Night Football | 9-6 | | 7-1 | |
| On Saturday | 5-2 | | 3-0 | 2-2 |
| On Sunday Night Football | | | . 12-5 | 6-9 |
| In Overtime | 15-16-1 | | 9-6-1 | 6-10 |
| Ravens Shutout Wins | 14-0 | | 6-0 | 8-0 |
| In Season Openers | 15-12 | | 9-4 | 6-8 |
| Indoors | 8-16 | | n/a | 8-16 |
| Note: Baltimore has played in Houston's Reliant/NRG Stadium | n six times (4-2) Indv's Luca | s Nil Stadium three times (1-2). Da | allas' Texas Stadium oni | ce (1-0) Δtlanta's Mercedes-Renz |
| Stadium once (1-0), New Orleans' Caesars Superdome once | · (1-0) and I as Venas' Aller | giant Stadium once (0-1) Four of | those games at Reliant | t Stadium/NRG Stadium (12/13/10 |
| 10/21/12, 12/21/14 & 9/20/20), one at Allegiant Stadium (9/13/2 | | | | |
| other games listed are considered "outdoors" due to open ro | | | | |
| In August | ns. one of these games at Li | acas on otaciam (11/6/20) came w | n₌1 | n-n |
| In September | 56-35 | | 34-10 | 22-25 |
| In October | | | | |
| In November | | | | |
| In December | | | | |
| In January | 6-8 | | 3-3 | 2-5 |
| | | | | |
| POSTSEASON WIN/LOSS RESULTS (2000, | | 08, 2009, 2010, 2011, 201 | | |
| Record Overall | Home | | Away | Neutral |
| Uverall | | | .11-8 | *2-0 |
| vs. AFC Central | | | | |
| vs. AFC North | | | | |
| | | | | |
| vs. AFC East 4-3 | | | | |
| vs. AFC West | | | | |
| vs. NFC 2-0 | | | 0-0 | |
| * Super Bowl XXXV in Tampa, FL, and Super Bowl XLVII i | n New Orleans, LA | | | |
| VV.4. VP. | | | | |
| OVERTIME GAN | 1ES: 15-16-1 REI | GULAR SEASON & 1- | O PLAYOFFS | The State of the s |
| DATE OPP. PLAY T | | | | |
| | IME DECILIT | DATE ODD | DI AV | TIME DECLUT |
| 10/27/06 CTI Jackson 22 Dags 0 | IME RESULT | DATE OPP. | PLAY | TIME RESULT |
| | IME RESULT :10 W, 37-31 :54 L, 25-28 | DATE OPP. 11/25/12 @ SD 12/09/12 @ Was. | PLAY Tucker 38 FG Forbath 34 FG | TIME RESULT 1:07 W, 16-13 11:37 L, 28-31 |

| | | UVERTIME G | AMES: | 15-16-1 KEL | JULAK SE | ASUN & I- | -U PLAYUFF5 | - T | 4 |
|----------|--------|-------------------|-------|-------------|----------|---------------|---------------|-----------|----------|
| DATE | OPP. | PLAY | TIME | RESULT | DATE | OPP. | PLAY | TIME | RESULT |
| 10/27/96 | STL | Jackson 22 Pass | 0:10 | W, 37-31 | 11/25/12 | @ SD | Tucker 38 FG | 1:07 | W, 16-13 |
| 11/24/96 | Jax. | Hollis 34 FG | 5:54 | L, 25-28 | 12/09/12 | @ Was. | Forbath 34 FG | 11:37 | L, 28-31 |
| 11/02/97 | @ NYJ | Hall 37 FG | 10:02 | L, 16-19 | 01/12/13 | @ Den. (Div.) | Tucker 47 FG | 13:18 20T | W, 38-35 |
| 11/16/97 | Phi. | n/a | 0:00 | T, 10-10 | 11/10/13 | Cin. | Tucker 46 FG | 5:27 | W, 20-17 |
| 10/03/99 | @ Atl. | Armour 54 Pass | 12:31 | W, 19-13 | 11/17/13 | @ Chi. | Gould 38 FG | 8:41 | L, 20-23 |
| 11/16/03 | @ Mia. | Mare 43 FG | 8:48 | L, 6-9 | 10/01/15 | @ Pit. | Tucker 52 FG | 5:08 | W, 23-20 |
| 11/23/03 | Sea. | Stover 42 FG | 6:32 | W, 44-41 | 10/11/15 | Cle. | Coons 32 FG | 6:43 | L, 30-33 |
| 12/28/03 | Pit. | Stover 47 FG | 11:32 | W, 13-10 | 10/15/17 | Chi. | Barth 40 FG | 2:06 | L, 24-27 |
| 11/14/04 | @ NYJ | Stover 42 FG | 7:35 | W, 20-17 | 10/07/18 | @ Cle. | Joseph 37 FG | 0:02 | L, 9-12 |
| 11/20/05 | Pit. | Stover 44 FG | 4:09 | W, 16-13 | 12/09/18 | @ KC | Butker 35 FG | 4:42 | L, 24-27 |
| 11/18/07 | Cle. | Dawson 33 FG | 9:10 | L, 30-33 | 10/06/19 | @ Pit. | Tucker 46 FG | 5:26 | W, 26-23 |
| 12/16/07 | @ Mia. | Camarillo 64 Pass | 8:14 | L, 16-22 | 11/22/20 | Ten. | Henry 29 Run | 5:21 | L, 24-30 |
| 09/29/08 | @ Pit. | Reed 46 FG | 3:56 | L, 20-23 | 09/13/21 | @ LV | Jones 31 Pass | 3:38 | L, 27-33 |
| 11/29/09 | Pit. | Cundiff 29 FG | 6:42 | W, 20-17 | 10/11/21 | Ind. | Brown 5 Pass | 5:24 | W, 31-25 |
| 10/17/10 | @ NE | Gostkowski 35 FG | 1:56 | L, 20-23 | 11/07/21 | Min. | Tucker 36 FG | 0:16 | W, 34-31 |
| 10/24/10 | Buf. | Cundiff 38 FG | 10:54 | W, 37-34 | 01/09/22 | Pit. | Boswell 36 FG | 1:56 | L, 13-16 |
| 12/13/10 | @ Hou. | Wilson 12 INT-TD | 11:55 | W. 34-28 | | | | | |

FRANCHISE FIRSTS / TOP COMEBACKS

| Section 18 | RAVENS FRANCHISE FIRS | TS . | The state of the s |
|---|--|--------------------|--|
| EVENT First Win | OPPONENT Oakland Raiders | DATE 9/1/96 | LOCATION Memorial Stadium |
| First Loss | Pittsburgh Steelers | 9/8/96 | Three Rivers Stadium |
| First Reception (Vinny Testaverde to TE Brian Kinchen 27 yard | Oakland Raiders ds - first quarter) | 9/1/96 | Memorial Stadium |
| First Touchdown (Vinny Testaverde 9-yard run - first quarter) | Oakland Raiders | 9/1/96 | Memorial Stadium |
| First Interception (Ray Lewis - second quarter) | Oakland Raiders | 9/1/96 | Memorial Stadium |
| First Field Goal (Matt Stover, 25 yards - second quarter) | Oakland Raiders | 9/1/96 | Memorial Stadium |

MET BANK STADIUM FIRSTS

M&T Bank Stadium opened to kick off the 1998 season, when the Ravens played their first game on Sept. 6 vs. the Steelers.

| EVENT | OPPONENT | DATE | SCORE |
|--|---|-------------------------|-----------------|
| First Win | Cincinnati Bengals | 9/27/98 | 31-24, Ravens |
| First Loss | Pittsburgh Steelers | 9/6/98 | 20-13, Steelers |
| First Passing TD (Jermaine Lewis from Eric Zeier, 64 Yards - fo | Pittsburgh Steelers urth quarter) | 9/6/98 | 20-13, Steelers |
| First Rushing TD (Priest Holmes, 3-Yard run - first quarter) | Cincinnati Bengals | 9/27/98 | 31-24, Ravens |
| First Interception (Duane Starks - second quarter) | Pittsburgh Steelers | 9/6/98 | 20-13, Steelers |
| First Field Goal (Matt Stover, 41 yards - first quarter) | Pittsburgh Steelers | 9/6/98 | 20-13, Steelers |
| First Blocked Punt (Ed Reed - second quarter: Den. 16-yard line - | Denver Broncos Led to a Jamal Lewis TD 3 | 9/30/02 plays later) | 34-23, Ravens |

| RAVENS LARGEST COMEBACK VICTORIES | | | | | | | | |
|-----------------------------------|--|--|---|--|--|--|--|--|
| | ate 0/30/11 | Opponent vs. Arizona | Points Down / Score 21 / 24-3 | Quarter of Largest Defici 2nd | Final Score W, 30-27 | | | |
| 09 | 9/18/16 | at Cleveland | 20 / 20-0 | 1st | W, 25-20 | | | |
| | 0/11/21 1/12/06 | vs. Indianapolis at Tennessee | 19 / 22-3 19 / 26-7 | 3rd 2nd | W, 31-25 OT W, 27-26 | | | |
| | 1/23/03 9/10/00 | vs. Seattle vs. Jacksonville | 17 / 41-24 17 / 17-0 | 4th 1st | W, 44-41 OT W, 39-36 | | | |
| 10 1 1 12 1 1 1 | 1/07/21 0/24/10 1/02/08 1/14/04 2/24/00 1/21/99 1/29/98 0/27/96 | vs. Minnesota vs. Buffalo at Cleveland at NY Jets vs. NY Jets at Cincinnati vs. Indianapolis vs. St. Louis | 14 / 24-10 14 / 24-10 14 / 27-13 14 / 14-0 14 / 14-0 14 / 24-10 14 / 20-6 | 3rd 2nd 3rd 2nd 1st 1st 2nd 3rd | W, 34-31 0T W, 37-34 0T W, 37-27 W, 20-17 0T W, 34-20 W, 34-31 W, 38-31 W, 37-31 0T | | | |

ALL-TIME RANKINGS: OFFENSE

| NET YARDS | /GAME | RUSH YARDS | S/ATT. | PCT. INTER | EPTED | 3RD DOW | N PCT. | KICK RETUR | RN AVG. |
|--|--|---|---|--|---|--|--|---|---|
| 2022 - 16th | (338.8) | 2022 - 3rd | (5.2) | 2022 - 23rd | (2.7%) | 2022 - 11th | (41.7%) | 2022 - 8th | (24.4) |
| 2021 - 6th | (378.8) | 2021 - 5th | (4.8) | 2021 - 27th | (2.9%) | 2021 - 25th | (36.4%) | 2021 - 13th | (23.0) |
| 2020 - 19th | (363.1) | 2020 - 1st | (5.5) | 2020 - 26th | (2.7%) | 2020 - 4th | (48.8%) | 2020 - 2nd | (26.7) |
| 2019 - 2nd | (407.6) | 2019 - 1st | (5.5) | 2019 - 11th | (1.8%) | 2019 - 2ndT | (47.1%) | 2019 - 30th | (18.3) |
| 2013 - 211d 2018 - 9th | (374.9) | 2018 - 15th | (4.5) | 2013 - 11til | (1.6%) | 2013 - 211d 1 | (45.0%) | 2013 - 30th | (22.1) |
| 2017 - 27th | (305.4) | 2017 - 19th | (4.0) | 2017 - 13th | (2.3%) | 2017 - 27th | (34.1%) | 2017 - 1st | (27.5) |
| | | | | | | | | | |
| 2016 - 17th | (347.7) | 2016 - 21st | (4.0) | 2016 - 18th | (2.4%) | 2016 - 24th | (36.9%) | 2016 - 12th | (22.7) |
| 2015 - 14th | (359.3) | 2015 - 24th | (3.9) | 2015 - 29th | (3.1%) | 2015 - 23rd | (37.6%) | 2015 - 7th | (25.2) |
| 2014 - 12th | (364.9) | 2014 - 7th | (4.5) | 2014 - 10th | (2.2%) | 2014 -14th | (41.0%) | 2014 - 1st | (28.3) |
| 2013 - 29th | (307.4) | 2013 - 32nd | (3.1) | 2013 - 28th | (3.7%) | 2013 - 20th | (36.4%) | 2013 - 2nd | (26.4) |
| 2012 - 16th | (352.5) | 2012 - 12th | (4.3) | 2012 - 6th | (2.0%) | 2012 - 20thT | (36.9%) | 2012 - 1st | (27.3) |
| 2011 - 15th | (338.7) | 2011 - 12th | (4.3) | 2011 - 9th | (2.2%) | 2011 - 7th | (42.4%) | 2011 - 9th | (24.9) |
| 2010 - 22nd | (322.9) | 2010 - 28th | (3.8) | 2010 - 6th | (2.0%) | 2010 - 16th | (39.0%) | 2010 - 6th | (24.7) |
| 2009 - 13th | (351.2) | 2009 - 4th | (4.7) | 2009 - 10th | (2.5%) | 2009 - 11thT | (41.6%) | 2009 - 2nd | (26.2) |
| 2008 - 18th | (324.0) | 2008 - 22nd | (4.0) | 2008 - 16th | (2.8%) | 2008 - 15th | (40.9%) | 2008 - 31st | (20.1) |
| 2007 - 22nd | (302.0) | 2007 - 17th | (4.0) | 2007 - 6th | (2.5%) | 2007 - 18th | (38.5%) | 2007 - 10th | (23.5) |
| 2006 - 17th | (317.0) | 2006 - 31st | (3.4) | 2006 - 10th | (2.7%) | 2006 - 9th | (41.2%) | 2006 - 10th | (23.2) |
| 2005 - 24th | (293.3) | 2005 - 27th | (3.6) | 2005 - 28th | (3.7%) | 2005 - 16th | (39.1%) | 2005 - 22nd | (21.5) |
| 2004 - 31st | (273.4) | 2004 - 15th | (4.2) | 2004 - 6th | (2.7%) | 2004 - 22nd | (35.1%) | 2004 - 21st | (20.7) |
| 2003 - 21st | (308.1) | 2003 - 3rd | (4.8) | 2003 - 32nd | (4.5%) | 2003 - 27th | (31.9%) | 2003 - 15th | (21.4) |
| 2002 - 26th | (289.9) | 2002 - 14th | (4.2) | 2002 - 15th | (2.9%) | 2002 - 24th | (37.7%) | 2002 - 19th | (21.1) |
| 2001 - 14th | (320.3) | 2001 - 25th | (3.7) | 2001 - 18thT | (3.9%) | 2001 - 19th | (35.7%) | 2001 - 3rd | (23.6) |
| 2000 - 16th | (313.4) | 2000 - 8th | (4.3) | 2000 - 21st | (3.8%) | 2000 - 11th | (40.3%) | 2000 - 12th | (22.3) |
| 1999 - 24th | (298.6) | 1999 - 10th | (4.1) | 1999 - 23rd | (3.7%) | 1999 - 31st | (28.4%) | 1999 - 19th | (20.3) |
| 1998 - 26th | (281.1) | 1998 - 15th | (4.0) | 1998 - 16th | (3.1%) | 1998 - 28th | (30.9%) | 1998 - 4th | (24.6) |
| 1997 - 9th | (330.7) | 1997 - 19th | (3.8) | 1997 - 13th | (2.7%) | 1997 - 20th | (36.1%) | 1997 - 27th | (20.2) |
| 1996 - 3rd | (357.7) | 1996 - 7th | (4.2) | 1996 - 19th | (3.5%) | 1996 - 3rd | (43.8%) | 1996 - 26th | (20.2) |
| | | | | | | | | | |
| POINTS/G | AME | YARDS PER PLA | AV AVG | NET PASS YA | RDS/GM | SACKS/PAS | C DI AV | 4TH DOW | N PCT |
| | | | | | - | | | | |
| 2022 - 19th | (20.6) | 2022 - 12th | (5.5) | 2022 - 28th | (178.8) | 2022 - 20th | (.072) | 2022 - 26th | (40.0%) |
| 2022 - 19th 2021 - 17th | (20.6) (22.8) | 2022 - 12th 2021 - 18th | (5.5) (5.4) | 2022 - 28th 2021 - 13th | (178.8) (233.0) | 2022 - 20th 2021 - 29th | (.072) (.085) | 2022 - 26th 2021 - 1stT | (40.0%) (66.7%) |
| 2022 - 19th | (20.6) (22.8) (29.3) | 2022 - 12th 2021 - 18th 2020 - 10th | (5.5) (5.4) (5.9) | 2022 - 28th | (178.8) (233.0) (171.2) | 2022 - 20th | (.072) | 2022 - 26th 2021 - 1stT 2020 - 8th | (40.0%) (66.7%) (63.2%) |
| 2022 - 19th 2021 - 17th | (20.6) (22.8) | 2022 - 12th 2021 - 18th | (5.5) (5.4) | 2022 - 28th 2021 - 13th | (178.8) (233.0) | 2022 - 20th 2021 - 29th | (.072) (.085) | 2022 - 26th 2021 - 1stT | (40.0%) (66.7%) |
| 2022 - 19th 2021 - 17th 2020 - 7th | (20.6) (22.8) (29.3) | 2022 - 12th 2021 - 18th 2020 - 10th | (5.5) (5.4) (5.9) | 2022 - 28th 2021 - 13th 2020 - 32nd | (178.8) (233.0) (171.2) | 2022 - 20th 2021 - 29th 2020 - 24th | (.072) (.085) (.073) | 2022 - 26th 2021 - 1stT 2020 - 8th | (40.0%) (66.7%) (63.2%) |
| 2022 - 19th 2021 - 17th 2020 - 7th 2019 - 1st | (20.6) (22.8) (29.3) (33.2) | 2022 - 12th 2021 - 18th 2020 - 10th 2019 - 3rd | (5.5) (5.4) (5.9) (6.1) | 2022 - 28th 2021 - 13th 2020 - 32nd 2019 - 27th | (178.8) (233.0) (171.2) (201.6) | 2022 - 20th 2021 - 29th 2020 - 24th 2019 - 13th | (.072) (.085) (.073) (.060) | 2022 - 26th 2021 - 1stT 2020 - 8th 2019 - 1st | (40.0%) (66.7%) (63.2%) (70.8%) |
| 2022 - 19th 2021 - 17th 2020 - 7th 2019 - 1st 2018 - 13th | (20.6) (22.8) (29.3) (33.2) (24.3) | 2022 - 12th 2021 - 18th 2020 - 10th 2019 - 3rd 2018 - 25th | (5.5) (5.4) (5.9) (6.1) (5.3) | 2022 - 28th 2021 - 13th 2020 - 32nd 2019 - 27th 2018 - 22nd | (178.8) (233.0) (171.2) (201.6) (222.4) | 2022 - 20th 2021 - 29th 2020 - 24th 2019 - 13th 2018 - 7th | (.072) (.085) (.073) (.060) (.054) | 2022 - 26th 2021 - 1stT 2020 - 8th 2019 - 1st 2018 - 14th | (40.0%) (66.7%) (63.2%) (70.8%) (59.1%) |
| 2022 - 19th 2021 - 17th 2020 - 7th 2019 - 1st 2018 - 13th 2017 - 9th | (20.6) (22.8) (29.3) (33.2) (24.3) (24.7) | 2022 - 12th 2021 - 18th 2020 - 10th 2019 - 3rd 2018 - 25th 2017 - 31st | (5.5) (5.4) (5.9) (6.1) (5.3) (4.6) | 2022 - 28th 2021 - 13th 2020 - 32nd 2019 - 27th 2018 - 22nd 2017 - 29th | (178.8) (233.0) (171.2) (201.6) (222.4) (189.4) | 2022 - 20th 2021 - 29th 2020 - 24th 2019 - 13th 2018 - 7th 2017 - 7th | (.072) (.085) (.073) (.060) (.054) (.045) | 2022 - 26th 2021 - 1stT 2020 - 8th 2019 - 1st 2018 - 14th 2017 - 4th | (40.0%) (66.7%) (63.2%) (70.8%) (59.1%) (62.5%) |
| 2022 - 19th 2021 - 17th 2020 - 7th 2019 - 1st 2018 - 13th 2017 - 9th 2016 - 21st | (20.6) (22.8) (29.3) (33.2) (24.3) (24.7) (21.4) (20.5) | 2022 - 12th 2021 - 18th 2020 - 10th 2019 - 3rd 2018 - 25th 2017 - 31st 2016 - 24th | (5.5) (5.4) (5.9) (6.1) (5.3) (4.6) (5.2) | 2022 - 28th 2021 - 13th 2020 - 32nd 2019 - 27th 2018 - 22nd 2017 - 29th 2016 - 12th | (178.8) (233.0) (171.2) (201.6) (222.4) (189.4) (256.3) (266.9) | 2022 - 20th 2021 - 29th 2020 - 24th 2019 - 13th 2018 - 7th 2017 - 7th 2016 - 7th | (.072) (.085) (.073) (.060) (.054) (.045) (.046) | 2022 - 26th 2021 - 1stT 2020 - 8th 2019 - 1st 2018 - 14th 2017 - 4th 2016 - 24thT 2015 - 15thT | (40.0%) (66.7%) (63.2%) (70.8%) (59.1%) (62.5%) (42.1%) |
| 2022 - 19th 2021 - 17th 2020 - 7th 2019 - 1st 2018 - 13th 2017 - 9th 2016 - 21st 2015 - 25th 2014 - 8th | (20.6) (22.8) (29.3) (33.2) (24.3) (24.7) (21.4) (20.5) (25.6) | 2022 - 12th 2021 - 18th 2020 - 10th 2019 - 3rd 2018 - 25th 2017 - 31st 2016 - 24th 2015 - 22nd 2014 - 9th | (5.5) (5.4) (5.9) (6.1) (5.3) (4.6) (5.2) (5.3) (5.7) | 2022 - 28th 2021 - 13th 2020 - 32nd 2019 - 27th 2018 - 22nd 2017 - 29th 2016 - 12th 2015 - 8th 2014 - 13th | (178.8) (233.0) (171.2) (201.6) (222.4) (189.4) (256.3) (266.9) (238.7) | 2022 - 20th 2021 - 29th 2020 - 24th 2019 - 13th 2018 - 7th 2017 - 7th 2016 - 7th 2015 - 1st 2014 - 2nd | (.072) (.085) (.073) (.060) (.054) (.045) (.046) (.034) (.033) | 2022 - 26th 2021 - 1stT 2020 - 8th 2019 - 1st 2018 - 14th 2017 - 4th 2016 - 24thT 2015 - 15thT 2014 - 11thT | (40.0%) (66.7%) (63.2%) (70.8%) (59.1%) (62.5%) (42.1%) (50.0%) |
| 2022 - 19th 2021 - 17th 2020 - 7th 2019 - 1st 2018 - 13th 2017 - 9th 2016 - 21st 2015 - 25th 2014 - 8th 2013 - 25th | (20.6) (22.8) (29.3) (33.2) (24.3) (24.7) (21.4) (20.5) (25.6) (20.0) | 2022 - 12th 2021 - 18th 2020 - 10th 2019 - 3rd 2018 - 25th 2017 - 31st 2016 - 24th 2015 - 22nd 2014 - 9th 2013 - 32nd | (5.5) (5.4) (5.9) (6.1) (5.3) (4.6) (5.2) (5.3) (5.7) (4.5) | 2022 - 28th 2021 - 13th 2020 - 32nd 2019 - 27th 2018 - 22nd 2017 - 29th 2016 - 12th 2015 - 8th 2014 - 13th 2013 - 18th | (178.8) (233.0) (171.2) (201.6) (222.4) (189.4) (256.3) (266.9) (238.7) (224.4) | 2022 - 20th 2021 - 29th 2020 - 24th 2019 - 13th 2018 - 7th 2017 - 7th 2016 - 7th 2015 - 1st 2014 - 2nd 2013 - 20th | (.072) (.085) (.073) (.060) (.054) (.045) (.046) (.034) (.033) (.072) | 2022 - 26th 2021 - 1stT 2020 - 8th 2019 - 1st 2018 - 14th 2017 - 4th 2016 - 24thT 2015 - 15thT 2014 - 11thT 2013 - 22nd | (40.0%) (66.7%) (63.2%) (70.8%) (59.1%) (62.5%) (42.1%) (50.0%) (50.0%) (37.5%) |
| 2022 - 19th 2021 - 17th 2020 - 7th 2019 - 1st 2018 - 13th 2017 - 9th 2016 - 21st 2015 - 25th 2014 - 8th 2013 - 25th 2012 - 10th | (20.6) (22.8) (29.3) (33.2) (24.3) (24.7) (21.4) (20.5) (25.6) (20.0) (24.9) | 2022 - 12th 2021 - 18th 2020 - 10th 2019 - 3rd 2018 - 25th 2017 - 31st 2016 - 24th 2015 - 22nd 2014 - 9th 2013 - 32nd 2012 -16th | (5.5) (5.4) (5.9) (6.1) (5.3) (4.6) (5.2) (5.3) (5.7) (4.5) (5.4) | 2022 - 28th 2021 - 13th 2020 - 32nd 2019 - 27th 2018 - 22nd 2017 - 29th 2016 - 12th 2015 - 8th 2014 - 13th 2013 - 18th 2012 - 15th | (178.8) (233.0) (171.2) (201.6) (222.4) (189.4) (256.3) (266.9) (238.7) (224.4) (233.7) | 2022 - 20th 2021 - 29th 2020 - 24th 2019 - 13th 2018 - 7th 2017 - 7th 2016 - 7th 2015 - 1st 2014 - 2nd 2013 - 20th 2012 - 17th | (.072) (.085) (.073) (.060) (.054) (.045) (.046) (.034) (.033) (.072) (.063) | 2022 - 26th 2021 - 1stT 2020 - 8th 2019 - 1st 2018 - 14th 2017 - 4th 2016 - 24thT 2015 - 15thT 2014 - 11thT 2013 - 22nd 2012 - 22nd | (40.0%) (66.7%) (63.2%) (70.8%) (59.1%) (62.5%) (42.1%) (50.0%) (50.0%) (37.5%) (42.9%) |
| 2022 - 19th 2021 - 17th 2020 - 7th 2019 - 1st 2018 - 13th 2017 - 9th 2016 - 21st 2015 - 25th 2014 - 8th 2013 - 25th 2012 - 10th 2011 - 12th | (20.6) (22.8) (29.3) (33.2) (24.3) (24.7) (21.4) (20.5) (25.6) (20.0) (24.9) (23.6) | 2022 - 12th 2021 - 18th 2020 - 10th 2019 - 3rd 2018 - 25th 2017 - 31st 2016 - 24th 2015 - 22nd 2014 - 9th 2013 - 32nd 2012 -16th 2011 - 18th | (5.5) (5.4) (5.9) (6.1) (5.3) (4.6) (5.2) (5.3) (5.7) (4.5) (5.4) (5.2) | 2022 - 28th 2021 - 13th 2020 - 32nd 2019 - 27th 2018 - 22nd 2017 - 29th 2016 - 12th 2015 - 8th 2014 - 13th 2013 - 18th 2012 - 15th 2011 - 19th | (178.8) (233.0) (171.2) (201.6) (222.4) (189.4) (256.3) (266.9) (238.7) (224.4) (233.7) (213.9) | 2022 - 20th 2021 - 29th 2020 - 24th 2019 - 13th 2018 - 7th 2017 - 7th 2016 - 7th 2015 - 1st 2014 - 2nd 2013 - 20th 2012 - 17th 2011 - 13th | (.072) (.085) (.073) (.060) (.054) (.045) (.046) (.034) (.033) (.072) (.063) (.057) | 2022 - 26th 2021 - 1stT 2020 - 8th 2019 - 1st 2018 - 14th 2017 - 4th 2016 - 24thT 2015 - 15thT 2014 - 11thT 2013 - 22nd 2012 - 22nd 2011 - 6thT | (40.0%) (66.7%) (63.2%) (70.8%) (59.1%) (62.5%) (42.1%) (50.0%) (50.0%) (37.5%) (42.9%) (57.1%) |
| 2022 - 19th 2021 - 17th 2020 - 7th 2019 - 1st 2018 - 13th 2017 - 9th 2016 - 21st 2015 - 25th 2014 - 8th 2013 - 25th 2012 - 10th 2011 - 12th 2010 - 16th | (20.6) (22.8) (29.3) (33.2) (24.7) (21.4) (20.5) (25.6) (20.0) (24.9) (23.6) (22.3) | 2022 - 12th 2021 - 18th 2020 - 10th 2019 - 3rd 2018 - 25th 2017 - 31st 2016 - 24th 2015 - 22nd 2014 - 9th 2013 - 32nd 2012 -16th 2011 - 18th 2010 - 23rd | (5.5) (5.4) (5.9) (6.1) (5.3) (4.6) (5.2) (5.3) (5.7) (4.5) (5.4) (5.2) (5.1) | 2022 - 28th 2021 - 13th 2020 - 32nd 2019 - 27th 2018 - 22nd 2017 - 29th 2016 - 12th 2015 - 8th 2014 - 13th 2013 - 18th 2012 - 15th 2011 - 19th 2010 - 20th | (178.8) (233.0) (171.2) (201.6) (222.4) (189.4) (256.3) (266.9) (238.7) (224.4) (233.7) (213.9) (208.4) | 2022 - 20th 2021 - 29th 2020 - 24th 2019 - 13th 2018 - 7th 2017 - 7th 2016 - 7th 2015 - 1st 2014 - 2nd 2013 - 20th 2012 - 17th 2011 - 13th 2010 - 25th | (.072) (.085) (.073) (.060) (.054) (.045) (.046) (.034) (.033) (.072) (.063) (.057) (.075) | 2022 - 26th 2021 - 1stT 2020 - 8th 2019 - 1st 2018 - 14th 2017 - 4th 2016 - 24thT 2015 - 15thT 2014 - 11thT 2013 - 22nd 2012 - 22nd 2011 - 6thT 2010 - 21stT | (40.0%) (66.7%) (63.2%) (70.8%) (59.1%) (62.5%) (42.1%) (50.0%) (50.0%) (37.5%) (42.9%) (57.1%) (40.0%) |
| 2022 - 19th 2021 - 17th 2020 - 7th 2019 - 1st 2018 - 13th 2017 - 9th 2016 - 21st 2015 - 25th 2014 - 8th 2013 - 25th 2012 - 10th 2011 - 12th 2010 - 16th 2009 - 9th | (20.6) (22.8) (29.3) (33.2) (24.3) (24.7) (21.4) (20.5) (25.6) (20.0) (24.9) (23.6) (22.3) (24.4) | 2022 - 12th 2021 - 18th 2020 - 10th 2019 - 3rd 2018 - 25th 2017 - 31st 2016 - 24th 2015 - 22nd 2014 - 9th 2013 - 32nd 2012 -16th 2011 - 18th 2010 - 23rd 2009 - 14th | (5.5) (5.4) (5.9) (6.1) (5.3) (4.6) (5.2) (5.3) (5.7) (4.5) (5.4) (5.2) (5.1) (5.5) | 2022 - 28th 2021 - 13th 2020 - 32nd 2019 - 27th 2018 - 22nd 2017 - 29th 2016 - 12th 2015 - 8th 2014 - 13th 2013 - 18th 2012 - 15th 2011 - 19th 2010 - 20th 2009 - 18th | (178.8) (233.0) (171.2) (201.6) (222.4) (189.4) (256.3) (266.9) (238.7) (224.4) (233.7) (213.9) (208.4) (213.7) | 2022 - 20th 2021 - 29th 2020 - 24th 2019 - 13th 2018 - 7th 2016 - 7th 2015 - 1st 2014 - 2nd 2013 - 20th 2012 - 17th 2011 - 13th 2010 - 25th 2009 - 20th | (.072) (.085) (.073) (.060) (.054) (.045) (.046) (.034) (.033) (.072) (.063) (.057) (.075) (.066) | 2022 - 26th 2021 - 1stT 2020 - 8th 2019 - 1st 2018 - 14th 2017 - 4th 2016 - 24thT 2015 - 15thT 2014 - 11thT 2013 - 22nd 2012 - 22nd 2011 - 6thT 2010 - 21stT 2009 - 19th | (40.0%) (66.7%) (63.2%) (70.8%) (59.1%) (62.5%) (42.1%) (50.0%) (50.0%) (37.5%) (42.9%) (40.0%) (46.2%) |
| 2022 - 19th 2021 - 17th 2020 - 7th 2019 - 1st 2018 - 13th 2017 - 9th 2016 - 21st 2015 - 25th 2014 - 8th 2013 - 25th 2012 - 10th 2011 - 12th 2010 - 16th 2009 - 9th 2008 - 11th | (20.6) (22.8) (29.3) (33.2) (24.3) (24.7) (21.4) (20.5) (25.6) (20.0) (24.9) (23.6) (22.3) (24.4) (24.1) | 2022 - 12th 2021 - 18th 2020 - 10th 2019 - 3rd 2018 - 25th 2017 - 31st 2016 - 24th 2015 - 22nd 2014 - 9th 2013 - 32nd 2012 -16th 2011 - 18th 2010 - 23rd 2009 - 14th 2008 - 25th | (5.5) (5.4) (5.9) (6.1) (5.3) (4.6) (5.2) (5.3) (5.7) (4.5) (5.4) (5.2) (5.1) (5.5) (4.9) | 2022 - 28th 2021 - 13th 2020 - 32nd 2019 - 27th 2018 - 22nd 2017 - 29th 2016 - 12th 2015 - 8th 2014 - 13th 2013 - 18th 2012 - 15th 2011 - 19th 2010 - 20th 2009 - 18th 2008 - 28th | (178.8) (233.0) (171.2) (201.6) (222.4) (189.4) (256.3) (266.9) (238.7) (224.4) (233.7) (213.9) (208.4) (213.7) (175.5) | 2022 - 20th 2021 - 29th 2020 - 24th 2019 - 13th 2018 - 7th 2016 - 7th 2015 - 1st 2014 - 2nd 2013 - 20th 2012 - 17th 2011 - 13th 2010 - 25th 2009 - 20th 2008 - 22nd | (.072) (.085) (.073) (.060) (.054) (.045) (.046) (.034) (.033) (.072) (.063) (.057) (.075) (.066) (.071) | 2022 - 26th 2021 - 1stT 2020 - 8th 2019 - 1st 2018 - 14th 2017 - 4th 2016 - 24thT 2015 - 15thT 2014 - 11thT 2013 - 22nd 2012 - 22nd 2011 - 6thT 2010 - 21stT 2009 - 19th 2008 - 6th | (40.0%) (66.7%) (63.2%) (70.8%) (59.1%) (62.5%) (42.1%) (50.0%) (50.0%) (37.5%) (42.9%) (40.0%) (46.2%) (63.6%) |
| 2022 - 19th 2021 - 17th 2020 - 7th 2019 - 1st 2018 - 13th 2017 - 9th 2016 - 21st 2015 - 25th 2014 - 8th 2013 - 25th 2012 - 10th 2011 - 12th 2010 - 16th 2009 - 9th 2008 - 11th 2007 - 24th | (20.6) (22.8) (29.3) (33.2) (24.3) (24.7) (21.4) (20.5) (25.6) (20.0) (24.9) (23.6) (22.3) (24.4) (24.1) (17.2) | 2022 - 12th 2021 - 18th 2020 - 10th 2019 - 3rd 2018 - 25th 2017 - 31st 2016 - 24th 2015 - 22nd 2014 - 9th 2013 - 32nd 2012 -16th 2011 - 18th 2010 - 23rd 2009 - 14th 2008 - 25th 2007 - 28th | (5.5) (5.4) (5.9) (6.1) (5.3) (4.6) (5.2) (5.3) (5.7) (4.5) (5.4) (5.2) (5.1) (5.5) (4.9) (4.6) | 2022 - 28th 2021 - 13th 2020 - 32nd 2019 - 27th 2018 - 22nd 2017 - 29th 2016 - 12th 2015 - 8th 2014 - 13th 2013 - 18th 2012 - 15th 2011 - 19th 2010 - 20th 2009 - 18th 2008 - 28th 2007 - 23rd | (178.8) (233.0) (171.2) (201.6) (222.4) (189.4) (256.3) (266.9) (238.7) (224.4) (233.7) (213.9) (208.4) (213.7) (175.5) (189.7) | 2022 - 20th 2021 - 29th 2020 - 24th 2019 - 13th 2018 - 7th 2016 - 7th 2015 - 1st 2014 - 2nd 2013 - 20th 2012 - 17th 2011 - 13th 2010 - 25th 2009 - 20th 2008 - 22nd 2007 - 19th | (.072) (.085) (.073) (.060) (.054) (.045) (.046) (.034) (.033) (.072) (.063) (.057) (.075) (.066) (.071) (.065) | 2022 - 26th 2021 - 1stT 2020 - 8th 2019 - 1st 2018 - 14th 2017 - 4th 2016 - 24thT 2015 - 15thT 2014 - 11thT 2013 - 22nd 2012 - 22nd 2011 - 6thT 2010 - 21stT 2009 - 19th 2008 - 6th 2007 - 13th | (40.0%) (66.7%) (63.2%) (70.8%) (59.1%) (62.5%) (42.1%) (50.0%) (50.0%) (37.5%) (42.9%) (40.0%) (46.2%) (63.6%) (52.4%) |
| 2022 - 19th 2021 - 17th 2020 - 7th 2019 - 1st 2018 - 13th 2017 - 9th 2016 - 21st 2015 - 25th 2014 - 8th 2013 - 25th 2012 - 10th 2011 - 12th 2010 - 16th 2009 - 9th 2008 - 11th 2007 - 24th 2006 - 12thT | (20.6) (22.8) (29.3) (33.2) (24.3) (24.7) (21.4) (20.5) (25.6) (20.0) (24.9) (23.6) (22.3) (24.4) (24.1) (17.2) (22.1) | 2022 - 12th 2021 - 18th 2020 - 10th 2019 - 3rd 2018 - 25th 2017 - 31st 2016 - 24th 2015 - 22nd 2014 - 9th 2013 - 32nd 2012 -16th 2011 - 18th 2010 - 23rd 2009 - 14th 2008 - 25th 2007 - 28th 2006 - 22nd | (5.5) (5.4) (5.9) (6.1) (5.3) (4.6) (5.2) (5.7) (4.5) (5.4) (5.2) (5.1) (5.5) (4.9) (4.6) (5.0) | 2022 - 28th 2021 - 13th 2020 - 32nd 2019 - 27th 2018 - 22nd 2017 - 29th 2016 - 12th 2015 - 8th 2014 - 13th 2013 - 18th 2012 - 15th 2011 - 19th 2010 - 20th 2009 - 18th 2008 - 28th 2007 - 23rd 2006 - 11th | (178.8) (233.0) (171.2) (201.6) (222.4) (189.4) (256.3) (266.9) (238.7) (224.4) (233.7) (213.9) (208.4) (213.7) (175.5) (189.7) (214.7) | 2022 - 20th 2021 - 29th 2020 - 24th 2019 - 13th 2018 - 7th 2016 - 7th 2015 - 1st 2014 - 2nd 2013 - 20th 2012 - 17th 2011 - 13th 2010 - 25th 2009 - 20th 2008 - 22nd 2007 - 19th 2006 - 2nd | (.072) (.085) (.073) (.060) (.054) (.045) (.046) (.034) (.033) (.072) (.063) (.057) (.075) (.066) (.071) (.065) (.031) | 2022 - 26th 2021 - 1stT 2020 - 8th 2019 - 1st 2018 - 14th 2017 - 4th 2016 - 24thT 2015 - 15thT 2014 - 11thT 2013 - 22nd 2012 - 22nd 2011 - 6thT 2010 - 21stT 2009 - 19th 2008 - 6th 2007 - 13th 2006 - 2nd | (40.0%) (66.7%) (63.2%) (70.8%) (59.1%) (62.5%) (42.1%) (50.0%) (50.0%) (37.5%) (42.9%) (40.0%) (46.2%) (63.6%) (52.4%) (72.7%) |
| 2022 - 19th 2021 - 17th 2020 - 7th 2019 - 1st 2018 - 13th 2017 - 9th 2016 - 21st 2015 - 25th 2014 - 8th 2013 - 25th 2012 - 10th 2011 - 12th 2010 - 16th 2009 - 9th 2008 - 11th 2007 - 24th 2006 - 12thT 2005 - 25th | (20.6) (22.8) (29.3) (33.2) (24.3) (24.7) (21.4) (20.5) (25.6) (20.0) (24.9) (23.6) (22.3) (24.4) (24.1) (17.2) (22.1) (16.6) | 2022 - 12th 2021 - 18th 2020 - 10th 2019 - 3rd 2018 - 25th 2017 - 31st 2016 - 24th 2015 - 22nd 2014 - 9th 2013 - 32nd 2012 - 16th 2011 - 18th 2010 - 23rd 2009 - 14th 2008 - 25th 2007 - 28th 2006 - 22nd 2005 - 27th | (5.5) (5.4) (5.9) (6.1) (5.3) (4.6) (5.2) (5.3) (5.7) (4.5) (5.4) (5.2) (5.1) (5.5) (4.9) (4.6) (5.0) (4.4) | 2022 - 28th 2021 - 13th 2020 - 32nd 2019 - 27th 2018 - 22nd 2017 - 29th 2016 - 12th 2015 - 8th 2014 - 13th 2013 - 18th 2012 - 15th 2011 - 19th 2010 - 20th 2009 - 18th 2007 - 23rd 2006 - 11th 2005 - 22nd | (178.8) (233.0) (171.2) (201.6) (222.4) (189.4) (256.3) (266.9) (238.7) (224.4) (233.7) (213.9) (208.4) (213.7) (175.5) (189.7) (214.7) (193.0) | 2022 - 20th 2021 - 29th 2020 - 24th 2019 - 13th 2018 - 7th 2017 - 7th 2015 - 1st 2014 - 2nd 2013 - 20th 2012 - 17th 2011 - 13th 2010 - 25th 2009 - 20th 2007 - 19th 2006 - 2nd 2005 - 20th | (.072) (.085) (.073) (.060) (.054) (.045) (.046) (.033) (.072) (.063) (.057) (.075) (.066) (.071) (.065) (.031) (.069) | 2022 - 26th 2021 - 1stT 2020 - 8th 2019 - 1st 2018 - 14th 2017 - 4th 2016 - 24thT 2015 - 15thT 2014 - 11thT 2013 - 22nd 2012 - 22nd 2011 - 6thT 2010 - 21stT 2009 - 19th 2007 - 13th 2006 - 2nd 2005 - 9th | (40.0%) (66.7%) (63.2%) (70.8%) (59.1%) (62.5%) (42.1%) (50.0%) (50.0%) (37.5%) (42.9%) (40.0%) (46.2%) (63.6%) (52.4%) (72.7%) (57.9%) |
| 2022 - 19th 2021 - 17th 2020 - 7th 2019 - 1st 2018 - 13th 2017 - 9th 2016 - 21st 2015 - 25th 2014 - 8th 2013 - 25th 2012 - 10th 2011 - 12th 2010 - 16th 2009 - 9th 2008 - 11th 2007 - 24th 2006 - 12thT 2005 - 25th 2004 - 20th | (20.6) (22.8) (29.3) (33.2) (24.3) (24.7) (21.4) (20.5) (25.6) (20.0) (24.9) (23.6) (22.3) (24.4) (24.1) (17.2) (22.1) (16.6) (19.8) | 2022 - 12th 2021 - 18th 2020 - 10th 2019 - 3rd 2018 - 25th 2017 - 31st 2016 - 24th 2015 - 22nd 2014 - 9th 2013 - 32nd 2012 - 16th 2011 - 18th 2010 - 23rd 2009 - 14th 2008 - 25th 2007 - 28th 2006 - 22nd 2005 - 27th 2004 - 28th | (5.5) (5.4) (5.9) (6.1) (5.3) (4.6) (5.2) (5.7) (4.5) (5.4) (5.2) (5.1) (5.5) (4.6) (5.0) (4.4) (4.4) | 2022 - 28th 2021 - 13th 2020 - 32nd 2019 - 27th 2018 - 22nd 2017 - 29th 2016 - 12th 2015 - 8th 2014 - 13th 2013 - 18th 2012 - 15th 2011 - 19th 2010 - 20th 2009 - 18th 2007 - 23rd 2006 - 11th 2005 - 22nd 2004 - 31st | (178.8) (233.0) (171.2) (201.6) (222.4) (189.4) (256.3) (266.9) (238.7) (224.4) (233.7) (213.9) (208.4) (213.7) (175.5) (189.7) (214.7) (193.0) (144.5) | 2022 - 20th 2021 - 29th 2020 - 24th 2019 - 13th 2018 - 7th 2017 - 7th 2015 - 1st 2014 - 2nd 2013 - 20th 2012 - 17th 2011 - 13th 2010 - 25th 2009 - 20th 2008 - 22nd 2007 - 19th 2006 - 2nd 2005 - 20th 2004 - 19th | (.072) (.085) (.073) (.060) (.054) (.045) (.046) (.033) (.072) (.063) (.057) (.075) (.066) (.071) (.065) (.031) (.069) (.070) | 2022 - 26th 2021 - 1stT 2020 - 8th 2019 - 1st 2018 - 14th 2017 - 4th 2016 - 24thT 2015 - 15thT 2014 - 11thT 2013 - 22nd 2012 - 22nd 2011 - 6thT 2010 - 21stT 2009 - 19th 2008 - 6th 2007 - 13th 2006 - 2nd 2005 - 9th 2004 - 30th | (40.0%) (66.7%) (63.2%) (70.8%) (59.1%) (62.5%) (42.1%) (50.0%) (50.0%) (37.5%) (42.9%) (57.1%) (40.0%) (46.2%) (63.6%) (52.4%) (72.7%) (57.9%) (26.7%) |
| 2022 - 19th 2021 - 17th 2020 - 7th 2019 - 1st 2018 - 13th 2017 - 9th 2016 - 21st 2015 - 25th 2014 - 8th 2013 - 25th 2012 - 10th 2011 - 12th 2010 - 16th 2009 - 9th 2008 - 11th 2007 - 24th 2006 - 12thT 2005 - 25th 2004 - 20th 2003 - 8th | (20.6) (22.8) (29.3) (33.2) (24.3) (24.7) (21.4) (20.5) (25.6) (20.0) (24.9) (23.6) (22.3) (24.4) (24.1) (17.2) (22.1) (16.6) (19.8) (24.7) | 2022 - 12th 2021 - 18th 2020 - 10th 2019 - 3rd 2018 - 25th 2017 - 31st 2016 - 24th 2015 - 22nd 2014 - 9th 2013 - 32nd 2012 - 16th 2011 - 18th 2010 - 23rd 2009 - 14th 2008 - 25th 2007 - 28th 2006 - 22nd 2005 - 27th 2004 - 28th 2003 - 18th | (5.5) (5.4) (5.9) (6.1) (5.3) (4.6) (5.2) (5.3) (5.7) (4.5) (5.4) (5.2) (5.1) (5.5) (4.9) (4.6) (5.0) (4.4) (4.4) (5.1) | 2022 - 28th 2021 - 13th 2020 - 32nd 2019 - 27th 2018 - 22nd 2017 - 29th 2016 - 12th 2015 - 8th 2014 - 13th 2013 - 18th 2012 - 15th 2011 - 19th 2010 - 20th 2009 - 18th 2009 - 18th 2007 - 23rd 2006 - 11th 2005 - 22nd 2004 - 31st 2003 - 32nd | (178.8) (233.0) (171.2) (201.6) (222.4) (189.4) (256.3) (266.9) (238.7) (224.4) (233.7) (213.9) (208.4) (213.7) (175.5) (189.7) (214.7) (193.0) (144.5) (140.9) | 2022 - 20th 2021 - 29th 2020 - 24th 2019 - 13th 2018 - 7th 2016 - 7th 2015 - 1st 2014 - 2nd 2013 - 20th 2012 - 17th 2011 - 13th 2010 - 25th 2009 - 20th 2008 - 22nd 2007 - 19th 2006 - 2nd 2005 - 20th 2004 - 19th 2003 - 31st | (.072) (.085) (.073) (.060) (.054) (.045) (.046) (.034) (.033) (.072) (.063) (.075) (.066) (.071) (.065) (.031) (.069) (.070) (.092) | 2022 - 26th 2021 - 1stT 2020 - 8th 2019 - 1st 2018 - 14th 2017 - 4th 2016 - 24thT 2015 - 15thT 2014 - 11thT 2013 - 22nd 2012 - 22nd 2011 - 6thT 2010 - 21stT 2009 - 19th 2008 - 6th 2007 - 13th 2006 - 2nd 2005 - 9th 2004 - 30th 2003 - 4th | (40.0%) (66.7%) (63.2%) (70.8%) (59.1%) (62.5%) (42.1%) (50.0%) (50.0%) (37.5%) (42.9%) (57.1%) (40.0%) (46.2%) (63.6%) (52.4%) (72.7%) (57.9%) (26.7%) (63.6%) |
| 2022 - 19th 2021 - 17th 2020 - 7th 2019 - 1st 2018 - 13th 2017 - 9th 2016 - 21st 2015 - 25th 2014 - 8th 2013 - 25th 2012 - 10th 2011 - 12th 2010 - 16th 2009 - 9th 2008 - 11th 2007 - 24th 2006 - 12thT 2004 - 20th 2003 - 8th 2002 - 23rd | (20.6) (22.8) (29.3) (33.2) (24.3) (24.7) (21.4) (20.5) (25.6) (20.0) (24.9) (23.6) (22.3) (24.4) (24.1) (17.2) (22.1) (16.6) (19.8) (24.7) (19.7) | 2022 - 12th 2021 - 18th 2020 - 10th 2019 - 3rd 2018 - 25th 2017 - 31st 2016 - 24th 2015 - 22nd 2014 - 9th 2013 - 32nd 2012 - 16th 2011 - 18th 2010 - 23rd 2009 - 14th 2008 - 25th 2007 - 28th 2006 - 22nd 2005 - 27th 2004 - 28th 2003 - 18th 2002 - 25th | (5.5) (5.4) (5.9) (6.1) (5.3) (4.6) (5.2) (5.3) (5.7) (4.5) (5.4) (5.2) (5.1) (5.5) (4.9) (4.6) (5.0) (4.4) (4.4) (5.1) (4.9) | 2022 - 28th 2021 - 13th 2020 - 32nd 2019 - 27th 2018 - 22nd 2017 - 29th 2016 - 12th 2015 - 8th 2014 - 13th 2013 - 18th 2012 - 15th 2011 - 19th 2010 - 20th 2009 - 18th 2009 - 18th 2007 - 23rd 2006 - 11th 2005 - 22nd 2004 - 31st 2003 - 32nd 2002 - 27th | (178.8) (233.0) (171.2) (201.6) (222.4) (189.4) (256.3) (266.9) (238.7) (224.4) (233.7) (213.9) (208.4) (213.7) (175.5) (189.7) (214.7) (193.0) (144.5) (140.9) (177.9) | 2022 - 20th 2021 - 29th 2020 - 24th 2019 - 13th 2018 - 7th 2016 - 7th 2015 - 1st 2014 - 2nd 2013 - 20th 2012 - 17th 2011 - 13th 2010 - 25th 2010 - 25th 2009 - 20th 2008 - 22nd 2007 - 19th 2006 - 2nd 2007 - 19th 2004 - 19th 2003 - 31st 2002 - 26th | (.072) (.085) (.073) (.060) (.054) (.045) (.046) (.034) (.033) (.072) (.063) (.075) (.066) (.071) (.065) (.031) (.069) (.070) (.092) (.079) | 2022 - 26th 2021 - 1stT 2020 - 8th 2019 - 1st 2018 - 14th 2017 - 4th 2016 - 24thT 2015 - 15thT 2014 - 11thT 2013 - 22nd 2012 - 22nd 2011 - 6thT 2010 - 21stT 2009 - 19th 2008 - 6th 2007 - 13th 2006 - 2nd 2016 - 2nd 2017 - 30th 2008 - 4th 2009 - 15th | (40.0%) (66.7%) (63.2%) (70.8%) (59.1%) (62.5%) (42.1%) (50.0%) (50.0%) (37.5%) (42.9%) (57.1%) (40.0%) (46.2%) (63.6%) (52.4%) (72.7%) (63.6%) (63.6%) (63.6%) (63.6%) (63.6%) |
| 2022 - 19th 2021 - 17th 2020 - 7th 2019 - 1st 2018 - 13th 2017 - 9th 2016 - 21st 2015 - 25th 2014 - 8th 2013 - 25th 2012 - 10th 2011 - 12th 2010 - 16th 2009 - 9th 2008 - 11th 2007 - 24th 2006 - 12thT 2005 - 25th 2004 - 20th 2003 - 8th 2002 - 23rd 2001 - 18th | (20.6) (22.8) (29.3) (33.2) (24.3) (24.7) (21.4) (20.5) (25.6) (20.0) (24.9) (23.6) (22.3) (24.4) (24.1) (17.2) (22.1) (16.6) (19.8) (24.7) (19.7) (19.9) | 2022 - 12th 2021 - 18th 2020 - 10th 2019 - 3rd 2018 - 25th 2017 - 31st 2016 - 24th 2015 - 22nd 2014 - 9th 2013 - 32nd 2012 - 16th 2011 - 18th 2010 - 23rd 2009 - 14th 2008 - 25th 2007 - 28th 2006 - 22nd 2005 - 27th 2004 - 28th 2003 - 18th 2002 - 25th 2001 - 23rd | (5.5) (5.4) (5.9) (6.1) (5.3) (4.6) (5.2) (5.3) (5.7) (4.5) (5.1) (5.5) (4.9) (4.6) (5.0) (4.4) (4.4) (5.1) (4.9) (4.7) | 2022 - 28th 2021 - 13th 2020 - 32nd 2019 - 27th 2018 - 22nd 2017 - 29th 2016 - 12th 2015 - 8th 2014 - 13th 2012 - 15th 2011 - 19th 2010 - 20th 2009 - 18th 2009 - 18th 2007 - 23rd 2006 - 11th 2005 - 22nd 2004 - 31st 2003 - 32nd 2002 - 27th 2001 - 16th | (178.8) (233.0) (171.2) (201.6) (222.4) (189.4) (256.3) (266.9) (238.7) (224.4) (233.7) (213.9) (208.4) (213.7) (175.5) (189.7) (214.7) (193.0) (144.5) (140.9) (177.9) (207.1) | 2022 - 20th 2021 - 29th 2020 - 24th 2019 - 13th 2018 - 7th 2016 - 7th 2015 - 1st 2014 - 2nd 2013 - 20th 2012 - 17th 2011 - 13th 2010 - 25th 2010 - 25th 2009 - 20th 2008 - 22nd 2007 - 19th 2006 - 2nd 2007 - 19th 2004 - 19th 2003 - 31st 2002 - 26th 2001 - 14th | (.072) (.085) (.073) (.060) (.054) (.045) (.046) (.034) (.033) (.072) (.063) (.077) (.066) (.071) (.065) (.031) (.069) (.070) (.092) (.079) (.067) | 2022 - 26th 2021 - 1stT 2020 - 8th 2019 - 1st 2018 - 14th 2017 - 4th 2016 - 24thT 2015 - 15thT 2014 - 11thT 2013 - 22nd 2012 - 22nd 2012 - 22nd 2011 - 6thT 2010 - 21stT 2009 - 19th 2008 - 6th 2007 - 13th 2006 - 2nd 2005 - 9th 2004 - 30th 2002 - 15th 2001 - 30th | (40.0%) (66.7%) (63.2%) (70.8%) (59.1%) (62.5%) (42.1%) (50.0%) (50.0%) (37.5%) (42.9%) (57.1%) (40.0%) (46.2%) (63.6%) (52.4%) (72.7%) (57.9%) (63.6%) (53.8%) (23.1%) |
| 2022 - 19th 2021 - 17th 2020 - 7th 2019 - 1st 2018 - 13th 2017 - 9th 2016 - 21st 2015 - 25th 2014 - 8th 2013 - 25th 2012 - 10th 2011 - 12th 2010 - 16th 2009 - 9th 2008 - 11th 2007 - 24th 2006 - 12thT 2005 - 25th 2004 - 20th 2003 - 8th 2002 - 23rd 2001 - 18th 2000 - 14th | (20.6) (22.8) (29.3) (33.2) (24.3) (24.7) (21.4) (20.5) (25.6) (20.0) (24.9) (23.6) (22.3) (24.4) (24.1) (17.2) (22.1) (16.6) (19.8) (24.7) (19.7) (19.9) (20.8) | 2022 - 12th 2021 - 18th 2020 - 10th 2019 - 3rd 2018 - 25th 2017 - 31st 2016 - 24th 2015 - 22nd 2014 - 9th 2013 - 32nd 2012 - 16th 2011 - 18th 2010 - 23rd 2009 - 14th 2008 - 25th 2007 - 28th 2006 - 22nd 2005 - 27th 2004 - 28th 2003 - 18th 2002 - 25th 2001 - 23rd 2000 - 21st | (5.5) (5.4) (5.9) (6.1) (5.3) (4.6) (5.2) (5.3) (5.7) (4.5) (5.4) (5.2) (5.1) (5.5) (4.9) (4.6) (5.0) (4.4) (4.4) (4.7) (4.7) | 2022 - 28th 2021 - 13th 2020 - 32nd 2019 - 27th 2018 - 22nd 2017 - 29th 2016 - 12th 2015 - 8th 2014 - 13th 2013 - 18th 2012 - 15th 2011 - 19th 2010 - 20th 2009 - 18th 2009 - 18th 2007 - 23rd 2006 - 11th 2005 - 22nd 2004 - 31st 2003 - 32nd 2002 - 27th 2001 - 16th 2000 - 22nd | (178.8) (233.0) (171.2) (201.6) (222.4) (189.4) (256.3) (266.9) (238.7) (224.4) (233.7) (213.9) (208.4) (213.7) (175.5) (189.7) (214.7) (193.0) (144.5) (140.9) (177.9) (207.1) (175.9) | 2022 - 20th 2021 - 29th 2020 - 24th 2019 - 13th 2018 - 7th 2016 - 7th 2015 - 1st 2014 - 2nd 2013 - 20th 2012 - 17th 2011 - 13th 2010 - 25th 2009 - 20th 2008 - 22nd 2007 - 19th 2006 - 2nd 2005 - 20th 2004 - 19th 2003 - 31st 2002 - 26th 2001 - 14th 2000 - 21st | (.072) (.085) (.073) (.060) (.054) (.045) (.046) (.034) (.033) (.072) (.063) (.057) (.075) (.066) (.071) (.065) (.031) (.069) (.070) (.092) (.079) (.067) | 2022 - 26th 2021 - 1stT 2020 - 8th 2019 - 1st 2018 - 14th 2017 - 4th 2016 - 24thT 2015 - 15thT 2014 - 11thT 2013 - 22nd 2012 - 22nd 2012 - 22nd 2011 - 6thT 2010 - 21stT 2009 - 19th 2008 - 6th 2007 - 13th 2006 - 2nd 2005 - 9th 2004 - 30th 2002 - 15th 2001 - 30th 2001 - 30th 2001 - 30th 2001 - 30th 2001 - 30th 2001 - 31st | (40.0%) (66.7%) (63.2%) (70.8%) (59.1%) (62.5%) (42.1%) (50.0%) (50.0%) (37.5%) (42.9%) (40.0%) (46.2%) (63.6%) (52.4%) (72.7%) (57.9%) (26.7%) (63.6%) (53.8%) (23.1%) (16.7%) |
| 2022 - 19th 2021 - 17th 2020 - 7th 2019 - 1st 2018 - 13th 2017 - 9th 2016 - 21st 2015 - 25th 2014 - 8th 2013 - 25th 2012 - 10th 2011 - 12th 2010 - 16th 2009 - 9th 2008 - 11th 2007 - 24th 2006 - 12thT 2005 - 25th 2004 - 20th 2003 - 8th 2002 - 23rd 2001 - 18th 2000 - 14th 1999 - 14th | (20.6) (22.8) (29.3) (33.2) (24.3) (24.7) (21.4) (20.5) (25.6) (20.0) (24.9) (23.6) (24.1) (17.2) (22.1) (16.6) (19.8) (24.7) (19.7) (19.9) (20.8) (20.3) | 2022 - 12th 2021 - 18th 2020 - 10th 2019 - 3rd 2018 - 25th 2017 - 31st 2016 - 24th 2015 - 22nd 2014 - 9th 2013 - 32nd 2012 - 16th 2011 - 18th 2010 - 23rd 2009 - 14th 2008 - 25th 2007 - 28th 2006 - 22nd 2005 - 27th 2004 - 28th 2004 - 28th 2002 - 25th 2001 - 23rd 2000 - 21st 1999 - 24th | (5.5) (5.4) (5.9) (6.1) (5.3) (4.6) (5.2) (5.7) (4.5) (5.4) (5.2) (5.1) (5.5) (4.9) (4.6) (5.0) (4.4) (4.4) (4.7) (4.7) (4.6) | 2022 - 28th 2021 - 13th 2020 - 32nd 2019 - 27th 2018 - 22nd 2017 - 29th 2016 - 12th 2015 - 8th 2014 - 13th 2013 - 18th 2012 - 15th 2011 - 19th 2010 - 20th 2009 - 18th 2007 - 23rd 2006 - 11th 2005 - 22nd 2004 - 31st 2003 - 32nd 2002 - 27th 2001 - 16th 2000 - 22nd 1999 - 25th | (178.8) (233.0) (171.2) (201.6) (222.4) (189.4) (256.3) (266.9) (238.7) (224.4) (233.7) (213.9) (208.4) (213.7) (175.5) (189.7) (214.7) (193.0) (144.5) (140.9) (177.9) (207.1) (175.9) (189.0) | 2022 - 20th 2021 - 29th 2020 - 24th 2019 - 13th 2018 - 7th 2017 - 7th 2016 - 7th 2015 - 1st 2014 - 2nd 2013 - 20th 2012 - 17th 2011 - 13th 2010 - 25th 2009 - 20th 2008 - 22nd 2007 - 19th 2006 - 2nd 2007 - 19th 2007 - 19th 2008 - 21th 2001 - 14th 2000 - 21st 1999 - 27th | (.072) (.085) (.073) (.060) (.054) (.045) (.046) (.034) (.033) (.072) (.063) (.057) (.075) (.066) (.071) (.065) (.031) (.069) (.070) (.092) (.079) (.067) (.079) (.093) | 2022 - 26th 2021 - 1stT 2020 - 8th 2019 - 1st 2018 - 14th 2017 - 4th 2016 - 24thT 2015 - 15thT 2014 - 11thT 2013 - 22nd 2012 - 22nd 2011 - 6thT 2010 - 21stT 2009 - 19th 2008 - 6th 2007 - 13th 2006 - 2nd 2005 - 9th 2004 - 30th 2003 - 4th 2002 - 15th 2001 - 30th 2000 - 31st 1999 - 28th | (40.0%) (66.7%) (63.2%) (70.8%) (59.1%) (62.5%) (42.1%) (50.0%) (50.0%) (37.5%) (42.9%) (40.0%) (46.2%) (63.6%) (52.4%) (72.7%) (57.9%) (26.7%) (63.6%) (53.8%) (23.1%) (16.7%) (27.3%) |
| 2022 - 19th 2021 - 17th 2020 - 7th 2019 - 1st 2018 - 13th 2017 - 9th 2016 - 21st 2015 - 25th 2014 - 8th 2013 - 25th 2012 - 10th 2011 - 12th 2010 - 16th 2009 - 9th 2008 - 11th 2007 - 24th 2006 - 12thT 2005 - 25th 2004 - 20th 2003 - 8th 2002 - 23rd 2001 - 18th 2000 - 14th 1999 - 14th 1998 - 26th | (20.6) (22.8) (29.3) (33.2) (24.3) (24.7) (21.4) (20.5) (25.6) (20.0) (24.9) (23.6) (22.3) (24.4) (24.1) (17.2) (22.1) (16.6) (19.8) (24.7) (19.7) (19.9) (20.8) (20.3) (16.8) | 2022 - 12th 2021 - 18th 2020 - 10th 2019 - 3rd 2018 - 25th 2017 - 31st 2016 - 24th 2015 - 22nd 2014 - 9th 2013 - 32nd 2012 - 16th 2011 - 18th 2010 - 23rd 2009 - 14th 2008 - 25th 2007 - 28th 2006 - 22nd 2005 - 27th 2004 - 28th 2003 - 18th 2002 - 25th 2001 - 23rd 2000 - 21st 1999 - 24th 1998 - 19th | (5.5) (5.4) (5.9) (6.1) (5.3) (4.6) (5.2) (5.3) (5.7) (4.5) (5.4) (5.2) (5.1) (4.6) (5.0) (4.4) (4.4) (4.7) (4.7) (4.6) (4.7) | 2022 - 28th 2021 - 13th 2020 - 32nd 2019 - 27th 2018 - 22nd 2017 - 29th 2016 - 12th 2015 - 8th 2014 - 13th 2013 - 18th 2012 - 15th 2011 - 19th 2010 - 20th 2009 - 18th 2007 - 23rd 2006 - 11th 2007 - 23rd 2006 - 11th 2005 - 22nd 2004 - 31st 2003 - 32nd 2002 - 27th 2001 - 16th 2000 - 22nd 1999 - 25th 1998 - 25th | (178.8) (233.0) (171.2) (201.6) (222.4) (189.4) (256.3) (266.9) (238.7) (224.4) (233.7) (213.9) (208.4) (213.7) (175.5) (189.7) (214.7) (193.0) (144.5) (140.9) (177.9) (207.1) (175.9) (189.0) (179.3) | 2022 - 20th 2021 - 29th 2020 - 24th 2019 - 13th 2018 - 7th 2017 - 7th 2015 - 1st 2014 - 2nd 2013 - 20th 2012 - 17th 2011 - 13th 2010 - 25th 2009 - 20th 2008 - 22nd 2007 - 19th 2008 - 2nd 2007 - 19th 2006 - 2nd 2007 - 19th 2006 - 2nd 2007 - 19th 2006 - 2nd 2007 - 19th 2006 - 2nd 2007 - 19th 2007 - 19th 2008 - 27th 2001 - 14th 2000 - 21st 1999 - 27th 1998 - 19th | (.072) (.085) (.073) (.060) (.054) (.045) (.046) (.033) (.072) (.063) (.057) (.065) (.071) (.065) (.031) (.069) (.070) (.092) (.079) (.079) (.093) (.079) | 2022 - 26th 2021 - 1stT 2020 - 8th 2019 - 1st 2018 - 14th 2017 - 4th 2016 - 24thT 2015 - 15thT 2014 - 11thT 2013 - 22nd 2012 - 22nd 2011 - 6thT 2010 - 21stT 2009 - 19th 2008 - 6th 2007 - 13th 2006 - 2nd 2015 - 9th 2004 - 30th 2003 - 4th 2002 - 15th 2000 - 31st 1999 - 28th 1998 - 18thT | (40.0%) (66.7%) (63.2%) (70.8%) (59.1%) (62.5%) (42.1%) (50.0%) (50.0%) (37.5%) (42.9%) (57.1%) (40.0%) (46.2%) (63.6%) (52.4%) (72.7%) (57.9%) (26.7%) (63.6%) (53.8%) (23.1%) (16.7%) (27.3%) (40.0%) |
| 2022 - 19th 2021 - 17th 2020 - 7th 2019 - 1st 2018 - 13th 2017 - 9th 2016 - 21st 2015 - 25th 2014 - 8th 2013 - 25th 2012 - 10th 2011 - 12th 2010 - 16th 2009 - 9th 2008 - 11th 2007 - 24th 2007 - 24th 2006 - 12thT 2005 - 25th 2004 - 20th 2002 - 23rd 2001 - 18th 2000 - 14th 1999 - 14th | (20.6) (22.8) (29.3) (33.2) (24.3) (24.7) (21.4) (20.5) (25.6) (20.0) (24.9) (23.6) (24.1) (17.2) (22.1) (16.6) (19.8) (24.7) (19.7) (19.9) (20.8) (20.3) | 2022 - 12th 2021 - 18th 2020 - 10th 2019 - 3rd 2018 - 25th 2017 - 31st 2016 - 24th 2015 - 22nd 2014 - 9th 2013 - 32nd 2012 - 16th 2011 - 18th 2010 - 23rd 2009 - 14th 2008 - 25th 2007 - 28th 2006 - 22nd 2005 - 27th 2004 - 28th 2004 - 28th 2002 - 25th 2001 - 23rd 2000 - 21st 1999 - 24th | (5.5) (5.4) (5.9) (6.1) (5.3) (4.6) (5.2) (5.7) (4.5) (5.4) (5.2) (5.1) (5.5) (4.9) (4.6) (5.0) (4.4) (4.4) (4.7) (4.7) (4.6) | 2022 - 28th 2021 - 13th 2020 - 32nd 2019 - 27th 2018 - 22nd 2017 - 29th 2016 - 12th 2015 - 8th 2014 - 13th 2013 - 18th 2012 - 15th 2011 - 19th 2010 - 20th 2009 - 18th 2007 - 23rd 2006 - 11th 2005 - 22nd 2004 - 31st 2003 - 32nd 2002 - 27th 2001 - 16th 2000 - 22nd 1999 - 25th | (178.8) (233.0) (171.2) (201.6) (222.4) (189.4) (256.3) (266.9) (238.7) (224.4) (233.7) (213.9) (208.4) (213.7) (175.5) (189.7) (214.7) (193.0) (144.5) (140.9) (177.9) (207.1) (175.9) (189.0) | 2022 - 20th 2021 - 29th 2020 - 24th 2019 - 13th 2018 - 7th 2017 - 7th 2016 - 7th 2015 - 1st 2014 - 2nd 2013 - 20th 2012 - 17th 2011 - 13th 2010 - 25th 2009 - 20th 2008 - 22nd 2007 - 19th 2006 - 2nd 2007 - 19th 2007 - 19th 2008 - 21th 2001 - 14th 2000 - 21st 1999 - 27th | (.072) (.085) (.073) (.060) (.054) (.045) (.046) (.034) (.033) (.072) (.063) (.057) (.075) (.066) (.071) (.065) (.031) (.069) (.070) (.092) (.079) (.067) (.079) (.093) | 2022 - 26th 2021 - 1stT 2020 - 8th 2019 - 1st 2018 - 14th 2017 - 4th 2016 - 24thT 2015 - 15thT 2014 - 11thT 2013 - 22nd 2012 - 22nd 2011 - 6thT 2010 - 21stT 2009 - 19th 2008 - 6th 2007 - 13th 2006 - 2nd 2005 - 9th 2004 - 30th 2003 - 4th 2002 - 15th 2001 - 30th 2000 - 31st 1999 - 28th | (40.0%) (66.7%) (63.2%) (70.8%) (59.1%) (62.5%) (42.1%) (50.0%) (50.0%) (37.5%) (42.9%) (40.0%) (46.2%) (63.6%) (52.4%) (72.7%) (57.9%) (26.7%) (63.6%) (53.8%) (23.1%) (16.7%) (27.3%) |

ALL-TIME RANKINGS: OFFENSE

| 2022 - 22nd (45.9) | GROSS PUNT A | IVC | RED ZONE 1 | TN PCT | RUSHING YA | RDS/GM | PASS YARD | C/ATT | | | | | | |
|--|--|--------|-------------|----------|-------------|---------|-------------|---------|--|--|--|--|--|--|
| 2021 - 273rd (44.4) | | | | | | - | | | | | | | | |
| 2020 - 23rd (44.7) | | ' | | | | | | | | | | | | |
| 2019 - 17th (45.2) | | ' | | | | | | | | | | | | |
| 2018 - 4th (46.6) | | ' | | | | | | | | | | | | |
| 2017 - 21st (44.3) | | ' | | | | | | | | | | | | |
| 2016 - 14th (48.8) | | ' | | | | | | | | | | | | |
| 2015 - 7th | | | | | | | | | | | | | | |
| 2014 - 1st | 2016 - 14th | (45.8) | 2016 - 20th | (52.2%) | 2016 - 28th | (91.4) | 2016 - 28th | (6.4) | | | | | | |
| 2013 - 31st (45.5) | 2015 - 7th | (46.7) | 2015 - 26th | (48.9%) | 2015 - 26th | (92.4) | 2015 - 30th | (6.6) | | | | | | |
| 2013 - 31st (45.5) | 2014 - 1st | (47.4) | 2014 - 19th | (52.4%) | 2014 - 8th | (126.2) | 2014 - 15th | (7.2) | | | | | | |
| 2012 - 8th (471) | 2013 - 13th | (45.5) | 2013 - 31st | (46.2%) | 2013 - 30th | (83.0) | 2013 - 31st | | | | | | | |
| 2011 - 19th | | | | | | | | | | | | | | |
| 2010 - 18th (43.6) | | ' | | | | | | | | | | | | |
| 2009 - 19th (43.1) | | ' | | | | | | | | | | | | |
| 2008 8th (45.0) | | ' ' | | | | | | | | | | | | |
| 2007 - 15th (43.0) | | | | | | | | | | | | | | |
| 2006 - 18th (42.8) 2006 - 28th (42.3%) 2005 - 25th (10.2) 2006 - 17th (6.7) 2004 - 22nd (40.6) 2004 - 20th (50.0%) 2004 - 9th (128.9) 2004 - 32nd (5.5) 2002 - 17th (40.6) 2004 - 20th (50.0%) 2003 - 1st (16.1) 2003 - 27th (6.1) 2002 - 19th (40.6) 2002 - 21st (50.0%) 2002 - 16th (11.1) 2003 - 27th (6.1) 2001 - 31st (38.0) 2001 - 26th (41.1%) 2001 - 11th (113.1) 2001 - 23rd (6.5) 2000 - 20th (40.2) 2000 - 26th (40.0%) 2000 - 5th (137.4) 2000 - 23rd (6.2) 1999 - 13th (41.9) 1993 - 30th (34.1%) 1993 - 20th (10.18) 1993 - 19th (6.6) 1998 - 14th (42.9) 1998 - 30th (37.5%) 1998 - 20th (10.18) 1993 - 19th (6.6) 1996 - 14th (43.2) 1996 - 4th (60.0%) 1996 - 14th (10.01) 2022 - 16th </td <td></td> <td>' '</td> <td></td> <td></td> <td></td> <td></td> <td></td> <td></td> | | ' ' | | | | | | | | | | | | |
| 2005 - 16th (42.8) 2005 - 28th (80.0) 2004 - 22nd (40.6) 2004 - 20th (50.0%) 2004 - 9th (128.9) 2004 - 32nd (5.5) 2003 - 17th (40.8) 2003 - 29th (42.0%) 2003 - 1st (16.1) 2003 - 27th (6.1) 2001 - 31st (38.0) 2001 - 26th (41.1%) 2001 - 11th (113.1) 2001 - 23rd (6.5) 2000 - 20th (40.2) 2000 - 26th (40.0%) 2000 - 5th (137.4) 2000 - 23rd (6.2) 1998 - 13th (41.19) 1999 - 30th (35.7%) 1998 - 20th (10.6) 1999 - 27th (6.2) 1998 - 18th (42.2) 1998 - 30th (37.5%) 1998 - 20th (10.18) 1998 - 19th (6.6) 1997 - 14th (42.7) 1997 - 20th (47.6%) 1997 - 22nd (99.3) 1997 - 14th (6.7) 1996 - 14th (43.2) 2021 - 1st (10.7) 2022 - 20th (40.9) 2022 - 16th (6.7) 2021 - 19th (9.8) 2015 - 1st | | ' ' | | | | | | | | | | | | |
| 2004 - 22nd (40.6) 2004 - 20th (50.0%) 2004 - 9th (128.9) 2003 - 27th (6.1) 2003 - 17th (40.8) 2003 - 29th (42.0%) 2003 - 1st (167.1) 2003 - 27th (6.1) 2001 - 19th (40.5) 2002 - 21st (50.0%) 2002 - 16th (11.10) 2002 - 20th (6.5) 2000 - 20th (40.2) 2000 - 26th (40.0%) 2000 - 5th (137.4) 2000 - 23rd (6.5) 2000 - 20th (40.2) 1998 - 30th (34.1%) 1999 - 16th (10.6) 1999 - 27th (6.2) 1998 - 18th (42.9) 1998 - 30th (37.5%) 1998 - 20th (10.18) 1998 - 19th (6.7) 1996 - 14th (42.2) 1998 - 4th (47.6%) 1997 - 22nd (93.3) 1997 - 14th (6.7) 1996 - 14th (43.2) 1996 - 4th (47.6%) 1996 - 14th (10.1) 1996 - 4th (40.0) 2022 - 18th (80.7%) 2022 - 19th (19.8) 2022 - 7th (10.7) 2022 - 20th | | ' ' | | | | | | | | | | | | |
| 2003 - 17th (40.8) 2003 - 29th (42.0%) 2003 - 1st (167.1) 2003 - 27th (6.1) 2002 - 19th (40.5) 2002 - 21st (50.0%) 2002 - 16th (112.0) 2002 - 20th (6.5) 2001 - 31st (38.0) 2001 - 26th (41.1%) 2001 - 11th (113.1) 2001 - 23rd (6.2) 1999 - 13th (41.9) 1999 - 30th (34.1%) 1999 - 16th (109.6) 1999 - 27th (6.2) 1998 - 18th (42.9) 1998 - 30th (37.5%) 1998 - 20th (101.8) 1998 - 19th (6.6) 1997 - 14th (42.7) 1997 - 20th (47.6%) 1997 - 22td (99.3) 1997 - 14th (6.7) 1996 - 14th (43.2) 1996 - 4th (60.0%) 1996 - 14th (109.1) 1996 - 3rd (7.5) STDOWNS/GM PUNT RETURN AVG. NET PUNTING AVG. FIELD GOAL PCT. STDOWNS/GM PUNT RETURN AVG. NET PUNTING AVG. FIELD GOAL PCT. <td <="" colspan="6" td=""><td></td><td>' '</td><td></td><td></td><td></td><td></td><td></td><td></td></td> | <td></td> <td>' '</td> <td></td> <td></td> <td></td> <td></td> <td></td> <td></td> | | | | | | | ' ' | | | | | | |
| 2002 - 19th (40.5) 2002 - 21st (50.0%) 2002 - 16th (11.2.0) 2002 - 20th (6.5) 2001 - 31st (38.0) 2001 - 26th (41.1%) 2001 - 11th (113.1) 2001 - 23rd (6.5) 2000 - 20th (40.2) 2000 - 26th (40.0%) 2000 - 5th (137.4) 2000 - 23rd (6.2) 1998 - 13th (41.9) 1998 - 30th (34.1%) 1999 - 16th (109.6) 1999 - 27th (6.2) 1998 - 16th (42.9) 1998 - 30th (37.5%) 1998 - 20th (101.8) 1998 - 19th (6.6) 1996 - 14th (42.7) 1997 - 20th (47.6%) 1997 - 22dd (93.3) 1997 - 14th (6.7) 1996 - 14th (43.2) 1996 - 4th (60.0%) 1996 - 14th (109.1) 1996 - 3rd (7.5) IST DOWNS/GM PUNT RETURN AVG. NET PUNTING AVG. FIELD GOAL PCT. 2022 - 19th (19.8) 2022 - 7th (10.7) 2022 - 20th (40.9) 2022 - 16th (80.%) < | | ' ' | | | | | | | | | | | | |
| 2001 - 31st (38.0) 2001 - 26th (41.1%) 2001 - 11th (113.1) 2001 - 23rd (6.5) 2000 - 20th (40.2) 2000 - 26th (40.0%) 2000 - 5th (137.4) 2000 - 23rd (6.2) 1999 - 13th (41.9) 1999 - 30th (34.1%) 1999 - 16th (109.6) 1999 - 27th (6.2) 1998 - 14th (42.7) 1997 - 20th (47.6%) 1997 - 22th (10.18) 1998 - 19th (6.6) 1997 - 14th (42.7) 1997 - 20th (47.6%) 1997 - 22th (10.9) 1996 - 14th (109.1) 1996 - 3rd (7.5) (7.5) (7.5) (10.7) (10.2) (10 | | ' ' | | | | | | | | | | | | |
| 2000 - 20th (40.2) 2000 - 26th (40.0%) 2000 - 5th (137.4) 2000 - 23rd (6.2) 1999 - 13th (41.9) 1999 - 30th (34.1%) 1999 - 16th (101.8) 1999 - 27th (6.2) 1998 - 16th (42.9) 1998 - 30th (37.5%) 1998 - 20th (101.8) 1998 - 19th (6.6) 1997 - 14th (42.7) 1997 - 20th (47.6%) 1997 - 22nd (99.3) 1997 - 14th (6.7) 1996 - 14th (43.2) 1996 - 4th (60.0%) 1996 - 14th (109.1) 1996 - 3rd (7.5) 1996 - 14th (109.1) 1996 - 3rd (7.5) 96 - 3rd (7.5) 1997 - 2rd (9.0.0%) 1996 - 3rd (7.5) 96 - 3rd (7.5) 1996 - 3rd (7.5) | | ' ' | | | | | 2002 - 20th | (6.5) | | | | | | |
| 1999 - 13th (41.9) 1999 - 30th (34.1%) 1999 - 16th (109.6) 1999 - 27th (6.2) 1998 - 16th (42.9) 1998 - 30th (37.5%) 1998 - 20th (101.8) 1998 - 19th (6.6) 1997 - 14th (42.7) 1997 - 20th (47.6%) 1997 - 22nd (99.3) 1997 - 14th (6.7) 1996 - 14th (43.2) 1996 - 4th (60.0%) 1996 - 14th (109.1) 1996 - 3rd (7.5) 1996 - 3rd (7.5) 1996 - 14th (109.1) 1996 - 3rd (7.5) 1997 - 17th (10.1) 1996 - 3rd (7.5) 1998 - 1910 - 2002 - 20th (40.9) 2022 - 16th (80.0%) 2022 - 16th (80.0%) 2020 - 21th (83.7%) 2019 - 21th (20.0) 2020 - 16th (80.0%) 2021 - 19th (40.0) 2021 | 2001 - 31st | (38.0) | | (41.1%) | | (113.1) | 2001 - 23rd | (6.5) | | | | | | |
| 1998 - 16th (42.9) 1998 - 30th (37.5%) 1998 - 20th (101.8) 1998 - 19th (6.6) 1997 - 14th (42.7) 1997 - 20th (47.6%) 1997 - 22nd (99.3) 1997 - 14th (6.7) 1996 - 14th (43.2) 1996 - 4th (60.0%) 1996 - 14th (109.1) 1996 - 3rd (7.5) 187 DOWNS/GM PUNT RETURN AVG. NET PUNTING AVG. 2022 - 16th (86.0%) 2022 - 15th (23.2) 2021 - 15th (13.3) 2021 - 19th (40.0) 2021 - 15th (40.0) 2021 - 20th (40.0) 2021 - 2001 - 2001 - 2001 - 2001 - 2001 - 2001 | 2000 - 20th | (40.2) | 2000 - 26th | (40.0%) | 2000 - 5th | (137.4) | 2000 - 23rd | (6.2) | | | | | | |
| 1998 - 16th (42.9) 1998 - 30th (37.5%) 1998 - 20th (101.8) 1998 - 19th (6.6) 1997 - 14th (42.7) 1996 - 4th (60.0%) 1996 - 14th (109.1) 1996 - 3rd (7.5) 1996 - 14th (43.2) 1996 - 4th (60.0%) 1996 - 14th (109.1) 1996 - 3rd (7.5) 18T DOWNS/GM PUNT RETURN AVG. NET PUNTING AVG. 2022 - 16th (86.0%) 2022 - 15th (23.2) 2021 - 15th (13.3) 2021 - 19th (40.0) 2021 - 15th (40.0) 2015 - 21st (7.7) 2016 - 16th (39.9) 2017 - 6th (91.9%) 2015 - 16th (20.2) 2015 - 3rd (11.3) 2015 - 2nd (42.9) 2015 - 21st (82.5%) 2014 - 14th (9.1) 2014 - 1st (43.3) 2014 - 15th (85.3%) 2013 - 24th (18.4) 2013 - 3rd (14.2) 2013 - 22nd (38.9) 2013 - 6th (90.9%) 2011 - 15th (19.5) 2011 - 15th (9.6) 2011 - 15th (9.6) 2011 - 15th (19.5) 2011 - 15th (9.6) 2011 - 15th (9.4) 2012 - 6th (40.8) | 1999 - 13th | (41.9) | 1999 - 30th | (34.1%) | 1999 - 16th | (109.6) | 1999 - 27th | (6.2) | | | | | | |
| 1997 - 14th (42.7) 1996 - 14th (43.2) 1996 - 4th (60.0%) 1996 - 14th (109.1) 1996 - 3rd (7.5) (7.5) | 1998 - 16th | (42.9) | 1998 - 30th | | 1998 - 20th | | | | | | | | | |
| 1996 - 14th (43.2) 1996 - 4th (60.0%) 1996 - 14th (109.1) 1996 - 3rd (7.5) | | ' ' | | | | | | | | | | | | |
| 1ST DOWNS/GM PUNT RETURN AVG. NET PUNTING AVG. FIELD GOAL PCT. 2022 - 19th (19.8) 2022 - 7th (10.7) 2022 - 20th (40.9) 2022 - 16th (86.0%) 2020 - 24th (20.4) 2020 - 16th (9.0) 2021 - 19th (40.0) 2021 - 1st (94.6%) 2019 - 1st (24.1) 2019 - 8th (8.2) 2019 - 25th (39.8) 2019 - 2nd (96.6%) 2018 - 7thT (22.9) 2018 - 5th (11.5) 2018 - 16th (39.8) 2018 - 2nd (96.6%) 2017 - 15thT (19.4) 2017 - 5th (10.1) 2017 - 20th (39.9) 2017 - 6th (91.9%) 2016 - 21st (19.8) 2016 - 21st (7.7) 2016 - 16th (39.9) 2015 - 21st (82.5%) 2015 - 16th (20.2) 2015 - 3rd (11.3) 2015 - 2nd (42.9) 2015 - 21st (82.5%) 2014 - 18th (10.1) 2014 - 1st (43.3) 2014 - 1st (85.7%) 2015 - 16th (20.2) 2015 - 3rd (11. | | ' ' | | | | | | | | | | | | |
| 2022 - 19th (19.8) 2022 - 7th (10.7) 2022 - 20th (40.9) 2022 - 16th (86.0%) 2021 - 5th (23.2) 2021 - 1st (13.9) 2021 - 19th (40.0) 2021 - 1st (94.6%) 2020 - 24th (20.4) 2020 - 16th (9.0) 2020 - 9th (42.3) 2020 - 12th (89.7%) 2019 - 1st (24.1) 2019 - 8th (8.2) 2019 - 25th (33.8) 2019 - 2nd (96.6%) 2018 - 7thT (22.9) 2018 - 5th (11.5) 2018 - 16th (39.8) 2018 - 8th (89.7%) 2016 - 21st (19.8) 2016 - 21st (7.7) 2016 - 16th (39.9) 2016 - 1st (97.4%) 2014 - 16th (20.2) 2015 - 3rd (11.3) 2015 - 2nd (42.9) 2015 - 21st (82.5%) 2014 - 10th (21.6) 2014 - 14th (9.1) 2014 - 1st (43.3) 2014 - 15th (85.3%) 2013 - 24th (18.4) 2013 - 3rd (14.2) 2013 - 22nd (38.9) 2013 - 6th <td< th=""><th></th><th>(1012)</th><th>1000 11.1</th><th>(001070)</th><th>1000 1101</th><th>(10011)</th><th>1000 014</th><th>(7.0)</th></td<> | | (1012) | 1000 11.1 | (001070) | 1000 1101 | (10011) | 1000 014 | (7.0) | | | | | | |
| 2021 - 5th (23.2) 2021 - 1st (13.9) 2021 - 19th (40.0) 2021 - 1st (94.6%) 2020 - 24th (20.4) 2020 - 16th (9.0) 2020 - 9th (42.3) 2020 - 12th (89.7%) 2018 - 7thT (22.9) 2018 - 5th (11.5) 2018 - 16th (39.8) 2018 - 8th (89.7%) 2017 - 15thT (19.4) 2017 - 5th (10.1) 2017 - 20th (39.9) 2017 - 6th (91.9%) 2016 - 21st (19.8) 2016 - 21st (7.7) 2016 - 16th (39.9) 2016 - 1st (97.4%) 2014 - 10th (21.6) 2014 - 14th (9.1) 2014 - 1st (43.3) 2014 - 15th (82.5%) 2012 - 15th (19.6) 2012 - 16th (9.4) 2012 - 2th (48.9) 2013 - 2tst (82.5%) 2012 - 15th (19.6) 2012 - 16th (9.4) 2012 - 2th (48.9) 2013 - 2th (82.5%) 2011 - 15thT (19.5) 2011 - 19th (9.6) 2011 - 18th (43.8) 2012 - 6th < | | | | | | | | | | | | | | |
| 2020 - 24th (20.4) 2020 - 16th (9.0) 2020 - 9th (42.3) 2020 - 12th (89.7%) 2019 - 1st (24.1) 2019 - 8th (8.2) 2019 - 25th (39.8) 2019 - 2nd (96.6%) 2017 - 15thT (19.4) 2017 - 5th (11.5) 2018 - 16th (39.8) 2018 - 8th (89.7%) 2016 - 21st (19.8) 2016 - 21st (7.7) 2016 - 16th (39.9) 2016 - 1st (97.4%) 2015 - 16th (20.2) 2015 - 3rd (11.3) 2015 - 2nd (42.9) 2015 - 21st (82.5%) 2014 - 10th (21.6) 2014 - 14th (9.1) 2014 - 1st (43.3) 2014 - 15th (85.3%) 2013 - 24th (18.4) 2013 - 3rd (14.2) 2013 - 22nd (38.9) 2013 - 6th (90.9%) 2011 - 15th (19.6) 2012 - 16th (9.4) 2012 - 6th (40.8) 2012 - 6th (90.9%) 2011 - 18th (18.9) 2010 - 24th (7.4) 2012 - 6th (40.8) 2011 - 26th <td< td=""><td></td><td></td><td></td><td></td><td></td><td></td><td></td><td></td></td<> | | | | | | | | | | | | | | |
| 2019 - 1st (24.1) 2019 - 8th (8.2) 2019 - 25th (39.8) 2019 - 2nd (96.6%) 2018 - 7th T (22.9) 2018 - 5th (11.5) 2018 - 16th (39.8) 2018 - 8th (89.7%) 2017 - 15th T (19.4) 2017 - 5th (10.1) 2017 - 20th (39.9) 2017 - 6th (91.9%) 2015 - 16th (20.2) 2015 - 3rd (11.3) 2015 - 2nd (42.9) 2015 - 21st (82.5%) 2014 - 10th (21.6) 2014 - 14th (9.1) 2014 - 1st (43.3) 2014 - 15th (85.3%) 2013 - 24th (18.4) 2013 - 3rd (14.2) 2013 - 22nd (38.9) 2013 - 6th T (92.7%) 2012 - 15th (19.6) 2012 - 16th (9.4) 2012 - 6th (40.8) 2012 - 6th (90.9%) 2011 - 15th T (19.5) 2011 - 19th (9.6) 2011 - 18th (38.6) 2011 - 26th (76.9%) 2001 - 18th (18.9) 2010 - 24th (7.4) 2010 - 4th (39.2) 2010 - 6th | 2021 - 5th | (23.2) | | | | | 2021 - 1st | | | | | | | |
| 2018 - 7thT (22.9) 2018 - 5th (11.5) 2018 - 16th (39.8) 2018 - 8th (89.7%) 2017 - 15thT (19.4) 2017 - 5th (10.1) 2017 - 20th (39.9) 2017 - 6th (91.9%) 2016 - 21st (19.8) 2016 - 21st (7.7) 2016 - 16th (39.9) 2016 - 1st (97.4%) 2015 - 16th (20.2) 2015 - 3rd (11.3) 2015 - 2nd (42.9) 2015 - 21st (82.5%) 2014 - 10th (21.6) 2014 - 14th (9.1) 2014 - 1st (43.3) 2014 - 15th (85.3%) 2013 - 24th (18.4) 2013 - 3rd (14.2) 2013 - 22nd (38.9) 2013 - 6thT (92.7%) 2012 - 15th (19.6) 2012 - 16th (9.4) 2012 - 6th (40.8) 2012 - 6th (90.9%) 2011 - 15thT (19.5) 2011 - 19th (9.6) 2011 - 18th (38.6) 2011 - 26th (90.9%) 2010 - 18th (18.8) 2001 - 24th (7.4) 2019 - 4th (37.3) 2009 - 27th | 2020 - 24th | (20.4) | 2020 - 16th | (9.0) | 2020 - 9th | (42.3) | 2020 - 12th | (89.7%) | | | | | | |
| 2017 - 15thT (19.4) 2017 - 5th (10.1) 2017 - 20th (39.9) 2017 - 6th (91.9%) 2016 - 21st (19.8) 2016 - 21st (7.7) 2016 - 16th (39.9) 2016 - 1st (97.4%) 2015 - 16th (20.2) 2015 - 3rd (11.3) 2015 - 2nd (42.9) 2015 - 21st (82.5%) 2014 - 10th (21.6) 2014 - 14th (9.1) 2014 - 1st (43.3) 2014 - 15th (85.3%) 2013 - 24th (18.4) 2013 - 3rd (14.2) 2013 - 22nd (38.9) 2013 - 6thT (92.7%) 2012 - 15th (19.6) 2012 - 16th (9.4) 2012 - 6th (40.8) 2012 - 6th (90.9%) 2011 - 15thT (19.5) 2011 - 19th (9.6) 2011 - 18th (38.6) 2011 - 26th (76.9%) 2010 - 18th (18.9) 2010 - 24th (7.4) 2010 - 4th (39.2) 2010 - 6th (89.7%) 2003 - 13th (20.0) 2009 - 20th (7.4) 2009 - 19th (37.3) 2009 - 27th | 2019 - 1st | (24.1) | 2019 - 8th | (8.2) | 2019 - 25th | (39.8) | 2019 - 2nd | (96.6%) | | | | | | |
| 2016 - 21st (19.8) 2016 - 21st (7.7) 2016 - 16th (39.9) 2016 - 1st (97.4%) 2015 - 16th (20.2) 2015 - 3rd (11.3) 2015 - 2nd (42.9) 2015 - 21st (82.5%) 2014 - 10th (21.6) 2014 - 14th (9.1) 2014 - 1st (43.3) 2014 - 15th (85.3%) 2013 - 24th (18.4) 2013 - 3rd (14.2) 2013 - 22nd (38.9) 2013 - 6thT (92.7%) 2012 - 15th (19.6) 2012 - 16th (9.4) 2012 - 6th (40.8) 2012 - 6th (90.9%) 2011 - 15thT (19.5) 2011 - 19th (9.6) 2011 - 18th (38.6) 2011 - 26th (76.9%) 2010 - 18th (18.9) 2010 - 24th (7.4) 2010 - 4th (39.2) 2010 - 6th (89.7%) 2009 - 13th (20.0) 2009 - 20th (7.4) 2019 - 19th (37.3) 2009 - 27th (70.0%) 2008 - 14th (18.8) 2008 - 19th (8.6) 2008 - 5th (39.9) 2008 - 24thT | 2018 - 7thT | (22.9) | 2018 - 5th | (11.5) | 2018 - 16th | (39.8) | 2018 - 8th | (89.7%) | | | | | | |
| 2016 - 21st (19.8) 2016 - 21st (7.7) 2016 - 16th (39.9) 2016 - 1st (97.4%) 2015 - 16th (20.2) 2015 - 3rd (11.3) 2015 - 2nd (42.9) 2015 - 21st (82.5%) 2014 - 10th (21.6) 2014 - 14th (9.1) 2014 - 1st (43.3) 2014 - 15th (85.3%) 2013 - 24th (18.4) 2013 - 3rd (14.2) 2013 - 22nd (38.9) 2013 - 6thT (92.7%) 2012 - 15th (19.6) 2012 - 16th (9.4) 2012 - 6th (40.8) 2012 - 6th (90.9%) 2011 - 15thT (19.5) 2011 - 19th (9.6) 2011 - 18th (38.6) 2011 - 26th (76.9%) 2010 - 18th (18.9) 2010 - 24th (7.4) 2010 - 4th (39.2) 2010 - 6th (89.7%) 2009 - 13th (20.0) 2009 - 20th (7.4) 2019 - 19th (37.3) 2009 - 27th (70.0%) 2008 - 14th (18.8) 2008 - 19th (8.6) 2008 - 5th (39.9) 2008 - 24thT | 2017 - 15thT | (19.4) | 2017 - 5th | (10.1) | 2017 - 20th | (39.9) | 2017 - 6th | (91.9%) | | | | | | |
| 2015 - 16th (20.2) 2015 - 3rd (11.3) 2015 - 2nd (42.9) 2015 - 21st (82.5%) 2014 - 10th (21.6) 2014 - 14th (9.1) 2014 - 1st (43.3) 2014 - 15th (85.3%) 2013 - 24th (18.4) 2013 - 3rd (14.2) 2013 - 22nd (38.9) 2013 - 6thT (92.7%) 2012 - 15th (19.6) 2012 - 16th (9.4) 2012 - 6th (40.8) 2012 - 6th (90.9%) 2011 - 15thT (19.5) 2011 - 19th (9.6) 2011 - 18th (38.6) 2011 - 26th (76.9%) 2010 - 18th (18.9) 2010 - 24th (7.4) 2010 - 4th (39.2) 2010 - 6th (89.7%) 2008 - 13th (20.0) 2009 - 20th (7.4) 2009 - 19th (37.3) 2009 - 27th (70.0%) 2007 - 20th (18.8) 2008 - 19th (8.6) 2008 - 5th (39.9) 2008 - 24thT (80.0%) 2007 - 20th (18.2) 2007 - 9th (9.7) 2007 - 24th (35.5) 2007 - 17th | | | | | | | 2016 - 1st | | | | | | | |
| 2014 - 10th (21.6) 2014 - 14th (9.1) 2014 - 1st (43.3) 2014 - 15th (85.3%) 2013 - 24th (18.4) 2013 - 3rd (14.2) 2013 - 22nd (38.9) 2013 - 6thT (92.7%) 2012 - 15th (19.6) 2012 - 16th (9.4) 2012 - 6th (40.8) 2012 - 6th (90.9%) 2011 - 15thT (19.5) 2011 - 19th (9.6) 2011 - 18th (38.6) 2011 - 26th (76.9%) 2010 - 18th (18.9) 2010 - 24th (7.4) 2010 - 4th (39.2) 2010 - 6th (89.7%) 2009 - 13th (20.0) 2009 - 20th (7.4) 2009 - 19th (37.3) 2009 - 27th (70.0%) 2008 - 14th (18.8) 2008 - 19th (8.6) 2008 - 5th (39.9) 2008 - 24thT (80.0%) 2007 - 20th (18.2) 2007 - 9th (9.7) 2007 - 24th (35.5) 2007 - 17th (84.4%) 2006 - 22ndT (17.6) 2006 - 25thT (7.8) 2006 - 10th (37.6) 2006 - 1st | | | | | | | | | | | | | | |
| 2013 - 24th (18.4) 2013 - 3rd (14.2) 2013 - 22nd (38.9) 2013 - 6thT (92.7%) 2012 - 15th (19.6) 2012 - 16th (9.4) 2012 - 6th (40.8) 2012 - 6th (90.9%) 2011 - 15thT (19.5) 2011 - 19th (9.6) 2011 - 18th (38.6) 2011 - 26th (76.9%) 2010 - 18th (18.9) 2010 - 24th (7.4) 2010 - 4th (39.2) 2010 - 6th (89.7%) 2009 - 13th (20.0) 2009 - 20th (7.4) 2009 - 19th (37.3) 2009 - 27th (70.0%) 2008 - 14th (18.8) 2008 - 19th (8.6) 2008 - 5th (39.9) 2008 - 24th (80.0%) 2007 - 20th (18.2) 2007 - 9th (9.7) 2007 - 24th (35.5) 2007 - 17th (80.0%) 2006 - 22ndT (17.6) 2006 - 25thT (7.8) 2006 - 10th (37.6) 2006 - 1st (93.3%) 2004 - 30th (16.3) 2004 - 7th (10.3) 2004 - 23rd (34.6) 2005 - 9th | | | | | | | | | | | | | | |
| 2012 - 15th (19.6) 2012 - 16th (9.4) 2012 - 6th (40.8) 2012 - 6th (90.9%) 2011 - 15thT (19.5) 2011 - 19th (9.6) 2011 - 18th (38.6) 2011 - 26th (76.9%) 2010 - 18th (18.9) 2010 - 24th (7.4) 2010 - 4th (39.2) 2010 - 6th (89.7%) 2009 - 13th (20.0) 2009 - 20th (7.4) 2009 - 19th (37.3) 2009 - 27th (70.0%) 2008 - 14th (18.8) 2008 - 19th (8.6) 2008 - 5th (39.9) 2008 - 24thT (80.0%) 2007 - 20th (18.2) 2007 - 9th (9.7) 2007 - 24th (35.5) 2007 - 17th (84.4%) 2006 - 22ndT (17.6) 2006 - 25thT (7.8) 2006 - 10th (37.6) 2006 - 1st (93.3%) 2005 - 19th (17.9) 2005 - 1st (11.1) 2005 - 24th (35.2) 2005 - 9th (85.7%) 2004 - 30th (16.3) 2004 - 7th (10.3) 2004 - 23rd (34.6) 2004 - 3rd | | | | | | | | | | | | | | |
| 2011 - 15thT (19.5) 2011 - 19th (9.6) 2011 - 18th (38.6) 2011 - 26th (76.9%) 2010 - 18th (18.9) 2010 - 24th (7.4) 2010 - 4th (39.2) 2010 - 6th (89.7%) 2009 - 13th (20.0) 2009 - 20th (7.4) 2009 - 19th (37.3) 2009 - 27th (70.0%) 2008 - 14th (18.8) 2008 - 19th (8.6) 2008 - 5th (39.9) 2008 - 24thT (80.0%) 2007 - 20th (18.2) 2007 - 9th (9.7) 2007 - 24th (35.5) 2007 - 17th (84.4%) 2006 - 22ndT (17.6) 2006 - 25thT (7.8) 2006 - 10th (37.6) 2006 - 1st (93.3%) 2005 - 19th (17.9) 2005 - 1st (11.1) 2005 - 24th (35.2) 2005 - 9th (85.7%) 2004 - 30th (16.3) 2004 - 7th (10.3) 2004 - 23rd (34.6) 2004 - 3rd (90.6%) 2003 - 27th (16.2) 2003 - 24th (7.7) 2003 - 11th (34.9) 2003 - 9th | | | | | | | | | | | | | | |
| 2010 - 18th (18.9) 2010 - 24th (7.4) 2010 - 4th (39.2) 2010 - 6th (89.7%) 2009 - 13th (20.0) 2009 - 20th (7.4) 2009 - 19th (37.3) 2009 - 27th (70.0%) 2008 - 14th (18.8) 2008 - 19th (8.6) 2008 - 5th (39.9) 2008 - 24thT (80.0%) 2007 - 20th (18.2) 2007 - 9th (9.7) 2007 - 24th (35.5) 2007 - 17th (84.4%) 2006 - 22ndT (17.6) 2006 - 25thT (7.8) 2006 - 10th (37.6) 2006 - 1st (93.3%) 2005 - 19th (17.9) 2005 - 1st (11.1) 2005 - 24th (35.2) 2005 - 9th (85.7%) 2004 - 30th (16.3) 2004 - 7th (10.3) 2004 - 23rd (34.6) 2004 - 3rd (90.6%) 2003 - 27th (16.2) 2003 - 24th (7.7) 2003 - 11th (34.9) 2003 - 9th (85.0%) 2001 - 8th (18.7) 2001 - 5th (11.7) 2001 - 29th (32.9) 2001 - 5th (85.7%) 2000 - 18th (18.0) 2000 - 1st (15.8) | | | | | | | | | | | | | | |
| 2009 - 13th (20.0) 2009 - 20th (7.4) 2009 - 19th (37.3) 2009 - 27th (70.0%) 2008 - 14th (18.8) 2008 - 19th (8.6) 2008 - 5th (39.9) 2008 - 24thT (80.0%) 2007 - 20th (18.2) 2007 - 9th (9.7) 2007 - 24th (35.5) 2007 - 17th (84.4%) 2006 - 22ndT (17.6) 2006 - 25thT (7.8) 2006 - 10th (37.6) 2006 - 1st (93.3%) 2005 - 19th (17.9) 2005 - 1st (11.1) 2005 - 24th (35.2) 2005 - 9th (85.7%) 2004 - 30th (16.3) 2004 - 7th (10.3) 2004 - 23rd (34.6) 2004 - 3rd (90.6%) 2003 - 27th (16.2) 2003 - 24th (7.7) 2003 - 11th (34.9) 2003 - 9th (85.0%) 2002 - 27th (16.3) 2002 - 8th (11.8) 2002 - 20th (32.9) 2002 - 10th (80.7%) 2001 - 8th (18.7) 2001 - 5th (11.7) 2001 - 29th (32.9) 2001 - 5th | | | | | | | | | | | | | | |
| 2008 - 14th (18.8) 2008 - 19th (8.6) 2008 - 5th (39.9) 2008 - 24thT (80.0%) 2007 - 20th (18.2) 2007 - 9th (9.7) 2007 - 24th (35.5) 2007 - 17th (84.4%) 2006 - 22ndT (17.6) 2006 - 25thT (7.8) 2006 - 10th (37.6) 2006 - 1st (93.3%) 2005 - 19th (17.9) 2005 - 1st (11.1) 2005 - 24th (35.2) 2005 - 9th (85.7%) 2004 - 30th (16.3) 2004 - 7th (10.3) 2004 - 23rd (34.6) 2004 - 3rd (90.6%) 2003 - 27th (16.2) 2003 - 24th (7.7) 2003 - 11th (34.9) 2003 - 9th (85.0%) 2002 - 27th (16.3) 2002 - 8th (11.8) 2002 - 20th (32.9) 2002 - 10th (80.7%) 2001 - 8th (18.7) 2001 - 5th (11.7) 2001 - 29th (32.9) 2001 - 5th (85.7%) 2000 - 18th (18.0) 2000 - 1st (15.8) 2000 - 21st (33.9) 2000 - 4th (89.7%) 1998 - 30th (15.2) 1998 - 5th (12.6) | | | | | | | | | | | | | | |
| 2007 - 20th (18.2) 2007 - 9th (9.7) 2007 - 24th (35.5) 2007 - 17th (84.4%) 2006 - 22ndT (17.6) 2006 - 25thT (7.8) 2006 - 10th (37.6) 2006 - 1st (93.3%) 2005 - 19th (17.9) 2005 - 1st (11.1) 2005 - 24th (35.2) 2005 - 9th (85.7%) 2004 - 30th (16.3) 2004 - 7th (10.3) 2004 - 23rd (34.6) 2004 - 3rd (90.6%) 2003 - 27th (16.2) 2003 - 24th (7.7) 2003 - 11th (34.9) 2003 - 9th (85.0%) 2002 - 27th (16.3) 2002 - 8th (11.8) 2002 - 20th (32.9) 2002 - 10th (80.7%) 2001 - 8th (18.7) 2001 - 5th (11.7) 2001 - 29th (32.9) 2001 - 5th (85.7%) 2000 - 18th (18.0) 2000 - 1st (15.8) 2000 - 21st (33.9) 2001 - 5th (85.7%) 1999 - 27th (16.2) 1999 - 24th (7.7) 1999 - 15th (35.1) 1999 - 7th (84.8%) 1997 - 17th (18.3) 1997 - 2nd (13.4) | | | | | | | | | | | | | | |
| 2006 - 22ndT (17.6) 2006 - 25thT (7.8) 2006 - 10th (37.6) 2006 - 1st (93.3%) 2005 - 19th (17.9) 2005 - 1st (11.1) 2005 - 24th (35.2) 2005 - 9th (85.7%) 2004 - 30th (16.3) 2004 - 7th (10.3) 2004 - 23rd (34.6) 2004 - 3rd (90.6%) 2003 - 27th (16.2) 2003 - 24th (7.7) 2003 - 11th (34.9) 2003 - 9th (85.0%) 2002 - 27th (16.3) 2002 - 8th (11.8) 2002 - 20th (32.9) 2002 - 10th (80.7%) 2001 - 8th (18.7) 2001 - 5th (11.7) 2001 - 29th (32.9) 2001 - 5th (85.7%) 2000 - 18th (18.0) 2000 - 1st (15.8) 2000 - 21st (33.9) 2000 - 4th (89.7%) 1999 - 27th (16.2) 1999 - 24th (7.7) 1999 - 15th (35.1) 1999 - 7th (84.8%) 1997 - 17th (18.3) 1997 - 2nd (13.4) 1997 - 9th (36.6) 1997 - 19thT (76.5%) | | | | | | | | | | | | | | |
| 2005 - 19th (17.9) 2005 - 1st (11.1) 2005 - 24th (35.2) 2005 - 9th (85.7%) 2004 - 30th (16.3) 2004 - 7th (10.3) 2004 - 23rd (34.6) 2004 - 3rd (90.6%) 2003 - 27th (16.2) 2003 - 24th (7.7) 2003 - 11th (34.9) 2003 - 9th (85.0%) 2002 - 27th (16.3) 2002 - 8th (11.8) 2002 - 20th (32.9) 2002 - 10th (80.7%) 2001 - 8th (18.7) 2001 - 5th (11.7) 2001 - 29th (32.9) 2001 - 5th (85.7%) 2000 - 18th (18.0) 2000 - 1st (15.8) 2000 - 21st (33.9) 2000 - 4th (89.7%) 1999 - 27th (16.2) 1999 - 24th (7.7) 1999 - 15th (35.1) 1999 - 7th (84.8%) 1998 - 30th (15.2) 1998 - 5th (12.6) 1998 - 6th (37.5) 1998 - 21stT (75.0%) 1997 - 17th (18.3) 1997 - 2nd (13.4) 1997 - 9th (36.6) 1997 - 19thT (76.5%) | | | | | | | | | | | | | | |
| 2004 - 30th (16.3) 2004 - 7th (10.3) 2004 - 23rd (34.6) 2004 - 3rd (90.6%) 2003 - 27th (16.2) 2003 - 24th (7.7) 2003 - 11th (34.9) 2003 - 9th (85.0%) 2002 - 27th (16.3) 2002 - 8th (11.8) 2002 - 20th (32.9) 2002 - 10th (80.7%) 2001 - 8th (18.7) 2001 - 5th (11.7) 2001 - 29th (32.9) 2001 - 5th (85.7%) 2000 - 18th (18.0) 2000 - 1st (15.8) 2000 - 21st (33.9) 2000 - 4th (89.7%) 1999 - 27th (16.2) 1999 - 24th (7.7) 1999 - 15th (35.1) 1999 - 7th (84.8%) 1997 - 30th (15.2) 1998 - 5th (12.6) 1998 - 6th (37.5) 1998 - 21stT (75.0%) 1997 - 17th (18.3) 1997 - 2nd (13.4) 1997 - 9th (36.6) 1997 - 19thT (76.5%) | | | | | | | | | | | | | | |
| 2003 - 27th (16.2) 2003 - 24th (7.7) 2003 - 11th (34.9) 2003 - 9th (85.0%) 2002 - 27th (16.3) 2002 - 8th (11.8) 2002 - 20th (32.9) 2002 - 10th (80.7%) 2001 - 8th (18.7) 2001 - 5th (11.7) 2001 - 29th (32.9) 2001 - 5th (85.7%) 2000 - 18th (18.0) 2000 - 1st (15.8) 2000 - 21st (33.9) 2000 - 4th (89.7%) 1999 - 27th (16.2) 1999 - 24th (7.7) 1999 - 15th (35.1) 1999 - 7th (84.8%) 1998 - 30th (15.2) 1998 - 5th (12.6) 1998 - 6th (37.5) 1998 - 21stT (75.0%) 1997 - 17th (18.3) 1997 - 2nd (13.4) 1997 - 9th (36.6) 1997 - 19thT (76.5%) | | | 2005 - 1st | | 2005 - 24th | | 2005 - 9th | | | | | | | |
| 2002 - 27th (16.3) 2002 - 8th (11.8) 2002 - 20th (32.9) 2002 - 10th (80.7%) 2001 - 8th (18.7) 2001 - 5th (11.7) 2001 - 29th (32.9) 2001 - 5th (85.7%) 2000 - 18th (18.0) 2000 - 1st (15.8) 2000 - 21st (33.9) 2000 - 4th (89.7%) 1999 - 27th (16.2) 1999 - 24th (7.7) 1999 - 15th (35.1) 1999 - 7th (84.8%) 1998 - 30th (15.2) 1998 - 5th (12.6) 1998 - 6th (37.5) 1998 - 21stT (75.0%) 1997 - 17th (18.3) 1997 - 2nd (13.4) 1997 - 9th (36.6) 1997 - 19thT (76.5%) | | | 2004 - 7th | | 2004 - 23rd | (34.6) | 2004 - 3rd | | | | | | | |
| 2002 - 27th (16.3) 2002 - 8th (11.8) 2002 - 20th (32.9) 2002 - 10th (80.7%) 2001 - 8th (18.7) 2001 - 5th (11.7) 2001 - 29th (32.9) 2001 - 5th (85.7%) 2000 - 18th (18.0) 2000 - 1st (15.8) 2000 - 21st (33.9) 2000 - 4th (89.7%) 1999 - 27th (16.2) 1999 - 24th (7.7) 1999 - 15th (35.1) 1999 - 7th (84.8%) 1998 - 30th (15.2) 1998 - 5th (12.6) 1998 - 6th (37.5) 1998 - 21stT (75.0%) 1997 - 17th (18.3) 1997 - 2nd (13.4) 1997 - 9th (36.6) 1997 - 19thT (76.5%) | 2003 - 27th | (16.2) | 2003 - 24th | (7.7) | 2003 - 11th | (34.9) | 2003 - 9th | (85.0%) | | | | | | |
| 2001 - 8th (18.7) 2001 - 5th (11.7) 2001 - 29th (32.9) 2001 - 5th (85.7%) 2000 - 18th (18.0) 2000 - 1st (15.8) 2000 - 21st (33.9) 2000 - 4th (89.7%) 1999 - 27th (16.2) 1999 - 24th (7.7) 1999 - 15th (35.1) 1999 - 7th (84.8%) 1998 - 30th (15.2) 1998 - 5th (12.6) 1998 - 6th (37.5) 1998 - 21stT (75.0%) 1997 - 17th (18.3) 1997 - 2nd (13.4) 1997 - 9th (36.6) 1997 - 19thT (76.5%) | 2002 - 27th | (16.3) | 2002 - 8th | | 2002 - 20th | | 2002 - 10th | | | | | | | |
| 2000 - 18th (18.0) 2000 - 1st (15.8) 2000 - 21st (33.9) 2000 - 4th (89.7%) 1999 - 27th (16.2) 1999 - 24th (7.7) 1999 - 15th (35.1) 1999 - 7th (84.8%) 1998 - 30th (15.2) 1998 - 5th (12.6) 1998 - 6th (37.5) 1998 - 21stT (75.0%) 1997 - 17th (18.3) 1997 - 2nd (13.4) 1997 - 9th (36.6) 1997 - 19thT (76.5%) | | | | | | | | | | | | | | |
| 1999 - 27th (16.2) 1999 - 24th (7.7) 1999 - 15th (35.1) 1999 - 7th (84.8%) 1998 - 30th (15.2) 1998 - 5th (12.6) 1998 - 6th (37.5) 1998 - 21stT (75.0%) 1997 - 17th (18.3) 1997 - 2nd (13.4) 1997 - 9th (36.6) 1997 - 19thT (76.5%) | | | | | | | | | | | | | | |
| 1998 - 30th (15.2) 1998 - 5th (12.6) 1998 - 6th (37.5) 1998 - 21stT (75.0%) 1997 - 17th (18.3) 1997 - 2nd (13.4) 1997 - 9th (36.6) 1997 - 19thT (76.5%) | | | | | | | | | | | | | | |
| 1997 - 17th (18.3) 1997 - 2nd (13.4) 1997 - 9th (36.6) 1997 - 19thT (76.5%) | | | | | | | | | | | | | | |
| | | | | | | | | | | | | | | |
| 1996 - 2ndT (21.1) 1996 - 18th (9.4) 1996 - 6th (37.2) 1996 - 22nd (76.0%) | | | | | | | | | | | | | | |

ALL-TIME RANKINGS: DEFENSE

| 2022 - 9thT | | /GAME | RUSH YARDS | /ATT | PCT. INTER | CEPTED | 3RD DOW | N PCT. | KICK RETUR | N AVG. |
|--|--|--|--|---|--|--|---|--|---|--|
| 2021 - 25th (3824) 2021 - 27d (3.88) 2021 - 29th (1.4%) 2021 - 27d (3.48%) 2021 - 24th (1.86) 2020 - 27d (3.48%) | | | | | | | | | | |
| 2020 - 7th 63208 2020 - 22nd (4.6) 2020 - 27th (1.7%) 2020 - 27d (34.0%) 2020 - 10th (21.1) 2018 - 1st (492.9) 2018 - 3rd (34.1%) 2019 - 12th (42.5) 2018 - 3rd (34.1%) 2019 - 12th (42.5) 2018 - 3rd (34.1%) 2017 - 12th (42.5) 2018 - 3rd (34.1%) | | | | | | | | | | |
| 2019 21th (300.6) 2019 21th (4.4) 2019 12th (24%) 2019 11th (37.1%) 2019 12th (21.5) 2016 27th (325.1) 2017 12th (32.5) 2017 21th (32.5) 2017 21th (32.5) 2017 21th (32.5) 2016 27th (32.5) 2016 2016 20.7 2015 2016 20.7 2015 2016 20.7 2015 2016 20.7 2015 2016 20.7 2015 2016 20.7 2015 2016 20.7 2015 2016 20.7 2015 2016 20.7 2015 2016 20.7 20. | | | | | | | | , | | |
| 2018 1st (292.9) 2018 3rd (3.7) 2018 22nd (2.1%) 2017 1sth (23.1) 2017 1sth (23.1) 2016 1st (3.1%) 2017 1sth (3.2%) 2017 1sth (3.2%) 2015 2015 2017 1sth (3.2%) 2015 | | | | | | | | | | |
| 2017 - 12th (325.1) 2017 - 18th (4.1) 2017 - 2nd (3.9%) 2011 - 10th (36.9%) 2016 - 10th (20.7) 2015 - 8th (332.4) 2016 - 5th (3.7) 2016 - 15th (3.1%) 2016 - 2nd (3.5) (3.5) (3.5) (2.5) 2013 - 12th (335.5) 2013 - 5th (3.8) 2014 - 2th (2.9%) (2.013 - 2.04) (2.7) 2011 - 3td (3.85.5) 2013 - 5th (3.8) 2011 - 2th (2.9%) (2.013 - 3th (3.85.6) (2.013 - 3th (2.21) 2011 - 17th (330.9) 2012 - 8th (4.0) (2.012 - 19th (2.3%) (2.3%) (2.011 - 2.014 - 3.5) (2.212 - 2.011 - 3td (3.85.6) (2.011 - 2.014 - 2.014 - 2.014 (2.212 - 2.011 - 3.014 (2.294 - 2.014 - 2.014 - 2.014 (2.294 - 2.011 - 2.014 (2.294 - 2.014 - 2.014 (2.294 - 2.014 - 2.014 (2.294 - 2.014 - 2.014 (2.294 - 2.014 - 2.014 (2.294 - 2.014 - 2.014 (2.294 - 2.014 - 2.014 (2.294 - 2.014 - 2.014 (2.294 - 2.014 - 2.014 (2.294 - 2.014 - 2.014 (2.294 - 2.014 - 2.014 (2.294 - 2.014 - 2.014 (2.294 - 2.014 - 2.014 (2.294 - 2.014 - 2.014 (2.294 - 2.014 - 2.014 (2.294 - 2.014 - 2.014 (2.294 - 2.014 - 2.014 (2.294 - 2.014 - 2.014 (2.294 (2.294 - 2.014 (2.29 | | | | | | | | | | |
| 2016 - 7th (322 1) 2016 - 5th (3.7) 2016 - 1st (3.1%) 2016 - 2nd (35.0%) 2016 - 1st (20.7) 2015 - 8th (336.4) 2015 - 1sth (336.4) 2015 - 1sth (33.6%) 2015 - 2std (25.4%) 2013 - 12th (33.6%) 2014 - 3th (36.1%) 2014 - 2sth (4.8%) 2014 - 17th (40.3%) 2014 - 14th (23.1) 2012 - 17th (36.3%) 2011 - 2sth (4.0%) 2012 - 19th (2.3%) 2013 - 3rd (33.5%) 2013 - 18th (23.2) 2011 - 17th (36.3%) 2011 - 18th (2.3%) 2008 - 2rd (3.1%) 2008 - 2rd (3.3%) 2008 - 2rd (3.4%) 2004 - 2rd (3.4%) | | | | | | | | | | |
| 2016 - 8th | 2017 - 12th | | | (4.1) | | | | | 2017 - 1st | |
| 2014 - 8th (336.9) 2014 - 3rd (3.6) 2014 - 28th (1.8%) 2014 - 17th (40.3%) 2014 - 14th (23.1) 2013 - 12th (335.5) 2013 - 5th (3.8) 2013 - 12th (2.3%) 2012 - 7th (35.8%) 2012 - 3th (2.3.2) 2011 - 17th (35.8%) 2012 - 3th (4.0) 2012 - 19th (2.3%) 2012 - 7th (35.8%) 2012 - 3th (23.2) 2011 - 13rd (38.9) 2010 - 8th (3.3.9) 2010 - 13th (3.2.8%) 2011 - 2th (35.8%) 2011 - 3th (32.2) 2010 - 13th (32.8%) 2010 - 13th (32.8%) 2010 - 13th (32.8%) 2010 - 13th (32.8%) 2010 - 3th (30.5) 2009 - 1st (3.4) 2009 - 6th (4.2%) 2009 - 1th (35.7%) 2009 - 1st (3.4) 2009 - 6th (4.2%) 2009 - 1th (35.7%) 2008 - 2th (20.8%) 2008 - 2th (30.6) 2009 - 1st (3.8) 2008 - 2th (30.8%) 2008 - 2th (30.8%) 2008 - 2th (30.8%) 2008 - 2th (30.8%) 2007 - 1th (35.8%) 2006 - 1st (28.8%) 2008 - 2th (30.8%) 2007 - 2th (30.8%) 2008 - 2th (30.8%) 2008 - 2th (30.8%) 2009 - 3th (30.8%) 2003 - 3th (30.8%) 2002 - 2th (4.2%) 2005 - 10th (35.8%) 2006 - 1st (28.8%) 2006 - 1st (28.8%) 2003 - 3th (30.8%) 2002 - 2th (4.2%) 2004 - 2th (30.8%) 2003 - 3th (30.8%) 2002 - 2th (4.2%) 2004 - 2th (30.8%) 2003 - 3th (30.8%) 2002 - 2th (4.2%) 2002 - 2th (4.2%) 2002 - 2th (4.2%) 2003 - 3th (30.8%) 2002 - 2th (27.79) 2001 - 3th (3.8%) 2001 - 2th (4.2%) 2002 - 2th (4.2%) 2002 - 2th (20.8%) 2001 - 3th (22.8%) 2002 - 2th | 2016 - 7th | (322.1) | 2016 - 5th | (3.7) | 2016 - 1st | (3.1%) | 2016 - 2nd | (35.0%) | 2016 - 10th | (20.7) |
| 2014 - 8th (336.9) 2014 - 3rd (3.6) 2014 - 28th (1.8%) 2014 - 17th (40.3%) 2014 - 14th (23.1) 2013 - 12th (335.5) 2013 - 5th (3.8) 2013 - 12th (2.3%) 2012 - 7th (35.8%) 2012 - 3th (2.3.2) 2011 - 17th (35.8%) 2012 - 3th (4.0) 2012 - 19th (2.3%) 2012 - 7th (35.8%) 2012 - 3th (23.2) 2011 - 13rd (38.9) 2010 - 8th (3.3.9) 2010 - 13th (3.2.8%) 2011 - 2th (35.8%) 2011 - 3th (32.2) 2010 - 13th (32.8%) 2010 - 13th (32.8%) 2010 - 13th (32.8%) 2010 - 13th (32.8%) 2010 - 3th (30.5) 2009 - 1st (3.4) 2009 - 6th (4.2%) 2009 - 1th (35.7%) 2009 - 1st (3.4) 2009 - 6th (4.2%) 2009 - 1th (35.7%) 2008 - 2th (20.8%) 2008 - 2th (30.6) 2009 - 1st (3.8) 2008 - 2th (30.8%) 2008 - 2th (30.8%) 2008 - 2th (30.8%) 2008 - 2th (30.8%) 2007 - 1th (35.8%) 2006 - 1st (28.8%) 2008 - 2th (30.8%) 2007 - 2th (30.8%) 2008 - 2th (30.8%) 2008 - 2th (30.8%) 2009 - 3th (30.8%) 2003 - 3th (30.8%) 2002 - 2th (4.2%) 2005 - 10th (35.8%) 2006 - 1st (28.8%) 2006 - 1st (28.8%) 2003 - 3th (30.8%) 2002 - 2th (4.2%) 2004 - 2th (30.8%) 2003 - 3th (30.8%) 2002 - 2th (4.2%) 2004 - 2th (30.8%) 2003 - 3th (30.8%) 2002 - 2th (4.2%) 2002 - 2th (4.2%) 2002 - 2th (4.2%) 2003 - 3th (30.8%) 2002 - 2th (27.79) 2001 - 3th (3.8%) 2001 - 2th (4.2%) 2002 - 2th (4.2%) 2002 - 2th (20.8%) 2001 - 3th (22.8%) 2002 - 2th | 2015 - 8th | (337.4) | 2015 - 10th | (4.0) | 2015 - 32nd | (1.1%) | 2015 - 19th | (39.8%) | 2015 - 23rd | (25.4) |
| 2013 - 12th (355.5) 2012 - 8th (4.0) 2012 - 19th (2.39) 2011 - 2rh (35.9%) 2012 - 8th (22.0) 2011 - 3rd (28.9) 2011 - 2rh (3.5) 2011 - 19th (2.39) 2011 - 2rh (35.9%) 2012 - 13th (22.3) 2011 - 3rd (28.9) 2011 - 2rh (3.5) 2011 - 19th (2.8%) 2011 - 2rh (35.8%) 2012 - 13th (22.3) 2010 - 10th (318.9) 2010 - 8th (3.9) 2010 - 13th (3.2%) 2010 - 15th (32.9%) 2009 - 8th (4.2%) 2009 - 8th (4.2%) 2009 - 8th (3.0%) 2009 - 8th (4.2%) 2009 - 8th (4.2%) 2009 - 15th (3.6.8%) 2007 - 8th (30.16) 2007 - 15th (2.8) 2007 - 10th (3.5.9%) 2007 - 17th (36.6%) 2007 - 27th (22.9%) 2007 - 8th (30.16) 2005 - 8th (3.17) 2005 - 8th (3.17) 2005 - 27th (2.18) 2005 - 10th (3.5.9%) 2007 - 27th (28.8%) 2007 - 27th (22.9%) 2005 - 8th (3.0%) 2005 - 8th (3.0%) 2006 - 15th (22.8%) 2005 - 8th (3.0%) 2005 - 8th (3.0%) 2005 - 27th (2.18) 2005 - 27th (2.18) 2005 - 27th (2.18) 2003 - 3rd (3.3%) 2006 - 15th (2.18) 2003 - 3rd (3.3%) 2002 - 27th (4.2%) 2003 - 3rd (3.3%) 2002 - 27th (4.2%) 2003 - 3rd (3.3%) 2002 - 27th (4.2%) 2003 - 3rd (3.3%) 2001 - 3rd (3.4%) 2001 - 27th (2.2%) 2001 - 27th (2.4%) 2000 - 27th (2.2%) 2019 - 27th (2.2%) 201 | 2014 - 8th | | 2014 - 3rd | | 2014 - 26th | | 2014 - 17th | | 2014 - 14th | |
| 2011 - 3rd (288.9) 2011 - 3rd (289.9) 2011 - 3rd (35.5) 2011 - 13th (23.2) 2010 - 10th (318.9) 2010 - 8th (3.5) 2011 - 13th (3.2%) 2010 - 15th (38.6%) 2010 - 32nd (28.0) 2009 - 3rd (300.5) 2009 - 1st (3.4) 2009 - 6th (4.2%) 2009 - 1th (36.6%) 2000 - 3rd (26.1) 2008 - 5th (3.6) 2008 - 2rd (4.9%) 2009 - 1th (3.6) 2007 - 1th (22.6) 2007 - 6th (301.6) 2007 - 1st (2.8) 2007 - 10th (3.5%) 2007 - 7th (36.6%) 2008 - 1th (22.3) 2006 - 1st (26.4) 2006 - 1st (26.4) 2006 - 1st (26.4) 2006 - 1st (26.4) 2005 - 5th (28.4) 2005 - 2rd (4.8%) 2005 - 10th (36.6%) 2007 - 2th (23.7) 2005 - 5th (28.7) 2005 - 8th (3.3) 2006 - 1st (5.5%) 2006 - 1st (28.8%) 2006 - 2rd (4.2%) 2005 - 2rd (4.2%) 2 | | | | | | | | | | |
| 2011 - 3 rd 288 9 2011 - 2 nd (3.5) 2011 - 19th (2.8%) 2011 - 12 nd (32.1%) 2011 - 31 st (29.2) | | | | | | | | | | |
| 2010 - 10th (318.9) 2010 - 8th (3.9) 2010 - 13th (3.2%) 2010 - 15th (38.0%) 2010 - 22nd (26.0) 2008 - 2nd (300.5) 2009 - 1st (3.4) 2009 - 6th (4.2%) 2009 - 1th (36.7%) 2009 - 4th (20.3) 2008 - 2nd (26.1) 2008 - 2nd (39.1%) 2008 - 2nd (39.1%) 2008 - 3rd (39.5%) 2008 - 15th (22.6) 2007 - 6th (301.6) 2007 - 1st (2.8) 2007 - 10th (3.5%) 2007 - 7th (36.6%) 2007 - 24th (23.7) 2006 - 1st (2.8%) 2006 - 2nd (3.3) 2006 - 1st (2.8%) 2003 - 3rd (2.8%) 2004 - 2nd (3.6) 2004 - 2nd (3.6) 2004 - 2nd (3.7) 2002 - 4th (4.5%) 2003 - 2nd (2.9%) 2004 - 27th (23.2) 2001 - 2nd (2.77.9) 2001 - 3rd (3.4) 2001 - 3rd (3.8%) 2002 - 2sth (2.6) 2001 - 2nd (2.77.9) 2001 - 3rd (3.4) 2001 - 3rd (3.8%) 2001 - 1st (2.7) 2000 - 4th (4.4%) 2000 - 5th (34.1%) 2000 - 1st (2.7) 2000 - 4th (4.5%) 2000 - 5th (34.1%) 2000 - 1st (2.7) 2000 - 4th (3.5%) 1999 - 12th (3.1) 1999 - 2nd (3.8) 1999 - 1800 1999 - 1800 1999 - 1800 1999 - 1800 1999 - 1800 1999 - 1800 1999 - 1800 1999 - 1800 1999 - 1800 1999 - 1800 1999 - 1800 1999 - 1800 1999 - 1800 1999 - 1800 1999 - 1800 1999 - 1800 1 | | | | | | | | | | |
| 2009 - 3rd (300.5) 2009 - 1st (3.4) 2009 - 6th (4.2%) 2009 - 11th (36.7%) 2009 - 4th (22.3) 2008 - 2nd (26.1) 2008 - 5th (3.6) 2008 - 2nd (4.9%) 2009 - 3rd (3.5%) 2007 - 2th (22.6) 2007 - 6th (30.6) 2007 - 1st (2.8) 2007 - 10th (3.5%) 2007 - 7th (36.6%) 2007 - 2th (23.7) 2006 - 1st (28.4) 2005 - 8th (3.7) 2005 - 8th (3.7) 2005 - 2th (21.8) 2005 - 1st (28.8%) 2006 - 1st (28.8%) 2006 - 1st (28.8%) 2005 - 8th (21.8) 2005 - 8th (30.02) 2004 - 2nd (3.6) 2004 - 3rd (4.2%) 2004 - 8th (34.4%) 2005 - 16th (21.8) 2003 - 3rd (3.4) 2003 - 3rd (3.4) 2003 - 3rd (3.4) 2003 - 3rd (3.4) 2003 - 2nd (29.4%) 2003 - 16th (27.7) 2003 - 3rd (3.4) 2003 - 3th (4.5%) 2002 - 21st (40.3%) 2002 - 25th (22.6) 2001 - 2nd (27.79) 2001 - 3rd (3.4) 2001 - 2ts (2.9%) 2001 - 3rd (30.8%) 2001 - 19th (21.8) 2002 - 2001 24.79) 2001 - 3rd (3.1) 1999 - 14th (3.5%) 1999 - 12th (3.1) 1999 - 18th (20.5) 1998 - 20d (3.3) 1999 - 2nd (3.1) 1998 - 2th (3.6) 1999 - 14th (3.5%) 1999 - 12th (3.4) 1999 - 18th (20.5) 1997 - 25th (3.6) 1997 - 5th (3.6) 1997 - 14th (3.1%) 1999 - 12th (3.4) 1999 - 18th (20.5) 1997 - 20th (22.8) 1996 - 20th (2.8) 1996 - 20th (2 | | | | | | | | | | |
| 2008 - 2nd (261.1) 2008 - 5th (3.6) 2008 - 2nd (4.9%) 2008 - 3rd (33.5%) 2008 - 15th (22.6) 2007 - 6th (30.1) 2007 - 6th (30.1) 2006 - 2nd (3.3) 2006 - 1st (5.5%) 2006 - 1st (28.4) 2006 - 13th (21.3) 2005 - 5th (28.47) 2005 - 8th (3.7) 2005 - 27th (2.1%) 2005 - 10th (36.1%) 2005 - 16th (21.8) 2004 - 3th (30.2) 2004 - 3rd (3.4) 2003 - 4th (4.2%) 2004 - 8th (34.4%) 2004 - 27th (22.5) 2001 - 2nd (3.6) 2002 - 2nd (3.7) 2002 - 4th (4.4%) 2002 - 21st (40.3%) 2003 - 16th (21.8) 2001 - 2nd (27.7) 2001 - 3rd (3.4) 2001 - 21st (2.9%) 2001 - 3rd (3.8%) 2001 - 19th (21.8) 2001 - 2nd (27.7) 2001 - 3rd (3.4) 2001 - 21st (2.9%) 2001 - 3rd (3.8%) 2001 - 19th (21.8) 2000 - 2nd (24.7) 2000 - 1st (2.7) 2000 - 4th (4.4%) 2000 - 5th (34.1%) 2000 - 10th (21.3) 1999 - 2nd (3.1) 1999 - 2nd (3.1) 1999 - 2nd (3.5%) 1999 - 12th (3.5.5%) 1999 - 12th (3.5.5%) 1997 - 5th (3.6) 1996 - 30th (48.2%) 199 | | | | | | | | | | |
| 2007 - 6th | | | | | | | | | | |
| 2006 - 1st (264.1) 2006 - 2nd (3.3) 2006 - 1st (5.5%) 2006 - 1st (28.8%) 2006 - 13th (21.8) 2005 - 5th (28.4%) 2005 - 8th (28.4%) 2005 - 8th (28.4%) 2004 - 2nd (3.6) 2004 - 3rd (4.2%) 2004 - 8th (3.4%) 2003 - 16th (21.8) 2002 - 22nd (33.6) 2002 - 2nd (3.4) 2002 - 4th (4.5%) 2003 - 2nd (29.4%) 2003 - 16th (21.4) (20.2) (20.2) (2.2) | | | | | | | | | | |
| 2005 - Sth (284.7) 2005 - 8th (3.7) 2005 - 27th (21.%) 2006 - 10th (36.1%) 2005 - 16th (21.8) 2004 - 8th (30.02) 2004 - 2nd (3.6) 2004 - 3th (4.5%) 2003 - 2nd (29.4%) 2003 - 16th (21.4) 2002 - 22nd (33.6) 2002 - 2nd (3.7) 2002 - 4th (4.4%) 2002 - 21st (40.3%) 2002 - 25th (22.6) (20.01 - 2nd (27.7) 2001 - 3rd (3.4) 2001 - 21st (2.9%) 2001 - 3rd (3.4) (20.02 - 21st (40.3%) 2002 - 25th (22.6) (20.02 - 20.04 (23.2) (20.04 - 20.04 - 20.04 - 20.04 - 20.04 - 20.04 - 20.04 (247.9) 2000 - 1st (2.7) 2000 - 4th (4.4%) 2000 - 5th (34.1%) 2000 - 19th (21.3) (21.3) (21.3) (22.3) (22.3) (23.3) | | | | | | | | | | |
| 2004 - 8th (300.2) 2004 - 2nd (3.6) 2003 - 3rd (4.2%) 2004 - 8th (34.4%) 2004 - 27th (23.2) 2003 - 3rd (281.0) 2003 - 3rd (334.6) 2002 - 2nd (37.7) 2002 - 4th (4.4%) 2002 - 21st (40.3%) 2002 - 25th (22.6) 2001 - 2nd (277.9) 2001 - 3rd (3.4) 2001 - 21st (2.9%) 2001 - 3rd (30.8%) 2001 - 19th (21.8) 2000 - 2nd (247.9) 2001 - 3rd (3.1) 1999 - 2nd (3.1) 1997 - 2nd (3.1) 1997 - 2nd (3.1) 1996 - 2nd (3.8) 1996 - 15th (3.8) 1996 - 20th (2.8%) 1999 - 3nd (48.2%) 1996 - 4th (20.0) 1997 - 2nd (3.1) 2021 - 3nd (3.1) 2021 - 3nd (3.1) 2021 - 3nd (3.1) 2021 - 2nd (3.1) 2021 - 3nd (3.1) 2021 - 3nd (3.1) 2021 - 2nd (3.1) 2021 - 3nd (3.1) 2021 - 3nd (3.1) 2021 - 2nd (3.1) 2021 - 3nd (3.1) 2021 - 2nd (3.1) 2021 - 3nd 2021 - 3nd 2021 - 2nd (3.1) 2021 - 2nd (3.1) 2021 - 3nd 2021 - 3nd 2021 - 2nd (3.1) 2021 - 2nd (3.1) 2021 - 3nd 2021 - 2nd (3.1) 2021 - 2nd (3.1) 2021 - 2nd (3.1) 2021 - 3nd 2021 - 2nd (3.1) 2022 - 2nd (3.1) | 2006 - 1st | (264.1) | | (3.3) | 2006 - 1st | (5.5%) | | | 2006 - 13th | (21.8) |
| 2003 - 3rd (281.0) 2003 - 3rd (3.4) 2003 - 4th (4.5%) 2003 - 2nd (29.4%) 2003 - 16th (21.4) 2002 - 2nd (33.7) 2002 - 4th (4.4%) 2002 - 21st (40.3%) 2001 - 19th (21.8) 2001 - 2nd (247.9) 2001 - 3rd (3.4) 2001 - 21st (2.9%) 2001 - 3rd (30.8%) 2001 - 19th (21.8) 2000 - 2nd (247.9) 2000 - 1st (2.7) 2000 - 4th (4.4%) 2000 - 5th (34.1%) 2000 - 10th (21.3) 1999 - 2nd (3.1) 1999 - 19th (3.5%) 1999 - 12th (34.1%) 2000 - 10th (21.3) 1998 - 22nd (33.1) 1998 - 6th (3.6) 1999 - 14th (3.5%) 1999 - 12th (34.1%) 1999 - 16th (20.5) 1997 - 25th (35.2) 1997 - 5th (3.6) 1997 - 14th (3.1%) 1997 - 23rd (40.3%) 1997 - 20th (22.8) 1996 - 30th (36.1) 1996 - 15th (3.8) 1996 - 20th (2.8%) 1996 - 30th (48.2%) 1996 - 4th (20.0) (2.8%) 1996 - 30th (48.2%) 1996 - 4th (20.0) (2.8%) (2.2.1) | 2005 - 5th | (284.7) | 2005 - 8th | (3.7) | 2005 - 27th | (2.1%) | 2005 - 10th | (36.1%) | 2005 - 16th | (21.8) |
| 2003 - 3rd (281.0) 2003 - 3rd (3.4) 2003 - 4th (4.5%) 2003 - 2nd (29.4%) 2003 - 16th (21.4) 2002 - 22nd (334.6) 2002 - 2nd (3.7) 2002 - 4th (4.4%) 2002 - 21st (40.3%) 2002 - 25th (22.6) (22.6) (201 - 2nd (27.9) 2001 - 3rd (3.4) 2001 - 21st (2.9%) 2001 - 3rd (30.8%) 2001 - 19th (21.8) (20.6 | 2004 - 6th | (300.2) | 2004 - 2nd | (3.6) | 2004 - 3rd | (4.2%) | 2004 - 8th | (34.4%) | 2004 - 27th | (23.2) |
| 2001 - 22nd (334 s) 2002 - 2nd (3.4) 2001 - 21st (4.4%) 2002 - 21st (40.3%) 2001 - 19th (21.8) 2000 - 2nd (247.9) 2001 - 3rd (3.4) 2001 - 21st (4.4%) 2000 - 3rd (30.8%) 2001 - 19th (21.8) 2000 - 2nd (247.9) 2000 - 1st (2.7) 2000 - 4th (4.4%) 2000 - 5th (34.1%) 2000 - 10th (21.3) 1999 - 2nd (33.1) 1999 - 2nd (3.1) 1999 - 14th (3.5%) 1999 - 12th (34.1%) 2000 - 10th (20.5) 1997 - 25th (3.5) 2097 - 27th (3.5) 2097 - | | | | | | | | | 2003 - 16th | |
| 2001 - 2nd (277.9) 2001 - 3rd (3.4) 2001 - 21st (2.9%) 2001 - 3rd (30.8%) 2001 - 19th (21.8) 2000 - 2nd (247.9) 2000 - 1st (2.7) 2000 - 4th (4.4%) 2000 - 5th (34.1%) 2000 - 10th (21.3) 1999 - 2nd (3.1) 1999 - 2nd (3.1) 1999 - 1sth (3.5%) 1999 - 1sth (3.1%) 1999 - 1sth (21.1) 1988 - 22nd (331.1) 1998 - 6th (3.6) 1998 - 19th (3.2%) 1998 - 22nd (39.2%) 1999 - 10th (20.5) 1997 - 25th (335.2) 1997 - 5th (3.6) 1997 - 14th (3.1%) 1997 - 23rd (40.3%) 1996 - 4th (20.0) (2.8%) 1996 - 30th (48.2%) 1996 - 4th (20.0) (2.8%) 1996 - 30th (48.2%) 1996 - 4th (20.0) (2.8%) (| | | | | | | | | | |
| 2000 - 2nd (247.9) 2000 - 1st (2.7) 2000 - 4th (4.4%) 2000 - 5th (34.1%) 2000 - 10th (21.3) 1999 - 2nd (263.9) 1999 - 2nd (33.1) 1998 - 18th (3.6) 1998 - 19th (3.5%) 1999 - 12th (39.2%) 1999 - 12th (39.2%) 1998 - 10th (21.1) 1997 - 25th (335.2) 1997 - 5th (3.6) 1997 - 14th (3.1%) 1997 - 23rd (40.3%) 1997 - 20th (22.8) 1996 - 30th (368.1) 1996 - 15th (3.8) 1996 - 20th (2.8%) 1996 - 30th (48.2%) 1996 - 4th (20.0) (22.8) (22.8) (22.9) (2 | | | | | | | | | | |
| 1999 - 2nd (263.9) 1999 - 2nd (3.1) 1998 - 14th (3.5%) 1999 - 12th (34.1%) 1999 - 16th (21.1) 1998 - 22nd (33.1) 1998 - 5th (3.6) 1997 - 20th (2.5) 1997 - 20th (3.5%) 1997 - 20th (2.5) 1997 - 30th (36.1) 1996 - 30th (36.1) 1996 - 30th (36.1) 1996 - 15th (3.8) 1996 - 20th (2.8%) 1996 - 30th (48.2%) 1996 - 4th (20.0) 1997 - 20th (22.8) 1996 - 30th (48.2%) 1996 - 4th (20.0) 1997 - 20th (22.8) 1996 - 30th (48.2%) 1996 - 4th (20.0) 1997 - 20th (22.8) 1996 - 30th (48.2%) 1996 - 4th (20.0) 1997 - 20th (22.8) 1996 - 30th (48.2%) 1996 - 4th (20.0) 1997 - 20th (22.8) 1996 - 30th (48.2%) 1996 - 4th (20.0) 1997 - 20th (22.8) 1996 - 30th (48.2%) 1996 - 4th (20.0) 1997 - 20th (22.8) 1996 - 30th (48.2%) 1996 - 4th (20.0) 1997 - 20th (22.8) 1996 - 30th (48.2%) 1996 - 4th (20.0) 1997 - 20th (22.8) 1996 - 30th (48.2%) 1996 - 4th (20.0) 1997 - 20th (22.8) 1996 - 30th (48.2%) 1996 - 4th (20.0) 1997 - 20th (22.8) 1996 - 30th (22.1) 1997 - 18th (22.1) 1997 - 18th (22.1) 1998 - 18th (22.1) 1997 - 18th (22.1) 1997 - 18th (22.1) 1997 - 18th (22.1) 1997 - 18th (22.1) 1997 - 18th (22.1) 1997 - 18th (22.1) 1997 - 18th (22.1) 199 | | | | | | | | | | |
| 1998 - 22nd (331.1) 1998 - 6th (3.6) 1998 - 19th (3.2%) 1997 - 22nd (39.2%) 1997 - 20th (22.8) 1996 - 30th (368.1) 1996 - 15th (3.8) 1996 - 20th (2.8%) 1996 - 30th (48.2%) 1996 - 4th (20.0) | | | | | | | | | | |
| 1997 - 25th (335.2) 1997 - 5th (3.6) 1997 - 14th (3.1%) 1997 - 23rd (40.3%) 1997 - 20th (22.8) 1996 - 30th (48.2%) 1996 - 4th (20.0) | | | | | | | | | | |
| POINTS/GAME | | | | | | | | | | |
| POINTS/GAME VARDS PER PLAY AVG. NET PASS YARDS/GM SACKS/PASS PLAY 4TH DOWN PCT. 2022 - 3rd (18.5) 2022 - 13th (5.3) 2022 - 26th (23.2) 2022 - 28th (.075) 2022 - 28th (6.5%) 2020 - 19th (23.1) 2021 - 32nd (6.0) 2021 - 32nd (27.89) 2021 - 28th (.052) 2021 - 28th (62.5%) 2020 - 2nd (18.9) 2020 - 7th (5.2) 2020 - 6th (221.0) 2020 - 15th (.061) 2020 - 9th (45.7%) 2018 - 2nd (17.9) 2018 - 2nd (4.8) 2018 - 5th (21.0) 2018 - 13th (.069) 2018 - 10th (5.0%) 2016 - 9th (18.9) 2017 - 7th (5.0) 2017 - 10th (21.3) 2016 - 24th (.051) 2017 - 11th (5.0%) 2016 - 9th (20.1) 2016 - 8th (5.2) 2016 - 9th (232.8) 2016 - 24th (.051) 2017 - 11th (5.0%) 2014 - 6th (18.9) 2014 - 28th (5.2) 2013 - 12th (233.6) | | | | | | | | | | |
| 2022 - 3rd (18.5) 2022 - 13th (5.3) 2022 - 26th (232.2) 2022 - 9th (.075) 2022 - 28th (62.5%) 2021 - 19th (23.1) 2021 - 32nd (6.0) 2021 - 32nd (278.9) 2021 - 28th (.052) 2021 - 23rd (61.1%) 2020 - 2nd (18.9) 2020 - 7th (5.2) 2020 - 6th (221.0) 2020 - 15th (.061) 2020 - 9th (45.7%) 2019 - 3rd (17.6) 2019 - 11th (5.2) 2019 - 6th (202.2) 2019 - 20th (.064) 2019 - 4th (33.3%) 2018 - 2nd (18.9) 2017 - 7th (5.0) 2017 - 10th (213.8) 2017 - 11th (.069) 2018 - 10thT 50.0%) 2016 - 9th (20.1) 2016 - 8th (5.2) 2016 - 9th (232.8) 2016 - 24th (.051) 2016 - 25thT (68.8%) 2014 - 6th (18.9) 2014 - 8th (5.2) 2014 - 23rd (248.7) 2014 - 7th (.064) 2015 - 10thT (44.4%) 2013 - 12th (22.0) | 1996 - 30th | (368.1) | 1996 - 15th | (3.8) | 1996 - 20th | (2.8%) | 1996 - 30th | (48.2%) | 1996 - 4th | (20.0) |
| 2022 - 3rd (18.5) 2022 - 13th (5.3) 2022 - 26th (23.2) 2022 - 9th (.075) 2022 - 28th (62.5%) 2021 - 19th (23.1) 2021 - 32nd (6.0) 2021 - 32nd (278.9) 2021 - 28th (.062) 2021 - 23rd (61.1%) 2020 - 2nd (18.9) 2020 - 7th (5.2) 2020 - 6th (221.0) 2020 - 15th (.061) 2020 - 9th (45.7%) 2019 - 3rd (17.6) 2019 - 11th (5.2) 2019 - 6th (207.2) 2019 - 20th (.064) 2019 - 4th (33.3%) 2018 - 2nd (18.9) 2017 - 7th (5.0) 2017 - 10th (213.8) 2017 - 11th (.069) 2018 - 10thT (50.0%) 2016 - 9th (20.1) 2016 - 8th (5.2) 2016 - 9th (232.8) 2016 - 24th (.051) 2016 - 25thT (68.8%) 2014 - 6th (18.9) 2014 - 8th (5.2) 2014 - 23rd (248.7) 2014 - 7th (.062) 2012 - 17th (68.8%) 2013 - 12th (22.0) | POINTS/G | AME | YARDS PER PLA | Y AVG. | NET PASS YA | RDS/GM | SACKS/PAS | S PLAY | 4TH DOWI | N PCT. |
| 2021 - 19th (23.1) 2021 - 32nd (6.0) 2021 - 32nd (278.9) 2021 - 28th (.052) 2021 - 23rd (61.1%) 2020 - 2nd (18.9) 2020 - 7th (5.2) 2020 - 6th (221.0) 2020 - 15th (.061) 2020 - 9th (45.7%) 2018 - 2nd (17.6) 2019 - 11th (5.2) 2019 - 6th (207.2) 2019 - 20th (.064) 2019 - 4th (33.3%) 2017 - 6th (18.9) 2017 - 7th (5.0) 2017 - 10th (21.3) 2017 - 11th (.067) 2017 - 11th (37.5%) 2016 - 9th (20.1) 2016 - 8th (5.2) 2016 - 9th (232.8) 2016 - 24th (.051) 2016 - 25thT (68.8%) 2015 - 24th (25.1) 2015 - 13th (5.4) 2015 - 10th (232.8) 2016 - 24th (.051) 2016 - 25thT (68.8%) 2014 - 6th (18.9) 2014 - 8th (5.2) 2013 - 12th (232.8) 2015 - 13th (.064) 2015 - 10th (44.%) 2012 - 12th (22.1) | | | 2022 - 13th | (5.3) | | - | | | 2022 - 28th | (62.5%) |
| 2020 - 2nd (18.9) 2020 - 7th (5.2) 2020 - 6th (221.0) 2020 - 15th (.061) 2020 - 9th (45.7%) 2019 - 3rd (17.6) 2019 - 11th (5.2) 2019 - 6th (207.2) 2019 - 20th (.064) 2019 - 4th (33.3%) 2017 - 6th (18.9) 2017 - 7th (5.0) 2017 - 10th (21.3) 2017 - 11th (.067) 2016 - 25th (.068) 2015 - 13th (.061) 2016 - 25th (.068) 2015 - 13th (.064) 2015 - 10th (.23.8) 2016 - 24th (.051) 2016 - 25th (.068) 2013 - 12th (.23.8) 2015 - 13th (.064) 2015 - 10th (.24.87) 2014 - 7th (.076) 2014 - 8th (| | | | | | | | | | |
| 2019 - 3rd (17.6) 2019 - 11th (5.2) 2019 - 6th (207.2) 2019 - 20th (.064) 2019 - 4th (33.3%) 2018 - 2nd (17.9) 2018 - 2nd (4.8) 2018 - 5th (210.0) 2018 - 13th (.069) 2018 - 10thT (50.0%) 2017 - 6th (18.9) 2017 - 7th (5.0) 2017 - 10th (213.8) 2017 - 11th (.067) 2017 - 11th (37.5%) 2016 - 9th (20.1) 2016 - 8th (5.2) 2016 - 9th (232.8) 2016 - 24th (.051) 2016 - 25thT (68.8%) 2015 - 24th (25.1) 2015 - 13th (5.4) 2015 - 10th (233.6) 2015 - 13th (.064) 2015 - 10thT (44.4%) 2013 - 12th (22.0) 2013 - 12th (5.2) 2014 - 23rd (24.87) 2014 - 7th (.076) 2014 - 8th (35.7%) 2013 - 12th (22.0) 2013 - 12th (5.2) 2013 - 12th (230.1) 2013 - 11th (.068) 2013 - 23rdT (57.1%) 2012 - 12thT (21.5) 2012 - 10th (5.2) 2012 - 17th (228.1) 2012 - 17th (.062) 2012 - 17thT (50.0%) 2010 - 3rd (16.9) 2010 - 6th (5.1) 2010 - 21st (224.9) 2010 - 32nd (.082) 2011 - 21st (47.6%) 2009 - 3rd (16.3) 2009 - 3rd (4.9) 2009 - 8thT (207.3) 2009 - 20th (.058) 2009 - 6th (41.2%) 2008 - 3rd (15.3) 2008 - 3rd (4.5) 2008 - 2nd (179.7) 2008 - 14th (.060) 2008 - 1st (18.8%) 2007 - 22ndT (24.0) 2007 - 10th (5.0) 2007 - 20th (222.3) 2007 - 16th (.061) 2007 - 18thT (53.8%) 2005 - 10th (18.7) 2005 - 3rd (4.6) 2005 - 8th (184.9) 2005 - 1st (.062) 2015 - 5thT (33.3%) 2009 - 3rd (4.9) 2003 - 8th (18.8) 2004 - 5th (4.8) 2004 - 5th (4.8) 2004 - 10th (195.1) 2004 - 12th (.072) 2004 - 2nd (25.0%) 2003 - 8th (17.6) 2003 - 1st (18.8) 2004 - 5th (4.8) 2004 - 10th (195.1) 2004 - 12th (.072) 2004 - 2nd (25.0%) 2005 - 10th (16.6) 2001 - 1st (4.4) 2003 - 4th (175.3) 2003 - 1st (.061) 2007 - 19th (20.1) 19th (4.1) 2005 - 3rd (4.4) 2003 - 4th (175.3) 2003 - 1st (.062) 2000 - 29th (71.4%) 2000 - 1st (10.3) 2000 - 2nd (4.3) 2000 - 8th (18.8) 2000 - 2nd (.062) 2000 - 4th (21.1%) 1999 - 6th (17.3) 1999 - 1st (4.1) 1999 - 6th (18.8) 1997 - 18th (20.6) 1997 - 18th (50.0%) | | | | | | | | | | |
| 2018 - 2nd (17.9) 2018 - 2nd (4.8) 2018 - 5th (210.0) 2018 - 13th (.069) 2018 - 10thT (50.0%) 2017 - 6th (18.9) 2017 - 7th (5.0) 2017 - 10th (213.8) 2017 - 11th (.067) 2017 - 11th (37.5%) 2016 - 9th (22.1) 2016 - 8th (5.2) 2016 - 9th (232.8) 2016 - 24th (.051) 2016 - 25thT (68.8%) 2015 - 24th (25.1) 2015 - 13th (5.4) 2015 - 10th (233.6) 2015 - 13th (.064) 2015 - 10thT (44.4%) 2013 - 12th (22.0) 2013 - 12th (5.2) 2014 - 23rd (248.7) 2014 - 7th (.076) 2014 - 8th (35.7%) 2013 - 12th (22.0) 2013 - 12th (5.2) 2013 - 12th (230.1) 2013 - 11th (.068) 2013 - 23rdT (57.1%) 2012 - 12thT (21.5) 2012 - 10th (5.2) 2012 - 17th (228.1) 2012 - 17th (.062) 2012 - 17thT (50.0%) 2010 - 3rd (16.6) 2011 - 2nd (4.6) 2011 - 4th (196.3) 2011 - 3rd (.082) 2011 - 21st (47.6%) 2009 - 3rd (16.3) 2009 - 3rd (4.9) 2009 - 8thT (207.3) 2009 - 20th (.058) 2009 - 6th (41.2%) 2008 - 3rd (15.3) 2008 - 3rd (4.5) 2008 - 2nd (179.7) 2008 - 14th (.060) 2008 - 1st (18.8%) 2007 - 22ndT (24.0) 2007 - 10th (5.0) 2007 - 20th (222.3) 2007 - 16th (.061) 2007 - 18thT (53.8%) 2006 - 1st (12.6) 2006 - 1st (4.5) 2006 - 6th (18.8) 2005 - 3rd (4.6) 2003 - 8th (18.8) 2005 - 10th (18.7) 2005 - 3rd (4.8) 2004 - 5th (4.8) 2004 - 10th (195.1) 2004 - 12th (.072) 2004 - 2nd (25.0%) 2003 - 8th (17.6) 2003 - 8th (17.6) 2003 - 1st (4.4) 2003 - 8th (175.3) 2003 - 1st (.081) 2003 - 3rd (29.4%) 2002 - 19th (22.1) 2002 - 10th (5.1) 2002 - 26th (224.4) 2002 - 23rd (.054) 2002 - 29th (71.4%) 2001 - 4th (16.6) 2001 - 1st (4.4) 2001 - 8th (18.7) 2002 - 22nd (.052) 2000 - 1th (17.3) 1999 - 1st (4.1) 1999 - 6th (18.8) 1997 - 18th (5.0) 1997 - 18th (22.6) 1997 - 18th (0.70) 1997 - 17thT (50.0%) | | | | | | , , | | | | |
| 2017 - 6th (18.9) 2017 - 7th (5.0) 2017 - 10th (213.8) 2017 - 11th (.067) 2017 - 11th (37.5%) 2016 - 9th (20.1) 2016 - 8th (5.2) 2016 - 9th (232.8) 2016 - 24th (.051) 2016 - 25thT (68.8%) 2015 - 24th (25.1) 2015 - 13th (5.4) 2015 - 10th (233.6) 2015 - 13th (.064) 2015 - 10thT (44.4%) 2014 - 6th (18.9) 2014 - 8th (5.2) 2014 - 23rd (248.7) 2014 - 7th (.076) 2014 - 8th (35.7%) 2013 - 12th (22.0) 2013 - 12th (5.2) 2013 - 12th (22.0) 2013 - 12th (5.2) 2012 - 17th (228.1) 2012 - 17th (.068) 2013 - 23rdT (57.1%) 2012 - 12thT (21.5) 2012 - 10th (5.2) 2012 - 17th (196.3) 2011 - 3rd (16.6) 2011 - 2nd (4.6) 2011 - 4th (196.3) 2011 - 3rd (.082) 2011 - 21st (47.6%) 2009 - 3rd (16.3) 2009 - 3rd (4.9) 2009 - 8thT (207.3) 2009 - 20th (.058) 2009 - 6th (41.2%) 2008 - 3rd (15.3) 2008 - 3rd (4.5) 2008 - 2nd (179.7) 2008 - 14th (.060) 2008 - 1st (18.8%) 2007 - 20th (222.3) 2007 - 16th (.061) 2007 - 18thT (53.8%) 2005 - 10th (18.7) 2005 - 3rd (4.6) 2005 - 8th (188.2) 2006 - 1st (.105) 2006 - 7th (39.1%) 2004 - 6th (16.8) 2004 - 5th (4.8) 2004 - 10th (195.1) 2005 - 11th (.072) 2004 - 2nd (25.0%) 2003 - 6th (17.6) 2003 - 1st (4.4) 2003 - 4th (175.3) 2003 - 1st (.081) 2003 - 3rd (29.4%) 2002 - 19th (22.1) 2002 - 10th (5.1) 2002 - 26th (224.4) 2002 - 23rd (.054) 2002 - 29th (71.4%) 2005 - 1th (16.6) 2001 - 1st (4.4) 2003 - 4th (175.3) 2003 - 1st (.081) 2003 - 3rd (29.4%) 2000 - 1st (10.3) 2000 - 2nd (4.3) 2000 - 2nd (4.3) 2000 - 2th (.062) 2000 - 2th (.062) 2000 - 4th (21.1%) 1999 - 6th (17.3) 1999 - 1st (4.1) 1999 - 6th (18.6) 1997 - 18th (22.6) 1997 - 17thT (50.0%) | 2013 - Jiu | | | (5.2) | | | | | | |
| 2016 - 9th (20.1) | 2010 2nd | | | | | | | | | |
| 2015 - 24th (25.1) 2015 - 13th (5.4) 2015 - 10th (233.6) 2015 - 13th (.064) 2015 - 10thT (44.4%) 2014 - 6th (18.9) 2014 - 8th (5.2) 2014 - 23rd (248.7) 2014 - 7th (.076) 2014 - 8th (35.7%) 2013 - 12th (22.0) 2013 - 12th (5.2) 2013 - 12th (230.1) 2013 - 11th (.068) 2013 - 23rdT (57.1%) 2012 - 12thT (21.5) 2012 - 10th (5.2) 2012 - 17th (228.1) 2012 - 17th (.062) 2012 - 17thT (50.0%) 2011 - 3rd (16.6) 2011 - 2nd (4.6) 2011 - 4th (196.3) 2011 - 3rd (.082) 2011 - 21st (4.7.6%) 2010 - 3rd (16.9) 2010 - 6th (5.1) 2010 - 21st (224.9) 2010 - 32nd (.043) 2010 - 17thT (50.0%) 2008 - 3rd (16.3) 2009 - 3rd (4.9) 2009 - 8thT (207.3) 2009 - 20th (.058) 2009 - 6th (41.2%) 2008 - 3rd (15.3) 2008 - 3rd (4.5) 2008 - 2nd (179.7) 2008 - 14th (.060) 2008 - 1st (18.8%) 2007 - 22ndT (24.0) 2007 - 10th (5.0) 2007 - 20th (222.3) 2007 - 16th (.061) 2007 - 18thT (53.8%) 2005 - 10th (18.7) 2005 - 3rd (4.6) 2005 - 8th (184.9) 2005 - 11th (.074) 2005 - 5thT (33.3%) 2004 - 6th (16.8) 2004 - 5th (4.8) 2004 - 10th (195.1) 2004 - 12th (.072) 2004 - 2nd (25.0%) 2003 - 6th (17.6) 2003 - 1st (4.4) 2003 - 4th (175.3) 2003 - 1st (.081) 2003 - 3rd (29.4%) 2001 - 4th (16.6) 2001 - 1st (4.4) 2001 - 8th (189.7) 2001 - 9th (.075) 2001 - 11thT (40.0%) 1999 - 6th (17.3) 1999 - 1st (4.1) 1999 - 6th (186.9) 1999 - 9th (.076) 1999 - 19th (4.1) 1997 - 18th (5.0) 1997 - 18th (5.0) 1997 - 28th (22.6) 1997 - 18th (.070) 1997 - 17thT (50.0%) | | (17.9) | 2018 - 2nd | (4.8) | 2018 - 5th | (210.0) | 2018 - 13th | (.069) | 2018 - 10thT | (50.0%) |
| 2014 - 6th (18.9) 2014 - 8th (5.2) 2014 - 23rd (248.7) 2014 - 7th (.076) 2014 - 8th (35.7%) 2013 - 12th (22.0) 2013 - 12th (5.2) 2013 - 12th (230.1) 2013 - 11th (.068) 2013 - 23rdT (57.1%) 2012 - 12thT (21.5) 2012 - 10th (5.2) 2012 - 17th (228.1) 2012 - 17th (.062) 2012 - 17thT (50.0%) 2011 - 3rd (16.6) 2011 - 2nd (4.6) 2011 - 4th (196.3) 2011 - 3rd (.082) 2011 - 21st (47.6%) 2009 - 3rd (16.9) 2010 - 6th (5.1) 2010 - 21st (224.9) 2010 - 32nd (.043) 2010 - 17thT (50.0%) 2009 - 3rd (16.3) 2009 - 3rd (4.9) 2009 - 8thT (207.3) 2009 - 20th (.058) 2009 - 6th (41.2%) 2008 - 3rd (15.3) 2008 - 3rd (4.5) 2008 - 2nd (179.7) 2008 - 14th (.060) 2008 - 1st (18.8%) 2007 - 22ndT (24.0) 2007 - 10th (5.0) 2007 - 20th (222.3) 2007 - 16th (.061) 2007 - 18thT (53.8%) 2005 - 10th (18.7) 2005 - 3rd (4.6) 2005 - 8th (184.9) 2005 - 11th (.074) 2005 - 5thT (33.3%) 2003 - 6th (17.6) 2003 - 1st (4.4) 2003 - 4th (175.3) 2003 - 1st (.081) 2004 - 20th (.058) 2004 - 2nd (.058) 2004 - 2nd (.058) 2004 - 2nd (.058) 2005 - 10th (.058) 2004 - 1st (.072) 2004 - 2nd (.058) 2005 - 10th (.058) 2006 - 1st (.058) 2006 | 2017 - 6th | (17.9) (18.9) | 2018 - 2nd 2017 - 7th | (4.8) (5.0) | 2018 - 5th 2017 - 10th | (210.0) (213.8) | 2018 - 13th 2017 - 11th | (.069) (.067) | 2018 - 10thT 2017 - 11th | (50.0%) (37.5%) |
| 2013 - 12th (22.0) 2013 - 12th (5.2) 2013 - 12th (230.1) 2013 - 11th (.068) 2013 - 23rdT (57.1%) 2012 - 12thT (21.5) 2012 - 10th (5.2) 2012 - 17th (228.1) 2012 - 17th (.062) 2012 - 17thT (50.0%) 2011 - 3rd (16.6) 2011 - 2nd (4.6) 2011 - 4th (196.3) 2011 - 3rd (.082) 2011 - 21st (47.6%) 2010 - 3rd (16.9) 2010 - 6th (5.1) 2010 - 21st (224.9) 2010 - 32nd (.043) 2010 - 17thT (50.0%) 2009 - 3rd (16.3) 2009 - 3rd (4.9) 2009 - 8thT (207.3) 2009 - 20th (.058) 2009 - 6th (41.2%) 2008 - 3rd (15.3) 2008 - 3rd (4.5) 2008 - 2nd (179.7) 2008 - 14th (.060) 2008 - 1st (18.8%) 2007 - 22ndT (24.0) 2007 - 10th (5.0) 2007 - 20th (222.3) 2007 - 16th (.061) 2007 - 18thT (53.8%) 2006 - 1st (12.6) 2006 - 1st (4.5) 2006 - 6th (188.2) 2006 - 1st (.105) 2006 - 7th (39.1%) 2005 - 10th (18.7) 2005 - 3rd (4.6) 2005 - 8th (184.9) 2005 - 11th (.074) 2005 - 5thT (33.3%) 2003 - 6th (17.6) 2003 - 1st (4.4) 2003 - 4th (175.3) 2003 - 1st (.081) 2003 - 3rd (29.4%) 2002 - 19th (22.1) 2002 - 10th (5.1) 2002 - 26th (188.7) 2001 - 3th (.072) 2004 - 2nd (25.0%) 2000 - 1st (10.3) 2000 - 2nd (4.3) 2000 - 8th (189.7) 2001 - 9th (.075) 2001 - 11th (4.0.0%) 2000 - 1st (10.3) 2000 - 2nd (4.3) 2000 - 8th (188.9) 1999 - 9th (.075) 2001 - 11th (40.0%) 1999 - 6th (17.3) 1999 - 1st (4.1) 1999 - 6th (186.9) 1999 - 9th (.076) 1999 - 19th (46.7%) 1998 - 16th (20.9) 1998 - 18th (5.0) 1998 - 24th (224.5) 1998 - 20th (.060) 1997 - 17thT (50.0%) | 2017 - 6th 2016 - 9th | (17.9) (18.9) (20.1) | 2018 - 2nd 2017 - 7th 2016 - 8th | (4.8) (5.0) (5.2) | 2018 - 5th 2017 - 10th 2016 - 9th | (210.0) (213.8) (232.8) | 2018 - 13th 2017 - 11th 2016 - 24th | (.069) (.067) (.051) | 2018 - 10thT 2017 - 11th 2016 - 25thT | (50.0%) (37.5%) (68.8%) |
| 2012 - 12thT (21.5) 2012 - 10th (5.2) 2012 - 17th (228.1) 2012 - 17th (.062) 2012 - 17thT (50.0%) 2011 - 3rd (16.6) 2011 - 2nd (4.6) 2011 - 4th (196.3) 2011 - 3rd (.082) 2011 - 21st (47.6%) 2010 - 3rd (16.9) 2010 - 6th (5.1) 2010 - 21st (224.9) 2010 - 32nd (.043) 2010 - 17thT (50.0%) 2009 - 3rd (16.3) 2009 - 3rd (4.9) 2009 - 8thT (207.3) 2009 - 20th (.058) 2009 - 6th (41.2%) 2008 - 3rd (15.3) 2008 - 3rd (4.5) 2008 - 2nd (179.7) 2008 - 14th (.060) 2008 - 1st (18.8%) 2007 - 22ndT (24.0) 2007 - 10th (5.0) 2007 - 20th (222.3) 2007 - 16th (.061) 2007 - 18thT (53.8%) 2006 - 1st (12.6) 2006 - 1st (4.5) 2006 - 6th (188.2) 2006 - 1st (.105) 2006 - 7th (39.1%) 2005 - 10th (18.7) | 2017 - 6th 2016 - 9th 2015 - 24th | (17.9) (18.9) (20.1) (25.1) | 2018 - 2nd 2017 - 7th 2016 - 8th 2015 - 13th | (4.8) (5.0) (5.2) (5.4) | 2018 - 5th 2017 - 10th 2016 - 9th 2015 - 10th | (210.0) (213.8) (232.8) (233.6) | 2018 - 13th 2017 - 11th 2016 - 24th 2015 - 13th | (.069) (.067) (.051) (.064) | 2018 - 10thT 2017 - 11th 2016 - 25thT 2015 - 10thT | (50.0%) (37.5%) (68.8%) (44.4%) |
| 2011 - 3rd (16.6) 2011 - 2nd (4.6) 2011 - 4th (196.3) 2011 - 3rd (.082) 2011 - 21st (47.6%) 2010 - 3rd (16.9) 2010 - 6th (5.1) 2010 - 21st (224.9) 2010 - 32nd (.043) 2010 - 17thT (50.0%) 2009 - 3rd (16.3) 2009 - 3rd (4.9) 2009 - 8thT (207.3) 2009 - 20th (.058) 2009 - 6th (41.2%) 2008 - 3rd (15.3) 2008 - 3rd (4.5) 2008 - 2nd (179.7) 2008 - 14th (.060) 2008 - 1st (18.8%) 2007 - 22ndT (24.0) 2007 - 10th (5.0) 2007 - 20th (222.3) 2007 - 16th (.061) 2007 - 18thT (53.8%) 2006 - 1st (12.6) 2006 - 1st (4.5) 2006 - 6th (188.2) 2006 - 1st (.105) 2006 - 7th (39.1%) 2005 - 10th (18.7) 2005 - 3rd (4.6) 2005 - 8th (184.9) 2005 - 11th (.074) 2005 - 5thT (33.3%) 2004 - 6th (16.8) | 2017 - 6th 2016 - 9th 2015 - 24th 2014 - 6th | (17.9) (18.9) (20.1) (25.1) (18.9) | 2018 - 2nd 2017 - 7th 2016 - 8th 2015 - 13th 2014 - 8th | (4.8) (5.0) (5.2) (5.4) (5.2) | 2018 - 5th 2017 - 10th 2016 - 9th 2015 - 10th 2014 - 23rd | (210.0) (213.8) (232.8) (233.6) (248.7) | 2018 - 13th 2017 - 11th 2016 - 24th 2015 - 13th 2014 - 7th | (.069) (.067) (.051) (.064) (.076) | 2018 - 10thT 2017 - 11th 2016 - 25thT 2015 - 10thT 2014 - 8th | (50.0%) (37.5%) (68.8%) (44.4%) (35.7%) |
| 2010 - 3rd (16.9) 2010 - 6th (5.1) 2010 - 21st (224.9) 2010 - 32nd (.043) 2010 - 17thT (50.0%) 2009 - 3rd (16.3) 2009 - 3rd (4.9) 2009 - 8thT (207.3) 2009 - 20th (.058) 2009 - 6th (41.2%) 2008 - 3rd (15.3) 2008 - 3rd (4.5) 2008 - 2nd (179.7) 2008 - 14th (.060) 2008 - 1st (18.8%) 2007 - 22ndT (24.0) 2007 - 10th (5.0) 2007 - 20th (222.3) 2007 - 16th (.061) 2007 - 18thT (53.8%) 2006 - 1st (12.6) 2006 - 1st (4.5) 2006 - 6th (188.2) 2006 - 1st (.105) 2006 - 7th (39.1%) 2005 - 10th (18.7) 2005 - 3rd (4.6) 2005 - 8th (184.9) 2005 - 11th (.074) 2005 - 5thT (33.3%) 2004 - 6th (16.8) 2004 - 5th (4.8) 2004 - 10th (195.1) 2004 - 12th (.072) 2004 - 2nd (25.0%) 2003 - 6th (17.6) | 2017 - 6th 2016 - 9th 2015 - 24th 2014 - 6th 2013 - 12th | (17.9) (18.9) (20.1) (25.1) (18.9) (22.0) | 2018 - 2nd 2017 - 7th 2016 - 8th 2015 - 13th 2014 - 8th 2013 - 12th | (4.8) (5.0) (5.2) (5.4) (5.2) (5.2) | 2018 - 5th 2017 - 10th 2016 - 9th 2015 - 10th 2014 - 23rd 2013 - 12th | (210.0) (213.8) (232.8) (233.6) (248.7) (230.1) | 2018 - 13th 2017 - 11th 2016 - 24th 2015 - 13th 2014 - 7th 2013 - 11th | (.069) (.067) (.051) (.064) (.076) (.068) | 2018 - 10thT 2017 - 11th 2016 - 25thT 2015 - 10thT 2014 - 8th 2013 - 23rdT | (50.0%) (37.5%) (68.8%) (44.4%) (35.7%) (57.1%) |
| 2009 - 3rd (16.3) 2009 - 3rd (4.9) 2009 - 8thT (207.3) 2009 - 20th (.058) 2009 - 6th (41.2%) 2008 - 3rd (15.3) 2008 - 3rd (4.5) 2008 - 2nd (179.7) 2008 - 14th (.060) 2008 - 1st (18.8%) 2007 - 22ndT (24.0) 2007 - 10th (5.0) 2007 - 20th (222.3) 2007 - 16th (.061) 2007 - 18thT (53.8%) 2006 - 1st (12.6) 2006 - 1st (4.5) 2006 - 6th (188.2) 2006 - 1st (.105) 2006 - 7th (39.1%) 2005 - 10th (18.7) 2005 - 3rd (4.6) 2005 - 8th (184.9) 2005 - 11th (.074) 2005 - 5thT (33.3%) 2004 - 6th (16.8) 2004 - 5th (4.8) 2004 - 10th (195.1) 2004 - 12th (.072) 2004 - 2nd (25.0%) 2003 - 6th (17.6) 2003 - 1st (4.4) 2003 - 4th (175.3) 2003 - 1st (.081) 2003 - 3rd (29.4%) 2001 - 4th (16.6) | 2017 - 6th 2016 - 9th 2015 - 24th 2014 - 6th 2013 - 12th | (17.9) (18.9) (20.1) (25.1) (18.9) (22.0) | 2018 - 2nd 2017 - 7th 2016 - 8th 2015 - 13th 2014 - 8th 2013 - 12th | (4.8) (5.0) (5.2) (5.4) (5.2) (5.2) | 2018 - 5th 2017 - 10th 2016 - 9th 2015 - 10th 2014 - 23rd 2013 - 12th | (210.0) (213.8) (232.8) (233.6) (248.7) (230.1) | 2018 - 13th 2017 - 11th 2016 - 24th 2015 - 13th 2014 - 7th 2013 - 11th | (.069) (.067) (.051) (.064) (.076) (.068) | 2018 - 10thT 2017 - 11th 2016 - 25thT 2015 - 10thT 2014 - 8th 2013 - 23rdT | (50.0%) (37.5%) (68.8%) (44.4%) (35.7%) (57.1%) |
| 2008 - 3rd (15.3) 2008 - 3rd (4.5) 2008 - 2nd (179.7) 2008 - 14th (.060) 2008 - 1st (18.8%) 2007 - 22ndT (24.0) 2007 - 10th (5.0) 2007 - 20th (222.3) 2007 - 16th (.061) 2007 - 18thT (53.8%) 2006 - 1st (12.6) 2006 - 1st (4.5) 2006 - 6th (188.2) 2006 - 1st (.105) 2006 - 7th (39.1%) 2005 - 10th (18.7) 2005 - 3rd (4.6) 2005 - 8th (184.9) 2005 - 11th (.074) 2005 - 5thT (33.3%) 2004 - 6th (16.8) 2004 - 5th (4.8) 2004 - 10th (195.1) 2004 - 12th (.072) 2004 - 2nd (25.0%) 2003 - 6th (17.6) 2003 - 1st (4.4) 2003 - 4th (175.3) 2003 - 1st (.081) 2003 - 3rd (29.4%) 2001 - 4th (16.6) 2001 - 1st (4.4) 2002 - 26th (224.4) 2002 - 23rd (.054) 2002 - 29th (71.4%) 2000 - 1st (10.3) | 2017 - 6th 2016 - 9th 2015 - 24th 2014 - 6th 2013 - 12th 2012 - 12thT | (17.9) (18.9) (20.1) (25.1) (18.9) (22.0) (21.5) | 2018 - 2nd 2017 - 7th 2016 - 8th 2015 - 13th 2014 - 8th 2013 - 12th 2012 - 10th | (4.8) (5.0) (5.2) (5.4) (5.2) (5.2) (5.2) | 2018 - 5th 2017 - 10th 2016 - 9th 2015 - 10th 2014 - 23rd 2013 - 12th 2012 - 17th | (210.0) (213.8) (232.8) (233.6) (248.7) (230.1) (228.1) | 2018 - 13th 2017 - 11th 2016 - 24th 2015 - 13th 2014 - 7th 2013 - 11th 2012 - 17th | (.069) (.067) (.051) (.064) (.076) (.068) (.062) | 2018 - 10thT 2017 - 11th 2016 - 25thT 2015 - 10thT 2014 - 8th 2013 - 23rdT 2012 - 17thT | (50.0%) (37.5%) (68.8%) (44.4%) (35.7%) (57.1%) (50.0%) |
| 2008 - 3rd (15.3) 2008 - 3rd (4.5) 2008 - 2nd (179.7) 2008 - 14th (.060) 2008 - 1st (18.8%) 2007 - 22ndT (24.0) 2007 - 10th (5.0) 2007 - 20th (222.3) 2007 - 16th (.061) 2007 - 18thT (53.8%) 2006 - 1st (12.6) 2006 - 1st (4.5) 2006 - 6th (188.2) 2006 - 1st (.105) 2006 - 7th (39.1%) 2005 - 10th (18.7) 2005 - 3rd (4.6) 2005 - 8th (184.9) 2005 - 11th (.074) 2005 - 5thT (33.3%) 2004 - 6th (16.8) 2004 - 5th (4.8) 2004 - 10th (195.1) 2004 - 12th (.072) 2004 - 2nd (25.0%) 2003 - 6th (17.6) 2003 - 1st (4.4) 2003 - 4th (175.3) 2003 - 1st (.081) 2003 - 3rd (29.4%) 2001 - 4th (16.6) 2001 - 1st (4.4) 2002 - 26th (224.4) 2002 - 23rd (.054) 2002 - 29th (71.4%) 2000 - 1st (10.3) | 2017 - 6th 2016 - 9th 2015 - 24th 2014 - 6th 2013 - 12th 2012 - 12thT 2011 - 3rd | (17.9) (18.9) (20.1) (25.1) (18.9) (22.0) (21.5) (16.6) | 2018 - 2nd 2017 - 7th 2016 - 8th 2015 - 13th 2014 - 8th 2013 - 12th 2012 - 10th 2011 - 2nd | (4.8) (5.0) (5.2) (5.4) (5.2) (5.2) (5.2) (4.6) | 2018 - 5th 2017 - 10th 2016 - 9th 2015 - 10th 2014 - 23rd 2013 - 12th 2012 - 17th 2011 - 4th | (210.0) (213.8) (232.8) (233.6) (248.7) (230.1) (228.1) (196.3) | 2018 - 13th 2017 - 11th 2016 - 24th 2015 - 13th 2014 - 7th 2013 - 11th 2012 - 17th 2011 - 3rd | (.069) (.067) (.051) (.064) (.076) (.068) (.062) (.082) | 2018 - 10thT 2017 - 11th 2016 - 25thT 2015 - 10thT 2014 - 8th 2013 - 23rdT 2012 - 17thT 2011 - 21st | (50.0%) (37.5%) (68.8%) (44.4%) (35.7%) (57.1%) (50.0%) (47.6%) |
| 2007 - 22ndT (24.0) 2007 - 10th (5.0) 2007 - 20th (222.3) 2007 - 16th (.061) 2007 - 18thT (53.8%) 2006 - 1st (12.6) 2006 - 1st (4.5) 2006 - 6th (188.2) 2006 - 1st (.105) 2006 - 7th (39.1%) 2005 - 10th (18.7) 2005 - 3rd (4.6) 2005 - 8th (184.9) 2005 - 11th (.074) 2005 - 5thT (33.3%) 2004 - 6th (16.8) 2004 - 5th (4.8) 2004 - 10th (195.1) 2004 - 12th (.072) 2004 - 2nd (25.0%) 2003 - 6th (17.6) 2003 - 1st (4.4) 2003 - 4th (175.3) 2003 - 1st (.081) 2003 - 3rd (29.4%) 2002 - 19th (22.1) 2002 - 10th (5.1) 2002 - 26th (224.4) 2002 - 23rd (.054) 2002 - 29th (71.4%) 2001 - 4th (16.6) 2001 - 1st (4.4) 2001 - 8th (189.7) 2001 - 9th (.075) 2001 - 11thT (40.0%) 2000 - 1st (10.3) | 2017 - 6th 2016 - 9th 2015 - 24th 2014 - 6th 2013 - 12th 2012 - 12thT 2011 - 3rd 2010 - 3rd | (17.9) (18.9) (20.1) (25.1) (18.9) (22.0) (21.5) (16.6) (16.9) | 2018 - 2nd 2017 - 7th 2016 - 8th 2015 - 13th 2014 - 8th 2013 - 12th 2012 - 10th 2011 - 2nd 2010 - 6th | (4.8) (5.0) (5.2) (5.4) (5.2) (5.2) (5.2) (4.6) (5.1) | 2018 - 5th 2017 - 10th 2016 - 9th 2015 - 10th 2014 - 23rd 2013 - 12th 2012 - 17th 2011 - 4th 2010 - 21st | (210.0) (213.8) (232.8) (233.6) (248.7) (230.1) (228.1) (196.3) (224.9) | 2018 - 13th 2017 - 11th 2016 - 24th 2015 - 13th 2014 - 7th 2013 - 11th 2012 - 17th 2011 - 3rd 2010 - 32nd | (.069) (.067) (.051) (.064) (.076) (.068) (.062) (.082) (.043) | 2018 - 10thT 2017 - 11th 2016 - 25thT 2015 - 10thT 2014 - 8th 2013 - 23rdT 2012 - 17thT 2011 - 21st 2010 - 17thT | (50.0%) (37.5%) (68.8%) (44.4%) (35.7%) (57.1%) (50.0%) (47.6%) (50.0%) |
| 2006 - 1st (12.6) 2006 - 1st (4.5) 2006 - 6th (188.2) 2006 - 1st (.105) 2006 - 7th (39.1%) 2005 - 10th (18.7) 2005 - 3rd (4.6) 2005 - 8th (184.9) 2005 - 11th (.074) 2005 - 5thT (33.3%) 2004 - 6th (16.8) 2004 - 5th (4.8) 2004 - 10th (195.1) 2004 - 12th (.072) 2004 - 2nd (25.0%) 2003 - 6th (17.6) 2003 - 1st (4.4) 2003 - 4th (175.3) 2003 - 1st (.081) 2003 - 3rd (29.4%) 2002 - 19th (22.1) 2002 - 10th (5.1) 2002 - 26th (224.4) 2002 - 23rd (.054) 2002 - 29th (71.4%) 2001 - 4th (16.6) 2001 - 1st (4.4) 2001 - 8th (189.7) 2001 - 9th (.075) 2001 - 1thT (40.0%) 2000 - 1st (10.3) 2000 - 2nd (4.3) 2000 - 8th (187.3) 2000 - 22nd (.062) 2000 - 4th (21.1%) 1998 - 16th (20.9) <t< td=""><td>2017 - 6th 2016 - 9th 2015 - 24th 2014 - 6th 2013 - 12th 2012 - 12thT 2011 - 3rd 2010 - 3rd 2009 - 3rd</td><td>(17.9) (18.9) (20.1) (25.1) (18.9) (22.0) (21.5) (16.6) (16.9) (16.3)</td><td>2018 - 2nd 2017 - 7th 2016 - 8th 2015 - 13th 2014 - 8th 2013 - 12th 2012 - 10th 2011 - 2nd 2010 - 6th 2009 - 3rd</td><td>(4.8) (5.0) (5.2) (5.4) (5.2) (5.2) (5.2) (4.6) (5.1) (4.9)</td><td>2018 - 5th 2017 - 10th 2016 - 9th 2015 - 10th 2014 - 23rd 2013 - 12th 2012 - 17th 2011 - 4th 2010 - 21st 2009 - 8thT</td><td>(210.0) (213.8) (232.8) (233.6) (248.7) (230.1) (228.1) (196.3) (224.9) (207.3)</td><td>2018 - 13th 2017 - 11th 2016 - 24th 2015 - 13th 2014 - 7th 2013 - 11th 2012 - 17th 2011 - 3rd 2010 - 32nd 2009 - 20th</td><td>(.069) (.067) (.051) (.064) (.076) (.068) (.062) (.082) (.043) (.058)</td><td>2018 - 10thT 2017 - 11th 2016 - 25thT 2015 - 10thT 2014 - 8th 2013 - 23rdT 2012 - 17thT 2011 - 21st 2010 - 17thT 2009 - 6th</td><td>(50.0%) (37.5%) (68.8%) (44.4%) (35.7%) (57.1%) (50.0%) (47.6%) (50.0%) (41.2%)</td></t<> | 2017 - 6th 2016 - 9th 2015 - 24th 2014 - 6th 2013 - 12th 2012 - 12thT 2011 - 3rd 2010 - 3rd 2009 - 3rd | (17.9) (18.9) (20.1) (25.1) (18.9) (22.0) (21.5) (16.6) (16.9) (16.3) | 2018 - 2nd 2017 - 7th 2016 - 8th 2015 - 13th 2014 - 8th 2013 - 12th 2012 - 10th 2011 - 2nd 2010 - 6th 2009 - 3rd | (4.8) (5.0) (5.2) (5.4) (5.2) (5.2) (5.2) (4.6) (5.1) (4.9) | 2018 - 5th 2017 - 10th 2016 - 9th 2015 - 10th 2014 - 23rd 2013 - 12th 2012 - 17th 2011 - 4th 2010 - 21st 2009 - 8thT | (210.0) (213.8) (232.8) (233.6) (248.7) (230.1) (228.1) (196.3) (224.9) (207.3) | 2018 - 13th 2017 - 11th 2016 - 24th 2015 - 13th 2014 - 7th 2013 - 11th 2012 - 17th 2011 - 3rd 2010 - 32nd 2009 - 20th | (.069) (.067) (.051) (.064) (.076) (.068) (.062) (.082) (.043) (.058) | 2018 - 10thT 2017 - 11th 2016 - 25thT 2015 - 10thT 2014 - 8th 2013 - 23rdT 2012 - 17thT 2011 - 21st 2010 - 17thT 2009 - 6th | (50.0%) (37.5%) (68.8%) (44.4%) (35.7%) (57.1%) (50.0%) (47.6%) (50.0%) (41.2%) |
| 2005 - 10th (18.7) 2005 - 3rd (4.6) 2005 - 8th (184.9) 2005 - 11th (.074) 2005 - 5thT (33.3%) 2004 - 6th (16.8) 2004 - 5th (4.8) 2004 - 10th (195.1) 2004 - 12th (.072) 2004 - 2nd (25.0%) 2003 - 6th (17.6) 2003 - 1st (4.4) 2003 - 4th (175.3) 2003 - 1st (.081) 2003 - 3rd (29.4%) 2002 - 19th (22.1) 2002 - 10th (5.1) 2002 - 26th (224.4) 2002 - 23rd (.054) 2002 - 29th (71.4%) 2001 - 4th (16.6) 2001 - 1st (4.4) 2001 - 8th (189.7) 2001 - 9th (.075) 2001 - 11thT (40.0%) 2000 - 1st (10.3) 2000 - 2nd (4.3) 2000 - 8th (187.3) 2000 - 22nd (.062) 2000 - 4th (21.1%) 1999 - 6th (17.3) 1999 - 1st (4.1) 1999 - 6th (186.9) 1999 - 9th (.076) 1999 - 19th (46.7%) 1997 - 18th (21.6) 1997 - 18th (5.0) 1997 - 28th (224.5) 1998 - 20th (.067)< | 2017 - 6th 2016 - 9th 2015 - 24th 2014 - 6th 2013 - 12th 2012 - 12thT 2011 - 3rd 2010 - 3rd 2009 - 3rd 2008 - 3rd | (17.9) (18.9) (20.1) (25.1) (18.9) (22.0) (21.5) (16.6) (16.9) (16.3) (15.3) | 2018 - 2nd 2017 - 7th 2016 - 8th 2015 - 13th 2014 - 8th 2013 - 12th 2012 - 10th 2011 - 2nd 2010 - 6th 2009 - 3rd 2008 - 3rd | (4.8) (5.0) (5.2) (5.4) (5.2) (5.2) (5.2) (4.6) (5.1) (4.9) (4.5) | 2018 - 5th 2017 - 10th 2016 - 9th 2015 - 10th 2014 - 23rd 2013 - 12th 2012 - 17th 2011 - 4th 2010 - 21st 2009 - 8thT 2008 - 2nd | (210.0) (213.8) (232.8) (233.6) (248.7) (230.1) (228.1) (196.3) (224.9) (207.3) (179.7) | 2018 - 13th 2017 - 11th 2016 - 24th 2015 - 13th 2014 - 7th 2013 - 11th 2012 - 17th 2011 - 3rd 2010 - 32nd 2009 - 20th 2008 - 14th | (.069) (.067) (.051) (.064) (.076) (.068) (.062) (.082) (.043) (.058) (.060) | 2018 - 10thT 2017 - 11th 2016 - 25thT 2015 - 10thT 2014 - 8th 2013 - 23rdT 2012 - 17thT 2011 - 21st 2010 - 17thT 2009 - 6th 2008 - 1st | (50.0%) (37.5%) (68.8%) (44.4%) (35.7%) (57.1%) (50.0%) (47.6%) (50.0%) (41.2%) (18.8%) |
| 2004 - 6th (16.8) 2004 - 5th (4.8) 2004 - 10th (195.1) 2004 - 12th (.072) 2004 - 2nd (25.0%) 2003 - 6th (17.6) 2003 - 1st (4.4) 2003 - 4th (175.3) 2003 - 1st (.081) 2003 - 3rd (29.4%) 2002 - 19th (22.1) 2002 - 10th (5.1) 2002 - 26th (224.4) 2002 - 23rd (.054) 2002 - 29th (71.4%) 2001 - 4th (16.6) 2001 - 1st (4.4) 2001 - 8th (189.7) 2001 - 9th (.075) 2001 - 11thT (40.0%) 2000 - 1st (10.3) 2000 - 2nd (4.3) 2000 - 8th (187.3) 2000 - 22nd (.062) 2000 - 4th (21.1%) 1999 - 6th (17.3) 1999 - 1st (4.1) 1999 - 6th (186.9) 1999 - 9th (.076) 1999 - 19th (46.7%) 1998 - 16th (20.9) 1998 - 18th (5.0) 1998 - 24th (224.5) 1998 - 20th (.067) 1998 - 8th (36.4%) 1997 - 18th (21.6) 1997 - 18th (5.0) 1997 - 28th (229.6) 1997 - 18th (.070) | 2017 - 6th 2016 - 9th 2015 - 24th 2014 - 6th 2013 - 12th 2012 - 12thT 2011 - 3rd 2010 - 3rd 2009 - 3rd 2008 - 3rd 2007 - 22ndT | (17.9) (18.9) (20.1) (25.1) (18.9) (22.0) (21.5) (16.6) (16.9) (16.3) (15.3) (24.0) | 2018 - 2nd 2017 - 7th 2016 - 8th 2015 - 13th 2014 - 8th 2013 - 12th 2012 - 10th 2011 - 2nd 2010 - 6th 2009 - 3rd 2008 - 3rd 2007 - 10th | (4.8) (5.0) (5.2) (5.4) (5.2) (5.2) (5.2) (4.6) (5.1) (4.9) (4.5) (5.0) | 2018 - 5th 2017 - 10th 2016 - 9th 2015 - 10th 2014 - 23rd 2013 - 12th 2012 - 17th 2011 - 4th 2010 - 21st 2009 - 8thT 2008 - 2nd 2007 - 20th | (210.0) (213.8) (232.8) (233.6) (248.7) (230.1) (228.1) (196.3) (224.9) (207.3) (179.7) (222.3) | 2018 - 13th 2017 - 11th 2016 - 24th 2015 - 13th 2014 - 7th 2013 - 11th 2012 - 17th 2011 - 3rd 2010 - 32nd 2009 - 20th 2008 - 14th 2007 - 16th | (.069) (.067) (.051) (.064) (.076) (.068) (.062) (.082) (.043) (.058) (.060) (.061) | 2018 - 10thT 2017 - 11th 2016 - 25thT 2015 - 10thT 2014 - 8th 2013 - 23rdT 2012 - 17thT 2011 - 21st 2010 - 17thT 2009 - 6th 2008 - 1st 2007 - 18thT | (50.0%) (37.5%) (68.8%) (44.4%) (35.7%) (57.1%) (50.0%) (47.6%) (50.0%) (41.2%) (18.8%) (53.8%) |
| 2003 - 6th (17.6) 2003 - 1st (4.4) 2003 - 4th (175.3) 2003 - 1st (.081) 2003 - 3rd (29.4%) 2002 - 19th (22.1) 2002 - 10th (5.1) 2002 - 26th (224.4) 2002 - 23rd (.054) 2002 - 29th (71.4%) 2001 - 4th (16.6) 2001 - 1st (4.4) 2001 - 8th (189.7) 2001 - 9th (.075) 2001 - 11thT (40.0%) 2000 - 1st (10.3) 2000 - 2nd (4.3) 2000 - 8th (187.3) 2000 - 22nd (.062) 2000 - 4th (21.1%) 1999 - 6th (17.3) 1999 - 1st (4.1) 1999 - 6th (186.9) 1999 - 9th (.076) 1999 - 19th (46.7%) 1998 - 16th (20.9) 1998 - 18th (5.0) 1998 - 24th (224.5) 1998 - 20th (.067) 1998 - 8th (36.4%) 1997 - 18th (21.6) 1997 - 18th (5.0) 1997 - 28th (229.6) 1997 - 18th (.070) 1997 - 17thT (50.0%) | 2017 - 6th 2016 - 9th 2015 - 24th 2014 - 6th 2013 - 12th 2012 - 12thT 2011 - 3rd 2010 - 3rd 2009 - 3rd 2008 - 3rd 2007 - 22ndT 2006 - 1st | (17.9) (18.9) (20.1) (25.1) (18.9) (22.0) (21.5) (16.6) (16.9) (15.3) (24.0) (12.6) | 2018 - 2nd 2017 - 7th 2016 - 8th 2015 - 13th 2014 - 8th 2013 - 12th 2012 - 10th 2011 - 2nd 2010 - 6th 2009 - 3rd 2008 - 3rd 2007 - 10th 2006 - 1st | (4.8) (5.0) (5.2) (5.4) (5.2) (5.2) (5.2) (4.6) (5.1) (4.9) (4.5) (5.0) (4.5) | 2018 - 5th 2017 - 10th 2016 - 9th 2015 - 10th 2014 - 23rd 2013 - 12th 2012 - 17th 2011 - 4th 2010 - 21st 2009 - 8thT 2008 - 2nd 2007 - 20th 2006 - 6th | (210.0) (213.8) (232.8) (233.6) (248.7) (230.1) (228.1) (196.3) (224.9) (207.3) (179.7) (222.3) (188.2) | 2018 - 13th 2017 - 11th 2016 - 24th 2015 - 13th 2014 - 7th 2013 - 11th 2012 - 17th 2011 - 3rd 2010 - 32nd 2009 - 20th 2008 - 14th 2007 - 16th 2006 - 1st | (.069) (.067) (.051) (.064) (.076) (.068) (.062) (.082) (.043) (.058) (.060) (.061) (.105) | 2018 - 10thT 2017 - 11th 2016 - 25thT 2015 - 10thT 2014 - 8th 2013 - 23rdT 2012 - 17thT 2011 - 21st 2010 - 17thT 2009 - 6th 2008 - 1st 2007 - 18thT 2006 - 7th | (50.0%) (37.5%) (68.8%) (44.4%) (35.7%) (57.1%) (50.0%) (47.6%) (50.0%) (41.2%) (18.8%) (53.8%) (39.1%) |
| 2002 - 19th (22.1) 2002 - 10th (5.1) 2002 - 26th (224.4) 2002 - 23rd (.054) 2002 - 29th (71.4%) 2001 - 4th (16.6) 2001 - 1st (4.4) 2001 - 8th (189.7) 2001 - 9th (.075) 2001 - 11thT (40.0%) 2000 - 1st (10.3) 2000 - 2nd (4.3) 2000 - 8th (187.3) 2000 - 22nd (.062) 2000 - 4th (21.1%) 1999 - 6th (17.3) 1999 - 1st (4.1) 1999 - 6th (186.9) 1999 - 9th (.076) 1999 - 19th (46.7%) 1998 - 16th (20.9) 1998 - 18th (5.0) 1998 - 24th (224.5) 1998 - 20th (.067) 1998 - 8th (36.4%) 1997 - 18th (21.6) 1997 - 18th (5.0) 1997 - 28th (229.6) 1997 - 18th (.070) 1997 - 17thT (50.0%) | 2017 - 6th 2016 - 9th 2015 - 24th 2014 - 6th 2013 - 12th 2012 - 12thT 2011 - 3rd 2010 - 3rd 2009 - 3rd 2008 - 3rd 2007 - 22ndT 2006 - 1st 2005 - 10th | (17.9) (18.9) (20.1) (25.1) (18.9) (22.0) (21.5) (16.6) (16.9) (16.3) (15.3) (24.0) (12.6) (18.7) | 2018 - 2nd 2017 - 7th 2016 - 8th 2015 - 13th 2014 - 8th 2013 - 12th 2012 - 10th 2011 - 2nd 2010 - 6th 2009 - 3rd 2008 - 3rd 2007 - 10th 2006 - 1st 2005 - 3rd | (4.8) (5.0) (5.2) (5.4) (5.2) (5.2) (5.2) (4.6) (5.1) (4.9) (4.5) (5.0) (4.5) (4.6) | 2018 - 5th 2017 - 10th 2016 - 9th 2015 - 10th 2014 - 23rd 2013 - 12th 2012 - 17th 2011 - 4th 2010 - 21st 2009 - 8thT 2008 - 2nd 2007 - 20th 2006 - 6th 2005 - 8th | (210.0) (213.8) (232.8) (233.6) (248.7) (230.1) (228.1) (196.3) (224.9) (207.3) (179.7) (222.3) (188.2) (184.9) | 2018 - 13th 2017 - 11th 2016 - 24th 2015 - 13th 2014 - 7th 2013 - 11th 2012 - 17th 2011 - 3rd 2010 - 32nd 2009 - 20th 2008 - 14th 2007 - 16th 2006 - 1st 2005 - 11th | (.069) (.067) (.051) (.064) (.076) (.068) (.062) (.082) (.043) (.058) (.060) (.061) (.105) (.074) | 2018 - 10thT 2017 - 11th 2016 - 25thT 2015 - 10thT 2014 - 8th 2013 - 23rdT 2012 - 17thT 2011 - 21st 2010 - 17thT 2009 - 6th 2008 - 1st 2007 - 18thT 2006 - 7th 2005 - 5thT | (50.0%) (37.5%) (68.8%) (44.4%) (35.7%) (57.1%) (50.0%) (47.6%) (50.0%) (41.2%) (18.8%) (53.8%) (39.1%) (33.3%) |
| 2001 - 4th (16.6) 2001 - 1st (4.4) 2001 - 8th (189.7) 2001 - 9th (.075) 2001 - 1thT (40.0%) 2000 - 1st (10.3) 2000 - 2nd (4.3) 2000 - 8th (187.3) 2000 - 22nd (.062) 2000 - 4th (21.1%) 1999 - 6th (17.3) 1999 - 1st (4.1) 1999 - 6th (186.9) 1999 - 9th (.076) 1999 - 19th (46.7%) 1998 - 16th (20.9) 1998 - 18th (5.0) 1998 - 24th (224.5) 1998 - 20th (.067) 1998 - 8th (36.4%) 1997 - 18th (21.6) 1997 - 18th (5.0) 1997 - 28th (229.6) 1997 - 18th (.070) 1997 - 17thT (50.0%) | 2017 - 6th 2016 - 9th 2015 - 24th 2014 - 6th 2013 - 12th 2012 - 12thT 2011 - 3rd 2010 - 3rd 2009 - 3rd 2008 - 3rd 2007 - 22ndT 2006 - 1st 2005 - 10th 2004 - 6th | (17.9) (18.9) (20.1) (25.1) (18.9) (22.0) (21.5) (16.6) (16.9) (16.3) (15.3) (24.0) (12.6) (18.7) (16.8) | 2018 - 2nd 2017 - 7th 2016 - 8th 2015 - 13th 2014 - 8th 2013 - 12th 2012 - 10th 2011 - 2nd 2010 - 6th 2009 - 3rd 2008 - 3rd 2007 - 10th 2006 - 1st 2005 - 3rd 2004 - 5th | (4.8) (5.0) (5.2) (5.4) (5.2) (5.2) (5.2) (4.6) (5.1) (4.9) (4.5) (5.0) (4.5) (4.6) (4.8) | 2018 - 5th 2017 - 10th 2016 - 9th 2015 - 10th 2014 - 23rd 2013 - 12th 2012 - 17th 2011 - 4th 2010 - 21st 2009 - 8thT 2008 - 2nd 2007 - 20th 2006 - 6th 2005 - 8th 2004 - 10th | (210.0) (213.8) (232.8) (233.6) (248.7) (230.1) (196.3) (224.9) (207.3) (179.7) (222.3) (188.2) (184.9) (195.1) | 2018 - 13th 2017 - 11th 2016 - 24th 2015 - 13th 2014 - 7th 2013 - 11th 2012 - 17th 2011 - 3rd 2010 - 32nd 2009 - 20th 2008 - 14th 2007 - 16th 2006 - 1st 2005 - 11th 2004 - 12th | (.069) (.067) (.051) (.064) (.076) (.068) (.062) (.082) (.043) (.058) (.060) (.061) (.105) (.074) (.072) | 2018 - 10thT 2017 - 11th 2016 - 25thT 2015 - 10thT 2014 - 8th 2013 - 23rdT 2012 - 17thT 2011 - 21st 2010 - 17thT 2009 - 6th 2008 - 1st 2007 - 18thT 2006 - 7th 2005 - 5thT 2004 - 2nd | (50.0%) (37.5%) (68.8%) (44.4%) (35.7%) (57.1%) (50.0%) (47.6%) (50.0%) (41.2%) (18.8%) (53.8%) (39.1%) (33.3%) (25.0%) |
| 2000 - 1st (10.3) 2000 - 2nd (4.3) 2000 - 8th (187.3) 2000 - 22nd (.062) 2000 - 4th (21.1%) 1999 - 6th (17.3) 1999 - 1st (4.1) 1999 - 6th (186.9) 1999 - 9th (.076) 1999 - 19th (46.7%) 1998 - 16th (20.9) 1998 - 18th (5.0) 1998 - 24th (224.5) 1998 - 20th (.067) 1998 - 8th (36.4%) 1997 - 18th (21.6) 1997 - 18th (5.0) 1997 - 28th (229.6) 1997 - 18th (.070) 1997 - 17thT (50.0%) | 2017 - 6th 2016 - 9th 2015 - 24th 2014 - 6th 2013 - 12th 2012 - 12thT 2011 - 3rd 2010 - 3rd 2009 - 3rd 2008 - 3rd 2007 - 22ndT 2006 - 1st 2005 - 10th 2004 - 6th 2003 - 6th | (17.9) (18.9) (20.1) (25.1) (18.9) (22.0) (21.5) (16.6) (16.9) (16.3) (15.3) (24.0) (12.6) (18.7) (16.8) (17.6) | 2018 - 2nd 2017 - 7th 2016 - 8th 2015 - 13th 2014 - 8th 2013 - 12th 2012 - 10th 2011 - 2nd 2010 - 6th 2009 - 3rd 2008 - 3rd 2007 - 10th 2006 - 1st 2005 - 3rd 2004 - 5th 2003 - 1st | (4.8) (5.0) (5.2) (5.4) (5.2) (5.2) (5.2) (4.6) (5.1) (4.9) (4.5) (4.5) (4.6) (4.8) (4.4) | 2018 - 5th 2017 - 10th 2016 - 9th 2015 - 10th 2014 - 23rd 2013 - 12th 2012 - 17th 2011 - 4th 2010 - 21st 2009 - 8thT 2008 - 2nd 2007 - 20th 2006 - 6th 2005 - 8th 2004 - 10th 2003 - 4th | (210.0) (213.8) (232.8) (233.6) (248.7) (230.1) (196.3) (224.9) (207.3) (179.7) (222.3) (188.2) (184.9) (195.1) (175.3) | 2018 - 13th 2017 - 11th 2016 - 24th 2015 - 13th 2014 - 7th 2013 - 11th 2012 - 17th 2011 - 3rd 2010 - 32nd 2009 - 20th 2008 - 14th 2007 - 16th 2006 - 1st 2004 - 12th 2003 - 1st | (.069) (.067) (.051) (.064) (.076) (.068) (.062) (.082) (.043) (.058) (.060) (.061) (.105) (.074) (.072) (.081) | 2018 - 10thT 2017 - 11th 2016 - 25thT 2015 - 10thT 2014 - 8th 2013 - 23rdT 2012 - 17thT 2011 - 21st 2010 - 17thT 2009 - 6th 2008 - 1st 2007 - 18thT 2006 - 7th 2005 - 5thT 2004 - 2nd 2003 - 3rd | (50.0%) (37.5%) (68.8%) (44.4%) (35.7%) (57.1%) (50.0%) (47.6%) (50.0%) (41.2%) (18.8%) (53.8%) (39.1%) (33.3%) (25.0%) (29.4%) |
| 1999 - 6th (17.3) 1999 - 1st (4.1) 1999 - 6th (186.9) 1999 - 9th (.076) 1999 - 19th (46.7%) 1998 - 16th (20.9) 1998 - 18th (5.0) 1998 - 24th (224.5) 1998 - 20th (.067) 1998 - 8th (36.4%) 1997 - 18th (21.6) 1997 - 18th (5.0) 1997 - 28th (229.6) 1997 - 18th (.070) 1997 - 17thT (50.0%) | 2017 - 6th 2016 - 9th 2015 - 24th 2014 - 6th 2013 - 12th 2012 - 12thT 2011 - 3rd 2010 - 3rd 2009 - 3rd 2008 - 3rd 2007 - 22ndT 2006 - 1st 2005 - 10th 2004 - 6th 2003 - 6th 2002 - 19th | (17.9) (18.9) (20.1) (25.1) (18.9) (22.0) (21.5) (16.6) (16.9) (16.3) (15.3) (24.0) (12.6) (18.7) (16.8) (17.6) (22.1) | 2018 - 2nd 2017 - 7th 2016 - 8th 2015 - 13th 2014 - 8th 2013 - 12th 2012 - 10th 2011 - 2nd 2010 - 6th 2009 - 3rd 2008 - 3rd 2007 - 10th 2006 - 1st 2004 - 5th 2003 - 1st 2002 - 10th | (4.8) (5.0) (5.2) (5.4) (5.2) (5.2) (5.2) (4.6) (5.1) (4.9) (4.5) (5.0) (4.5) (4.6) (4.8) (4.4) (5.1) | 2018 - 5th 2017 - 10th 2016 - 9th 2015 - 10th 2014 - 23rd 2013 - 12th 2012 - 17th 2011 - 4th 2010 - 21st 2009 - 8th 2008 - 2nd 2007 - 20th 2006 - 6th 2005 - 8th 2004 - 10th 2003 - 4th 2002 - 26th | (210.0) (213.8) (232.8) (233.6) (248.7) (230.1) (228.1) (196.3) (224.9) (207.3) (179.7) (222.3) (188.2) (184.9) (195.1) (175.3) (224.4) | 2018 - 13th 2017 - 11th 2016 - 24th 2015 - 13th 2014 - 7th 2013 - 11th 2012 - 17th 2011 - 3rd 2010 - 32nd 2009 - 20th 2008 - 14th 2007 - 16th 2006 - 1st 2004 - 12th 2003 - 1st 2002 - 23rd | (.069) (.067) (.051) (.064) (.076) (.068) (.062) (.082) (.043) (.058) (.060) (.061) (.105) (.074) (.072) (.081) (.054) | 2018 - 10thT 2017 - 11th 2016 - 25thT 2015 - 10thT 2014 - 8th 2013 - 23rdT 2012 - 17thT 2011 - 21st 2010 - 17thT 2009 - 6th 2008 - 1st 2007 - 18thT 2006 - 7th 2005 - 5thT 2004 - 2nd 2003 - 3rd 2002 - 29th | (50.0%) (37.5%) (68.8%) (44.4%) (35.7%) (57.1%) (50.0%) (47.6%) (50.0%) (41.2%) (18.8%) (53.8%) (33.3%) (25.0%) (29.4%) (71.4%) |
| 1998 - 16th (20.9) 1998 - 18th (5.0) 1998 - 24th (224.5) 1998 - 20th (.067) 1998 - 8th (36.4%) 1997 - 18th (21.6) 1997 - 18th (5.0) 1997 - 28th (229.6) 1997 - 18th (.070) 1997 - 17thT (50.0%) | 2017 - 6th 2016 - 9th 2015 - 24th 2014 - 6th 2013 - 12th 2012 - 12thT 2011 - 3rd 2010 - 3rd 2009 - 3rd 2008 - 3rd 2007 - 22ndT 2006 - 1st 2005 - 10th 2004 - 6th 2003 - 6th 2002 - 19th 2001 - 4th | (17.9) (18.9) (20.1) (25.1) (18.9) (22.0) (21.5) (16.6) (16.3) (15.3) (24.0) (12.6) (18.7) (16.8) (17.6) (22.1) (16.6) | 2018 - 2nd 2017 - 7th 2016 - 8th 2015 - 13th 2014 - 8th 2013 - 12th 2012 - 10th 2011 - 2nd 2010 - 6th 2009 - 3rd 2008 - 3rd 2007 - 10th 2006 - 1st 2004 - 5th 2003 - 1st 2002 - 10th 2001 - 1st | (4.8) (5.0) (5.2) (5.4) (5.2) (5.2) (5.2) (4.6) (5.1) (4.9) (4.5) (5.0) (4.5) (4.6) (4.8) (4.4) (5.1) (4.4) | 2018 - 5th 2017 - 10th 2016 - 9th 2015 - 10th 2014 - 23rd 2013 - 12th 2012 - 17th 2011 - 4th 2010 - 21st 2009 - 8thT 2008 - 2nd 2007 - 20th 2006 - 6th 2005 - 8th 2004 - 10th 2003 - 4th 2002 - 26th 2001 - 8th | (210.0) (213.8) (232.8) (233.6) (248.7) (230.1) (228.1) (196.3) (224.9) (207.3) (179.7) (222.3) (188.2) (184.9) (195.1) (175.3) (224.4) (189.7) | 2018 - 13th 2017 - 11th 2016 - 24th 2015 - 13th 2014 - 7th 2013 - 11th 2012 - 17th 2011 - 3rd 2010 - 32nd 2009 - 20th 2008 - 14th 2007 - 16th 2006 - 1st 2005 - 11th 2004 - 12th 2003 - 1st 2002 - 23rd 2001 - 9th | (.069) (.067) (.051) (.064) (.076) (.068) (.062) (.082) (.043) (.058) (.060) (.061) (.105) (.074) (.072) (.081) (.054) (.075) | 2018 - 10thT 2017 - 11th 2016 - 25thT 2015 - 10thT 2014 - 8th 2013 - 23rdT 2012 - 17thT 2011 - 21st 2010 - 17thT 2009 - 6th 2008 - 1st 2007 - 18thT 2006 - 7th 2005 - 5thT 2004 - 2nd 2003 - 3rd 2002 - 29th 2001 - 11thT | (50.0%) (37.5%) (68.8%) (44.4%) (35.7%) (57.1%) (50.0%) (47.6%) (50.0%) (41.2%) (18.8%) (53.8%) (39.1%) (33.3%) (25.0%) (29.4%) (71.4%) (40.0%) |
| 1997 - 18th (21.6) 1997 - 18th (5.0) 1997 - 28th (229.6) 1997 - 18th (.070) 1997 - 17thT (50.0%) | 2017 - 6th 2016 - 9th 2015 - 24th 2014 - 6th 2013 - 12th 2012 - 12thT 2011 - 3rd 2010 - 3rd 2009 - 3rd 2008 - 3rd 2007 - 22ndT 2006 - 1st 2005 - 10th 2004 - 6th 2002 - 19th 2001 - 4th 2001 - 1st | (17.9) (18.9) (20.1) (25.1) (18.9) (22.0) (21.5) (16.6) (16.3) (15.3) (24.0) (12.6) (18.7) (16.8) (17.6) (22.1) (16.6) (10.3) | 2018 - 2nd 2017 - 7th 2016 - 8th 2015 - 13th 2014 - 8th 2013 - 12th 2012 - 10th 2011 - 2nd 2010 - 6th 2009 - 3rd 2008 - 3rd 2007 - 10th 2006 - 1st 2005 - 3rd 2004 - 5th 2002 - 10th 2001 - 1st 2001 - 1st 2000 - 2nd | (4.8) (5.0) (5.2) (5.4) (5.2) (5.2) (5.2) (4.6) (5.1) (4.9) (4.5) (5.0) (4.5) (4.6) (4.4) (5.1) (4.4) (4.3) | 2018 - 5th 2017 - 10th 2016 - 9th 2015 - 10th 2014 - 23rd 2013 - 12th 2012 - 17th 2011 - 4th 2010 - 21st 2009 - 8thT 2008 - 2nd 2007 - 20th 2006 - 6th 2005 - 8th 2004 - 10th 2003 - 4th 2002 - 26th 2001 - 8th 2001 - 8th | (210.0) (213.8) (232.8) (233.6) (248.7) (230.1) (228.1) (196.3) (224.9) (207.3) (179.7) (222.3) (188.2) (184.9) (195.1) (175.3) (224.4) (189.7) (187.3) | 2018 - 13th 2017 - 11th 2016 - 24th 2015 - 13th 2014 - 7th 2013 - 11th 2012 - 17th 2011 - 3rd 2010 - 32nd 2009 - 20th 2008 - 14th 2007 - 16th 2006 - 1st 2005 - 11th 2004 - 12th 2003 - 1st 2002 - 23rd 2001 - 9th 2000 - 22nd | (.069) (.067) (.051) (.064) (.076) (.068) (.062) (.082) (.043) (.058) (.060) (.061) (.105) (.074) (.072) (.081) (.054) (.075) (.062) | 2018 - 10thT 2017 - 11th 2016 - 25thT 2015 - 10thT 2014 - 8th 2013 - 23rdT 2012 - 17thT 2011 - 21st 2010 - 17thT 2009 - 6th 2008 - 1st 2007 - 18thT 2006 - 7th 2005 - 5thT 2004 - 2nd 2003 - 3rd 2002 - 29th 2001 - 11thT 2000 - 4th | (50.0%) (37.5%) (68.8%) (44.4%) (35.7%) (57.1%) (50.0%) (47.6%) (50.0%) (41.2%) (18.8%) (53.8%) (39.1%) (33.3%) (25.0%) (29.4%) (71.4%) (40.0%) (21.1%) |
| 1997 - 18th (21.6) 1997 - 18th (5.0) 1997 - 28th (229.6) 1997 - 18th (.070) 1997 - 17thT (50.0%) | 2017 - 6th 2016 - 9th 2015 - 24th 2014 - 6th 2013 - 12th 2012 - 12thT 2011 - 3rd 2010 - 3rd 2009 - 3rd 2008 - 3rd 2007 - 22ndT 2006 - 1st 2005 - 10th 2004 - 6th 2002 - 19th 2001 - 4th 2000 - 1st 1999 - 6th | (17.9) (18.9) (20.1) (25.1) (18.9) (22.0) (21.5) (16.6) (16.3) (15.3) (24.0) (12.6) (18.7) (16.8) (17.6) (22.1) (16.6) (10.3) | 2018 - 2nd 2017 - 7th 2016 - 8th 2015 - 13th 2014 - 8th 2013 - 12th 2012 - 10th 2011 - 2nd 2010 - 6th 2009 - 3rd 2008 - 3rd 2007 - 10th 2006 - 1st 2005 - 3rd 2004 - 5th 2003 - 1st 2001 - 1st 2001 - 1st 2000 - 2nd 1999 - 1st | (4.8) (5.0) (5.2) (5.4) (5.2) (5.2) (5.2) (4.6) (5.1) (4.9) (4.5) (5.0) (4.5) (4.6) (4.4) (5.1) (4.4) (4.3) | 2018 - 5th 2017 - 10th 2016 - 9th 2015 - 10th 2014 - 23rd 2013 - 12th 2012 - 17th 2011 - 4th 2010 - 21st 2009 - 8thT 2008 - 2nd 2007 - 20th 2006 - 6th 2005 - 8th 2004 - 10th 2003 - 4th 2002 - 26th 2001 - 8th 2001 - 8th | (210.0) (213.8) (232.8) (233.6) (248.7) (230.1) (228.1) (196.3) (224.9) (207.3) (179.7) (222.3) (188.2) (184.9) (195.1) (175.3) (224.4) (189.7) (187.3) | 2018 - 13th 2017 - 11th 2016 - 24th 2015 - 13th 2014 - 7th 2013 - 11th 2012 - 17th 2011 - 3rd 2010 - 32nd 2009 - 20th 2008 - 14th 2007 - 16th 2006 - 1st 2005 - 11th 2004 - 12th 2003 - 1st 2002 - 23rd 2001 - 9th 2000 - 22nd | (.069) (.067) (.051) (.064) (.076) (.068) (.062) (.082) (.043) (.058) (.060) (.061) (.105) (.074) (.072) (.081) (.054) (.075) (.062) | 2018 - 10thT 2017 - 11th 2016 - 25thT 2015 - 10thT 2014 - 8th 2013 - 23rdT 2012 - 17thT 2011 - 21st 2010 - 17thT 2009 - 6th 2008 - 1st 2007 - 18thT 2006 - 7th 2005 - 5thT 2004 - 2nd 2003 - 3rd 2002 - 29th 2001 - 11thT 2000 - 4th 1999 - 19th | (50.0%) (37.5%) (68.8%) (44.4%) (35.7%) (57.1%) (50.0%) (47.6%) (50.0%) (41.2%) (18.8%) (53.8%) (39.1%) (33.3%) (25.0%) (29.4%) (71.4%) (40.0%) (21.1%) |
| | 2017 - 6th 2016 - 9th 2015 - 24th 2014 - 6th 2013 - 12th 2012 - 12thT 2011 - 3rd 2010 - 3rd 2009 - 3rd 2008 - 3rd 2007 - 22ndT 2006 - 1st 2005 - 10th 2004 - 6th 2002 - 19th 2001 - 4th 2000 - 1st 1999 - 6th | (17.9) (18.9) (20.1) (25.1) (18.9) (22.0) (21.5) (16.6) (16.3) (15.3) (24.0) (12.6) (18.7) (16.8) (17.6) (22.1) (16.6) (10.3) (17.3) | 2018 - 2nd 2017 - 7th 2016 - 8th 2015 - 13th 2014 - 8th 2013 - 12th 2012 - 10th 2011 - 2nd 2010 - 6th 2009 - 3rd 2008 - 3rd 2007 - 10th 2006 - 1st 2005 - 3rd 2004 - 5th 2003 - 1st 2001 - 1st 2001 - 1st 2000 - 2nd 1999 - 1st | (4.8) (5.0) (5.2) (5.4) (5.2) (5.2) (5.2) (4.6) (5.1) (4.5) (4.5) (4.5) (4.6) (4.8) (4.4) (5.1) (4.4) (4.3) (4.1) | 2018 - 5th 2017 - 10th 2016 - 9th 2015 - 10th 2014 - 23rd 2013 - 12th 2012 - 17th 2011 - 4th 2010 - 21st 2009 - 8th 2008 - 2nd 2007 - 20th 2006 - 6th 2005 - 8th 2004 - 10th 2003 - 4th 2001 - 8th 2000 - 8th 1999 - 6th | (210.0) (213.8) (232.8) (233.6) (248.7) (230.1) (196.3) (224.9) (207.3) (179.7) (222.3) (188.2) (184.9) (195.1) (175.3) (224.4) (189.7) (187.3) (186.9) | 2018 - 13th 2017 - 11th 2016 - 24th 2015 - 13th 2014 - 7th 2013 - 11th 2012 - 17th 2011 - 3rd 2010 - 32nd 2009 - 20th 2008 - 14th 2007 - 16th 2006 - 1st 2005 - 11th 2004 - 12th 2003 - 1st 2002 - 23rd 2001 - 9th 2000 - 22nd 1999 - 9th | (.069) (.067) (.051) (.064) (.076) (.068) (.062) (.082) (.043) (.058) (.060) (.061) (.105) (.074) (.072) (.081) (.075) (.062) (.062) | 2018 - 10thT 2017 - 11th 2016 - 25thT 2015 - 10thT 2014 - 8th 2013 - 23rdT 2012 - 17thT 2011 - 21st 2010 - 17thT 2009 - 6th 2008 - 1st 2007 - 18thT 2006 - 7th 2005 - 5thT 2004 - 2nd 2003 - 3rd 2002 - 29th 2001 - 11thT 2000 - 4th 1999 - 19th | (50.0%) (37.5%) (68.8%) (44.4%) (35.7%) (57.1%) (50.0%) (47.6%) (50.0%) (41.2%) (18.8%) (53.8%) (39.1%) (33.3%) (25.0%) (29.4%) (71.4%) (40.0%) (21.1%) |
| | 2017 - 6th 2016 - 9th 2015 - 24th 2014 - 6th 2013 - 12th 2012 - 12thT 2011 - 3rd 2010 - 3rd 2009 - 3rd 2008 - 3rd 2007 - 22ndT 2006 - 1st 2005 - 10th 2004 - 6th 2003 - 6th 2001 - 4th 2000 - 1st 1999 - 6th 1998 - 16th | (17.9) (18.9) (20.1) (25.1) (18.9) (22.0) (21.5) (16.6) (16.3) (15.3) (24.0) (12.6) (18.7) (16.8) (17.6) (22.1) (16.6) (10.3) (17.3) (20.9) | 2018 - 2nd 2017 - 7th 2016 - 8th 2015 - 13th 2014 - 8th 2013 - 12th 2012 - 10th 2011 - 2nd 2010 - 6th 2009 - 3rd 2008 - 3rd 2008 - 3rd 2007 - 10th 2006 - 1st 2005 - 3rd 2004 - 5th 2003 - 1st 2002 - 10th 2001 - 1st 2000 - 2nd 1999 - 1st 1998 - 18th | (4.8) (5.0) (5.2) (5.4) (5.2) (5.2) (5.2) (4.6) (5.1) (4.5) (4.5) (4.6) (4.8) (4.4) (5.1) (4.4) (4.3) (4.1) (5.0) | 2018 - 5th 2017 - 10th 2016 - 9th 2015 - 10th 2014 - 23rd 2013 - 12th 2012 - 17th 2011 - 4th 2010 - 21st 2009 - 8th 2008 - 2nd 2007 - 20th 2006 - 6th 2005 - 8th 2004 - 10th 2003 - 4th 2002 - 26th 2001 - 8th 2000 - 8th 1999 - 6th 1998 - 24th | (210.0) (213.8) (232.8) (233.6) (248.7) (230.1) (196.3) (224.9) (207.3) (179.7) (222.3) (188.2) (184.9) (195.1) (175.3) (224.4) (189.7) (187.3) (186.9) (224.5) | 2018 - 13th 2017 - 11th 2016 - 24th 2015 - 13th 2014 - 7th 2013 - 11th 2012 - 17th 2011 - 3rd 2010 - 32nd 2009 - 20th 2008 - 14th 2007 - 16th 2006 - 1st 2005 - 11th 2004 - 12th 2003 - 1st 2002 - 23rd 2001 - 9th 2000 - 22nd 1999 - 9th 1998 - 20th | (.069) (.067) (.051) (.064) (.076) (.068) (.062) (.082) (.043) (.058) (.060) (.061) (.105) (.074) (.072) (.081) (.054) (.075) (.062) (.076) (.067) | 2018 - 10thT 2017 - 11th 2016 - 25thT 2015 - 10thT 2014 - 8th 2013 - 23rdT 2012 - 17thT 2011 - 21st 2010 - 17thT 2009 - 6th 2008 - 1st 2007 - 18thT 2006 - 7th 2005 - 5thT 2004 - 2nd 2003 - 3rd 2002 - 29th 2001 - 11thT 2000 - 4th 1999 - 19th 1998 - 8th | (50.0%) (37.5%) (68.8%) (44.4%) (35.7%) (57.1%) (50.0%) (47.6%) (50.0%) (41.2%) (18.8%) (53.8%) (39.1%) (25.0%) (29.4%) (71.4%) (40.0%) (21.1%) (46.7%) (36.4%) |

ALL-TIME RANKINGS: DEFENSE

| GROSS PUN | | RED ZONE T | | RUSHING YA | | PASS YARD | - |
|----------------------------|------------------|----------------------------|----------------|---------------------------|---------|-----------------------------|---------|
| 2022 - 18th | (46.8) | 2022 - 3rd | (46.4%) | 2022 - 3rd | (92.1) | 2022 - 21st | (7.2) |
| 2021 - 17th | (45.6) | 2021 - 12th | (54.0%) | 2021 - 1st | (84.5) | 2021 - 32nd | (8.0) |
| 2020 - 26th | (46.5) | 2020 - 18th | (62.2%) | 2020 - 8th | (108.8) | 2020 - 2nd | (6.4) |
| 2019 - 27th | (46.7) | 2019 - 3rd | (47.7%) | 2019 - 5th | (93.4) | 2019 - 4th | (6.6) |
| 2018 - 8th | (43.7) | 2018 - 24th | (63.4%) | 2018 - 4th | (82.9) | 2018 - 3rd | (6.3) |
| 2017 - 9th | (44.6) | 2017 - 11th | (48.9%) | 2017 - 15th | (111.3) | 2017 - 4th | (6.5) |
| 2016 - 13th | (44.9) | 2016 - 18th | (55.3%) | 2016 - 5th | (89.4) | 2016 - 9th | (6.8) |
| 2015 - 24th | (45.9) | 2015 - 11th | (53.2%) | 2015 - 12th | (103.8) | 2015 - 17th | (7.3) |
| 2014 - 26th | (45.9) | 2014 - 2nd | (42.6%) | 2014 - 4th | (88.3) | 2014 - 17th | (7.3) |
| 2013 - 22nd | (45.8) | 2013 - 7th | (48.8%) | 2013 - 11th | (105.4) | 2013 - 16th | (7.1) |
| 2012 - 26th | (46.2) | 2012 - 2nd | (43.4%) | 2012 - 20th | (122.8) | 2012 - 17th | (7.0) |
| 2011 - 8th | (43.6) | 2011 - 1st | (38.1%) | 2011 - 2nd | (92.6) | 2011 - 3rd | (6.4) |
| 2010 - 17th | (43.5) | 2010 - 5th | (42.5%) | 2010 - 5th | (93.9) | 2010 - 2nd | (6.4) |
| 2009 - 13th | (43.4) | 2009 - 4th | (41.9%) | 2009 - 5th | (93.3) | 2009 - 10th | (6.7) |
| 2008 - 9th | (42.8) | 2008 - 2nd | (35.9%) | 2008 - 3rd | (81.4) | 2008 - 2nd | (5.9) |
| 2007 - 17th | (43.1) | 2007 - 3rd | (42.3%) | 2007 - 2nd | (79.3) | 2007 - 30th | (7.6) |
| 2006 - 29th | (44.9) | 2006 - 1st | (33.3%) | 2006 - 2nd | (75.9) | 2006 - 15th | (6.7) |
| 2005 - 7th | (40.5) | 2005 - 5th | (45.2%) | 2005 - 9th | (99.4) | 2005 - 2nd | (6.2) |
| 2004 - 3rd | (40.1) | 2004 - 2nd | (40.0%) | 2004 - 8thT | (105.1) | 2004 - 10th | (6.8) |
| 2004 - 9th | (40.1) | 2004 211d 2003 - 13th | (48.5%) | 2003 - 6th | (96.0) | 2003 - 4th | (6.0) |
| 2002 - 14th | (42.5) | 2003 - 13th | (47.2%) | 2003 - 0th 2002 - 13th | (110.1) | 2003 - 4th 2002 - 16th | (6.7) |
| 2002 - 14th | (42.3) | 2002 - 3th | (39.0%) | 2002 - 13th | (88.2) | 2002 - 10th | (6.7) |
| 2000 - 31st | (44.5) | 2001 - 4111 2000 - 2nd | (29.6%) | 2000 - 1st | (60.6) | | |
| | | | | 1999 - 2nd | (76.9) | 2000 - 5th | (6.0) |
| 1999 - 21st | (42.9) | 1999 - 16th | (47.6%) | | | 1999 - 1st | (5.5) |
| 1998 - 10th | (42.5) | 1998 - 13th | (48.7%) | 1998 - 16th | (106.6) | 1998 - 23rd | (7.2) |
| 1997 - 25th | (44.0) | 1997 - 17th | (52.1%) | 1997 - 10th | (105.6) | 1997 - 22nd | (7.1) |
| 1996 - 13th | (42.4) | 1996 - 24th | (56.7%) | 1996 - 23rd | (120.0) | 1996 - 28th | (7.7) |
| 1ST DOWNS | S/GM | PUNT RETUR | N AVG | NET PUNTIN | NG AVG | FIELD GOA | I PCT |
| 2022 - 11th | (19.0) | 2022 - 5th | (6.8) | 2022 - 20th | (41.6) | 2022 - 10th | (81.6%) |
| 2021 - 16th | (20.0) | 2021 - 7th | (7.4) | 2021 - 13th | (39.6) | 2021 - 3rd | (75.0%) |
| 2020 - 16th | (21.7) | 2020 - 4th | (5.7) | 2020 - 17th | (40.6) | 2020 - 1st | (66.7%) |
| 2019 - 2nd | (17.3) | 2019 - 29th | (9.5) | 2019 - 26th | (42.3) | 2019 - 25th | (87.1%) |
| 2018 - 2nd | (17.9) | 2018 - 25th | (10.2) | 2018 - 9th | (38.2) | 2018 - 6th | (76.9%) |
| 2017 - 9th | (18.5) | 2017 - 20th | (8.1) | 2017 - 11th | (40.2) | 2017 - 14thT | (84.8%) |
| 2016 - 3rdT | (18.4) | 2016 - 29th | (11.4) | 2016 - 15th | (40.0) | 2016 - 4th | (72.7%) |
| 2015 - 12th | (19.4) | 2015 - 2nd | (5.0) | 2015 - 12th | (39.1) | 2015 - 14thT | (83.3%) |
| 2014 - 14thT | (19.4) | 2014 - 9th | (7.2) | 2014 - 20th | (40.0) | 2013 - 14th | (83.3%) |
| 2013 - 6thT | (17.8) | 2013 - 17th | (9.1) | 2013 - 4th | (37.5) | 2014 - 10th | (91.4%) |
| 2012 - 21stT | (20.4) | 2012 - 7th | (7.8) | 2012 - 27th | (41.2) | 2012 - 32nd | (94.9%) |
| 2012 - 213t1 2011 - 4th | (16.8) | 2012 - 7th | (11.9) | 2012 - 27th | (38.4) | 2012 - 3211d 2011 - 29th | (90.3%) |
| 2010 - 10thT | (17.7) | 2010 - 11th | (8.1) | 2010 - 27th | (39.1) | 2011 - 23th 2010 - 19th | (84.4%) |
| 2009 - 7thT | (17.7) | 2009 - 10th | (7.6) | 2009 - 11th | (33.1) | 2009 - 30th | (88.9%) |
| 2008 - 1st | (17.3) | 2003 - 10th | (6.4) | 2008 - 11th | (36.6) | 2008 - 30th | (95.5%) |
| 2006 - 1St 2007 - 2ndT | (14.3) | 2006 - 0111 2007 - 21st | | 2006 - 11th | (30.0) | | (86.0%) |
| 2007 - 21101 2006 - 1st | | 2007 - 21st 2006 - 20th | (9.9) (9.2) | | (37.4) | 2007 - 21st 2006 - 8th | (73.9%) |
| | (14.8) | | | 2006 - 28th | | | |
| 2005 - 10th | (17.3) | 2005 - 22nd | (8.7) | 2005 - 1st | (33.0) | 2005 - 31st | (93.5%) |
| 2004 - 6th | (17.1) (15.5) | 2004 - 14th | (7.8) | 2004 - 3rd | (33.1) | 2004 - 17th | (83.9%) |
| 2003 - 3rd | (15.5) | 2003 - 10th | (8.4) | 2003 - 13th | (34.0) | 2003 - 30th | (90.3%) |
| 2002 - 23rd | (19.8) | 2002 - 24th | (11.8) | 2002 - 10th | (32.8) | 2002 - 29thT | (87.9%) |
| 2001 - 3rdT | (16.4) | 2001 - 3rd | (5.5) | 2001 - 4th | (33.6) | 2001 - 2nd | (57.6%) |
| 2000 - 2nd | (13.5) | 2000 - 13th | (9.3) | 2000 - 5th | (33.1) | 2000 - 9th | (83.3%) |
| 1999 - 5thT | (16.2) | 1999 - 25th | (10.9) | 1999 - 29th | (36.9) | 1999 - 11thT | (76.0%) |
| 1998 - 17th | (18.6) | 1998 - 4th | (7.1) | 1998 - 2nd | (33.6) | 1998 - 25thT | (86.7%) |
| 1997 - 23rd | (19.1) | 1997 - 11th | (8.7) | 1997 - 11th | (35.5) | 1997 - 6th | (70.6%) |
| 1996 - 29th | (21.9) | 1996 - 16th | (10.1) | 1996 - 16th | (35.6) | 1996 - 27th | (90.3%) |

YEAR-BY-YEAR TOTALS & RANKINGS

| | | | | OLLEN9E | | |
|--|---|---|--|--|--|---|
| YEAR | TOTAL PLAYS | 1ST DOWNS | NET RUSH YDS LEAGUE RANK | NET PASS YDS LEAGUE RANK | TOTAL NET YDS LEAGUE RANK | TOTAL POINTS |
| 1996 | 1,024 | 338 | 1,745 14 | 3,978 2 | 5,723 3 | 371 |
| 1997 | 1,043 | 292 | 1,589 22 | 3,7025 | 5,291 9 | 326 |
| | • | | | | | |
| 1998 | 926 | 243 | 1,62920 | 2,869 | 4,498 26 | 269 |
| 1999 | 1,033 | 259 | 1,754 16 | 3,024 25 | 4,778 24 | 324 |
| 2000 | 1,058 | 288 | 2,199 5 | 2,815 22 | 5,014 16 | 333 |
| 2001 | 1,080 | 299 | 1,810 11 | 3,314 16 | 5,124 14 | 303 |
| 2002 | 947 | 261 | 1,792 16 | 2,847 27 | 4,639 26 | 316 |
| 2003 | 1,009 | 259 | 2,6741 | 2,255 | 4,929 21 | 391 |
| | | | | | | |
| 2004 | 991 | 260 | 2,0639 | 2,312 31 | 4,375 31 | 317 |
| 2005 | 1,056 | 286 | 1,605 21 | 3,088 22 | 4,693 24 | 265 |
| 2006 | 1,017 | 282 | 1,637 25 | 3,435 11 | 5,072 17 | 353 |
| 2007 | 1,042 | 291 | 1,797 16 | 3,035 23 | 4,832 22 | 275 |
| 2008 | 1,058 | 300 | 2,376 4 | 2,808 | 5,184 18 | 385 |
| 2009 | 1,014 | 320 | 2,2005 | 3,41918 | 5,619 13 | 391 |
| 2010 | 1,018 | 303 | 1,83114 | 3,335 | 5,166 22 | 357 |
| | | | | | | |
| 2011 | 1,036 | 312 | 1,996 10 | 3,423 19 | 5,419 15 | 378 |
| 2012 | 1,042 | 314 | 1,901 11 | 3,739 15 | 5,640 16 | 398 |
| 2013 | 1,090 | 295 | 1,328 30 | 3,590 18 | 4,918 29 | 320 |
| 2014 | 1,022 | 345 | 2,019 8 | 3,819 13 | 5,838 12 | 409 |
| 2015 | 1,083 | 323 | 1,478 26 | 4,271 8 | 5,749 14 | 328 |
| 2016 | 1,079 | 316 | 1,46328 | 4,10012 | 5,563 17 | 343 |
| | | | | | | |
| 2017 | 1,054 | 311 | 1,856 11 | 3,030 29 | 4,886 27 | 395 |
| 2018 | 1,135 | 367 | 2,4412 | 3,558 22 | 5,999 9 | 389 |
| 2019 | 1,064 | 386 | 3,296* 1 | 3,225 27 | 6,521 2 | 531 |
| 2020 | 993 | 327 | 3,071 1 | 2,739 32 | 5,810 19 | 468 |
| 2021 | 1,185 | 394 | 2,479 3 | 3,961 13 | 6,440 6 | 387 |
| 2022 | 1,052 | 337 | 2,720 2 | 3,040 28 | 5,760 16 | 350 |
| | ., | | _, | 5,5 1511111111111111 | -, | |
| | | | | | | |
| | | | | DEFENSE | | |
| VEAD | TOTAL DIAVO | 40T DOM/NO | NET DUCH VDC - LEAGUE DANK | DEFENSE LEAGUE BANK | TOTAL NET VDC . LEAGUE DANK | TOTAL POINTS |
| | TOTAL PLAYS | | NET RUSH YDS LEAGUE RANK | NET PASS YDS LEAGUE RANK | TOTAL NET YDS LEAGUE RANK | |
| 1996 | 1,075 | 351 | 1,920 23 | NET PASS YDS LEAGUE RANK 3,96930 | 5,889 30 | 441 |
| 1996 1997 | | 351 306 | 1,920 23 1,690 10 | NET PASS YDS LEAGUE RANK 3,969 | 5,889 30 5,363 25 | 441 345 |
| 1996 | 1,075 | 351 | 1,920 23 1,690 10 | NET PASS YDS LEAGUE RANK 3,969 | 5,889 30 | 441 |
| 1996 1997 1998 | 1,075 1,068 1,050 | 351 306 298 | 1,92023 1,69010 1,70516 | NET PASS YDS LEAGUE RANK 3,969 | 5,889 30 5,363 25 5,297 22 | 441 345 335 |
| 1996 1997 1998 1999 | 1,075 1,068 1,050 1,040 | 351 306 298 260 | 1,920 | NET PASS YDS LEAGUE RANK 3,969 | 5,889 30 5,363 25 5,297 22 4,222 2 | 441 345 335 277 |
| 1996 1997 1998 1999 2000 | 1,075 1,068 1,050 1,040 924 | 351 306 298 260 216 | 1,920 | NET PASS YDS LEAGUE RANK 3,969 | 5,889 30 5,363 25 5,297 22 4,222 2 30 30 25 2 4,227 2 3,967 2 | 441 345 335 277 165 * |
| 1996 1997 1998 1999 2000 2001 | 1,075 1,068 1,050 1,040 924 1,010 | 351 306 298 260 216 262 | 1,920 | NET PASS YDS LEAGUE RANK 3,969 | 5,889 30 5,363 25 5,297 22 4,222 2 3,967 2 4,446 2 | 441 345 335 277 165* 265 |
| 1996 1997 1998 1999 2000 2001 2002 | 1,075 1,068 1,050 1,040 924 1,010 1,077 | 351 306 298 260 216 262 316 | 1,920. 23 1,690. 10 1,705. 16 1,231. 2 970. 1 1,411. 4 1,762. 13 | NET PASS YDS LEAGUE RANK 3,969 | 5,889 30 5,363 25 5,297 22 4,222 2 30 20 4,222 2 4,446 2 5,353 22 | 441 345 335 277 165* 265 354 |
| 1996 1997 1998 1999 2000 2001 2002 2003 | 1,075 1,068 1,050 1,040 924 1,010 1,077 1,026 | 351 306 298 260 216 262 316 248 | 1,920. 23 1,690. 10 1,705. 16 1,231. 2 970. 1 1,411. 4 1,762. 13 1,536. 6 | NET PASS YDS LEAGUE RANK 3,969 | 5,889 30 5,363 25 5,297 22 4,222 2 3,967 2 4,446 2 5,353 22 4,341 3 | 441 345 335 277 165* 265 354 281 |
| 1996 1997 1998 1999 2000 2001 2002 2003 2004 | 1,075 1,068 1,050 1,040 924 1,010 1,077 1,026 1,009 | 351 306 298 260 216 262 316 248 273 | 1,920. 23 1,690. 10 1,705. 16 1,231. 2 970. 1 1,411. 4 1,762. 13 1,536. 6 1,681. 8T | NET PASS YDS LEAGUE RANK 3,969 | 5,889 30 5,363 25 5,297 22 4,222 2 3,967 2 4,446 2 5,353 22 4,341 3 4,803 6 | 441 345 335 277 165* 265 354 281 268 |
| 1996 1997 1998 1999 2000 2001 2002 2003 2004 2005 | 1,075 1,068 1,050 1,040 924 1,010 1,077 1,026 1,009 998 | 351 306 298 260 216 262 316 248 273 277 | 1,920. 23 1,690. 10 1,705. 16 1,231. 2 970. 1 1,411. 4 1,762. 13 1,536. 6 1,681. 8T 1,591. 9 | NET PASS YDS LEAGUE RANK 3,969 | 5,889 30 5,363 25 5,297 22 4,222 2 3,967 2 4,446 2 5,353 22 4,341 3 4,803 6 4,555 5 | 441 345 335 277 165* 265 354 281 268 299 |
| 1996 1997 1998 1999 2000 2001 2002 2003 2004 | 1,075 1,068 1,050 1,040 924 1,010 1,077 1,026 1,009 | 351 306 298 260 216 262 316 248 273 | 1,920. 23 1,690. 10 1,705. 16 1,231. 2 970. 1 1,411. 4 1,762. 13 1,536. 6 1,681. 8T | NET PASS YDS LEAGUE RANK 3,969 | 5,889 30 5,363 25 5,297 22 4,222 2 3,967 2 4,446 2 5,353 22 4,341 3 4,803 6 | 441 345 335 277 165* 265 354 281 268 |
| 1996 1997 1998 1999 2000 2001 2002 2003 2004 2005 2006 | 1,075 1,068 1,050 1,040 924 1,010 1,077 1,026 1,009 998 | 351 306 298 260 216 262 316 248 273 277 236 | 1,920. 23 1,690. 10 1,705. 16 1,231. 2 970. 1 1,411. 4 1,762. 13 1,536. 6 1,681. 8T 1,591. 9 1,214. 2 | NET PASS YDS LEAGUE RANK 3,969 30 3,673 28 3,592 24 2,991 6 2,997 8 3,035 8 3,591 26 2,805 4 3,122 10 2,964 .8 3,011 6 | 5,889 30 5,363 25 5,297 22 4,222 2 3,967 2 4,446 2 5,353 22 4,341 3 4,803 6 4,555 5 | 441 345 335 277 165* 265 354 281 268 299 201 |
| 1996 1997 1998 1999 2000 2001 2002 2003 2004 2005 2006 2007 | 1,075 1,068 1,050 1,040 924 1,010 1,077 1,026 1,009 998 936 968 | 351 306 298 260 216 262 316 248 273 277 236 258 | 1,920. 23 1,690. 10 1,705. 16 1,231. 2 970. 1 1,411. 4 1,762. 13 1,536. 6 1,681. 8T 1,591. 9 1,214. 2 1,268. 2 | NET PASS YDS LEAGUE RANK 3,969. 30 3,673. 28 3,592. 24 2,991. 6 2,997. 8 3,035. 8 3,591. 26 2,805. 4 3,122. 10 2,964. .8 3,011. .6 3,557. 20 | 5,889 30 5,363 25 5,297 22 4,222 2 3,967 2 4,446 2 5,353 22 4,341 3 4,803 6 4,555 5 4,225 1 4,825 6 | 441 345 335 277 165* 265 354 281 268 299 201 384 |
| 1996 1997 1998 1999 2000 2001 2002 2003 2004 2005 2006 2007 2008 | 1,075 1,068 1,050 1,040 924 1,010 1,077 1,026 1,009 998 936 968 928 | 351 306 298 260 216 262 316 248 273 277 236 258 228 | 1,920. 23 1,690. 10 1,705. 16 1,231. 2 970. 1 1,411. 4 1,762. 13 1,536. 6 1,681. 8T 1,591. 9 1,214. 2 1,268. 2 1,302. 3 | NET PASS YDS LEAGUE RANK 3,969 | 5,889 30 5,363 25 5,297 22 4,222 2 3,967 2 4,446 2 5,353 22 4,341 3 4,803 6 4,555 5 4,225 1 4,825 6 4,177 2 | 441 345 335 277 165* 265 354 281 268 299 201 384 244 |
| 1996 1997 1998 1999 2000 2001 2002 2003 2004 2005 2006 2007 2008 2009 | 1,075 1,068 1,050 1,040 924 1,010 1,077 1,026 1,009 998 936 968 928 991 | 351 306 298 260 216 262 316 248 273 277 236 258 228 280 | 1,920. 23 1,690. 10 1,705. 16 1,231. 2 970. 1 1,411. 4 1,762. 13 1,536. 6 1,681. 8T 1,591. 9 1,214. 2 1,268. 2 1,302. 3 1,492. 5 | NET PASS YDS LEAGUE RANK 3,969. 30 3,673. 28 3,592. 24 2,991. 6 2,997. 8 3,035. 8 3,591. 26 2,805. 4 3,122. 10 2,964. .8 3,011. .6 3,557. 20 2,875. .2 3,316. 8T | 5,889 30 5,363 25 5,297 22 4,222 2 3,967 2 4,446 2 5,353 22 4,341 3 4,803 6 4,555 5 4,225 1 4,825 6 4,177 2 4,808 3 | 441 345 335 277 165* 265 354 281 268 299 201 384 244 |
| 1996 1997 1998 1999 2000 2001 2002 2003 2004 2005 2006 2007 2008 2009 2010 | 1,075 1,068 1,050 1,040 924 1,010 1,077 1,026 1,009 998 936 968 928 991 1,007 | 351 306 298 260 216 262 316 248 273 277 236 258 228 280 284 | 1,920. 23 1,690. 10 1,705. 16 1,231. 2 970. 1 1,411. 4 1,762. 13 1,536. 6 1,681. 8T 1,591. 9 1,214. 2 1,268. 2 1,302. 3 1,492. 5 1,503. 5 | NET PASS YDS LEAGUE RANK 3,969. 30 3,673. 28 3,592. 24 2,991. 6 2,997. 8 3,035. 8 3,591. 26 2,805. 4 3,122. 10 2,964. .8 3,011. .6 3,557. 20 2,875. .2 3,316. 8T 3,599. 21 | 5,889 30 5,363 25 5,297 22 4,222 2 3,967 2 4,446 2 5,353 22 4,341 3 4,803 6 4,555 5 4,225 1 4,825 6 4,177 2 4,808 3 5,102 10 | 441 345 335 277 165* 265 354 281 268 299 201 384 244 261 |
| 1996 1997 1998 1999 2000 2001 2002 2003 2004 2005 2006 2007 2008 2009 2010 2011 | 1,075 1,068 1,050 1,040 924 1,010 1,077 1,026 1,009 998 936 968 928 991 1,007 1,002 | 351 306 298 260 216 262 316 248 273 277 236 258 228 280 284 269 | 1,920. 23 1,690. 10 1,705. 16 1,231. 2 970. 1 1,411. 4 1,762. 13 1,536. 6 1,681. 8T 1,591. 9 1,214. 2 1,268. 2 1,302. 3 1,492. 5 1,503. 5 1,482. 2 | NET PASS YDS LEAGUE RANK 3,969. 30 3,673. 28 3,592. 24 2,991. 6 2,997. 8 3,035. 8 3,591. 26 2,805. 4 3,122. 10 2,964. .8 3,011. .6 3,557. 20 2,875. .2 3,316. .8T 3,599. .21 3,140. .4 | 5,889 30 5,363 25 5,297 22 4,222 2 3,967 2 4,446 2 5,353 22 4,341 3 4,803 6 4,555 5 4,225 1 4,825 6 4,177 2 4,808 3 5,102 10 4,622 3 | 441 345 335 277 165* 265 354 281 268 299 201 384 244 261 270 266 |
| 1996 1997 1998 1999 2000 2001 2002 2003 2004 2005 2006 2007 2008 2009 2010 2011 2012 | 1,075 1,068 1,050 1,040 924 1,010 1,077 1,026 1,009 998 936 968 928 991 1,007 1,002 1,086 | 351 306 298 260 216 262 316 248 273 277 236 258 228 280 284 269 326 | 1,920. 23 1,690. 10 1,705. 16 1,231. 2 970. 1 1,411. 4 1,762. 13 1,536. 6 1,681. 8T 1,591. 9 1,214. 2 1,268. 2 1,302. 3 1,492. 5 1,503. 5 1,482. 2 1,965. 20 | NET PASS YDS LEAGUE RANK 3,969 | 5,889 30 5,363 25 5,297 22 4,222 2 3,967 2 4,446 2 5,353 22 4,341 3 4,803 6 4,555 5 4,225 1 4,825 6 4,177 2 4,808 3 5,102 10 4,622 3 5,615 17 | 441 345 335 277 165* 265 354 281 268 299 201 384 244 261 270 266 344 |
| 1996 1997 1998 1999 2000 2001 2002 2003 2004 2005 2006 2007 2008 2009 2010 2011 2012 2013 | 1,075 1,068 1,050 1,040 924 1,010 1,077 1,026 1,009 998 936 968 928 991 1,007 1,002 1,086 1,032 | 351 306 298 260 216 262 316 248 273 277 236 258 228 280 284 269 326 284 | 1,920. 23 1,690. 10 1,705. 16 1,231. 2 970. 1 1,411. 4 1,762. 13 1,536. 6 1,681. 8T 1,591. 9 1,214. 2 1,268. 2 1,302. 3 1,492. 5 1,503. 5 1,482. 2 1,965. 20 1,687. 11 | NET PASS YDS LEAGUE RANK 3,969 | 5,889 30 5,363 25 5,297 22 4,222 2 3,967 2 4,446 2 5,353 22 4,341 3 4,803 6 4,555 5 4,225 1 4,825 6 4,177 2 4,808 3 5,102 10 4,622 3 5,615 17 5,368 12 | 441 345 335 277 165* 265 354 281 268 299 201 384 244 261 270 266 344 352 |
| 1996 1997 1998 1999 2000 2001 2002 2003 2004 2005 2006 2007 2008 2009 2010 2011 2012 | 1,075 1,068 1,050 1,040 924 1,010 1,077 1,026 1,009 998 936 968 928 991 1,007 1,002 1,086 | 351 306 298 260 216 262 316 248 273 277 236 258 228 280 284 269 326 | 1,920. 23 1,690. 10 1,705. 16 1,231. 2 970. 1 1,411. 4 1,762. 13 1,536. 6 1,681. 8T 1,591. 9 1,214. 2 1,268. 2 1,302. 3 1,492. 5 1,503. 5 1,482. 2 1,965. 20 1,687. 11 1,412. 4 | NET PASS YDS LEAGUE RANK 3,969 | 5,889 30 5,363 25 5,297 22 4,222 2 3,967 2 4,446 2 5,353 22 4,341 3 4,803 6 4,555 5 4,225 1 4,825 6 4,177 2 4,808 3 5,102 10 4,622 3 5,615 17 | 441 345 335 277 165* 265 354 281 268 299 201 384 244 261 270 266 344 |
| 1996 1997 1998 1999 2000 2001 2002 2003 2004 2005 2006 2007 2008 2009 2010 2011 2012 2013 | 1,075 1,068 1,050 1,040 924 1,010 1,077 1,026 1,009 998 936 968 928 991 1,007 1,002 1,086 1,032 | 351 306 298 260 216 262 316 248 273 277 236 258 228 280 284 269 326 284 | 1,920. 23 1,690. 10 1,705. 16 1,231. 2 970. 1 1,411. 4 1,762. 13 1,536. 6 1,681. 8T 1,591. 9 1,214. 2 1,268. 2 1,302. 3 1,492. 5 1,503. 5 1,482. 2 1,965. 20 1,687. 11 1,412. 4 | NET PASS YDS LEAGUE RANK 3,969 | 5,889 30 5,363 25 5,297 22 4,222 2 3,967 2 4,446 2 5,353 22 4,341 3 4,803 6 4,555 5 4,225 1 4,825 6 4,177 2 4,808 3 5,102 10 4,622 3 5,615 17 5,368 12 | 441 345 335 277 165* 265 354 281 268 299 201 384 244 261 270 266 344 352 |
| 1996 1997 1998 1999 2000 2001 2002 2003 2004 2005 2006 2007 2008 2009 2010 2011 2012 2013 2014 2015 | 1,075 1,068 1,050 1,040 924 1,010 1,077 1,026 1,009 998 936 968 928 991 1,007 1,002 1,086 1,032 1,034 1,000 | 351 306 298 260 216 262 316 248 273 277 236 258 228 280 284 269 326 284 311 311 | 1,920. 23 1,690. 10 1,705. 16 1,231. 2 970. 1 1,411. 4 1,762. 13 1,536. 6 1,681. 8T 1,591. 9 1,214. 2 1,268. 2 1,302. 3 1,492. 5 1,503. 5 1,482. 2 1,965. 20 1,687. 11 1,412. 4 1,661. 12 | NET PASS YDS LEAGUE RANK 3,969 | 5,889 30 5,363 25 5,297 22 4,222 2 3,967 2 4,446 2 5,353 22 4,341 3 4,803 6 4,555 5 4,225 1 4,825 6 4,177 2 4,808 3 5,102 10 4,622 3 5,615 17 5,368 12 5,391 8 5,398 8 | 441 345 335 277 165* 265 354 281 268 299 201 384 244 261 270 266 344 352 302 401 |
| 1996 1997 1998 1999 2000 2001 2002 2003 2004 2005 2006 2007 2008 2010 2011 2012 2013 2014 2015 2016 | 1,075 1,068 1,050 1,040 924 1,010 1,077 1,026 1,009 998 936 968 928 991 1,007 1,002 1,086 1,032 1,034 1,000 993 | 351 306 298 260 216 262 316 248 273 277 236 258 228 280 284 269 326 284 311 311 294 | 1,920. 23 1,690. 10 1,705. 16 1,231. 2 970. 1 1,411. 4 1,762. 13 1,536. 6 1,681. 8T 1,591. 9 1,214. 2 1,268. 2 1,302. 3 1,492. 5 1,503. 5 1,482. 2 1,965. 20 1,687. 11 1,412. 4 1,661. 12 1,430. 5 | NET PASS YDS LEAGUE RANK 3,969. 30 3,673. 28 3,592. 24 2,991. 6 2,997. 8 3,035. 8 3,591. 26 2,805. 4 3,122. 10 2,964. .8 3,011. 6 3,557. 20 2,875. 2 3,316. 8T 3,599. 21 3,140. 4 3,650. 17 3,681. 12 3,979. 23 3,737. 10 3,724. 9 | 5,889 30 5,363 25 5,297 22 4,222 2 3,967 2 4,446 2 5,353 22 4,341 3 4,803 6 4,555 5 4,225 1 4,825 6 4,177 2 4,808 3 5,102 10 4,622 3 5,615 17 5,368 12 5,391 8 5,398 8 5,154 7 | 441 345 335 277 165* 265 354 281 268 299 201 384 244 261 270 266 344 352 302 401 321 |
| 1996 1997 1998 1999 2000 2001 2002 2003 2004 2005 2006 2007 2008 2010 2011 2012 2013 2014 2015 2016 2017 | 1,075 1,068 1,050 1,040 924 1,010 1,077 1,026 1,009 998 936 968 928 991 1,007 1,002 1,086 1,032 1,034 1,000 993 1,045 | 351 306 298 260 216 262 316 248 273 277 236 258 228 280 284 269 326 284 311 311 294 296 | 1,920. 23 1,690. 10 1,705. 16 1,231. 2 970. 1 1,411. 4 1,762. 13 1,536. 6 1,681. 8T 1,591. 9 1,214. 2 1,268. 2 1,302. 3 1,492. 5 1,503. .5 1,482. .2 1,667. 11 1,412. .4 1,661. 12 1,430. .5 1,780. 15 | NET PASS YDS LEAGUE RANK 3,969 | 5,889 30 5,363 25 5,297 22 4,222 2 3,967 2 4,446 2 5,353 22 4,341 3 4,803 6 4,555 5 4,225 1 4,825 6 4,177 2 4,808 3 5,102 10 4,622 3 5,615 17 5,368 12 5,391 8 5,398 8 5,154 7 5,201 12 | 441 345 335 277 165* 265 354 281 268 299 201 384 244 261 270 266 344 352 302 401 321 303 |
| 1996 1997 1998 1999 2000 2001 2002 2003 2004 2005 2006 2007 2008 2010 2011 2012 2013 2014 2015 2016 2017 2018 | 1,075 1,068 1,050 1,040 924 1,010 1,077 1,026 1,009 998 936 968 928 991 1,007 1,002 1,086 1,032 1,034 1,000 993 1,045 974 | 351 306 298 260 216 262 316 248 273 277 236 258 228 280 284 269 326 284 311 311 294 296 286 | 1,920. 23 1,690. 10 1,705. 16 1,231. 2 970. 1 1,411. 4 1,762. 13 1,536. 6 1,681. 8T 1,591. 9 1,214. 2 1,268. 2 1,302. 3 1,492. 5 1,503. 5 1,482. 2 1,965. 20 1,687. 11 1,412. 4 1,661. 12 1,430. 5 1,780. 15 1,327. 4 | NET PASS YDS LEAGUE RANK 3,969 | 5,889 30 5,363 25 5,297 22 4,222 2 3,967 2 4,446 2 5,353 22 4,341 3 4,803 6 4,555 5 4,225 1 4,825 6 4,177 2 4,808 3 5,102 10 4,622 3 5,615 17 5,368 12 5,391 8 5,398 8 5,154 7 5,201 12 4,687 1 | 441 345 335 277 165* 265 354 281 268 299 201 384 244 261 270 266 344 352 302 401 321 303 287 |
| 1996 1997 1998 1999 2000 2001 2002 2003 2004 2005 2006 2007 2008 2010 2011 2012 2013 2014 2015 2016 2017 2018 2019 | 1,075 1,068 1,050 1,040 924 1,010 1,077 1,026 1,009 998 936 968 928 991 1,007 1,002 1,086 1,032 1,034 1,000 993 1,045 974 921 | 351 306 298 260 216 262 316 248 273 277 236 258 228 280 284 269 326 284 311 311 294 296 286 276 | 1,920. 23 1,690. 10 1,705. 16 1,231. 2 970. 1 1,411. 4 1,762. 13 1,536. 6 1,681. 8T 1,591. 9 1,214. 2 1,268. 2 1,302. 3 1,492. 5 1,503. 5 1,482. 2 1,965. 20 1,687. 11 1,412. 4 1,661. 12 1,430. 5 1,780. 15 1,327. 4 1,494. 5 | NET PASS YDS LEAGUE RANK 3,969 | 5,889 30 5,363 25 5,297 22 4,222 2 3,967 2 4,446 2 5,353 22 4,341 3 4,803 6 4,555 5 4,225 1 4,825 6 4,177 2 4,808 3 5,102 10 4,622 3 5,615 17 5,368 12 5,391 8 5,398 8 5,154 7 5,201 12 4,687 1 4,809 4 | 441 345 335 277 165* 265 354 281 268 299 201 384 244 261 270 266 344 352 302 401 321 303 287 282 |
| 1996 1997 1998 1999 2000 2001 2002 2003 2004 2005 2006 2007 2008 2010 2011 2012 2013 2014 2015 2016 2017 2018 2019 2020 | 1,075 1,068 1,050 1,040 924 1,010 1,077 1,026 1,009 998 936 968 928 991 1,007 1,002 1,086 1,032 1,034 1,000 993 1,045 974 921 1,017 | 351 306 298 260 216 262 316 248 273 277 236 258 228 280 284 269 326 284 311 311 294 296 286 276 347 | 1,920. 23 1,690. 10 1,705. 16 1,231. 2 970. 1 1,411. 4 1,762. 13 1,536. 6 1,681. 8T 1,591. 9 1,214. 2 1,268. 2 1,302. 3 1,492. 5 1,503. 5 1,482. 2 1,965. 20 1,687. 11 1,412. 4 1,661. 12 1,430. 5 1,780. 15 1,327. 4 1,494. 5 1,740. 8 | NET PASS YDS LEAGUE RANK 3,969 | 5,889 30 5,363 25 5,297 22 4,222 2 3,967 2 4,446 2 5,353 22 4,341 3 4,803 6 4,555 5 4,225 1 4,825 6 4,177 2 4,808 3 5,102 10 4,622 3 5,615 17 5,368 12 5,391 8 5,398 8 5,154 7 5,201 12 4,687 1 4,809 4 5,276 7 | 441 345 335 277 165* 265 354 281 268 299 201 384 244 261 270 266 344 352 302 401 321 303 287 282 303 |
| 1996 1997 1998 1999 2000 2001 2002 2003 2004 2005 2006 2007 2008 2010 2011 2012 2013 2014 2015 2016 2017 2018 2019 2020 2020 | 1,075 1,068 1,050 1,040 924 1,010 1,077 1,026 1,009 998 936 968 928 991 1,007 1,002 1,086 1,032 1,034 1,000 993 1,045 974 921 1,017 1,033 | 351 306 298 260 216 262 316 248 273 277 236 258 228 280 284 269 326 284 311 311 294 296 286 276 347 340 | 1,920. 23 1,690. 10 1,705. 16 1,231. 2 970. 1 1,411. 4 1,762. 13 1,536. 6 1,681. 8T 1,591. 9 1,214. 2 1,268. 2 1,302. 3 1,492. 5 1,503. 5 1,482. 2 1,965. 20 1,687. 11 1,412. 4 1,661. 12 1,430. 5 1,780. 15 1,327. 4 1,494. 5 1,740. 8 1,436. 1 | NET PASS YDS LEAGUE RANK 3,969 | 5,889 30 5,363 25 5,297 22 4,222 2 3,967 2 4,446 2 5,353 22 4,341 3 4,803 6 4,555 5 4,225 1 4,825 6 4,177 2 4,808 3 5,102 10 4,622 3 5,615 17 5,368 12 5,391 8 5,398 8 5,154 7 5,201 12 4,687 1 4,809 4 5,276 7 6,178 25 | 441 345 335 277 165* 265 354 281 268 299 201 384 244 261 270 266 344 352 302 401 321 303 287 282 303 392 |
| 1996 1997 1998 1999 2000 2001 2002 2003 2004 2005 2006 2007 2008 2010 2011 2012 2013 2014 2015 2016 2017 2018 2019 2020 | 1,075 1,068 1,050 1,040 924 1,010 1,077 1,026 1,009 998 936 968 928 991 1,007 1,002 1,086 1,032 1,034 1,000 993 1,045 974 921 1,017 | 351 306 298 260 216 262 316 248 273 277 236 258 228 280 284 269 326 284 311 311 294 296 286 276 347 | 1,920. 23 1,690. 10 1,705. 16 1,231. 2 970. 1 1,411. 4 1,762. 13 1,536. 6 1,681. 8T 1,591. 9 1,214. 2 1,268. 2 1,302. 3 1,492. 5 1,503. 5 1,482. 2 1,965. 20 1,687. 11 1,412. 4 1,661. 12 1,430. 5 1,780. 15 1,327. 4 1,494. 5 1,740. 8 | NET PASS YDS LEAGUE RANK 3,969 | 5,889 30 5,363 25 5,297 22 4,222 2 3,967 2 4,446 2 5,353 22 4,341 3 4,803 6 4,555 5 4,225 1 4,825 6 4,177 2 4,808 3 5,102 10 4,622 3 5,615 17 5,368 12 5,391 8 5,398 8 5,154 7 5,201 12 4,687 1 4,809 4 5,276 7 | 441 345 335 277 165* 265 354 281 268 299 201 384 244 261 270 266 344 352 302 401 321 303 287 282 303 |

^{*16-}game NFL record **Bold denotes franchise record** The NFL expanded to a 17-game regular season schedule in 2021.



ALL-TIME PRESEASON RESULTS

| 08/17 | Philadelphia Eagles Philadelphia Eagles New York Giants Green Bay Packers Buffalo Bills | 63,804 39,799 62,025 51,905 | W W L W | 17-9 37-27 15-17 37-14 | 2005 (2-2) 08/13 |
|--|---|--------------------------------------|------------------|----------------------------------|--|
| - | New York Giants © New York Jets © Philadelphia Eagles Buffalo Bills | 53,268 23,067 60,939 51,905 | L L L | 20-21 29-39 13-24 28-31 | 2006 (2-2) 08/11 New York Giants 70,249 L 16-17 08/17 Philadelphia Eagles 70,255 W 20-10 08/25 @ Minnesota Vikings 63,257 L 7-30 08/31 @ Washington 60,326 W 17-10 |
| 08/24 | Chicago Bears New York Jets Philadelphia Eagles New York Giants | 65,938 47,906 65,970 48,754 | W W W | 19-14 33-0 23-6 14-6 | 2007 (1-3) 08/13 Philadelphia Eagles 71,060 W 29-3 08/19 New York Giants 70,754 L 12-13 08/25 @ Washington 60,080 L 7-13* 08/31 @ Atlanta Falcons 71,377 L 10-13 *Game Terminated in 3rd Otr Severe Weather |
| 08/12 | Philadelphia EaglesAtlanta FalconsCarolina PanthersNew York Giants | 43,552 44,843 66,247 60,092 | W W W | 10-7 19-6 28-24 28-24 | 2008 (1-3) 08/07 @ New England Patriots 68,756 W 16-15 08/16 Minnesota Vikings 70,585 L 15-23 08/23 @ St. Louis Rams 60,862 L 10-24 08/28 Atlanta Falcons 70,149 L 9-10 |
| 08/05 08/12 08/18 | Philadelphia Eagles New York Jets @ Carolina Panthers @ New York Giants | 65,459 66,588 72,551 76,527 | W W W | 16-13 10-0 24-13 28-24 | 2009 (4-0) 08/13 Washington 70,723 W 23-0 08/24 New York Jets 70,335 W 24-23 08/29 © Carolina Panthers 71,045 W 17-13 09/03 © Atlanta Falcons 66,610 W 20-3 |
| 08/13 @ 08/18 @ 08/23 08/31 *Field Cor | Philadelphia Eagles - Car New York Jets Carolina Panthers New York Giants nditions Caused Cancellatio | 76,406 66,619 66,197 | L L W | 3-16 17-20 38-9 | 2010 (3-1) 08/12 Carolina Panthers 70,579 W 17-12 08/21 @ Washington 72,994 W 23-3 08/28 New York Giants 70,742 W 24-10 09/02 @ St. Louis Rams 42,327 L 21-27 |
| 08/29 | Detroit Lions New York Jets @ Philadelphia Eagles @ New York Giants | 67,421 67,681 58,443 76,572 | W L W L | 12-6 14-16 13-12 0-13 | 2011 (3-1) 08/11 @ Philadelphia Eagles 69,144 L 6-13 08/19 Kansas City Chiefs 70,690 W 31-13 08/25 Washington 70,631 W 34-31 09/01 @ Atlanta Falcons 67,216 W 21-7 |
| 08/23 08/28 | Buffalo Bills Atlanta Falcons Washington New York Giants | 68,550 68,237 70,460 68,169 | L W L L | 19-20 13-10 3-24 24-30 | 2012 (2-2) 08/09 @ Atlanta Falcons 68,449 W 31-17 08/17 Detroit Lions 70,567 L 12-27 08/23 Jacksonville Jaguars 70,502 W 48-17 08/30 @ St. Louis Rams 53,371 L 17-31 |
| 08/25 | Atlanta Falcons Philadelphia Eagles Detroit Lions New York Giants | 69,299 67,218 69,552 75,498 | W L W W | 24-0 17-26 17-6 27-17 | 2013 (2-2) 08/08 @ Tampa Bay Buccaneers 47,599 W 44-16 08/15 Atlanta Falcons 70,527 W 27-23 08/22 Carolina Panthers 70,554 L 27-34 08/29 @ St. Louis Rams 53,364 L 21-24 |

ALL-TIME PRESEASON RESULTS

| 2044/4.0 | 1 | | | |
|------------------------|-----------------------------------|--------------|----|-------|
| 2014 (4-0 08/07 | San Francisco 49ers | 70,529 | W | 23-3 |
| 08/16 | @ Dallas Cowboys | 70,523 | W | 37-30 |
| 08/23 | Washington | 70,876 | W | 23-17 |
| 08/28 | @ New Orleans Saints | 73,004 | W | 22-13 |
| 2015 (1-3 | | , | | |
| 08/13 | New Orleans Saints | 70,501 | W | 30-27 |
| 08/22 | @ Philadelphia Eagles | 69,596 | L | 17-40 |
| 08/29 | Washington | 70,932 | Ĺ | 13-31 |
| 09/03 | @ Atlanta Falcons | 67,393 | Ĺ | 19-20 |
| 2016 (4-0 | 1 | | | |
| 08/11 | Carolina Panthers | 70,682 | W | 22-19 |
| 08/20 | @ Indianapolis Colts | 65,327 | W | 19-18 |
| 08/27 | Detroit Lions | 70,473 | W | 30-9 |
| 09/01 | @ New Orleans Saints | 73,001 | W | 23-14 |
| 2017 (4-0 |) | | | |
| 08/10 | Washington | 70,469 | W | 23-3 |
| 08/17 | @ Miami Dolphins | 64,464 | W | 31-7 |
| 08/26 | Buffalo Bills | 70,229 | W | 13-9 |
| 08/31 | @ New Orleans Saints | 73,097 | W | 14-13 |
| 2018 (5-0 |)) | | | |
| 08/02 | Chicago Bears (HOF) | 19,876 | W | 17-16 |
| 08/09 | Los Angeles Rams | 70,144 | W | 33-7 |
| 08/20 | @ Indianapolis Colts | 60,576 | W | 20-19 |
| 08/25 | @ Miami Dolphins | 60,071 | W | 27-10 |
| 08/30 | Washington | 70,028 | W | 30-20 |
| 2019 (4-0 |)) | | | |
| 08/08 | Jacksonville Jaguars | 69,699 | W | 29-0 |
| 08/15 | Green Bay Packers | 69,822 | W | 26-13 |
| 08/22 | @ Philadelphia Eagles | 69,696 | W | 26-15 |
| 08/29 | @ Washington | 34,282 | W | 20-7 |
| 0000 / / | \ | | | |
| 2020 (n/a | i) on cancelled due to COVID-1 | 10 nandami | • | |
| 1169698 | on cancelled due to covid- | i a panuenni | ٠. | |
| 2021 (3-0 |) | | | |

08/14

| 00, | | . 0,000 | | |
|-----------|-----------------------|---------|---|-------|
| 08/21 | @ Carolina Panthers | 68,061 | W | 20-3 |
| 08/28 | @ Washington | 41,241 | W | 37-3 |
| | - | | | |
| 2022 (3-0 | 0) | | | |
| 08/11 | Tennessee Titans | 64,216 | W | 23-10 |
| 08/21 | @ Arizona Cardinals | 60,924 | W | 24-17 |
| N8/27 | Washington Commanders | 70 411 | W | 17-15 |

70.035

Note: The NFL went to a three-preseason game format in 2021.

New Orleans Saints

PRESEASON FAST FACTS

- The Ravens are 70-32 all time in preseason play, posting a 43-12 preseason record under head coach John Harbaugh (2008-22).
- Entering 2023, the Ravens have not dropped a preseason game since 2015, marking the longest preseason winning streak (23 straight games) in NFL history.

ATTENDANCE RECORDS



The Ravens played in Memorial Stadium from 1996-97 and PSINet Stadium from 1998-2001. In 2002, the facility was known as Ravens Stadium. In 2003, the stadium was re-named M&T Bank Stadium. Capacity was increased in 2007 to 71,008 from previous marks of 70,107 and 69,084. In 2018, with the addition of the Bud Light Touchdown Club, official capacity was reduced to 70,705.

HOME ATTENDANCE RECORDS

| 01/15/12 | 71,547 vs. Houston Texans (Div.) |
|----------|----------------------------------|
| 12/14/08 | 71,502 vs. Pittsburgh Steelers |
| 12/23/12 | 71,470 vs. New York Giants |
| 12/02/12 | 71,442 vs. Pittsburgh Steelers |
| 12/07/08 | 71,438 vs. Washington |
| 09/11/11 | 71,434 vs. Pittsburgh Steelers |
| 12/22/13 | 71,433 vs. New England Patriots |
| 12/19/10 | 71,432 vs. New Orleans Saints |
| 12/05/10 | 71,418 vs. Pittsburgh Steelers |
| 10/14/12 | 71,384 vs. Dallas Cowboys |
| | |

AWAY ATTENDANCE RECORDS

@ Dallas Cowhovs

| 11/20/10 | JJ,0JO Dalias Governoys |
|----------|-------------------------------|
| 10/10/04 | 90,287 @ Washington |
| 09/24/17 | 84,592 @ Jacksonville (London |
| 10/15/00 | 83,252 @ Washington |
| 12/09/12 | 81,178 @ Washington |
| 11/16/08 | 78,849 @ New York Giants |
| 09/11/22 | 78,827 @ New York Jets |
| 10/16/16 | 78,487 @ New York Giants |
| 09/13/10 | 78,127 @ New York Jets |
| 10/16/22 | 78,019 @ New York Giants |
| 11/19/17 | 77,945 @ Green Bay Packers |
| 11/14/04 | 77,826 @ New York Jets |

17-14

11/20/16

1996: 4-12 HEAD COACH: TED MARCHIBRODA

5th AFC Central • Top Draft Choice: T Jonathan Ogden

| | | | | | 3 |
|-------|---|----------------------|--------|---|----------|
| 09/01 | | Oakland Raiders | 64,124 | W | 19-14 |
| 09/08 | @ | Pittsburgh Steelers | 57,241 | L | 17-31 |
| 09/15 | @ | Houston Oilers | 20,082 | L | 13-29 |
| 09/29 | | New Orleans Saints | 61,063 | W | 17-10 |
| 10/06 | | New England Patriots | 63,569 | L | 38-46 |
| 10/13 | @ | Indianapolis Colts | 56,978 | L | 21-26 |
| 10/20 | @ | Denver Broncos | 70,453 | L | 34-45 |
| 10/27 | | St. Louis Rams | 60,256 | W | 37-31 OT |
| 11/03 | | Cincinnati Bengals | 60,743 | L | 21-24 |
| 11/10 | @ | Jacksonville Jaguars | 64,628 | L | 27-30 |
| 11/17 | @ | San Francisco 49ers | 51,596 | L | 20-38 |
| 11/24 | | Jacksonville Jaguars | 57,384 | L | 25-28 OT |
| 12/01 | | Pittsburgh Steelers | 51,822 | W | 31-17 |
| 12/08 | @ | Cincinnati Bengals | 43,022 | L | 14-21 |
| 12/15 | @ | Carolina Panthers | 70,075 | L | 16-27 |
| 12/22 | | Houston Oilers | 52,704 | L | 21-24 |
| | | | | | |

1997: 6-9-1 HEAD COACH: TED MARCHIBRODA

5th AFC Central • Top Draft Choice: LB Peter Boulware

| 08/31 | | Jacksonville Jaguars | 61,018 | L | 27-28 |
|-------|---|----------------------|--------|---|----------|
| 09/07 | | Cincinnati Bengals | 52,968 | W | 23-10 |
| 09/14 | @ | New York Giants | 69,768 | W | 24-23 |
| 09/21 | @ | Tennessee Titans | 17,737 | W | 36-10 |
| 09/28 | @ | San Diego Chargers | 54,094 | L | 17-21 |
| 10/05 | | Pittsburgh Steelers | 64,421 | L | 34-42 |
| 10/19 | | Miami Dolphins | 64,354 | L | 13-24 |
| 10/26 | @ | Washington | 75,067 | W | 20-17 |
| 11/02 | @ | New York Jets | 77,716 | L | 16-19 OT |
| 11/09 | @ | Pittsburgh Steelers | 56,669 | L | 0-37 |
| 11/16 | | Philadelphia Eagles | 63,546 | Τ | 10-10 OT |
| 11/23 | | Arizona Cardinals | 53,976 | L | 13-16 |
| 11/30 | @ | Jacksonville Jaguars | 63,712 | L | 27-29 |
| 12/07 | | Seattle Seahawks | 54,395 | W | 31-24 |
| 12/14 | | Tennessee Oilers | 60,558 | W | 21-19 |
| 12/21 | @ | Cincinnati Bengals | 50,917 | L | 14-16 |
| | | | | | |

1998: 6-10 HEAD COACH: TED MARCHIBRODA 4th AFC Central • Top Draft Choice: CB Duane Starks

| 09/06 | | Pittsburgh Steelers | 68,847 | L | 13-20 |
|-------|---|----------------------|--------|---|-------|
| 09/13 | @ | New York Jets | 70,063 | W | 24-10 |
| 09/20 | @ | Jacksonville Jaguars | 67,069 | L | 10-24 |
| 09/27 | | Cincinnati Bengals | 68,154 | W | 31-24 |
| 10/11 | | Tennessee Titans | 68,561 | L | 8-12 |
| 10/18 | @ | Pittsburgh Steelers | 58,620 | L | 6-16 |
| 10/25 | @ | Green Bay Packers | 59,860 | L | 10-28 |
| 11/01 | | Jacksonville Jaguars | 68,915 | L | 19-45 |
| 11/08 | | Oakland Raiders | 69,037 | W | 13-10 |
| 11/15 | @ | San Diego Chargers | 54,388 | L | 13-14 |
| 11/22 | @ | Cincinnati Bengals | 52,571 | W | 20-13 |
| 11/29 | | Indianapolis Colts | 68,898 | W | 38-31 |
| 12/06 | @ | Tennessee Oilers | 31,124 | L | 14-16 |
| 12/13 | | Minnesota Vikings | 69,074 | L | 28-38 |
| 12/20 | @ | Chicago Bears | 40,853 | L | 3-24 |
| 12/27 | | Detroit Lions | 68,045 | W | 19-10 |

1999: 8-8 HEAD COACH: BRIAN BILLICK

3rd AFC Central • Top Draft Choice: CB Chris McAlister

| 011 | | o contrait top brant of | iologi ob oill | | 11000 |
|--------|---|-------------------------|----------------|---|----------|
| 09/12 | @ | St. Louis Rams | 62,100 | L | 10-27 |
| 09/19 | | Pittsburgh Steelers | 68,965 | L | 20-23 |
| 09/26 | | Cleveland Browns | 68,803 | W | 17-10 |
| 10/03 | @ | Atlanta Falcons | 50,712 | W | 19-13 OT |
| 10/10 | @ | Tennessee Titans | 65,486 | L | 11-14 |
| 10/21 | | Kansas City Chiefs | 68,771 | L | 8-35 |
| 10/31 | | Buffalo Bills | 68,673 | L | 10-13 |
| 11/07 | @ | Cleveland Browns | 72,898 | W | 41-9 |
| 11/14 | @ | Jacksonville Jaguars | 67,391 | L | 3-6 |
| 11/21 | @ | Cincinnati Bengals | 43,279 | W | 34-31 |
| 11/28 | | Jacksonville Jaguars | 68,428 | L | 23-30 |
| 12/05 | | Tennessee Titans | 67,854 | W | 41-14 |
| 12/12 | @ | Pittsburgh Steelers | 46,715 | W | 31-24 |
| 12/19 | | New Orleans Saints | 67,597 | W | 31-8 |
| 12/26 | | Cincinnati Bengals | 68,036 | W | 22-0 |
| 1/2/00 | @ | New England Patriots | 50,263 | L | 3-20 |
| | | | | | |

2000: 12-4 HEAD COACH: BRIAN BILLICK

2nd AFC Central - Wild Card • Top Draft Choice: RB Jamal Lewis

| 09/03 | @ | Pittsburgh Steelers | 55,049 | W | 16-0 | | |
|---------|-----------------------|----------------------|--------|---|-------|--|--|
| 09/10 | | Jacksonville Jaguars | 68,843 | W | 39-36 | | |
| 09/17 | @ | Miami Dolphins | 73,464 | L | 6-19 | | |
| 09/24 | | Cincinnati Bengals | 68,481 | W | 37-0 | | |
| 10/01 | @ | Cleveland Browns | 73,018 | W | 12-0 | | |
| 10/08 | @ | Jacksonville Jaguars | 65,194 | W | 15-10 | | |
| 10/15 | @ | Washington | 83,252 | L | 3-10 | | |
| 10/22 | | Tennessee Titans | 69,200 | L | 6-14 | | |
| 10/29 | | Pittsburgh Steelers | 69,405 | L | 6-9 | | |
| 11/05 | @ | Cincinnati Bengals | 54,759 | W | 27-7 | | |
| 11/12 | @ | Tennessee Titans | 68,490 | W | 24-23 | | |
| 11/19 | | Dallas Cowboys | 69,416 | W | 27-0 | | |
| 11/26 | | Cleveland Browns | 68,361 | W | 44-7 | | |
| 12/10 | | San Diego Chargers | 68,805 | W | 24-3 | | |
| 12/17 | @ | Arizona Cardinals | 37,452 | W | 13-7 | | |
| 12/24 | | New York Jets | 69,184 | W | 34-20 | | |
| AFC W | ild | Card Playoff Game | | | | | |
| 12/31/0 | | Denver Broncos | 69,638 | W | 21-3 | | |
| AFC Div | visi | onal Playoff Game | | | | | |
| 1/7/01 | @ | Tennessee Titans | 68,527 | W | 24-10 | | |
| AFC Ch | AFC Championship Game | | | | | | |
| 1/14/01 | @ | Oakland Raiders | 62,784 | W | 16-3 | | |
| Super I | Bov | vl XXXV (Tampa, FL) | | | | | |
| | | New York Giants | 71,921 | W | 34-7 | | |
| | | | | | | | |

2000 WORLD



CHAMPIONS

2001: 10-6 HEAD COACH: BRIAN BILLICK

| 2nd AF | 2nd AFC Central - Wild Card • Top Draft Choice: TE Todd Heap | | | | | | |
|---------------|--|----------------------|----------|---|-------|--|--|
| 09/09 | | Chicago Bears | 69,365 | W | 17-6 | | |
| 09/23 | @ | Cincinnati Bengals | 49,632 | L | 10-21 | | |
| 09/30 | @ | Denver Broncos | 75,082 | W | 20-13 | | |
| 10/07 | | Tennessee Titans | 69,494 | W | 26-7 | | |
| 10/14 | @ | Green Bay Packers | 59,866 | L | 23-31 | | |
| 10/21 | @ | Cleveland Browns | 72,818 | L | 14-24 | | |
| 10/28 | | Jacksonville Jaguars | 69,439 | W | 18-17 | | |
| 11/04 | @ | Pittsburgh Steelers | 62,906 | W | 13-10 | | |
| 11/12 | @ | Tennessee Titans | 68,798 | W | 16-10 | | |
| 11/18 | | Cleveland Browns | 69,353 | L | 17-27 | | |
| 11/25 | @ | Jacksonville Jaguars | 53,530 | W | 24-21 | | |
| 12/02 | | Indianapolis Colts | 69,382 | W | 39-27 | | |
| 12/16 | | Pittsburgh Steelers | 69,506 | L | 21-26 | | |
| 12/23 | | Cincinnati Bengals | 68,987 | W | 16-0 | | |
| 12/29 | @ | Tampa Bay Buccaneers | s 65,619 | L | 10-22 | | |
| 1/7/02 | | Minnesota Vikings | 69,465 | W | 19-3 | | |
| AFC W | AFC Wild Card Playoff Game | | | | | | |
| | 1/13/02 @ Miami Ďolphins 72,251 W 20-3 | | | | | | |
| AFC Di | AFC Divisional Playoff Game | | | | | | |
| 1/20/02 | @ | Pittsburgh Steelers | 63,976 | L | 10-27 | | |

2002: 7-9 HEAD COACH: BRIAN BILLICK 3rd AFC North • Top Draft Choice: S Ed Reed

| 09/08 | @ | Carolina Panthers | 70,386 | L | 7-10 |
|-------|---|----------------------|--------|---|-------|
| 09/15 | | Tampa Bay Buccaneers | 69,304 | L | 0-25 |
| 09/30 | | Denver Broncos | 69,538 | W | 34-23 |
| 10/06 | @ | Cleveland Browns | 73,688 | W | 26-21 |
| 10/13 | @ | Indianapolis Colts | 56,174 | L | 20-22 |
| 10/20 | | Jacksonville Jaguars | 69,173 | W | 17-10 |
| 10/27 | | Pittsburgh Steelers | 69,638 | L | 18-31 |
| 11/03 | @ | Atlanta Falcons | 68,532 | L | 17-20 |
| 11/10 | | Cincinnati Bengals | 69,024 | W | 38-27 |
| 11/17 | @ | Miami Dolphins | 73,013 | L | 7-26 |
| 11/24 | | Tennessee Titans | 69,365 | W | 13-12 |
| 12/01 | @ | Cincinnati Bengals | 44,878 | W | 27-23 |
| 12/08 | | New Orleans Saints | 69,334 | L | 25-37 |
| 12/15 | @ | Houston Texans | 70,108 | W | 23-19 |
| 12/22 | | Cleveland Browns | 69,349 | L | 13-14 |
| 12/29 | @ | Pittsburgh Steelers | 61,961 | L | 31-34 |



OLB Peter Boulware led the Ravens with 7 sacks in 2002.

2003: 10-6 HEAD COACH: BRIAN BILLICK

| 1st AFC | : No | rth - Division Title • Top | Draft Choice: | OLB Terr | ell Suggs |
|---------|------|----------------------------|----------------------|-----------------|-----------|
| 09/07 | @ | Pittsburgh Steelers | 63,157 | L | 15-34 |
| 09/14 | | Cleveland Browns | 69,473 | W | 33-13 |
| 09/21 | @ | San Diego Chargers | 52,028 | W | 24-10 |
| 09/28 | | Kansas City Chiefs | 69,459 | L | 10-17 |
| 10/12 | @ | Arizona Cardinals | 24,193 | W | 26-18 |
| 10/19 | @ | Cincinnati Bengals | 53,553 | L | 26-34 |
| 10/26 | | Denver Broncos | 69,721 | W | 26-6 |
| 11/02 | | Jacksonville Jaguars | 69,486 | W | 24-17 |
| 11/09 | @ | St. Louis Rams | 66,085 | L | 22-33 |
| 11/16 | @ | Miami Dolphins | 73,333 | L | 6-9 OT |
| 11/23 | | Seattle Seahawks | 69,477 | W | 44-41 OT |
| 11/30 | | San Francisco 49ers | 69,549 | W | 44-6 |
| 12/07 | | Cincinnati Bengals | 69,468 | W | 31-13 |
| 12/14 | @ | Oakland Raiders | 45,398 | L | 12-20 |
| 12/21 | @ | Cleveland Browns | 72,548 | W | 35-0 |
| 12/28 | | Pittsburgh Steelers | 70,001 | W | 13-10 OT |
| AFC W | ild | Card Playoff Game | | | |
| 1/3/04 | | Tennessee Titans | 69,452 | L | 17-20 |

2004: 9-7 HEAD COACH: BRIAN BILLICK

2nd AFC North • Top Draft Choice: DT Dwan Edwards

| 09/12 | @ | Cleveland Browns | 73,068 | L | 3-20 |
|--------|---|----------------------|--------|---|----------|
| 09/19 | | Pittsburgh Steelers | 69,859 | W | 30-13 |
| 09/26 | @ | Cincinnati Bengals | 65,575 | W | 23-9 |
| 10/04 | | Kansas City Chiefs | 69,827 | L | 24-27 |
| 10/10 | @ | Washington | 90,287 | W | 17-10 |
| 10/24 | | Buffalo Bills | 69,809 | W | 20-6 |
| 10/31 | @ | Philadelphia Eagles | 67,715 | L | 10-15 |
| 11/07 | | Cleveland Browns | 69,781 | W | 27-13 |
| 11/14 | @ | New York Jets | 77,826 | W | 20-17 OT |
| 11/21 | | Dallas Cowboys | 69,924 | W | 30-10 |
| 11/28 | @ | New England Patriots | 68,756 | L | 3-24 |
| 12/05 | | Cincinnati Bengals | 69,695 | L | 26-27 |
| 12/12 | | New York Giants | 69,856 | W | 37-14 |
| 12/19 | @ | Indianapolis Colts | 57,240 | L | 10-20 |
| 12/26 | @ | Pittsburgh Steelers | 64,227 | L | 7-20 |
| 1/2/05 | | Miami Dolphins | 69,843 | W | 30-23 |
| | | • | | | |

2005: 6-10 HEAD COACH: BRIAN BILLICK

3rd AFC North • Top Draft Choice: WR Mark Clayton

| 09/11 | | Indianapolis Colts | 70,501 | L | 7-24 |
|--------|---|----------------------|--------|---|----------|
| 09/18 | @ | Tennessee Titans | 69,149 | L | 10-25 |
| 10/02 | | New York Jets | 70,479 | W | 13-3 |
| 10/09 | @ | Detroit Lions | 61,201 | L | 17-35 |
| 10/16 | | Cleveland Browns | 70,196 | W | 16-3 |
| 10/23 | @ | Chicago Bears | 62,102 | L | 6-10 |
| 10/31 | @ | Pittsburgh Steelers | 64,178 | L | 19-20 |
| 11/06 | | Cincinnati Bengals | 70,540 | L | 9-21 |
| 11/13 | @ | Jacksonville Jaguars | 66,107 | L | 3-30 |
| 11/20 | | Pittsburgh Steelers | 70,601 | W | 16-13 OT |
| 11/27 | @ | Cincinnati Bengals | 65,680 | L | 29-42 |
| 12/04 | | Houston Texans | 69,909 | W | 16-15 |
| 12/11 | @ | Denver Broncos | 75,651 | L | 10-12 |
| 12/19 | | Green Bay Packers | 70,604 | W | 48-3 |
| 12/25 | | Minnesota Vikings | 70,246 | W | 30-23 |
| 1/1/06 | @ | Cleveland Browns | 69,871 | L | 16-20 |

2006: 13-3 HEAD COACH: BRIAN BILLICK

| 1st AF | C N | orth - Division Title • Top Di | raft Choice | : DT Halot | i Ngata | | | |
|---------|-----------------------------|--------------------------------|-------------|------------|---------|--|--|--|
| 09/10 | @ | Tampa Bay Buccaneers | 65,087 | W | 27-0 | | | |
| 09/17 | | Oakland Raiders | 70,744 | W | 28-6 | | | |
| 09/24 | @ | Cleveland Browns | 72,474 | W | 15-14 | | | |
| 10/01 | | San Diego Chargers | 70,743 | W | 16-13 | | | |
| 10/09 | @ | Denver Broncos | 76,355 | L | 3-13 | | | |
| 10/15 | | Carolina Panthers | 70,762 | L | 21-23 | | | |
| 10/29 | @ | New Orleans Saints | 69,152 | W | 35-22 | | | |
| 11/05 | | Cincinnati Bengals | 70,792 | W | 26-20 | | | |
| 11/12 | @ | Tennessee Titans | 69,143 | W | 27-26 | | | |
| 11/19 | | Atlanta Falcons | 70,790 | W | 24-10 | | | |
| 11/26 | | Pittsburgh Steelers | 70,946 | W | 27-0 | | | |
| 11/30 | @ | Cincinnati Bengals | 65,973 | L | 7-13 | | | |
| 12/10 | @ | Kansas City Chiefs | 77,232 | W | 20-10 | | | |
| 12/17 | | Cleveland Browns | 70,857 | W | 27-17 | | | |
| 12/24 | @ | Pittsburgh Steelers | 63,224 | W | 31-7 | | | |
| 12/31 | | Buffalo Bills | 70,913 | W | 19-7 | | | |
| AFC Di | AFC Divisional Playoff Game | | | | | | | |
| 1/13/07 | ' | Indianapolis Colts | 71,162 | L | 6-15 | | | |

2007: 5-11 HEAD COACH: BRIAN BILLICK 4th AFC North • Top Draft Choice: G Ben Grubbs

| 09/10 | @ | Cincinnati Bengals | 66,093 | L | 20-27 |
|-------|---|-----------------------------|--------|---|----------|
| 09/16 | | New York Jets | 71,246 | W | 20-13 |
| 09/23 | | Arizona Cardinals | 71,372 | W | 26-23 |
| 09/30 | @ | Cleveland Browns | 73,024 | L | 13-27 |
| 10/07 | @ | San Francisco 49ers | 67,885 | W | 9-7 |
| 10/14 | | St. Louis Rams | 71,175 | W | 22-3 |
| 10/21 | @ | Buffalo Bills | 70,727 | L | 14-19 |
| 11/05 | @ | Pittsburgh Steelers | 63,457 | L | 7-38 |
| 11/11 | | Cincinnati Bengals | 71,130 | L | 7-21 |
| 11/18 | | Cleveland Browns | 71,055 | L | 30-33 OT |
| 11/25 | @ | San Diego Chargers | 63,337 | L | 14-32 |
| 12/03 | | New England Patriots | 71,382 | L | 24-27 |
| 12/09 | | Indianapolis Colts | 70,513 | L | 20-44 |
| 12/16 | @ | Miami Dolphins | 70,287 | L | 16-22 OT |
| 12/23 | @ | Seattle Seahawks | 68,164 | L | 6-27 |
| 12/30 | | Pittsburgh Steelers | 71,353 | W | 27-21 |



WR Derrick Mason, the Ravens' all-time leading receiver, led the team with 103 catches during the 2007 season.

2008: 11-5 HEAD COACH: JOHN HARBAUGH

| 2nd A | FC I | North - Wild Card • Top | Draft Choice: | QB Jo | e Flacco |
|---------------|------|-------------------------|----------------------|-------|----------|
| 09/07 | | Cincinnati Bengals | 70,978 | W | 17-10 |
| 09/21 | | Cleveland Browns | 71,104 | W | 28-10 |
| 09/29 | @ | Pittsburgh Steelers | 64,038 | L | 20-23 OT |
| 10/05 | | Tennessee Titans | 71,131 | L | 10-13 |
| 10/12 | @ | Indianapolis Colts | 66,153 | L | 3-31 |
| 10/19 | @ | Miami Dolphins | 64,972 | W | 27-13 |
| 10/26 | | Oakland Raiders | 71,254 | W | 29-10 |
| 11/02 | @ | Cleveland Browns | 73,078 | W | 37-27 |
| 11/09 | @ | Houston Texans | 70,552 | W | 41-13 |
| 11/16 | @ | New York Giants | 78,849 | L | 10-30 |
| 11/23 | | Philadelphia Eagles | 71,379 | W | 36-7 |
| 11/30 | @ | Cincinnati Bengals | 63,871 | W | 34-3 |
| 12/07 | | Washington | 71,438 | W | 24-10 |
| 12/14 | | Pittsburgh Steelers | 71,502 | L | 9-13 |
| 12/20 | @ | Dallas Cowboys | 63,800 | W | 33-24 |
| 12/28 | | Jacksonville Jaguars | 71,366 | W | 27-7 |
| | | Card Playoff Game | | | |
| 1/4/09 | @ | Miami Dolphins | 74,240 | W | 27-9 |
| AFC Di | visi | onal Playoff Game | | | |
| 1/10/09 | @ | Tennessee Titans | 69,143 | W | 13-10 |
| AFC CI | nam | pionship Game | | | |
| 1/18/09 | @ | Pittsburgh Steelers | 65,350 | L | 14-23 |

2009: 9-7 HEAD COACH: JOHN HARBAUGH

| 2nd AFC North - Wild Card • Top Draft Choice: T Michael Oher | | | | | | | |
|--|----------------------------|-----------------------------|--------|---|----------|--|--|
| 09/13 | | Kansas City Chiefs | 71,099 | W | 38-24 | | |
| 09/20 | @ | San Diego Chargers | 66,882 | W | 31-26 | | |
| 09/27 | | Cleveland Browns | 70,950 | W | 34-3 | | |
| 10/04 | @ | New England Patriots | 68,756 | L | 21-27 | | |
| 10/11 | | Cincinnati Bengals | 71,161 | L | 14-17 | | |
| 10/18 | @ | Minnesota Vikings | 63,689 | L | 31-33 | | |
| 11/01 | | Denver Broncos | 71,132 | W | 30-7 | | |
| 11/08 | @ | Cincinnati Bengals | 64,313 | L | 7-17 | | |
| 11/16 | @ | Cleveland Browns | 69,023 | W | 16-0 | | |
| 11/22 | | Indianapolis Colts | 71,320 | L | 15-17 | | |
| 11/29 | | Pittsburgh Steelers | 71,314 | W | 20-17 OT | | |
| 12/07 | @ | Green Bay Packers | 70,286 | L | 14-27 | | |
| 12/13 | | Detroit Lions | 70,673 | W | 48-3 | | |
| 12/20 | | Chicago Bears | 71,011 | W | 31-7 | | |
| 12/27 | @ | Pittsburgh Steelers | 64,068 | L | 20-23 | | |
| 1/3/10 | @ | Oakland Raiders | 38,400 | W | 21-13 | | |
| AFC W | AFC Wild Card Playoff Game | | | | | | |
| | | New England Patriots | 68,756 | W | 33-14 | | |
| | | onal Playoff Game | | | | | |
| 1/16/10 | @ | Indianapolis Colts | 67,535 | L | 3-20 | | |

2010: 12-4 HEAD COACH: JOHN HARBAUGH

| 2nd A | FC N | lorth - Wild Card • Top Dra | aft Choice: OL | B Serg | jio Kindle |
|---------|------|-----------------------------|----------------|--------|------------|
| 09/13 | @ | New York Jets | 78,127 | W | 10-9 |
| 09/19 | @ | Cincinnati Bengals | 64,071 | L | 10-15 |
| 09/26 | | Cleveland Browns | 71,119 | W | 24-17 |
| 10/03 | @ | Pittsburgh Steelers | 64,729 | W | 17-14 |
| 10/10 | | Denver Broncos | 71,246 | W | 31-17 |
| 10/17 | @ | New England Patriots | 68,756 | L | 20-23 OT |
| 10/24 | | Buffalo Bills | 71,220 | W | 37-34 OT |
| 11/07 | | Miami Dolphins | 71,305 | W | 26-10 |
| 11/11 | @ | Atlanta Falcons | 68,474 | L | 21-26 |
| 11/21 | @ | Carolina Panthers | 73,021 | W | 37-13 |
| 11/28 | | Tampa Bay Buccaneers | 70,989 | W | 17-10 |
| 12/05 | | Pittsburgh Steelers | 71,418 | L | 10-13 |
| 12/13 | @ | Houston Texans | 71,413 | W | 34-28 OT |
| 12/19 | | New Orleans Saints | 71,432 | W | 30-24 |
| 12/26 | @ | Cleveland Browns | 65,028 | W | 20-10 |
| 1/2/11 | | Cincinnati Bengals | 71,088 | W | 13-7 |
| AFC W | | Card Playoff Game | | | |
| 1/9/11 | @ | Kansas City Chiefs | 72,190 | W | 30-7 |
| AFC Di | visi | onal Playoff Game | | | |
| 1/15/11 | @ | Pittsburgh Steelers | 64,879 | L | 24-31 |

2011: 12-4 HEAD COACH: JOHN HARBAUGH

| 1st AF | C No | orth - Division Title • Top | Draft Choice: | CB Jimn | ny Smith | | |
|---------|-----------------------------|-----------------------------|----------------------|----------------|----------|--|--|
| 09/11 | | Pittsburgh Steelers | 71,434 | W | 35-7 | | |
| 09/18 | @ | Tennessee Titans | 69,143 | L | 13-26 | | |
| 09/25 | @ | St. Louis Rams | 56,289 | W | 37-7 | | |
| 10/02 | | New York Jets | 71,247 | W | 34-17 | | |
| 10/16 | | Houston Texans | 71,154 | W | 29-14 | | |
| 10/24 | @ | Jacksonville Jaguars | 62,976 | L | 7-12 | | |
| 10/30 | | Arizona Cardinals | 71,022 | W | 30-27 | | |
| 11/06 | @ | Pittsburgh Steelers | 64,851 | W | 23-20 | | |
| 11/13 | @ | Seattle Seahawks | 66,522 | L | 17-22 | | |
| 11/20 | | Cincinnati Bengals | 71,320 | W | 31-24 | | |
| 11/24 | | San Francisco 49ers | 71,345 | W | 16-6 | | |
| 12/04 | @ | Cleveland Browns | 63,648 | W | 24-10 | | |
| 12/11 | | Indianapolis Colts | 71,187 | W | 24-10 | | |
| 12/18 | @ | San Diego Chargers | 67,242 | L | 14-34 | | |
| 12/24 | | Cleveland Browns | 71,083 | W | 20-14 | | |
| 1/1/12 | @ | Cincinnati Bengals | 63,439 | W | 24-16 | | |
| AFC Di | AFC Divisional Playoff Game | | | | | | |
| 1/15/12 | <u> </u> | Houston Texans | 71,547 | W | 20-13 | | |
| AFC CI | nam | pionship Game | | | | | |
| | | New Fngland Patriots | 68.756 | L | 20-23 | | |

BALTIMORE RAVENS.COM

2012: 10-6 HEAD COACH: JOHN HARBAUGH

| 1st AFC | Noi | th - Division Title • Top Draft C | hoice: OLE | 3 Courtne | ey Upshaw |
|---------------|-------|-----------------------------------|------------|-----------|-----------|
| 09/10 | | Cincinnati Bengals | 71,064 | W | 44-13 |
| 09/16 | @ | Philadelphia Eagles | 69,144 | L | 23-24 |
| 09/23 | | New England Patriots | 71,269 | W | 31-30 |
| 09/27 | | Cleveland Browns | 70,944 | W | 23-16 |
| 10/07 | @ | Kansas City Chiefs | 68,803 | W | 9-6 |
| 10/14 | | Dallas Cowboys | 71,384 | W | 31-29 |
| 10/21 | @ | Houston Texans | 71,708 | L | 13-43 |
| 11/04 | @ | Cleveland Browns | 65,449 | W | 25-15 |
| 11/11 | | Oakland Raiders | 71,339 | W | 55-20 |
| 11/18 | @ | Pittsburgh Steelers | 63,446 | W | 13-10 |
| 11/25 | @ | San Diego Chargers | 57,882 | W | 16-13 OT |
| 12/02 | | Pittsburgh Steelers | 71,442 | L | 20-23 |
| 12/09 | @ | Washington | 81,178 | L | 28-31 OT |
| 12/16 | | Denver Broncos | 71,317 | L | 17-34 |
| 12/23 | | New York Giants | 71,470 | W | 33-14 |
| 12/30 | @ | Cincinnati Bengals | 61,565 | L | 17-23 |
| AFC W | ild (| Card Playoff Game | | | |
| 1/6/13 | | Indianapolis Colts | 71,379 | W | 24-9 |
| AFC Di | visi | onal Playoff Game | | | |
| 1/12/13 | @ | Denver Broncos | 76,732 | W | 38-35 20T |
| AFC Ch | am | pionship Game | | | |
| 1/20/13 | @ | New England Patriots | 68,756 | W | 28-13 |
| Super I | Bov | VI XLVII (New Orleans, LA) | | | |
| 2/3/13 | VS. | San Francisco 49ers | 71,024 | W | 34-31 |



2013: 8-8 HEAD COACH: JOHN HARBAUGH 3rd AFC North • Top Draft Choice: S Matt Elam

| STU AFC NOTH * TOP DIGIT CHOICE. S MAIL EIGHT | | | | | | | | |
|---|---|-----------------------------|--------|---|----------|--|--|--|
| 09/05 | @ | Denver Broncos | 76,977 | L | 27-49 | | | |
| 09/15 | | Cleveland Browns | 71,098 | W | 14-6 | | | |
| 09/22 | | Houston Texans | 71,168 | W | 30-9 | | | |
| 09/29 | @ | Buffalo Bills | 68,296 | L | 20-23 | | | |
| 10/06 | @ | Miami Dolphins | 68,342 | W | 26-23 | | | |
| 10/13 | | Green Bay Packers | 71,319 | L | 17-19 | | | |
| 10/20 | @ | Pittsburgh Steelers | 62,295 | L | 16-19 | | | |
| 11/03 | @ | Cleveland Browns | 71,513 | L | 18-24 | | | |
| 11/10 | | Cincinnati Bengals | 70,992 | W | 20-17 OT | | | |
| 11/17 | @ | Chicago Bears | 62,367 | L | 20-23 OT | | | |
| 11/24 | | New York Jets | 71,148 | W | 19-3 | | | |
| 11/28 | | Pittsburgh Steelers | 71,005 | W | 22-20 | | | |
| 12/08 | | Minnesota Vikings | 70,921 | W | 29-26 | | | |
| 12/16 | @ | Detroit Lions | 64,742 | W | 18-16 | | | |
| 12/22 | | New England Patriots | 71,433 | L | 7-41 | | | |
| 12/29 | @ | Cincinnati Bengals | 62,406 | L | 17-34 | | | |
| | | | | | | | | |

31-35

L

2014: 10-6 HEAD COACH: JOHN HARBAUGH

3rd AFC North - Wild Card • Top Draft Choice: LB C.J. Mosley

| 09/07 | | Cincinnati Bengals | 70,925 | L | 16-23 | |
|----------------------------|-----------------------------|----------------------|--------|---|-------|--|
| 09/11 | | Pittsburgh Steelers | 71,181 | W | 26-6 | |
| 09/21 | @ | Cleveland Browns | 67,407 | W | 23-21 | |
| 09/28 | | Carolina Panthers | 71,218 | W | 38-10 | |
| 10/05 | @ | Indianapolis Colts | 65,258 | L | 13-20 | |
| 10/12 | @ | Tampa Bay Buccaneers | 60,041 | W | 48-17 | |
| 10/19 | | Atlanta Falcons | 71,184 | W | 29-7 | |
| 10/26 | @ | Cincinnati Bengals | 55,711 | L | 24-27 | |
| 11/02 | @ | Pittsburgh Steelers | 63,971 | L | 23-43 | |
| 11/09 | | Tennessee Titans | 70,914 | W | 21-7 | |
| 11/24 | @ | New Orleans Saints | 73,373 | W | 34-27 | |
| 11/30 | | San Diego Chargers | 71,060 | L | 33-34 | |
| 12/07 | @ | Miami Dolphins | 70,244 | W | 28-13 | |
| 12/14 | | Jacksonville Jaguars | 70,801 | W | 20-12 | |
| 12/21 | @ | Houston Texans | 71,771 | L | 13-25 | |
| 12/28 | | Cleveland Browns | 71,070 | W | 20-10 | |
| AFC Wild Card Playoff Game | | | | | | |
| | | Pittsburgh Steelers | 62,780 | W | 30-17 | |
| AFC Di | AFC Divisional Playoff Game | | | | | |
| | | | | | | |



68,756

1/10/15 @ New England Patriots

OLB Terrell Suggs helped lead the Ravens to a 30-17 victory in the 2014 Wild Card Playoff victory at Pittsburgh, posting 6 tackles and 1 INT.

2015: 5-11 HEAD COACH: JOHN HARBAUGH

3rd AFC North • Top Draft Choice: WR Breshad Perriman

| 09/13 | @ | Denver Broncos | 76,798 | L | 13-19 |
|--------|---|----------------------|--------|---|----------|
| 09/20 | @ | Oakland Raiders | 53,500 | L | 33-37 |
| 09/27 | | Cincinnati Bengals | 70,970 | L | 24-28 |
| 10/01 | @ | Pittsburgh Steelers | 63,929 | W | 23-20 OT |
| 10/11 | | Cleveland Browns | 71,046 | L | 30-33 OT |
| 10/18 | @ | San Francisco 49ers | 70,799 | L | 20-25 |
| 10/26 | @ | Arizona Cardinals | 64,722 | L | 18-26 |
| 11/01 | | San Diego Chargers | 70,829 | W | 29-26 |
| 11/15 | | Jacksonville Jaguars | 70,837 | L | 20-22 |
| 11/22 | | St. Louis Rams | 71,105 | W | 16-13 |
| 11/30 | @ | Cleveland Browns | 64,380 | W | 33-27 |
| 12/06 | @ | Miami Dolphins | 64,519 | L | 13-15 |
| 12/13 | | Seattle Seahawks | 71,179 | L | 6-35 |
| 12/20 | | Kansas City Chiefs | 70,791 | L | 14-34 |
| 12/27 | | Pittsburgh Steelers | 71,261 | W | 20-17 |
| 1/3/16 | @ | Cincinnati Bengals | 57,254 | L | 16-24 |
| ., -, | _ | July and | 0.7=0. | _ | |

2016: 8-8 HEAD COACH: JOHN HARBAUGH

2nd AFC North • Top Draft Choice: T Ronnie Stanley

| 09/11 | | Buffalo Bills | 71,104 | W | 13-7 |
|--------|---|----------------------|--------|---|-------|
| 09/18 | @ | Cleveland Browns | 67,431 | W | 25-20 |
| 09/25 | @ | Jacksonville Jaguars | 60,127 | W | 19-17 |
| 10/02 | | Oakland Raiders | 71,152 | L | 27-28 |
| 10/09 | | Washington | 71,318 | L | 10-16 |
| 10/16 | @ | New York Giants | 78,487 | L | 23-27 |
| 10/23 | @ | New York Jets | 78,160 | L | 16-24 |
| 11/06 | | Pittsburgh Steelers | 71,286 | W | 21-14 |
| 11/10 | | Cleveland Browns | 70,921 | W | 28-7 |
| 11/20 | @ | Dallas Cowboys | 93,056 | L | 17-27 |
| 11/27 | | Cincinnati Bengals | 70,903 | W | 19-14 |
| 12/04 | | Miami Dolphins | 70,916 | W | 38-6 |
| 12/12 | @ | New England Patriots | 66,829 | L | 23-30 |
| 12/18 | | Philadelphia Eagles | 71,223 | W | 27-26 |
| 12/25 | @ | Pittsburgh Steelers | 66,276 | L | 27-31 |
| 1/1/17 | @ | Cincinnati Bengals | 54,944 | L | 10-27 |

2017: 9-7 HEAD COACH: JOHN HARBAUGH

2nd AFC North • Top Draft Choice: CB Marlon Humphrey

| - | End the Chords Top Brant Onorder OB Marion Hampiney | | | | | |
|-------|---|----------------------|--------|---|----------|--|
| 09/10 | @ | Cincinnati Bengals | 55,254 | W | 20-0 | |
| 09/17 | | Cleveland Browns | 70,605 | W | 24-10 | |
| 09/24 | @ | Jacksonville Jaguars | 84,592 | L | 7-44 | |
| 10/01 | | Pittsburgh Steelers | 71,126 | L | 9-26 | |
| 10/08 | @ | Oakland Raiders | 54,980 | W | 30-17 | |
| 10/15 | | Chicago Bears | 70,616 | L | 24-27 OT | |
| 10/22 | @ | Minnesota Vikings | 66,751 | L | 16-24 | |
| 10/26 | | Miami Dolphins | 70,408 | W | 40-0 | |
| 11/05 | @ | Tennessee Titans | 67,322 | L | 20-23 | |
| 11/19 | @ | Green Bay Packers | 77,945 | W | 23-0 | |
| 11/27 | | Houston Texans | 70,357 | W | 23-16 | |
| 12/03 | | Detroit Lions | 70,500 | W | 44-20 | |
| 12/10 | @ | Pittsburgh Steelers | 60,069 | L | 38-39 | |
| 12/17 | @ | Cleveland Browns | 56,434 | W | 27-10 | |
| 12/23 | | Indianapolis Colts | 70,590 | W | 23-16 | |
| 12/31 | | Cincinnati Bengals | 70,507 | L | 27-31 | |
| | | | | | | |



Rookie CB Marlon Humphrey recorded 3 tackles, 2 PD and 1 INT in the Ravens' 23-0 victory at Green Bay, marking Baltimore's third shutout win of the 2017 campaign.

17-23

12-28

| 2018: 10-6 |
|--|
| HEAD COACH: JOHN HARBAUGH |
| . Division Title • Ton Draft Choice: TF Havd |

| 1st AF0 | C No | orth - Division Title • To | p Draft Choice: | TE Hay | den Hurst |
|---------|------|----------------------------|-----------------|--------|-----------|
| 09/09 | | Buffalo Bills | 70,591 | W | 47-3 |
| 09/13 | @ | Cincinnati Bengals | 50,018 | L | 23-34 |
| 09/23 | | Denver Broncos | 70,156 | W | 27-14 |
| 09/30 | @ | Pittsburgh Steelers | 62,030 | W | 26-14 |
| 10/07 | @ | Cleveland Browns | 67,431 | L | 9-12 OT |
| 10/14 | @ | Tennessee Titans | 64,441 | W | 21-0 |
| 10/21 | | New Orleans Saints | 70,639 | L | 23-24 |
| 10/28 | @ | | 73,843 | L | 21-36 |
| 11/04 | | Pittsburgh Steelers | 70,997 | L | 16-23 |
| 11/18 | | Cincinnati Bengals | 70,077 | W | 24-21 |
| 11/25 | | Oakland Raiders | 70,035 | W | 34-17 |
| 12/02 | @ | Atlanta Falcons | 72,262 | W | 26-16 |
| 12/09 | @ | Kansas City Chiefs | 74,336 | L | 24-27 OT |
| 12/16 | | Tampa Bay Buccane | ers 70,031 | W | 20-12 |
| 12/22 | @ | Los Angeles Chargers | s 25,571 | W | 22-10 |
| 12/30 | | Cleveland Browns | 70,925 | W | 26-24 |
| | | | | | |

2019: 14-2 HEAD COACH: JOHN HARBAUGH

70,432

71,254

AFC Wild Card Playoff Game

Los Angeles Chargers

Tennessee Titans

1/6/19

1/11/20

| 1st AFC North - Division Title • Top Draft Choice: WR Marquise Brown | | | | | | | |
|--|---|----------------------|--------|------|----------|--|--|
| 09/08 | @ | Miami Dolphins . | 65,012 | W | 59-10 | | |
| 09/15 | | Arizona Cardinals | 70,126 | W | 23-17 | | |
| 09/22 | @ | Kansas City Chiefs | 73,390 | L | 28-33 | | |
| 09/29 | | Cleveland Browns | 70,686 | L | 25-40 | | |
| 10/06 | @ | Pittsburgh Steelers | 64,037 | W | 26-23 OT | | |
| 10/13 | | Cincinnati Bengals | 70,051 | W | 23-17 | | |
| 10/20 | @ | Seattle Seahawks | 69,012 | W | 30-16 | | |
| 11/03 | | New England Patriots | 71,157 | W | 37-20 | | |
| 11/10 | @ | Cincinnati Bengals | 45,918 | W | 49-13 | | |
| 11/17 | | Houston Texans | 70,731 | W | 41-7 | | |
| 11/25 | @ | | | 45-6 | | | |
| 12/01 | | San Francisco 49ers | 71,029 | W | 20-17 | | |
| 12/08 | @ | Buffalo Bills | 69,134 | W | 24-17 | | |
| 12/12 | | NY Jets | 70,545 | W | 42-21 | | |
| 12/22 | @ | Cleveland Browns | 67,431 | W | 31-15 | | |
| 12/29 | | | | | | | |
| AFC Divisional Playoff Game | | | | | | | |



In 2019, John Harbaugh led Baltimore to a franchise-best 14-2 record, a mark that included a 12-game win streak to close out regular season play.

2020: 11-5 HEAD COACH: JOHN HARBAUGH

| 2nd AFC North • lop Draft Choice: LB Patrick Queen | | | | | |
|--|------|--------------------------|--------|---|----------|
| 09/13 | | Cleveland Browns | n/a | W | 38-6 |
| 09/20 | @ | | n/a | W | 33-16 |
| 09/28 | | Kansas City Chiefs | n/a | L | 20-34 |
| 10/04 | @ | Washington Football Team | n/a | W | 31-17 |
| 10/11 | | Cincinnati Bengals | n/a | W | 27-3 |
| 10/18 | @ | | 5,500 | W | 30-28 |
| 11/01 | | Pittsburgh Steelers | 4,345 | L | 24-28 |
| 11/08 | @ | | 12,200 | W | 24-10 |
| 11/15 | @ | New England Patriots | n/a | L | 17-23 |
| 11/22 | | Tennessee Titans | n/a | L | 24-30 OT |
| 12/02 | @ | | n/a | L | 14-19 |
| 12/08 | | Dallas Cowboys | n/a | W | 34-17 |
| 12/14 | @ | Cleveland Browns | 11,974 | W | 47-42 |
| 12/20 | | Jacksonville Jaguars | n/a | W | 40-14 |
| 12/27 | | New York Giants | n/a | W | 27-13 |
| 1/3/21 | @ | Cincinnati Bengals | 10,499 | W | 38-3 |
| AFC Wild Card Playoff Game | | | | | |
| 1/10/21 | @ | Tennessee Titans | 14,029 | W | 20-13 |
| AFC Di | visi | onal Playoff Game | | | |
| | | Buffalo Bills | 6,772 | L | 3-17 |
| | | | | | |

2021: 8-9 HEAD COACH: JOHN HARBAUGH

| 4th | AF | C North • Top Draft | Choice: WR Rasl | nod Bat | teman |
|--------|----|--------------------------|-----------------|---------|----------|
| 09/13 | @ | Las Vegas Raiders | 61,756 | L | 27-33 OT |
| 09/19 | | Kansas City Chiefs | 70,417 | W | 36-35 |
| 09/26 | @ | Detroit Lions | 50,788 | W | 19-17 |
| 10/03 | @ | Denver Broncos | 76,490 | W | 23-7 |
| 10/11 | | Indianapolis Colts | 70,510 | W | 31-25 OT |
| 10/17 | | L.A. Chargers | 70,704 | W | 34-6 |
| 10/24 | | Cincinnati Bengals | 70,659 | L | 17-41 |
| 11/07 | | Minnesota Vikings | 70,599 | W | 34-31 OT |
| 11/11 | @ | Miami Dolphins | 65,948 | L | 10-22 |
| 11/21 | @ | Chicago Bears | 60,679 | W | 16-13 |
| 11/28 | | Cleveland Browns | 70,355 | W | 16-10 |
| 12/05 | @ | Pittsburgh Steelers | 59,303 | L | 19-20 |
| 12/12 | @ | Cleveland Browns | 67,431 | L | 22-24 |
| 12/19 | | Green Bay Packers | 70,815 | L | 30-31 |
| 12/26 | @ | Cincinnati Bengals | 63,922 | L | 21-41 |
| 1/2/22 | | L.A. Rams | 70,328 | L | 19-20 |
| 1/9/22 | | Pittsburgh Steelers | 70,453 | L | 13-16 OT |

2022: 10-7 HEAD COACH: JOHN HARBAUGH d AFC North • Top Draft Choice: S Kyle Hamilton

| 2nd AFC North • Top Draft Choice: S Kyle Hamilton | | | | | | |
|---|-----|----------------------|--------|---|-------|--|
| 09/11 | @ | New York Jets | 78,827 | W | 24-9 | |
| 09/18 | | Miami Dolphins | 70,582 | L | 38-42 | |
| 09/25 | @ | New England Patriots | 65,878 | W | 37-26 | |
| 10/02 | | Buffalo Bills | 70,494 | L | 20-23 | |
| 10/09 | | Cincinnati Bengals | 70,548 | W | 19-17 | |
| 10/16 | @ | New York Giants | 78,019 | L | 20-24 | |
| 10/23 | | Cleveland Browns | 70,461 | W | 23-20 | |
| 10/27 | @ | Tampa Bay Buccaneers | 68,912 | W | 27-22 | |
| 11/07 | @ | New Orleans Saints | 70,010 | W | 27-13 | |
| 11/20 | | Carolina Panthers | 70,677 | W | 13-3 | |
| 11/27 | @ | Jacksonville Jaguars | 59,560 | L | 27-28 | |
| 12/04 | | Denver Broncos | 70,443 | W | 10-9 | |
| 12/11 | @ | | 66,326 | W | 16-14 | |
| 12/17 | @ | Cleveland Browns | 67,431 | L | 3-13 | |
| 12/24 | | Atlanta Falcons | 70,467 | W | 17-9 | |
| 1/1/23 | | Pittsburgh Steelers | 71,042 | L | 13-16 | |
| 1/8/23 | @ | Cincinnati Bengals | 65,849 | L | 16-27 | |
| AFC W | ild | Card Playoff Game | | | | |
| 4 /4 = /00 | | | 00 000 | | 47.04 | |

66,399

L

1/15/23 @ Cincinnati Bengals

17-24

VS. AFC NORTH

CINCINNATI BENGALS HEAD COACH ZAC TAYLOR

11/03/96

12/08/96

09/07/97

12/21/97

Ravens Lead Regular Season Series, 28-26 **Preseason Series, No Meetings**

Bengals

Bengals

Ravens

Bengals



24-21 Bal. 60,743

16-14 @ Cin. 50,917

| 12/21/9/ | Bengais | 10-14 @ UIII |
|------------|---------------|----------------------|
| 09/27/98 | Ravens | 31-21 Bal 68,154 |
| 11/22/98 | Ravens | 20-13 @ Cin |
| 11/21/99 | Ravens | 34-31 @ Cin 43,279 |
| 12/26/99 | Ravens | 22-0 Bal 68,036 |
| 09/24/00 | Ravens | 37-0 Bal |
| 11/05/00 | Ravens | 27-7 @ Cin 54,759 |
| 09/23/01 | Bengals | 21-10 @ Cin 49,632 |
| 12/23/01 | Ravens | 16-0 Bal |
| 11/10/02 | Ravens | 38-27 Bal 69,024 |
| 12/01/02 | Ravens | 27-23 @ Cin |
| 10/19/03 | Bengals | 34-26 @ Cin |
| 12/07/03 | Ravens | 31-13 Bal |
| 09/26/04 | Ravens | 23-9 @ Cin 65,575 |
| 12/05/04 | Bengals | 27-26 Bal 69,695 |
| 11/06/05 | Bengals | 21-9 Bal |
| 11/27/05 | Bengals | 42-29 @ Cin 65,680 |
| | | |
| 11/05/06 | Ravens | 26-20 Bal |
| 11/30/06 | Bengals | 13-7 @ Cin 65,973 |
| 09/10/07 | Bengals | 27-20 @ Cin |
| 11/11/07 | Bengals | 21-7 Bal |
| 09/07/08 | Ravens | 17-10 Bal |
| 11/30/08 | Ravens | 34-3 @ Cin 63,871 |
| 10/11/09 | Bengals | 17-14 Bal |
| 11/08/09 | Bengals | 17-7 @ Cin 64,313 |
| 09/19/10 | Bengals | 15-10 @ Cin 64,071 |
| 01/02/11 | Ravens | 13-7 Bal 71,088 |
| 11/20/11 | Ravens | 31-24 Bal 71,320 |
| 01/01/12 | Ravens | 24-16 @ Cin 63,439 |
| 09/10/12 | Ravens | 44-13 Bal 71,064 |
| 12/30/12 | Bengals | 23-17 @ Cin 61,565 |
| 11/10/13 | Ravens | 20-17 Bal. OT 70,992 |
| 12/29/13 | Bengals | 34-17 @ Cin 62,406 |
| 09/07/14 | Bengals | 23-16 Bal 70,925 |
| 10/26/14 | Bengals | 27-24 @ Cin |
| 09/27/15 | Bengals | 28-24 Bal |
| 01/03/16 | Bengals | 24-16 @ Cin |
| 11/27/16 | Ravens | 19-14 Bal |
| 01/01/17 | Bengals | 27-10 @ Cin 54,944 |
| 09/10/17 | Ravens | 20-0 @ Cin |
| 12/31/17 | Bengals | 31-27 Bal |
| 09/13/18 | Bengals | 34-23 @ Cin 50,018 |
| 11/18/18 | Ravens | 24-21 Bal |
| 10/13/19 | Ravens | 23-17 Bal |
| 11/10/19 | _ | 49-13 @ Cin |
| | Ravens | |
| 10/11/20 | Ravens | 27-3 Bal |
| 01/03/21 | Ravens | 38-3 @ Cin |
| 10/24/21 | Bengals | 41-17 Bal |
| 12/26/21 | Bengals | 41-21 @ Cin 63,922 |
| 10/09/22 | Ravens | 19-17 Bal |
| 01/08/23 | Bengals | 27-16 @ Cin 65,849 |
| Bengals Le | ead Postseaso | on Series, 1-0 |
| 01/15/23 | Bengals | 24-17 @ Cin |
| , | Wild Card | |
| | | |
| | | |

CLEVELAND BROWNS HEAD COACH KEVIN STEFANSKI

Ravens Lead Regular Season Series, 35-13 **Preseason Series, No Meetings**



| 09/26/99 | Ravens | 17-10 Bal | 68,803 |
|----------|--------|----------------|--------|
| 11/07/99 | Ravens | 41-9 @ Cle | |
| 10/01/00 | Ravens | 12-0 @ Cle | |
| 11/26/00 | Ravens | 44-7 Bal | |
| 10/21/01 | Browns | 24-14 @ Cle | |
| 11/18/01 | Browns | 27-17 Bal | |
| 10/06/02 | Ravens | 26-21 @ Cle | |
| 12/22/02 | Browns | 14-13 Bal | |
| 09/14/03 | Ravens | 33-13 Bal | |
| 12/21/03 | Ravens | 35-0 @ Cle | |
| 09/12/04 | Browns | 20-3 @ Cle | 73 068 |
| 11/07/04 | Ravens | 27-13 Bal | |
| 10/16/05 | Ravens | 16-3 Bal | |
| 01/01/06 | Browns | 20-16 @ Cle | |
| 09/24/06 | Ravens | 15-14 @ Cle | |
| 12/17/06 | Ravens | 27-17 Bal | |
| 09/30/07 | Browns | 27-17 Bai | |
| 11/18/07 | Browns | 33-30 Bal. OT | |
| | Ravens | | |
| 09/21/08 | | 28-10 Bal | |
| 11/02/08 | Ravens | 37-27 @ Cle | |
| 09/27/09 | Ravens | 34-3 Bal | |
| 11/16/09 | Ravens | 16-0 @ Cle | |
| 09/26/10 | Ravens | 24-17 Bal | |
| 12/26/10 | Ravens | 20-10 @ Cle | |
| 12/04/11 | Ravens | 24-10 @ Cle | |
| 12/24/11 | Ravens | 20-14 Bal | |
| 09/27/12 | Ravens | 23-16 Bal | |
| 11/04/12 | Ravens | 25-15 @ Cle | |
| 09/15/13 | Ravens | 14-6 Bal | |
| 11/03/13 | Browns | 24-18 @ Cle | |
| 09/21/14 | Ravens | 23-21 @ Cle | |
| 12/28/14 | Ravens | 20-10 Bal | |
| 10/11/15 | Browns | 33-30 Bal. OT | |
| 11/30/15 | Ravens | 33-27 @ Cle | |
| 09/18/16 | Ravens | 25-20 @ Cle | |
| 11/10/16 | Ravens | 28-7 Bal | |
| 09/17/17 | Ravens | 24-10 Bal | |
| 12/17/17 | Ravens | 27-10 @ Cle | |
| 10/07/18 | Browns | 12-9 @ Cle. OT | |
| 12/30/18 | Ravens | 26-24 Bal | 70,925 |
| 09/29/19 | Browns | 40-25 Bal | 70,686 |
| 12/22/19 | Ravens | 31-15 @ Cle | 67,431 |
| 09/13/20 | Ravens | 38-6 Bal | n/a |
| 12/14/20 | Ravens | 47-42 @ Cle | 11,974 |
| 11/28/21 | Ravens | 16-10 Bal | |
| 12/12/21 | Browns | 24-22 @ Cle | |
| 10/23/22 | Ravens | 23-20 Bal | |
| 12/17/22 | Browns | 13-3 @ Cle | |
| | | | • |

PITTSBURGH STEELERS HEAD COACH MIKE TOMLIN

Steelers Lead Regular Season Series, 30-24 **Preseason Series, No Meetings**



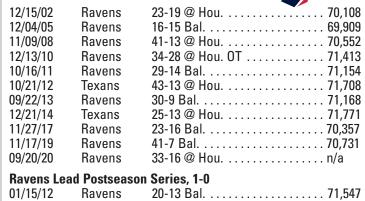
| 09/08/96 | Steelers | 31-17 @ Pit 57,241 |
|----------|----------|--------------------|
| 12/01/96 | Ravens | 31-17 Bal 51,822 |
| 10/05/97 | Steelers | 42-34 Bal 64,421 |
| 11/09/97 | Steelers | 37-0 @ Pit |

| | VS A | FC NORTH CONT'D |
|----------------------|----------------------|-------------------------------------|
| 00/00/00 | - 4 4 4 | |
| 09/06/98 | Steelers | 20-13 Bal |
| 10/18/98 | Steelers Steelers | 16-6 @ Pit |
| 09/19/99 12/12/99 | Ravens | 23-20 Bal |
| 09/03/00 | Ravens | 16-0 @ Pit |
| 10/29/00 | Steelers | 9-6 Bal |
| 11/04/01 | Ravens | 13-10 @ Pit |
| 12/16/01 | Steelers | 26-21 Bal |
| 10/27/02 | Steelers | 31-18 Bal 69,638 |
| 12/29/02 | Steelers | 34-31 @ Pit |
| 09/07/03 | Steelers | 34-15 @ Pit 63,157 |
| 12/28/03 | Ravens | 13-10 Bal. OT 70,001 |
| 09/19/04 | Ravens | 30-13 Bal 69,859 |
| 12/26/04 | Steelers | 20-7 @ Pit 64,227 |
| 10/31/05 | Steelers | 20-19 @ Pit |
| 11/20/05 | Ravens | 16-13 Bal. OT |
| 11/26/06 | Ravens | 27-0 Bal |
| 12/24/06 | Ravens | 31-7 @ Pit 63,224 |
| 11/05/07 12/30/07 | Steelers Ravens | 38-7 @ Pit |
| 09/29/08 | Steelers | 23-20 @ Pit. OT 64,038 |
| 12/14/08 | Steelers | 13-9 Bal |
| 11/29/09 | Ravens | 20-17 Bal. OT |
| 12/27/09 | Steelers | 23-20 @ Pit |
| 10/03/10 | Ravens | 17-14 @ Pit |
| 12/05/10 | Steelers | 13-10 Bal |
| 09/11/11 | Ravens | 35-7 Bal |
| 11/06/11 | Ravens | 23-20 @ Pit |
| 11/18/12 | Ravens | 13-10 @ Pit |
| 12/02/12 | Steelers | 23-20 Bal |
| 10/20/13 | Steelers | 19-16 @ Pit 62,295 |
| 11/28/13 | Ravens | 22-20 Bal |
| 09/11/14 | Ravens | 26-6 Bal |
| 11/02/14 | Steelers | 43-23 @ Pit 63,971 |
| 10/01/15 | Ravens | 23-20 @ Pit. OT 63,929 20-17 Bal |
| 12/27/15 11/06/16 | Ravens Ravens | 21-14 Bal |
| 12/25/16 | Steelers | 31-27 @ Pit |
| 10/01/17 | Steelers | 26-9 Bal |
| 12/10/17 | Steelers | 39-38 @ Pit |
| 09/30/18 | Ravens | 26-14 @ Pit |
| 11/04/18 | Steelers | 23-16 Bal |
| 10/06/19 | Ravens | 26-23 @ Pit. OT |
| 12/29/19 | Ravens | 28-10 Bal |
| 11/01/20 | Steelers | 28-24 Bal 4,345 |
| 12/02/20 | Steelers | 19-14 @ Pitn/a |
| 12/05/21 | Steelers | 20-19 @ Pit |
| 01/09/22 | Steelers | 16-13 Bal. OT 70,453 |
| 12/11/22 | Ravens | 16-14 @ Pit |
| 01/01/23 | Steelers | 16-13 Bal 71,042 |
| Steelers Lea | ad Postseaso | on Series, 3-1 |
| 01/20/02 | Steelers | 27-10 @ Pit |
| | Divisional P | |
| 01/18/09 | Steelers | 23-14 @ Pit |
| | AFC Champ | ionship |
| 01/15/11 | Steelers | 31-24 @ Pit |
| 04/00/45 | Divisional P | layott |
| 01/03/15 | Ravens | 30-17 @ Pit 62,780 |
| | Wild Card | |

VS. AFC SOUTH

HOUSTON TEXANS HEAD COACH DEMECO RYANS

Ravens Lead Regular Season Series, 9-2 **Preseason Series, No Meetings**



INDIANAPOLIS COLTS HEAD COACH SHANE STEICHEN

Divisional Playoff

Colts Lead Regular Season Series, 8-6 **Ravens Lead Preseason Series, 2-0**



| Preseason | | | | | |
|-------------|-----------------------------------|----------------------|--|--|--|
| 08/20/16 | Ravens | 19-18 @ Ind 65,327 | | | |
| 08/20/18 | Ravens | 20-19 @ Ind 60,576 | | | |
| Regular Sea | ason | | | | |
| 10/13/96 | Colts | 26-21 @ Ind 56,978 | | | |
| 11/29/98 | Ravens | 38-31 Bal | | | |
| 12/02/01 | Ravens | 39-27 Bal 69,382 | | | |
| 10/13/02 | Colts | 22-20 @ Ind 56,174 | | | |
| 12/09/04 | Colts | 20-10 @ Ind 57,240 | | | |
| 09/11/05 | Colts | 24-7 Bal | | | |
| 12/09/07 | Colts | 44-20 Bal 70,513 | | | |
| 10/12/08 | Colts | 31-3 @ Ind | | | |
| 11/22/09 | Colts | 17-15 Bal | | | |
| 12/11/11 | Ravens | 24-10 Bal 71,187 | | | |
| 10/05/14 | Colts | 20-13 @ Ind 65,258 | | | |
| 12/23/17 | Ravens | 23-16 Bal 70,590 | | | |
| 11/08/20 | Ravens | 24-10 @ Ind 12,200 | | | |
| 10/11/21 | Ravens | 31-25 Bal. OT 70,510 | | | |
| Colts Lead | Colts Lead Postseason Series, 2-1 | | | | |
| 01/13/07 | Colts | 15-6 Bal 71,162 | | | |
| | Divisional F | Playoff | | | |
| 01/16/10 | Colts | 20-3 @ Ind 67,535 | | | |
| | Divisional F | | | | |
| 01/06/13 | Ravens | 24-9 Bal | | | |

JACKSONVILLE JAGUARS HEAD COACH DOUG PEDERSON

Wild Card

Jaguars Lead Regular Season Series, 13-10 Ravens Lead Preseason Series, 2-0

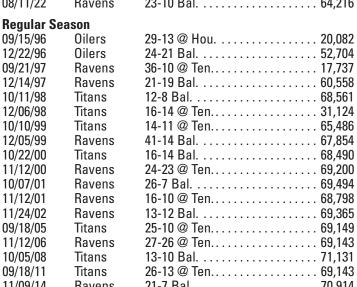


Preseason

| 08/23/12 08/08/19 | Ravens Ravens | 48-17 Bal |
|----------------------|------------------|-----------|
| | | · · |

| | | THE CALL | |
|--|------------------------|-----------------------------|--|
| ** | VS. A | FC SOUTH CONT'D | |
| Regular Se | eason | | |
| 11/10/96 | Jaguars | 30-27 @ Jax 64,628 | |
| 11/24/96 | Jaguars | 28-25 Bal. OT 57,384 | |
| 08/31/97 | Jaguars | 28-27 Bal 61,018 | |
| 11/30/97 | Jaguars | 29-27 @ Jax 63,712 | |
| 09/20/98 | Jaguars | 24-10 @ Jax 67,069 | |
| 11/01/98 | Jaguars | 45-19 Bal | |
| 11/14/99 | Jaguars | 6-3 @ Jax 67,391 | |
| 11/28/99 | Jaguars | 30-23 Bal | |
| 09/10/00 | Ravens | 39-36 Bal | |
| 10/08/00 | Ravens | 15-10 @ Jax 65,194 | |
| 10/28/01 | Ravens | 18-17 Bal 69,439 | |
| 11/25/01 | Ravens | 24-21 @ Jax 53,530 | |
| 10/20/02 | Ravens | 17-10 Bal 69,173 | |
| 11/02/03 | Ravens | 24-17 Bal 69,486 | |
| 11/13/05 | Jaguars | 30-3 @ Jax 66,107 | |
| 12/28/08 | Ravens | 27-7 Bal | |
| 10/24/11 | Jaguars | 12-7 @ Jax 62,976 | |
| 12/14/14 | Ravens | 20-12 Bal | |
| 11/15/15 | Jaguars | 22-20 Bal 70,837 | |
| 09/25/16 | Ravens | 19-17 @ Jax 60,127 | |
| 09/24/17 | Jaguars | 44-7 @ Jax. (London) 84,592 | |
| 12/20/20 | Ravens | 40-14 Bal n/a | |
| 11/27/22 | Jaguars | 28-27 @Jax 59,560 | |
| TENNESS | SEE TITANS | | |
| | HEAD COACH MIKE VRABEL | | |
| Titans Lead Regular Season Series, 11-10 | | | |

Ravens Leas Preseason Series, 1-0



| | | • | |
|---------------------------|----------------------|---------------|--------|
| Preseason 08/11/22 | Ravens | 23-10 Bal | 64.216 |
| | | | , |
| Regular Sea | | 20.12.@ | 20,000 |
| 09/15/96 | Oilers | 29-13 @ Hou | |
| 12/22/96 | Oilers | 24-21 Bal | |
| 09/21/97 | Ravens | 36-10 @ Ten | |
| 12/14/97 | Ravens | 21-19 Bal | |
| 10/11/98 | Titans | 12-8 Bal | |
| 12/06/98 | Titans | 16-14 @ Ten | |
| 10/10/99 | Titans | 14-11 @ Ten | |
| 12/05/99 | Ravens | 41-14 Bal | |
| 10/22/00 | Titans | 16-14 Bal | |
| 11/12/00 | Ravens | 24-23 @ Ten | |
| 10/07/01 | Ravens | 26-7 Bal | 69,494 |
| 11/12/01 | Ravens | 16-10 @ Ten | |
| 11/24/02 | Ravens | 13-12 Bal | |
| 09/18/05 | Titans | 25-10 @ Ten | |
| 11/12/06 | Ravens | 27-26 @ Ten | |
| 10/05/08 | Titans | 13-10 Bal | |
| 09/18/11 | Titans | 26-13 @ Ten | 69,143 |
| 11/09/14 | Ravens | 21-7 Bal | 70,914 |
| 11/05/17 | Titans | 23-20 @ Ten | 67,322 |
| 10/14/18 | Ravens | 21-0 @ Ten | |
| 11/22/20 | Titans | 30-24 Bal. OT | n/a |
| Ravens Lead | Postseason | Series, 3-2 | |
| 01/07/01 | Ravens | 24-10 @ Ten | 68,527 |
| | Divisional PI | | |
| 01/03/04 | Titans | 20-17 Bal | 69,452 |
| . , , - | Wild Card | | |
| 01/10/09 | Ravens | 13-10 @ Ten | 69,143 |
| | Divisional Pl | | , |
| | | , | |

| 01/11/20 | Titans | 28-12 Bal | 71,254 |
|----------|---------------------|-------------|--------|
| | Divisional P | layoff | |
| 01/10/21 | Ravens Wild Card | 20-13 @ Ten | 14,029 |

VS. AFC EAST

BUFFALO BILLS HEAD COACH SEAN McDERMOTT

Ravens Lead Regular Season Series, 6-4 Preseason Series Tied, 2-2



| Preseason 08/23/96 08/22/97 08/09/03 08/26/17 | Ravens Bills Bills Ravens | 37-14 @ Buf. 51,905 31-28 Bal. 54,473 28-10 Bal. 68,550 13-9 Bal. 70,229 |
|---|--|---|
| Regular Sea 10/31/99 | ison Bills | 13-10 Bal |
| 10/24/04 | Ravens | 20-6 Bal 69,809 |
| 12/31/06 | Ravens | 19-7 Bal |
| 10/21/07 10/24/10 | Bills Ravens | 19-14 @ Buf |
| 09/29/13 | Bills | 23-20 @ Buf |
| 09/11/16 | Ravens | 13-7 Bal |
| 09/09/18 | Ravens | 47-3 Bal |
| 12/08/19 10/02/22 | Ravens Bills | 24-17 @ Buf |
| | | |
| 01/16/21 | Postseason S o Bills Divisional P | 17-3 @ Buf6,772 |

MIAMI DOLPHINS HEAD COACH MIKE MCDANIEL

Regular Season Series Tied, 8-8 Ravens Lead Preseason Series, 2-0



| marono Eou | u i i ooodooii | 001100, 2 0 |
|---|--|---|
| Preseason 08/17/17 08/25/18 | Ravens Ravens | 31-7 @ Mia |
| Regular Sea 10/19/97 09/17/00 11/17/02 11/16/03 01/02/05 12/16/07 10/19/08 11/07/10 10/06/13 12/07/14 12/06/15 12/04/16 10/26/17 | Dolphins Dolphins Dolphins Ravens Dolphins Ravens | 24-13 Bal. 64,354 19-6 @ Mia. 73,464 26-7 @ Mia. 73,013 9-6 @ Mia. 0T 73,333 30-23 Bal. 69,843 22-16 @ Mia. 0T 70,287 27-13 @ Mia. 64,972 26-10 Bal. 71,305 26-23 @ Mia. 68,342 28-13 @ Mia. 70,244 15-13 @ Mia. 64,519 38-6 Bal. 70,916 40-0 Bal. 70,408 |
| 09/08/19 11/11/21 09/18/22 | Ravens Dolphins Dolphins | 59-10 @ Mia. 65,012 22-10 @ Mia. 65,948 42-38 Bal. 70,582 |
| Ravens Lea 01/13/02 | d Postseasor Ravens Wild Card | 1 Series, 2-0 20-3 @ Mia |
| 01/04/09 | Ravens | 27-9 @ Mia |

VS. AFC EAST CONT'D

NEW ENGLAND PATRIOTS HEAD COACH BILL BELICHICK

Patriots Lead Regular Season Series, 9-3 **Ravens Lead Preseason Series, 1-0**



| Pr | eseason | | | |
|-----------------------------|------------|--------------|----------------------|--|
| 08 | /07/08 | Ravens | 16-15 @ NE 68,756 | |
| Re | egular Sea | son | | |
| 10 | /06/96 | Patriots | 46-38 Bal 63,569 | |
| | /02/00 | Patriots | 20-3 @ NE 50,263 | |
| 11 | /28/04 | Patriots | 24-3 @ NE 68,756 | |
| 12 | /03/07 | Patriots | 27-24 Bal | |
| 10 | /04/09 | Patriots | 27-21 @ NE 68,756 | |
| 10 | /17/10 | Patriots | 23-20 @ NE OT 68,756 | |
| 09 | /23/12 | Ravens | 31-30 Bal | |
| 12 | /22/13 | Patriots | 41-7 Bal | |
| 12 | /12/16 | Patriots | 30-23 @ NE 66,829 | |
| 11 | /03/19 | Ravens | 37-20 Bal | |
| 11 | /15/20 | Patriots | 23-17 @ NEn/a | |
| 09 | /25/22 | Ravens | 37-26 @ NE 65,878 | |
| Postseason Series Tied, 2-2 | | | | |
| 01 | /10/10 | Ravens | 33-14 @ NE 68,756 | |
| | 100110 | Wild Card | | |
| 01 | /22/12 | Patriots | 23-20 @ NE 68,756 | |
| | | AFC Champi | ionship | |
| 01 | /20/13 | Ravens | 28-13 @ NE 68,756 | |
| | | AFC Champi | ionship | |
| 01 | /10/15 | Patriots | 35-31 @ NE 68,756 | |
| | | Divisional P | layoff | |
| | | | | |

NEW YORK JETS HEAD COACH ROBERT SALEH

Ravens Lead Regular Season Series, 10-2 Preseason Series Tied, 3-3



| Preseason | | |
|-------------|--------|-----------------------|
| 08/08/97 | Jets | 39-29 @ NYJ |
| 08/16/98 | Ravens | 33-0 @ NYJ 47,906 |
| 08/22/00 | Ravens | 10-0 Bal |
| 08/18/01 | Jets | 16-3 @ NYJ |
| 08/15/02 | Jets | 34-16 Bal 67,681 |
| 08/24/09 | Ravens | 24-23 Bal |
| Regular Sea | son | |
| 11/02/97 | Jets | 19-16 @ NYJ OT 59,524 |
| 09/13/98 | Ravens | 24-10 @ NYJ |
| 12/24/00 | Ravens | 34-20 Bal 69,184 |
| 11/14/04 | Ravens | 20-17 @ NYJ OT 77,826 |
| 10/02/05 | Ravens | 13-3 Bal 70,479 |
| 09/16/07 | Ravens | 20-13 Bal |
| 09/13/10 | Ravens | 10-9 @ NYJ |
| 10/02/11 | Ravens | 34-17 Bal |
| 11/24/13 | Ravens | 19-3 Bal 71,148 |
| 10/23/16 | Jets | 24-16 @ NYJ |
| 12/12/19 | Ravens | 42-21 Bal 70,545 |
| 09/11/22 | Ravens | 24-9 @ NYJ |

VS. AFC WEST

DENVER BRONCOS HEAD COACH SEAN PAYTON

Ravens Lead Regular Season Series, 8-6 **Preseason Series, No Meetings**



| 10/20/96 | Broncos | 45-34 @ Den 70,453 | | |
|------------|------------------------------------|-------------------------|--|--|
| 09/30/01 | Ravens | 20-13 @ Den 75,082 | | |
| 09/30/02 | Ravens | 34-23 Bal 69,638 | | |
| 10/26/03 | Ravens | 26-6 Bal 69,721 | | |
| 12/11/05 | Broncos | 12-10 @ Den 75,651 | | |
| 10/09/06 | Broncos | 13-3 @ Den 76,355 | | |
| 11/01/09 | Ravens | 30-7 Bal 71,132 | | |
| 10/10/10 | Ravens | 31-17 Bal 71,246 | | |
| 12/16/12 | Broncos | 34-17 Bal 71,317 | | |
| 09/05/13 | Broncos | 49-27 @ Den 76,977 | | |
| 09/13/15 | Broncos | 19-13 @ Den 76,798 | | |
| 09/23/18 | Ravens | 27-14 Bal 70,156 | | |
| 10/03/21 | Ravens | 23-7 @ Den 76,490 | | |
| 12/04/22 | Ravens | 10-9 Bal | | |
| Ravens Lea | Ravens Lead Postseason Series, 2-0 | | | |
| 12/31/00 | Ravens | 21-3 Bal 69,638 | | |
| | Wild Card | | | |
| 01/12/13 | Ravens | 38-35 @ Den. 20T 76,732 | | |
| | Divisional P | Playoff | | |

KANSAS CITY CHIEFS HEAD COACH ANDY REID

Chiefs Lead Regular Season Series, 7-4 **Ravens Lead Preseason Series, 1-0**



| Preseason | | | |
|------------------------------------|--------|------------------|--|
| 08/19/11 | Ravens | 31-13 Bal 70,690 | |
| Regular Sea | son | | |
| 10/21/99 | Chiefs | 35-8 Bal | |
| 09/28/03 | Chiefs | 17-10 Bal 69,459 | |
| 10/04/04 | Chiefs | 27-24 Bal 69,827 | |
| 12/10/06 | Ravens | 20-10 @ KC | |
| 09/13/09 | Ravens | 38-24 Bal 71,099 | |
| 10/07/12 | Ravens | 9-6 @ KC | |
| 12/20/15 | Chiefs | 34-14 Bal 70,791 | |
| 12/09/18 | Chiefs | 27-24 @ KC OT | |
| 09/22/19 | Chiefs | 33-28 @ KC | |
| 09/28/20 | Chiefs | 34-20 Bal n/a | |
| 09/19/21 | Ravens | 36-35 Bal 70,417 | |
| Ravens Lead Postseason Series, 1-0 | | | |
| 01/09/11 | Ravens | 30-7 @ KC | |

LAS VEGAS RAIDERS **HEAD COACH JOSH McDANIELS**

Wild Card

Ravens Lead Regular Season Series, 8-4 **Preseason Series, No Meetings**



| | • | |
|---------|---|---|
| Ravens | 19-14 Bal 64,1 | 24 |
| Ravens | 13-10 Bal 69,0 |)37 |
| Raiders | 20-12 @ Oak | 398 |
| Ravens | 28-6 Bal 70,7 | /44 |
| Ravens | 29-10 Bal | 254 |
| Ravens | 21-13 @ Oak | 100 |
| Ravens | 55-20 Bal | 339 |
| Raiders | 37-33 @ Oak 53,5 | 500 |
| | Ravens Raiders Ravens Ravens Ravens Ravens | Ravens 13-10 Bal. 69,0 Raiders 20-12 @ Oak. 45,3 Ravens 28-6 Bal. 70,7 Ravens 29-10 Bal. 71,2 Ravens 21-13 @ Oak. 38,4 Ravens 55-20 Bal. 71,5 |

RAVENS VS. AFC & NFC OPPONENTS

| VS. AFC WEST CONT'D | | | |
|--|--|--|--|
| 10/02/16 10/08/17 11/25/18 09/13/21 | Raiders Ravens Ravens Raiders | 28-27 Bal. 71,152 30-17 @ Oak. 54,980 34-17 Bal. 70,035 33-27 @ LV OT 61,756 | |
| Ravens Lead Postseason Series, 1-0 | | | |
| 01/14/01 | Ravens AFC Champi | 16-3 @ Oak 62,784 onship | |

LOS ANGELES CHARGERS HEAD COACH BRANDON STALEY

Ravens Lead Regular Season Series, 8-5 **Preseason Series, No Meetings**



| 10/17/21 Ravens 34-6 Bal | | | |
|--------------------------|----------|---------------------|--|
| 12/22/18 | Ravens | 22-10 @ LAC | |
| 11/01/15 | Ravens | 29-26 Bal | |
| 11/30/14 | Chargers | 34-33 Bal 71,060 | |
| 11/25/12 | Ravens | 16-13 @ SD OT57,882 | |
| 12/18/11 | Chargers | 34-14 @ SD 67,242 | |
| 09/20/09 | Ravens | 31-26 @ SD | |
| 11/25/07 | Chargers | 32-14 @ SD 63,337 | |
| 10/01/06 | Ravens | 16-13 Bal | |
| 09/21/03 | Ravens | 24-10 @ SD | |
| 12/10/00 | Ravens | 24-3 Bal | |
| 11/15/98 | Chargers | 14-13 @ SD 54,388 | |
| 09/28/97 | Chargers | 21-17 @ SD 54,094 | |

Chargers Lead Postseason Series, 1-0

01/06/19 Chargers Wild Card

VS. NFC NORTH

CHICAGO BEARS HEAD COACH MATT EBERFLUS

Preseason

Bears Lead Regular Season Series, 4-3 **Ravens Lead Preseason Series, 2-0**



| 08/08/98 08/02/18 | Ravens Ravens | 19-14 @ Chi 65,938 17-16 @ HOF Game 19,876 |
|----------------------|------------------|---|
| Regular S | eason | |
| 12/20/98 | Bears | 24-3 @ Chi |
| 09/09/01 | Ravens | 17-6 Bal 69,365 |
| 10/23/05 | Bears | 10-6 @ Chi 62,102 |
| 12/20/09 | Ravens | 31-7 Bal 71,011 |
| 11/17/13 | Bears | 23-20 @ Chi. OT 62,367 |
| 10/15/17 | Bears | 27-24 OT Bal 70,616 |
| 11/21/21 | Ravens | 16-13 @ Chi 60,679 |
| | | |

DETROIT LIONS HEAD COACH DAN CAMPBELL

Ravens Lead Regular Season Series, 5-1 Ravens Lead Preseason Series, 3-1



| Preseason | | |
|-----------|--------|------------------|
| 08/09/02 | Ravens | 12-6 Bal 67,421 |
| 08/28/04 | Ravens | 17-6 Bal 69,552 |
| 08/17/12 | Lions | 27-12 Bal 70,567 |
| 08/27/16 | Ravens | 30-9 Bal 70 473 |

| Kegular Se | eason | |
|------------|--------|--------------------|
| 12/27/98 | Ravens | 19-10 Bal 68,045 |
| 10/09/05 | Lions | 35-17 @ Det 61,201 |
| 12/13/09 | Ravens | 48-3 Bal 70,673 |
| 12/16/13 | Ravens | 18-16 @ Det 64,742 |
| 12/03/17 | Ravens | 44-20 Bal 70,500 |
| 09/26/21 | Ravens | 19-17 @ Det |

GREEN BAY PACKERS HEAD COACH MATT LAFLEUR

Packers Lead Regular Season Series, 5-2 Preseason Series Tied, 1-1



| Preseason 08/17/96 08/15/19 | Packers Ravens | 17-15 Bal | - / |
|---|---|------------|----------------------------|
| Regular Sea 10/25/98 10/14/01 12/19/05 12/07/09 10/13/13 | son Packers Packers Ravens Packers Packers | 28-10 @ GB | 59,866 70,604 70,286 |
| 11/19/17 12/19/21 | Ravens Packers | 23-0 @ GB | 77,945 |

MINNESOTA VIKINGS **HEAD COACH KEVIN O'CONNELL**

Preseason

Ravens Lead Regular Season Series, 4-3 Vikings Lead Preseason Series, 2-0



| 08/25/06 08/16/08 | Vikings Vikings | 30-7 @ Min 63,257 23-15 Bal 70,585 |
|----------------------|--------------------|---------------------------------------|
| Regular Se | eason | |
| 12/13/98 | Vikings | 38-28 Bal 69,074 |
| 01/07/02 | Ravens | 19-3 Bal 69,465 |
| 12/25/05 | Ravens | 30-23 Bal 70,246 |
| 10/18/09 | Vikings | 33-31 @ Min 63,689 |
| 12/08/13 | Ravens | 29-26 Bal 70,921 |
| 10/22/17 | Vikings | 24-16 @ Min 66,751 |
| 11/07/21 | Ravens | 34-31 Bal. OT 70,599 |
| | | |

VS. NFC SOUTH

ATLANTA FALCONS HEAD COACH ARTHUR SMITH

Ravens Lead Regular Season Series, 5-2 **Ravens Lead Preseason Series, 7-4**



| Preseason | | |
|-----------|---------|--------------------|
| 08/21/99 | Ravens | 19-6 @ Atl |
| 08/16/03 | Ravens | 13-10 @ Atl 68,237 |
| 08/12/04 | Ravens | 24-0 Bal 69,299 |
| 08/13/05 | Falcons | 16-3 @ Atl 67,123 |
| 08/31/07 | Falcons | 13-10 @ Atl 71,377 |
| 08/28/08 | Falcons | 10-9 Bal |
| 09/03/09 | Ravens | 20-3 @ Atl 66,610 |
| 09/01/11 | Ravens | 21-7 @ Atl 61,216 |
| 08/09/12 | Ravens | 31-17 @ Atl 68,449 |
| 08/15/13 | Ravens | 27-23 Bal 70,527 |
| 09/03/15 | Falcons | 20-19 @ Atl 67,393 |

VS. NFC SOUTH CONT'D **Regular Season** 10/03/99 Ravens 19-13 OT @ Atl. 50,712 11/03/02 **Falcons** 11/19/06 Ravens 26-21 @ Atl. 68,474 11/11/10 **Falcons** 10/19/14 Ravens 12/02/18 Ravens 26-16 @ Atl. 72,262 12/24/22 Ravens

CAROLINA PANTHERS **HEAD COACH FRANK REICH**

Panthers Lead Regular Season Series, 4-3 Ravens Lead Preseason Series, 6-2



| Preseason | | | |
|-------------|----------------|--------------------|--|
| 08/28/99 | Ravens | 28-24 Bal | |
| 08/18/00 | Ravens | 24-13 @ Car | |
| 08/23/01 | Panthers | 20-17 Bal | |
| 08/29/09 | Ravens | 17-13 @ Car 71,045 | |
| 08/12/10 | Ravens | 17-12 Bal 70,579 | |
| 08/22/13 | Panthers | 34-27 Bal | |
| 08/11/16 | Ravens | 22-19 Bal 70,682 | |
| 08/21/21 | Ravens | 20-3 @ Car 68,061 | |
| Regular Sea | Regular Season | | |
| 12/15/96 | Panthers | 27-16 @ Car 70,075 | |
| 09/08/02 | Panthers | 10-7 @ Car | |
| 10/15/06 | Panthers | 23-21 Bal | |
| 11/21/10 | Ravens | 37-13 @ Car | |
| 09/28/14 | Ravens | 38-10 Bal | |
| 10/28/18 | Panthers | 36-21 @ Car | |

NEW ORLEANS SAINTS HEAD COACH DENNIS ALLEN

Ravens

11/20/22

Ravens Lead Regular Season Series, 6-2 Ravens Lead Preseason Series, 6-0



13-3 Bal. 70,677

| Preseason | | |
|------------|--------|-------------------|
| 08/26/05 | Ravens | 21-6 @ NO |
| 08/28/14 | Ravens | 22-13 @ NO |
| 08/13/15 | Ravens | 30-27 Bal 70,501 |
| 09/01/16 | Ravens | 23-14 @ NO |
| 08/31/17 | Ravens | 14-13 @ NO |
| 08/14/21 | Ravens | 17-14 Bal 70,035 |
| Regular Se | ason | |
| 09/29/96 | Ravens | 17-10 Bal 61,063 |
| 12/19/99 | Ravens | 31-8 Bal 67,597 |
| 12/08/02 | Saints | 37-25 Bal 69,334 |
| 10/29/06 | Ravens | 35-22 @ NO 69,152 |
| 12/19/10 | Ravens | 30-24 Bal 71,432 |
| 11/24/14 | Ravens | 34-27 @ NO |
| 10/21/18 | Saints | 24-23 Bal 70,639 |
| 11/07/22 | Ravens | 27-13 @ NO |
| | | |

TAMPA BAY BUCCANEERS HEAD COACH TODD BOWLES

Ravens Lead Regular Season Series, 5-2 **Ravens Lead Preseason Series, 1-0**



08/08/13 Ravens 44-16 @ TB 47,599



| 12/29/01 | Bucs | 22-10 @ 1B |
|----------|--------|-------------------|
| 09/15/02 | Bucs | 25-0 Bal 69,304 |
| 09/10/06 | Ravens | 27-0 @ TB 65,087 |
| 11/28/10 | Ravens | 17-10 Bal 70,989 |
| 10/12/14 | Ravens | 48-17 @ TB 60,041 |
| 12/16/18 | Ravens | 20-12 Bal 70,031 |
| 10/27/22 | Ravens | 27-22 @TB 68,912 |
| | | |

VS. NFC EAST

DALLAS COWBOYS HEAD COACH MIKE McCARTHY

Ravens Lead Regular Season Series, 5-1 **Ravens Lead Preseason Series, 1-0**



| P | r | e | S | e | a | S | 0 | ľ | 1 | | |
|---|---|---|---|---|---|---|---|---|---|--|--|
| | | | | | | | | | | | |

| 08/16/14 | Ravens | 37-30 @ Dal | | | |
|----------------|---------|------------------|--|--|--|
| Regular Season | | | | | |
| 11/19/00 | Ravens | 27-0 Bal 69,416 | | | |
| 11/21/04 | Ravens | 30-10 Bal 69,924 | | | |
| 12/20/08 | Ravens | 33-24 @ Dal | | | |
| 10/14/12 | Ravens | 31-29 Bal | | | |
| 11/20/16 | Cowboys | 27-17 @ Dal | | | |
| 12/08/20 | Ravens | 34-17 Bal n/a | | | |

NEW YORK GIANTS HEAD COACH BRIAN DABOLL

Ravens Lead Regular Season Series, 4-3 Ravens Lead Preseason Series, 7-5



Preseason

| 08/10/96 | Ravens | 37-27 @ NYG | | |
|----------------|--------|--------------------|--|--|
| 08/02/97 | Giants | 21-20 Bal 53,268 | | |
| 08/28/98 | Ravens | 14-6 @ NYG | | |
| 09/03/99 | Ravens | 28-24 Bal 60,092 | | |
| 08/25/00 | Ravens | 24-17 @ NYG | | |
| 08/31/01 | Ravens | 38-9 Bal | | |
| 08/29/02 | Giants | 13-0 @ NYG | | |
| 08/28/03 | Giants | 30-24 Bal | | |
| 09/02/04 | Ravens | 27-17 @ NYG | | |
| 08/11/06 | Giants | 17-16 Bal | | |
| 08/19/07 | Giants | 13-12 Bal | | |
| 08/28/10 | Ravens | 24-10 Bal | | |
| Regular Season | | | | |
| 09/14/97 | Ravens | 24-23 @ NYG 69,768 | | |

| 09/14/97 | Ravens | 24-23 @ NYG |
|----------|--------|--------------------|
| 12/12/04 | Ravens | 37-14 Bal 69,856 |
| 11/16/08 | Giants | 30-10 @ NYG |
| 12/23/12 | Ravens | 33-14 Bal |
| 10/16/16 | Giants | 27-23 @ NYG 78,487 |
| 12/27/20 | Ravens | 27-13 Bal n/a |
| 10/16/22 | Giants | 24-20 @ NYG |

Ravens Lead Postseason Series, 1-0

| 01/28/01 | Ravens | 34-7 @ NYG | 71,921 |
|----------|-----------|---------------------|--------|
| | Super Bow | /I XXXV (Tampa, FL) | |

PHILADELPHIA EAGLES **HEAD COACH NICK SIRIANNI**

Ravens Lead Regular Season Series, 3-2-1 Ravens Lead Preseason Series, 8-5



Preseason

| 08/03/96 | Ravens | 17-9 Bal | 63 804 |
|----------|--------|----------|--------|

| | VS. | NFC EAST CONT'D | |
|-----------------------|----------|---------------------------|--|
| 08/16/97 | Eagles | 24-13 @ Phi 60,939 | |
| 08/24/98 | Ravens | 23-6 Bal | |
| 08/12/99 | Ravens | 10-7 @ Phi | |
| 08/05/00 | Ravens | 16-13 Bal | |
| 08/13/01 | Game Can | celled / Field Conditions | |
| 08/23/02 | Ravens | 13-12 Bal 58,443 | |
| 08/20/04 | Eagles | 26-17 @ Phi 67,218 | |
| 08/20/05 | Eagles | 20-14 Bal 70,303 | |
| 08/17/06 | Ravens | 20-10 Bal 70,255 | |
| 08/13/07 | Ravens | 29-3 Bal | |
| 08/11/11 | Eagles | 13-6 @ Phi | |
| 08/22/15 | Eagles | 40-17 @ Phi | |
| 08/22/19 | Ravens | 26-15 @ Phi 69,696 | |
| Regular Se | eason | | |
| 11/16/97 | Tie | 10-10 Bal. OT 63,546 | |
| 10/31/04 | Eagles | 15-10 @ Phi 67,715 | |
| 11/23/08 | Ravens | 36-7 Bal 71,379 | |
| 09/16/12 | Eagles | 24-23 @ Phi 69,144 | |
| 12/18/16 | Ravens | 27-26 Bal | |
| 10/18/20 | Ravens | 30-28 @ Phi 5,500 | |
| WASHINGTON COMMANDERS | | | |



HEAD COACH RON RIVERA

Ravens Lead Regular Season Series, 4-3 **Ravens Lead Preseason Series, 11-3**

| Preseason | | | |
|----------------|------------------|----------------------|--|
| 08/23/03 | Washington | 24-3 @ Was 70,460 | |
| 09/01/05 | Ravens | 26-20 Bal. OT 69,885 | |
| 08/31/06 | Ravens | 17-10 @ Was 60,326 | |
| 08/25/07* | Washington | 13-7 @ Was 60,080 | |
| 08/13/09 | Ravens | 23-0 Bal | |
| 08/21/10 | Ravens | 23-3 @ Was 72,994 | |
| 08/25/11 | Ravens | 34-31 Bal 70,631 | |
| 08/23/14 | Ravens | 23-17 Bal 70,876 | |
| 08/29/15 | Washington | 31-13 Bal 70,932 | |
| 08/10/17 | Ravens | 23-3 Bal | |
| 08/30/18 | Ravens | 30-20 Bal 70,028 | |
| 08/29/19 | Ravens | 20-7 @ Was 34,282 | |
| 08/28/21 | Ravens | 37-3 @ Was 41,241 | |
| 08/27/22 | Ravens | 17-15 Bal 70,411 | |
| *Game Termin | ated (3rd Qtr. / | Weather Conditions) | |
| Regular Season | | | |

| Regula | r Season |
|--------|----------|
| | |

| Regular Sea | son | | |
|-------------|------------|-----------------|--------|
| 10/26/97 | Ravens | 20-17 @ Was | 75,067 |
| 10/15/00 | Washington | 10-3 @ Was | 83,252 |
| 10/10/04 | Ravens | 17-10 @ Was | 90,287 |
| 12/07/08 | Ravens | 24-10 Bal | 71,438 |
| 12/09/12 | Washington | 31-28 @ Was. OT | 81,178 |
| 10/09/16 | Washington | 16-10 Bal | 71,318 |
| 10/04/20 | Ravens | 31-17 @ Was | n/a |
| | | | |

VS. NFC WEST

ARIZONA CARDINALS HEAD COACH JONATHAN GANNON

Ravens Lead Regular Season Series, 5-2 **Ravens Lead Preseason Series, 1-0**



08/21/22 Ravens 24-17 @ Ari. 60,924



| 11/28/97 | Cardinais | 10-13 Bal |
|----------|-----------|--------------------|
| 12/17/00 | Ravens | 13-7 @ Ari |
| 10/12/03 | Ravens | 26-18 @ Ari 24,193 |
| 09/23/07 | Ravens | 26-23 Bal 71,372 |
| 10/30/11 | Ravens | 30-27 Bal 71,022 |
| 10/26/15 | Cardinals | 26-18 @ Ari 64,722 |
| 09/15/19 | Ravens | 23-17 Bal 70,126 |

LOS ANGELES RAMS HEAD COACH SEAN McVAY

Ravens Lead Regular Season Series, 5-3 Rams Lead Preseason Series, 5-0



| Preseason | | |
|-----------|------|--------------------|
| 08/23/08 | Rams | 24-10 @ STL 60,862 |
| 09/02/10 | Rams | 27-21 @ STL 42,327 |
| 08/30/12 | Rams | 31-17 @ STL 53,371 |
| 08/29/13 | Rams | 24-21 @ STL 53,364 |

08/09/18

| Regular Se | eason | |
|------------|--------|----------------------|
| 10/27/96 | Ravens | 37-31 Bal. OT 60,256 |
| 09/12/99 | Rams | 27-10 @ STL 62,100 |
| 11/09/03 | Rams | 33-22 @ STL 66,085 |
| 10/14/07 | Ravens | 22-3 Bal 71,175 |
| 09/25/11 | Ravens | 37-7 @ STL 56,289 |
| 11/22/15 | Ravens | 16-13 Bal 71,105 |
| 11/25/19 | Ravens | 45-6 @ LAR |
| 01/02/22 | Rams | 20-19 Bal 70,328 |
| | | |

SAN FRANCISCO 49ERS HEAD COACH KYLE SHANAHAN

Ravens

Ravens Lead Regular Season Series, 4-2 **Ravens Lead Preseason Series, 1-0**



Preseason

| 08/07/14 | Ravens | 23-3 Bal | 0,529 |
|------------------------------------|--------|----------------|-------|
| Regular Se | ason | | |
| 11/17/96 | 49ers | 38-20 @ SF 5 | 1,596 |
| 11/30/03 | Ravens | 44-6 Bal 6 | 9,549 |
| 10/07/07 | Ravens | 9-7 @ SF 6 | 7,885 |
| 11/24/11 | Ravens | 16-6 Bal 7 | 1,345 |
| 10/18/15 | 49ers | 25-20 @ SF 7 | 0,799 |
| 12/01/19 | Ravens | 20-17 Bal | 1,029 |
| Ravens Lead Postseason Series, 1-0 | | | |
| 02/03/13 | Ravens | 34-31 vs. SF 7 | 1,024 |

Super Bowl XLVII (New Orleans, LA)

SEATTLE SEAHAWKS HEAD COACH PETE CARROLL

Regular Season Series Tied, 3-3 Preseason Series, No Meetings



| 12/07/97 11/23/03 | Ravens Ravens | 31-24 Bal |
|----------------------|------------------|--------------------|
| 12/23/03 | | 27-6 @ Sea |
| 11/13/11 | | 22-17 @ Sea |
| 12/13/15 | Seahawks | 35-6 Bal |
| 10/20/19 | Ravens | 30-16 @ Sea 69,012 |





&T Bank Stadium is where NFL excitement begins any given gameday. And that's because Baltimore Ravens home games and M&T Bank Stadium have become synonymous with winning.

Since earning their first Super Bowl title in 2000, the Ravens have posted an impressive home record of 133-52, the NFL's third-best winning percentage (.719), entering 2023.

Located at the south point of Camden Yards, M&T Bank Stadium stands as a premier NFL sports facility. Fans – proud of their Baltimore heritage enjoy the latest technology, including stunning 4K ultra-high definition displays on the RavensVision video boards, a high-density Wi-Fi network, state-of-the-art concourse designs

and LED Sports Lights. Combined with these exclusive amenities, the game's excitement gives fans, friends and families an opportunity to enjoy the day together. With a capacity of 70,705, this impressive structure draws its distinctive design from the best of Baltimore's architecture.



Completed in 1998 at a cost of \$220 million, the stadium has 128 suites and 8,196 club seats. HOK architects designed both Oriole Park at Camden Yards and the Ravens' home. The latter was completed in less than two years and funded through a combination of proceeds generated from debt service paid by lottery proceeds, the sale of tax-exempt revenue bonds and the Ravens.

PREMIER EVENTS HELD AT M&T BANK STADIUM











- Maryland vs. Georgia Tech Football 1998
- Maryland vs. Navy Football 2005, 2010
- Morgan State Football 1998-2000
- Navy vs. Notre Dame Football '02, '06, '08, '22
- Maryland vs. West Virginia Football 2013
- Navy vs. Ohio State Football 2014
- Maryland vs. Penn State Football 2015
- Salisbury vs. Frostburg Football 1999
- Baltimore Bayhawks Lacrosse 2002 Season
- ACC Lacrosse Tournaments 2005-06
- Day of Rivals Lacrosse Classic 2009-10
- Inside Lacrosse Faceoff Classic 2007-13
- NCAA Men's Lacrosse Champ. '03, '04, '07, '10, '11, '14 Metallica "WorldWired Tour" 2017
- Calvert Hall-Loyola & City-Poly Football
- MPSSAA* State HS FB Champ. 2002-15
- Chelsea vs. AC Milan International Soccer 2009
- Man City vs. Inter Milan International Soccer 2010



- Tottenham vs. Liverpool International Soccer 2012
- CONCACAF Gold Cup 2013, 2015
- Dew Tour 2007-08
- Monster Jam 2011-13
- HFStival 1999 (Red Hot Chili Peppers), 2005 (Foo Fighters)
- Metallica "Summer Sanitarium Tour" 2000
- Kenny Chesney Concert 2008
- U2 360° Tour Concert 2011
- Jay-Z/Justin Timberlake "Legends of The Summer" 2013
- Jay-Z & Beyonce "On The Run" 2014
- Billy Joel in Concert 2015
- One Direction "On The Road Again" 2015
- Beyonce "The Formation World Tour" 2016
- Arsenal vs. Everton International Soccer 2022
- Billy Joel and Stevie Nicks Coming Oct. 7, 2023
- * Maryland Public Secondary Schools Athletic Association



M&T BANK STADIUM ENHANCEMENTS

The stadium, which originally cost \$220 million to build, opened in 1998. Since then, the Ravens have spent approximately \$220 million on overall enhancements.

In 2019, the Ravens completed a three-year, approximately \$120 million self-funded investment that enhanced the fan experience at M&T Bank Stadium. Demonstrating a continued commitment to create an exceptional gameday atmosphere, the improvements included new 4K ultra-high definition video displays, escalators and elevators to the upper deck, a new sound system, upgraded kitchen facilities, a redesigned club level, updated suites and LED Sports Lights.

"Our constant improvements help provide our fan base the gameday experience, convenience and service they deserve," Ravens president Sashi Brown stated. "We strive to uphold our tradition of creating one of the most exciting gameday atmospheres in sports."

In 2015, the Ravens completed a two-year \$45 million project to install Wi-Fi capabilities, advanced LED video displays, redesigned concession stands and upgraded concourses.

PHASE ONE

Phase One of the three-year project was completed prior to the 2017 season and was highlighted by two dramatic, 4K ultra-high definition video displays (see photo above), which doubled the width of the stadium's previous standard HD boards. The boards, measuring approximately 200 feet wide and 36 feet high, feature one the highest resolution and clearest picture of any stadium video display in the U.S.

The Ravens also expanded the audio/video control room and installed 4K cameras, lenses and control equipment. An investment was also made in 11 manned cameras and additional robotic cameras, which provide fans with more angles of live action, statistics and replays than ever before.

New LED ribbon displays were also installed around the seating bowl's suite level. In total, the Ravens installed more than 28,000 square feet of video displays.

PHASES TWO & THREE

Phases Two and Three of the M&T Bank Stadium enhancements project continued following the 2018 season and were completed prior to the 2019 season. These improvements included the following:

Escalators & Elevators:

Escalators and elevators to the 500 level were installed to improve crowd flow and ensure convenience for fans accessing seats in the stadium's upper level. (The first escalator to the upper concourse opened in November of the 2018 season.)

"Corner Notch" Suites & Video Boards:

New suites were built into each open notch of the stadium's upper bowl. Large 4K ultra-high definition video boards (see photo below), measuring approximately 33 feet wide and 44 feet high, were installed atop each of the four suites, providing fans with additional in-game content, NFL highlights/scores, statistics and fantasy information.

Club Level:


All concessions stands and bar/lounge areas on the stadium's club level received upgrades. These developments enhanced the area's general design/comfort, audio/visual capabilities, quality of service and food options.

Improved Kitchen Facilities:

The stadium underwent kitchen renovations to include new equipment, improving the quality of food and providing more options at concessions stands throughout the entire venue.

Sound System:

A new sound system in the seating bowl was installed prior to the start of the 2018 NFL season.



VIDEO SCREENS, WI-FI AND NEW LED SPORTS LIGHTS

• In 2017, the Ravens made an investment to create a more immersive gameday experience for their fans. Designed and Prismview, created bν Samsung Electronics Company. the updated and enhanced RavensVision ultra-HD 4K video screens each measure 36 feet high and 201 feet wide. Each display is the equivalent of a 2.448-inch flat panel television. It would take over 1.000 40-inch flat screen TVs to equal one of these giant LED (light emitting diode) displays. Each display has extreme contrast face plastics combined with over 6 million individual LED pixels providing



- The high definition resolution allows for some of the best graphics and game action video in the league, live game highlights from around the NFL, instant replays, scores, statistics, plus player updates and features.
- The two giant screens are made up of modular LED panels 13 inches wide by 6.5 inches tall. Each of these premium LED modules contain 512 pixels, spaced only 10mm 0.39" apart. Due to the massive size of these displays, these panels were assembled from 50 sections. Each display weighs in at an amazing 76,500 pounds.
- In a historic launch of in-venue video technology, in 2017, the Ravens became the first team to have a permanently installed SkyCam. Typically reserved for the NFL's largest broadcasts, including the Super Bowl and other primetime games, SkyCam delivers its immersive and signature "Quarterback View" for every home game. Its nearly invisible support cables can withstand over 800 pounds each, while the camera system can reach speeds over 25 miles per hour.
- In addition to the main video boards, in 2018, the Ravens installed four new corner displays to add to the fan viewing experience. Each of the four LED video displays measure over 34 feet wide by 44 feet high a bonus of over 6,081 square feet of screens.
- In cooperation with WJHW, VPC and the Ravens' production team, BeckTV, a leader in broadcast design and installation, created a leading-edge production facility for M&T Bank Stadium. The control room, which was upgraded again in 2022, includes state-of-the-art systems for 4K/HD replay, graphics and cameras to help produce world class programming. In addition to 11 manned cameras, the Ravens have 15 robotic cameras contributing to the gameday production.



- The 2017 addition of four LED ribbon boards on the Club Level and Suite Level fascia further elevated the in-stadium atmosphere. These dynamic displays measure a combined 2,373 feet with almost three times the pixel resolution over the previous ribbon boards, providing amazing clarity throughout the stadium. This improvement adds excitement and aims to increase fan engagement.
- With over 28,000 square feet of total display area, the RavensVison displays, corner displays and LED ribbons combine over 20 million pixels to create one of the most captivating experiences in the NFL.
- Two high definition video boards measuring 8 feet high and 30 feet wide were installed at the concourse entrances of Gates A and D in 2013. (Approximately 60 percent of fans enter Gate A for all stadium events.)
- Prior to the 2015 season, the Ravens invested \$5 million in a project to install Wi-Fi access for fans at M&T Bank Stadium. From 2015-17, the throughput capability was 2 gigabits per second (GBPS). In 2018, the stadium boasted a throughput capability of 10 GBPS, an increase in capability that is five times greater than the previous three seasons.
- Additionally, in 2015, the Ravens installed the capability to show 360-degree replays with a newly-implemented and upgraded Intel freeD system. By using 38 cameras placed around the stadium, fans can view angles of action previously impossible to see. The Ravens were the first NFL franchise capable of providing 360-degree shots, and the technology won a Sports Emmy Award for best in Technical Achievement from Super Bowl 50.
- Lastly, in 2019, the top of the stadium was furnished with new LED Sports Lights. These lights provide more energy efficiency and the capability to instantly switch on and off. In all, Musco Sports Lighting installed 416 new light fixtures atop the stadium that produce a brighter light with less glare and the ability to create dynamic light shows.

SIGHTLINES

• Front row seating in the lower level is 6 feet above the grass playing field, high enough to eliminate any issue with obstructed views. In addition, the front row is only a short distance of 50 feet from the playing field sidelines and 20 feet from the back of the end zones.

SEATING

- With a seating capacity of 70,705, the stadium is substantially larger than its sister baseball park to the north. At 1.6 million square feet, it is nearly double Oriole Park at Camden Yards' size. ADA seating is located on every level.
- The 8,196 club seats at M&T Bank Stadium offer extra-wide comfort, plus VIP parking, access to the club lounges serving specialty foods, fully-staffed bars, concierge services and scenic views of downtown Baltimore.
- Each of the stadium's 128 suites are between 20-24 ticketed premier areas. Each features upscale lounge furniture, a private kitchen, high-definition TVs, Wi-Fi, a private restroom, VIP parking and personal catering. Many other exclusive amenities and events are also available to suite owners.

AMENITIES/DESIGN

- As part of a two-year, \$35 million investment in 2013, the Ravens enhanced the fan experience with improvements to video boards, concessions stands and all concourses.
- All 16 lower concourse concessions stands were upgraded, with these enhancements improving the speed of service, and also the freshness and quality of food, much of which is prepared directly in front of fans.
- Additional concession stand improvements included digital menu boards and full upgrades to all condiment counters. Renovations to the 24 upper concourse concessions stands were completed prior to the 2014 NFL season.
- Additionally, in 2013 and 2014, all concourses were redesigned with a "Ravenized" theme, influenced by the brick and steel look of M&T Bank Stadium's exterior and buildings on the Camden Yards complex. These features include support columns wrapped in brick, purple accent lighting and enhanced directional signage throughout each of the venue's concourses.
- Extra-wide concourses (44-64 ft.) allow easier fan movement. Eight public elevators, numerous ramps and two escalators (to club level) assist the fan traffic. Two additional escalators (to upper concourse) opened in 2018 and 2019, respectively, to provide guests with easier accessibility to the upper level of the stadium.
- There are 44 concessions stands, including 601 total points of sale, in the upper, lower and club levels with gameday fare, including Baltimore's signature favorites, such as crab cakes.
- Club level decor features a historical perspective of football in Baltimore highlighting great games, teams and players from the area's rich football history.

TRANSPORTATION AND STADIUM SITE

- Located at 1101 Russell Street, M&T Bank Stadium is surrounded on all sides by the following elevated roadways: I-95 and the Hamburg St. bridge to the north; I-95 and I-395 (plus Light Rail line) to the east; the Ostend St. bridge to the south; and the Russell St. viaduct to the west.
- Fans can easily access the stadium using mass transit. The Light Rail has a drop-off point located directly outside Gate B and the transit system has stops within walking distance.
- Parking in stadium lots is limited to permit holders, but downtown garages are available for gameday parking, just a short walk away. Parking in offsite lots can be reserved in advance with SpotHero at www.baltimoreravens.com/ stadium/directions-parking.
- Suggested areas for exiting guests to possibly pick up a rideshare provider include north of the stadium (past Oriole Park), south of the stadium (Horsheshoe Casino) and east of the stadium (Federal Hill). For more information, visit: www.baltimoreravens.com/stadium/rideshare.
- Tailgating is welcomed in select lots at M&T Bank Stadium. For complete Tailgate Lot information, call the Ravens' Ticket Office at (410) 261-7283.



• In October 2002, after the passing of iconic QB Johnny Unitas, the Ravens erected a statue (left) of the Colts' legend outside Gate A. The piece was sculpted by local artist Frederick Kail, who was commissioned by a grassroots group that included donations from the Steve Bisciotti family,

the Art Modell family, the Baltimore Orioles and numerous others. One of the signature elements of the bronze work is the famous black high tops — John's favorite football shoe. Many Ravens fans touch the left shoe of the statue for good luck prior to every game.



• In 2014, the Ravens unveiled in this plaza area a second statue (left) – one of former LB Ray Lewis, another Baltimore icon and perhaps the greatest defender in NFL history. Original PSL season ticket holders also have the opportunity to locate their names etched in one of two PSL Walls of Honor.

These names are a tribute to the great Ravens football fans who have supported the team that has brought Baltimore and Maryland two Super Bowl Championships (2000 and 2012).

ENTERTAINMENT DISTRICT

The Walk at Warner Street is the name of South Baltimore's newly formed entertainment district already home to M&T Bank Stadium, the Horseshoe Casino and TopGolf. Other plans for the 250,000-square-foot district include the Paramount Baltimore — a 4,000-seat concert venue — a 320-key hotel, a 30,000-square-foot Yards Social Bar and nearly 35,000 square feet of retail space.

Officials from Horseshoe Baltimore, the Ravens, TopGolf, Paramount Baltimore, City of Baltimore and Maryland state government were on hand to make the announcement for the re-brand and surrounding plans on Oct. 25, 2022.

RENEWED LEASE

The Ravens renewed their lease at M&T Bank Stadium on Jan. 4, 2023, keeping them in Baltimore playing home games at "The Bank" through at least the end of the 2037 NFL season. The agreement between the Ravens and Maryland Stadium Authority, which will provide opportunities to expand the economic impact of games and other year-round activities at the stadium, was presented to the Maryland Board of Public Works and received unanimous approval. The deal also includes two five-year options to extend the lease beyond 2037. Through funds from state-issued bonds, the lease agreement paves the way for significant M&T Bank Stadium enhancement projects over the next several years.



On April 20, 2023, M&T Bank and the Ravens announced an extension to their strategic partnership for another 10 years beyond the current contract that was set to expire after the 2027 season. The latest agreement, which comes almost 20 years to the day after the organizations originally entered a partnership, extends their collaborate efforts through 2037.

Just like the initial agreement in 2003 and extension in 2014, the latest deal ensures a partnership that reaches far beyond putting the bank's name on the stadium. It includes an array of joint community-focused programs and additional investments to provide financial literacy education to Greater Baltimore students.

"When I first met [former M&T regional president] Bob Sadler in 2003, it quickly became apparent that M&T Bank is a special organization and that we could be tremendous partners," said Ravens owner Steve Bisciotti. "From that moment, I knew we were aligned in the objective to serve our community, and it was clear that this wouldn't be a short-term partnership. Their commitment is so much deeper than the name on a stadium. They have impacted countless individuals and organizations with exceptional compassion, and I couldn't be happier with our relationship. We take great pride in our collaboration with M&T Bank, because our efforts are built on mutual respect and a meaningful connection to the community."

Along with several joint initiatives, such as Honor Rows and Touchdown for Teachers (see next page), employees of M&T Bank and the Ravens have rolled up their sleeves together to volunteer in communities throughout Baltimore during the past two decades. Those projects have included neighborhood landscaping and beautification, stream cleanups, food drives, school supply distribution, playground construction and more. In 2019, M&T and the Ravens partnered with the Boys & Girls Clubs of Baltimore to renovate the Webster Kendrick Club at Callaway Elementary School in Baltimore. In 2022, more than 100 volunteers from M&T and the Ravens picked thousands of pounds of potatoes at First Fruits Farm in Baltimore County for distribution to food banks and pantries throughout Central Maryland and parts of Pennsylvania and Virginia. More than 100 employees from both organizations also have participated in Earth Day clean-up activities over the past two years, including the most recent project at Greenmount West Community Center in Baltimore on April 18, 2023.

"The partnership between M&T and the Ravens has worked so well for so long because the organizations share similar values of integrity, determination and teamwork and a common mission to make Baltimore better," said Augie Chiasera, M&T Bank's regional president for Greater Baltimore. "We take a lot of pride in seeing the M&T Bank name on our football team's stadium. It's a symbol of our commitment to serve the Baltimore community."

M&T BANK PARTNERSHIP



M&TBank

TOUCHDOWN

M&T BANK HONOR ROWS

Since 2003, M&T Bank and the Baltimore Ravens have honored over 15,000 young people from a range of organizations, recognizing their outstanding volunteer work. For each Ravens home game, 100

young people receive tickets, Honor Rows T-shirts, a pregame on-field visit and official in-game recognition on the RavensVision HD video screens (below).



M&T BANK TOUCHDOWN FOR TEACHERS

The Touchdown for Teachers program recognizes local teachers for outstanding service to their schools and communities. Three finalists are chosen annually based

on their involvement in the school or community, degree of positive impact and their demonstrated commitment to education. The 2023 grand prize was awarded to Keisha Nandalal (top right), who is a first grade teacher at Fountain Green Elementary School in Bel Air, Md. The two other 2023 finalists each received a personalized Ravens jersey and were awarded \$1,000 in grant funds for their respective schools, while Fountain Green Elementary was surprised with a check for \$5,000 in grant funds in Ms. Nandalal's name. Additionally, in June, Ravens mascot Poe and cheerleaders, along with S Kyle Hamilton, made a surprise visit in which Hamilton presented Ms. Nandalal with the jersey and check during a field day event at the school.



RAVENS FOUNDATION PARTNER

The Ravens Foundation, Inc. is the team's charitable arm committed to the healthy development of youth in Baltimore and other parts of Maryland.

Since the inception of the partnership with M&T Bank in 2003, more than \$1 million has been allocated from M&T Bank to the Ravens Foundation to support a range of community initiatives.

Each year, M&T Bank employees volunteer to help at Ravens community events, including food drives, Habitat for Humanity builds, playground builds, back-to-school supply distributions and Earth Day clean-ups.

FINANCIAL LITERACY JOINT INITIATIVE

As part of their strategic partnership, the Ravens and M&T Bank are committed to making investments in providing financial education programs to Greater Baltimore students.

M&T AT "THE BANK" & BEYOND

On gameday, M&T Bank is featured on an array of interior and exterior stadium signage and branding, seen by over 70,000 fans and millions more on TV. As the Ravens' official bank, M&T Bank provides banking services with five Reverse ATMs located throughout the stadium, in an effort to go cashless. The partnership is based on shared values and reaches far beyond the stadium and into the community through a range of joint initiatives, combining the strengths of the two organizations to build a better, stronger Baltimore.



M&T BANK STADIUM: THE GOLD STANDARD

LEED GOLD RECOGNITION

In 2013, the Ravens, in partnership with the Maryland Stadium Authority (MSA), earned a LEED-certified Gold designation for M&T Bank Stadium from the U.S. Green Building Council (USGBC). The venue then received LEED Gold re-certification in 2019.

LEED (Leadership in Energy and Environmental Design) strives to deliver energy- and water-efficient, healthy, environmentally-friendly, cost-savings buildings, homes and communities.

M&T Bank Stadium became the first existing outdoor professional sports facility in the United States — including all NFL and Major League Baseball stadiums — to receive USGBC's Gold rating. A LEED certification is recognized across the globe as the premier mark of achievement in green building.



Former Ravens president Dick Cass (left) and former Maryland governor Martin O'Malley (right) accept the LEED-certified Gold designation from Jason Hartke (center) of the U.S. Green Building Council.

SAFETY & SECURITY RECOGNITIONS

In June of 2022, M&T Bank Stadium received the National Center for Spectator Sports Safety and Security (NCS4) Facility of Merit Award. The Facility of Merit Award recognizes a facility that has performed above and beyond normal operations to demonstrate an innovative approach to enhancing safety and security.

M&T Bank Stadium was recognized for its leadership in addressing safety and security issues as part of the 2022 National Sports Safety and Security Conference & Exhibition from June 28-30 in Orlando, Fla.





In April 2020, the Ravens announced that M&T Bank Stadium had been recognized by the United States Department of Homeland Security (DHS) with a SAFETY Act Designation, acknowledging excellence in gameday security practices.

The Ravens received the SAFETY Act Designation for the M&T Bank Stadium Security Program, a comprehensive program that includes the screening of visitors and packages, emergency plans, threat assessments, physical and electronic security equipment, and trained personnel. The security program applies to the entire stadium property, including the seating bowl and suites, gates, loading dock, inner and secondary perimeters, field, locker rooms, utility and mechanical systems, and command center.

SUSTAINABILITY FACTS FOR M&T BANK STADIUM

- All construction associated with M&T Bank Stadium's \$120 million improvement project from 2017-19 was designed using LEED standards.
- The 2019 change from metal halide sports lights to LED sports lights reduces energy consumption by 50%.
- The stadium's efficient irrigation system and adaptive vegetation reduces 30% of its potable water for outside irrigation.
- All purchases for M&T Bank Stadium follow the Sustainable Purchasing Policy to include recycled, renewable and Energy Star-labeled products for the building.
- The stadium implements a "Green Cleaning" program that improves air quality and reduces waste with green cleaning products and materials.
- Electricity at the stadium was reduced from 15,952,984 kilowatt hours in 2005 to 10,881,579 in 2012.
- The electricity savings of 5,071,405 kilowatt hours can heat about 440 homes for a year.
- Installation of waterless urinals & water-efficient restroom fixtures reduces water consumption by 43% and saves over 3 million gallons of water per year.
- 10% of Ravens fans use the MTA Light Rail service to travel to and from games, and another 2% use buses through the "Ravens Ride" program.
- 38% of M&T Bank Stadium staff use alternative transportation to work, contributing to the stadium's carbon footprint reduction
 of 123,070 metric tons of greenhouse gas emissions per year.
- 71% of regularly-occupied spaces have access to outdoor views of Baltimore.
- The stadium is 27% above the national average in energy efficiency.
- The stadium recycles 31% of its regular waste.
- Environmentally-friendly operations and maintenance programs are used in all pest, landscape and hardscape management.

IN-GAME ENTERTAINMENT



MASCOT POE

The gameday experience at M&T Bank Stadium is designed to offer Ravens fans a festive and colorful atmosphere by providing a variety of entertainment and excitement. And it wouldn't be complete without the Ravens' fun-loving mascot, Poe. If you would like to book Poe to fly to your next function, please visit: www.baltimoreravens.com/fans/mascots.



BALTIMORE'S MARCHING RAVENS

Baltimore's Marching Ravens (formerly Colts), in its 76th year of continuous operation, is comprised of over 150 members. John Ziemann directed the Colts' Marching Band, which evolved into the Ravens' current musical ensemble. BMR is deeply involved in the Baltimore community, appearing at several parades and events each year. For information on scheduling these dynamic performers, visit: www.baltimoreravens.com/fans/marching-ravens.



BALTIMORE RAVENS CHEERLEADERS

The Ravens' Cheerleaders are the longest-tenured co-ed squad in the National Football League. With over 50 athletes in total, the squad is comprised of both a dance and a stunt team. Cheerleaders also spend time in our community helping raise funds for charities and foundations in the Baltimore area. To schedule an appearance, visit: www.baltimoreravens.com/cheerleaders.



LIVE RAVENS

The Ravens' live mascots, Rise and Conquer, live in the Animal Embassy at the Maryland Zoo. These important birds formerly appeared at home games and a number of different Ravens events thorughout the calendar year but are currently unable to travel due to the Avian Flu. Fans can meet other Zoo animals on RavensWalk before each home game. For more information, visit: www.baltimoreravens.com/fans/mascots.

M&T BANK STADIUM PLAYING SURFACE



In May of 2016, the Ravens switched from artificial turf to natural grass at M&T Bank Stadium. As former team president Dick Cass stated, "The players really wanted to play on grass, and that was a key consideration." Baltimore had natural grass in the stadium when it first opened in 1998, but the Ravens changed to an artificial turf from Sportexe Momentum Turf for the 2003 season, and then replaced that with a newer Shaw Momentum 51 turf prior to the start of 2010. The Ravens now play on this new strain of grass, developed on a sod farm in North Carolina, that is a mixture of Bermuda and some rye. Officials believe it is more robust than what was previously played on in the stadium. The Ravens also use special artificial lights/lamps to keep grass growing where the field is shaded, particularly during the winter months.

M&T BANK STADIUM MAP



GAMEDAY BROADCAST TEAM











Pictured above is the Ravens' 2023 radio team, featuring Gerry Sandusky (right) and Pro Football Hall of Fame defensive back and member of the Ravens' Super Bowl XXXV-winning team Rod Woodson (left). Sandusky, WBAL-TV 11's sports director, delivers the play-by-play for the broadcast team, while Woodson serves as a color analyst. The duo brings a wealth of football knowledge and experience to game broadcasts on WBAL Radio 1090 AM/101.5 FM and 98Rock WIYY. The broadcasts are also streamed live on baltimoreravens.com.

All Ravens games can be heard on 98Rock WIYY (97.9 FM), WBAL 1090 AM/101.5 FM, ESPN 630 AM (Washington, D.C.), baltimoreravens.com and in the Ravens mobile app (when fans are in Baltimore). This network broadcasts each game with affiliates spanning four states — Maryland, Kentucky, Pennsylvania and West Virginia — and Washington, D.C. The Spanish radio broadcast of all Ravens games can be heard on Tico Sports.

In 2023, two of the Ravens' three preseason games will be called on TV by Sandusky, the "Voice of the Ravens," with Woodson providing color analysis and CBS Sports' Evan Washburn (seen at right with Sandusky & Woodson) handling sideline reporting duties.



The Emmy Award-winning preseason TV broadcasts and pre-game shows are produced by Ravens Productions, led by coordinating producer Matt Brevet, producer Andy Bock and director Lou Kusserow. They air on WBAL-TV (Baltimore, Md.), WJLA (Washington, D.C.), WGAL (York/Lancaster/Harrisburg, Pa.), WWCW (Roanoke, Va.), WUPV (Richmond, Va.), WTVZ-TV (Norfolk, Va.), and WMDT (Delmarva area). Broadcasts are also simulcast on all radio affiliates (listed below).

RAVENS RADIO AFFILIATES

MARYLAND

Baltimore

WBAL • 1090 AM | 101.5 FM WIYY • 97.9 FM

Tico Sports

Cambridge

WCEM • 1240 AM | 106.3 FM

Cumberland

WCMD • 1230 AM | 102.1 FM

Frederick

WFMD • 930 AM W292FR • 106.3 FM

Hagerstown

WARK • 1490 AM | 98.9 FM

Mversville

WWEG • 106.9 FM

Pocomoke City

WBBX • 106.1 FM

Westminster

WTTR • 1470 AM | 102.3 FM

KENTUCKY

Louisville

The Ville • 93.9 FM

WEST VIRGINIA

Keyser

WKLP • 1390 AM

PENNSYLVANIA

York

WSBA • 910 AM | 93.9 FM

WASHINGTON. D.C.

ESPN • 630 AM



RAVENS RADIO LOCKER ROOM SHOW runs 30 minutes after each Ravens game throughout the season. This gameday wrapup features the live post-game press conferences of head coach John Harbaugh (pictured above with play-by-play announcer Gerry Sandusky) and is followed by several player interviews.





Ravens Report is the Emmy Award-winning flagship program of the Baltimore Ravens that showcases life in the NFL. This magazine-style show features behind-the-scenes access to players and coaches as they prepare for each week's opponent.

Ravens Report airs on: WBAL (Baltimore) WGAL (Harrisburg, PA), WJLA (Washington DC), WMDT (Delmarva Area), WWCW (Roanoke, VA), WUPV (Richmond, VA) AND WTVZ (Norfolk, VA). Check local listings for airtimes in your area.



Hosts Torrey Smith, Shelby Lasso and Garrett Downing take viewers inside M&T Bank Stadium for an exclusive, live look at player warm ups, as well as insight, analysis and game-time information.

WATCH LIVE ONE HOUR BEFORE EVERY RAVENS HOME GAME ON BALTIMORERAVENS.COM!





See the players, hear the sideline conversations and feel the hits on Ravens Wired, the only behind-the-scenes show featuring a Ravens player wired for sound during each week's game.

WATCH EVERY WEEK ON YOUTUBE!

WATCH RAVENS PREGAME LIVE AND RAVENS WIRED ON BALTIMORERAVENS.COM, YOUTUBE, THE RAVENS MOBILE APP AND THE RAVENS TV APP ON APPLE TV, ROKU AND FIRE TV.



INDEX

A-J

| Abato, Theresa81 | DeCosta, Eric | 9 |
|--|---|--------------|
| Agholor, Nelson99 | Demus Jr., Dontay | .351 |
| All-Time Coaches54 | Devlin, Mike | |
| All-Time Rankings, Defense461 | Dixon, Adrian | |
| All-Time Rankings, Offense | Dixon, Kerry | |
| All-Time Results466 | Dobbins, J.K. | |
| All-Time Win/Loss457 | Doss, TyKeem | |
| Amos, Jaquan | Downs, Brad | |
| Andres, Michelle | Draft Choices, 2023 | |
| Andrews, Mark | All-Time | |
| Armour-Davis, Jalyn111 | Dubé, Jon | |
| Attendance, All-Time454 | Duvernay, Devin | |
| Attendance Records465 | Edwards, Gus | |
| Attenoukon, Houegnon "Q"66 | Elliott, Scott | |
| Aumavae-Laulu, Malaesala343 | Etheridge, Brandon | |
| Azevedo, Mark64 | Faalele, Daniel | |
| Baltimore Colts History408 | Facility, Under Armour Performance Center | |
| Baltimore Ravens History | Fennekohl, Joan | 83 |
| Band, Marching Ravens486 | Firsts, M&T Bank Stadium | |
| Bateman, Rashod113 | Firsts, Ravens Franchise | |
| Beckham Jr., Odell116 | Flowers, Zay | |
| Berning, Brandon66 | Foundation, Ravens | |
| Bienvenu, Mark | Frazier, Corey | |
| Bisciotti, Steve | Game-by-Game Defense, 2022 | .382 |
| Black, Tarik | Game-by-Game Offense, 2022 | |
| Blackburn, David | Game-by-Game Summaries, 2022 | |
| Blackson, Angelo | Gelan, Simon | |
| Botts, Trey | Gleason, Patrick | |
| Bowser, Tyus | Godsey, George | 37 |
| Breyer, Danny51 | Goering, Jeff | |
| Bridges, Shemar | Guidone, Jake | |
| Brigance, O.J | Hamilton, Kyle | |
| Broadcast Team | Hamm, Malik | |
| | Harbaugh, John | |
| Brown, Anthony | Harrison, Malik | .159 |
| Brown, Randy29 | Hewitt, Chris. | 39 |
| Brown, Sashi | Hill, Justice | .162 |
| Caesar, Kaieem | Hines, Kenico | |
| Cass, Dick80 | Honor Rows | |
| Cheerleaders | Honors, Ravens, All-Time | |
| Cleary, Joey | Honors, Ravens, 2022 | |
| Cleveland, Ben | Hortiz, Joe | |
| Cline, Aaron | Horton, Chris | 22 |
| Cline, John | How the 2022 Ravens Were Built | .378 |
| Coaches, All-Time54 | Humphrey, Marlon | |
| Cohen, Scott | Huntley, Tyler | .173 |
| Coller, Jim | Isabella, Andy | .177 |
| Comeback Victories | Jackson, Lamar | |
| • | Johnny Unitas Statue | |
| | Johnson, Josh | .191 |
| Darney, Heather82 | Jones, Travis | .196 |
| Community .94 D'Alessandris, Joe .31 | Johnny Unitas Statue | .482 .191 |
| | | |

490

INDEX

K-R

| Kasabula, Kate84 | Moses, Morgan | .219 |
|---|---|------|
| Kelly, Kyu Blu | Mullen, Trayvon | .222 |
| Kinra, Asheesh84 | Mustipher, Sam | .225 |
| Kipper, Brandon355 | Newsome, Ozzie | 55 |
| Kokinis, George60 | Newsome, Vincent | 62 |
| Kolar, Charlie | Nichols, Rayshad | .228 |
| Koppelman, Baker77 | NFL Rankings, 2022 | .402 |
| LEED Environmental Award485 | NFL Standings, 2022 | .403 |
| Lewis, Greg41 | O'Brien, Jay | 84 |
| Lewis, Ray (Ravens Legend & Hall of Famer)429 | Ogden, Jonathan (Ravens Legend & Hall of Famer) | |
| Lewis, Ray (Statue)482 | Ojabo, David | |
| Likely, Isaiah | Opponents, Ravens vs. NFL | |
| Linderbaum, Tyler | Orr, Zach | |
| Lucien, Jeremy | Overtime Games, All-Time | |
| M&T Bank Stadium | Oweh, Odafe | |
| Amenities | Phillips, Del'Shawn | |
| Coldest Home Games | Pierce, Michael | |
| Enhancements | Players, 2023 | |
| Entertainment | Draft Choices | |
| Events | Undrafted Rookie Free Agents | |
| Johnny Unitas Statue | Veterans | |
| · | | |
| LEED Designation | Player Honors, 2022 | |
| · | Player Honors, All-Time | |
| Playing Surface | Player Participation, 2022 | |
| RavensVision Video Screens/WiFi | Player Personnel Staff Headshots | |
| Ray Lewis Statue | Podcast Network, Ravens | |
| Seating | Preseason Results, All-Time | |
| Seating Chart/Map | Primetime Ravens | |
| Tailgating | Pro Bowl Ravens, 2022. | |
| The M&T Advantage | Pro Bowl Ravens, All-Time | |
| Transportation | Proche II, James | |
| Macdonald, Mike24 | Queen, Patrick | |
| Madubuike, Justin206 | Radio Affiliates | |
| Man of the Year, Ravens438 | Rankings, Ravens, All-Time | |
| Manning, Tashawn | Rankings, Ravens Year-by-Year Totals | .463 |
| Martin, Tee | Raphael, Andrew | 65 |
| Mascot | Ravens Foundation, Inc | 94 |
| Mason, Ben | Ravens History | .408 |
| Matteo, Nick61 | Ravens Radio Network/Affiliates | .488 |
| Mayfield Jr., Corey | Ray Lewis Statue | .482 |
| McClain, Jameel70 | Reed, Ed (Ravens Legend & Hall of Famer) | .431 |
| McDonald, David | Results, All-Time | .466 |
| McDonough, Patrick68 | Ricard, Patrick | .250 |
| McLaughlin, Megan | Ring of Honor | .438 |
| Mearman, Elizabeth | Robinson, Matt | |
| Medical Team85 | Robinson, Tavius | |
| Mekari, Patrick | Rochlitz, Kevin | |
| Mitchell, Keaton | Rosburg, Megan | |
| Monken, Todd | Ross, Josh | |
| Moon, Jeremiah | Roster, All-Time | |
| Moore, Nick | Rosters, 2023 | |
| Moriarty, Pat58 | Ryan, Sean | |
| ivioriarty, i at | niyan, ocan | .500 |

491

INDEX

S-Z

| Sanders, Kelle | Television Programming, Ravens | .488 |
|--|---------------------------------|------|
| Schedule & Team Information, 2023 | Thomas, Jaylon | .363 |
| Seating Chart, M&T Bank Stadium | Thomas, Mike | .285 |
| Seymour, Kevon | Touchdown For Teachers | .484 |
| Sharpe, David | Trades, All-Time | .433 |
| Shutouts, All-Time | Treadwell, Laquon | .289 |
| Simpson, John | Tucker, Andrew | 73 |
| Simpson, Trenton | Tucker, Justin | .293 |
| Singleterry, Craig85 | Under Armour Performance Center | , 92 |
| Smith, Chuck | Unitas, Johnny (Statue) | .482 |
| Smith, Roquan | Urban, Brent | .302 |
| Snyder, Sarah70 | Urban, James | 53 |
| Stadium | Vega, Bobby | 65 |
| Staff Directory | Ver Steeg, Craig | 53 |
| Staff Photos | Vokolek, Travis | .364 |
| Stallard, Chas | Vorhees, Andrew | .345 |
| Stanley, Ronnie | Wallace, Tylan | .306 |
| Starters, Game-by-Game, 2022 | Washington, Ar'Darius | .309 |
| Statistics, Defensive/Special Teams, 2022370 | Washington, Broderick | .311 |
| Statistics, Postseason, 2022 | Weaver, Anthony | 28 |
| Statistics, Preseason, 2022 | Weidl, Kevin | 69 |
| Statistics, Regular Season, 2022 | Weist, T.J | 47 |
| Steele, Chad79 | Welch, Kristian | |
| Stephens, Brandon277 | Williams, Cody | 85 |
| Stern, Daniel51 | Williams, Damarion | .316 |
| Stone, Geno | Williams, Keith | 48 |
| Stout, Jordan | Williams, Marcus | .318 |
| Super Bowl XXXV | Wilson, Dennard | 49 |
| Super Bowl XLVII | Worley, Daryl | .322 |
| Swann, Jordan | Wright, Owen | |
| Switzer, Travis | Ya-Sin, Rock | |
| Taggart, Willie | Zeitler, Kevin | |
| Tamayo, Rich | | |

The WBAL RADIO and 98 ROCK APPS

The power of Baltimore's most iconic radio stations in the palm of your hand



- Live Audio and Video Streaming
- Local Breaking News
- Ravens News Alerts
- Traffic and Weather Information

- Live Audio and Video Streaming
- Ravens News Alerts
- Hilarious Video Content





Proud to call "The Bank" home

the Ravens our partner.

Celebrating 20 years together. Here's to 15 more.

M&T Bank

