


MEDIA GUIDE

2020 ATLANTA FALCONS

TABLE OF CONTENTS

A DA AINICED A TIONI		RECORDS AND RESULTS	
ADMINISTRATION		Regular Team	266-268
Executive Management	4-17	Regular Individual	269-272
COACHES		Career Service & Streaks	273
Coaching Staff	19-41	All-Time Lists	275
Head Coaching Records	42	Top Performances	277-284
FRONT OFFICE		CAREER 100 & 300 YARD GAMES	285
	44-55	YEARLY LEADERS	286-294
Football Operations		OFFENSIVE & DEFENSIVE RANKINGS	295
Athletic Performance	56	ALL-TIME STARTING QUARTERBACKS	296
Communications	58	PRESEASON RESULTS	297-300
PLAYERS		ALL-TIME RESULTS	301-310
Players	61-227	YEAR-BY-YEAR RESULTS	311-322
2019 SEASON IN REVIEW		HISTORY	
Team Stats	229	RANKIN M. SMITH - TEAM FOUNDER	324
Statistical Review	230	YEAR-BY-YEAR HISTORY	326-337
Game Summaries	232-248	UNIFORM HISTORY	338-342
Player Participation	249	STADIUM HISTORY	343
Player Participation - Final	251	RING OF HONOR	345
Roster/Game-By-Game Starters			347-358
Roster/ Garrie-by-Garrie Starters	253	ALL-TIME ALPHABETICAL ROSTER	347-336
Team Game - Offense	253 254	ALL-TIME ALPHABETICAL ROSTER	359-361
: *			
Team Game - Offense	254	RECENT MAJOR TRADES	359-361
Team Game - Offense	254 255	RECENT MAJOR TRADESALL-PRO PLAYERS	359-361 362
Team Game - Offense Team Game - Defense Individual GxG Stats: PASSING	254 255 256	RECENT MAJOR TRADESALL-PRO PLAYERSPRO BOWL SELECTIONS	359-361 362 364





Perhaps best known as a co-founder of The Home Depot, Arthur M. Blank is now widely recognized for his diverse businesses and philanthropy. Distinguished by Forbes as one of the World's 100 Greatest Living Business Minds 2017 and Sports Business Journal's Sports Executive of the Year in 2018, Blank's Family of Businesses portfolio currently includes the Atlanta Falcons; reigning Major League Soccer champion, Atlanta United; PGA TOUR Superstore; The Arthur M. Blank Family Foundation; Mountain Sky Guest Ranch; West Creek Ranch; and AMB Group, the parent company of his forprofit businesses. Blank and the Falcons, in partnership with the city of Atlanta and the state of Georgia, are the private funders of Mercedes-Benz Stadium, named the 2019 Sports Business Journal Sports Facility of the Year. The stadium is operated by the Atlanta Falcons Stadium Company, a company also owned by AMB Group and is home to the Falcons and Atlanta United.

The 2019 season will mark the 18th for Blank as Owner & Chairman of the Falcons. In his tenure as steward of the NFL and MLS franchises in Atlanta, Blank has established himself as a respected leader and model owner whose vision and accomplishments in building two winners have been profiled across the globe.

The determination of Blank to build a consistent winner for Atlanta and provide the fan base with a team it can be proud of and call their own is unmatched in sports. Atlanta's impressive six-year run from 2008-2012 included two number one seeds in the NFC playoffs (2010, 2012), a team-record three consecutive playoffs berths (2010-12), four double-digit winning seasons (2008, 2010-12), two 13-win seasons (2010, 2012), two NFC South Division championships (2010, 2012) and an NFC Championship (2016). Eight of the club's 14 playoff appearances have come since Blank purchased the team. Blank's expectations are to surpass that run and bring a championship to the city and the franchise.

Blank has put several pieces into place for his franchises and business to continue to reach the pinnacle of success. With Blank's careful guidance and the continued success of the state-of-the-art, Mercedes-Benz Stadium, the Blank Family of Businesses are poised to reach and stay on top of the business and sports world.

IT TAKES A TEAM

Since Blank acquired the Falcons in 2002, the team has made the playoffs eight times in 17 seasons and has achieved unprecedented success off the field as well. Three years before Blank purchased the Falcons, the club averaged about 37,000 season ticket holders per year. Since 2002, the Falcons have never sold fewer than 50,000 season tickets in any year. Additionally, during the same period, the club has sold out 126 of 128 regular season games, including closing out the Georgia Dome with a streak of eight consecutive sellout seasons.

"I have been blessed here with a great team of people," Blank said. "I have always believed in bringing the best people together, creating the right environment, giving them the resources they need, being a cheerleader for them and making sure the culture is set in place before getting out of the way and allowing them to do what they need to do."

Blank is also a key contributor to many of the NFL's major committees. He currently chairs the NFL Audit Committee and is a member of the league's Finance, Legislative, Workplace Diversity, and Social Justice committees.

The increasing relevance of the Falcons has provided numerous opportunities for the franchise and city of Atlanta to be showcased on nationally-televised games. The Falcons have two primetime games in 2019 and in one of those games, the Falcons will host the Thursday night game on Thanksgiving in Mercedes-Benz Stadium for the first time. The Falcons have gone 8-4 in primetime games since

2015. Additionally, MBS became the first stadium ever selected to serve as the stage for NBC's iconic introduction to the top-rated show on television, Sunday Night Football.

"Our exposure through prime-time games over the years speaks directly to the outstanding performances of our players and coaches," Blank said. "Make no mistake, however, that our larger goal remains to play under the worldwide spotlight of the Super Bowl. There are 31 other teams out there that want the Lombardi Trophy just as much as we do, so we have to be focused and diligent to remain a marquee team in this league."

MERCEDES-BENZ STADIUM

In May 2014, Blank and the Falcons broke ground on Mercedes-Benz Stadium, which opened in 2017 and was named the Sports Business Journal Sports Facility of the Year in 2019. In addition to being the home for the Falcons, the stadium is also home to Atlanta United FC, the Major League Soccer team that was awarded to Blank in Aprill 2014, began play in 2017 and captured the MLS Cup in only its second in 2018. The facility also hosts other premier sports and entertainment events throughout the year.

"Our goal all along has been for Mercedes-Benz Stadium to become a destination site for sports and entertainment guests from all over the world," Blank stated. "We not only want Mercedes-Benz Stadium to become a landmark for the city of Atlanta and the state of Georgia, we want it to be a game changer when it comes to stadium design and the guest experience inside the building where friends and families can come together and create special memories."

Mercedes-Benz Stadium and the city of Atlanta hosted Super Bowl LIII in February of 2019. This was the first time the city of Atlanta hosted a Super Bowl since 2000.

NFL commissioner Roger Goodell praised the city of Atlanta for their effort in making sure everything went well during the week of the Super Bowl.

"The enthusiasm, the hospitality and the desire to make sure that they put Atlanta on the big stage in a way that will show incredibly well, Goodell said. "As it related to when we are going to come back, as you know they've become more competitive for cities to host the Super Bowl, which we think that is great."

On top of Super Bowl LIII, Mercedes-Benz Stadium has attracted several marquee events to the city of Atlanta, such as the 2018 College Football Playoff National Championship, the 2020 NCAA Final Four and many other events, including the CFP National Semifinal of the College Football Playoff, Chick-Fil-A Kickoff Games, SEC Championship Game and the Chick-Fil-A Peach Bowl.

"The Super Bowl 19 years ago not only didn't have our stadium, but it didn't have the National Center for Human Rights Museum, didn't have the Aquarium, didn't have the College Football Hall of Fame, didn't have the Children's Museum, didn't have the World of Coke," Blank said. "Those all speak to what Atlanta has done to earn every national event we've had. So it's not just about the Super Bowl. It's about the college national championship game we had last year, Super Bowl this year, Final Four next year. That has nothing to do with me. It has to do with Atlanta, and it has to do with the commitments that many people have made to this city."

The Falcons officially opened Mercedes-Benz Stadium with a 34-23 win over the Green Bay Packers on NBC's Sunday Night Football in Week 2 of the 2017 season. The club would go on to post a 5-3 record at home in its first season at MBS, setting a franchise record for attendance with 554.119 fans passing through the building during

its inaugural season.

Blank's imaginative approach to the stadium experience has truly created the finest sports and entertainment facility in the world. Using the core values his businesses are founded on as guiding principles, Blank listened to what fans desired most and responded with a fan first, world-class experience in the heart of downtown Atlanta.

In 2018, Sports Business Journal named the Mercedes-Benz Stadium Food & Beverage Experience the Sports Breakthrough of the Year. The innovative approach to pricing, quality, value, and selection helped move the Falcons from 18th in the league in 2016 to 1st in the NFL in 2017 for food and beverage. MBS also ranked 1st in Major League Soccer over the same period.

Although Blank's original vision to create a fan first pricing menu was originally seen as a crazy idea, the results have been tremendous and a game-changer in the sports and entertainment industry. In 2019, Blank and his staff continued to listen to fans feedback and cut the prices on stadium food down even further to become even more affordable.

"Arthur Blank repeatedly challenges us to find innovative ways to further improve operations across our businesses," said AMB Group CEO Steve Cannon. "As we've always said, it is incumbent on us to listen and respond to our fans and we've heard that value, quality, and speed of service are incredibly important; therefore, we've again made operational adjustments that address each of these areas."

The innovation continues in 2019 as Mercedes-Benz Stadium became the first NFL or MLS stadium to go cashless, speeding up transactions and shortening waits at concession stands and merchandise shoos.

MAKING A DIFFERENCE & IMPROVING LIVES

Starting with The Home Depot and continuing with his current businesses - the Falcons, PGA TOUR Superstore, Mountain Sky Guest Ranch, West Creek Ranch, Atlanta United and The Arthur M. Blank Family Foundation - Blank's business and personal values underscore the importance of giving back and becoming part of the community.

During his 23 years with The Home Depot, the company donated more than \$113 million to communities, and Home Depot associates provided hundreds of thousands of hours of personal volunteer time.

Since its inception in 1995, The Arthur M. Blank Family Foundation has granted more than \$400 million to charitable organizations, with approximately two-thirds of the total focused on metro Atlanta, including the Historic Westside neighborhoods of Vine City, English Avenue, and Castleberry Hill.

In 2013, Blank publicly committed to making further significant investments in these communities by creating the Westside Neighborhood Prosperity Fund, which invests in catalytic projects that ignite positive change and improve the quality of life in the neighborhoods surrounding Mercedes-Benz Stadium. The foundation has pledged \$30 million to contribute to large-scale transformational projects that result in lasting impact for community residents.

In 2014, Blank's foundation launched its first major project, Westside Works, a long-term neighborhood-based program focused on creating job training and employment opportunities for residents. Westside Works placed nearly 200 men and women in living wage jobs in construction, health care, culinary arts and auto technician sectors during its first 12 months of operation.

"We've been committed to the Westside neighborhoods for many years," Blank noted. "Building a new stadium is the relatively easy part of our overall project in that area; the larger challenge is in having a positive and meaningful impact on the surrounding communities in the process. My family, along with the Falcons, feels a sense of responsibility to be part of that positive change."

Community engagement is a priority for the Falcons, as well. The Atlanta Falcons Youth Foundation invests in innovative approaches to increase time kids spend in physical activity and to give more children access to healthy foods. Since 2002, the foundation has

awarded more than \$20 million in grants to nonprofit organizations serving children across Georgia. In partnership with Good Sports, the foundation also has donated over \$1,380,000 worth of sports equipment to 325 organizations across 110 counties in Georgia, expanding opportunities for 114,000 youth to be physically active.

As a leader in the Georgia Shape initiative, the youth foundation is helping Georgia's physical educators assess over 1 million students annually with the Cooper Institute's Fitnessgram assessment. We are working hard to close the physical fitness (aerobic capacity) gender gap across the state by identifying and creating innovative physical activity programming before, during and after school. To date, we have reached over 80,000 students and are looking forward to reaching many more in the 2019-20 school year.

In addition, Atlanta Falcons players, coaches, cheerleaders, associates and their spouses remain among the most active community citizens in the NFL, contributing an average of 3,000 hours of their collective time each season. Much of this time is spent participating in Atlanta Falcons community relations programs and initiatives that support a variety of issues and activities, including health and fitness, breast cancer awareness, combating hunger, the development of youth/prep football, Salute to Service and outreach in underserved communities.

With Blank part of a select group of owners that lead the NFL's Social Justice Initiative working group, the Atlanta Falcons have strived to be among the league's leaders in social justice action. Beginning in the spring of 2018, a player-led Social Justice Committee developed a plan for reform at the local level and took immediate action, creating a calendar of events that made an impact on the local community. The group identified three pillars for making a difference in the community: Criminal Justice Reform, Police/Community Relations and Education and Economic Advancement.

In addition to a number of events throughout the community the following year, the Arthur M. Blank Family Foundation approved \$500,000 for grants to match player contributions that support social justice work in 2019.

"It's important that everyone in our family of businesses understands our collective responsibility to contribute to the communities in which we all live and work," Blank stressed.

HOW IT ALL BEGAN

A native of Sunnyside, N.Y., Blank attended Stuyvesant High School in Manhattan, where he competed on the football, baseball and track teams. He received his Bachelor of Science degree in business administration with distinction from Babson College, where he was active in a variety of extracurricular activities. Blank co-founded The Home Depot in 1978 and retired from the company as co-chairman in 2001. At the time of his retirement, The Home Depot was a component of the Dow Jones Industrial Average and one of Fortune Magazine's "Global Most Admired Companies." During Blank's last year as CEO of the company, The Home Depot ranked first in social responsibility in an annual survey conducted by Harris Interactive, Inc.

Blank is recognized throughout the country for his personal and professional achievements. In 2012, he received an honorary Doctor of Laws degree from the University of Georgia. In 2011, he was the recipient of the Freeing Voices, Changing Lives Award from the American Institute for Stuttering, and in 2010, he was recognized by the Council for Quality Growth for his philanthropic endeavors as well as his significant contributions to economic development and quality of life. In 2006, he was named a Distinguished American by the Walter Camp Football Foundation, which annually recognizes an individual who has utilized his or her talents to attain great success in business, private life or public service.

Also, in 2006, Blank was inducted into the Junior Achievement U.S. Business Hall of Fame and was awarded an honorary doctor of humanities degree from Furman University. In 2005, he was named National Entrepreneur of the Year by Ernst & Young. In 2003, for the second time in three years, Blank was named Georgia's Most Respected CEO by Georgia Trend Magazine, and in 2002, he was inducted into Georgia State University's Business Hall of Fame. The Georgia Army National Guard Infantry Regiment appointed Blank as an honorary commander in July 2016. Individuals are selected as honorary commanders because of their position or influence in the community, and their ability to foster awareness and public support for the military and its service members. In 2016, 2017 and 2018, the NFL's Salute to Service winners were all members of the Atlanta Falcons, reflective of the owner and team's commitment to giving

back to America's armed forces and their families.

Blank serves on the board of trustees of The Carter Center, Inc., and The Cooper Institute.

Arthur is the father of six children and has six grandchildren. A strong believer in work-life balance, Blank makes time daily for physical activity and spending time with family.



STEVE CANNON

CEO AMBSE

Steve Cannon was named chief executive officer of AMB Sports & Entertainment in December of 2015, assuming the day-to-day leadership of the company's for-profit businesses. Cannon leads all business operations of the National Football League's Atlanta Falcons, Atlanta United of Major League Soccer, Mercedes-Benz Stadium, PGA TOUR Superstore and Mountain Sky Guest Ranch. He is also on the Arthur M. Blank Family Foundation's board of directors.

Since his start with the AMB Group, Cannon's leadership has played a part in Mercedes-Benz Stadium being named the Sports Business Journal Sports Facility of the Year in 2019. In addition to being the home for the Falcons, the stadium is also home to Atlanta United FC, the Major League Soccer team that was awarded to Blank in April 2014 and began play in 2017, winning the MLS Cup in only list second season and being named the 2019 Sports Business Journal Sports Team of the Year. The facility also hosts other premier sports and entertainment events throughout the year.

Mercedes-Benz Stadium and the city of Atlanta hosted Super Bowl LIII in February of 2019. This was the first time the city of Atlanta hosted a Super Bowl since 2000.

On top of Super Bowl LIII, Mercedes-Benz Stadium has attracted several marquee events to the city of Atlanta, such as the 2018 College Football Playoff National Championship, the 2020 NCAA Final Four and many others events, including the National Semifinals of the College Football Playoff, Chick-Fil-A Kickoff Game, SEC Championship Game and the Chick-Fil-A Peach Bowl.

Earlier in 2018, Sports Business Journal named the Mercedes-Benz Stadium Food & Beverage Experience the Sports Breakthrough of the Year. The innovative approach to pricing, quality, value, and selection helped move the Falcons from 18th in the league in 2016 to 1st in the NFL in 2017 for food and beverage. MBS also ranked 1st in Major League Soccer over the same period.

The innovation continues in 2019 as Mercedes-Benz Stadium became the first NFL or MLS stadium to go cashless, speeding up transactions and shortening waits at concession stands and merchandise shops, while responding to fans' feedback and cutting prices on stadium food down even further to become even more

affordable.

Prior to joining AMB Group, Cannon served as president and chief executive officer of Mercedes-Benz USA (MBUSA) and was responsible for leading operations that generated record sales with annual revenues exceeding \$20 billion. During his tenure, MBUSA achieved a first-ever No. 1 ranking on the American Customer Satisfaction Index and was also lauded as one of the best places to work by Fortune Magazine five years in a row. Cannon oversaw MBUSA's successful headquarters relocation from New Jersey to the metro Atlanta area, in addition to crafting a sports sponsorship strategy that closely aligned the premium brand with properties reflective of its category leadership and brand position.

Cannon began his automotive career in 1991 as executive assistant to the president and CEO of Mercedes-Benz of North America (predecessor to MBUSA). From there, he moved to Stuttgart, Germany and joined a small team tasked with the development, manufacturing and launch of the M-Class, the first Mercedes-Benz SUV ever made in, and for this market. Following his time in Germany, Cannon served as director of marketing for Debis Financial Services (Jater Daimler Financial Services). He also served as principal for The Richards Group, one of the largest independent full-service advertising agencies in the U.S. before re-joining MBUSA in 2007 where he served as the vice president of marketing for MBUSA from June 2007 until he was promoted to president and CEO in 2012.

The National Wrestling Hall of Fame honored Cannon as the organization's Outstanding American for 2019. The Hall of Fame's Outstanding American award is presented to those individuals who have used the disciplines of wrestling to launch notable careers in other walks of life, such as science and technology, business and industry, government and the military, and the arts and humanities.

Cannon graduated with honors from the United States Military Academy at West Point (B.S., Economics). He is Airborne Ranger qualified and served as Ist Lieutenant in West Germany during the fall of the Iron Curtain. During his time in the Army he also served five years as an artillery officer.

Cannon and his wife, Ann, reside in Atlanta and are the parents of nine children.



RICH MCKAY President & CEO

Falcons President and CEO, Rich McKay, has been a fixture in the National Football League for more than 30 years. One of the League's most influential executives, McKay is entering his 17th season with the Atlanta Falcons. During McKay's tenure, the Falcons have been to the playoffs seven times, been to three NFC Championship games and participated in Super Bowl LI. McKay was hired by Owner and Chairman Arthur M. Blank in 2004 and served his first four years as the team's general manager. He was promoted to president and chief executive officer in 2011. That same year, national columnist and creator of Monday Morning Quarterback (MMQB), Peter King, named McKay number 10 out of the 100 most influential people in the NFL. In 2019, The Athletic put McKay in The NFL's 100 most influential business people of all-time.

In recent years, McKay played a central role in the development, opening, and operation of Mercedes-Benz Stadium in addition to his Falcons duties. With the stadium now built and operating with a best-in-class leadership team, led by AMBSE CEO, Steve Cannon, McKay now returns focus to a larger role in the operation of the Falcons with Dan Quinn and Thomas Dimitroff now reporting to him.

McKay was the point person in the negotiation, development, and building of Mercedes-Benz Stadium, a process that began in earnest in 2008. Working closely with Blank, the city of Atlanta, the state of Georgia, and the Georgia World Congress Center Authority, McKay helped to secure approval and financing for Mercedes-Benz Stadium and created a true public-private partnership. The club broke ground on Mercedes-Benz Stadium on May 19, 2014, and it was completed in August of 2017 and serves as the home of the Atlanta Falcons and Atlanta United. He is the only executive to have led two successful stadium negotiations (Atlanta and Tampa Bay). In April of 2014, McKay was named President of AMB Sports & Entertainment (AMBSE) which oversees the Falcons, Atlanta United and Mercedes-Benz Stadium.

McKay has served as a member of the NFL's Competition Committee for the past 26 years, which is longer than any member has ever served. He has been co-chairman and then chairman for the past 22 years (co-chairman 1998-2011 and chairman 2011-current). The eight-member committee is comprised of NFL head coaches and League executives who study the game and recommend rule changes and modifications to ensure player safety while promoting competitiveness. The Competition Committee has recommended and passed over fifty (50) player safety rules changes since 2002. In addition to his commitment to advancing the game, McKay has been involved in the negotiation of collective bargaining agreements with the National Football League Players Association and was highly involved in the negotiations that led to the ten year collective bargaining agreement signed in 2011 and the newest ten year agreement that was executed this past March.

Prior to joining the Falcons, McKay spent 10 years with the Tampa Bay Buccaneers, serving as general manager. While serving as general manager for Tampa Bay (1994-2003) and Atlanta (2004-2008), McKay was the architect of a Super Bowl winning team (Super Bowl XXXVII) as well as six teams that reached the playoffs and three that advanced to the NFC Championship game. During his 15 seasons in the General Manager role, his teams compiled an overall record of 112-96 with a playoff record of 6-5. As a GM, McKay worked with three different NFL head coaches who have guided their respective teams to NFC Championship games – Tony Dungy in 1999 with Tampa Bay, Jon Gruden in 2002 with Tampa Bay and Jim Mora in 2004 with Atlanta.

McKay's personnel scouting acumen was a successful formula which produced 59 players that played in the Pro Bowl during his time as an NFL General Manager. McKay showed his eye for talent when he drafted eight players in the 1997 draft class that went on to play a combined 1,175 games, with 772 starts over their careers. Those

players helped contribute to Tampa Bay's 41 Pro Bowl selections between 1997 through 2002, which were the most in the NFL. To put it into perspective, the Buccaneers only had 19 Pro Bowl selections in the first 21 years of their history leading up to 1997. Additionally, 11 of McKay's former lieutenants have risen through the ranks to sit in the general manager's chair at other NFL franchises.

While many of the players McKay drafted developed into Pro Bowl performers on the field, several have been stars in their community. Atlanta Falcons Limited Partner Warrick Dunn, whom McKay drafted in 1997 with Tampa Bay, was the recipient of the 2004 Walter Payton/NFL Man of the Year award. This award is presented annually to the NFL's most philanthropic player. Derrick Brooks, who was also a draft selection of McKay's, was also a co-recipient of the award in 2000.

The McKay family is one of the most successful football families with substantial roots in both the collegiate and professional game. Rich's late father, the legendary John McKay, led the University of Southern California Trojans to four national championships in 16 seasons. ESPN recently ran a list of the 150 greatest teams in college football's 150-year history and McKay had four of the top 70 teams and the 3rd ranked team of all time.

Rich's older brother J.K. McKay, was a starting wide receiver for the Trojans and part of two national championship teams (1972 & 1974) in addition to playing in three Rose Bowl games while playing for his father. Between the three McKay's, they have won six national championships, participated as a player or coach in 12 Rose Bowls, participated as a coach, player or team executive in six NFL conference championship games, won two National Collegiate Coach of the Year Awards, won one XFL Championship as a general manager, and won one Super Bowl as a general manager. The McKay football roots are continuing to grow, as Rich's son John reached Super Bowl LIII in Atlanta working as a Pro Scout for the Los Angeles Rams.

Both Coach McKay and Rich saw their first draft picks selected to the Pro Football Hall of Fame. Lee Roy Selmon was the first pick for John McKay as a head coach of the Tampa Bay Buccaneers in 1976 while Warren Sapp was the first pick for Rich McKay in 1995. After the enshrinement of Sapp and Derrick Brooks, Rich McKay became the first and only general manager in NFL history to have his first two draft picks go on to be first-ballot members of the Pro Football Hall of Fame.

McKay earned his bachelor's degree in Economics in 1981 from Princeton University, graduated from Stetson's College of Law in 1984, clerked for two years for Tampa's U.S. District Judge William Terrell Hodges, and was inducted into the Stetson Law Hall of Fame on November 2014. McKay worked at the Tampa law firm of Hill, Ward, and Henderson, P.A., from 1986-1992 where he served as General Counsel for the Buccaneers. Born March 16, 1959, in Eugene, Oregon, McKay grew up in Los Angeles and Tampa, graduating from Tampa's Jesuit High School.

As an avid long-distance runner, Rich has participated in and finished six marathons including two New York City Marathons, an Atlanta Marathon, and the Los Angeles in Marathon in 2013 and in 2016, and the 2019 San Diego marathon.

McKay and his wife, Terrin, have two sons; Hunter, a 2012 graduate of Samford University in Birmingham, Alabama who is now employed in the Sports Information Office at Kennesaw State University in Kennesaw, Ga., and John, a 2015 graduate of the University of Southern California is the assistant director of proscouting with the Los Angeles Rams.



One of the longest-tenured general managers in the NFL, Thomas Dimitroff has held his post since 2008. A two-time Executive of the Year honoree by Sporting News (2008 & 2010), Dimitroff has been the architect of the most successful run in franchise history. During his tenure, the Falcons have posted a 109-83 regular-season record and the seventh-best winning percentage in the NFL over that span. Atlanta was one of seven teams in the league to post 100-or-more wins between 2008-2018.

Over the last five seasons, Dimitroff and Head Coach Dan Quinn have crafted a roster focused on fast, physical, and urgent athletes. This team-building approach spurred the Falcons to playoff wins in consecutive seasons for the first time in franchise history, including an NFC title and Super Bowl appearance for the second time in club annals in 2016.

During his time in Atlanta, the Falcons posted five consecutive winning seasons from 2008-2012 and three straight playoff berths (2010-12) - a first in franchise history. The club has made six postseason appearances and has added cornerstone players; Matt Ryan, Julio Jones, Grady Jarrett, Jake Matthews, Kenau Neal, Deion Jones, Ricardo Allen, and Calvin Ridley in the draft.

The finished the 2019 season with a record of 7-9 but the team made a dramatic midseason turnaround after a turnultuous start. Although the Falcons started 1-7, the team was able to reset after the bye going 6-2 and finishing second in the NFC South. The Falcons closed out the season with four consecutive wins and played a league-high seven opponents that qualified for the postseason. They were also one of two teams (Baltimore) that defeated three division champions in the regular season.

The Falcons had three players selected to the Pro Bowl in Julio Jones, Grady Jarrett, and Austin Hooper. Jones and Jarrett were also named second-team All-Pros by the Associated Press.

Following the 2019 season, Dimitroff and his staff began preparations for an important offseason. Despite the limitations imposed by the Coronavirus (COVID-19) pandemic, the Falcons took an aggressive approach in free agency to bring in key contributors on both sides of the ball. Atlanta's 2020 free-agent class was headlined by defensive end Dante Folwer Jr., and running back Todd Gurley both joining Atlanta after stints with the Los Angeles Rams.

One of Dimitroff's teambuilding strategies throughout his tenure has been supplementing the roster in free agency, occasionally making high profile signing like adding Fowler and Gurley, or Alex Mack before them. That strategy has also included targeting important veteran players to shore up depth and versatility across the roster. Atlanta added wide receiver Laquon Treadwell, offensive lineman Justin McCray, tight end Khari Lee, linebackers Edmond Robinson, Deone Bucannon, and LaRoy Reynolds. Dimitroff was also able to retain several of the Falcons own free agents including defensive end Stephen Means, cornerback Blidi Wreh-Wilson, safety Sharron Neasman, defensive tackle Tyeler Davison, fullback Keith Smith, and kicker Youghhoe Koo.

With the first phase of offseason roster construction complete, Dimitroff turned his attention to the centerpiece of his teambuilding philosophy, the NFL Draft.

Dimitroff's ardent belief in building through the draft has been a hallmark of his time in Atlanta. When he joined the Falcons in 2008, he brought a team-building philosophy centered around building the core of the roster through the draft and supplementing with key additions in free agency. He wasted little time putting that plan into place as his first draft pick would go on to reshape the franchise. With the third overall pick in the 2008 NFL Draft, Dimitroff and the Falcons selected Ryan, who has been the face of the club for the last decade.

Ryan owns every significant passing record in club history and has been among the best quarterbacks in the NFL during his career. He was named the NFL MVP and selected as an All-Pro in 2016 and is the 10th player in league history to reach 50,000 passing yards.

Ryan finished the season with 4,466 yards, including 11 300-yard

games, a new franchise record and tied for the third-most games in a single season in NFL history. Dimitroff will always be tied to his first draft pick and Ryan has continuously proved the longtime personnel man right. In 2018, the duo became the sixth GM-QB pair to reach 100 wins together.

In the 2020 NFL Draft, Dimitroff stood firm at No. 16 and selected Clemson cornerback A.J. Terrell. The battle-tested Tiger faced some of the most prolific offenses in college football during his career and adds a winning pedigree to his prototypical NFL speed and size. In the second round, Dimitroff again stayed close to home, selecting Auburn defensive lineman Marlon Davidson with the 47th overall pick. Davidson brings an unbridled passion for football and an unwavering desire to be his best in Atlanta.

In the third round, Dimitroff made a pick for both the present and the future by selecting Temple center Matt Hennessy. An athletic offensive lineman that exemplifies the traits the team looks for in its zone-blocking scheme, Hennessy will compete for the left guard spot early on with eyes on center in the future.

With a pair of fourth-round picks, Dimitroff targeted versatile players for the back end of the defense in Fresno State linebacker Mykal Walker (19th overall) and California safety Jaylinn Hawkins (134th overall). Walker is an explosive athlete that can play either inside or outside linebacker and will play a role on special teams early on. Hawkins is billed as a fast and physical player with the flexibility to play against the run and in coverage. Dimitroff used the final pick of the 2020 draft (228th overall) to select Sterling Hofrichter, a punter out of Syracuse. Hofrichter will have an opportunity to replace Matt Bosher who left the team during free agency. He led the NCAA in hangtime on his punts and can handle kickoffs as well.

For the first time in 13 years, Dimitroff did not execute a draft-day trade. However, that does not mean that he changed his aggressive approach to teambuilding. As free agency was getting underway, Dimitroff set a plan in motion to replace tight end Austin Hooper, who signed a lucrative contract with the Cleveland Browns at the start of the new league year. Knowing the impact that Hooper had on the Falcons offense, Dimitroff sent the second-round pick he acquired from New England in exchange for Mohamed Sanu to the Baltimore Ravens for tight end Hayden Hurst.

The Falcons had an eye on Hurst in the 2018 Draft, which saw him taken with the 25th overall pick, one selection ahead of Calvin Ridley. Hurst brings athleticism and impressive after the catch skills to Atlanta and should fit into the offense seamlessly.

Dimitroff has made several trades during his time in Atlanta, but without question, his landmark acquisition came during the 2011 Draft. Feeling like the Falcons needed to get more explosive, Dimitroff orchestrated a trade with the Cleveland Browns and selected University of Alabama wide receiver Julio Jones sixth overall. Jones has gone on to become one of the top receivers in the NFL, earning two first-team All-Pro selections and seven Pro Bowl selections (six consecutive).

Jones continued to play at an elite level in 2019, totaling 99 receptions for 1,394 yards and six touchdowns. It marked the nine year pro's sixth-consecutive season with at least 80 receptions and 1,300 yards, the only NFL player to accomplish the streak. In Week 16, Jones surpassed 12,000 career receiving yards, becoming the fastest player to do so by accomplishing the feat in 125 games.

In addition to the blockbuster trade that landed Jones, Dimitroff made aggressive moves to procure Deion Jones, DE Takk McKinley, and NT Grady Jarrett all of whom have become crucial pieces for the Falcons.

Dimitroff's first major trade came in 2009 when he sent the team's 2010 second-round draft choice to the Kansas City Chiefs in exchange for TE Tony Gonzalez. The future Hall of Famer spent five seasons in Atlanta where his veteran leadership and tireless work ethic helped set the tone for a team that made three straight trips to the playoffs.

While the core of his team-building philosophy is centered on

drafting well, Dimitroff has supplemented his draft picks by targeting specific needs through free agency. In total, five of the free agent Dimitroff has signed have earned Pro Bowl nods. One of his most successful moves was the first move he made at the helm, signing RB Michael Turner from the San Diego Chargers.

Turner burst on the scene finishing his first season as a starter with 1,699 rushing yards and 17 touchdowns – a franchise record – on his way to his first Pro Bowl selection. He also finished second in MVP voting and along with Ryan helped take the Falcons from the league's cellar to the postseason.

After turning the franchise around in 2008, Dimitroff saw Atlanta post back-to-back winning seasons for the first time in team history in 2009. Atlanta would go on to win 36 games from 2010-12, which included three straight playoff berths and one trip to the NFC Championship Game. There has never been a more successful three-year stretch in franchise history, and Dimitroff was the architect of those teams.

Dimitroff is responsible for all aspects of football operations with the Falcons and working with Quinn when constructing the roster. He has final authority over the signing of free agents, the selection of players in the draft, and trades. Dimitroff also handles coordinating other football-related activities with Coach Quinn.

Dimitroff began his scouting career as the Canadian Scouting Coordinator for the Saskatchewan Roughriders of the CFL in 1990. In 1992, he moved on to the World League of American Football, where

he scouted all NFL, CFL and World League rosters while tracking player transactions for the NFL's developmental league.

After his international experience, Dimitroff moved onto the Detroit Lions as a college scout in 1994. From there, Dimitroff made his way back to Cleveland in 1998 as a college scout for the Browns for four years before landing with the Patriots in 2002.

During his five years as the director of college scouting in New England (2003-07), he was responsible for overseeing area scouts who evaluated all the nation's college prospects while scouting and tracking the development and availability of drafted players. The Patriots had a 77-17 overall record in Dimitroff's tenure and they won back to back Super Bowls in 2003 (XXXVIII) and 2004 (XXXIX) while making a historic march on a perfect 2007 regular season.

His father was a big influence on his life. Tom Dimitroff was a high school, college, and pro coach turned NFL scout - and a former NFL quarterback for the old Boston Patriots. Other key influences that have helped shape Dimitroff's philosophy today include former Falcons Assistant General Manager Scott Pioli and New England Patriots Head Coach Bill Belichick.

Dimitroff captained his college team as a defensive back at the University of Guelph (Canada) from 1987–1989. He was born in Barberton, Ohio, in 1966. Thomas has one son, Mason, and one daughter, Aja Neve.



GREG BEADLES

EVP, Chief Financial & Administrative Officer

Greg Beadles serves as executive vice president, chief financial and administrative officer for AMB Sports and Entertainment (AMBSE), the parent company of the Atlanta Falcons, Atlanta United, and Mercedes-Benz Stadium. Beadles is responsible for leading the organization's business strategy, finance, technology, data & analytics, team logistics, and facility operations at the Atlanta Falcons training facility, IBM Performance Field, and the Children's Healthcare of Atlanta Training Ground, home of Atlanta United.

Beadles' 25-year career with the organization began as an intern with the Falcons in 1995. Over the past two decades, Beadles has become a trusted leader within the organization, community and industry. For the last several years, Beadles focused his efforts on the planning, negotiations, development, financing, launch and initial operations of Mercedes-Benz Stadium (MBS). During his last two years as chief operating officer for AMBSE, MBS and the organization were recognized for numerous accolades and

innovations including Sports Facility of the Year. In July 2019, Beadles returned to his roots focusing on strategic and financial planning for AMBSE.

The Atlanta Business Chronicle honored Beadles as "CFO of the Year" in 2012 for his work with education-related initiatives. He is a co-founding board member for both Oak Hill Classical School in Dacula, Georgia and Arete Scholars Fund, a non-profit that has awarded \$40 million in scholarships for low-income children. He also serves on the board of the College Football Hall of Fame and as an elder at Restoration Presbyterian Church.

Beadles is a proud LSU Tiger where he earned a Bachelor of Science degree in Accounting. He also holds a Master of Science degree in Sports Administration from Georgia State University and completed the NFL Executive Management Program at Stanford University. Greg and his wife, Jill, live in Dacula, Georgia with their four children.



DANNY BRANCH

Chief Information Officer

Danny Branch begins his 16th year as Chief Information Officer for AMB Sports & Entertainment and boasts more than 30 years of experience in systems development, deployment, and support. As Chief Information Officer, he is responsible for all information technology-related activities for the Falcons, Atlanta United, Mercedes-Benz Stadium and all other enterprises in the Blank Family of Businesses. Highlights from Branch's tenure at AMBSE include leading the creation and launch of the Atlanta Falcons first official mobile app, Falcons Mobile, directing the launch of the Falcons first retail operations and Team Store and leading the initial creation and launch of the official e-commerce site for PGA TOUR Superstore. Branch also leads all IT operations for Mercedes-Benz Stadium and the technology experience behind the stadium's award-winning fan experience, which culminated in a record-breaking IT and technology performance during Super LIII at MBS.

Branch joined the Falcons in 2004 from The Home Depot, where he most recently was vice president of information services. Starting at The Home Depot in 1990 as a senior systems engineer, he was

promoted rapidly through the engineering and ultimately, the information services management ranks. While at The Home Depot, Branch partnered with NCR to be the first home improvement retailer to implement and deploy self check-out. He also developed and deployed Home Depot's current gift card program, which replaced their previous paper-based gift certificate program.

Prior to The Home Depot, Branch worked in programming, engineering and project management roles for CONTEL, Management Science America, and Texas Instruments. A Georgia product, Danny earned his associate degree in Mathematics from Abraham Baldwin Junior College Cfifton, Ga.). He received his Bachelors of Science degree in Computer Science from the University of Georgia and completed an advanced leadership development program at the Babson School of Executive Education (Babson Park, Mass.). Branch is active in the community and is a strong supporter of Atlanta Habitat for Humanity.

Danny and his wife, Claire, live in Senoia, Georgia with their daughter, Chloe (24) and son, Alex (21).



MIKE EGAN

SVP, General Counsel

Mike Egan joined AMB Sports & Entertainment, the holding company for the Atlanta Falcons, Atlanta United, Mercedes-Benz Stadium, PGA TOUR Superstores, and Mountain Sky Guest Ranch in January 2015. In addition to his legal responsibilities, Mike provides executive oversight for the construction and operational readiness of Mercedes-Benz Stadium.

Prior to joining AMBSE, Egan was a partner in the Corporate Practice Group of the law firm of King & Spalding for 25 years and led the firm's Mergers and Acquisitions practice. Egan acted as primary outside counsel to Arthur Blank and his businesses, including representing Mr. Blank in the acquisition of the Atlanta Falcons and Atlanta United as well as the negotiations with the Georgia World Congress Center Authority and the City of Atlanta for the

development of Mercedes-Benz Stadium. Egan also acted as outside counsel to The Home Depot during Mr. Blank's leadership of that company.

Egan serves as Chair of the Board of Trustees of The Westminster Schools in Atlanta and as a member of the Honors College Board at the University of North Carolina-Chapel Hill.

Egan is a native Atlantan and received his J.D., cum laude, from Harvard Law School and clerked for former Chief Judge Elbert P. Tuttle on the U.S. Court of Appeals, Eleventh Circuit. He was a Phi Beta Kappa graduate and Morehead Scholar at the University of North Carolina-Chapel Hill.



DAVID HOMRICH

Senior Advisor to the Chairman

David Homrich is Senior Advisor to the Chairman (Arthur M. Blank) of the Arthur M. Blank Family Office. He is also President of Exodus Capital, LLC, Arthur Blank's private investment company, Secretary & Treasurer of The Arthur M. Blank Family Foundation, and a senior officer of several other companies which comprise the Blank Family of Businesses including AMB Sports & Entertainment, PGA TOUR Superstore, Mountain Sky Guest Ranch, and West Creek Ranch.

Homrich joined AMBSE upon its formation in 2001. Prior to that, he was Chairman and CEO of Homrich Berg, an Atlanta-based wealth management company he co-founded in 1989. While at Homrich Berg, he served as a personal financial and investment advisor to Arthur Blank.

Homrich serves or has served, on the boards of several private companies. He presently serves as Chair of the Dean's Advisory Council at the University of Georgia's Terry College of Business and is a former member of the Governing Board of the State Properties Commission and the Georgia Building Authority.

Homrich is past chairman of the Board of Directors of the Metro Atlanta YMCA and presently serves on its Advisory Board. He also serves on the board of Covenant House Georgia.



SCOTT JENKINS

General Manager Mercedes-Benz Stadium

Scott Jenkins joined Mercedes-Benz Stadium as general manager on February 24, 2014. In this role, Jenkins oversees current planning and construction as well as operations for the stadium. Jenkins comes to Mercedes-Benz Stadium from the Seattle Mariners, where he spent seven years as vice president of ballpark operations. He was responsible for operations, capital budget planning and construction projects for Safeco Field.

Before his time with the Mariners, Jenkins served as vice president of stadium operations and facility management for the Philadelphia Eagles. While with the Eagles, Jenkins opened and managed stadium operations for Lincoln Financial Field and the Novacare Complex that houses all team offices and training facilities. He also previously served as vice president of stadium operations for the Milwaukee Brewers and GM of the Kohl Center at the University of Wisconsin.

Jenkins is a pioneer in the green building movement in sports and was an inaugural member of the Green Sports Alliance, an organization co-founded by the Natural Resources Defense Council dedicated to improving green building practices in sport. He now serves as the president and chairman of the Green Sports Alliance and was honored with the 2013 Natural Resources Defense Council Game Changer Award and the 2012 NW Energy Coalition Conservation Eagle Award.

A native of Kenosha, WI, Jenkins graduated from the University of Wisconsin in 1986 with a bachelor's degree in construction administration. He graduated from the University of Washington's Executive MBA program in 2009. While an undergraduate at Wisconsin, Scott was a five-time All-American in cross country and track and was a member of the Badgers' 1982 and 1985 NCAA National Champion Cross Country teams.



BRETT JEWKES

SVP, Chief Communications
Officer

Brett Jewkes was named senior vice president and chief communications officer of AMB Sports & Entertainment in November 2015. He is a member of the Blank Family of Businesses (BFOB) executive leadership team and provides strategic communications counsel to Founder and Chairman, Arthur M. Blank, and Chief Executive Officer, Steve Cannon.

Jewkes leads the development of internal and external communications strategies across the BFOB portfolio, which includes the NFL's Atlanta Falcons; Atlanta United of MLS; Mercedes-Benz Stadium; PGA TOUR Superstore; Mountain Sky Guest Ranch; and the Arthur M. Blank Family Foundation. In addition to Blank and Cannon, Jewkes also works closely with senior management in each respective business to drive brand positioning, develop business-building reputation initiatives and manage each business's communications initiatives. He also has oversight responsibility for AMBSE Media Group which encompasses the digital and social media teams for the Falcons and Mercedes-Benz Stadium, as well as Community Relations initiatives for the Falcons and Atlanta United.

Prior to joining AMBSE, Jewkes was on the management team at NASCAR, serving as senior vice president and chief communications officer for five years. At NASCAR Jewkes provided strategic counsel to the executive leadership team, led company-wide communications planning and oversaw the day-to-day activities of

the Integrated Marketing Communications (IMC) department. In addition, Jewkes oversaw NASCAR's relationship with the operators of the NASCAR Hall of Fame. He was recruited to NASCAR in 2011 to revamp the sanctioning body's communications operation and implement strategic communications planning across NASCAR's global business. Four years after his arrival, PRWeek named NASCAR IMC its 2014 In-House Team of the Year based on voting by a panel of industry experts.

Before joining NASCAR, Jewkes was a managing partner at New York-based Taylor Global, Inc., a leading marketing communications agency serving some of the world's largest brands. He opened Taylor's offices in Charlotte and Chicago and led numerous client engagements with many of the world's leading brands during his 12 years at the agency. Before joining Taylor, Jewkes was a senior associate at communications consultancy, Coltrin & Associates, in New York and prior to that served for four years as the director of athletic media relations at Southern Utah University.

Jewkes holds a Bachelor of Arts in Communications from Brigham Young University in Provo, Utah. While at BYU, Jewkes worked for four years in the school's sports information office where he assisted on football and men's basketball and served as the primary sports information director for men's golf, swimming and cross country. Jewkes and his wife Melissa have three children; Stockton, Mason, and Mallory, and reside in metro Atlanta.



TAMEKA RISH

VP, Corporate Partnerships, AMRSF

Tameka Rish enters her 18th season in the National Football League (NFL) and her 16th season with the Atlanta Falcons. As vice president of corporate partnerships for AMB Sports and Entertainment (AMBSE), Rish leads the consulting team that develops and maintains corporate partnerships for Mercedes-Benz Stadium, the NFL's Atlanta Falcons, and Atlanta United of MLS. Rish is responsible for ensuring all corporate partners receive the maximum return on their partnership by overseeing all partner experiential events, activating promotional rights, television, radio, print, and digital advertising, custom experiences, game-day activations, hospitality and signage build outs at Mercedes-Benz Stadium.

Rish began her career with the NFL as an intern for the Carolina Panthers moving to the Houston Texans in 2003. While in Houston, Rish worked on Super Bowl XXXVIII as a part of the NFL's public relations team. Prior to joining AMB Sports and Entertainment, Rish worked for sports and entertainment agency, Octagon overseeing the Drive for the Cure mobile tour with BMW and Susan G. Komen. In addition to her duties with AMBSE, Rish is proud to have been

influential in developing the sports marketing careers of more than 60 former interns and associates who continue to work within the field today.

Rish serves on the boards of the YWCA of Greater Atlanta and the Children's Healthcare of Atlanta's Sports Network. Rich is passionate in her humanitarian efforts to fight human trafficking both locally in Atlanta and internationally in areas such as Thailand, Cambodia and the Philippines. She is the chair of the marketing and communications task force for the International Human Trafficking Institute located in the Center for Civil and Human Rights. Rish is a member of the University of Georgia's 2018 40 Under 40 Class and the 2020 Class of Leadership Atlanta.

A native of Sylva, North Carolina, Rish holds a Bachelor's in Journalism with a focus in Broadcasting and Public Relations from the University of North Carolina at Chapel Hill and a master's degree in Sports Management from the University of Georgia.



DON ROVAK

Vice President of Sales & Service

Don Rovak serves as the vice president of sales and service for AMB Sports and Entertainment where he oversees and leads the sales, ticket member services and operation teams for the Atlanta Falcons and Atlanta United. In addition, Rovak oversees the private events and tour business for Mercedes-Benz Stadium.

Now in his 12th season with the Falcons, Rovak has successfully built the Falcons' ticket sales department where he led his team in selling out the first season in Mercedes-Benz Stadium and reconstructed the premium sales team to continually focus on increasing member benefits. In its inaugural year, under Rovak's leadership, the Atlanta United sales team finished first in season ticket sales and

attendance, and have continuously led the single game attendance record in Major League Soccer.

Previously, Rovak served as vice president of marketing & ticketing for the Memphis Redbirds, a Triple-A baseball team, consistently ranking in the top five in minor league baseball attendance.

Rovak also serves in the community frequently volunteering at the Westside Works program in Atlanta

http://www.westsideworks.org/ and is active coaching youth sports at Buckhead Baseball for his children.



MORGAN SHAW PARKER

AMBSE VP & Chief Marketing Officer

Morgan Shaw Parker serves as vice president and chief marketing officer for AMB Sports + Entertainment, overseeing all brand marketing, media group (brand communications, digital and social media) and creative design functions for the Atlanta Falcons and Mercedes-Benz Stadium. She is responsible for building and driving integrated strategies to support the brand, stadium and football team.

Hired in 2016 as vice president, football communications, Shaw Parker also assumed leadership of digital and social media, UI/UX as well as the brand strategy, brand communications and creative design teams. Over the past four years, she has worked to fully integrate all brand marketing disciplines for the first time in team history. Under her leadership, the Falcons have earned three platinum and two gold AVA Digital Awards, two Webby Awards, four regional Emmy Awards and 19 regional Emmy nominations.

"Mercedes-Benz Stadium has been established as one of the best sports and entertainment facilities in the world, but we are not satisfied," said Cannon. "We are putting stronger focus on building the brands of the Falcons and stadium to drive business growth, attract the best events and, most importantly, continue to elevate our fan engagement with both brands. Morgan's experience and expertise have elevated our marketing disciplines across the board and we're confident she and her team will take us to a whole new level in the years to come."

Shaw Parker has 24 years of experience and a proven track record in sport business and innovation across the NFL, NCAA, media, corporate brand and agency. Prior to joining AMBSE, Shaw Parker spent more than 10 years at NIKE, Inc. where she served as director within the brand's North America Communications function. In that

role, Shaw Parker set the strategic and tactical communications direction for multiple Nike brand categories, including Football (NFL and NCAA) where she led the 2012 media launch for Nike's NFL partnership. She also held positions leading communications strategy for Men's Training, Women's Training, Running, Olympics, Nike Baseball (MLB), and affiliate brand communications for NIKE, Inc. (including Cole Haan, Hurley, Umbro and Converse), among others. Within these roles, her responsibilities included developing long-term integrated communications strategies across marketing, social/digital, product, design and retail.

Shaw Parker spent five seasons (1999-2004) with the Kansas City Chiefs as a manager of Public Relations, including Corporate Affairs and Community Relations. While on the Chiefs PR team, she served as an on-air feature reporter for the Chiefs Gameday Show with Metro Sports and was a member of the NFL's Super Bowl PR team for over a decade. In addition, she spent time with two sports marketing agencies working with national brands and clients including the NFL, MLB, NBA, USOC and NASCAR.

Throughout her career, Shaw Parker has been committed to advancing opportunities for girls and women in sports with her work with WiNforKC, the Kanasa City Sports Commission, Rising Media Stars and various other organizations. She was recently honored as a 2018 Gamechanger by the Sports Business Journal – and award given to women who are making an impact in sports business.

Shaw Parker holds a B.S. in Business Administration and Marketing from the University of Nebraska-Lincoln and a M.S. of Education in Sport Management from the University of Kansas. She and her husband, Jeffrey Parker, reside in Suwanee, GA with their two sons, Lincoln and Grayson.



SPENCER TREADWELL

Vice President of Operations, AMBSE

Spencer Treadwell enters his third season in his role as the Vice President of Operations for AMB Sports and Entertainment. Treadwell spent the previous 15 seasons as the Falcons director of logistics & facilities. He continues to oversee all the logistical operations for the Falcons, including team travel, training camp, and game operations as well as supervising IBM Performance Field, the Falcons headquarters in Flowery Branch.

Treadwell, in this expanded role, will share his time with the two other facilities he oversees, including the CHOA Atlanta United

Training Ground and the Mercedes-Benz Stadium Administrative offices

Treadwell joined the organization's marketing department in 1995 and transitioned into logistics during the Falcons run to Super Bowl XXXIII in 1998. Treadwell is a graduate of Tucker High School and received his Business Administration degree from Presbyterian College in 1995. Treadwell and his wife, Julie, are the proud parents of two daughters, Avery and Alli, and one son, Zach. The Treadwell's reside in Buford, Georgia.



KEVIN WINSTON

Vice President of Player Affairs

Kevin Winston begins his 16th season with the Falcons in 2020. Prior to his arrival in Atlanta, he spent five seasons with the New York Jets as the Vice President of Player Development and three seasons with the Tampa Bay Buccaneers as the Director of Player Development.

Winston and the Player Affairs Department is committed to the safety and total wellness of the Atlanta Falcons organization and strives to offer a full range of services through a holistically-designed program. Some of Winston's responsibilities include challenging players to be lifelong learners while pursuing continuous improvement in financial and family relations, social interactions, personal growth, and career development during and beyond their careers in the National Football League. Along with his daily one-on-one contact with veteran players, Winston has led the Falcons University Rookie Success Program, a model program of the Atlant Falcons and the NFL, for over a decade. The program serves as an

introduction into life in the NFL and aides them in learning how to manage the increased stress and responsibility while assisting them through their transition as well as creates a better understanding of what it means to be a successful player, both on and off the field. He also oversees the Falcons Alumni Legends Community, which continues to serve and educate former players of their personal and professional development opportunities.

The NFL has honored Winston with the Most Outstanding Player Development Department in 2003-04 in New York and in 2008, Winston and the Falcons were the winners of the Outstanding Career Development Program.

Kevin and his wife Dana have one son, Matthew Kevin.



TIM ZULAWSKI Chief Revenue Officer, AMBSE

As Chief Revenue Officer, Zulawski leads all strategy, growth and management of revenue generation, sponsorship sales and service for the Atlanta Falcons, Atlanta United and Mercedes-Benz Stadium. Zulawski also leads all broadcast sales and service for the businesses and is responsible for all major event sales for Mercedes-Benz Stadium, which has hosted the 2018 College Football National Championship and 2019 Super Bowl.

During his tenure with the organization, Zulawski has helped secure a number of valuable corporate partnerships for the Falcons and Atlanta United. He has also played a lead role in securing nearly \$1 Billion in sponsorship sales for Mercedes-Benz Stadium including a 27-year naming rights agreement with Mercedes-Benz as well as twelve founding partner relationships for the venue resulting in a record for a professional sports stadium. In 2016, Zulawski was

named as one of Sports Business Journal's Forty Under Forty honorees.

Prior to coming to the Falcons, Zulawski worked for Palace Sports and Entertainment in charge of negotiating sponsorships for the Tampa Bay Lightning, Tampa Bay Storm and the St. Pete Times Forum. His NFL career started in public relations with the Buffalo Bills as a high school senior.

A native of Buffalo, New York, Zulawski holds a Management Information Systems degree from SUNY in Fredonia and a Master's degree in Sports Management from Springfield College. Tim and his wife Erika have a son, Aleksander, and a daughter, Mila. Tim and his wife are also active members in the Atlanta community.



WARRICK DUNN

Limited Partner

Former NFL running back with Atlanta Falcons and Tampa Bay Buccaneers who rushed for over 11,000 career yards. Founder of Warrick Dunn Charities. 2004 Walter Payton NFL Man of the Year, 2013 Louisiana Champion of Service Award, and recipient of 2011 Jefferson Award for outstanding public service. Earned his EMBA from Emory University in 2013. Dunn was inducted into the Falcons Ring of Honor in 2017.



DOUGLAS J. HERTZ

Limited Partner

President and Chief Executive Officer, United Distributors, a privately-held beverage distributor and one of the top privately held companies in Georgia. Chairman of Camp Twin Lakes, a camping facility he founded in 1989 that serves nearly 10,000 special needs children and adults. Currently serves as the Chair of the Board of Tulane University. Also sits on the Boards of Georgia Power Company, Atlantic Capital Bank, Narrative Content Group, and was recently named by Governor Nathan Deal to the Georgia Ports Authority Board. The immediate past Chairman of the Board at Children's Healthcare of Atlanta, Georgia Research Alliance, and the Woodruff Arts Center. Serves as a trustee for the Marcus Foundation, the Holly Lane Foundation, and the East Lake Community Foundation.



EDWIN H. MENDEL

Limited Partner

Co-founder, Ned Davis Research Group and Davis, Mendel & Regenstein, Inc. President of The Mendel Foundation. Sponsors the Young Angels Camp Scholarship Fund. Serves as life trustee at the Marcus Jewish Community Center and Pace Academy.



DEREK V. SMITH

Limited Partner

Chairman, Game of Golf Institute. Chairman and CEO, Institute of Global Prescience. Founder and trustee, Myfifident Foundation. Founder and Chairman of the Board, GivingPoint Inc. Former Chairman and CEO of ChoicePoint Inc. Board member of Georgia Aquarium.



BRIAN J. BARKER

Founder and CEO of AFS, an industry-leader for 30 years in Transportation Cost Management headquartered in Shreveport, LA. Resides in Park City, Utah and is an active community supporter in Shreveport, Park City and Destin, FL, including school-age athletics & sports complex, inner-city sports camps, a shelter for abused women & children and Trustee of DCWA that provides financial support for at-risk kids.



RONALD CANAKARIS

Limited Partner

Chairman, Montag & Caldwell, an investment management services company. Member of the CFA Institute, CFA Society of Atlanta and Rotary Club of Atlanta. He also serves as Chairman and Trustee of the Annunciation Cathedral Endowment Foundation of the Greek Orthodox Church in Atlanta Georgia.



ALAN KESTENBAUM

Limited Partner

Alan Kestenbaum has worked at Stelco, a Canadian integrated steel ill (TSX: STLC), and served as its Executive Chairman and Chief Executive Officer since July 2017. Mr. Kestenbaum has over 30 years of experience in the metals and mining production, trading, distribution, and finance business. Mr. Kestenbaum founded Bedrock Industries in 2015 in partnership with Lindsay Goldberg, where he is its Chairman and Chief Executive Officer and is responsible for setting the vision, strategy, investment objectives and providing direction to achieve the strategic objectives of the company.





OUINN'S COACHING BACKGROUND

Head Coach | Atlanta Falcons 2015-20 2013-14 Defensive Coordinator | Seattle Seahawks 2011-12 Defensive Coordinator/D-Line | Univ. of Florida 2009-10 Defensive Line | L. Seattle Seahawks 2007-08 Defensive Line | New York Jets 2005-06 Defensive Line | Miami Dolphins 2003-04 Defensive Line | San Francisco 49ers 2001-02 Def. Quality Control | San Francisco 49ers 1996-99 Defensive Coordinator/D-Line | Hofstra 1995 Defensive Line | Virginia Military Institute 1994 Defensive Line | William & Mary

Dan Quinn was named the 16th head coach in Atlanta Falcons history in February of 2015. Quinn has built his program on a threepillar foundation; Ball, Battle and Brotherhood. He believes these three pillars are the keys to the club's success.

The Ball is everything in Quinn's program. The offense must have regard for it and protect it together while the defense must strive to take it together. It is drilled into the team every day. It's not just a practice or game objective. It is a mindset.

Battle; how we do anything is how we do everything. Quinn instills this through competition at every opportunity and challenges his players to obsess the details in everything together. How something is done in practice or meetings is how it will be done in the heat of the moment, so the Falcons will battle every day to be prepared for the moment together

Brotherhood is the connection to one another that separates us from others. Quinn strives to build the best culture in sports and the bond that is created between brothers is what makes that possible.

In five seasons, he has compiled a 43-37 regular season record with two postseason appearances, while leading the club to an NFC title and its second Super Bowl appearance in 2016. Entering 2020. Quinn ranks second in the organization's history among coaches with at least four seasons with a winning percentage of .538 and fourth in franchise history with 43 regular-season wins.

The 2019 season finished with a record of 7-9 but saw the Falcons make a dramatic midseason turnaround. Although the Falcons started off 1-7, the team was able to reset after the bye going 6-2 and finishing second in the NFC South. The Falcons closed out the season with four consecutive wins and played a league-high seven opponents that qualified for the postseason. They were also one of two teams (Baltimore) that defeated three division champions in the regular season.

The Falcons had three players selected to the Pro Bowl in Julio Jones. Grady Jarrett, and Austin Hooper, Jones and Jarrett were also named second-team All-Pros by the Associated Press.

The offense finished in the top five in total yards (5th), passing yards (3rd) and fourth-down conversion percentage (4th). QB Matt Ryan finished the season with 4,466 yards, including 11 300-yard games, a new franchise record and tied for the third-most games in a single season in NFL history. In Week 14, the 12-year pro surpassed 50,000 career passing yards, becoming the 10th NFL player to achieve the feat. Jones continued to play at an elite level, totaling 99 receptions for 1,394 yards and six touchdowns. It marked the nine-year pro's sixth-consecutive season with at least 80 receptions and 1,300 yards, the only NFL player to accomplish the streak. In Week 16, Jones surpassed 12,000 career receiving yards, becoming the fastest player to do so by accomplishing the feat in 125 games.

Although the defense struggled early, the Falcons showed vast improvement when Quinn moved Raheem Morris to the defensive side of the ball in Week 10. In the first eight games, the defense had the fewest takeaways in the NFL (4) but finished tied for the secondmost in the NFL (16) over the final eight games. Notable standouts on the defensive side included Jarrett, who finished the season with career-highs 7.5 sacks and 69 tackles while leading the NFL in run

Linebacker Deion Jones also had a great year after coming back from an injury in 2018 as the four-year vet finished with 110 tackles, marking his third season of 100+ tackles, four QB hits, five passes defensed and a pick-six on the final play of 2019. Atlanta's defense percentage (25.8) in the NFL and the eighth-best scoring defense (18.6 ppg). also finished the second half of the season with the best third-down

The Falcons finished their 2018 campaign with a 7-9 record. Although the Falcons had a rocky season, Quinn rallied the squad to win the last three games of the season to finish second in the NFC South and complete the season sweep against the Carolina Panthers and Tampa Bay Buccaneers.

Under Ouinn's leadership, the team sent three players to the Pro Bowl in 2018, Alex Mack, Jones and Hooper. Jones added another impressive season to his resume after the Alabama native led the league in receiving yards with 1,677 - second-highest of his career while also hauling in 113 receptions and eight touchdowns. Jones recorded 10, 100-receiving yard games this season, breaking his previous franchise record of nine games (2015).

In 2018, the focus and dependence shifted to the veteran leadership of Ryan among others. Ryan remained one of the positive constants for the team throughout 2018. The 11-year veteran finished the season with 4,924 passing yards, 35 touchdowns, and a 108.1 passer rating, all of which were the second-best in his career. Quinn's trust in Ryan also paid off in the offense finishing in the top-10 in total yards (sixth), passing yards (fourth), and third-down conversion percentage (fourth).

The season saw the emergence of S Damontae Kazee, who tied for the league lead in interceptions with seven, while LB De'Vondre Campbell led the team in tackles for the first time in his career. Jarrett continued to grow into one of the premier defensive linemen in the league after posting career highs in sacks (six), hits on the quarterback (16) and forced fumbles (three).

The Falcons battled their way through the 2017 season, finishing with a 10-6 record, marking the third time that the club has posted back-to-back seasons of 10-or-more wins. The Birds came out of the gate hot, winning their first three games, including the inaugural game at Mercedes-Benz Stadium with a 34-23 win over the Green Bay Packers. Following the quick start, Atlanta would struggle through the next month dropping four of its next five games. Despite this stumble, the resilient mindset that Quinn instilled in his team helped the club rattle off five wins over its next seven games leading to a win-and-in scenario in Week 17.

The battle-hardened Falcons turned in an impressive performance in the season finale, coming away with a 22-10 win over the Panthers to lock up a second-straight postseason berth. Atlanta went into its Wild-Card matchup as an underdog as they faced the Los Angeles Rams and the NFL's top-scoring offense. Bolstered by tone-setting special-teams play, Quinn's veteran offense found its footing while the young defense shined in a 26-13 win. The Falcons ultimately fell short in the NFC divisional game, losing to the eventual Super Bowl champion Philadelphia Eagles, 15-10, in a tightly contested game.

This team produced four Pro Bowlers in 2017: Julio Jones, Mack, Deion Jones, and Neal. Julio Jones and Mack were each named to the Pro Bowl for the fifth time in their careers. The pair also each earned second-team All-Pro honors from the Associated Press. Meanwhile, Deion Jones and Neal were named to their first Pro Bowl squads in only their second seasons.

While the young defense improved over the course of the 2016 season, Quinn knew that the unit possessed the necessary pieces for a sizable jump in 2017. Quinn's faith was rewarded as the combination of veteran leaders and emergent young talent allowed 52.8 fewer yards per game ('16 - 371.2; '17 - 318.4) and surrendered 166 fewer offensive points last season.

Atlanta's defense jumped from 25th in 2016 to ninth in 2017 in yards per game and went from 27th to eighth in points per game. One of the major points of emphasis going into the 2017 season was red zone defense. In 2016, Atlanta ranked last in the NFL allowing touchdowns on 72.7 percent of its opponents' possessions. The work the defensive unit did in red-zone situations serves as a prime example of Quinn's focus on the details. The Falcons made a radical improvement in red-zone defense last season, vaulting up to fifth in the NFL with opponents finding the end zone on just 45.8 percent of

possessions inside the 20

The 2016 season saw Quinn in his first playoff appearance as a head coach. He dispatched his former team, the Seattle Seahawks, in the divisional round before closing the Georgia Dome with a 44-21 defeat of the Green Bay Packers in the NFC Championship game. Despite falling to the New England Patriots, 34-28, in the NFL's first Super Bowl decided by overtime, Quinn built a brotherhood poised to challenge the NFC's top echelon teams for years to come. That season, Quinn's leadership helped produce six Pro Bowlers, including Ryan, running back Devonta Freeman, wide receiver Julio Jones, Mack, outside linebacker Vic Beasley Ir. and placekicker Matt Bryant. Ryan became the first player in franchise history to be named NFL MVP and joined Jones and Beasley as Associated Press first-team All-Pros. Additionally, Quinn earned the NFL's Salute to Service award for his commitment to honoring and supporting the armed services and the military community.

Quinn's influence on Atlanta's young defense was clearly seen in 2016 as several first and second-year players filled key roles on the unit. His impact was perhaps clearest on Beasley, who took the NFL's sack crown with 15.5 in his second year in the league – the second-most by a Falcon in a single season since sacks became an official statistic in 1982. Quinn's defensive line pedigree also helped lead to the emergence of Jarrett who tied a Super Bowl record by sacking Tom Brady three times in the Super Bowl. While second-year players like Beasley and Jarrett emerged as playmakers, last season's rookie class also made an instant impact. First-round pick Neal and second-rounder Deion Jones were both strong candidates for defensive rookie of the year after finishing as the top two tacklers among first-year players.

Atlanta's young and improving defense was buoyed by the NFL's top-scoring offense in 2016. The Falcons captured their fourth NFC South title and secured the NFC's second seed in the playoffs following an 11-5 season. While the offense fired on all Cylinders, Quinn's defense showed great strides over the final month of the season. Atlanta allowed 25.7 points per game for its first 11 games last season. Over the final five games of the regular season, that number dropped to just 20.8 points per game. In playoffs, the defense held the Seahawks and Packers to 20 and 21 points on the way to winning the NFC title.

Quinn earned his head coaching opportunity after becoming one of the NFL's top defensive coordinators. His philosophy centers around players that possess speed and physicality. The focus on these two traits has helped Atlanta revamp its defense and strengthen its offense. Quinn's willingness to put his young defensive players on the field has seen young talent develop into some of the top players in the NFL today.

In his first season at the helm, Quinn led the team to a 5-0 start, becoming the first coach in franchise history to begin his career with five straight wins. Despite a mid-season slump, Quinn rallied the Falcons to wins in two of their final three games to close out the season with an 8-8 record. His defensive background was crucial in helping Atlanta improve from 32nd in total defense to 16th over one

year.

Quinn took over the club after serving as the Seattle Seahawks defensive coordinator for two seasons (2013-14), helping guide them to consecutive Super Bowl appearances. During that span, Quinn oversaw the NFL's top defensive unit as Seattle led the League allowing 270.4 yards per game, 15.2 points per game and 178.8 passing yards per game while holding opponents to 91.6 rushing yards per game.

In 2014, Quinn's defense led the NFL in scoring defense (15.9), total defense (267.1), and passing yards (185.6), while ranking third in rushing yards (81.5). The Seahawks also boasted the League's top defensive unit in 2013, en route to a win over the Denver Broncos in Super Bowl XI VIII

Quinn originally joined the Seahawks in 2009, after spending the previous six years coaching the defensive lines for the San Francisco 49ers (2003-04), Miami Dolphins (2005-06) and the New York Jets (2007-08). He previously served as the Seahawks assistant head coach/defensive line coach in 2009 under Jim Mora.

Quinn left Seattle in 2011 to become the defensive coordinator at the University of Florida where his defenses ranked in the top-10 in the country. In his first season with the Gators, his defense ranked eighth nationally in total defense (299.5), seventh in passing defense (166.8), and second in third-down defense (27.12 percent).

Prior to joining Seattle, Quinn coached the defensive line for the New York Jets from 2007-2008. In, 2008 the Jets defense ranked fifth in the NFL in yards per carry (3.7), seventh in sacks (41) and ninth in rushing yards per game (94.9). The Jets were also sixth in the AFC in yards per play (5.2) and third-down defense (38.6).

He held the same position for the Miami Dolphins for two seasons (2005-06), where Quinn helped the Dolphins rank first in the AFC and second in the NFL with 49 sacks. Miami also finished third in the AFC in yards per play (4.7) and fourth in yards per carry (3.7).

He began his NFL coaching career in San Francisco as its defensive assistant in 2001 before moving on to coach the 49ers defensive line from 2003-2004. Quinn got his start coaching the defensive line at William and Mary in 1994, followed by a season at Virginia Military Institute. He held the same position with Hofstra for four seasons before being promoted to defensive coordinator in 2000.

Quinn was a four-year letter winner and two-time co-captain at Division III Salisbury (Md.). State as a defensive lineman, where he recorded 139 tackles and eight tackles for loss. He also lettered in track and held the school record in the hammer throw. He was inducted into the Salisbury State Athletic Hall of Fame in 2005.

Quinn's charitable foundation, Quinn's Corps, which he and his wife, stacey, started in 2005, serves members of the military both at home and abroad. Quinn's foundation provides military families that are stateside with tickets to games while sending special care packages to soldiers that are deployed overseas.

Quinn was born in Morristown, New Jersey. He and his wife, Stacey, reside in Suwanee, Ga .



DIRK KOETTER

Offensive Coordinator



KOETTER'S COACHING BACKGROUND

2019-20	Offensive Coordinator Atlanta Falcons
	•
2016-18	Head Coach Tampa Bay Buccaneers
2015	Offensive Coordinator Tampa Bay Buccaneers
2012-14	Offensive Coordinator Atlanta Falcons
2007-11	Offensive Coordinator Jacksonville Jaguars
2001-06	Head Coach Arizona State
1998-00	Head Coach Boise State
1996-97	Offensive Coordinator Oregon
1994-95	Offensive Coordinator Boston College
1989-93	Offensive Coordinator Missouri
1986-88	Offensive Coordinator UTEP
1985	Offensive Coordinator San Francisco State
1983-84	Head Coach Highland HS

Dirk Koetter is entering his 14th year coaching in the NFL - 38th year in coaching overall - while going into his fifth year with the Atlanta Falcons as the offensive coordinator.

In 2019, Koetter returned to the Atlanta Falcons as the offensive coordinator after spending the previous four seasons with the Tampa Bay Buccaneers. His offense finished in the top five in total yards (5th), passing yards (3rd) and fourth-down conversion percentage (4th). QB Matt Ryan finished the season with 4,466 yards, including 13 300-yard games, a new franchise record, and tied for the thirdmost 300-yard games in a single season in NFL history.

During Koetter's first year with the Bucs in 2015, he oversaw the NFL's fifth-best offense and rushing attack, while also coaching the league's second-leading rusher in Doug Martin, who rushed for 1,402 yards and six touchdowns. Koetter also had a chance to begin molding then-rookie quarterback Jameis Winston in 2015. During his rookie season, Winston accounted for 28 total touchdowns (22 passing, six rushing) and threw for 4,042 yards, which were the second-most in a single season in team history and the third-most by a rookie in NFL history.

In 2016, Koetter became the 11th head coach for the Buccaneers and in his first season, he led Tampa Bay to a 9-7 record, the team's most wins since 2010 and the second-most wins by any coach in their first season with the Buccaneers. Over three seasons as head coach, Koetter still guided the offense, leading them to the NFL's best passing attack – 294.4 yards per game – and the sixth-best total offense – 375.1 – over that period.

Koetter's first stop in Atlanta came in 2012 when he was tasked to

call plays for the offense for the next three seasons. In Koetter's first two years, he helped a younger Matt Ryan take the next step in his evolution. Ryan posted several single-season career and franchise records including passing yards, touchdowns, and completion percentage. The combination of Koetter and Ryan over three seasons guided the Falcons offense to the fourth-ranked passing attack (292.0 ypg) and the 10th ranked scoring offense (24.0 ppg) in the NFL from 2012-14. Wide receiver Julio Jones also experienced a breakout year in 2012 under Koetter, setting career-bests – at the time – in receptions (79), receiving yards (1,198) and touchdowns (10) in only his second season.

Before his time in Atlanta, Koetter was the offensive coordinator for the Jacksonville Jaguars (2007-11). During the 2010 campaign, Koetter led an offense that saw RB Maurice Jones-Drew lead the NFL in rushing with 1,606 yards on 343 carries. In five seasons in Jacksonville, he coached four different players to six Pro Bowl selections, including Jones-Drew who earned three trips to the Pro Bowl.

Koetter became the head coach of the Arizona State Sun Devils in 2001, spending six years in the position. He led Arizona State to four bowl games in his six seasons and finished with a 40-34 record. While also serving as offensive coordinator, Koetter helped the Sun Devils average nearly 30 points per game over six seasons and the team was ranked in the top-20 in the nation in passing offense in five of his six seasons.

Prior to taking over at ASU, Koetter spent three seasons as head coach at Boise State where he compiled a 26-10 mark and two consecutive bowl victories. He was a two-time Big West Coach of the Year honoree and two-time conference champion.

A native of Pocatello, Idaho, Koetter played four seasons at Idaho State (1978-81) as the team won a Division I-AA national championship. Following his graduation, he became head coach at age 23 at Highland High School, where he compiled a career record of 19-4 and won the 1984 state championship.

Koetter spent the 1985 season as offensive coordinator at San Francisco State and from 1986-88 as offensive coordinator and quarterbacks coach at the University of Texas El-Paso. Prior to taking over at Boise State, Koetter served as offensive coordinator/quarterbacks coach at Missouri from 1989-93 and offensive coordinator at Boston College (1994-95) and Oregon (1996-97).

Koetter, 61, and his wife, Kim, have two daughters, Kaylee and Kendra, and two sons, Derek and Davis.



RAHEEM MURRIS

Defensive Coordinator



RIS' COACHING BACKGROUND

2020	Defensive Coordinator Atlanta Falcons
2019	Asst. Head Coach/Wide Receivers Atlanta Falcon
2018	Asst. Head Coach/Passing Game Coord. Atlanta Falcons
2017	Asst. Head Coach/Passing Game Coord./WRs Atlanta Falcons
2016	Asst. Head Coach/Wide Receivers Atlanta Falcon
2015	Asst. Head Coach/Passing Game Coord. Atlanta Falcons
2012-14	Defensive Backs Washington Football Team
2009-11	Head Coach Tampa Bay Buccaneers
2007-08	Defensive Backs Tampa Bay Buccaneers
2006	Defensive Coordinator Kansas State
2004-05	Asst. Defensive Backs Coach Tampa Bay Buccanee
2003	Defensive Assistant Tampa Bay Buccaneers
2002	Defensive Quality Control Tampa Bay Buccaneers
2001	Defensive Minority Intern New York Jets
2000-01	Defensive Backs Hofstra
1999	Defensive Backs/Special Teams Asst. Cornell

Defensive Coordinator I Atlanta Falsons

Raheem Morris is entering his sixth year with the Atlanta Falcons and his first as the defensive coordinator. Morris is a veteran coach with 18 years of NFL coaching experience on both the offensive and defensive sides of the ball.

Undergraduate Assistant | Hofstra

Morris began the 2019 season focused on the receiving corps but turned his attention to the secondary after the bye week following a tumultuous start. Over the final eight games, the team went 6-2 and the defense went from having the lowest amount of takeaways in the first half of the season (4) to finishing with the second-most in the NFL (16) after Week 9. The defense also vaulted from the bottom of the league rankings to the top 10 in sacks (32nd to 10th), scoring efficiency (32nd to 9th), and red zone efficiency (31st to 6th) over the final eight weeks of the season.

In 2018, Morris' coaching played a part in helping the offensive average 290.8 passing yards per game, the fourth-best average in the league. The passing attack continued to improve from 2017 to 2018, with the offense averaging 50 more passing yards per game and totaling 15 more passing touchdowns in the year span.

Under Morris' guidance first-round draft pick Calvin Ridley led all rookies in receiving yards (821) and touchdowns (10). He also saw Mohamed Sanu reach a career-high in receiving yards as well. Sanu's 838 receiving yards was the first time in his career the New Jersey native topped 800+ receiving yards.

He also oversaw another great year from six-time Pro Bowler, Julio Jones. Jones recorded 1,677 receiving yards, which was the secondhighest total in his career. Jones hauled in 113 passes, which was the third time in his career that he's posted 100+ receptions in a season.

During Morris' second year as the wide receivers coach in 2017, his receivers pulled in 214 receptions for 2,848 yards and 13 touchdowns. Morris' coaching played a hand in Sanu topping his then career-high for receptions, a mark he set the previous year under Morris' teaching. Sanu finished the year with 67 receptions for 703 yards and tied a career-high with five touchdown receptions. Morris also oversaw another impressive year from Jones, who was selected to go to his fourth straight Pro Bowl after hauling in 88 receptions for 1,444 yards and three touchdowns.

After spending his first season with the team as assistant head coach/defensive passing game coordinator, Morris transitioned to the offensive side of the ball in 2016 and was named the assistant head coach/wide receivers coach. In his first season coaching the wide receivers, Morris worked with one of the best receivers in the game in Jones. Jones recorded 1,409 receiving yards, which was second in the NFL that season. His entire receiving group teamed up for 223 catches for 3,226 yards and 22 touchdowns. The unit included Taylor Gabriel, who recorded a career-high six receiving touchdowns and Mohamed Sanu who tallied a then career-high 59 receptions.

During Morris' first year in Atlanta, he was named the assistant head During Worths I mis year in Adalta, he was harried the assistant net accord, defensive passing game coordinator, where he helped out with the secondary and how to stop the passing attacks of the opposing teams. The defense only allowed 19 passing touchdowns, which was tied for the third-lowest total in the NFL that season. The defense also forced 15 interceptions the year, which ranked within the top 10 in the league. These numbers gave the defense a 1.27 touchdown to interception ratio, which was the seventh-best TD/Int ratio in the NFL in 2015.

Morris joined the Falcons after spending three seasons as the defensive backs coach for the Washington Football Team. In 2012, he helped Washington's defense finish tied for fifth in the NFL with 31 takeaways. Washington scored four defensive touchdowns in 2012, including two from the secondary. Morris oversaw a unit that tied a league-high with 94 passes defensed and ranked fifth in the NFC with a 3.3 interception rate.

Prior to arriving in Washington, Morris spent three seasons as the head coach of the Tampa Bay Buccaneers from 2009-2011. He was the league's youngest head coach in 2009 and in 2010, his team finished with a 10-6 record. The Buccaneers made their best turnaround in franchise history in 2010 after going 3-13 in 2009.

Morris served in multiple capacities with the Buccaneers during two different stints with the team before he was promoted to head coach. He spent two seasons as the team's defensive backs coach from 2007-08, during which time the Buccaneers allowed only ranked second in the NFL allowing 170.5 passing yards per game. During that span, the Buccaneers ranked among the league leaders with 22 interceptions.

He spent one year as the defensive coordinator at Kansas State in 2006, where he helped seven Wildcats conference honors. Morris' unit featured two first-team All-Big 12 selections and one secondteam honoree.

Morris made his NFL coaching debut with Tampa Bay as a defensive quality control coach in 2002, when the club won Super Bowl XXXVII. The Buccaneers defense allowed an NFL-low 12.3 points per game, the third-best scoring defense since 2000. He served as a defensive assistant with the Bucs in 2003 and as assistant defensive backs coach from 2004-05.

In 10 seasons in Tampa Bay, the Buccaneers finished fifth in total defense five times, while leading the League in 2002 and 2005. He also helped the team finish as the top-rated pass defense three times (2002, 2004 & 2007).

Morris began his collegiate coaching career an assistant coach at Hofstra in 1998, where he was responsible for coaching the offensive scout team, developing scouting reports, and video breakdown. He moved on to Cornell University as defensive backs coach and special teams assistant for the 1999 season. Morris served as defensive backs coach at Hofstra from 2000 to 2001 before joining the

1998

Buccaneers. He also held a defensive minority internship position with the New York Jets in the fall of 2001. Morris played safety at

Hofstra from 1994-97 and received his Bachelor of Science degree in physical education. He is an Irvington, N.J. native.



BEN KOTWICA

Special Teams Coordinator

ITWICA'S COACHING BACKGROUND

Special Teams Coord. | Atlanta Falcons 2019-20 2014-18 Special Teams Coord. | Washington Redskins 2012 Special Teams Coord. | New York Jets 2009-12 Asst. Special Teams | New York Jets 2007-08 Def./Special Teams QC | New York Jets Defensive Coordinator | U.S. Military Academy Prep 2005-06

School

Ben Kotwica is entering his second season with the Falcons after spending the previous five seasons with the Washington Redskins. Kotwica brings 12 years of NFL coaching experience and special teams knowledge to Atlanta.

In 2019, the Falcons special teams units led the NFL with five fumble recoveries and marked the most by a team in a single season since 2012 (NYG; 5). Four of the five fumble recoveries led to a Falcons touchdown, including a fumble recovery for a touchdown on a kickoff against the 49ers in Week 15. This marked the first time this occurred in franchise history since Nov. 13, 1994. The team signed kicker Younghoe Koo in Week 10, he connected on 23-of-26 field goals and totaled 84 points over the final eight weeks of the season. During that span, the Falcons led the league in the most made field goals and scored the most points.

In his last season with Washington in 2018, his special teams units lead the league in kickoff touchback percentage (81.2-percent). Kotwica also oversaw kicker Dustin Hopkins, who converted 89.7-percent of his field goals, which ranked ninth in the NFL in 2018. In 2017. Kotwica led a kickoff unit that only allowed at 18.7 yards per return. which was the second-lowest average that season.


Since 2014, Kotwica's kickoff return squads have been at the top of the league, returning two kickoffs for touchdowns, which is tied for the second-most over the six-year time span. His players have been responsible for five special teams touchdowns since 2014, which is tied for the fifth-most in the NFL over the last six seasons.

During his lone season as the Jets special teams coordinator in 2013, Kotwica's special teams allowed 22.3 yards per kickoff return, which was 12th in the NFL. That season, he coached Nick Folk who made

91.7-percent of his field goal attempts, which was tied for the 10th highest field goal percentage. Kotwica was promoted to special teams coordinator after spending four seasons (2009-12) as the Jets assistant special teams coach. The Jets accounted for 10 combined kick and punt return touchdowns during his time as an assistant in New York, tied for most in the AFC and tied for second-most in the NFL.

Kotwica got his NFL coaching start in 2007 when he joined the Jets staff as a defense/special teams quality control coach. Before moving his way up to the NFL, Kotwica was a defensive coordinator at USMA Prep School from 2005 to 2006.

Kotwica's background includes his time as a decorated officer who spent eight years in the United States Army after graduating from the United States Military Academy at West Point. His military career included operations in Bosnia-Herzegovina, Korea, and Iraq. Kotwica was commissioned as a 2nd Lieutenant in the Aviation Branch of the Army and was selected to fly the AH-64 Apache Longbow, the world's best attack helicopter. He was an Attack Helicopter Platoon Leader in support of the 82nd Airborne Division from 1998-2001, where he was responsible for the health and welfare of 20 soldiers.



2010-11

JEFF ULBRICH

Assistant Head Coach/Linebackers

ULBRICH'S COACHING BACKGROUND

2020 Asst. Head Coach/Linebackers | Atlanta Falcons 2015-19 Linebackers Coach | Atlanta Falcons

2014 Defensive Coordinator | UCLA 2012-13 Asst. HC/Linebackers/Special Teams Coach | UCLA Special Teams Assistant | Seattle Seahawks

Jeff Ulbrich is entering his sixth year as the Falcons linebackers coach and his first as Assistant Head Coach. Following a tumultuous start to the 2019 season, Head Coach Dan Quinn leaned heavily on Ulbrich and Raheem Morris to get the club's defense turned around. With Ulbrich's assistance, Atlanta's defense vaulted from the bottom of the league rankings to the top 10 in sacks (32nd to 10th), scoring efficiency (32nd to 9th), and red zone efficiency (31st to 6th) over the final eight weeks of the season. The Falcons defensive

turnaround helped the club closeout 2019 with a 6-2 record.

Ulbrich once again guided Pro Bowl linebacker Deion Jones to a standout season. The LSU product notched his third season with 100+ tackles (110) while adding eight tackles for loss and four quarterback hits. Jones earned NFC Defensive Player of the Week honors in Week 17 after he sealed Atlanta's 28-22 overtime win over the Tampa Bay Buccaneers with a walk-off, 27-yard pick-six.

After Jones was sidelined due to injury early in the 2018 season, Ulbrich coached and helped expedite the growth of rookie linebacker Foye Oluokun, who was thrown into a larger role. Ulbrich helped guide the Yale alumni to a total of 89 tackles, the fourth-most by a Falcons rookie in a single season. Ulbrich also saw more growth from third-year linebacker De'Vondre Campbell, who led the team with 94 tackles and recorded 1.5 sacks.

In 2017, Ulbrich oversaw the growth of his second-year linebackers Jones and Campbell. The tandem teamed up for 230 total tackles, three sacks, 14 passes defensed and three interceptions. Ulbrich's coaching played a part in Jones receiving his first Pro Bowl selection, after finishing tied for fourth in total tackles (138), and tying for first

in interceptions among linebackers (3).

During his second year with the Falcons, Ulbrich coached Jones during his rookie year, who made an immediate impact on the defense. Jones led the team and all rookies in total tackles with 106. Also under Ulbrich's guidance, Jones recorded three interceptions, which was a team-high and ranked in the top three among all linebackers in the NFL in 2016.

In his first season with the Falcons, Ulbrich coached LB Paul Worrilow who recorded a team-high 95 total tackles, a career-high two interceptions, and one forced fumble.

Ulbrich joined the Falcons after spending three seasons at UCLA. He was promoted to defensive coordinator in 2014 after serving as the assistant head coach, linebackers coach, and special teams coordinator during his first two years with the Bruins. Last season, Ulbrich's defensive unit was ranked third in the Pac-12 in total defense. Under his guidance, LB Eric Kendricks won the Butkus Award and the Lott IMPACT Trophy after topping the nation in solo tackles per game and finishing sixth in the country in total tackles. Kendricks also finished his career as UCLA's all-time tackles leader, breaking LB Jerry Robinson's record set between 1975 and 1978. Seven of Ulbrich's defenders earned first or second team allconference honors and the Bruins held four opponents to less than 80 yards rushing during the 2014 campaign.

Ulbrich spent two seasons as a special teams assistant with the Seattle Seahawks (2010-11) before arriving in Westwood. Ulbrich was selected by the San Francisco 49ers in the third round (86th overall) of the 2000 NFL Draft out of the University of Hawaii. He earned a starting role with the 49ers in 2001 and spent 10 seasons with the club before retiring in 2009.

Ulbrich was a two-year starter at Hawaii, where he earned All-WAC first-team selection at middle linebacker and was a team co-captain during his senior season.



DAVE BROCK

Wide Receivers

BROCK'S COACHING BACKGROUND

Wide Receivers Coach Atlanta Falcons
Running Backs Coach Atlanta Falcons
Wide Receivers Coach Atlanta Falcons
Offensive Assistant Atlanta Falcons
Head Coach Delaware
Offensive Coord./Wide Receivers Rutgers
Tight Ends Coach Boston College
Offensive Coord./Quarterbacks Kansas State
Wide Receivers Coach Kansas State
Asst. Head Coach/Recruiting Coord. Univ. of Nort Carolina
Wide Receivers Coach Univ. of North Carolina
Offensive Coord./Quarterbacks Temple
Associate Head Coach/Off. Coord. Hofstra
Offensive Coord./Wide Receivers Hofstra
Recruiting Coord./Wide Receivers Hofstra
Running Backs Coach Hofstra
Recruiting Coord./DBs Sailsbury State
Recruiting Coord./DBs Western Connecticut
Assistant Coach Sailsbury

Dave Brock is entering his fourth season with the Falcons, returning to the wide receiver position in 2020. During his time in Atlanta, Brock has served in a variety of roles, including offensive assistant, wide receivers coach, and running backs coach. He began the 2019 season with the running backs but switched meeting rooms to take over as the wide receivers coach for the final eight weeks when Raheem Morris moved to the defensive side of the ball.

Atlanta's backfield featured several running back with varied skillsets in 2019. Brock helped foster the development of Brian Hill who has continued to show the promise Atlanta saw when they selected him in the fifth round of the 2017 draft. Hill logged a career-high 323 yards on 78 carries with two touchdowns, averaged 4.1 yards per carry in 12 games.

In addition to Hill, Brock also worked with rookie Qadree Ollison. The 6-foot-1, 232-pound power back was selected in the fifth round of

the 2019 NFL Draft to give Atlanta a bigger body in short-yardage situations. Ollison logged 50 yards on 22 carries and posted four touchdowns during his rookie campaign. His four touchdowns all came on carries inside the five-yard line with two of them coming at or inside the two.

After making the switch to the wide receivers, Brock once again took over a room with perennial Pro Bowler Julio Jones and second-year standout Calvin Ridley. While Jones and Ridley served as the team's main receiving targets, Brock helped oversee the development of 2018 sixth-round pick Russell Gage who was able to replace some of the production lost after Mohamed Sanu was traded and Austin Hooper suffered an injury. In the final eight weeks of the season, Gage caught 38 passes for 344 yards and one touchdown after managing just 11 catches for 102 yards in the first eight games.

In 2018, Brock saw Julio Jones, Mohamed Sanu, and Calvin Ridley each post 800+ receiving yards. Only one other NFL team had a trio of receivers record 800+ receiving yards in a single season in 2018 – Tampa Bay.

Brock oversaw a Pro Bowl season from Jones, who led the NFL with 1,677 receiving yards and caught eight touchdown passes, marking his second-best single-season statistics in both categories. Brock's work with Ridley before and during the season helped the rookie have an impressive first year. Ridley led all rookies in receiving yards (821) and touchdowns (10). Brock also oversaw a career year from Sanu, who recorded a career-high 838 receiving yards.

Under Brock, the receiving corps totaled 273 receptions for 3,725 yards and 25 receiving touchdowns in 2018.

In his first year in Atlanta, Brock assisted Raheem Morris with the wide receivers. Their receiving group pulled in 214 receptions for 2,848 yards and 13 touchdowns.

Brock joined the Falcons after a four-year stint as the head coach for the University of Delaware. Before joining the Blue Hens, he was the offensive coordinator and quarterbacks coach for Rutgers. Brock has been a collegiate coach for 29 years, with stops at Kansas State (2007-08), North Carolina (2005-06), Temple (2002-04), Hofstra (1995-02), Salisbury (1988-90, 1994), and West Connecticut State (1991-93). He is a native of Moorestown, N.J.



ADEN DURDE

Outside Linebackers

IRDE'S COACHING BACKGROUND

2020 Outside Linebackers Coach | Atlanta Falcons 2019 Defensive Assistant | Atlanta Falcons 2018 Defensive Quality Control | Atlanta Falcons

2017 Football Development | NFLUK

2011-2016 Defensive Coordinator | London Warriors

Aden Durde enters his third season with the Falcons - first as the outside linebackers coach. In 2019, Durde assisted in overseeing a unit that was anchored by Grady Jarrett and Tyeler Davison. The Falcons defense held opponents to 103.5 rushing yards over the final eight weeks of the season, which ranked 10th in NFL. Additional, the Falcons tallied 21 sacks over the final eight games - tied for the 10th most in the league during that span.

Durde joined the Falcons after serving as the head of football development at NFLUK, where he helped guide the International Player Pathway program. Working with Super Bowl champion and former. Atlanta Falcon Osi Umenyiora, Durde helped four international players, tight end Alex Gray (Atlanta), defensive end Alex Jenkins (New Orleans), defensive end Efe Obada (Carolina), and linebacker Eric Nzeocha (Tampa Bay) transition to practice squads in 2017.

Prior to his work with NFLUK, Durde spent training camp with the Falcons as part of the Bill Walsh NFL Diversity Coaching Fellowship in 2016. He also worked as a coaching intern with Dallas Cowboys during training camp in 2014. Durde served as the defensive coordinator of the London Warriors for six seasons. Prior to that, he played linebacker in NFL Europe for six years with the Scottish Claymores and Hamburg Sea Devils while also spending time on the practice squads of the Carolina Panthers and Kansas City Chiefs.



WILL HARRIGER

Game Management Coordinator


HARRIGER'S COACHING BACKGROUND

2020 Game Management Coordinator | Atlanta Falcons 2019 Offensive Assistant | Atlanta Falcons 2016-18 Assistant Quarterbacks | Seattle Seahawks 2014-15 Offensive Assistant | Seattle Seahawks 2012-13 Defensive Assistant | Florida 2010-11 Defensive Assistant | Texas Tech 2008 Defensive Assistant | Texas 2007 Defensive Assistant | Auburn 2006 Defensive Assistant | Tennessee-Martin

Linebackers | Midwestern State

Will Harriger enters his second season with the Falcons - first as the game management coordinator. He spent the five previous years with the Seattle Seahawks, where he worked with the quarterbacks.

Harriger, whose career began in 2004 at Midwestern State in Wichita Falls, spent the majority of his collegiate time on the defensive side of the ball, focusing on the linebacker position. He has also coached at Tennessee-Martin (2006), Auburn (2007), Texas (2008), Tennessee-Martin (2009), Texas Tech (2010-11) and most recently at Florida (2012-13).



2004

GREG KNAPP

Quarterbacks



KNAPP'S COACHING BACKGROUND

2018-20	Quarterbacks Coach Atlanta Falcons
2013-16	Quarterbacks Coach Denver Broncos
2012	Offensive Coordinator Oakland Raiders
2010-11	Quarterbacks Coach Houston Texans
2009	Offensive Coordinator Seattle Seahawks
2007-08	Offensive Coordinator Oakland Raiders
2004-06	Offensive Coordinator Atlanta Falcons
2001-03	Offensive Coordinator San Francisco 49ers
1998-00	Quarterbacks Coach San Francisco 49ers
1997-998	Offensive Quality Control San Francisco 49ers
1991-94	Assistant Head Coach & Offensive Coordinator Sacramento State
1989-90	Wide Receivers Coach Sacramento State
1986-88	Running Backs Coach Sacramento State

Greg Knapp is entering his third season as the Falcons' quarterbacks coach and his sixth year with the franchise while bringing 34 seasons of coaching experience – 25 years in the NFL.

Under Knapp's tutelage in 2019, QB Matt Ryan totaled 4,466 yards, including 11 300-yard games, a new franchise record and tied for the third-most games in a single season in NFL history. Knapp has coached six individual 4,000-yard passers in 24 years in the NFL.

In 2018, Knapp helped Ryan finished the season with 4,924 passing yards and 35 passing touchdowns, both were Ryan's second-best single-season marks in his 12-year career. Under Knapp's guidance, Ryan completed 69.4-percent of his passes, which was the fourth-highest completion percentage in 2018. Ryan protected the ball extremely well, setting a personal best low of 2.1 interception percentage in Knapp's first year as quarterbacks coach.

Knapp was most recently with the Denver Broncos where he spent he spent four seasons (2013-16). He was hired as the Broncos quarterbacks coach in 2013, but was then promoted to passing game coordinator in 2014. Under Knapp's tutelage, future Hall of Fame quarterback Peyton Manning threw for a career-high 5,477 yards and 55 touchdowns - both are NFL records.

Knapp, whose quarterbacks have combined to play in 11 Pro Bowls, has coached an unprecedented six individual 4,000-yard passers as a coordinator or position coach: Steve Young (1998), Jeff Garcia (2000), Matt Schaub (2010), Carson Palmer (2012), Peyton Manning (2013-14) and Matt Ryan (2018). In addition to his work with established NFL signal-callers, he has helped young passers like Garcia, Schaub, T.J. Yates, Brock Osweiler, and Trevor Siemian.

Knapp got his first crack in the NFL with the San Francisco 49ers in 1995. He crossed paths with Head Coach Dan Quinn in San Francisco in 2001-03, when Quinn was getting his first job in the NFL and Knapp had worked his way up to becoming the offensive coordinator for the Niners. During his time as offensive coordinator, he helped develop Garcia, who made it to three Pro Bowls in 2000-02 under Knapp's leadership. He also coached Hall of Fame quarterback Young and prollfic wide receiver Terrell Owens, who made it to three Pro Bowls when he was the offensive coordinator. Owens posted the highest three-year receiving yardage total of his career (3,814) while combining for 290 receptions and 39 total touchdowns for the 49ers in Knapp's offense.

The California native then moved on to Atlanta where he was the offensive coordinator from 2004-06. During his time here in the mid-2000s, Knapp coached three Pro Bowlers: TE Alge Crumpler, RB Warrick Dunn, and QB Michael Vick. Atlanta boasted the NFL's topranked rushing unit in all three years with Knapp overseeing the offense, including a team-record 183.7 yards per game on the ground during the 2006 campaign as Vick became the first quarterback in NFL history to rush for 1,000 yards in a season.

Knapp went on to become the offensive coordinator for the Oakland Raiders (2007-08, 2012) and the Seattle Seahawks (2009) where he linked back up with Quinn. He also spent time as the quarterbacks coach with the Houston Texans (2010-11), where he helped coach current Falcons backup quarterback Schaub. In 2010, Schaub threw for 4,370 passing yards and 24 touchdowns – both are the second-highest of his career.

Knapp got his coaching start at Sacramento State as the Hornets running backs coach. He spent nine years at Sacramento State where he was eventually promoted to Assistant Head Coach/Offensive Coordinator, spending four years in that position (1991-94).

Knapp has coached 13 players that have played in at least one Pro Bowl. Knapp is a native of Seal Beach, CA. He has a wife, Charlotte and three daughters, Jordan, Natalie, and Camille.



BOB KRONENBERG

Assistant Offensive Line

KRONENBERG'S COACHING BACKGROUND

2019-20

Assistant Offensive Line Coach | Atlanta Falcons
Assistant Coach & Defensive Coordinator | Georgia

2003-08 Assist

Bob Kronenberg begins his second season as the assistant offensive line coach for the Atlanta Falcons and his 15th season with the organization. Kronenberg worked in the scouting department for the Falcons for the previous nine years before switching over to the coaching side.

In 2019, Kronenberg assisted Morgan in coaching an offensive line who's production allowed the offense to average 379.7 yards per game, the fifth-most in the NFL, and average 294.6 passing yards per game, the third-highest average in the league.

Prior to 2019, Kronenberg worked as a pro scout for three years, as he was responsible for providing the coaching staff with advance scouting reports for upcoming opponents, evaluating players in each year's free agency market and maintaining the daily waiver wire. He previously served as an area scout for two seasons with the responsibility of evaluating college prospects in a regional and national capacity. He also served as a national scout for four years.

Prior to joining the Falcons, Kronenberg spent seven seasons in the AFL with the Georgia Force as an assistant coach and defensive coordinator (2003-08). Kronenberg began his collegiate career at St. Cloud State (MN) where he majored in physical education & health and was an All-America selection in football and track. Kronenberg's playing career also included four seasons in NFL Europe, three years in the CFL, two in the AFL, and training camp appearances with the Tampa Bay Buccaneers in 1993 and the Washington Redskins in 1998.

Kronenberg is married to his wife Angela and they have two daughters.



TOSH LUPOI

Defensive Line/Run Game Coordinator (DEs)

LUPOI'S COACHING BACKGROUND

2020	Defensive Line/Run Game Coordinator (DEs) Atlanta Falcons
2019	Defensive Line Coach Cleveland Browns
2018	Defensive Coordinator Alabama
2016-17	Co-Defensive Coordinator Alabama
2015	Outside Linebackers Coach Alabama
2014	Defensive Assistant Alabama

The Falcons hired Tosh Lupoi as the team's defensive line coach and run-game coordinator (DEs) on January 11, 2020.

This past season, Lupoi was the defensive line coach in Cleveland. Under his direction, defensive linemen Myles Garrett, Larry Ogunjob, Chad Thomas, Olivier Vernon and Sheldon Richardson combined to tally 26 sacks, 35 tackles for loss, 52 quarterback hits and six forced fumbles. According to Next Gen Stats, This Browns quintet notched 119 stops - tackles that result in a successful play for the defense based on the yards to gain by down. They also recorded 28 run stuffs, tackles resulting in no gain or a loss of yards, and 131 total quarterback pressures.

Prior to his time in Cleveland, Lupoi coached on the collegiate level 11 years, including five seasons at Alabama. Lupoi joined the Crimson Tide staff as a defensive analyst in 2014 and coached the outside linebackers in 2015. He added the title of co-defensive coordinator prior to the 2016 season and served as defensive coordinator in 2018.

During his time at Alabama, the Crimson Tide qualified for the College Football Playoffs all five seasons, advanced to the National Championship game four times and captured two national titles (2015 and 2017). During his time as coordinator, Alabama led the nation in scoring defense in 2016 (13.0 ppg) and 2017 (11.9). The school also finished second in the nation in total defense in 2016 (260.4 ppg) and 2017 (261.8 ypg). Lupoi worked with several players who went on to be first-round picks in the NFL, including DE Jonathan Allen, LB Rueben Foster, S Minkah Fitzpatrick, NT Daron Pavne and LB Rashaan Evans.

Prior to Alabama, Lupoi was the defensive run game coordinator and defensive line coach at the University of Washington from 2012-13 and served as the defensive line coach at California for four years (2008-11). The Rivals Recruiter of the Year in 2010, Lupoi helped sign California classes that ranked No. 11 nationally in 2011 and No. 14 in 2010.



DOUG MALLORY

Senior Defensive Assistant/Defensive Backs

16 16

MALLORY'S COACHING BACKGROUND

2020	Senior Def. Assistant/DBs Atlanta Falcons
2017-19	Defensive Backs Atlanta Falcons
2016	Defensive Assistant/DBs Atlanta Falcons
2015	Defensive Assistant/LBs Atlanta Falcons
2011-13	Asst. Head Coach/Def. Coord. Indiana Univ.
2009-10	Defensive Coordinator New Mexico
2005-08	Defensive Backs LSU
2001-04	Secondary Oklahoma State
1997-00	Secondary Maryland
1994-96	Defensive Backs/Special Teams Indiana Univ.
1990-93	ILBs/Special Teams Western Kentucky
1989	Offensive Line Army
1988	Graduate Asst. Indiana Univ.

Doug Mallory is entering his sixth season with the Atlanta Falcons and his first as the senior defensive assistant/defensive backs. From 2017-19 Mallory was the defensive backs coach, the 2016 campaign he was the Falcons defensive assistant/defensive backs coach, and his first year with the Falcons was spent as the defensive assistant/linebackers coach.

In 2019, his players totaled nine interceptions, 40 passes defensed, four forced fumbles and two QB hits. Mallory helped rookie Kendall Sheffield go from seeing action in a reserve role during the first five games before becoming a starter for the final 11 games of the season. Sheffield finished the year with 43 tackles (30 solo), and three passes defensed.

During the 2018 season, his players recorded 11 interceptions, five sacks, and one forced fumble. Mallory had a helping hand in the

growth of second-year safety Damontae Kazee, who totaled seven interceptions – tied for the most in the NFL.

In 2017, his players recorded three sacks, five forced fumbles, and five interceptions. CB Robert Alford led the team with 23 passes defensed, while CB Desmond Trufant was second on the team with two interceptions. Mallory's secondary played a hand in the defense only allowing 214.3 passing yards per game this past season.

In 2016, he helped coach a young defensive back group that included three rookies. In 2015, he helped coach LB Paul Worrilow, who led the team in total tackles (95).

Mallory spent three years (2011-13) as the assistant head coach/defensive coordinator and safeties coach at Indiana University. He brings 25 years of collegiate coaching experience to Atlanta, including stops at Army, Western Kentucky, Indiana, Maryland, Oklahoma State, LSU, and New Mexico. Prior to landing at Indiana, Mallory spent two seasons as the defensive coordinator at New Mexico after four years at LSU. While coaching the defensive backs in 2007, he helped the Tigers post the third-best passing efficiency defense in the nation en route to a BCS National title.

Mallory spent four years (2001-04) at Oklahoma State University as the Cowboys secondary coach. During his time at OSU, Mallory's units intercepted 54 passes. Prior to his four-year stop at OSU, Mallory served in the same capacity at the University of Maryland from 1997 to 2000. He coached at Indiana University from 1994-96, working as the defensive backs and special teams coach.

Prior to his second stint at Indiana, Mallory coached at Western Kentucky (1990-93) after serving as the offensive line coach at Army in 1989. He began his coaching career at Indiana as a graduate assistant after four years as a defensive back at Michigan.



2019-20

CHRIS MURGAN

Offensive Line





ORGAN'S COACHING BACKGROUND

Offensive Line Coach | Atlanta Falcons 2018 Run Game Coordinator/O-Line | Atlanta Falcons 2015-17 Offensive Line Coach | Atlanta Falcons 2014 Assistant Offensive Line | Seattle Seahawks 2011-13 Assistant Offensive Line | Washington Redskins 2009-10 Assistant Offensive Line | Oakland Raiders

Chris Morgan is entering his sixth season with the Atlanta Falcons as the offensive line coach.

In 2019, Morgan coached an offensive line who's production allowed the offense to average 379.7 yards per game, the fifth-most in the NFL, and average 294.6 passing yards per game, the third-highest average in the league.

The Falcons selected two offensive linemen in the first round of the 2019 Draft, G Chris Lindstrom (16th) and T Kaleb McGary (31st). Under Morgan's guidance, both players earned starting roles coming out of training camp. Lindstrom was unfortunately sidelined after suffering an injury in Week 1 but he would return and the duo started the last four games of the season, showing the growth and potential that should solidify the right side of the offensive line for years to come.

In 2018, Morgan coached an offensive line that blocked for an offense that averaged 389.1 yards per game, the sixth-most yards per game in the league. The offensive line's blocking was also a major part in the offense averaging 290.8 passing yards per game, which was the fourth-highest average in the NFL

Under Morgan's guidance, the offensive line was able to keep QB Matt Ryan upright and able to throw for 4,294 yards and 35 touchdowns. The offensive line's production made it possible for the Falcons to average 6.16 yards per play in 2018, which was the fifthmost in the NFL and the second-highest yards per play average in franchise history.

Morgan continued to oversee the growth of C Alex Mack, who was selected to his sixth Pro Bowl - his fourth straight selection. T Jake Matthews was also selected to his first Pro Bowl under Morgan's guidance in 2018 as well.

In 2017, Morgan coached an offensive line that only allowed 24 sacks, that number was tied for the third-lowest amount in the NFL. Morgan's offensive line was also a catalyst for the eighth-best offense in the league. The Falcons offense averaged 364.8 yards per game and blocked for QB Matt Ryan who averaged 249.4 passing yards per game, which was also the eighth highest in the league. Their blocking also helped the 10-year veteran reach his seventh straight 4,000 passing yard season.

Morgan coached Mack who was selected to his third consecutive Pro Bowl after anchoring the offensive line for the second year in Atlanta. In 2017, Morgan's offense line showed their ability to sustain blocks by springing the offense for 230 big plays (plays that are 10+ yards) and allowing Ryan to average 7.8 yards per pass attempt, both of which were the fifth in their categories.

Morgan's teaching was essential in helping the offensive line block

for the Falcons running backs, who averaged 4.3 yards per carry which was eighth in the NFL in 2017. The offensive line also blocked for an offensive that was third in the NFL in explosive runs (12+ vards-or-more).

During his second season with the Falcons, Morgan's offensive line blocked for Ryan who was awarded the NFL MVP award at the end of the 2016 season. The offensive line was a major reason why the team averaged a league-high and franchise-high 33.8 points per game. The Falcons broke the franchise record for most points scored in a season in Week 15, with the help of the offensive, when they scored 540 total points on the season, which tied them with the 2000 St. Louis Rams for the eighth-most points scored in a season.

The offensive line blocked for Ryan who threw for a career and franchise-high 4,944 yards and 38 touchdowns. Ryan also had a career-high 117.1 passer rating, which was the fifth-best all-time passer rating. Morgan also helped coach Mack who was selected to his fourth Pro Bowl.

Morgan's offensive line also helped pave the way for a rushing attack that racked up 1,928 yards on the season, which was fifth in the league in 2016. Under his guidance, the offensive line blocked for Devonta Freeman, who finished in the top 10 in rushing for the second year in a row and made it to his second consecutive Pro

During his first year in 2015, his offensive line helped produce the Falcons first 1,000-yard rusher since 2011, while giving up the eighth-fewest sacks in the league last year. The offensive line also helped block for an offense that recorded 374.1 yards per game, which was seventh in the NFL.

Morgan spent the 2014 season as assistant offensive line coach for the Seattle Seahawks. In 2014, Seattle used eight different starting combinations on the offensive line, including playoffs, and still led the NFL in rushing yards, recording a franchise-high 2,762 yards. In addition to leading the league in rushing last season, the Seahawks offensive line also assisted in helping Seattle lead the NFL in explosive plays (135) and explosive running plays (61) while paving the way to Super Bowl XLIX.

Prior to arriving in Seattle, Morgan served as an assistant offensive line coach with the Washington Redskins (2011-13) and Oakland Raiders (2009-10). In 2012, Morgan helped direct a unit that rushed for a team-record 2,709 yards, marking the franchise's first team rushing crown since 1933 and their club's first NFC East title since 1999. Also during his time with the Redskins, tackle Trent Williams was selected to two consecutive Pro Bowls under Morgan's guidance in 2012 and 2013.

In 2010, Oakland ranked 10th in the NFL in yards per game (356.6) and sixth in points per game (25.6). Prior to Oakland, Morgan spent the previous five seasons coaching at the high school level in his native Texas, serving as offensive line coach, special teams coordinator, offensive coordinator and assistant head coach at Westfield High School in Houston.

Morgan served as an offensive graduate assistant at the University of Idaho after two years as an assistant coach at Copperas Cove (Texas) High. He played offensive line at the University of Colorado from 1995-1999 and earned his master's degree in educational leadership at Idaho.



BERNIE PARMALEE

Running Backs

PARMALEE'S COACHING BACKGROUND

 2020
 Running Backs Coach | Atlanta Falcons

 2019
 Asst. Special Teams/Offensive Asst. | Atlanta Falcons

 2018
 Running Backs Coach | Atlanta Falcons

 2015-17
 Running Backs Coach | Oakland Raiders

 2010-12
 Tight Ends Coach | Kansas City Chiefs

 2005-09
 Tight Ends/Special Teams | Notre Dame

 2002-04
 Tight Ends/Special Teams | Miami Dolphins

Bernie Parmalee enters his third season with the Falcons. He will return to coaching the team's running backs in 2020.

In 2019, Parmalee started the year as special teams assistant/offensive assistant, but after a few coaching transitions during the Bye week were needed to solidify the defense, he was moved to running backs coach. The team averaged 3.8 yards per carry in the last eight games of the season and totaled 813 yards and

seven touchdowns. Paramlee worked with Qadree Ollison in his first season in the NFL, who tallied four rushing touchdowns, the most rushing touchdowns by a Falcons rookie since Ito Smith in 2018. The big-bodied power back scored all of his touchdowns in short-yardage situations, moving the ball across the goal-line from inside the five each time.

In 2018, Parmalee was in charge of the running backs and the team averaged 4.48 yards per carry and totaled 1,573 rushing yards and 11 touchdowns. Parmalee coached Smith in his first season in the NFL, where he tallied four rushing touchdowns, the most rushing touchdowns by a Falcons rookie since 2002.

Parmalee joined the Falcons after spending three years with the Oakland Raiders as the running backs coach (2015-17). During his three seasons with the Raiders, the team averaged 4.20 yards per carry, and tallied 4,933 rushing yards with 37 touchdowns. In 2015, he coached Latavius Murray who crossed the 1,000-yard mark for the first time in his career. Before joining the Raiders coaching staff, he spent time with the Kansas City Chiefs (2010-2012), Notre Dame (2005-09), and the Miami Dolphins (2002-04).



JESS SIMPSON Defensive Line (DTs)

SIMPSON'S COACHING BACKGROUND

2019-20 Defensive Line (DTs) Coach | Atlanta Falcons
 2018 Defensive Line Coach | University of Miami
 2017 Defensive Assistant | Atlanta Falcons

Jess Simpson is entering his third season with the Falcons - second as the defensive line (DT) coach.

In 2019, his players totaled 246 tackles, including 33 for a loss, 18.0 sacks, 49 QB hits, and five forced fumbles.

Simpson took a hiatus from his time at the Falcons in the 2018 season and went to the University of Miami to become the defensive line coach.

In his first season with Atlanta in 2017, he helped the Falcons rank ninth in the NFL in both total defense and rushing defense as the

team advanced to the NFC Divisional Playoffs while working as a defensive assistant.

Prior to joining the Falcons, Simpson spent the 2016 season as the defensive line/assistant head coach at Georgia State. He was the head coach at nearby Buford High School for 12 years where he won seven state titles and compiled a record of 164-12 good for a .932 winning percentage.

After playing college football at Auburn, Simpson began his coaching career as a student assistant for the Tigers. He then spent one-year coaching at his alma mater, Marietta High School in 1994. Simpson served as defensive coordinator and strength coach at Buford from 1995-2004 and then took over as head coach in 2005.

During his time as an assistant, Buford won three straight state championships from 2001-03 and set the Georgia high school record with a 47-game winning streak from 2001-04.

Simpson earned his bachelor's degree from Auburn in 1993 and added a master's in education from North Georgia College in 2002.



BEN STEELE

Tight Ends

STEELE'S COACHING BACKGROUND

2020	Tight Ends Coach Atlanta Falcons
2019	Offensive Assistant Atlanta Falcons
2017-18	Tight Ends Coach Tampa Bay Buccaneers
2014-16	Offensive Quality Control Tampa Bay Buccaneers
2013	Tight Ends/Recruiting Coordinator UC Davis
2011-12	Offensive Administrative Assistant University of California
2010	Graduate Assistant University of Colorado
2009	Operations and Recruiting Assistant University of Colorado
2008	Offensive Assistant Mesa State University

Ben Steele was promoted to tight ends coach in 2020 after joining the Falcons as an offensive assistant in 2019. The seven-year NFL vet helped coach Austin Hooper, who set career highs in receptions (75), receiving yards (787) and receiving touchdowns (six) en route to his second Pro Bowl selection in 2019. Steele was selected as a head coach for the East-West Shrine Bowl following the 2019 season.

Steele spent 2013-18 with the Tampa Bay Buccaneers under then

Head Coach Dirk Koetter. He coached the Buccaneers tight ends, including Cameron Brate and O.J. Howard, in 2017-18 after assisting the offense the previous three years. In 2018, Howard and Brate totaled 865 receiving yards and 11 of the team's 36 receiving touchdowns.

Prior to joining the Buccaneers, Steele spent one season as tight ends coach and recruiting coordinator for UC-Davis (2013). Prior to his time with the Aggies, Steele spent two seasons (2011-12) at the University of California, as an administrative assistant for Cal's offensive staff. He also worked two years with the University of Colorado as operations and recruiting assistant (2009) and graduate assistant (2010), as well as spending a year at his alma mater, Mesa State (now known as Colorado Mesa) as an offensive assistant coach (2008).

Steele played professionally from 2001-07 with the San Francisco 49ers, Oakland Raiders, Minnesota Vikings, Seattle Seahawks, Green Bay Packers and Houston Texans. He joined the NFL following two seasons at Mesa State where he was an All-Rocky Mountain Athletic Conference honoree. He spent his first two collegiate seasons at Fort Lewis College prior to transferring to Mesa State.

Steele graduated with a bachelor's degree in mass communications, with an emphasis in broadcasting and received master's credit in 2006 while attending the NFL's Executive Business Program at the Harvard Business School.



BOB SUTTON

Senior Defensive Assistant



SUTTON'S COACHING BACKGROUND

2019-20	Senior Defensive Assistant Atlanta Falcons
2013-18	Defensive Coordinator Kansas City Chiefs
2012	Asst. Head Coach/Linebackers New York Jets
2009-11	Sr. Defensive Asst./Linebackers New York Jets
2006-08	Defensive Coordinator New York Jets
2000-05	Linebackers New York Jets
1990-99	Head Coach Army
1983-90	Defensive Coordinator Army
1982	Running Backs North Carolina State

1980-81 Offensive Coordinator/QBs/WRs/RBs | Western Michigan

1977-79 Defensive Coordinator/LBs | Illinois

1975-76 Defensive Coordinator/LBs | Western Michigan 1974 Linebackers | Syracuse

1972-73 Grad. Assistant/LBs/DBs | Michigan

Bob Sutton enters his second season with the Falcons after spending the previous six seasons with the Kansas City Chiefs as defensive coordinator. This year, Sutton will assist the defensive staff with weekly game preparation. With more than 40 years of coaching experience under his belt, including 21 at the NFL level, Sutton has a well-rounded, versatile football skill set. While the majority of his experience comes on defense, he has coached both sides of the ball during his career. Since joining the Chiefs in 2013, the club's defense ranked third in scoring (20.3 points per game) and total points allowed while scoring 24 defensive touchdowns. Sutton's defense also forced 165 takeaways, which ranked among the NFL leaders over that time.

Prior to joining the Chiefs, Sutton spent 13 seasons with the New York Jets serving in a variety of roles including linebackers coach, defensive coordinator, and assistant head coach. Prior to joining the Jets, Sutton was the defensive coordinator at the United States Military Academy from 1983-90 before being named head coach in 1991. His nine-year run as head coach placed him second in coaching tenure at West Point, trailing only the legendary Earl "Red" Blaik, who guided the Cadets for 18 seasons.

During his time at Army, the team topped Navy five straight years (1992-96) and won the Commander-in-Chief's Trophy in 1996. That same year, Sutton was named the Bobby Dodd Coach of the Year and was a finalist for the Bear Bryant Coach of the Year Award. Before arriving in West Point, Sutton spent one season coaching the running backs at North Carolina State after serving at Western Michigan, Illinois and Syracuse in a variety of roles. He began his long coaching journey at Michigan as a graduate assistant under legendary Wolverines coach Bo Schembechler.



JOE WHITT JR.

Secondary/Defensive Pass Game Coordinator

WHITT JR.'S COACHING BACKGROUND

Secondary Coach/Def Pass Game Coord | Atlanta

2020	Falcons
2019	Pass Game Coordinator/Secondary Cleveland Browns
2018	Defense-Pass Game Coordinator Green Bay Packers
2009-17	Secondary/Cornerbacks Coach Green Bay Packers
2008	Defensive Quality Control Coach Green Bay Packers
2007	Assistant Defensive Backs Coach Atlanta Falcons
2003-06	Cornerbacks Coach Louisville
2002	Wide Receivers Coach The Citadel

The Falcons hired Joe Whitt Jr. as the team's secondary coach/defensive pass game coordinator on January 9, 2020.

Whitt returns to Atlanta where he previously served as an assistant coach and brings 13 years of NFL coaching experience with him. This past season, he was the pass game coordinator/secondary coach in Cleveland where his unit ranked in the top-10 against the pass allowing 216.9 yards per game (seventh). The Browns' defense totaled 14 interceptions, tied for eighth in the NFL. Whitt oversaw second-year cornerback Denzel Ward. According to Pro Football Focus, Ward allowed a 44.9 reception percentage and just one touchdown while quarterbacks posted a 58.0 passer rating when targeting him.

Prior to Cleveland, Whitt spent 11 years with the Green Bay Packers, where he helped the team win Super Bowl XLV. He served as the team's defense-pass game coordinator in 2018 and the Packers' secondary/cornerbacks coach from 2009-17. During that time, he coached the Packers to a league-high 176 interceptions while ranking ninth in opponent passer rating (83.2). In the same span, the Packers also ranked seventh in opponent completion percentage (59.8) and seventh in touchdown-to-interception ratio (1.34). He also saw CBs Tramon Williams (18) and Sam Shields (15) combine for 33 interceptions from 2010-14, the most in the league during that time between two teammates. Whitt helped Williams and Shields earn Pro Bowl selections.

In Whitt's first three seasons as cornerbacks coach, the Packers led the NFL in interceptions twice (2009 and 2010), posting 85 total picks. It was the most by the Packers over a three-year period since 1943-45 (95) and the most by an NFL team since the Minnesota Vikings and San Francisco 49ers each posted 86 from 1986-88.

Whitt arrived in Green Bay in 2008 as a defensive quality control coach after spending 2007 with the Atlanta Falcons as an assistant defensive backs coach. He broke into the NFL coaching ranks after a five-year stint in college football with The Citadel (2002) and Louisville (2003-07).

Whitt played collegiately at Auburn as a walk-on wide receiver and eventually earned a scholarship. After several injuries, he transitioned into a student assistant coach for his final two years of school and graduated in 2001 with a degree in communications.



CHAD WALKER

Safeties



WALKER'S COACHING BACKGROUND

2020	Safeties Coach Atlanta Falcons
2019	Defensive Assistant Atlanta Falcons
2018	Offensive Assistant Atlanta Falcons
2017	Outside Linebackers Coach Arkansas
2015-16	Defensive Assistant Atlanta Falcons
2013-14	Defensive Quality Control Coach Oklahoma
2011-12	Defensive Coordinator & Defensive Backs Coach Mississippi College
2008-10	Defensive Coordinator & Defensive Backs Coach Bryant University
2005-07	Defensive Quality Control Coach Miami Dolphins
2003-04	Defensive Assistant LSU
2002	Graduate Assistant Louisiana-Monroe
2001	Graduate Assistant West Virginia
2000	Student Assistant LSU

Chad Walker returns for his fifth season with the Falcons and his first as a safeties coach. Walker returned the Falcons in 2018 as the defensive assistant after coaching the Arkansas Razorbacks outside linebackers in 2017. He spent the 2015 and 2016 seasons as a defensive assistant with the Falcons working with the linebackers.

Walker spent two years as a quality control assistant at the University of Oklahoma. Prior to joining the Sooners staff, Walker spent two seasons as the defensive coordinator at Mississippi College.

During his time at Mississippi College, he coached two first-team All-Americans, CB Keith Villafranco (2012) and CB Jarrod Craine (2011). He spent three years at Bryant University, first as defensive backs coach in 2008 before being promoted to defensive coordinator in 2010. Walker helped the Bulldogs post a 19-14 record over their first three years as an FCS program.

The New Orleans, Louisiana, native worked as a defensive quality control coach for three seasons with the Miami Dolphins (2005-07). While with Miami, DE Jason Taylor won NFL Defensive MVP (2006) and the defense ranked fourth in the NFL in pass defense in 2007. Before moving to the NFL, Walker spent two seasons as a defensive assistant on Nick Saban's staff at Louisiana State University. During that time the Tigers won the 2003 SEC championship and national title. The Tigers also led the nation in total defense in 2003 and were third in the nation in 2004. Walker served as a graduate assistant at Louisiana-Monroe and West Virginia before landing at LSU.

He began his coaching career as a student assistant at LSU in 2000 after graduating with a degree in education.



MAYUR CHAUDHARI

Assistant Special Teams

CHAUDHARI'S COACHING BACKGROUND

2018-20 Assistant Special Teams | Atlanta Falcons 2016-17 Special Teams Coord./Tight Ends | Univ. of Hawaii 2014-15 Special Teams/Secondary | Lenoir-Rhyne Univ. 2013 Safeties | Army 2011-12 Secondary/LBs/WRs | U.S. Military Academy Prep 2010 Safeties/Nickels | Virginia Military Institute 2008-09 Graduate Assistant | San Jose State 2007 Linebackers | Univ. of California-Davis 2006 Defensive Intern | Stanford 2005 Running Backs/Video Coord. | Menlo College Asst. Tight Ends/Video Coord. | Univ. of California-

2001 Asst. III

Asst. Running Backs/Video Coord. | Univ. of

California-Davis

1998-99 Video Coord./Offensive Asst. | Univ. of California-Davis

Mayur Chaudhari brings more than 20 years of coaching experience to Atlanta and will continue to serve as special teams assistant for the third season. Prior to Atlanta, he was the special teams coordinator for the University of Hawai'i for two seasons (2016-17). The San Jose, Calif., native coached current Indianapolis Colts punter Rigoberto Sanchez at Hawai'i in 2016, where concluded a two-year career that saw him finish as the school's all-time leader in career punting average (44.8) and single-season field-goal accuracy (13-for-13). In addition to special teams, Chaudhari coached the Rainbow Warriors' defensive ends in 2016 and the tight ends in 2017.

In the summer of 2015, Chaudhari spent time with the Falcons participating in the Bill Walsh Minority Coaching Fellowship.

Prior to Hawai'i, Chaudhari spent two seasons as an assistant coach at Lenoir-Rhyne University, where he oversaw the special teams and secondary for the Bears. In 2015, L-R topped the South Atlantic Conference (SAC) and ranked fourth in the nation in net punting under Chaudhari's guidance. The unit led by all-SAC punter Michael DeStephens and all-SAC kick returner Kristaan Ivory, who led the conference with a 25.9 average and ranked fourth in the nation. Also in 2015, cornerback Ivan Milliken provided the Bears with four blocks on special teams, three punts and a field goal, while Kyle Dugger was ammed the SAC Defensive Freshman of the Year after intercepting

four passes and breaking up six more, while also blocking two kicks and scoring touchdowns on a punt return and blocked field goal. Safety Chris Shaffer also was named for first-team all-SAC honors and picked up CoSIDA Academic All-America second-team accolades after recording 157 takedowns and six picks. In 2014, L-R finished 11-1 and claimed the conference title and No. 1 seed in the NCAA Playoffs, before finishing the season No. 8. In 2014, both free safety Marcus Kincaid and placekicker Justin Powell earned all-SAC accolades. Powell also earned all-region and All-American honors as well after making 11-of-13 field-goal attempts and 54-of-57 extra points.

Chaudhari arrived at L-R after spending one season (2013) as Army West Point's safeties coach. He was also the United States Military Academy's head junior varsity coach during his stint in West Point, fulfilling roles as the defensive and special teams coordinator. One of Chaudhari's Black Knights safeties, Thomas Holloway, earned second-team Capital One CoSIDA Academic All-America honors, leading the team in tackles despite missing four games. Chaudhari also coached at the U.S. Military Academy Prep School as the special teams coordinator, and worked with the secondary, linebackers and wide receivers for two seasons (2011-12). In addition, Chaudhari was the school's head track and field coach.

Chaudhari also had stints at Virginia Military Institute (2010) as safeties and nickels coach and San José State (2008-09) as a graduate assistant with roles as special teams, safeties and linebackers coach. At SJSU, Chaudhari mentored Duke Ihenacho to first-team all-Western Athletic Conference honors in 2009.

While in recent years he has coached on the eastern seaboard, Chaudhari's roots are on the west coast, holding numerous tenures in California, including one season at his alma mater, UC Davis (2007), as linebackers coach following a year at Stanford (2006) as a defensive intern aiding the secondary coaches and Menlo College (2005), where he worked with the team's running backs, served as video coordinator and assisted in recruiting.

He began his collegiate coaching career at UC Davis in 1998 as video coordinator and an offensive assistant. Following his initial season, his role expanded and assisted with running backs and tight ends while continuing to serve as video coordinator. In addition to his football workload, he also competed for UC Davis men's lacrosse. Chaudhari is married to the former Leigh Kincaid, who is the daughter of former University of Hawai'i head coach Dick Tomey (1977-86). A San Jose native, he earned his bachelor's degree in English with a history minor from UC Davis in 2002.



DANNY BREYER

Offensive Assistant

BREYER'S COACHING BACKGROUND

2020 Offensive Assistant | Atlanta Falcons
 2017-18 Defensive Assistant | Tampa Bay Buccaneers
 2016 Analytics Assistant | Tampa Bay Buccaneers
 2013 Assistant to the Head Coach/Assistant Director of

Player Personnel | Indiana University

2012 Graduate Assistant - Defensive Backs | University of Akron

2010-11 Student Assistant - RBs and DBs | University of Akron Student Assistant - QBs and DBs | University of

2009 Stude Illinois Danny Breyer is entering his first season with the Falcons. In 2016, he was an analytics assistant for the Tampa Bay Buccaneers before being promoted to defensive assistant coach in 2017-18.

Bryer, an Ohio native, graduated from the University of Akron in 2011. He spent time as a student assistant at the University of Illinois in 2009, helping with quarterbacks and defensive backs. As a student assistant at the University of Akron in 2010 and 2011, he assisted with the running backs and defensive backs. In 2012 he served as a graduate assistant, where he primarily worked with the defensive backs. He spent the 2013 season as the assistant to head coach Kevin Wilson and assistant director of player personnel at Indiana University.



LANCE SCHULTERS

Defensive Assistant

SCHULTERS' COACHING BACKGROUND

2016, 2020 Defensive Assistant | Atlanta Falcons
 2011 Defensive Backs Coach | Bryant University

Lance Schulters is entering his second season with the Falcons since 2016. Previously, he spent the 2011 season on the Bryant University $\,$

staff as the Defensive Backs coach.

Schulters had a successful football career as a player before he began coaching. The Hofstra alum was drafted as a safety in the fourth round of the 1998 NFL Draft by the San Franciso 49ers. In his 10-year NFL career, he also spent time with the Tennessee Titans, Miami Dolphins, Atlanta Falcons, and New Orleans Saints, making a Pro Bowl appearance in 1999.



NICK JONES

Diversity Coaching Fellow

JONES' COACHING BACKGROUND

2020 Diversity Coaching Fellow | Atlanta Falcons
 2019 Co-Special Teams Coord./Tight Ends | Colorado State
 2018 Tight Ends | Air Force Academy

2012-17 Tight Ends/Offensive Tackles | Coastal Carolina

2010-11 Offensive Graduate Assistant | Georgia

Nick Jones is in his first season as the Diversity Coaching Fellow for the Atlanta Falcons.


Prior to joining the Falcons, Jones served as the co-special teams coordinator and tight ends coach at Colorado State University in 2019. Before his time at Colorado State, he coached tight ends at the

Air Force Academy in 2018 and served as the punt coordinator, offensive tackles and tight ends coach at Coastal Carolina from 2012-18.

Jones was a four-year letterman at the University of Georgia from 2003-06, where he was named second-team All-SEC at center, was elected co-captain in 2006 and earned offensive MVP and the Coaches Leadership Award for the Bulldogs as a senior. The Bowdon, Ga. native was also the recipient of the Leon Farmer Strength and Conditioning Award and was chosen for the Academic Roundtable for excellence in the classroom and on the field.

Following his collegiate career, Jones played for the Seattle Seahawks from 2007-09 before beginning his coaching career at the University of Georgia as an offensive graduate assistant in 2010.

Jones and his wife, Katie, have one son, Deuce.



JESSE ACKERMAN

Head Strength and Conditioning Coach

16 16

Ackerman is entering his fifth season with the Atlanta Falcons as the Head Strength and Conditioning Coach.

He joined the team after working as the Strength Coach for the 1st Battalion, 75th Ranger Regiment. He graduated in 2002 with a B.A. in Education from John Carroll University. He continued working at John Carroll University as an Assistant Coach and Graduate Assistant four years after earning his bachelor's from the school.

Ackerman also earned an M.A. in Clinical Mental Health Counseling from John Carroll in 2007 and an M.S. in Exercise Science from California University of Pennsylvania in 2009. He then went on to work at Iowa State University as an assistant strength and conditioning coach in 2007. In 2008, he worked for the University of Texas in the same capacity. He then became the Assistant Director of Strength and Conditioning for the University of Florida in 2012. Ackerman's certifications include NSCA-CSCS, NASM-PES, and NASM-CES.



BRANDON IRELAND

Strength and Conditioning Assistant

Brandon Ireland is in his fourth season as an assistant strength and conditioning coach for the Atlanta Falcons.

A native of Atlanta, Ga., Ireland graduated from Frederick Douglass High School. In 2007, he earned a Bachelor of Science degree in Exercise & Sport from the University of Florida. In 2011, he earned a Master of Science degree in human movement from A.T. Still University.

Ireland is certified by the Collegiate Strength and Conditioning Coaches Association (CSCCa), the National Strength and Conditioning Association (NSCA), the National Academy of Sports Medicine (NASM PES & CES), and by USA Weightlifting (USAW).



ADAM PUTTS

Assistant Strength and Conditioning Coach

Adam Potts is in his first season as an assistant strength and conditioning coach for the Atlanta Falcons.

Potts came to Atlanta after serving as the assistant strength and conditioning coach for the football program at the University of Texas beginning in 2017. Prior to his work with the Longhorns, Potts spent time as an assistant strength and conditioning coach at the

University of California, Berkley (2016-17), Iowa State University (2014-15) and Lamar University (2013-14).

A U.S.A. Olympic Weightlifting Competitor since 2013, Potts earned a Master of Science in Health Promotion and Wellness Management from Missouri State University in 2013 and is a certified Strength and Conditioning Specialist by the National Strength and Conditioning Association.



STEVE SCARNECCHIA

Assistant to the Head Coach





Steve Scarnecchia enters his sixth season with the Atlanta Falcons as assistant to Head Coach Dan Quinn after spending the previous four years at Syracuse University. As assistant to the head coach, Scarnecchia is responsible for coordinating the Falcons meeting and practice schedules and football calendar, managing the football budget, and orchestration of team and staff events as well as providing administrative assistance to the coaching and operations

He joined the Orange football program as the video coordinator in 2011 and shifted to the director of operations in January 2013. While at Syracuse he was responsible for the day-to-day operations of the program, including the overall management of the football budget. team travel, bowl game coordination, and The Scott Shafer Football Camps. In addition, he was also responsible for game day management, the coordination and planning of team events, and special projects related to the football program.

In two years as the Syracuse video coordinator, Scarnecchia's role included managing the entire video services department, in addition to directing the football team's social media, and online recruiting efforts. He served in a producer role in creating content for these multimedia platforms. Scarnecchia was also active in steering many of the technology decisions for the renovation of the program's state-of-the-art facility in Manley Field House.

Prior to arriving in Syracuse, Scarnecchia spent 10 years managing video operations at the college and professional levels. Scarnecchia's NFL experience includes serving as a video director and director of multimedia for several professional teams and Division I programs, as well as a season, spent abroad in a similar role with the NFL Europe. In these roles, Scarnecchia oversaw the production of all preparation materials for the coaching staff and players as they worked each week to devise a game plan for the upcoming opponent

The son of longtime Patriots assistant coach Dante Scarnecchia, Steve Scarnecchia earned his bachelor's degree in television, radio, and film from Syracuse's S.I. Newhouse School of Public Communications while graduating cum laude in 2000.



SARAH HOGAN

Executive Assistant to the Head Coach

		HEAD COACHIN	G RECOR	DS		
COACH	SEASONS	YEARS	W	L	Ţ	PCT
REGULAR SEASON						
Norb Hecker	3	1966-68	4	26	1	.145
Norm Van Brocklin	7	1968-74	37	49	3	.433
Marion Campbell	6	1974-76, 87-89	17	51	0	.250
Pat Peppler*	1	1974 70, 07 07	3	6	0	.333
Leeman Bennett	6	1977-82	46	41	0	.516
Dan Henning	3	1983-86	22	41	1	.352
Jim Hanifan*	1	1989	0	4	0	.000
Jerry Glanville	4	1990-93	27	37	0	.424
June Jones	3	1994-96	19	29	0	.396
Dan Reeves	7	1997-03	49	59	1	.454
Wade Phillips*	1	2003	2	1	0	.667
Jim Mora	3	2004-06	26	22	0	.542
Bobby Petrino	1	2007	3	10	0	.300
Emmitt Thomas*	1	2007	1	2	0	.333
Mike Smith	7	2007	66	46	0	.589
Dan Quinn	4	2015-18	36	28	0	.563
					-	.555
PRESEASON						
Norb Hecker	3	1966-68	4	10	1	.267
Norm Van Brocklin	7	1968-74	16	16	0	.500
Marion Campbell	6	1974-76, 87-89	9	15	0	.375
Leeman Bennett	6	1977-82	10	17	0	.370
Dan Henning	3	1983-86	7	9	0	.438
Jerry Glanville	4	1990-93	8	8	0	.500
June Jones	3	1994-96	7	6	0	.538
Dan Reeves	7	1997-03	16	13	0	.552
Jim Mora	3	2004-06	8	5	0	.615
Bobby Petrino	1	2007	3	1	0	.750
Mike Smith	7	2008-14	9	19	0	.312
Dan Quinn	4	2015-16	5	11	0	.312
POSTSEASON						
Leeman Bennett	3	1070 1000 1002	1	3	0	.250
Jerry Glanville	1	1978, 1980, 1982 1991	1	1	0	.500
June Jones	1	1995	0	1	0	.000
Dan Reeves	2	1998, 2002	3	2	0	.600
Jim Mora	1	2004	1	1	0	.500
Mike Smith	4	2004 2008, '10, '11-12	1	4	0	.200
Dan Quinn	2	2016-17	3	2	0	.600
OPENING DAY GAMES						
Norb Hecker	3	1966-68	0	3	0	.000
Norm Van Brocklin	7	1968-74	5	1	0	.833
Marion Campbell	6	1974-76, 87-89	0	5	0	.000
Leeman Bennett	6	1977-82	5	1	0	.833
Dan Henning	3	1983-86	3	1	0	.750
Jerry Glanville	4	1990-93	2	2	0	.500
June Jones	3	1994-96	1	2	0	.333
Dan Reeves	7	1997-03	3	4	0	.429
Jim Mora	3	2004-06	3	0	0	1.000
Bobby Petrino	1	2004-00	0	1	0	.000
Mike Smith	7	2008-14	4	3	0	.571
Dan Quinn	4	2015-18	1	3	0	.250

Notes: Hecker was replaced by Van Brocklin after the first three games in 1968. Van Brocklin was replaced by Campbell after the first eight games in 1974. Campbell was replaced by Peppler after the first five games in 1976. Campbell was replaced by Honifan after the first 12 games in 1989. Reeves was replaced by Phillips for the last three games of 2003. Petino was replaced by Thomas for the last three games of 2003. Petino was replaced by Thomas for the last three game of 2007. "Denotes interim caach."






STEVE SABO

Director of Player Personnel

Steve Sabo enters his 10th season as the Falcons, second as the director of player personnel. He spent the previous six seasons as the director of college scouting and his first two seasons with the Falcons scouting the Midwest area for the team while scouting the Southeast in 2012. Sabo came to Atlanta following 12 seasons with the Cleveland Browns in a variety of roles, including the teams pro personnel coordinator (1998-2006), director of pro personnel

(2007-08) and senior director of pro personnel (2009). In Cleveland, Sabo was responsible for scouting NFL teams while assisting with advance scouting of upcoming opponents. Prior to his tenure with the Browns, Sabo served as a pro scout with the New Orleans Saints from 1996-98. A native of Willingboro, New Jersey, Sabo is married to the former, Ursula Anderson and the two are proud parents of their daughters, Anderson and Kieran.



SHEPLEY HEARD

Director of Pro Personnel

Shepley Heard is entering his 16th season with the Falcons and his second season as Director of Pro Personnel. His primary duties in Pro Personnel include helping manage the Falcons roster by recommending player acquisitions from other professional football leagues and street free agents, coordinating offseason free agency and monitoring the waiver wire.

Before the 2019 season, he spent the previous six seasons as a Regional Scout, covering the East and the West regions for three years each. Heard served as an Area Scout from the spring of 2008 through the 2012 season and covered a broad range of states throughout the country during that time.

Prior to his move into college scouting, Shepley served as the teams Pro Scout from the spring of 2006 to 2008, he was responsible for advance scouting the Falcons upcoming opponents and evaluating free agents and potential cuts in the preseason. He got his start with the Falcons as a Scouting Assistant in 2005.

Before being hired in Atlanta, Shepley spent two seasons at Texas A&M University and held roles as a Defensive Graduate Assistant coach and Defensive Quality Control. He played Safety at the University of Central Oklahoma from 1997 to 2001 and graduated with a Bachelor of Science in the spring of 2002. He is originally from Muskogee, Oklahoma.



ANTHONY ROBINSON

Director of College Scouting

Anthony Robinson enters his 13th season in the Falcons personnel department and his second as the team's Director of College Scouting, He began his career in Atlanta as a Scouting Assistant for three seasons before being elevated to Southeast Area scout and then the team's Eastern Regional scout covering half the country in 2016. Prior to arriving in Atlanta, Robinson worked with BLESTO Scouting as a Scouting Assistant intern from (2007-08), an

Undergraduate Assistant coach (wide receivers) at Florida State University (2005-07) and in the Baltimore Ravens player personnel department as an intern in 2006. He is a native of Tallahassee, FL, where he lettered four years in football and track at Godby High School. Robinson played running back at Morgan State University before transferring to Florida State University and earning his bachelor's degree in Sports Management in 2006.



NICK POLK

Director of Football Operations

Nick Polk enters his 13th season as director of football operations in 2020. He spent five seasons as the club's director of football administration and enters his 18th year overall with the team. He works closely with General Manager Thomas Dimitroff on all contract proposals, negotiations, and salary cap management. Polk also helps coordinate the Falcons compliance with the NFL's Collective Bargaining Agreement and labor-related issues. Asi'd from his football operations duties with the Falcons, Polk was responsible for all aspects of the football operations of the Georgia Force, namely, scouting, player selection and development, coach, and player contracts. The Force won the Southern Division title, the National Conference Championship and advanced to Arena Bowl XIX in 2005. Prior to arriving in Atlanta, Polk served as the director of football operations for NFL Europe for four years where he directed all of the NFL Europe League Football Operations.

Polk's time at the League included serving on the NFL Diversity Committee, assisting in football operations at Super Bowl XXXVII

and Super Bowl XXXVIII, as well as working as an NFL instant replay communicator for two seasons. He also participated in the inaugural class of the NFL Managers Training program at the Stanford Executive Education Graduate School of Business and in the NFL's Career Development Symposium at Wharton Business school in 2014. Polk was previously head football coach at his alma mater, Lock Haven University of Pennsylvania, for four years. He earned a degree in health and physical education and went on to gain a master's degree in physical education/higher education from James Madison University. He spent five years at JMU as a graduate assistant/restricted earnings coach in the secondary, defensive line, and linebacker positions. He also served in different coaching roles at Brown University, Delaware State University, and Southern Connecticut State University.

Born in Mineola, New York and raised in Williamsport, Pennsylvania, Polk and his wife, Michelle, live in Braselton, Georgia, with their two daughters, Maddie and Michaela.



KARL PIERBURG

VP of Technology, Data & Analytics

Karl Pierburg enters his 16th season with Falcons and his third as the club's vice president of technology, data & analytics. He spent the previous 13 years as the senior director of football systems, developing comprehensive applications and providing analytical support for each facet of the Atlanta Falcons Football Operations department. Prior to arriving in Atlanta, Pierburg worked for the

Chicago Bears for three seasons as IT manager for football systems. Pierburg is a graduate of Illinois Wesleyan University with a double major in Mathematics and Computer Science. He was a four-year letterman in football, earning first-team honors as an offensive guard while also being named to the academic all-conference first team. Karl and his wife, Kathy, have two daughters, Anna, and Ellie, and a son, Jonathan.



JOEL COLLIER

National Scout

Joel Collier enters his fifth season with the Falcons, second as a national scout. Collier brings more than 25 years of NFL experience to Atlanta. He joined the Falcons after spending five seasons as the assistant general manager for the Kansas City Chiefs from 2009-13. Collier helped the Chiefs complete one of the best turnarounds in NFL history as the club won the AFC West with a 10-6 record in 2010 after going 4-12 in 2009. Collier helped identify and select Pro Bowl players such as Eric Berry (3), Justin Houston (2), Dontari Poe, and Dexter McCluster in the NFL Draft. He also spent time during the offseason in 2013 working with Head Coach Andy Reid, helping him draft starters T Eric Fisher and TE Travis Kelce.

Before moving to the front office with the Chiefs, Collier served as the New England Patriots secondary coach from 2006-07. In 2007, Collier helped the Patriots post the NFL's first 16-0 regular season and advance to Super Bowl XLII. Under his leadership, CB Asante Samuel earned first his Pro Bowl selection and was a first-team All-Pro in 2007. Additionally, the Patriots ranked fourth in total defense (288.3 yards per game) and sixth in pass defense (190.1) yards per game). He also worked as the assistant secondary coach for the

team in 2005.

Collier spent 11 years with the Miami Dolphins, coaching on both sides of the ball, coaching the running backs from 1998-2004, and serving as assistant linebackers coach from 1994-97. In 2002, he coached running back Ricky Williams, who was selected to his only All-Pro team and earned his only Pro Bowl selection after he ran for 1,853 yards with 16 touchdowns. Prior to his stint in Miami, he spent three years with the Patriots, including one season as a pro scout (1993) and two years as the assistant running backs coach and receivers coach.

A New York native, Collier got his start in the NFL as an offensive assistant with the Tampa Bay Buccaneers in 1990 after spending two years as a graduate assistant at Syracuse University. He attended the University of Northern Colorado, where he played linebacker from 1984-87. Collier is the son of Joe Collier, a former Buffalo Bills head coach and defensive coordinator for the Denver Broncos and New England Patriots.



RUSTON WEBSTER


National Scout

Ruston Webster joined the Falcons as a national scout in 2016. He spent four seasons as the general manager of the Tennessee Titan and brings 33 years of NFL experience to the Falcons. As the general manager for the Titans, Webster had the opportunity to add a franchise quarterback in Marcus Mariota with the second overall pick in the 2015 NFL Draft. He also signed four-time Pro Bowl outside linebacker Brian Orakpo in the 2015 offseason, who went on to record 51 total tackles and seven sacks in his first season in Tennessee. Delanie Walker, who Webster signed in 2013, has been selected to three Pro Bowls, since signing with the Titans. In 2015, Walker posted 94 receptions for 1,088 yards that season. Webster also drafted tackle Taylor Lewan in 2014 with the 11th overall pick, who has been selected to three Pro Bowls as well.

Prior to Webster's arrival in Tennessee in 2010, he gained 22 years

of personnel experience split between the Seattle Seahawks and the Tampa Bay Buccaneers. In his four years in Seattle, Webster was the vice president of player personnel and oversaw the day-to-day management of the pro personnel and college scouting departments. During his time in Seattle, the Seahawks won the NFC West twice (2006 & 2007). Webster spent the other 18 years with Tampa Bay in a variety of roles, including the director of player personnel (2005), director of college scouting (2001-04), director of propersonnel (1989-91), and regional college scout (1988). He was a part of the front office staff that helped build the Super Bowl XXXVII Champion Buccaneers in 2002.

Webster started his career as a college coach with stops as a graduate assistant at Southwestern Louisiana (1985), Alabama (1986), and Tulsa (1987). At his Tulsa stint, Webster was the tight ends coach as well.



PHIL EMERY

National Scout

Phil Emery joined the Falcons as a national scout in 2016. He has over 23 years of NFL experience as a scout and general manager. This is his second stin with Atlanta, as he served as the director of scouting for the team from 2004-2008. During that time, two of the Falcons three first-round draft picks developed into Pro Bowlers: WR Roddy White (2005) and QB Matt Ryan (2008). He also worked as an Eastern regional scout for the Falcons leading up to the 2009 draft. The Falcons made two trips to the playoffs during that time including an appearance in the 2004 NFC Championship game.

Emery joined the Kansas City Chiefs after the 2009 Draft and a year after the franchise went 2-14. Emery served as Director of College Scouting for the Chiefs during the 2010 and 2011 Drafts and during those two drafts, four future Pro Bowlers were selected: DS Eric Berry and WR/RS Dexter McCluster in 2010 and OC Rodney Hudson and OLB Justin Houston in 2011. The Chiefs won their first division title since 2003 with a 10-6 record in 2010.

Emery was the Bears general manager from 2012-14, and in his first

season with the team, he acquired wide receiver Brandon Marshall via trade during the 2012 offseason. Marshall was named to the Pro Bowl in his first two years with the Bears, setting franchise single-season records for receptions and receiving yards in his first season with the team. Emery also produced four Pro Bowl players in his three drafts as general manager of the Bears, selecting WR Alshon Jeffery in the second round in 2012, guard Kyle Long in the first round in 2013 draft, corner Kyle Fuller in the first round of 2014 along with tackle Charles Leno in the seventh round of 2014.

Emery got his start in the NFL as an area scout for the Bears in 1998 and spent six seasons with the team in that position. Before moving to the NFL, he was the director of strength and conditioning services and served as an Associate Professor at the U.S. Naval Academy (1991-98). Emery was named the National Strength and Conditioning Association Conference Professional of the Year in 1996.

Emery resides in Tampa, FL.




RUSS BOLINGER

Player Personnel Scout

Russ Bolinger enters his seventh season with the Falcons after working under Billy Devaney with the St. Louis Rams. Prior to hit time in St. Louis, he spent five seasons as a national scout for the Washington Redskins from 2005-09 after nine seasons with the Detroit Lions. Bolinger served as a college scout, college scouting director, college scouting coordinator, and assistant pro director in

Detroit where he worked with Falcons GM Thomas Dimitroff in 1996 and 1997. After two seasons as the Recruiting Coordinator for the University of Utah, he began his NFL scouting career as a college area scout for the Jacksonville Jaguars in 1994. Bolinger, a 10-year NFL veteran, was selected by the Detroit Lions in the third round of the 1976 NFL Draft. He played seven seasons on the offensive line in Detroit before finishing his career with the Los Angeles Rams.




PENIEL JEAN

Pro Scout

Peniel Jean is entering his fourth season with the Falcons and his second as a pro scout. He spent the previous two seasons as a Scouting Assistant for the team. Before joining the Falcons, Jean

worked in Player Development for Rutgers University. Jean played defensive back for the University of Wisconsin and graduated from the school with a Bachelor's Degree in Consumer Sciences and a Masters in Higher Education.



REESE HICKS

Pro Scout

Reese Hicks is in his fourth season as a Pro Scout for the Falcons. He spent his first year as a Scouting Assistant for the team. Before coming to Atlanta, Hicks was a Recruiting Assistant for the University of Utah after he spent time playing in the NFL. Hicks

played from 2003-06 with San Diego and Houston and also spent 2004 in NFL Europe with the Scottish Claymores. Hicks graduated from Georgetown College with a Bachelor of Science in Business Administration/Communications.




MICHAEL RUSS

Regional Scout

Michael Ross embarks on his 12th season with the Falcons and second season as a regional scout. His primary duties include evaluating college players in the Eastern half of the country. He was responsible for scouting colleges in the Southwest for three seasons prior to spending the 2015 season in the Midwest region. In 2014, Ross split his time between college and pro scouting, covering the Northeast region as well as all professional leagues. He also provided the coaching staff with advance scouting reports for upcoming

opponents, evaluating players in the free agency market, and maintaining the daily waiver wire. Ross spent two seasons as an area scout, scouting players in the Midwest (2013) and Northeast (2012) after working as a scouting assistant (2011). He spent his first two seasons with the club as a seasonal personnel assistant in 2010 and 2009. He joined the Falcons as a training camp intern in the player personnel department in 2008. He is a native of Cazenovia, NY and attended Syracuse University where he earned his bachelor's degree in 2008. He resides in Atlanta, GA.



TOKUNBO ABANIKANDA

Area Scout

Tokunbo Abanikanda begins his ninth season with the Falcons and seventh as an area scout responsible for the Southeast region of the country. He spent his first year serving as a scouting assistant, where he handled various logistical aspects of the scouting department for college all-star games, the NFL Combine and college visits. In

addition, Tokunbo was responsible for incoming and outgoing players regarding travel accommodations and scheduling, as well as producing tapes for draft-eligible collegiate prospects and NFL players. He is a native of Marietta, Georgia and played for the University of Southern Mississippi from 2005-08 and graduated with a Business Administration degree.




RODRIK DAVID

Area Scout

Rodrik David enters his fifth season with the Falcons and his second as an area scout. He joined the club as a scouting intern during raining camp prior to the 2015 season and was hired as a scouting assistant in February of 2016. He was promoted to pro scout prior to the 2017 season. Prior to arriving in Atlanta, he served as the linebackers coach (2014) and defensive backs coach (2015) at Case Western Reserve. David attended undergraduate at Nebraska

Wesleyan University (2006-2010) where he played football and went to graduate school at Ohio State University (2011-2013).

David is responsible for providing the coaching staff with advance scouting reports for upcoming opponents, evaluating players in each year's free agency market, and maintaining the daily waiver wire.



RYAN DUYAL

Area Scout

Ryan Doyal is entering his second season with the Falcons in 2020. Prior to the 2020 season, Ryan was promoted to college area scout in charge of the northeast. Before he was an area scout, he handled various logistical aspects of the scouting department in both College and Pro Scouting as a scouting assistant. Doyal was also responsible for producing point of attack tapes for draft-eligible collegiate prospects and NFL players.

Before joining the Falcons, Doyal was a film analyst and researcher for NFL Films since 2014. In that role, he evaluated traits of pro and

college players, produced analytics based on film study, while also helping produce shows, events, and interviews. Doyal also was a player personnel intern for the Philadelphia Eagles in the summer of 2018.

Doyal coached at several different schools, including at the University of Pennsylvania, Temple University, La Salle College High School and Wagner College. The Pennsylvania native graduated from Syracuse University with a Bachelor's Degree in Broadcast & Digital Journalism and a Masters in Secondary Education from Wagner College.




SAE WOON JO

Area Scout

Sae Woon Jo begins his ninth season with the Falcons and eighth as an area scout responsible for scouting college players in the West region of the country. He spent his first season as the college scouting coordinator where his duties included day-to-day operations of the scouting department, coordinating college visit logistics for the Falcons' Personnel Department, draft board preparations, "Point of Attack" tapes and evaluations of college and

pro players. Prior to arriving in Atlanta, Jo spent nine seasons coaching the defensive line and linebackers at Occidental College (2003-2012), and one season in the AFL with the Los Angeles Avengers as a defensive assistant coach (2004). He is a native of Pasadena, CA and attended the University of California-San Diego, where he earned his bachelor's degree in Communications in 2003. Sae Woon and his wife Christine (Kim) currently reside in Riverside, CA with their daughter Finley and dog Jasper.



RICHARD SANDERS

Area Scout

Richard Sanders is currently in his fifth year with the Atlanta Falcons - fourth as an Area Scout. Sanders spent a very brief time as the Player Development Coordinator and Assistant Director of Recruiting for the Eastern Kentucky University football program.

Before EKU Sanders was a Recruiting/Personnel Assistant with the Volunteers football program for 3 years. He graduated with a Double

Masters (Sports Management & Sports Psychology) from the University of Tennessee. He received his undergraduate degree from the University of Cincinnati studying Sports Administration with a minor in Business Administration.

Sanders is also a military veteran, as he was a US Coast Guard Serviceman, and member of the Department of Homeland Security.



JUSTIN SCHAAF

Area Scout


Justin Schaaf enters his third season with the Atlanta Falcons - first as an area scout - after serving six years on active duty in the United States Army.

While on active duty, Schaaf served as an Airborne Ranger qualified Field Artillery Officer and attained the rank of Captain. His initial assignments included roles as a Troop Fire Support Officer and Platoon Leader at Fort Benning, Georgia. Following his graduation from the Maneuver Captain's Career Course, Schaaf deployed with the 1st Infantry Division Artillery in Fort Riley, Kansas to Iraq in October 2016. While in Iraq, Schaaf served as a Division Fire Support Officer in support of Operation Inherent Resolve, where he coordinated and integrated over 5,000 successful U.S. and Coalition kinetic strikes in support of Iraqi forces fight against ISIS in the Battle

of Mosul.

Prior to his commissioning as an officer in the United States Army, Schaaf earned three varsity letters at the United States Military Academy, where he was an experienced member of the Black Knights' linebacking corps and a key contributor on special teams. Following graduation from West Point, he spent time as a graduate assistant football coach at the United States Military Academy Preparatory School where he worked with the defensive line and linebackers. Schaaf also worked as a defensive assistant at Central High School in Phenix City, Alabama during the 2015 season while stationed at Fort Benning, Georgia.

Justin Schaaf is originally from Erie, Pennsylvania and earned his bachelor of science degree in American Legal Studies from the United States Military Academy at West Point in 2012.



DANTE FARGNOLI

Scouting Assistant

Dante Fargnoli is entering his second season with the Falcons in 2020. As a scouting assistant, he handles various logistical aspects of the scouting department in both College and Pro Scouting. Fargnoli is also responsible for producing point of attack tapes for draft-eligible collegiate prospects and NFL players. Before joining the Falcons, Fargnoli was a scouting assistant for the Reese's Senior

Bowl and completed camp operations and scouting internships with the Kansas City Chiefs.

The Stamford, Conn. native played wide receiver for Gettysburg College and was named to the 2018 National Football Foundation Hampshire Honor Society. Fargnoli majored in organization and management studies.



RUSHELL HARVEY

Scouting Coordinator

Rushell Harvey is in her first season as Scouting Coordinator for the Atlanta Falcons.

She also served as a football recruiting intern at the University of Houston in 2018 and at LSU in 2017.

Prior to joining the Falcons, Harvey spent the past year as the oncampus recruiting coordinator at Tulane University where she managed all aspects of on-campus and game day recruiting visits. Harvey received her Bachelor of Science in Sport Administration from LSU, where she was a three-time first-team Track & Field All-American. As a junior in 2016, Harvey anchored the 4x100-meter relay team that won the NCAA Division I Track & Field National Title



KJAHNA D

Scouting Coordinator

 $\ensuremath{\mathsf{Kjahna}}$ O is in her first season as Scouting Coordinator for the Atlanta Falcons.

Prior to joining the Falcons, she served as a football personnel & recruiting graduate assistant at the University of South Carolina, where she also received her Master of Science in Sport and Entertainment Management. In her role, she created cutups of

recruits' game film, assisted in Gamecock Football operations and collected and organized recruits' information in the program's recruiting database.

Prior to South Carolina, O received her Bachelor of Science in Psychology from Chowan University where she served as president of the Student-Athlete Advisory Committee.



KIRSTEN GROHS

Manager, Football Administration

Kirsten Grohs joined the Falcons as a scouting coordinator in 2018 before becoming the manager of football administration during the 2018 season. Her duties include administration of player contracts and salary cap research & analysis for the team. She serves as liaison with NFLMC and NFLPP Departments and helps ensure compliance with all salary cap and player personnel rules. As a scouting coordinator, she aided in daily scouting operations. Grohs served as the liaison between club, players, agents, and schools to schedule workouts, manage logistics for player onboarding, and coordinated travel for scouts. She also supported the pro scouting staff with advance scouting and college scouts in preparation for the NFL Draft.

Grohs came to Atlanta from Mamba Sports Academy in Thousand Oaks, Calif. where she was the director of business operations from 2017-2018 and worked to support in the management of football programming, including logistics for the NFL Pre-Combine preparation program. Grohs spent four seasons with the Jacksonville Jaguars, first as a contract research and salary cap analyst (2013-2016) and later as manager of football administration. She also has experience as an assistant with the CFL's Hamilton Tiger-Cats and as a graduate assistant at Ohio University.

Grohs graduated with honors at Wilfrid Laurier University in Waterloo, Ontario and later earned Masters degrees in Business Administration and Sports Administration.



BRIAN BUIGNER

Equipment Manager

The 2019 campaign marks the 25th season for Brian Boigner as Atlanta's Equipment Manager. He is responsible for properly outfitting players with the safest and most advanced protective equipment and footwear, as well as ordering and organizing the team's inventory of apparel and equipment. Boigner also serves as the team's liaison with the NFL's official uniform and apparel provider, Nike. Since 2008, he has been a member of the NFL

Equipment Managers Subcommittee, NFL helmet safety group and the foot and ankle committee. Prior to joining the Falcons, Boigner spent five years as the assistant equipment manager for the New York Giants. He also served as the assistant equipment manager for the New York/New Jersey Knights of the World League of American Football (1991-92). Boigner has two sons, Bryce, and Daxton, and a daughter, Sarah. Boigner and his wife, Tema, reside in the city of Atlanta



YAH YMMIL

Assistant Equipment Manager

Jimmy Hay has been a fixture around the Falcons locker room since he served as a ball boy when he was just 12 years old. Hay's experience in the equipment room started in 1990 as he helped out after school each day. He served as an intern with the department in 1995 and was hired full time in 1997. During the spring of 1996 and 1997, he worked in NFL Europe as an assistant equipment manager with the Frankfurt Galaxy and as the equipment manager of the Amsterdam Admirals. A Georgia native, Hay was an all-county selection as a third baseman for the North Gwinnett High School baseball team. He and his wife, Heidi, reside in Sugar Hill, Georgia with sons. Mike and lake



KENNY OSUWAH

Assistant Equipment Manager


Kenny Osuwah enters his 11th season with the Falcons as an assistant equipment manager. Some of Osuwah's responsibilities include the upkeep of Atlanta's uniforms, helmets, and shoulder pads, maintaining the team's equipment and sideline apparel, assisting in the transportation of equipment and uniforms, working with the coaching staff to facilitate practice drills, and helping other departments throughout the organization with equipment for their projects. Osuwah holds three previous years of experience in the

NFL, including training camp internships with the Falcons (2009), San Francisco 49ers (2007) and the Super Bowl XLI Champion Indianapolis Colts (2006). He is a graduate of fort Hays State University where he graduated with a B.S. in Accounting and Information Systems and a B.S. in Economics and Finance. In 2012, he earned his Masters in Business Administration from Liberty University. Osuwah was born in Paris, France and was raised in Nigeria. He currently lives in Georgia with his wife, Tierra and their twins - Kenneth Jr. and Kennedy.



Joey Galioto is entering his third season with the Atlanta Falcons as the team's equipment assistant. He is responsible for assisting in the day-to-day duties of the equipment department. Before joining the Falcons, Galioto spent four years as an equipment assistant for the

University of Florida's football team. He spent the 2013-14 season as an intern with the Miami Dolphins equipment staff. Galioto graduated from the University of Florida, with a bachelor's degree in Sports Management. Galioto is AEMA Certified and is a member of PFEMS.



MIKE CREWS

Senior Director, Football Technology

Mike Crews enters his third season as the team's senior director of football technology and 23rd year with the Falcons after working at Georgia Tech. Crews originally joined the Falcons and spent his first 20 years with the club as their Video Director. Mike is responsible for overseeing the Video, Analytics, and Application Development departments and maximizing those departments' efforts to

implement the use of the best technologies they can provide for the coaches, players, and personnel departments on a day to day basis. A native of Decatur, Georgia, he received his Management degree with a minor in Marketing from Georgia Tech in 1996. He and his wife, Jennifer, and their son, Bailey, as well as daughters, Kelsey and Caitlyn, live in Braselton, Georgia.



PHIL TIEMANN

Video Director

Phil Tiemann begins his 16th season with the Falcons and third as the video director. He is responsible for recording practices and games and then distributing digital video to the coaching staff and front office personnel for review. His experience includes stints as an

intern with the Falcons in 2005 and with the University of Arkansas as a student assistant in 2004. Tiemann earned his degree in Broadcast Journalism from the University of Arkansas. He and his wife have a daughter and a son and live in Duluth, Georgia.



TYLER SULLIVAN

Video Assistant




GABE PENDERGRAPH

Video Assistant



STEPHANIE GUTIERREZ

Director of Football Systems



JOHN TAORMINA

Manager of Football Analytics



JESSICA DIETRICH

Football Systems Lead Developer



EMILY BADIS

Salary Cap & Contracts Analyst



MARTY LAUZON

Director of Sports Medicine & Performance

Marty Lauzon enters his 10th season with the Falcons and his sixth season as director of sports medicine and performance. He spent the previous four seasons as the Falcons head athletic trainer and brings 22 years of experience in athletic training to the team. Lauzon will be responsible for handling all aspects of the club's athletic training department. In 2009, he spent a year as the director of sports rehabilitation for NovaCare-NE Ohio. Lauzon spent 10 seasons with

the Cleveland Browns, serving from 2005-08 as the team's Head Athletic Trainer. Lauzon is a certified athletic trainer and is a graduate of the University of Ottawa Physical Therapy School. He also holds the distinction of being a certified specialist in sports physical therapy through the American Physical Therapy Association. In 1992, Lauzon began his career as an intern with the Montreal Machine of the WLAF before moving on to Ottawa of the CEL



DANNY LONG

Assistant Athletic Trainer

Danny Long embarks on his 10th year as an assistant athletic trainer for the Falcons. Long provides support for Director of Sports Medicine and Performance, Marty Lauzon, and assists in the daily care of players, treatment, and rehabilitation. Long was a member of the Cleveland Browns staff from 2005-09. Long started as a summer intern in '05 before being hired full-time as an assistant. Along with the daily care for players, he assisted in rehabilitation, treatment, and

the hiring of training camp interns. Before joining the Browns staff, Long attended the Master's program at Auburn University (2003-05) and served as a graduate assistant. From 2001-02, Long was a summer intern for the Falcons training staff before making his first stop in Cleveland. He attended the University of South Carolina as an undergraduate and earned his degree in Science Physical Education with a minor in Athletic Training.



ARI COWEN

Assistant Athletic Trainer

Ari Cowen is entering his third season with the Atlanta Falcons; his first as an assistant athletic trainer after serving as a seasonal intern in 2017. He graduated with an undergraduate degree from Penn State University (2014) where he worked with the football program

and spent the 2013 summer as an intern with the Chicago Bears. Following his undergraduate degree, Cowen completed his Master's Degree at the University of South Carolina (2017) where he served as a graduate assistant for the football team.



JAMAL RANDALL

Assistant Athletic Trainer/Physical Th<u>erapist</u>

Jamal Randall is entering his third season with the Atlanta Falcons as Physical Therapist and Assistant Athletic Trainer. He graduated with a B.S. in Athletic Training from the University of Mobile. Randall also earned a Doctor of Physical Therapy degree from Alabam State University. His past work experiences include summer internships with the Cleveland Browns, adjunct athletic training faculty at the University of Mobile and outpatient manual physical therapist. Randall's certification includes certified athletic trainer (ATC) and board-certified clinical specialist in orthopedic physical therapy (OCS) via the American Physical Therapy Association.



STEVEN BENJAMIN

Sports Registered Dietitian

Steven Benjamin is in his second NFL season and first as the Sports Registered Dietitian for the Atlanta Falcons.

Prior to Atlanta, Benjamin spent the 2019 season as the nutrition assistant for the Jacksonville Jaguars. He also served as the Performance Nutrition Student Assistant at Clemson University (2017-18), the Emergency Department Technician at the Medical University of South Carolina (2016) and as the Performance Coach

and Director of Sports Nutrition at Pro Performance Athletics in Charleston, S.C. (2014-16).

Benjamin earned a Bachelor of Science degree in Education and Human Ecology from Ohio State University in 2013. He also earned a Master's degree in Food, Nutrition and Culinary Sciences from Clemson University in 2018, and participated in an Accreditation Council for Education in Nutrition and Dietetics (ACEND) internship at the University of Houston from 2018-19.



DAVID BASSITY

Vice President of Football Communications

David Bassity joins the Falcons integrated content and storytelling team from the athletic department at the University of Houston, where he most recently served as Senior Associate Athletic Director for Communications and Digital focusing on football while providing oversight of Houston's entire sports portfolio. Over the last seven years, Bassity has overseen the communications, video and graphic design departments, along with all digital platforms for Houston's 17 intercollegiate teams. During his time with Houston, he ran point on the 2017 Ed Oliver campaign resulting in Houston's first studentathlet to win the Outland Trophy. As a result, Oliver was named a finalist for the Nagurski Trophy in addition to his All-America honors. He also served as sport administrator for both the football and women's golf programs, providing oversight for non-conference scheduling, head coach evaluations, budget, roster management, compliance and assisting in coaching searches.

Prior to his time with Houston, Bassity spent five years as the Assistant Director of Communications for the Oklahoma athletic department, working primarily with the Sooners football program. He has also served as an NFL sideline producer with Westwood One, a national radio carrier of the NFL, for over a decade. While with Oklahoma, he promoted a Sooner team that appeared in five bowls, including three BCS bowls and the 2008 national championship game. In addition, he helped lead the Heisman Trophy campaign for 2008 recipient Sam Bradford and worked closely with seven other national award finalists. He has also gathered additional experience with the Professional Bowlers Association and the NBA's Oklahoma

City Thunder game staff and has received numerous awards across media relations and digital media.

In his new role, Bassity will serve as the day-to-day communications liaison for Falcons leadership and players, including head coach Dan Quinn and general manager Thomas Dimitroff. His work with players and coaches, passion for the sport of football, and creative approach to content and storytelling will allow him to play a key role in building, enhancing and protecting the reputation of the Atlanta Falcons brand and football team while building important relationships with both local and national media.

"David's leadership approach and experience in both communications and digital, combined with his understanding of the critical role content plays in connecting teams to fans, stood out in our search and we're thrilled to have him join the Atlanta Falcons," said Shaw Parker. "His passion for football, personal values and track record of developing high-functioning teams and individuals will be a great asset as we continue to integrate all of the marketing disciplines within our club."

A native of Chickasha, Oklahoma, Bassity earned his bachelor's degree in public relations from the University of Oklahoma and will relocate to Atlanta with his wife, Alison.




MATT HALEY

Manager of Football Communications

Matt Haley has served as the Atlanta Falcons football communications manager for the past four seasons. He is responsible for managing media availability and assisting with strategy as well as editing publications. Haley spearheaded the implementation of the club's revamped online media guide through NFLOMG and instituted the use of Adobe Spark for content creation.

He joined the Falcons as football communications coordinator in 2010 after spending the 2009 season as an intern with the Philadelphia Eagles. Prior to his time in Philadelphia, Haley spent two seasons as an intern with the New England Patriots. He graduated from Keene State College in 2006 before earning his Master's in Sports Management at Endicott College.




GABY MORAN

Football Communications
Coordinator

Gaby Moran joined the Atlanta Falcons in 2018. Her vast array of responsibilities includes coordinating player interviews, developing publications, and statistical research, while also working to further the Falcons community initiatives by actively pitching stories. Moran

also assists in maintaining the Falcons online media guide. She arrived in Atlanta after two years with the Jacksonville Jaguars. Prior to that, Moran spent seasons as an intern with the New York Giants and Denver Broncos. She graduated from the University of Texas at Austin with a degree in public relations.



JOHN DEIGHTON

Football Communications Coordinator

John Deighton is in his first season as Football Communications Coordinator for the Atlanta Falcons. He spent the previous season as the Football Communications Assistant at the NFL League Office where he authored weekly football communication releases and assisted in overseeing media operations for league events including

the 2020 Pro Bowl, Super Bowl LIV and the NFL Scouting Combine. Prior to his time at the NFL League Office, Deighton served as an intern for the Houston Texans and Cleveland Browns. He graduated from the University of Missouri's School of Journalism with a degree in strategic communication.

VETERAN PLAYERS

2020 ATLANTA FALCONS MEDIA GUIDE

CAREER

- In five seasons, has played in 65 games with 64 starts while totaling 313 tackles (225 solo), one sack, nine interceptions and 21 passes defensed.
- » Started in all 16 games, totaling 84 tackles (53 solo), four tackles for loss and two interceptions in 2019.
- In 2017, posted 54 tackles (38 solo) with one interception, one tackle for loss, and one pass defense while starting 15 games at safety.
- » Notched five tackles and one forced fumble in two postseason games.
- » Started all 16 games at safety, totaling 90 tackles (61 solo) with two interceptions and three passes defensed in 2017. Notched 14 tackles (six solo) with two interceptions during the postseason in Atlanta's run to Super Bowl LI.
- Made the switch from cornerback to safety during the 2015 offseason. Played in 15 games with 14 starts in his first year on the active roster.
- Played in 15 games with 14 starts in 2015. Totaled 68 tackles (59 solo) with three interceptions, one sack, one fumble recovery, and five passes defensed.
- Made his first NFL start vs. Philadelphia (9/14/15). Recorded seven tackles (five solo) and grabbed his first career interception, picking off QB Sam Bradford with 1:17 remaining in the game to secure a 26-24 Falcons win.
- » Spent the 2014 season as a member of the Falcons practice squad.

COLLEGE

» Earned All-Big 10 honors all four years at Purdue and

- finished his career as the Boilermakers' record holder with four interception returns for touchdowns, 13 interceptions and 263 total tackles.
- Led the Boilermakers with six interceptions during his senior season in 2013 while adding 53 tackles (42 solo), with four tackles for loss, and 12 passes defensed.
- Started 11 games as a junior in 2012, earning All-Big 10 honors after posting 46 tackles, (43 solo), four tackles for loss, one sack, one interception, four passes broken up, and one forced fumble.
- Tallied 81 total tackles (62 solo), three tackles for loss, and a team-high three interceptions as a sophomore in 2011.
- Started 12 games as a true freshman, earning second-team Freshman All-America honors from Scout.com and was named a Second-team All-Big 10 selection. Tied for third on the team with 83 total tackles (56 solo), 3.5 tackles for loss, one sack, and a team-high three interceptions during his first season at Purdue in 2010.
- Returned a pair of interceptions for touchdowns as a freshman in games, vs. Michigan (94 yards) and at No. 11 Michigan State (35 yards), while leading the Big 10 Conference with 129 total interception return yards.

PERSONAL

- » Attended Mainland (Daytona Beach, Fla.) High School where he was a first-team Daytona Beach News Journal All-Area selection as senior after posting 64 tackles and two interceptions. Also played soccer and participated in track and field.
- » Majored in general health sciences at Purdue. Is a student of football as he enjoys training, studying film, and lifting weights.

IN THE COMMUNITY

Giving Back

- » As a founding member of the Falcons' Social Justice Committee, Allen has been a driving force behind the committee, which is dedicated to addressing social justice issues within the Atlanta community.
- » In 2019, Allen was among the Falcons players who traveled to West Point Military Academy to participate in military-based leadership training.
- In the past year, Allen visited the Atlanta Youth Detention Center and engaged in small-group conversations regarding respect, perseverance and translating teamwork attributes on the field into society with 15 teens/young adults currently serving time in the detention center.
- » Allen also visited the Metro Reentry Facility in Atlanta, spending time with 30 current inmates serving time and also with alumni of the program who have been released from prison and are currently employed.
- » Last year, Allen participated in a panel on social justice issues at the Bryan Stevenson Film Series presented by the Arthur M. Blank Family Foundation in Atlanta and participated in two private Just Mercy Film Screenings where he participated in a panel discussion on social justice and reform with both groups.

Honors

» In 2019, Allen was named the Atlanta Falcons nominee for the Walter Payton NFL Man of the Year Award, which recognizes an NFL player for outstanding community service activities off the field, as well as excellence on the field

TRANSACTIONS

- » Selected as a fifth-round (147th overall) draft choice by Atlanta in 2014.
- » Agreed to terms on a three-year contract extension on August 6, 2018
- » Placed on Injured Reserve on September 25, 2018.

RICARDO ALLEN'S NFL REGULAR SEASON DEFENSIVE STATISTICS

							TA	CKLES	5			IN	TERC	EPT	ION:	5	FL	JMB	LES			ST			MI	SC
DATE	TEAM	GP	GS	TK	S	Α	TFL	YDS	SK	YDS	QBH	NO	YDS	LG	TD	PD	FF	FR	YDS	ΤK	S	Α	FF	FR	S	Α
2019	Falcons	16	16	84	53	31	4	7	0.0	0.0	0	2	29	27	0	8	0	0	0	1	1	0	0	0	0	0
2018	Falcons	3	3	17	14	3	0	0	0.0	0.0	0	1	28	28	0	3	0	0	0	0	0	0	0	0	0	0
2017	Falcons	15	15	54	38	16	1	2	0.0	0.0	0	1	4	4	0	2	0	0	0	0	0	0	0	0	0	0
2016	Falcons	16	16	90	61	29	0	0	0.0	0.0	0	2	3	3	0	3	0	0	0	0	0	0	0	0	0	0
2015	Falcons	15	14	68	59	9	0	0	1.0	0.0	1	3	13	13	0	5	0	1	0	1	1	0	0	0	0	0
2014	Falcons	0	0	0	0	0	0	0	0.0	0.0	0	0	0	0	0	0	0	0	0	0	0	0	0	0	0	0
NFL TC	TALS	65	64	313	225	88	5	9	1.0	0.0	1	9	77	28	0	21	0	1	0	2	2	0	0	0	0	0

RICARDO ALLEN'S NFL POSTSEASON DEFENSIVE STATISTICS

	_	_	_				Т	ACKI	FS			IN	ITERC	FPT	ION	S	FI	IMB	LES			ST			MI	SC
DATE	TEAM	GP	GS	ΤK	S	Α	_			YDS	QBH						_			ΤK	S	Α	FF	FR	_	
2017	Falcons	2	2	5	5	0	0	0	0.0	0.0	0	0	0	0	0	0	1	0	0	0	0	0	0	0	0	0
2016	Falcons	3	3	14	6	8	0	0	0.0	0.0	0	2	45	45	0	2	0	0	0	0	0	0	0	0	0	0
NFL TO	OTALS	5	5	19	11	8	0	0	0.0	0.0	0	2	45	45	0	2	1	0	0	0	0	0	0	0	0	0

RICARDO ALLEN'S SINGLE-GAME HIGHS: DEFENSIVE

Total Tackles 10 vs. Minnesota Vikings, Dec 03, 2017 9 vs. Tampa Bay Buccaneers, Nov 24, 2019

8 at Houston Texans, Oct 06, 2019

...3 more at 8.

Sacks 1.0 vs. Tampa Bay Buccaneers, Nov 01, 2015
Passes Defensed 3 at Carolina Panthers, Nov 17, 2019
2 at Tampa Bay Buccaneers, Dec 29, 2019

2 vs. Carolina Panthers, Sep 16, 2018

Fumble Recoveries 1 at Tampa Bay Buccaneers, Dec 06, 2015

Tackles For Loss 1 vs. Carolina Panthers, Dec 08, 2019

1 vs. Tampa Bay Buccaneers, Nov 24, 2019

...3 more at 1.

Interceptions 1 at Tampa Bay Buccaneers, Dec 29,

1 at Carolina Panthers, Nov 17, 2019

...7 more at 1.

Interception Return Yards 28 vs. Carolina Panthers, Sep 16, 2018

27 at Tampa Bay Buccaneers, Dec 29, 2019

13 vs. Indianapolis Colts, Nov 22, 2015

Special Teams Tackles 1 at Minnesota Vikings, Sep 08, 2019

1 at New Orleans Saints, Oct 15, 2015

RICARDO ALLEN'S SINGLE-GAME HIGHS - POSTSEASON: DEFENSIVE

Total Tackles 7 vs. New England Patriots, Feb 05, 2017 **Interceptions** 5 vs. Green Bay Packers, Jan 22, 2017

4 at Philadelphia Eagles, Jan 13, 2018

Passes Defensed 1 vs. Green Bay Packers, Jan 22, 2017 1 vs. Seattle Seahawks, Jan 14, 2017

Forced Fumbles 1 at Philadelphia Eagles, Jan 13, 2018

nterceptions 1 vs. Green Bay Packers, Jan 22, 2017 1 vs. Seattle Seahawks, Jan 14, 2017

Interception Return Yards 45 vs. Seattle Seahawks, Jan 14, 2017

RICARDO ALLEN'S 2019 GXG REGULAR SEASON STATISTICS (FALCONS)

					TA	ACKLE	ES			INT	ERCI	EPTI	ON:	S	FU	MBLES	5	ST			MIS	C		
DATE	OPPONENT	P/S	TK	S	A SK	YDS	TFL `	YDS Ç)BH	NO ,	YDS	LG	TD	PD	FF	FR YD	S	TK S A	FF	FR	S	Α	W/L	SCORE
09/08	at Vikings	S	3	3	0.0	0.0	0	0	0	0	0	0	0	0	0	0	0	1 1 0	0	0	0	0	L	12-28
09/15	Eagles	S	4	4	0.0	0.0	0	0	0	0	0	0	0	1	0	0	0	000	0	0	0	0	W	24-20
09/22	at Colts	S	7	5	2 0.0	0.0	0	0	0	0	0	0	0	0	0	0	0	000	0	0	0	0	L	24-27
09/29	Titans	S	7	2	5 0.0	0.0	1	3	0	0	0	0	0	0	0	0	0	000	0	0	0	0	L	10-24
10/06	at Texans	S	8	5	3 0.0	0.0	0	0	0	0	0	0	0	0	0	0	0	000	0	0	0	0	L	32-53
10/13	at Cardinals	S	5	2	3 0.0	0.0	0	0	0	0	0	0	0	0	0	0	0	000	0	0	0	0	L	33-34
10/20	Rams	S	4	4	0.0	0.0	0	0	0	0	0	0	0	1	0	0	0	000	0	0	0	0	L	10-37
10/27	Seahawks	S	5	4	1 0.0	0.0	1	1	0	0	0	0	0	0	0	0	0	000	0	0	0	0	L	20-27
11/10	at Saints	S	5	3	2 0.0	0.0	0	0	0	0	0	0	0	0	0	0	0	000	0	0	0	0	W	26-9
11/17	at Panthers	S	6	4	2 0.0	0.0	0	0	0	1	2	2	0	3	0	0	0	000	0	0	0	0	W	29-3
11/24	Buccaneers	S	9	3	6 0.0	0.0	1	2	0	0	0	0	0	1	0	0	0	000	0	0	0	0	L	22-35
11/28	Saints	S	5	3	2 0.0	0.0	0	0	0	0	0	0	0	0	0	0	0	000	0	0	0	0	L	18-26
12/08	Panthers	S	6	5	1 0.0	0.0	1	1	0	0	0	0	0	0	0	0	0	000	0	0	0	0	W	40-20
12/15	at 49ers	S	2	1	1 0.0	0.0	0	0	0	0	0	0	0	0	0	0	0	000	0	0	0	0	W	29-22
12/22	Jaguars	S	5	2	3 0.0	0.0	0	0	0	0	0	0	0	0	0	0	0	000	0	0	0	0	W	24-12
12/29	at Buccaneers	S	3	3	0.0	0.0	0	0	0	1	27	27	0	2	0	0	0	000	0	0	0	0	W	28-22+
2019 T	OTALS	16-16	84	53	31 0 0	0.0	Δ	7	٥	2	29	27	0	R	0	0	oΪ	1 1 0	٥	Ω	٥	O	7-9	

^{+ -} Overtime

RICARDO ALLEN'S 2018 GXG REGULAR SEASON STATISTICS (FALCONS)

					T.	ACKLI	ES		IN	TERC	EPTI	ION:	S	FUI	MBL	ES.		ST	-		MIS	SC		
DATE	OPPONENT	P/S	TK	S	A SK	YDS	TFL Y	/DS QB	н ио	YDS	LG	TD	PD	FF I	FR \	/DS	ΤK	S A	FF	FR	S	Α	W/L	SCORE
09/06	at Eagles	S	5	4	1 0.0	0.0	0	0	0 0	0	0	0	1	0	0	0	0	0 0	0	0	0	0	L	12-18
09/16	Panthers	S	5	5	0.0	0.0	0	0	0 1	28	28	0	2	0	0	0	0	0 0	0	0	0	0	W	31-24
09/23	Saints	S	7	5	2 0.0	0.0	0	0	0 0	0	0	0	0	0	0	0	0	0 0	0	0	0	0	L	37-43+
09/30	Bengals								INJ	URED	RES	ERV	Έ										L	36-37
10/07	at Steelers								INJ	URED	RES	ERV	Έ										L	17-41
10/14	Buccaneers								INJ	URED	RES	ERV	Έ										W	34-29
10/22	Giants								INJ	URED	RES	ERV	Έ										W	23-20
11/04	at Washington								INJ	URED	RES	ERV	Έ										W	38-14
11/11	at Browns								INJ	URED	RES	ERV	Έ										L	16-28
11/18	Cowboys								INJ	URED	RES	ERV	Έ										L	19-22
11/22	at Saints								INJ	URED	RES	ERV	Έ										L	17-31
12/02	Ravens								INJ	URED	RES	ERV	Έ										L	16-26
12/09	at Packers								INJ	URED	RES	ERV	Έ										L	20-34
12/16	Cardinals								INJ	URED	RES	ERV	Έ										W	40-14
12/23	at Panthers								INJ	URED	RES	ERV	Έ										W	24-10
12/30	at Buccaneers								INJ	URED	RES	ERV	Έ										W	34-32
2018 T	OTALS	3-3	17	14	3 0 0	0.0	Λ	Λ	Λ 1	28	20	0	2	\cap	\cap		Λ	0 0	_	Λ	Λ	Δ	7-9	

^{+ -} Overtime

	RICARI)O AI	LLE	N'	S 20	17 G	XG	RE	GU	LAR	SE	A	50	N	ST	ATI	IS 1	TICS	(F/	AL	CO	IN:	5)	
					TA	CKLE	S			INTI	ERCE	PTI	ON:	S	FU	MBLE	ES	ST			MIS	SC		
DATE	OPPONENT	P/S	ΤK	S	A SK	YDS [*]	TFL '	YDS (QBH	NO Y	′DS I	LG	TD	PD	FF	FR Y	DS	TK S A	FF	FR	S	Α	W/L	SCORE
09/10	at Bears	S	3	3	0.0	0.0	0	0	0	0	0	0	0	0	0	0	0	0 0 0	0	0	0	0	W	23-17
09/17	Packers	S	6	4	2 0.0	0.0	0	0	0	0	0	0	0	0	0	0	0	0 0 0	0	0	0	0	W	34-23
09/24	at Lions	S	3	2	1 0.0	0.0	0	0	0	0	0	0	0	0	0	0	0	000	0	0	0	0	W	30-26
10/01	Bills									I١	NAC ⁻	TIVE	Ξ										L	17-23
10/15	Dolphins	S	7	7	0.0	0.0	0	0	0	0	0	0	0	0	0	0	0	000	0	0	0	0	L	17-20
10/22	at Patriots	S	6	3	3 0.0	0.0	0	0	0	0	0	0	0	0	0	0	0	000	0	0	0	0	L	7-23
10/29	at Jets	S	2	2	0.0	0.0	0	0	0	0	0	0	0	0	0	0	0	000	0	0	0	0	W	25-20
11/05	at Panthers	S	1	0	1 0.0	0.0	0	0	0	0	0	0	0	0	0	0	0	000	0	0	0	0	L	17-20
11/12	Cowboys	S	2	2	0.0	0.0	0	0	0	0	0	0	0	0	0	0	0	000	0	0	0	0	W	27-7
11/20	at Seahawks	S	0	0	0.0	0.0	0	0	0	0	0	0	0	0	0	0	0	000	0	0	0	0	W	34-31
11/26	Buccaneers	S	6	3	3 0.0	0.0	0	0	0	0	0	0	0	1	0	0	0	000	0	0	0	0	W	34-20
12/03	Vikings	S	10	8	2 0.0	0.0	1	2	0	0	0	0	0	0	0	0	0	0 0 0	0	0	0	0	L	9-14
12/07	Saints	S	4	3	1 0.0	0.0	0	0	0	0	0	0	0	0	0	0	0	000	0	0	0	0	W	20-17
12/18	at Buccaneers	S	1	0	1 0.0	0.0	0	0	0	0	0	0	0	0	0	0	0	000	0	0	0	0	W	24-21
12/24	at Saints	S	1	1	0.0	0.0	0	0	0	0	0	0	0	0	0	0	0	0 0 0	0	0	0	0	L	13-23
12/31	Panthers	S	2	0	2 0.0	0.0	0	0	0	1	4	4	0	1	0	0	0	000	0	0	0	0	W	22-10

	RICA	RDO	ALL	.EN	1'5	20	17	GXC	PO	ST	SE <i>F</i>	150	אנ	51	ΓA	Ш	Ш	CS	(F	AL	CO	IN	5)		
					Т	ACKL	.ES			IN	TERC	EPTI	ION	S	FU	MB	LES		ST			MIS	SC.		
DATE	OPPONENT	P/S	TK S	A	SK	YDS	TFL	YDS	QBH	NO	YDS	LG	TD	PD	FF	FR	YDS	ΤK	S A	FF	FR	S	Α	W/L	SCORE
01/06	at Rams	S	1.1	1 0	0.0	0.0	0	0	0	0	0	0	0	0	0	0	0	0	0 0	0	0	0	0	W	26-13
01/13	at Eagles	S	4 4	0	0.0	0.0	0	0	0	0	0	0	0	0	1	0	0	0	0 0	0	0	0	0	L	10-15
2017 T	OTALS	2-2	5 5	0	0.0	0.0	0	0	0	0	0	0	0	0	1	0	0	0	0 0	0	0	0	0	1-1	

CARFER

- Has seen action in 117 games with 66 starts, 233 tackles (156 solo), 38 tackles for loss and 20.5 sacks.
- Saw action in 15 games with five starts, posting 26 tackles (14 solo), four tackles for loss and two quarterback hits in 2019.
- » Logged first forced fumble of the season, sixth of his career in week 13 at Oakland (12/1/18).
- Has a career-high 6.5 sacks in 2018 and 20.0 sacks (-113.0) yards for his career.
- Has appeared in four postseason games, seeing action on defense and special teams, recording five tackles (three solo), 2.0 sacks (both in the 2015 game against Houston), two forced fumbles and one pass defended.
- Joined Kansas City as the second of two third-round picks in the 2011 NFL Draft.
- Made his initial NFL start at right defensive end vs. Baltimore (10/7/12), filling in for an injured DE Glenn Dorsey.

COLLEGE

- Played in 50 games with 27 starts for Miami (19 at left defensive end, five at left defensive tackle and three at right defensive end).
- » Recorded 103 tackles (55 solo) with 19.0 sacks (-146.0 yards) and 31.0 tackles for loss (-183.0 yards).
- » Also had two forced fumbles, three passes defensed and

- 18 quarterback pressures ... Two-time All-Atlantic Coast
- » An All-ACC second-team selection after leading Miami with 7.0 sacks (-34.0 yards) and forced three quarterback pressures as a senior.
- » Flected defensive captain for the Hurricanes.
- Searned the team's Strength Training Athlete of the Year award his final two seasons.
- » Recorded a career-high 3.5 sacks vs. North Carolina to earn ACC Defensive Lineman of the Week honors.

PERSONAL

- » Played linebacker and fullback at McIntosh County Academy in Darien, Ga.
- >> Grew up in the historic Hog Hammock community on Sapelo Island, Ga., a state-protected village off of the Georgia coast that can only be reached by airplane or boat, with a ferry covering the seven-mile, 20-minute trip. The island covers 434 acres and has a population of 70 citizens. Bailey rode the ferry daily to the mainland on his way to school.
- Was honored with "Allen Bailey Day" in Hog Hammock on April 7, 2012 on Sapelo Island.
- » Ranked in the Tampa Tribune "Best of the South" and the Atlanta Journal-Constitution "Super Southern 100.
- » Member of Allen Wallace's PrepStar 100 team.
- » Majored in communications.

IN THE COMMUNITY

Giving Back

- » In December of 2019, Bailey hosted a surprise holiday shopping spree for children in need in Brunswick, Ga.
- » Bailey also participated in Falcons Feast where the Falcons offensive and defensive lines personally funded turkeys to be distributed to more than 800 families in need in the City of Atlanta at Thanksgiving.
- » As part of Hometown Huddle, Bailed visited Children's Healthcare of Atlanta Egleston, where players went on room-to-room visits interaction with patients and their families.

TRANSACTIONS

- » Originally entered the NFL as the second of two third-round picks (86th overall) in the 2011 NFL Draft.
- » Signed with the Atlanta Falcons on July 23, 2019.

		ALLEN E	BAILE	Y'S	N	FL	RE	GUL	AR	SEA	SON	D	EFE	15	IVE	S	TA	TI	STI	CS						
							TA	ACKLE	S				ITERC	EPT	ION	S	FL	JMB	LES			ST			MI:	SC
DATE	TEAM	GP	GS	TK	S	Α	TFL	YDS	SK	YDS	QBH	NO	YDS	LG	TD	PD	FF	FR	YDS	ΤK	S	Α	FF	FR	S	Α
2019	Falcons	15	5	26	14	12	4	25	1.0	11.0	2	0	0	0	0	0	0	0	0	0	0	0	0	0	0	0
2018	Chiefs	16	13	38	27	11	5	28	6.0	32.0	10	0	0	0	0	0	2	4	2	0	0	0	0	0	0	0
2017	Chiefs	14	13	38	21	17	6	18	2.0	8.0	2	0	0	0	0	0	0	0	0	0	0	0	0	0	0	0
2016	Chiefs	5	5	7	5	2	1	2	0.0	0.0	0	0	0	0	0	0	0	0	0	0	0	0	0	0	0	0
2015	Chiefs	12	12	38	26	12	7	21	4.5	22.0	8	0	0	0	0	0	2	1	0	0	0	0	0	0	0	0
2014	Chiefs	14	14	41	27	14	10	38	5.0	32.0	8	0	0	0	0	2	0	0	0	0	0	0	0	0	0	0
2013	Chiefs	15	3	30	25	5	1	8	1.0	8.0	2	0	0	0	0	2	0	0	0	0	0	0	0	0	0	0
2012	Chiefs	10	1	5	3	2	0	0	0.0	0.0	0	0	0	0	0	0	0	1	1	0	0	0	0	0	0	0
2011	Chiefs	16	0	10	8	2	4	0	1.0	9.0	3	0	0	0	0	2	0	1	0	0	0	0	0	0	0	0
NFL TO	TALS	117	66	233	156	77	38	140	20.5	122.0	35	0	0	0	0	6	4	7	3	0	0	0	0	0	0	0

ALLEN BAILEY'S NFL POSTSEASON DEFENSIVE STATISTICS

							Т	ACKL	ES			IN	NTERC	EPT	ION:	S	FL	JMB	LES			ST			MI:	SC
DATE	TEAM	GP	GS	TK	S	Α	TFL	YDS	SK	YDS	QBH	NO	YDS	LG	TD	PD	FF	FR	YDS	ΤK	S	Α	FF	FR	S	Α
2018	Chiefs	2	2	5	1	4	0	0	0.0	0.0	0	0	0	0	0	0	0	0	0	0	0	0	0	0	0	0
2017	Chiefs	1	1	1	0	1	0	0	0.0	0.0	0	0	0	0	0	0	0	0	0	0	0	0	0	0	0	0
2016	Chiefs	0	0	0	0	0	0	0	0.0	0.0	0	0	0	0	0	0	0	0	0	0	0	0	0	0	0	0
2015	Chiefs	2	2	4	3	1	0	0	2.0	17.0	0	0	0	0	0	0	2	0	0	0	0	0	0	0	0	0
2013	Chiefs	1	0	0	0	0	0	0	0.0	0.0	0	0	0	0	0	1	0	0	0	0	0	0	0	0	0	0
NFL TO	TALS	6	5	10	4	6	0	0	2.0	17.0	0	0	0	0	0	1	2	0	0	0	0	0	0	0	0	0

ALLEN BAILEY'S SINGLE-GAME HIGHS: DEFENSIVE

Total Tackles 9 at San Diego Chargers, Dec 29, 2013

8 at Minnesota Vikings, Oct 18, 2015 8 at Buffalo Bills, Nov 09, 2014

Sacks 2.0 at Houston Texans, Sep 13, 2015 1.5 vs. Chicago Bears, Oct 11, 2015 1.5 vs. St. Louis Rams, Oct 26, 2014

...1 more at 1.5.

Passes Defensed 1 at Pittsburgh Steelers, Dec 21, 2014

1 at Miami Dolphins, Sep 21, 2014 ...4 more at 1.

Forced Fumbles 1 vs. Oakland Raiders, Dec 30, 2018

1 at Oakland Raiders, Dec 02, 2018

...2 more at 1.

Fumble Recoveries 2 at Los Angeles Rams, Nov 19, 2018 1 vs. Oakland Raiders, Dec 30, 2018

1 at New England Patriots, Oct 14, 2018

...3 more at 1.

Tackles For Loss 3 at Minnesota Vikings, Oct 18, 2015 3 at Buffalo Bills, Nov 09, 2014

2 vs. San Francisco 49ers, Sep 23, 2018

...1 more at 2.

ALLEN BAILEY'S SINGLE-GAME HIGHS - POSTSEASON: DEFENSIVE

Total Tackles 6 vs. New England Patriots, Jan 20, 2019

4 at Houston Texans, Jan 09, 2016 1 vs. Tennessee Titans, Jan 06, 2018 2.0 at Houston Texans, Jan 09, 2016 Passes Defensed 1 at Indianapolis Colts, Jan 04, 2014 Forced Fumbles 2 at Houston Texans, Jan 09, 2016

ALLEN BAILEY'S 2019 GXG REGULAR SEASON STATISTICS (FALCONS) TACKLES INTERCEPTIONS FUMBLES ST MISC

					17	CILL					LINCL		O14.	_	. 0	VIDEL		31			14113	, –		
DATE	OPPONENT	P/S	ΤK	S	A SK	YDS	TFL	YDS (QBH	NO Y	'DS	LG	TD	PD	FF	FR Y	DS	TK S A	FF	FR	S	Α	W/L	SCORE
09/08	at Vikings	S	5	4	1 0.0	0.0	1	1	0	0	0	0	0	0	0	0	0	0 0 0	0	0	0	0	L	12-28
09/15	Eagles	Р	1	1	0.0	0.0	0	0	0	0	0	0	0	0	0	0	0	000	0	0	0	0	W	24-20
09/22	at Colts	P	2	1	1 0.0	0.0	0	0	1	0	0	0	0	0	0	0	0	000	0	0	0	0	L	24-27
09/29	Titans	S	2	1	1 0.0	0.0	1	1	0	0	0	0	0	0	0	0	0	0 0 0	0	0	0	0	L	10-24
10/06	at Texans	Р	4	1	3 0.0	0.0	0	0	0	0	0	0	0	0	0	0	0	000	0	0	0	0	L	32-53
10/13	at Cardinals	P	1	1	0.0	0.0	0	0	0	0	0	0	0	0	0	0	0	000	0	0	0	0	L	33-34
10/20	Rams	S	1	1	0.0	0.0	0	0	0	0	0	0	0	0	0	0	0	000	0	0	0	0	L	10-37
10/27	Seahawks	S	2	0	2 0.0	0.0	0	0	0	0	0	0	0	0	0	0	0	0 0 0	0	0	0	0	L	20-27
11/10	at Saints	Р	0	0	0.0	0.0	0	0	0	0	0	0	0	0	0	0	0	0 0 0	0	0	0	0	W	26-9
11/17	at Panthers	P	2	1	1 1.0	11.0	1	11	1	0	0	0	0	0	0	0	0	0 0 0	0	0	0	0	W	29-3
11/24	Buccaneers	S	3	1	2 0.0	0.0	0	0	0	0	0	0	0	0	0	0	0	0 0 0	0	0	0	0	L	22-35
11/28	Saints	P	0	0	0.0	0.0	0	0	0	0	0	0	0	0	0	0	0	0 0 0	0	0	0	0	L	18-26
12/08	Panthers	Р	1	1	0.0	0.0	1	12	0	0	0	0	0	0	0	0	0	0 0 0	0	0	0	0	W	40-20
12/15	at 49ers									11	VAC	TIVI	Ξ										W	29-22
12/22	Jaguars	Р	1	1	0.0	0.0	0	0	0	0	0	0	0	0	0	0	0	000	0	0	0	0	W	24-12
12/29	at Buccaneers	Р	1	0	1 0.0	0.0	0	0	0	0	0	0	0	0	0	0	0	0 0 0	0	0	0	0	W	28-22+
2019 T	OTALS	15-5	26	14	12 1.0	11.0	4	25	2	0	0	0	0	0	0	0	0	000	0	0	0	0	7-9	

⁻ Overtime

Sacks

ALLEN BAILEY'S 2018 GXG REGULAR SEASON STATISTICS (CHIEFS)

					TA	ACKLE	ES			INT	ERCE	PTI	ON:	S	FU	MBLES		ST			MIS	SC.		
DATE	OPPONENT	P/S	TK	S A	SK	YDS	TFL	YDS (QBH	NO)	/DS	LG	TD	PD	FF	FR YD	ĮΤ	KSA	FF	FR	S	Α	W/L	SCORE
09/09	at Chargers	S	0	0 0 (0.0	0.0	0	0	1	0	0	0	0	0	0	0 ()	0 0 0	0	0	0	0	W	38-28
09/16	at Steelers	Р	2	2 0	1.0	10.0	1	10	1	0	0	0	0	0	0	0 ()	0 0 0	0	0	0	0	W	42-37
09/23	49ers	S	4	3 1	1.0	8.0	2	9	1	0	0	0	0	0	0	0 ()	0 0 0	0	0	0	0	W	38-27
10/01	at Broncos	S	1	1 0	1.0	0.0	0	0	1	0	0	0	0	0	0	0 ()	0 0 0	0	0	0	0	W	27-23
10/07	Jaguars	S	2	2 0	1.0	5.0	0	0	2	0	0	0	0	0	0	0 ()	0 0 0	0	0	0	0	W	30-14
10/14	at Patriots	S	3	2 1	0.0	0.0	0	0	0	0	0	0	0	0	0	1 ()	0 0 0	0	0	0	0	L	40-43
10/21	Bengals	Р	2	1.10	0.0	0.0	0	0	0	0	0	0	0	0	0	0 ()	0 0 0	0	0	0	0	W	45-10
10/28	Broncos	S	0	0 0	0.0	0.0	0	0	0	0	0	0	0	0	0	0 ()	0 0 0	0	0	0	0	W	30-23
11/04	at Browns	S	4	2 2 (0.0	0.0	0	0	0	0	0	0	0	0	0	0 ()	0 0 0	0	0	0	0	W	37-21
11/11	Cardinals	S	2	2 0	1.0	8.0	1	8	2	0	0	0	0	0	0	0 ()	0 0 0	0	0	0	0	W	26-14
11/19	at Rams	S	1	1 0	1.0	1.0	0	0	1	0	0	0	0	0	0	2	2	0 0 0	0	0	0	0	L	51-54
12/02	at Raiders	Р	6	4 2 (0.0	0.0	1	1	0	0	0	0	0	0	1	0 ()	0 0 0	0	0	0	0	W	40-33
12/09	Ravens	S	4	3 1 (0.0	0.0	0	0	0	0	0	0	0	0	0	0 ()	0 0 0	0	0	0	0	W	27-24+
12/13	Chargers	S	3	2 1	0.0	0.0	0	0	0	0	0	0	0	0	0	0 ()	0 0 0	0	0	0	0	L	28-29
12/23	at Seahawks	S	1	0 1	0.0	0.0	0	0	0	0	0	0	0	0	0	0 ()	0 0 0	0	0	0	0	L	31-38
12/30	Raiders	S	3	2 1	0.0	0.0	0	0	1	0	0	0	0	0	1	1 ()	0 0 0	0	0	0	0	W	35-3
2∩18 T	OTALS	16-13	20	27 11	4 N	22 N	5	28	10	Ω	Λ	Λ	Λ	Λ	2	4		$\cap \cap \cap$	0		Λ		12-4	

^{+ -} Overtime

	ALLE	N BA	ILE	Y	S 20	17 (GX(G RI	EGU	LAI	R S	EΑ	50	N	5 1	AT	IS'	TICS	(C	Н	ΙE	FS	;)		
					TA	ACKLE	ES			INT	TERCE	PTI	ON	S	FU	MBLE	ES	ST	Г		٨	ΛISO	2		
DATE	OPPONENT	P/S	TK	S	A SK	YDS	TFL	YDS	QBH	NO	YDS	LG	TD	PD	FF	FR Y	DS	TK S A	FF	F	₹	S	Α	W/L	SCORE
09/07	at Patriots	S	6	5	1 1.0	8.0	1	8	1	0	0	0	0	0	0	0	0	0 0 0	0) ()	0	0	W	42-27
09/17	Eagles	S	2	1	1 0.0	0.0	1	2	0	0	0	0	0	0	0	0	0	0 0 0	0) ()	0	0	W	27-20
09/24	at Chargers	S	4	2	2 1.0	0.0	0	0	0	0	0	0	0	0	0	0	0	0 0 0	0) ()	0	0	W	24-10
10/02	Washington	S	1	1	0.0	0.0	0	0	0	0	0	0	0	0	0	0	0	0 0 0	0) ()	0	0	W	29-20
10/08	at Texans	S	3	2	1 0.0	0.0	0	0	0	0	0	0	0	0	0	0	0	0 0 0	0) ()	0	0	W	42-34
10/15	Steelers	S	6	2	4 0.0	0.0	1	2	0	0	0	0	0	0	0	0	0	0 0 0	0) ()	0	0	L	13-19
10/19	at Raiders	S	3	1	2 0.0	0.0	0	0	0	0	0	0	0	0	0	0	0	0 0 0	0) ()	0	0	L	30-31
10/30	Broncos	S	3	2	1 0.0	0.0	1	1	0	0	0	0	0	0	0	0	0	000	0) ()	0	0	W	29-19
11/05	at Cowboys	S	1	1	0.0	0.0	0	0	0	0	0	0	0	0	0	0	0	0 0 0	0) ()	0	0	L	17-28
11/19	at Giants										INAC	TIV	E											L	9-12+
11/26	Bills	P	1	0	1 0.0	0.0	0	0	0	0	0	0	0	0	0	0	0	0 0 0	0) ()	0	0	L	10-16
12/03	at Jets	S	3	1	2 0.0	0.0	1	3	0	0	0	0	0	0	0	0	0	0 0 0	0) ()	0	0	L	31-38
12/10	Raiders	S	0	0	0.0	0.0	0	0	0	0	0	0	0	0	0	0	0	0 0 0	0) ()	0	0	W	26-15
12/16	Chargers	S	2	1	1 0.0	0.0	1	2	1	0	0	0	0	0	0	0	0	0 0 0	0) ()	0	0	W	30-13
12/24	Dolphins	S	3	2	1 0.0	0.0	0	0	0	0	0	0	0	0	0	0	0	0 0 0	0) ()	0	0	W	29-13
12/31	at Broncos							[DID N	OT P	LAY	(NC	N-I	NJU	JRY.)							Т	W	27-24
2017 T	OTALS	14-13	38	21	17 2.0	8.0	6	18	2	0	0	0	0	0	0	0	0	0 0 0	С) (0	0	10-6	

^{+ -} Overtime

LEY'S 2018 GXG POST	

					T.	ACKI	.ES			IN	TERC	PTI	ON:	S	FU	MBI	LES		ST	•		MIS	SC.		
DATE	OPPONENT	P/S	TK S	Α	SK	YDS	TFL	YDS	QBH	NO	YDS	LG	TD	PD	FF	FR '	YDS	ΤK	S A	FF	FR	S	Α	W/L	SCORE
01/12	Colts	S	0.0	0	0.0	0.0	0	0	0	0	0	0	0	0	0	0	0	0	0 0	0	0	0	0	W	31-13
01/20	Patriots	S	5 1	4	0.0	0.0	0	0	0	0	0	0	0	0	0	0	0	0	0 0	0	0	0	0	L	31-37+
2018 T	OTALS	2-2	5 1	4	0.0	0.0	0	0	0	0	0	0	0	0	0	0	0	0	0 0	0	0	0	0	1-1	

^{+ -} Overtime

ALLEN BAILEY'S 2017 GXG POSTSEASON STATISTICS (CI	HIEFS	Л
---	-------	---

				T.	ACKI	.ES			IN	TERC	EPT	ION	S	FU	MB	LES		ST	-		MIS	SC		
DATE OPPONENT	F/S	TK S	Α	SK	YDS	TFL	YDS	QBH	NO	YDS	LG	TD	PD	FF	FR	YDS	ΤK	S A	FF	FR	S	Α	W/L	SCORE
01/06 Titans	S	1 0	1	0.0	0.0	0	0	0	0	0	0	0	0	0	0	0	0	0 0	0	0	0	0	L	21-22
2017 TOTALS	1-1	1 0	1	0.0	0.0	0	0	0	0	0	0	0	0	0	0	0	0	0 0	0	0	0	0	0-1	

CAREER

- » Spent the 2019 season on injured reserve.
- » Spent the 2018 season on the Falcons practice squad.

COLLEGE

- » Played two seasons (2016-17) at Virginia and left as the single-season program leader in passing yards (3,207), completions (298), attempts (298) and total offense (3,144), all of which was done in 2017.
- » Ranks third all-time in the UVA record book with 5,759 career passing yards and 46 career passing touchdowns.
- » Spent 2013-15 at East Carolina where he appeared in three games during the 2014 season.

Was tabbed the starting quarterback for the Pirates heading into the 2015 season before suffering a knee injury during fall camp and missed the entire season.

PERSONAL

- » Attended Island Coast High School (Cape Coral, Fla.) where he earned third-team 6A All-State honors from the Associated Press and first-team All-Area recognition from the Fort Myers News-Press after completing 147-of-236 passes for 2,261 passing yards, including 20 touchdowns, his senior year.
- » Transferred into head coach Joe Bowen's program as a senior from Cape Coral High School.
- » As a junior, totaled 189-of-367 passes for 2,771 yards, 25 touchdowns and seven interceptions at CCHS.
- » Born in Baltimore, Md. before moving to Florida in the third grade.

IN THE COMMUNITY

Giving Back

- » In 2019, Benkert attended the CHOA Prom hosted for patients who cannot leave the Children's Hospital in Egelston to attend their actual prom.
- >> Last year, he also participated in Fashion Play with Big Brothers Big Sisters of Metro Atlanta where players walked in a fashion show with BBBS pairs to help raise money for the local chapter.
- » Benkert also competed against teammate TE Jaeden Graham at the Fox Theater in Are You Smarter Than A KIPPster? to raise money for the KIPP schools.

TRANSACTIONS

- » Signed by the Falcons as a college free agent following the 2018 NFL Draft.
- » Signed to the Falcons practice squad on September 2, 2018.
- Signed by the Falcons to reserve/futures contract on December 31, 2018.

		KURT E	BENKE	RT'S N	IFL REG	ULAR	SEAS	ON PA	SSIN	G STA	TISTI	CS		
DATE	TEAM	GP	GS	ATT.	CMP.	PCT.	YDS	AVG.	TD	INT.	LG	SK	LST	RATE
2019	Falcons	0	0	0	0	0.0	0	0.0	0	0	0	0	0	0.0
2018	Falcons	0	0	0	0	0.0	0	0.0	0	0	0	0	0	0.0
TOTAL	.S	0	0	0	0	0.0	0	0.0	0	0	0	0	0	0.0

KURT RENKERT'S 2019 GYG REGULAR SEASON STATISTICS (FALCONS)

	KUNI	DENK	Eni	3 20		JAU	nEU	ULA	n J	4.61	1K 31	AHE	Шов	LL.	LUU	Kaj	
								SSING						RUSHI			
DATE	OPPONENT	P/S	ATT	CMP	YDS	PCT	Y/A	Y/C	TD I	NT LG	SK/YI	O RAT	E ATT	YDS	LG ⁻	TD W/L	SCORE
09/08	at Vikings							INJ	URED	RESER	VE					L	12-28
09/15	Eagles							INJ	URED	RESER	VE					W	24-20
09/22	at Colts							INJ	URED	RESER	VE					L	24-27
09/29	Titans							INJ	URED	RESER	VE					L	10-24
10/06	at Texans							INJ	URED	RESER	VE					L	32-53
10/13	at Cardinals							INJ	URED	RESER	VE					L	33-34
10/20	Rams							INJ	URED	RESER	VE					L	10-37
10/27	Seahawks							INJ	URED	RESER	VE					L	20-27
11/10	at Saints							INJ	URED	RESER	VE					W	26-9
11/17	at Panthers							INJ	URED	RESER	VE					W	29-3
11/24	Buccaneers							INJ	URED	RESER	VE					L	22-35
11/28	Saints							INJ	URED	RESER	VE					L	18-26
12/08	Panthers							INJ	URED	RESER	VE					W	40-20
12/15	at 49ers							INJ	URED	RESER	VE					W	29-22
12/22	Jaguars							INJ	URED	RESER	VE					W	24-12
12/29	at Buccaneers							INJ	URED	RESER	VE					W	28-22+
2019 T	OTALS	0-0	0	0	0	0.0	0.0	0.0	0	0 0	0/	0.0	0 (0	0	0 7-9	

^{+ -} Overtime

KURT BENKERT'S 2018 GXG REGULAR SEASON STATISTICS (FALCONS)

							PΑ	SSING	ò					F	NHZUS	٧G			
DATE	OPPONENT	P/S	ATT	СМР	YDS	PCT	Y/A	Y/C	TD I	NT L	G SK/\	YD F	ATE	ATT	YDS	LG	TD	W/L	SCORE
09/06	at Eagles							PR	ACTIO	E SQL	JAD							L	12-18
09/16	Panthers							PR	ACTIO	E SQL	JAD							W	31-24
09/23	Saints							PR.	ACTIO	E SQL	JAD							L	37-43+
09/30	Bengals							PR	ACTIO	E SQL	JAD							L	36-37
10/07	at Steelers							PR.	ACTIO	E SQL	JAD							L	17-41
10/14	Buccaneers							PR	ACTIO	E SQL	JAD							W	34-29
10/22	Giants							PR	ACTIO	E SQL	JAD							W	23-20
11/04	at Washington							PR	ACTIO	E SQL	JAD							W	38-14
11/11	at Browns							PR	ACTIO	E SQL	JAD							L	16-28
11/18	Cowboys							PR	ACTIO	E SQL	JAD							L	19-22
11/22	at Saints							PR	ACTIO	E SQL	JAD							L	17-31
12/02	Ravens							PR	ACTIO	CE SQL	JAD							L	16-26
12/09	at Packers							PR	ACTIO	E SQL	JAD							L	20-34
12/16	Cardinals							PR	ACTIO	CE SQL	JAD							W	40-14
12/23	at Panthers							PR.	ACTIO	E SQL	JAD							W	24-10
12/30	at Buccaneers							PR	ACTIO	E SQL	JAD							W	34-32
2018 To	OTALS	0-0	٥	0	Λ	0.0	0.0	0.0	0	0 0) 0	1/0	0.0	0	Λ	٥	Λ	7-9	

^{+ -} Overtime

CAREER

- » Has seen action in nine career games (three starts) with 11 receptions for 91 yards.
- » Spent the 2018 season on the Falcons practice squad; promoted to active roster in October of 2019.

COLLEGE

- » Played in 47 career games at Northern Illinois University posting 83 catches for 972 yards and six touchdowns.
- » His senior year finished third on the team in catches (41)

and second in receiving touchdowns (four), both were career bests. Also returned nine kickoffs for 174 yards (19.3 avg.) his senior year.

PERSONAL

- Attended Cardinal Gibbons High School (Ft. Lauderdale, Fla.) where he posted 22 receptions for 326 yards and seven touchdowns his senior year.
- » Was a member of Cardinal Gibbons' track & field team.
- Son of Anthony and Karen Blake.
- » Majored in psychology.

IN THE COMMUNITY

Giving Back

- » Last year, Blake visited the Metro Reentry Facility in Atlanta, spending time with 30 current inmates serving time and also with alumni of the program who have been released from prison and are currently employed.
- » Prior to a Week 7 matchup against the Cardinals in 2019, Blake was one of several Falcons players to visit Luke Air Force Base in Arizona where players participated in military simulations on base and took part in a meet and greet with service members.
- » As part of the Falcons Huddle for 100 community initiative in 2019, Blake participated in a teacher appreciation visit at the Barack & Michelle Obama Academy where players went room to room visiting with teachers and students.

TRANSACTIONS

- » Signed by the Atlanta Falcons as a college free agent following the 2018 NFL Draft.
- >> Waived by the Falcons on September 1, 2018.
- » Signed to the Falcons practice squad on September 10, 2018. Released on September 25, 2018, later re-signed to the practice squad on December 18, 2018.
- » Signed by the Falcons to reserve/futures contract on December 31, 2018.
- » Promoted to the Falcons active roster on October 23, 2019.

CHRISTIAN BLAKE'S NFL REGULAR SEASON RUSHING/RECEIVING STATISTICS

					RE	CEIVING				RI	USHING		
DATE	TEAM	GP	GS	NO.	YDS	AVG	LG	TD	NO.	YDS.	AVG.	LG	TD
2019	Falcons	9	3	11	91	8.3	13	0	0	0	0.0	0	0
2018	Falcons	0	0	0	0	0.0	0	0	0	0	0.0	0	0
NFL TO	DTALS	9	3	11	91	8.3	13	0	0	0	0.0	0	0

CHRISTIAN BLAKE'S SINGLE-GAME HIGHS: RUSHING/RECEIVING

Receptions 6 vs. New Orleans Saints, Nov 28, 2019

Receiving Yards

2 vs. Tampa Bay Buccaneers, Nov 24, 2019 2 at New Orleans Saints, Nov 10, 2019

57 vs. New Orleans Saints, Nov 28, 2019 16 vs. Tampa Bay Buccaneers, Nov 24, 2019

15 at New Orleans Saints, Nov 10, 2019

Longest Receptions 13 vs. New Orleans Saints, Nov 28, 2019

12 vs. New Orleans Saints, Nov 28, 2019 11 at New Orleans Saints, Nov 10, 2019 All-purpose yards 57 vs. New Orleans Saints, Nov 28, 2019

16 vs. Tampa Bay Buccaneers, Nov 24, 2019 15 at New Orleans Saints, Nov 10, 2019

Special Teams Tackles 1 vs. Carolina Panthers, Dec 08, 2019

CHRISTIAN BLAKE'S 2019 GXG REGULAR SEASON STATISTICS (FALCONS)

DECEIVING

				REC	EIVING				KU:	SHING				
DATE	OPPONENT	P/S	NO	YDS	AVG	LG	TD	NO	YDS	AVG	LG	TD۱	W/L	SCORE
09/08	at Vikings					PR.A	ACTICE S	SQUAD					L	12-28
09/15	Eagles					PR.A	ACTICE S	SQUAD					W	24-20
09/22	at Colts					PR.A	ACTICE S	SQUAD					L	24-27
09/29	Titans					PR.A	ACTICE S	SQUAD					L	10-24
10/06	at Texans					PR.A	ACTICE S	SQUAD					L	32-53
10/13	at Cardinals					PR.A	ACTICE S	SQUAD					L	33-34
10/20	Rams					PR.A	ACTICE S	SQUAD					L	10-37
10/27	Seahawks	Р	0	0	0.0	0	0	0	0	0.0	0	0	L	20-27
11/10	at Saints	Р	2	15	7.5	11	0	0	0	0.0	0	0	W	26-9
11/17	at Panthers	Р	1	3	3.0	3	0	0	0	0.0	0	0	W	29-3
11/24	Buccaneers	Р	2	16	8.0	9	0	0	0	0.0	0	0	L	22-35
11/28	Saints	S	6	57	9.5	13	0	0	0	0.0	0	0	L	18-26
12/08	Panthers	Р	0	0	0.0	0	0	0	0	0.0	0	0	W	40-20
12/15	at 49ers	S	0	0	0.0	0	0	0	0	0.0	0	0	W	29-22
12/22	Jaguars	Р	0	0	0.0	0	0	0	0	0.0	0	0	W	24-12
12/29	at Buccaneers	S	0	0	0.0	0	0	0	0	0.0	0	0	W	28-22+
2019 T	OTALS	9-3	11	91	8.3	13	0	0	0	0.0	0	0	7-9	

+ - Overtime

CHRISTIAN BLAKE'S 2018 GXG REGULAR SEASON STATISTICS (FALCONS)

				REC	EIVING				RU	SHING			
DATE	OPPONENT	P/S	NO	YDS	AVG	LG	TD	NO	YDS	AVG	LG	TD W/	L SCORE
09/16	Panthers					PR.A	ACTICE	SQUAD				W	31-24
09/23	Saints					PR.A	ACTICE	SQUAD				L	37-43+
12/23	at Panthers					PR.A	ACTICE	SQUAD				W	24-10
12/30	at Buccaneers					PR.A	ACTICE	SQUAD				W	34-32
2018 TC	TALS	0-0	0	0	0.0	0	0	0	0	0.0	0	0 3-	

^{+ -} Overtime

CAREER

- Has seen action in 60 regular season games making 47 starts.
- » Appeared in 10 games with nine starts in 2019.
- Started all 16 regular-season games and made his postseason debut at right guard in 2017 with the L.A. Rams helping an offensive line that was a key factor in the Rams leading the league in points per game (29.9).

COLLEGE

» Started all 39 regular season games his final three seasons

with the Cardinals at both right and left tackle.

» Named second-team All-ACC in 2014 after blocking for an offense that averaged 142.7 yards per game on the ground.

PERSONAL

- » Played for Curtis Higgins at Fern Creek High School (Kentucky), a three-year starter on defense and a twoyear starter on offense.
- Was a dual-sport athlete at Fern Creek, helping his power-lifting team to a second-place finish in the state, where he raised his bench-max to 300 pounds and his squat to 525 pounds.

IN THE COMMUNITY

Giving Back

- » In 2019, Brown joined a group of teammates and visited the Metro Reentry Facility in Atlanta, spending time with 30 current inmates serving time and also with alumni of the program who have been released from prison and are currently employed.
- » Last spring, Brown spent a day with rising seniors from South Atlanta High School and North Gwinnett High School football teams, participating in team meetings, offensive and defensive meetings and helping out at practice.
- In November of 2019, Brown participated in an event that offers free teeth cleaning and dental exams to underprivileged children on the Westside of Atlanta.
- » During Thanksgiving in 2019, Brown participated in Falcons Feast where the Falcons offensive and defensive lines personally funded turkeys to be distributed to more than 800 families in need in the City of Atlanta.

TRANSACTIONS

- » Selected by the St. Louis Rams in the third round (72nd overall) of the 2015 NFL Draft.
- Cut by the Los Angeles Rams on October 30, 2018.
- Acquired from waivers by the New York Giants on October 31, 2018.

JAMON BROWN'S NFL REGULAR SEASON STATISTICS								
DATE	TEAM	GP	GS					
2019	Falcons	10	9					
2018	Giants	8	8					
				Went from L.A. Rams to N.Y. Giants.				
2018	Rams	6	0					
2018	TOTAL	14	8					
2017	Rams	16	16					
2016	Rams	11	5					
2015	Rams	9	9					
NFL TOTALS		60	47					

JAMON BROWN'S NFL POSTSEASON STATISTICS								
DATE TEAM	GP	GS						
2017 Rams	1	1						
NFL TOTALS	1	1						

JAMON BROWN'S 2019 GXG REGULAR SEASON STATISTICS (FALCONS) P/S W/L SCORE DATE OPPONENT 09/08 at Vikings INACTIVE 12-28 09/15 Eagles S W 24-20 S L 24-27 09/22 at Colts 09/29 Titans S ı 10-24 INACTIVE 32-53 10/06 at Texans Τ 10/13 at Cardinals S L 33-34 S 10-37 L 10/20 Rams 20-27 S L 10/27 Seahawks 11/10 at Saints S W 26-9 11/17 29-3 at Panthers S W 11/24 Buccaneers S L 22-35 11/28 Saints Р L 18-26 INACTIVE W 40-20 12/08 Panthers 12/15 at 49ers INACTIVE W 29-22 INACTIVE W 24-12 12/22 Jaguars W INACTIVE 28-22+ 12/29 at Buccaneers 2019 TOTALS 10-9

	JAMON	BROW	N'S 2018 GXG REGULAR SEASON STATISTICS (RAMS/GIA	NTS	
DATE	OPPONENT	P/S		W/L	SCORE
09/10	at Raiders		DID NOT PLAY	W	33-13
09/16	Cardinals		DID NOT PLAY	W	34-0
09/23	Chargers	P		W	35-23
			Went from Rams to Giants.		
09/30	Saints		DID NOT PLAY	L	18-33
			Went from Giants to Rams .		
10/07	at Seahawks	P		W	33-31
10/14	at Broncos	P		W	23-20
10/21	at 49ers	P		W	39-10
10/28	Packers	P		W	29-27
11/04	at Saints		DID NOT PLAY	L	35-45
			Went from Rams to Giants.		
11/12	at 49ers	S		W	27-23
11/18	Buccaneers	S		W	38-35
11/25	at Eagles	S		L	22-25

+ - Overtime

12/02 Bears 12/09 at Washington

12/16 Titans

12/23 at Colts 12/30 Cowboys S

S

S

13-8

+ - Overtime

	JAM	ION BE	ROWN'S 2017 GXG REGULAR SEASON STATISTICS (RAMS		
DATE	OPPONENT	P/S		W/L	SCORE
09/10	Colts	S		W	46-9
09/17	Washington	S		L	20-27
09/21	at 49ers	S		W	41-39
10/01	at Cowboys	S		W	35-30
10/08	Seahawks	S		L	10-16
10/15	at Jaguars	S		W	27-17
10/22	Cardinals	S		W	33-0
11/05	at Giants	S		W	51-17
11/12	Texans	S		W	33-7
11/19	at Vikings	S		L	7-24
11/26	Saints	S		W	26-20
12/03	at Cardinals	S		W	32-16
12/10	Eagles	S		L	35-43
12/17	at Seahawks	S		W	42-7
12/24	at Titans	S		W	27-23
12/31	49ers	S		L	13-34
2017 T	OTALS	16-16		11-5	

W

W

11-6

30-27+

40-16

27-28

0-17

35-36

		JAMON	BROWN'S 2017 GXG POSTSEASON STATISTICS (RAMS)		
DATE	OPPONENT	P/S		W/L	SCORE
01/06	Falcons	S		L	13-26
2017 T	OTALS	1-1		0-1	

- In 2019, he played in five games with one tackle for the Tampa Bay Buccaneers before signing with the New York Giants. He saw action in nine games with one start for the Giants while registering 25 tackles (15 solo), one tackle for loss and one quarterback hit.
- Has seen action in 84 career games with 57 starts and has produced 420 tackles (317 solo), 28 tackles for loss, 15 quarterback hits and two interceptions.

» Recorded 384 tackles and 15 interceptions.

» Named first-team All-Pac-12 and first-team All-American.

PERSONAL

- » Attended Vanden High School in Fairfield, California.
- » Originally drafted as a safety, but transitioned into a linebacker role after beginning his career with the Cardinals.

COLLEGE

NFL TOTALS

TRANSACTIONS

- » Selected by the Arizona Cardinals in the first round (27th overall) of the 2014 NFL Draft.
- » Signed by the Tampa Bay Buccaneers as an unrestricted free agent on March 15, 2019.

21 14 7

- » Released by Tampa Bay on October 9, 2019.
- » Signed by the New York Giants on October 22, 2019.
- Signed by the Atlanta Falcons on May 26, 2020.

DEONE BUCANNON'S NFL REGULAR SEASON DEFENSIVE STATISTICS

							TAC	CKLES	,			IN	ITERC	EPT	ION:	5	FU	IMB	LES			ST			MI:	SC
DATE	TEAM	GP	GS	ΤK	S	Α	TFL	YDS	SK	YDS	QBH	NO	YDS	LG	TD	PD	FF	FR	YDS	ΤK	S	Α	FF	FR	S	Α
2019	Giants	9	1	25	15	10	1	6	0.0	0.0	1	0	0	0	0	0	0	0	0	0	0	0	0	0	0	0
						We	ent fr	om T a	ampa	Bay 1	to N.Y	. Gia	nts.													
2019	Buccaneers	5	0	1	1	0	0	0	0.0	0.0	0	0	0	0	0	0	0	0	0	2	0	2	0	0	0	0
2019	TOTAL	14	1	26	16	10	- 1	6	0.0	0.0	- 1	0	0	0	0	0	0	0	0	2	0	2	0	0	0	0
2018	Cardinals	13	6	36	28	8	1	8	1.0	8.0	2	0	0	0	0	0	1	1	4	2	2	0	0	0	0	0
2017	Cardinals	12	12	82	58	24	2	4	1.0	7.0	2	1	39	39	0	3	2	0	0	0	0	0	0	0	0	0
2016	Cardinals	13	13	89	64	25	5	11	0.0	0.0	1	0	0	0	0	4	0	1	0	2	2	0	0	0	0	0
2015	Cardinals	16	16	109	90	19	11	39	3.0	18.0	6	1	39	39t	1	3	3	2	0	3	3	0	0	0	0	0
2014	Cardinals	16	9	78	61	17	8	24	2.0	14.0	3	0	0	0	0	2	1	1	0	5	5	0	0	0	0	0
NFL TC	TALS	84	57	420	317	103	28	92	7.0	47.0	15	2	78	39t	1	12	7	5	4	14	12	2	0	0	0	0

		DEONE	BUC#	INI	40	N'	5 N	FL	909	STSI	EAS	DN	DEF	EN	SI\	IE S	ST	AT	IST	ICS	•					
							T.	ACKL	ES			١N	NTERC	EPT	ION:	S	FL	JMB	LES			ST			MIS	SC
DATE	TEAM	GP	GS	ΤK	S	Α	TFL	YDS	SK	YDS	QBH	NO	YDS	LG	TD	PD	FF	FR	YDS	ΤK	S	Α	FF	FR	S	Α
2015	Cardinals	2	2	15	9	6	0	0	0.0	0.0	0	0	0	0	0	0	0	0	0	0	0	0	0	0	0	0
2014	Cardinale	1	Λ	6	-	1	0	0	0.0	0.0	0	0	0	Λ	0	1	Λ	Λ	0	0	Λ	0	0	0	0	Λ

DEONE BUCANNON'S SINGLE-GAME HIGHS: DEFENSIVE

O

0 0 0

1 0 0

0 0.0 0.0

	DEGILE DOGAINION 5 51	HOLL-OAML INGIIS. D	LI LIVOIVE
Total Tackles	14 at San Francisco 49ers, Oct 06, 2016 13 at Houston Texans, Nov 19, 2017	Tackles For Loss	2 vs. Washington Redskins, Dec 04, 2016 2 vs. Cincinnati Bengals, Nov 22, 2015
	13 vs. Seattle Seahawks, Oct 23, 2016		3 more at 2.
Sacks	1.0 at Seattle Seahawks, Dec 30, 2018	Interceptions	1 at Los Angeles Rams, Oct 22, 2017
	1.0 vs. New York Giants, Dec 24, 2017		1 at Philadelphia Eagles, Dec 20, 2015
	5 more at 1.0.	Interception Return Yard	s 39 at Los Angeles Rams, Oct 22, 2017
Passes Defensed	2 at Carolina Panthers, Oct 30, 2016		39 at Philadelphia Eagles, Dec 20, 2015
	1 vs. New York Giants, Dec 24, 2017	Special Teams Tackles	1 vs. New York Giants, Sep 22, 2019
	1 at Houston Texans, Nov 19, 2017		1 at Carolina Panthers, Sep 12, 2019
	8 more at 1.		12 more at 1.
Forced Fumbles	1 vs. Seattle Seahawks, Sep 30, 2018		
	1 vs. New York Giants, Dec 24, 2017		

DEONE BUCANNON'S SINGLE-GAME HIGHS - POSTSEASON: DEFENSIVE

Total Tackles 8 at Carolina Panthers, Jan 24, 2016 7 vs. Green Bay Packers, Jan 16, 2016

...5 more at 1. **Fumble Recoveries** 1 vs. Los Angeles Rams, Dec 23, 2018

3 more at 1

6 at Carolina Panthers, Jan 03, 2015

1 at Minnesota Vikings, Nov 20, 2016

Passes Defensed 1 at Carolina Panthers, Jan 03, 2015

DEONE BUCANNON'S 2019 GXG REGULAR SEASON STATISTICS (BUCCANEERS/GIANTS)

					TA	CKLE	S			INT	ERCE	EPTI	ON:	S	FU	MBLES			ST			MIS	C		
DATE	OPPONENT	P/S	TK	S	A SK	YDS	TFL '	YDS (QBH	NO Y	ΏS	LG	TD	PD	FF	FR YD	s ·	TK S	Α	FF	FR	S	Α	W/L	SCORE
09/08	49ers	Р	0	0	0.0	0.0	0	0	0	0	0	0	0	0	0	0	0	0 0	0	0	0	0	0	L	17-31
09/12	at Panthers	Р	0	0	0.0	0.0	0	0	0	0	0	0	0	0	0	0	C	1 0	1	0	0	0	0	W	20-14
09/22	Giants	Р	0	0	0.0	0.0	0	0	0	0	0	0	0	0	0	0	0	1 0	1	0	0	0	0	L	31-32
09/29	at Rams	Р	1	1	0.0	0.0	0	0	0	0	0	0	0	0	0	0	0	0 0	0	0	0	0	0	W	55-40
10/06	at Saints	Р	0	0	0.0	0.0	0	0	0	0	0	0	0	0	0	0	0	0 0	0	0	0	0	0	L	24-31
10/13	Panthers									DID	NO	ΓPL	ΑY											L	26-37
								We	ent fr	om B ı	ıcca	nee	r s to	Gi	ant	5.									
10/27	at Lions	Р	1	1	0.0	0.0	0	0	0	0	0	0	0	0	0	0	0	0 0	0	0	0	0	0	L	26-31
11/04	Cowboys	Р	1	1	0.0	0.0	0	0	0	0	0	0	0	0	0	0	0	0 0	0	0	0	0	0	L	18-37
11/10	at Jets	Р	1	0	1 0.0	0.0	0	0	0	0	0	0	0	0	0	0	C	0 0	0	0	0	0	0	L	27-34
11/24	at Bears	Р	5	3	2 0.0	0.0	0	0	0	0	0	0	0	0	0	0	0	0 0	0	0	0	0	0	L	14-19
12/01	Packers	Р	0	0	0.0	0.0	0	0	0	0	0	0	0	0	0	0	C	0 0	0	0	0	0	0	L	13-31
12/09	at Eagles	Р	2	2	0.0	0.0	0	0	0	0	0	0	0	0	0	0	0	0 0	0	0	0	0	0	L	17-23+
12/15	Dolphins	Р	6	4	2 0.0	0.0	0	0	0	0	0	0	0	0	0	0	Э	0 0	0	0	0	0	0	W	36-20
12/22	at Washington	S	7	2	5 0.0	0.0	0	0	1	0	0	0	0	0	0	0	О	0 0	0	0	0	0	0	W	41-35+
12/29	Eagles	Р	2	2	0.0	0.0	1	6	0	0	0	0	0	0	0	0	Э	0 0	0	0	0	0	0	L	17-34
2019 T	OTALS	14-1	26	16	10 0.0	0.0	1	6	1	0	0	0	0	0	0	0	οľ	2 0	2	0	0	0	0	4-11	

+ - Overtime

DEONE BUCANNON'S 2018 GXG REGULAR SEASON STATISTICS (CADDINALET
DEUNE DUGANNUN 3 ZUIO UAU NEUULAN SEASUN SIAIISIICS (CARDINALS

				T.	ACKL	ES			INTI	ERCE	PTI	ON:	S	FU	MBLES		ST			MI	SC		
DATE	OPPONENT	P/S	ΤK	S A SK	YDS	TFL	YDS Q	ВН	NO Y	′DS	LG	TD	PD	FF	FR YD	s ·	TK S A	FF	FR	S	Α	W/L	SCORE
09/09	Washington	S	7	5 2 0.0	0.0	0	0	1	0	0	0	0	0	0	0	Э	0 0 0	0	0	0	0	L	6-24
09/16	at Rams	Р	1	1 0 0.0	0.0	0	0	0	0	0	0	0	0	0	0	О	0 0 0	0	0	0	0	L	0-34
09/23	Bears	Р	0	0.0 0.0	0.0	0	0	0	0	0	0	0	0	0	0	Э	000	0	0	0	0	L	14-16
09/30	Seahawks	S	5	5 0 0.0	0.0	0	0	0	0	0	0	0	0	1	0	Э	1 1 0	0	0	0	0	L	17-20
10/07	at 49ers	Р	0	0.0 0.0	0.0	0	0	0	0	0	0	0	0	0	0	Э	0 0 0	0	0	0	0	W	28-18
10/14	at Vikings	Р	0	0.0 0.0	0.0	0	0	0	0	0	0	0	0	0	0	Э	0 0 0	0	0	0	0	L	17-27
10/18	Broncos	Р	0	0.0 0.0	0.0	0	0	0	0	0	0	0	0	0	0	Э	0 0 0	0	0	0	0	L	10-45
10/28	49ers	S	5	4 1 0.0	0.0	0	0	0	0	0	0	0	0	0	0	Э	0 0 0	0	0	0	0	W	18-15
11/11	at Chiefs	Р	0	0.0 0.0	0.0	0	0	0	0	0	0	0	0	0	0	С	1 1 0	0	0	0	0	L	14-26
11/18	Raiders	S	1	0 1 0.0	0.0	0	0	0	0	0	0	0	0	0	0	Э	0 0 0	0	0	0	0	L	21-23
11/25	at Chargers								11	VAC	TIV	E										L	10-45
12/02	at Packers								11	NAC	TIV	E										W	20-17
12/09	Lions								11	VAC	TIV	E										L	3-17
12/16	at Falcons	Р	3	2 1 0.0	0.0	0	0	0	0	0	0	0	0	0	0	С	0 0 0	0	0	0	0	L	14-40
12/23	Rams	S	7	7 0 0.0	0.0	0	0	0	0	0	0	0	0	0	1 -	4	0 0 0	0	0	0	0	L	9-31
12/30	at Seahawks	S	7	4 3 1.0	8.0	1	8	1	0	0	0	0	0	0	0	Э	0 0 0	0	0	0	0	L	24-27
2018 T	OTALS	13-6	36	28 8 1.0	8.0	1	8	2	0	0	0	0	0	1	1 .	4	2 2 0	0	0	0	0	3-13	

DEONE BUCANNON'S 2017 GXG REGULAR SEASON STATISTICS (CARDINALS)

					TA	CKLE	S			INT	ERCI	PTI	ON:	S	FU	MBLE:	5	ST			MIS	C		
DATE	OPPONENT	P/S	TK	S	A SK	YDS	TFL \	YDS Q	ВН	NO .	YDS	LG	TD	PD	FF	FR YC	S	TK S A	FF	FR	S	Α	W/L	SCORE
09/10	at Lions									11	VAC.	TIVE											L	23-35
09/17	at Colts									11	VAC.	TIVE											W	16-13+
09/25	Cowboys								(N IN	IAC1	IVE	LIS	Т									L	17-28
10/01	49ers	S	1	1	0.0	0.0	0	0	0	0	0	0	0	0	0	0	0	000	0	0	0	0	W	18-15+
10/08	at Eagles	S	7	5	2 0.0	0.0	0	0	0	0	0	0	0	0	0	0	0	000	0	0	0	0	L	7-34
10/15	Buccaneers	S	8	7	1 0.0	0.0	0	0	0	0	0	0	0	0	0	0	0	0 0 0	0	0	0	0	W	38-33
10/22	at Rams	S	12	11	1 0.0	0.0	1	2	0	1	39	39	0	1	0	0	0	000	0	0	0	0	L	0-33
11/05	at 49ers	S	9	7	2 0.0	0.0	0	0	1	0	0	0	0	0	0	0	0	000	0	0	0	0	W	20-10
11/09	Seahawks	S	7	6	1 0.0	0.0	0	0	0	0	0	0	0	0	0	0	0	0 0 0	0	0	0	0	L	16-22
11/19	at Texans	S	13	9	4 0.0	0.0	1	2	0	0	0	0	0	1	1	0	0	000	0	0	0	0	L	21-31
11/26	Jaguars	S	1	0	1 0.0	0.0	0	0	0	0	0	0	0	0	0	0	0	0 0 0	0	0	0	0	W	27-24
12/03	Rams									11	VAC.	TIVE											L	16-32
12/10	Titans	S	2	1	1 0.0	0.0	0	0	0	0	0	0	0	0	0	0	0	0 0 0	0	0	0	0	W	12-7
12/17	at Washington	S	8	5	3 0.0	0.0	0	0	0	0	0	0	0	0	0	0	0	0 0 0	0	0	0	0	L	15-20
12/24	Giants	S	8	4	4 1.0	7.0	0	0	1	0	0	0	0	1	1	0	0	000	0	0	0	0	W	23-0
12/31	at Seahawks	S	6	2	4 0.0	0.0	0	0	0	0	0	0	0	0	0	0	0	000	0	0	0	0	W	26-24
2017 TO		12-12	82	58	24 1.0	7.0	2	4	2	1	39	39	0	3	2	0	0	000	0	0	0	0	8-8	

+ - Overtime

- The nine-year offensive lineman has seen action in 114 regular-season games (108 starts) appearing at left guard, right guard and right tackle, also started in all five postseason games in which he appeared, including the Super Bowl XLVIII victory.
- » Saw action in 11 games with 11 starts in 2019 before spending the remainder of the season on injured reserve.
- Started all 16 games at left guard in 2017 with the N.Y. Jets, protecting a passing offense that ranked 10th in the NFL in completion percentage (63.3), while QB Josh McCown set career-highs in completions, completion percentage, yards, passing touchdowns, and rushing touchdowns. Blocked for a rushing offense that amassed 190+ yards on the ground three times, one of only five teams to accomplish the feat in 2017
- Was the only offensive lineman to start all 16 games for the N.Y. Jets in 2016, starting at left guard on an offensive line that blocked for the 12th-ranked rushing offense.
- In 2015, started all 16 games with the N.Y. Jets at left guard on an offensive line that established a new franchise mark for total yards (5,896) and net passing yards (4,057), while ranking 11th in points per game (24.2), the most by a Jets team since 2008.
- Started all 13 games in which he appeared in 2014 for the Seattle Seahawks, missing Weeks 9 through 11 with an injury. Helped block for an offensive line that allowed Seattle to lead the league with 172.6 yards per game on the ground.

- Appeared in all 16 games for the first time in his career in 2013 for the Seattle Seahawks, with 10 starts. Help block for an offensive line that did not allow a single sack in Super Bowl XLVIII.
- Started seven games at left guard in 2012 after spending his rookie season primarily at right tackle.
- » During rookie campaign, started the first nine games before being placed on injured reserve due to a knee iniury.

COLLEGE

- Started all 27 games at left tackle during two-year career at Alabama, blocking for 16 100-yard rushers and helping the Crimson Tide win the National Championship in 2010.
- » Earned first-team All-SEC honors by league coaches and was a second-team selection by The Associated Press as a senior

PERSONAL

- » Attended Hephzibah High School in Hephzibah, Ga., where he played offensive guard for the Hephzibah Rebels high school football team.
- » Received only one offer by lowa State out of high school, attended Coffeyville Community College prior to attending Alabama.

IN THE COMMUNITY

Giving Back

- Last year, Carpenter served BBQ to men in Atlanta who are experiencing homelessness. Carpenter and a group of teammates helped prepare and serve lunch, as well as spent time with men at the sanctuary.
- » He also participated in Falcons Feast where the Falcons offensive and defensive lines personally funded turkeys to be distributed to more than 800 families in need in the City of Atlanta during Thanksgiving.

TRANSACTIONS

- Selected by the Seattle Seahawks in the first round (25th overall) of the 2011 NFL Draft.
- Signed as a free agent by the New York Jets on March 11, 2015.
- Signed as a free agent by the Atlanta Falcons on March 13, 2019.

		JAME	S CA	RPENTER'S NFL REGULAR SEASON STATISTICS
DATE	TEAM	GP	GS	
2019	Falcons	11	11	
2018	Jets	10	10	
2017	Jets	16	16	
2016	Jets	16	16	
2015	Jets	16	16	
2014	Seahawks	13	13	
2013	Seahawks	16	10	
2012	Seahawks	7	7	
2011	Seahawks	9	9	
NFL TO	TALS	114	108	

		JAI	NES C	ARPENTER'S NFL POSTSEASON STATISTICS
DATE	TEAM	GP	GS	
2014	Seahawks	3	3	
2013	Seahawks	2	2	
NFL TO	TALS	5	5	

JAMES CARPENTER'S 2019 GXG REGULAR SEASON STATISTICS (FALCONS) DATE OPPONENT P/S W/L SCORE 09/08 at Vikings S 12-28 09/15 Eagles S W 24-20 S L 24-27 09/22 at Colts 09/29 Titans S L 10-24 S 32-53 10/06 at Texans Τ 10/13 at Cardinals S L 33-34 S 10-37 L 10/20 Rams INACTIVE 20-27 L 10/27 Seahawks S 11/10 at Saints W 26-9 11/17 at Panthers S W 29-3 11/24 Buccaneers S L 22-35 18-26 11/28 Saints S L INACTIVE W 40-20 12/08 Panthers 29-22 12/15 at 49ers INACTIVE W INJURED RESERVE W 24-12 12/22 Jaguars W 28-22+ INJURED RESERVE 12/29 at Buccaneers 2019 TOTALS 11-11

+	-	Overtime	

	JAME	S CAR	PENTER'S 2018 GXG REGULAR SEASON STATISTICS (JET	S)	
DATE	OPPONENT	P/S		W/L	SCORE
09/10	at Lions	S		W	48-17
09/16	Dolphins	S		L	12-20
09/20	at Browns	S		L	17-21
09/30	at Jaguars	S		L	12-31
10/07	Broncos	S		W	34-16
10/14	Colts	S		W	42-34
10/21	Vikings	S		L	17-37
10/28	at Bears	S		L	10-24
11/04	at Dolphins	S		L	6-13
11/11	Bills	S		L	10-41
11/25	Patriots		INACTIVE	L	13-27
12/02	at Titans		DID NOT PLAY	L	22-26
12/09	at Bills		INJURED RESERVE	W	27-23
12/15	Texans		INJURED RESERVE	L	22-29
12/23	Packers		INJURED RESERVE	L	38-44+
12/30	at Patriots		INJURED RESERVE	L	3-38
2018 T	OTALS	10-10		4-12	

+ -	Overtime

	JAME	S CAR	PENTER'S 2017 GXG REGULAR SEASON STATISTICS (JET	S)	
DATE	OPPONENT	P/S		W/L	SCORE
09/10	at Bills	S		L	12-21
09/17	at Raiders	S		L	20-45
09/24	Dolphins	S		W	20-6
10/01	Jaguars	S		W	23-20+
10/08	at Browns	S		W	17-14
10/15	Patriots	S		L	17-24
10/22	at Dolphins	S		L	28-31
10/29	Falcons	S		L	20-25
11/02	Bills	S		W	34-21
11/12	at Buccaneers	S		L	10-15
11/26	Panthers	S		L	27-35
12/03	Chiefs	S		W	38-31
12/10	at Broncos	S		L	0-23
12/17	at Saints	S		L	19-31
12/24	Chargers	S		L	7-14
12/31	at Patriots	S		L	6-26
2017 T	OTALS	16-16		5-11	
+ - Overf	ime		_		

^{+ -} Overtime

CARFER

- Has seen action in 27 games with 17 tackles (11 solo) and two passes defensed.
- Saw action in 11 games with nine tackles (five solo) and one special teams tackle in 2019.
- Signed with the Denver Broncos as an undrafted free agent on May 11, 2017.
- » Finished his rookie season with 11 combined tackles (nine solo) and one pass defensed in 16 games.

COLLEGE

» Saw action in all 13 games with 12 starts; Led the team

- with 85 tackles; Totaled three pass breakups and had 1 tackle for loss (2016).
- » Played in all 12 regular-season games with a total of 48 tackles, one interception, one forced fumble and one fumble recovery (2015).
- » Appeared in 13 games with two starts and a total of six tackles (2014).
- » Played in 12 games as a true freshman: Totaled four tackles and four kick returns for 60 yards.

PERSONAL

» Attended Miami Southridge Senior High School in Miami, Florida

IN THE COMMUNITY

Giving Back

» As part of the Falcons' Hometown Huddle in 2019, Carter served food from a food truck and visited with the Atlanta Fire Rescue Station 1

TRANSACTIONS

- Signed with the Denver Broncos as an undrafted free agent on May 11, 2017.
- » Placed on injured reserve on August 13, 2018.
- Signed to the Atlanta Falcons practice squad on September 2, 2019.

		JAMAL	CART	ER	' S	N	FL I	REG	UL	AR S	SEA!	60N	I DE	FE	NSI	IVE	S	TA	TIS'	TIC	S					
							Т	ACKL	ES			- IN	ITERC	EPT	ION:	S	FL	JMB	LES			ST			MI:	SC
DATE	TEAM	GF	GS GS	TK	S	Α	TFL	YDS	SK	YDS	QBH	NO	YDS	LG	TD	PD	FF	FR	YDS	ΤK	S	Α	FF	FR	S	Α
2019	Falcons	1	1 0	9	5	4	0	0	0.0	0.0	0	0	0	0	0	1	0	0	0	1	0	1	0	0	0	0
2018	Broncos	() 0	0	0	0	0	0	0.0	0.0	0	0	0	0	0	0	0	0	0	0	0	0	0	0	0	0
2017	Broncos	16	0	8	6	2	0	0	0.0	0.0	0	0	0	0	0	1	0	0	0	3	3	0	0	0	0	0
NFL TO	TALS	27	' 0	17	11	6	0	0	0.0	0.0	0	0	0	0	0	2	0	0	0	4	3	1	0	0	0	0

JAMAL CARTER'S SINGLE-GAME HIGHS: DEFENSIVE

Total Tackles

3 vs. Los Angeles Rams, Oct 20, 2019 3 at Indianapolis Colts, Dec 14, 2017 2 vs. Carolina Panthers, Dec 08, 2019 .2 more at 2.

Passes Defensed 1 vs. Los Angeles Rams, Oct 20, 2019 1 vs. Kansas City Chiefs, Dec 31, 2017 Special Teams Tackles 1 at Arizona Cardinals, Oct 13, 2019 1 at Miami Dolphins, Dec 03, 2017 ...2 more at 1.

JAMAL CARTER'S 2019 GXG REGULAR SEASON STATISTICS (FALCONS)

		Т	ACKL	S			INT	ERC	PTI	ON:	5	FU	MBLE	S	S	Т		MIS	SC		
DATE OPPONENT	P/S	TK S A SK	YDS T	ΓFL	YDS Q	ВН	NO \	YDS	LG	TD	PD	FF	FR YI	os	TK S	A FF	FR	S	Α	W/L	SCORE
09/08 at Vikings							PRA	CTIC	E SC	QUA	D									L	12-28
09/15 Eagles							PRA	CTIC	E SC	QUA	D									W	24-20
09/22 at Colts							PRA	CTIC	E SC	QUA	D									L	24-27
09/29 Titans					D	ID N	OT F	LAY	(NC	N-I	NJU	JRY)							L	10-24
10/06 at Texans	Р	0 0 0 0.0	0.0	0	0	0	0	0	0	0	0	0	0	0	0 0	0 0	0	0	0	L	32-53
10/13 at Cardinals	Р	0.0 0 0.0	0.0	0	0	0	0	0	0	0	0	0	0	0	10	1 0	0	0	0	L	33-34
10/20 Rams	Р	3 3 0 0.0	0.0	0	0	0	0	0	0	0	1	0	0	0	0 0	0 0	0	0	0	L	10-37
10/27 Seahawks	Р	0 0 0 0.0	0.0	0	0	0	0	0	0	0	0	0	0	0	0 0	0 0	0	0	0	L	20-27
11/10 at Saints								INAC	TIV	Έ										W	26-9
11/17 at Panthers	Р	1 0 1 0.0	0.0	0	0	0	0	0	0	0	0	0	0	0	0 0	0 0	0	0	0	W	29-3
11/24 Buccaneers	Р	1 0 1 0.0	0.0	0	0	0	0	0	0	0	0	0	0	0	0 0	0 0	0	0	0	L	22-35
11/28 Saints	Р	0 0 0 0.0	0.0	0	0	0	0	0	0	0	0	0	0	0	0 0	0 0	0	0	0	L	18-26
12/08 Panthers	Р	2 1 1 0.0	0.0	0	0	0	0	0	0	0	0	0	0	0	0 0	0 0	0	0	0	W	40-20
12/15 at 49ers	Р	0 0 0 0.0	0.0	0	0	0	0	0	0	0	0	0	0	0	0 0	0 0	0	0	0	W	29-22
12/22 Jaguars	Р	1 1 0 0.0	0.0	0	0	0	0	0	0	0	0	0	0	0	0 0	0 0	0	0	0	W	24-12
12/29 at Buccaneers	Р	1 0 1 0.0	0.0	0	0	0	0	0	0	0	0	0	0	0	0 0	0 0	0	0	0	W	28-22+
2019 TOTALS	11-0	95400	0.0	Λ	Λ	ام	Λ	Λ	0	Λ	1	Λ	Λ	٥	1 0	1 0	0	Λ	Λ	7-9	

^{+ -} Overtime

	JAMAL	CAR	TER'S	201	8 GX	(G R	EGU	LAR	SEA	۱SO	N	STA'	ris'	TIC	S ((BR	0	NC	09	5)	
				TA	CKLES			INTE	RCEPT	CIONS	5	FUMB	LES		ST		1	ΛIS	С		
DATE	OPPONENT	P/S	TK S A	SK Y	DS TFL	YDS	QBH	NO Y	OS LG	TD	PD	FF FR	YDS	ΤK	S A	FF I	₹R	S .	A	W/L	SCORE
09/09	Seahawks							DID	NOT	PLAY										W	27-24
09/16	Raiders							DID	NOT	PLAY										W	20-19
09/23	at Ravens							DID	NOT	PLAY										L	14-27
2018 T	OTALS		000	0.0	0.0 C	0	0	0	0 0	0	0	0 0	0	0	0 0	0	0	0	o	2-1	

JAMAL CARTER'S 2017 GXG REGULAR SEASON STATISTICS (BRONCOS)

				T.	ACKLI	ES			INT	ERCE	PTI	ONS	5	FU	MBL	ES.		ST			MIS	C		
DATE	OPPONENT	P/S	TK S	A SK	YDS ⁻	TFL `	YDS	QBH	NO.	YDS	LG	TD	PD	FF	FR \	/DS	TK S	5 A	FF	FR	S	Α	W/L	SCORE
09/11	Chargers	Р	0 0	0.0	0.0	0	0	0	0	0	0	0	0	0	0	0	0 0	0 (0	0	0	0	W	24-21
09/17	Cowboys	Р	0 0	0.0	0.0	0	0	0	0	0	0	0	0	0	0	0	0 0	0 (0	0	0	0	W	42-17
09/24	at Bills	Р	0 0	0.0	0.0	0	0	0	0	0	0	0	0	0	0	0	1	1 0	0	0	0	0	L	16-26
10/01	Raiders	Р	0 0	0.0	0.0	0	0	0	0	0	0	0	0	0	0	0	0 0	0 (0	0	0	0	W	16-10
10/15	Giants	Р	0 0	0.0	0.0	0	0	0	0	0	0	0	0	0	0	0	0 0	0 (0	0	0	0	L	10-23
10/22	at Chargers	Р	0 0	0.0	0.0	0	0	0	0	0	0	0	0	0	0	0	0 0	0	0	0	0	0	L	0-21
10/30	at Chiefs	Р	0 0	0.0	0.0	0	0	0	0	0	0	0	0	0	0	0	0 0	0 (0	0	0	0	L	19-29
11/05	at Eagles	Р	0 0	0.0	0.0	0	0	0	0	0	0	0	0	0	0	0	1	1 0	0	0	0	0	L	23-51
11/12	Patriots	Р	0 0	0.0	0.0	0	0	0	0	0	0	0	0	0	0	0	0 0	0 (0	0	0	0	L	16-41
11/19	Bengals	Р	0 0	0.0	0.0	0	0	0	0	0	0	0	0	0	0	0	0 0	0 (0	0	0	0	L	17-20
11/26	at Raiders	Р	0 0	0.0	0.0	0	0	0	0	0	0	0	0	0	0	0	0 0	0 (0	0	0	0	L	14-21
12/03	at Dolphins	Р	0 0	0.0	0.0	0	0	0	0	0	0	0	0	0	0	0	1	1 0	0	0	0	0	L	9-35
12/10	Jets	Р	10	1 0.0	0.0	0	0	0	0	0	0	0	0	0	0	0	0 0	0 (0	0	0	0	W	23-0
12/14	at Colts	Р	3 3	0.0	0.0	0	0	0	0	0	0	0	0	0	0	0	0 0	0 (0	0	0	0	W	25-13
12/24	at Washington	Р	2 1	1 0.0	0.0	0	0	0	0	0	0	0	0	0	0	0	0 0	0 (0	0	0	0	L	11-27
12/31	Chiefs	Р	2 2	0.0	0.0	0	0	0	0	0	0	0	1	0	0	0	0 (0 (0	0	0	0	L	24-27
2017 T	OTALS	16-0	8 6	2 0.0	0.0	0	0	0	0	0	0	0	1	0	0	0	3 3	3 0	0	0	0	0	5-11	

» Appeared in 10 games with 10 tackles (three solo), two quarterback hits, two passes defensed and 0.5 sacks as a rookie in 2019

COLLEGE

- Named the Mountain East Defensive Player of the Year in 2018 after posting 67 tackles, 16.5 for loss, three sacks, and two forced fumbles.
- During his junior campaign, became a first-team all-league pick with 23 tackles for loss (6.5 sacks and 73 total

stops).

Served second-team All-Mountain East honors as a sophomore (41 tackles, 4 tackles for loss, and 2.5 sacks).

PERSONAL

- » Attended Barberton High School in Akron, Ohio.
- Started off playing wide receiver but was turned into a quarterback and defensive back.
- » Received second-team All-District honors as a defensive back during his senior year.

IN THE COMMUNITY

Giving Back

- » In 2019, Cominsky painted and helped with landscaping at a Habitat for Humanity Build on the Westside alongside members of the Atlanta Police Department.
- » He served dinner to pediatric cancer patients and their families at the Ronald McDonald House in Atlanta.
- » During Halloween, Cominsky dressed up in a Halloween costume and surprised patients with room-to-room visits at Children's Healthcare of Atlanta - Egleston.
- » Following an OTA practice in 2019, Cominsky and a group of teammates joined members of a local organization, Forever Family, for lunch and had discussions regarding upbringing, perseverance and other social justice issues.
- » Cominsky also participated in a community event at the Boys & Girls Club of Gainesville, where Falcons players teamed up with kids to compete in a dodgeball tournament.

TRANSACTIONS

Selected by the Atlanta Falcons in the fourth round (135th overall) of the 2019 NFL Draft.

JOHN COMINSKY'S NFL REGULAR SEASON DEFENSIVE STATISTICS TD PD FF FR YDS TK S A FF FR TK S A TFL YDS SK TEAM YDS QBH NO LG 2 0 0 Falcons 10 11 3 8 0 0.5 1.0 0 0 0 0 0 0 0 0 0 2 0 0 NFL TOTALS 11 3 8

JOHN COMINSKY'S SINGLE-GAME HIGHS: DEFENSIVE

Total Tackles 3 at Tampa Bay Buccaneers, Dec 29, 2019 3 vs. Tennessee Titans, Sep 29, 2019

1 vs. Jacksonville Jaguars, Dec 22, 2019 ...3 more at 1.

Sacks 0.5 vs. Jacksonville Jaguars, Dec 22, 2019

Passes Defensed 1 at Tampa Bay Buccaneers, Dec 29, 2019 1 vs. Los Angeles Rams, Oct 20, 2019

JOHN COMINSKY'S 2019 GXG REGULAR SEASON STATISTICS (FALCONS)

				Т	ACKL	ES			INT	ERC	PTI	ON:	S	FU	MBI	.ES		ST			MIS	C		
DATE	OPPONENT	P/S	TK S	A SK	YDS	TFL `	YDS Q	вн	NO '	YDS	LG	TD	PD	FF	FR `	YDS	TK :	5 A	FF	FR	S	Α	W/L	SCORE
09/08	at Vikings	Р	0 0	0.0	0.0	0	0	0	0	0	0	0	0	0	0	0	0 (0 (0	0	0	0	L	12-28
09/15	Eagles	P	1 1	0.0	0.0	0	0	0	0	0	0	0	0	0	0	0	0 (0 0	0	0	0	0	W	24-20
09/22	at Colts	Р	1 1	0.0	0.0	0	0	0	0	0	0	0	0	0	0	0	0 (0 0	0	0	0	0	L	24-27
09/29	Titans	Р	3 0	3 0.0	0.0	0	0	1	0	0	0	0	0	0	0	0	0 (0 0	0	0	0	0	L	10-24
10/06	at Texans	Р	0 0	0.0	0.0	0	0	0	0	0	0	0	0	0	0	0	0 (0 0	0	0	0	0	L	32-53
10/13	at Cardinals	Р	0 0	0.0	0.0	0	0	0	0	0	0	0	0	0	0	0	0 (0 0	0	0	0	0	L	33-34
10/20	Rams	Р	10	1 0.0	0.0	0	0	0	0	0	0	0	1	0	0	0	0 (0 0	0	0	0	0	L	10-37
10/27	Seahawks	Р	0 0	0.0	0.0	0	0	0	0	0	0	0	0	0	0	0	0 (0 0	0	0	0	0	L	20-27
11/10	at Saints									INAC	CTIV	Έ											W	26-9
11/17	at Panthers									INAC	CTIV	Έ											W	29-3
11/24	Buccaneers									INAC	CTIV	Έ											L	22-35
11/28	Saints									INAC	TIV	Έ											L	18-26
12/08	Panthers									INAC	CTIV	Έ											W	40-20
12/15	at 49ers									INAC	CTIV	Έ											W	29-22
12/22	Jaguars	Р	10	1 0.5	1.0	0	0	1	0	0	0	0	0	0	0	0	0 (0 0	0	0	0	0	W	24-12
12/29	at Buccaneers	Р	4 1	3 0.0	0.0	0	0	0	0	0	0	0	1	0	0	0	0 (0 0	0	0	0	0	W	28-22+
2019 T	OTALS	10-0	11 3	8 0.5	1.0	0	0	2	0	0	0	0	2	0	0	О	0 (0 0	0	О	0	0	7-9	

^{+ -} Overtime

- » Spent the 2019 season on the Falcons practice squad.
- Spent time with the Colts and the Bengals during his 2018 rookie season.

interception and one fumble recovery.

>> Transferred to Stony Brook from ASA College.

PERSONAL

- » Attended Iona Prep in New Rochelle, N.Y.
- Named Daily News All-Borough (Bronx/Manhattan/Westchester), Journal News Super 11, NYSSWA first-team All-New York State and first-team All-Catholic High School Football League.

Association honors after recording 88 tackles (50 solo), 9.5 tackles for loss, 1.0 sack, four passes defensed, one

COLLEGE

- » Appeared in 33 games at Stony Brook with 147 tackles (77 solo), 12 tackles for loss, four interceptions and nine passes defensed.
- » In 2017, he earned Second Team All-Colonial Athletic

IN THE COMMUNITY

Giving Back

» As part of the Falcons' Hometown Huddle in 2019, Cooper served food from a food truck and visited with the Atlanta Fire Rescue Station 1.

TRANSACTIONS

- » Originally signed as an undrafted free agent by the Indianapolis Colts following the 2018 NFL Draft.
- » Signed to Cincinnati's practice squad on December 12, 2018.
- » Signed to Kansas City's practice squad on January 8, 2019.
- » Signed by the Atlanta Falcons on April 12, 2019.

		CHRIS (:00P	ER'	S	NI	FL F	REGI	UL <i>f</i>	\R S	EAS	ON	DE	FEN	151	VE	51	ΓA'	TIST	IC	S					
							Т	ACKL	ES			IN	NTERC	EPT	ION:	5	FL	JMB	LES			ST			MIS	SC
DATE	TEAM	GP	GS	TK	S	Α	TFL	YDS	SK	YDS	QBH	NO	YDS	LG	TD	PD	FF	FR	YDS	ΤK	S	Α	FF	FR	S	Α
2019	Falcons	0	0	0	0	0	0	0	0.0	0.0	0	0	0	0	0	0	0	0	0	0	0	0	0	0	0	0
2018	Bengals	0	0	0	0	0	0	0	0.0	0.0	0	0	0	0	0	0	0	0	0	0	0	0	0	0	0	0
							We	nt fro	m Inc	lianap	olis to	Cinc	innati	i												
2018	Colts	0	0	0	0	0	0	0	0.0	0.0	0	0	0	0	0	0	0	0	0	0	0	0	0	0	0	0
2018	TOTAL	0	0	0	0	0	0	0	0.0	0.0	0	0	0	0	0	0	0	0	0	0	0	0	0	0	0	0
NFL TC	TALS	0	0	0	0	0	0	0	0.0	0.0	0	0	0	0	0	0	0	0	0	0	0	0	0	0	0	0

		CHRIS	s coc	PE	R	S	NF	L PC	JST	SEA	\SOI	V D	EFE	15	IVE	S 1	ΓAΊ	TIS	TIC	S						
							Т	ACKL	ES.			IN	ITERC	EPT	IONS	5	FU	ІМВ	LES			ST			MIS	С
DATE	TEAM	GP	GS	TK	S	Α	TFL	YDS	SK	YDS	QBH	NO	YDS	LG	TD	PD	FF	FR	YDS	ΤK	S	Α	FF	FR	S	Α
2018	Chiefs	0	0	0	0	0	0	0	0.0	0.0	0	0	0	0	0	0	0	0	0	0	0	0	0	0	0	0
NFL TC	TALS	0	0	0	0	0	0	0	0.0	0.0	0	0	0	0	0	0	0	0	0	0	0	0	0	0	0	0

CHRIS COOPER'S 2019 GXG REGULAR SEASON STATISTICS (FALCONS)

		TACKLES	INTERCEPTIONS	FUMBLES	ST	MISC	
DATE	OPPONENT P/S	TK S A SK YDS TFL YD	s QBH NO YDS LG TD PD	FF FR YDS TK	S A FF FR	S A W/L	SCORE
09/08	at Vikings		PRACTICE SQUAD			L	12-28
09/15	Eagles		PRACTICE SQUAD			W	24-20
09/22	at Colts		PRACTICE SQUAD			L	24-27
09/29	Titans		PRACTICE SQUAD			L	10-24
10/06	at Texans		PRACTICE SQUAD			L	32-53
10/13	at Cardinals		PRACTICE SQUAD			L	33-34
10/20	Rams		PRACTICE SQUAD			L	10-37
10/27	Seahawks		PRACTICE SQUAD			L	20-27
11/10	at Saints		PRACTICE SQUAD			W	26-9
11/17	at Panthers		PRACTICE SQUAD			W	29-3
11/24	Buccaneers		PRACTICE SQUAD			L	22-35
11/28	Saints		PRACTICE SQUAD			L	18-26
12/08	Panthers		PRACTICE SQUAD			W	40-20
12/15	at 49ers		PRACTICE SQUAD			W	29-22
12/22	Jaguars		PRACTICE SQUAD			W	24-12
12/29	at Buccaneers		INACTIVE			W	28-22+
2019 T	OTALS	0 0 0 0 0 0 0 0	0 0 0 0 0 0	0000	00000	0 0 7-9	

^{+ -} Overtime

	CHRIS COC	PER'	S 2018 (GXG I	REGU	LAR	SEASON	ST	ATISTIC	S (C	OLTS	/BEN	GALS	i)
			7	TACKLE:	S		INTERCEPT	ONS	FUMBLES	5	ST	MISC		
DATE	OPPONENT	P/S	TK S A SK	YDS T	FL YDS	QBH 1	NO YDS LG	TD PD	FF FR YC	S TK	S A FF	FR S A	W/L	SCORE
09/09	Bengals						INJURED RES	SERVE					L	23-34
09/16	at Washington						INJURED RES	SERVE					W	21-9
09/23	at Eagles						INJURED RES	SERVE					L	16-20
09/30	Texans						NOT ON RC	STER					L	34-37+
10/04	at Patriots						NOT ON RC	STER					L	24-38
10/14	at Jets						NOT ON RC	STER					L	34-42
10/21	Bills						NOT ON RC	STER					W	37-5
10/28	at Raiders						NOT ON RC	STER					W	42-28
11/11	Jaguars						NOT ON RC	STER					W	29-26
11/18	Titans						NOT ON RC	STER					W	38-10
11/25	Dolphins						NOT ON RC	STER					W	27-24
12/02	at Jaguars						NOT ON RC	STER					L	0-6
12/09	at Texans						NOT ON RC	STER					W	24-21
12/16	Cowboys						NOT ON RO	STER					W	23-0
						Wen	t from Colts	to Beng	gals.					
12/23	at Browns						PRACTICE S	QUAD					L	18-26
12/30	at Steelers						PRACTICE S	QUAD					L	13-16
2018 T	OTALS		0.0 0 0.0	0.0	0 0	0	0 0 0	0 0	0 0	0 0	0 0 0	0 0 0	8-8	

+ -	Overtime	

	CH	RIS C	OOPE	R'S 2	018	GX	G PI	OST	SEA	50N	1 5	TAT	ISTI	CS	(C	HIE	FS)			
				TAC	KLES			INT	ERCEP	MOIT	IS	FUME	BLES		ST		MIS	С		
DATE	OPPONENT	P/S	TK S A	SK YE	S TFL	YDS	QBH	NO ,	/DS L	G TD	PD	FF FR	YDS	TK S	Α	FF FR	S	Α	W/L	SCORE
01/12	Colts							PRA	CTICE	SQU	٩D								W	31-13
01/20	Patriots							PRA	CTICE	SQU	٩D								L	31-37+
2018 T	OTALS		000	0.0 0.	0 0	0	0	0	0	0 0	O	0 0	0	0 0	0	0 0	0	0	1-1	

^{+ -} Overtime

- Has seen action in 77 games making 60 starts, recording 150 tackles (75 solo), 13 tackles for loss, 4.5 sacks, and 13 quarterback hits.
- Saw action in 16 games with 12 starts in 2019. Recorded a career-high 55 tackles (26 solo), 1.0 sack, four tackles for loss, two quarterback hits and one fumble recovery.
- In 2017, started all 16 games posting a career-high 31 tackles (21 solo), one pass defensed and two forced fumbles
- Started all 15 games he appeared in throughout the 2016 season and finished the season with 29 tackles (14 solo), and two passes defensed.
- » Appeared in all 16 games with five starts during his rookie campaign and had 26 tackles (15 solo) and 1.5 sacks.

COLLEGE

- Played in 53 games along the line at Fresno State, producing 161 tackles, 28.5 tackles for loss and 14.5 sacks during his career.
- Named first-team All-Mountain West as a senior after tallying single-season career-highs in tackles (61)m tackles for loss (13.0), sacks (8.5) and forced fumbles (two)

PERSONAL

- » Team captain at Desert Mountain (Scottsdale, Ariz.) High School and was named first-team All-Region as both an offensive and defensive lineman, posting 109 tackles and 13 sacks
- » Also wrestled during his junior year, went 15-4 and won two tournaments competing in the heavyweight division and won Arizona State championship as a senior.

IN THE COMMUNITY

Giving Back

- In his first season with the Falcons, Davison spent a day with rising seniors from South Atlanta High School and North Gwinnett High School football teams, participating in team meetings, offensive and defensive meetings and helping out at practice.
- » As part of the Falcons' Hometown Huddle in 2019, Davison and a group of teammates served BBQ to men in Atlanta who are experiencing homelessness. Players helped prepare and serve lunch, as well as spent time with men at the sanctuary.
- » Prior to a Week 7 game against the Cardinals in 2019, Davison and teammates visited Luke Air Force Base in Arizona where players participated in military simulations on base and took part in a meet and greet with service members.

TRANSACTIONS

- Selected by the New Orleans Saints in the fifth round (154th overall) of the 2015 NFL Draft.
- Signed by the Atlanta Falcons on April 13, 2019.

		TYELER	DAVIS	ON	ı'S	NF	LR	IEGI	JL/A	IR S	EAS	ON	DE	11	ISI	VE	S	TA	TIS	TIC	5					
							TΑ	CKLE	S			IN	ITERC	EPT	ION:	S	FL	JMB	LES			ST			MIS	SC
DATE	TEAM	GF	GS	TK	S	Α	TFL	YDS	SK	YDS	QBH	NO	YDS	LG	TD	PD	FF	FR	YDS	ΤK	S	Α	FF	FR	s	Α
2019	Falcons	16	12	55	26	29	4	7	1.0	2.0	2	0	0	0	0	0	0	1	0	0	0	0	0	0	0	0
2018	Saints	14	12	23	8	15	2	8	2.0	10.0	3	0	0	0	0	1	1	0	0	0	0	0	0	0	0	0
2017	Saints	16	16	31	22	9	3	12	0.0	0.0	2	0	0	0	0	1	2	0	0	0	0	0	0	0	0	0
2016	Saints	15	15	23	9	14	0	0	0.0	0.0	1	0	0	0	0	2	0	0	0	0	0	0	0	0	0	0
2015	Saints	16	5	18	10	8	4	13	1.5	8.0	5	0	0	0	0	0	0	0	0	0	0	0	0	0	0	0
NFL TC	TALS	77	60	150	75	75	13	40	4.5	20.0	13	0	0	0	0	4	3	1	0	0	0	0	0	0	0	0

		TYELEI	R DAV	/IS	01	N'	5 N	FL P	05	TSE	ASC	IN I	DEF	EN!	SIV	E S	17	ATI	STI	CS						
							Т	ACKL	ES			١N	ITERC	EPT	ION:	5	FL	JMB	LES			ST			MI	SC
DATE	TEAM	GP	GS	ΤK	S	Α	TFL	YDS	SK	YDS	QBH	NO	YDS	LG	TD	PD	FF	FR	YDS	TK	S	Α	FF	FR	S	Α
2018	Saints	2	2	6	3	3	0	0	0.0	0.0	0	0	0	0	0	0	0	0	0	0	0	0	0	0	0	0
2017	Saints	2	2	9	1	8	1	10	1.0	10.0	1	0	0	0	0	0	0	0	0	0	0	0	0	0	0	0
NFL TO	TALS	4	4	15	4	11	1	10	1.0	10.0	1	0	0	0	0	0	0	0	0	0	0	0	0	0	0	0

TYELER DAVISON'S SINGLE-GAME HIGHS: DEFENSIVE

Total Tackles 7 vs. Tennessee Titans, Sep 29, 2019 6 at Houston Texans, Oct 06, 2019

6 at Minnesota Vikings, Sep 08, 2019 1.0 vs. Seattle Seahawks, Oct 27, 2019

1.0 vs. Pittsburgh Steelers, Dec 23, 2018

...2 more at 1.0.

Sacks

Passes Defensed 1 vs. Atlanta Falcons, Nov 22, 2018

1 vs. Detroit Lions, Oct 15, 2017

...2 more at 1.

Forced Fumbles 1 at New York Giants, Sep 30, 2018 1 vs. Atlanta Falcons, Dec 24, 2017

Tackles For Loss

Fumble Recoveries 1 vs. Carolina Panthers, Dec 08, 2019 1 at Carolina Panthers, Nov 17, 2019 1 vs. Seattle Seahawks, Oct 27, 2019

...11 more at 1.

TYELER DAVISON'S SINGLE-GAME HIGHS - POSTSEASON: DEFENSIVE

Total Tackles 6 vs. Carolina Panthers, Jan 07, 2018

4 vs. Los Angeles Rams, Jan 20, 2019 3 at Minnesota Vikings, Jan 14, 2018 1.0 vs. Carolina Panthers, Jan 07, 2018 Tackles For Loss 1 vs. Carolina Panthers, Jan 07, 2018

	TYELER	DAV	ISO	IN'	S 2 0	19 (GXC	RE	GU	LA	R S	ΕA	SO	N	51	ΓAΊ	ΓIS	TIC	5	(F	ΑL	.C	01	IS)	
					T.A	ACKLE	S			INT	ERCE	PTI	ION:	S	FU	MBL	ES.		ST			MIS	SC		
DATE	OPPONENT	P/S	ΤK	S	A SK	YDS	TFL \	/DS (QBH	NO	YDS	LG	TD I	PD	FF	FR Y	′DS	ΤK	5 A	FF	FR	S	Α	W/L	SCORE
09/08	at Vikings	S	6	3	3 0.0	0.0	1	2	0	0	0	0	0	0	0	0	0	0 (0 0	0	0	0	0	L	12-28
09/15	Eagles	P	3	2	1 0.0	0.0	0	0	0	0	0	0	0	0	0	0	0	0 (0 0	0	0	0	0	W	24-20
09/22	at Colts	Р	2	2	0.0	0.0	0	0	0	0	0	0	0	0	0	0	0	0 (0 0	0	0	0	0	L	24-27
09/29	Titans	S	7	2	5 0.0	0.0	0	0	0	0	0	0	0	0	0	0	0	0 (0 0	0	0	0	0	L	10-24
10/06	at Texans	Р	6	2	4 0.0	0.0	0	0	0	0	0	0	0	0	0	0	0	0 (0 0	0	0	0	0	L	32-53
10/13	at Cardinals	P	2	2	0.0	0.0	0	0	0	0	0	0	0	0	0	0	0	0 (0 0	0	0	0	0	L	33-34
10/20	Rams	S	5	2	3 0.0	0.0	1	3	0	0	0	0	0	0	0	0	0	0 (0 0	0	0	0	0	L	10-37
10/27	Seahawks	S	4	3	1 1.0	2.0	1	2	1	0	0	0	0	0	0	0	0	0 (0 0	0	0	0	0	L	20-27
11/10	at Saints	S	1	1	0.0	0.0	0	0	0	0	0	0	0	0	0	0	0	0 (0 0	0	0	0	0	W	26-9
11/17	at Panthers	S	4	1	3 0.0	0.0	1	0	0	0	0	0	0	0	0	0	0	0 (0 0	0	0	0	0	W	29-3
11/24	Buccaneers	S	3	0	3 0.0	0.0	0	0	0	0	0	0	0	0	0	0	0	0 (0 0	0	0	0	0	L	22-35
11/28	Saints	S	1	0	1 0.0	0.0	0	0	0	0	0	0	0	0	0	0	0	0 (0 0	0	0	0	0	L	18-26
12/08	Panthers	S	1	1	0.0	0.0	0	0	1	0	0	0	0	0	0	1	0	0 (0 0	0	0	0	0	W	40-20
12/15	at 49ers	S	3	2	1 0.0	0.0	0	0	0	0	0	0	0	0	0	0	0	0 (0 0	0	0	0	0	W	29-22
12/22	Jaguars	S	5	2	3 0.0	0.0	0	0	0	0	0	0	0	0	0	0	0	0 (0 0	0	0	0	0	W	24-12
12/29	at Buccaneers	S	2	1	1 0.0	0.0	0	0	0	0	0	0	0	0	0	0	0	0 (0 0	0	0	0	0	W	28-22+
2019 T	OTALS	16-12	55	26	29 1.0	2.0	4	7	2	0	0	0	0	0	0	1	0	0 (0 0	0	0	0	0	7-9	

^{+ -} Overtime

Sacks

	TYELEI	R DAV	/ISO	N'S 2	:018	G	KG I	REG	UL	AR	SE	AS	0	N S	ŝΤΑ	TI	STICS	i (SA	ΔIN	T!	5)	
				T	4CKL	ES			INT	ERCE	PTI	ON:	S	FU	MBLE	ES	ST			MIS	SC.		
DATE	OPPONENT	P/S	TK S	A SK	YDS	TFL `	YDS	QBH	NO	YDS	LG	TD	PD	FF	FR Y	DS	TK S A	FF	FR	S	Α	W/L	SCORE
09/09	Buccaneers	S	4 1	3 0.0	0.0	1	2	1	0	0	0	0	0	0	0	0	0 0 0	0	0	0	0	L	40-48
09/16	Browns									INAC	TIV	Ε										W	21-18
09/23	at Falcons									INAC	TIV	E										W	43-37+
09/30	at Giants	P	3 1	2 1.0	4.0	0	0	1	0	0	0	0	0	1	0	0	000	0	0	0	0	W	33-18
10/08	Washington	Р	10	1 0.0	0.0	0	0	0	0	0	0	0	0	0	0	0	0 0 0	0	0	0	0	W	43-19
10/21	at Ravens	S	0 0	0.0	0.0	0	0	0	0	0	0	0	0	0	0	0	000	0	0	0	0	W	24-23
10/28	at Vikings	S	2 0	2 0.0	0.0	0	0	0	0	0	0	0	0	0	0	0	0 0 0	0	0	0	0	W	30-20
11/04	Rams	S	10	1 0.0	0.0	0	0	0	0	0	0	0	0	0	0	0	000	0	0	0	0	W	45-35
11/11	at Bengals	S	10	1 0.0	0.0	0	0	0	0	0	0	0	0	0	0	0	0 0 0	0	0	0	0	W	51-14
11/18	Eagles	S	3 2	1 0.0	0.0	0	0	0	0	0	0	0	0	0	0	0	000	0	0	0	0	W	48-7
11/22	Falcons	S	0 0	0.0	0.0	0	0	0	0	0	0	0	1	0	0	0	0 0 0	0	0	0	0	W	31-17
11/29	at Cowboys	S	3 0	3 0.0	0.0	0	0	0	0	0	0	0	0	0	0	0	0 0 0	0	0	0	0	L	10-13
12/09	at Buccaneers	S	2 2	0.0	0.0	0	0	0	0	0	0	0	0	0	0	0	0 0 0	0	0	0	0	W	28-14
12/17	at Panthers	S	1 0	1 0.0	0.0	0	0	0	0	0	0	0	0	0	0	0	0 0 0	0	0	0	0	W	12-9
12/23	Steelers	S	2 2	0 1.0	6.0	1	6	1	0	0	0	0	0	0	0	0	0 0 0	0	0	0	0	W	31-28
12/30	Panthers	S	0 0	0.0	0.0	0	0	0	0	0	0	0	0	0	0	0	000	0	0	0	0	L	14-33
2018 T	OTALS	14-12	23 8	15 2.0	10.0	2	8	3	0	0	0	0	1	1	0	0	0 0 0	0	0	0	0	13-3	

^{+ -} Overtime

TYELER DAVISON'S 2017 GXG REGULAR SEASON STATISTICS (SAINTS)

				T.	ACKLE	S			INT	ERCE	PTI	ON:	S	FU	MBLES		ST			MI:	SC		
DATE	OPPONENT	P/S	TK	S A SK	YDS	TFL	YDS (QBH	NO Y	′DS	LG	TD	PD	FF	FR YD	S	TK S A	FF	FR	S	Α	W/L	SCORE
09/11	at Vikings	S	2	1 1 0.0	0.0	0	0	0	0	0	0	0	0	0	0	0	0 0 0	0	0	0	0	L	19-29
09/17	Patriots	S	4	3 1 0.0	0.0	0	0	0	0	0	0	0	0	0	0	0	000	0	0	0	0	L	20-36
09/24	at Panthers	S	1	1 0 0.0	0.0	0	0	0	0	0	0	0	0	0	0	0	000	0	0	0	0	W	34-13
10/01	at Dolphins	S	1	1 0 0.0	0.0	1	10	0	0	0	0	0	0	0	0	0	000	0	0	0	0	W	20-0
10/15	Lions	S	3	2 1 0.0	0.0	0	0	1	0	0	0	0	1	0	0	0	000	0	0	0	0	W	52-38
10/22	at Packers	S	1	0 1 0.0	0.0	0	0	0	0	0	0	0	0	0	0	0	000	0	0	0	0	W	26-17
10/29	Bears	S	2	1 1 0.0	0.0	1	1	1	0	0	0	0	0	0	0	0	000	0	0	0	0	W	20-12
11/05	Buccaneers	S	2	1 1 0.0	0.0	0	0	0	0	0	0	0	0	0	0	0	000	0	0	0	0	W	30-10
11/12	at Bills	S	1	1 0 0.0	0.0	0	0	0	0	0	0	0	0	1	0	0	0 0 0	0	0	0	0	W	47-10
11/19	Washington	S	2	2 0 0.0	0.0	0	0	0	0	0	0	0	0	0	0	0	000	0	0	0	0	W	34-31+
11/26	at Rams	S	2	2 0 0.0	0.0	0	0	0	0	0	0	0	0	0	0	0	000	0	0	0	0	L	20-26
12/03	Panthers	S	4	3 1 0.0	0.0	0	0	0	0	0	0	0	0	0	0	0	000	0	0	0	0	W	31-21
12/07	at Falcons	S	0	0 0 0.0	0.0	0	0	0	0	0	0	0	0	0	0	0	000	0	0	0	0	L	17-20
12/17	Jets	S	1	0 1 0.0	0.0	0	0	0	0	0	0	0	0	0	0	0	0 0 0	0	0	0	0	W	31-19
12/24	Falcons	S	3	3 0 0.0	0.0	1	1	0	0	0	0	0	0	1	0	0	0 0 0	0	0	0	0	W	23-13
12/31	at Buccaneers	S	2	1 1 0.0	0.0	0	0	0	0	0	0	0	0	0	0	0	0 0 0	0	0	0	0	L	24-31
2017 To	OTALS.	16-16	21	22 9 0 0	0.0	3	12	2	0	0	٥	0	1	2	0	n	0 0 0	0	Λ	Ω	Δ	11-5	

^{+ -} Overtime

	TYE	LER D	AVI	SC	IN'	5 2	018	3 G)	(G F	205	TSI	A	50I	N !	ST.	ΑT	151	IC	s (SI	AIN	IT5	5)			
					Т	ACKL	.ES			IN.	TERC	EPTI	ONS	5	FU	MB	LES		ST			MIS	SC			
DATE	OPPONENT	P/S	TK S	Α	SK	YDS	TFL	YDS	QBH	NO	YDS	LG	TD	PD	FF	FR	YDS	ΤK	S A	FF	FR	S	Α	W/L	SCORE	
01/12	Feeter	c	2 1	1 1		0.0	_			_		_	_	_	_	_	_	_	0 0	_	_	_	_	14/	20.14	П

+ - Overtime

TYELER DAVISON'S 2017 GXG POSTSEASON STATISTICS (SAINTS)

		7711	-		-11	-	•	٠.,	. · ·		100			1					י ב	٠.	ш,		.,		
					Т	ACK	LES			IN	TERC	EPTI	ON	S	FU	MBI	LES		ST			MI:	SC		
DATE	OPPONENT	P/S	ΤK	S A	SK	YDS	TFL	YDS	QBH	NO	YDS	LG	TD	PD	FF	FR '	YDS	ΤK	S A	FF	FR	S	Α	W/L	SCORE
01/07	Panthers	S	6	1 5	1.0	10.0	1	10	1	0	0	0	0	0	0	0	0	0	0 0	0	0	0	0	W	31-26
01/14	at Vikings	S	3	0 3	0.0	0.0	0	0	0	0	0	0	0	0	0	0	0	0	0 0	0	0	0	0	L	24-29
2017 T	OTALS	2-2	9	1 8	1.0	10.0	1	10	1	0	0	0	0	0	0	0	0	0	0 0	0	0	0	0	1-1	

- » Recorded 251 total tackles (183 solo), three interceptions, two forced fumbles and 22 passes defensed in 77 games (24 starts) over six NFL seasons.
- Totaled 37 tackles (25 solo) and had five passes defensed in nine games with five starts for Cincinnati in 2019.
- Has appeared in one postseason game and tallied two solo tackles and a forced fumble in the AFC Wild Card Round following the 2014 season.

COLLEGE

- » Recorded 167 total tackles (105 solo), 30 passes defensed, 10 interceptions, 10 tackles for loss, three forced fumbles and one fumble recovery in 44 career games (40 starts) over four seasons at Michigan State.
- » Became the first player in program history to win the Jim Thorpe Award, given annually to the nation's best defensive back.

- » Named first-team All-Big Ten as both a junior and senior in 2012 and 2013.
- » Became the first Spartan cornerback to be named a unanimous first-team All-American as a senior in 2013.
- Set career highs in total tackles (62), passes defensed (14), interceptions (four) and forced fumbles (two) as a senior in 2013.
- » Helped Michigan State lead the nation in fewest yards allowed per game and the lowest third-down conversion percentage as a senior in 2013.

PERSONAL

- » Native of Dry Branch, Ga.
- >> Lettered in football, basketball and track at Twiggs County High School in Jeffersonville, Ga.
- » Majored in communications at Michigan State and earned an MBA from the University of Miami (Fla.)

TRANSACTIONS

- » Originally selected by the Cincinnati Bengals in the first round (24th overall) of the 2014 NFL Draft.
- » Re-signed with Cincinnati on March 25, 2019.
- » Signed with the Atlanta Falcons as an unrestricted free agent on August 3, 2020.

	DA	RQUEZE			10'	S 1	NFL	RE	GUI	LAR	SE	ASC	JN E	DEF	EN:	S۱۱	ΙE	51	ATI	ST	TC	5				
							TΑ	CKLE:	S			١N	NTERC	CEPT	IONS	5	FL	JMB	LES			ST			MI:	SC
DATE	TEAM	GP	GS	ΤK	S	Α	TFL	YDS	SK	YDS	QBH	NO	YDS	LG	TD	PD	FF	FR	YDS	ΤK	S	Α	FF	FR	S	Α
2019	Bengals	9	5	37	25	12	1	2	0.0	0.0	2	0	0	0	0	5	0	0	0	0	0	0	0	0	0	0
2018	Bengals	13	9	67	53	14	1	1	0.0	0.0	0	0	0	0	0	6	2	1	0	1	1	0	0	0	0	0
2017	Bengals	16	6	83	59	24	2	9	2.0	6.0	1	2	109	89t	1	6	0	0	0	2	2	0	0	0	0	0
2016	Bengals	15	3	41	28	13	0	0	0.0	0.0	1	0	0	0	0	1	0	0	0	6	4	2	0	0	0	0
2015	Bengals	10	1	16	12	4	0	0	0.0	0.0	0	1	10	10	0	3	0	0	0	4	2	2	0	0	0	0
2014	Bengals	14	0	7	6	1	1	3	1.0	3.0	1	0	0	0	0	1	0	0	0	10	8	2	0	0	0	0
NFL TO	TALS	77	24	251	183	68	5	15	3.0	9.0	5	3	119	89t	1	22	2	1	0	23	17	6	0	0	0	0

		DARQUE	ZE DE	NN	IAI	RD'S	NF	L P	DST	SEA	SOI	N DE	FE	NS	IVE	5	TA	TIS	TIC	:5					
							TACKI					NTERC						LES			ST			MIS	
DATE	TEAM	GP	GS	TK	S	A TF	L YDS	SK	YDS	QBH	NO	YDS	LG	TD	PD	FF	FR	YDS	TK	S	Α	FF	FR	S	Α
2014	Bengals	1	0	2	2	0	0 0	0.0	0.0	0	0	0	0	0	0	1	0	0	0	0	0	0	0	0	0
NFL TO	TALS	1	0	2	2	0	0 0	0.0	0.0	0	0	0	0	0	0	1	0	0	0	0	0	0	0	0	0

DARQUEZE DENNARD'S SINGLE-GAME HIGHS: DEFENSIVE

Total Tackles	10 vs. Indianapolis Colts, Oct 29, 2017	Tackles For Loss	1 vs. Baltimore Ravens, Nov 10, 2019
	10 at Green Bay Packers, Sep 24, 2017		1 vs. Pittsburgh Steelers, Oct 14, 2018
	9 at Oakland Raiders, Nov 17, 2019		3 more at 1.
Sacks	1.0 at Cleveland Browns, Oct 01, 2017	Interceptions	1 at Baltimore Ravens, Dec 31, 2017
	1.0 at Green Bay Packers, Sep 24, 2017		1 at Tennessee Titans, Nov 12, 2017
	1 more at 1.0.		1 more at 1.
Passes Defensed	2 vs. Jacksonville Jaguars, Oct 20, 2019	Interception Return Yards	89 at Baltimore Ravens, Dec 31, 2017
	2 at Pittsburgh Steelers, Dec 30, 2018		20 at Tennessee Titans, Nov 12, 2017
	1 at Cleveland Browns, Dec 08, 2019		10 at Buffalo Bills, Oct 18, 2015
	17 more at 1.	Special Teams Tackles	2 at Dallas Cowboys, Oct 09, 2016
Forced Fumbles	1 at Pittsburgh Steelers, Dec 30, 2018		2 at Oakland Raiders, Sep 13, 2015
	1 vs. Oakland Raiders, Dec 16, 2018		2 more at 2.

DARQUEZE DENNARD'S SINGLE-GAME HIGHS - POSTSEASON: DEFENSIVE

Total Tackles 2 at Indianapolis Colts, Jan 04, 2015 Forced Fumbles 1 at Indianapolis Colts, Jan 04, 2015

Fumble Recoveries 1 vs. Oakland Raiders, Dec 16, 2018

DARQUEZE DENNARD'S 2019 GXG REGULAR SEASON STATISTICS (BENGALS)

					TA	ACKLE	ES			INT	ERCE	PTI	ON:	S	FU	MBLE	S	S7	-		MIS	SC		
DATE	OPPONENT	P/S	TK	S	A SK	YDS	TFL \	/DS C	(BH	NO Y	/DS	LG	TD	PD	FF	FR Y	DS	TK S A	FF	FR	S	Α	W/L	SCORE
09/08	at Seahawks									DID	NO	T PL	ΑY										L	20-21
09/15	49ers									RESE	ERVE	D/I	PUP										L	17-41
09/22	at Bills									RESE	ERVE	D/F	PUP										L	17-21
09/30	at Steelers									RESE	ERVE	D/I	PUP										L	3-27
10/06	Cardinals									RESE	ERVE	D/F	PUP										L	23-26
10/13	at Ravens									RESE	ERVE	D/I	PUP										L	17-23
10/20	Jaguars	S	5	5	0.0	0.0	0	0	0	0	0	0	0	2	0	0	0	0 0 0	0	0	0	0	L	17-27
10/27	at Rams									II.	VAC.	TIVI	Ξ										L	10-24
11/10	Ravens	Р	2	1	1 0.0	0.0	- 1	2	0	0	0	0	0	0	0	0	0	0 0 0	0	0	0	0	L	13-49
11/17	at Raiders	S	9	4	5 0.0	0.0	0	0	0	0	0	0	0	0	0	0	0	000	0	0	0	0	L	10-17
11/24	Steelers	S	5	3	2 0.0	0.0	0	0	1	0	0	0	0	1	0	0	0	000	0	0	0	0	L	10-16
12/01	Jets	Р	2	2	0.0	0.0	0	0	0	0	0	0	0	1	0	0	0	000	0	0	0	0	W	22-6
12/08	at Browns	S	2	1	1 0.0	0.0	0	0	0	0	0	0	0	1	0	0	0	0 0 0	0	0	0	0	L	19-27
12/15	Patriots	S	4	3	1 0.0	0.0	0	0	0	0	0	0	0	0	0	0	0	000	0	0	0	0	L	13-34
12/22	at Dolphins	Р	8	6	2 0.0	0.0	0	0	1	0	0	0	0	0	0	0	0	0 0 0	0	0	0	0	L	35-38+
12/29	Browns									RESE	ERVE	D/I	PUP										W	33-23
2019 T	OTALS	8-5	37	25	12 0.0	0.0	1	2	2	0	0	0	0	5	0	0	0	000	0	0	0	0	2-14	

^{+ -} Overtime

	DARQUEZ	E DEI	NN/	ΑR	D'S 2	2018	G)	XG A	ΙEC	BUL	AR	SI	A!	50	N	ST	ΑT	IS'	ΓIC	5	(B	EN	G	ALS]	
					TA	ACKLES	5			INT	ERCE	PTI	ON:	S	FU	MBLI	ES		ST			MIS	SC		
DATE	OPPONENT	P/S	TK	S	A SK	YDS T	FL \	/DS Q	ВН	NO ,	/DS	LG	TD	PD	FF	FR Y	DS	TK	S A	FF	FR	S	Α	W/L	SCORE
09/09	at Colts	Р	3	2	1 0.0	0.0	0	0	0	0	0	0	0	1	0	0	0	0	0 0	0	0	0	0	W	34-23
09/13	Ravens	S	8	6	2 0.0	0.0	0	0	0	0	0	0	0	0	0	0	0	1	10	0	0	0	0	W	34-23
09/23	at Panthers	S	5	3	2 0.0	0.0	0	0	0	0	0	0	0	0	0	0	0	0	0 0	0	0	0	0	L	21-31
09/30	at Falcons	Р	5	5	0.0	0.0	0	0	0	0	0	0	0	1	0	0	0	0	0 0	0	0	0	0	W	37-36
10/07	Dolphins	S	3	2	1 0.0	0.0	0	0	0	0	0	0	0	0	0	0	0	0	0 0	0	0	0	0	W	27-17
10/14	Steelers	Р	4	4	0.0	0.0	1	1	0	0	0	0	0	0	0	0	0	0	0 0	0	0	0	0	L	21-28
10/21	at Chiefs									11	VAC	TIVE												L	10-45
10/28	Buccaneers									11	VAC	TIVE	Ξ											W	37-34
11/11	Saints									11	VAC.	TIVE	Ξ											L	14-51
11/18	at Ravens	S	6	6	0.0	0.0	0	0	0	0	0	0	0	0	0	0	0	0	0 0	0	0	0	0	L	21-24
11/25	Browns	S	5	2	3 0.0	0.0	0	0	0	0	0	0	0	0	0	0	0	0	0 0	0	0	0	0	L	20-35
12/02	Broncos	S	3	2	1 0.0	0.0	0	0	0	0	0	0	0	0	0	0	0	0	0 0	0	0	0	0	L	10-24
12/09	at Chargers	S	3	3	0.0	0.0	0	0	0	0	0	0	0	1	0	0	0	0	0 0	0	0	0	0	L	21-26
12/16	Raiders	S	8	7	1 0.0	0.0	0	0	0	0	0	0	0	1	1	1	0	0	0 0	0	0	0	0	W	30-16
12/23	at Browns	Р	7	6	1 0.0	0.0	0	0	0	0	0	0	0	0	0	0	0	0	0 0	0	0	0	0	L	18-26
12/30	at Steelers	S	7	5	2 0.0	0.0	0	0	0	0	0	0	0	2	1	0	0	0	0 0	0	0	0	0	L	13-16
2018 T	OTALS	13-9	67	53	14 0.0	0.0	1	1	0	0	0	0	0	6	2	1	0	1	1 0	0	0	0	0	6-10	

DARQUEZE DENNARD'S 2017 GXG REGULAR SEASON STATISTICS (BENGALS)

					TA	CKLE	S			IN	ΓERC	EPTI	ONS	5	FU	MBL	ES		ST			MIS	SC		
DATE	OPPONENT	P/S	TK	S	A SK	YDS	TFL	YDS (QBH	NO	YDS	LG	TD I	PD	FF	FR Y	DS	ΤK	S A	FF	FR	S	Α	W/L	SCORE
09/10	Ravens	S	4	2	2 0.0	0.0	0	0	0	0	0	0	0	1	0	0	0	0	0 0	0	0	0	0	L	0-20
09/14	Texans	P	3	3	0.0	0.0	0	0	0	0	0	0	0	1	0	0	0	0	0 0	0	0	0	0	L	9-13
09/24	at Packers	Р	10	7	3 1.0	0.0	0	0	0	0	0	0	0	0	0	0	0	0	0 0	0	0	0	0	L	24-27+
10/01	at Browns	S	4	3	1 1.0	6.0	1	6	1	0	0	0	0	0	0	0	0	0	0 0	0	0	0	0	W	31-7
10/08	Bills	S	3	2	1 0.0	0.0	0	0	0	0	0	0	0	0	0	0	0	0	0 0	0	0	0	0	W	20-16
10/22	at Steelers	P	7	5	2 0.0	0.0	0	0	0	0	0	0	0	0	0	0	0	0	0 0	0	0	0	0	L	14-29
10/29	Colts	Р	10	7	3 0.0	0.0	0	0	0	0	0	0	0	1	0	0	0	0	0 0	0	0	0	0	W	24-23
11/05	at Jaguars	Р	5	4	1 0.0	0.0	0	0	0	0	0	0	0	0	0	0	0	0	0 0	0	0	0	0	L	7-23
11/12	at Titans	Р	3	3	0.0	0.0	0	0	0	1	20	20	0	1	0	0	0	1	10	0	0	0	0	L	20-24
11/19	at Broncos	S	8	8	0.0	0.0	0	0	0	0	0	0	0	1	0	0	0	0	0 0	0	0	0	0	W	20-17
11/26	Browns	Р	2	1	1 0.0	0.0	0	0	0	0	0	0	0	0	0	0	0	0	0 0	0	0	0	0	W	30-16
12/04	Steelers	P	7	1	6 0.0	0.0	0	0	0	0	0	0	0	0	0	0	0	0	0 0	0	0	0	0	L	20-23
12/10	Bears	S	4	4	0.0	0.0	0	0	0	0	0	0	0	0	0	0	0	0	0 0	0	0	0	0	L	7-33
12/17	at Vikings	S	5	3	2 0.0	0.0	0	0	0	0	0	0	0	0	0	0	0	0	0 0	0	0	0	0	L	7-34
12/24	Lions	Р	7	5	2 0.0	0.0	1	3	0	0	0	0	0	0	0	0	0	0	0 0	0	0	0	0	W	26-17
12/31	at Ravens	P	1	1	0.0	0.0	0	0	0	1	89	89	1	1	0	0	0	1	10	0	0	0	0	W	31-27
2017 T	OTALS	16-6	83	59	24 2.0	6.0	2	9	1	2	109	89t	1	6	0	0	0	2	2 0	0	0	0	0	7-9	
2017 II		10-0	03	23	24 2.0	0:0	2	9	- 4	2	109	०५६	-	О	U	U	U		Z-U	U	U	U	U	7-7	

^{+ -} Overtime

- » Spent the majority of the 2019 season on the Falcons' practice squad.
- Drafted by the New England Patriots in the seventh round (219th overall) of the 2018 NFL Draft.
- In the Patriots' first preseason game of the 2018 season, he completed two of five passes for 21 yards and no touchdowns.
- In the Patriots' final preseason game of the 2018 season, he went 18-32 for 157 yards with one touchdown pass and two interceptions. He also ran for 113 yards on seven carries, including an 86-yard touchdown run.
- » Holds the record for longest quarterback run in Patriots preseason history.

COLLEGE

» Spent his freshman and sophomore season's (2014-2015) at Purdue where he started in a total of 12 games and had 16 touchdowns.

- Transferred to LSU for his junior and senior seasons (2016-2017) where he started in 23 games, passed for 4.586 vards and 27 touchdowns.
- Ranked among the Top 10 quarterbacks in LSU history for passing yards per game (No. 3 at 191.1 yards per game), completion percentage (No. 6 at 59.7 percent), passing yards (No. 8 at 4.586), and completions (No. 9 at 325).
- SEC Community Service team (2016), SEC Academic Honor Roll (2016), Vice-Chair of the SEC Football Leadership Council (2017), SEC Football Scholar-Athlete of the Year (2017), CoSIDA Academic All-District (2017).

PERSONAL

- » Attended Terre Haute Sough Vigo High School.
- » Achieved Eagle Scout ranking through Boy Scouts program.
- Sometimes of the second of

IN THE COMMUNITY

Giving Back

- » In his first season with the Falcons, Etling participated in First Down for Fighters, an event to honor cancer survivors and fighters for their battle and all they do to give back to their community, in 2019.
- » As part of the Falcons' Hometown Huddle, Etling visited Children's Healthcare of Atlanta Egleston, where players went on room-to-room visits interaction with patients and their families.
- » Prior to a Week 7 game against the Cardinals in 2019, Etling and a group of teammates visited Luke Air Force Base in Arizona where players participated in military simulations on base and took part in a meet and greet with service members.

TRANSACTIONS

- » Drafted by the New England Patriots in the seventh round (219th overall) of the 2018 NFL Draft
- » On September 1, 2018, he was waived by the Patriots and was signed to the practice squad the next day
- » Signed a reserve/future contract with the Patriots on February 5, 2019
- » Waived by the Patriots on August 13, 2019
- » Claimed off of waivers by the Atlanta Falcons on August 14, 2019
- » Promoted to the Atlanta Falcons active roster on October 26, 2019, waived on October 28, 2019, and re-signed to the practice squad

		DANNY	ETLIN	IG'S N	FL REG	ULAR	SEAS	ON PA	SSINC	G STA	TISTI	CS		
DATE	TEAM	GP	GS	ATT.	CMP.	PCT.	YDS	AVG.	TD	INT.	LG	SK	LST	RATE
2019	Falcons	0	0	0	0	0.0	0	0.0	0	0	0	0	0	0.0
2018	Patriots	0	0	0	0	0.0	0	0.0	0	0	0	0	0	0.0
TOTAL	.S	0	0	0	0	0.0	0	0.0	0	0	0	0	0	0.0

		DANN	IY ETI	LING'S	NFL P	OSTSE	ASON	PASS	ING S	TATIS	STICS	;		
DATE	TEAM	GP	GS	ATT.	CMP.	PCT.	YDS	AVG.	TD	INT.	LG	SK	LST	RATE
2018	Patriots	0	0	0	0	0.0	0	0.0	0	0	0	0	0	0.0
TOTAL	.S	0	0	0	0	0.0	0	0.0	0	0	0	0	0	0.0

		DANNY	ETLIN	IG'S NFL REGULAR SEA	SON RUSHING STAT	TISTICS
DATE	TEAM	NO.	YDS.	AVG.	LG	TD
2019	Falcons	0	0	0.0	0	0
2018	Patriots	0	0	0.0	0	0
TOTAL	_S	0	0	0.0	0	0

DANNY ETLING'S NFL POSTSEASON RUSHING STATISTICS

DATE	TEAM	NO.	YDS.	AVG.	LG	TD
2018	Patriots	0	0	0.0	0	0
TOTAL	_S	0	0	0.0	0	0

DANNY ETLING'S NFL REGULAR SEASON PASSING/RUSHING STATISTICS

								PASSI	NG							RU	SHING		
DATE	TEAM	GP	GS	ATT.	CMP.	PCT.	YDS	AVG.	TD	INT.	LG	SK	LST	RATE	NO.	YDS.	AVG.	LG	TD
2019	Falcons	0	0	0	0	0.0	0	0.0	0	0	0	0	0	0.0	0	0	0.0	0	0
2018	Patriots	0	0	0	0	0.0	0	0.0	0	0	0	0	0	0.0	0	0	0.0	0	0
TOTAI	LS	0	0	0	0	0.0	0	0.0	0	0	0	0	0	0.0	0	0	0.0	0	0

DANNY ETLING'S NFL POSTSEASON PASSING/RUSHING STATISTICS

								PASSI	NG							RU	SHING		
DATE	TEAM	GP	GS	ATT.	CMP.	PCT.	YDS	AVG.	TD	INT.	LG	SK	LST	RATE	NO.	YDS.	AVG.	LG	TD
2018	Patriots	0	0	0	0	0.0	0	0.0	0	0	0	0	0	0.0	0	0	0.0	0	0
TOTAL	_S	0	0	0	0	0.0	0	0.0	0	0	0	0	0	0.0	0	0	0.0	0	0

DANNY ETLING'S 2019 GXG REGULAR SEASON STATISTICS (FALCONS)

							PA	SSING					R	USHII	٧G			
DATE	OPPONENT	P/S	ATT	CMP	YDS	PCT	Y/A	Y/C	TD IN	IT LG	SK/YD	RATE	ATT	YDS	LG	TD	W/L	SCORE
09/08	at Vikings							PR/	ACTIC	SQUAD)						L	12-28
09/15	Eagles							PR/	ACTIC	SQUAD)						W	24-20
09/22	at Colts							PR/	ACTIC	SQUAD)						L	24-27
09/29	Titans							PR/	ACTIC	SQUAD)						L	10-24
10/06	at Texans							PR/	ACTIC	SQUAD)						L	32-53
10/13	at Cardinals							PR/	ACTIC	SQUAD)						L	33-34
10/20	Rams							PR/	ACTIC	SQUAD)						L	10-37
10/27	Seahawks						DII	TONC	PLAY	(NON-IN	IJURY)						L	20-27
11/10	at Saints							PR/	ACTIC	SQUAD)						W	26-9
11/17	at Panthers							PR/	ACTIC	SQUAD)						W	29-3
11/24	Buccaneers							PR/	ACTIC	SQUAD)						L	22-35
11/28	Saints							PR/	ACTIC	SQUAD)						L	18-26
12/08	Panthers							PR/	ACTIC	SQUAD)						W	40-20
12/15	at 49ers							PR/	ACTIC	SQUAD)						W	29-22
12/22	Jaguars							PR/	ACTIC	SQUAD)						W	24-12
12/29	at Buccaneers							PR/	ACTIC	SQUAD)						W	28-22+
2019 T	OTALS	0-0	0	0	0	0.0	0.0	0.0	0	0 0	0/0	0.0	0	0	0	0	7-9	

^{+ -} Overtime

DANNY ETLING'S 2018 GXG REGULAR SEASON STATISTICS (F	PATRIOTS)

								SSIING							USHI				
DATE	OPPONENT	P/S	ATT	CMP	YDS	PCT	Y/A	Y/C	TD	INT	LG S	K/YD	RATE	ATT	YDS	LG	TD	W/L	SCORE
09/09	Texans							PR	ACTI	CE SQ	UAD							W	27-20
09/16	at Jaguars							PR	ACTI	CE SQ	UAD							L	20-31
09/23	at Lions							PR	ACTI	CE SQ	UAD							L	10-26
09/30	Dolphins							N	O TC	N ROS	STER							W	38-7
10/04	Colts							N	O TC	N ROS	STER							W	38-24
10/14	Chiefs							N	O TC	N ROS	STER							W	43-40
10/21	at Bears							N	O TC	N ROS	STER							W	38-31
10/29	at Bills							PR	ACTI	CE SQ	UAD							W	25-6
11/04	Packers							PR	ACTI	CE SQ	UAD							W	31-17
11/11	at Titans							PR	ACTI	CE SQ	UAD							L	10-34
11/25	at Jets							PR	ACTI	CE SQ	UAD							W	27-13
12/02	Vikings							PR	ACTI	CE SQ	UAD							W	24-10
12/09	at Dolphins							PR	ACTI	CE SQ	UAD							L	33-34
12/16	at Steelers							PR	ACTI	CE SQ	UAD							L	10-17
12/23	Bills							PR	ACTI	CE SQ	UAD							W	24-12
12/30	Jets							PR	ACTI	CE SQ	UAD							W	38-3
2018 T	OTALS	0-0	0	0	0	0.0	0.0	0.0	0	0	0	0/0	0.0	0	0	0	0	11-5	

DANNY ETLING'S 2018 GXG POSTSEASON STATISTICS (PATRIOTS)

0-0 0 0 0 0.0 0.0 0.0 0 0 0 0/0 0.0 0

 DATE
 OPPONENT
 P/S
 ATT
 CMP
 YDS
 PCT
 Y/A
 Y/C
 TD
 INT
 LG
 SK/YD
 RATE
 ATT
 YDS
 LG
 TD
 W/L
 SCORE

 01/13
 Chargers
 PRACTICE SQUAD
 W
 41-28

 01/20
 at Chiefs
 PRACTICE SQUAD
 W
 37-31+

 02/03
 at Rams
 PRACTICE SQUAD
 W
 13-3

0 0 0 3-0

2018 TOTALS + - Overtime

- The six-year pro has seen action in 63 games with 21 starts recording 141 tackles (104 solo), 43 QB hits, 27.5 sacks, 12 passes defensed and six forced fumbles. In six postseason games, Fowler has totaled 17 tackles (13 solo), six QB hits and 3.5 sacks.
- Produced 58 tackles (40 solo), a career-high 11.5 sacks, 16 QB hits, six passes defensed and two forced fumbles in 16 games with 14 starts for the Los Angeles Rams in 2019.
- Selected by the Jacksonville Jaguars in the first round (third overall) of the 2015 NFL Draft.
- » Spent two and a half seasons with the Jaguars where he played in 39 games with one start and recorded 62 tackles (49 solo), 13 sacks and five passes defensed.
- » Traded to the Los Angeles Rams mid-season in 2018. Appeared in 24 games with 20 starts. Recorded 79 tackles (55 solo), 24 sacks and seven passes defensed.

COLLEGE

- 2014 Second Team All-American, Sports Illustrated Honorable Mention All-America Honors, SEC First Team, Defensive MVP. Recorded 60 tackles, 15 tackles for loss and 8.5 sacks.
- 2013 All-SEC Second Team; Led the team with 10.5 tackles for loss and ranked second with 3.5 sacks.
- 2012 Saw action in all 13 games; CBSSports.com Freshman All American; Second leading tackler among freshmen.

PERSONAL

» Born in St. Petersburg, Florida and attended Lakewood Senior High School.

TRANSACTIONS

- Selected in the first round (3rd overall) of the 2015 NFL Draft by the Jacksonville Jaguars.
- » Traded to the Los Angeles Rams on October 30, 2018 in exchange for a compensatory third-round selection (Quincy Williams) in the 2019 NFL Draft and a fifth-round selection in the 2020 NFL Draft.
- » Signed a one-year contract extension with the Rams on March 11, 2019.
- » Signed by the Atlanta Falcons as an unrestricted free agent on March 25, 2020.

	D	ANTE FO	WLEF	ł J	R.'S	N	FL	REG	UL/	AR S	EAS	ON	I DE	FEI	NS	V	E S	ΤA	TIS	H	C S	•				
							TA	ACKLE	S			IN	ITERC	EPT	ION:	5	FU	МВ	LES			ST			MIS	5C
DATE	TEAM	GP	GS	TK	S	Α	TFL	YDS	SK	YDS	QBH	NO	YDS	LG	TD	PD	FF	FR	YDS	ΤK	S	Α	FF	FR	S	Α
2019	Rams	16	14	58	40	18	16	76	11.5	84.0	16	0	0	0	0	6	2	1	26	0	0	0	0	0	0	0
2018	Rams	8	6	21	15	6	4	15	2.0	18.0	5	0	0	0	0	1	1	1	0	0	0	0	0	0	0	0
						٧	Vent	from	Jacks	onville	to L.	A. Ra	ms.													
2018	Jaguars	7	0	9	8	1	1	8	2.0	16.0	1	0	0	0	0	0	1	1	0	0	0	0	0	0	0	0
2018	TOTAL	15	6	30	23	7	5	23	4.0	34.0	6	0	0	0	0	- 1	2	2	0	0	0	0	0	0	0	0
2017	Jaguars	16	0	21	18	3	7	38	8.0	49.0	10	0	0	0	0	0	2	2	53	0	0	0	0	0	0	0
2016	Jaguars	16	1	32	23	9	6	26	4.0	26.5	11	0	0	0	0	5	0	0	0	0	0	0	0	0	0	0
NFL TO	TALS	63	21	141	104	37	34	163	27.5	193.5	43	0	0	0	0	12	6	5	79	0	0	0	0	0	0	0

		DANTE	FUWL	H	J	R.	·5 I	NFL	PU:	5T5	EA5	UN	DEF	EN	1511	VE	51	AL	1151	Ш	5					
							T.	ACKL	ES			IN	ITERC	EPT	IONS	5	FU	ΙМΒ	LES			ST			MIS	5C
DATE	TEAM	GP	GS	TK	S	Α	TFL	YDS	SK	YDS	QBH	NO	YDS	LG	TD	PD	FF	FR	YDS	ΤK	S	Α	FF	FR	S	Α
2018	Rams	3	3	12	8	4	4	21	1.5	8.5	3	0	0	0	0	0	0	0	0	0	0	0	0	0	0	0
2017	Jaguars	3	0	5	5	0	2	4	2.0	4.0	3	0	0	0	0	1	0	0	0	0	0	0	0	0	0	0
NFL TO	TALS	6	3	17	13	4	6	25	3.5	12.5	6	0	0	0	0	1	0	0	0	0	o	0	0	0	0	0

DANTE FOWLER JR.'S SINGLE-GAME HIGHS: DEFENSIVE

Total Tackles	7 at Atlanta Falcons, Oct 20, 2019 6 at San Francisco 49ers, Dec 21, 2019 6 at Dallas Cowboys, Dec 15, 2019	Forced Fumbles	1 at San Francisco 49ers, Dec 21, 2019 1 at Atlanta Falcons, Oct 20, 2019 4 more at 1.
	2 more at 6.	Fumble Recoveries	1 at Pittsburgh Steelers, Nov 10, 2019
Sacks	3.0 at Atlanta Falcons, Oct 20, 2019		1 vs. Seattle Seahawks, Nov 11, 2018
	2.5 at San Francisco 49ers, Dec 21, 2019		3 more at 1.
	2.0 at Carolina Panthers, Sep 08, 2019	Tackles For Loss	3 at San Francisco 49ers, Dec 21, 2019
	1 more at 2.0.		3 at Atlanta Falcons, Oct 20, 2019
Passes Defense	d 2 at Arizona Cardinals, Dec 01, 2019		1 more at 3.
	2 vs. Tennessee Titans, Dec 24, 2016		
	1 vs. Arizona Cardinals, Dec 29, 2019		

...7 more at 1.

DANTE FOWLER JR.'S SINGLE-GAME HIGHS - POSTSEASON: DEFENSIVE

Total Tackles 5 at New Orleans Saints, Jan 20, 2019 4 vs. New England Patriots, Feb 03, 2019

3 vs. Dallas Cowboys, Jan 12, 2019

...1 more at 3.

Sacks 2.0 at New England Patriots, Jan 21, 2018 1.0 vs. Dallas Cowboys, Jan 12, 2019 0.5 at New Orleans Saints, Jan 20, 2019 Passes Defensed 1 at Pittsburgh Steelers, Jan 14, 2018
Tackles For Loss 2 vs. New England Patriots, Feb 03, 2019
2 at New England Patriots, Jan 21, 2018
1 at New Orleans Saints, Jan 20, 2019

...1 more at 1.

	DANTE	FOW	LEF	1	IR.'S	201	9 (SXG	RE	GU	LAF	5	EA	S	ON	5	TA	ΓIS	TI	cs	(R A	M	S)	
					T	ACKLE	S			IN	ΓERCE	PTI	ONS	S	FU	MBI	LES		ST			MI	SC		
DATE	OPPONENT	P/S	TK	S	A SK	YDS	TFL	YDS (QBH	NO	YDS	LG	TD I	PD	FF	FR `	YDS	ΤK	S A	FF	FR	S	Α	W/L	SCORE
09/08	at Panthers	S	2	2	0 2.0	17.0	2	17	3	0	0	0	0	0	0	0	0	0	0 0	0	0	0	0	W	30-27
09/15	Saints	S	6	4	2 0.0	0.0	1	5	0	0	0	0	0	0	0	0	0	0	0 0	0	0	0	0	W	27-9
09/22	at Browns	S	4	2	2 0.0	0.0	0	0	0	0	0	0	0	1	0	0	0	0	0 0	0	0	0	0	W	20-13
09/29	Buccaneers	S	4	1	3 0.0	0.0	1	3	0	0	0	0	0	0	0	0	0	0	0 0	0	0	0	0	L	40-55
10/03	at Seahawks	S	4	2	2 0.0	0.0	1	0	0	0	0	0	0	0	0	0	0	0	0 0	0	0	0	0	L	29-30
10/13	49ers	S	1	0	1 0.0	0.0	0	0	0	0	0	0	0	0	0	0	0	0	0 0	0	0	0	0	L	7-20
10/20	at Falcons	S	7	6	1 3.0	22.0	3	17	4	0	0	0	0	1	1	0	0	0	0 0	0	0	0	0	W	37-10
10/27	Bengals	S	4	3	1 1.5	13.5	1	9	2	0	0	0	0	0	0	0	0	0	0 0	0	0	0	0	W	24-10
11/10	at Steelers	S	2	1	1 0.0	0.0	1	0	0	0	0	0	0	0	0	1	26	0	0 0	0	0	0	0	L	12-17
11/17	Bears	S	0	0	0.0	0.0	0	0	0	0	0	0	0	0	0	0	0	0	0 0	0	0	0	0	W	17-7
11/25	Ravens	Р	4	4	0.0	0.0	0	0	0	0	0	0	0	0	0	0	0	0	0 0	0	0	0	0	L	6-45
12/01	at Cardinals	S	2	2	0 1.0	12.0	2	12	1	0	0	0	0	2	0	0	0	0	0 0	0	0	0	0	W	34-7
12/08	Seahawks	Р	4	2	2 1.5	9.5	1	5	3	0	0	0	0	0	0	0	0	0	0 0	0	0	0	0	W	28-12
12/15	at Cowboys	S	6	4	2 0.0	0.0	0	0	0	0	0	0	0	0	0	0	0	0	0 0	0	0	0	0	L	21-44
12/21	at 49ers	S	6	5	1 2.5	10.0	3	8	3	0	0	0	0	1	1	0	0	0	0 0	0	0	0	0	L	31-34
12/29	Cardinals	S	2	2	0.0	0.0	0	0	0	0	0	0	0	1	0	0	0	0	0 0	0	0	0	0	W	31-24
2019 T	OTALS	16-14	58	40	18 11 5	84 0	16	76	16	0	0	0	0	6	2	1	26	0	0 0	0	Λ	0	0	9-7	

					T	ACKLE	S			INTE	RCE	PTI	ONS	5	FUI	MBLE	S		ST			MIS	SC.		
DATE	OPPONENT	P/S	TK	S A	SK	YDS 1	ſFL `	YDS C	QBH I	NO Y	DS	LG	TD	PD	FF	FR YI	os T	TK S	Α	FF	FR	S	Α	W/L	SCORE
09/09	at Giants									DID	NO	ΓPL	ΑY										П	W	20-15
09/16	Patriots	Р	1	1 0	1.0	8.0	0	0	0	0	0	0	0	0	1	1	0	0 0	0	0	0	0	0	W	31-20
09/23	Titans	Р	1	100	0.0	0.0	0	0	0	0	0	0	0	0	0	0	0	0 0	0	0	0	0	0	L	6-9
09/30	Jets	Р	0	0 0 0	0.0	0.0	0	0	0	0	0	0	0	0	0	0	0	0 0	0	0	0	0	0	W	31-12
10/07	at Chiefs	Р	1	100	0.0	0.0	0	0	0	0	0	0	0	0	0	0	0	0 0	0	0	0	0	0	L	14-30
10/14	at Cowboys	Р	1	100	0.0	0.0	0	0	0	0	0	0	0	0	0	0	0	0 0	0	0	0	0	0	L	7-40
10/21	Texans	Р	2	2 0	1.0	8.0	1	8	1	0	0	0	0	0	0	0	0	0 0	0	0	0	0	0	L	7-20
10/28	Eagles	Р	3	2 1 (0.0	0.0	0	0	0	0	0	0	0	0	0	0	0	0 0	0	0	0	0	0	L	18-24
									Went	from	Jag	uars	to l	Ran	ns.										
11/04	at Saints	Р	1	100	0.0	0.0	1	4	0	0	0	0	0	1	0	0	0	0 0	0	0	0	0	0	L	35-45
11/11	Seahawks	Р	4	2 2	1.0	15.0	0	0	1	0	0	0	0	0	1	1	0	0 0	0	0	0	0	0	W	36-31
11/19	Chiefs	S	3	0 3 (0.0	0.0	0	0	0	0	0	0	0	0	0	0	0	0 0	0	0	0	0	0	W	54-51
12/02	at Lions	S	5	5 0	1.0	3.0	3	11	1	0	0	0	0	0	0	0	0	0 0	0	0	0	0	0	W	30-16
12/09	at Bears	S	2	2 0 0	0.0	0.0	0	0	0	0	0	0	0	0	0	0	0	0 0	0	0	0	0	0	L	6-15
12/16	Eagles	S	2	1 1 (0.0	0.0	0	0	0	0	0	0	0	0	0	0	0	0 0	0	0	0	0	0	L	23-30
12/23	at Cardinals	S	0	0 0 0	0.0	0.0	0	0	2	0	0	0	0	0	0	0	0	0 0	0	0	0	0	0	W	31-9
12/30	49ers									NOT	ON	ROS	TER	?										W	48-32

DANTE FOWLER JR.'S 2017 GXG REGULAR SEASON STATISTICS (JAGUARS)

					TA	ACKLE	S			INT	ERCE	PTI	ONS	5	FUI	MBLE	S	S	T		MI	ISC		
DATE	OPPONENT	P/S	TK	S A	SK	YDS T	TFL \	YDS (QBH	NO Y	ΏS	LG	TD I	PD	FF I	FR YE	os	TK S /	\ FF	FR	S	Α	W/L	SCORE
09/10	at Texans	Р	3	3 0	1.0	6.0	1	2	0	0	0	0	0	0	1	1 !	53	000) (0	0	0	W	29-7
09/17	Titans	P	0	0 0	0.0	0.0	0	0	0	0	0	0	0	0	0	0	0	000) (0	0	0	L	16-37
09/24	Ravens	Р	2	2 0	1.0	5.0	1	5	1	0	0	0	0	0	0	0	0	000) (0	0	0	W	44-7
10/01	at Jets	P	3	3 0	1.0	8.0	1	8	1	0	0	0	0	0	1	0	0	000) (0	0	0	L	20-23+
10/08	at Steelers	Р	1	1 0	1.0	4.0	1	4	1	0	0	0	0	0	0	0	0	000) (0	0	0	W	30-9
10/15	Rams	P	0	0 0	0.0	0.0	0	0	0	0	0	0	0	0	0	0	0	000) (0	0	0	L	17-27
10/22	at Colts	P	4	3 1	1.5	8.5	1	5	2	0	0	0	0	0	0	0	0	000) (0	0	0	W	27-0
11/05	Bengals	P	0	0 0	0.0	0.0	0	0	0	0	0	0	0	0	0	0	0	000) (0	0	0	W	23-7
11/12	Chargers	P	0	0 0	0.0	0.0	0	0	0	0	0	0	0	0	0	0	0	000) (0	0	0	W	20-17+
11/19	at Browns	Р	1	1 0	1.0	8.0	1	8	1	0	0	0	0	0	0	1	0	000) (0	0	0	W	19-7
11/26	at Cardinals	Р	2	2 0	0.0	0.0	0	0	0	0	0	0	0	0	0	0	0	000) (0	0	0	L	24-27
12/03	Colts	P	0	0 0	0.0	0.0	0	0	0	0	0	0	0	0	0	0	0	000) (0	0	0	W	30-10
12/10	Seahawks	Р	0	0 0	0.0	0.0	0	0	1	0	0	0	0	0	0	0	0	000) (0	0	0	W	30-24
12/17	Texans	P	2	2 0	1.0	6.0	1	6	2	0	0	0	0	0	0	0	0	000) (0	0	0	W	45-7
12/24	at 49ers	Р	1	1 0	0.0	0.0	0	0	0	0	0	0	0	0	0	0	0	000) (0	0	0	L	33-44
12/31	at Titans	P	2	0 2	0.5	3.5	0	0	1	0	0	0	0	0	0	0	0	000) (0	0	0	L	10-15
2017 TO	DTALS	16-0	21	18 3	8.0	49.0	7	38	10	0	0	0	0	0	2	2	53	000) (0	0	0	10-6	

^{+ -} Overtime

																								-		
	DAN	ITE FO	WL	EI:	JI	R.'S	20	18	GXC	P	OST	SE	ΑS	601	N S	1/	ATH	ST	IC!	3 [A	И	5)		
					T	ACKI	LES			IN	TERC	EPT	ION	IS	FU	МВ	LES		S	Γ		١	ΛIS	C		
DATE	OPPONENT	P/S	TK S	S A	SK	YDS	TFL	YDS	QBH	NO	YDS	LG	TD	PD	FF	FR	YDS	ΤK	S A	۱ F	F FI	₹	S	Α	W/L	SCORE
01/12	Cowboys	S	3 2	2 1	1.0	8.0	1	8	1	0	0	0	0	0	0	0	0	0	0 () () ()	0	0	W	30-22
01/20	at Saints	S	5 2	2 3	0.5	0.5	1	0	2	0	0	0	0	0	0	0	0	0	0 () () ()	0	0	W	26-23+
02/03	Patriots									NO	IO TC	N RC	DSTI	ER											L	3-13
2018 T	OTALS	2-2	8 4	4	1.5	8.5	2	8	3	0	0	0	0	0	0	0	0	0	0.0) () (Ы	O	o	2-1	

		-				
+	-	()	/ei	rti	m	e

DANTE FOWLER JR.'S 2017 GXG POSTSEASON STATISTICS (JAGUARS)

																							-	
				T	ACKL	ES			IN	TERCI	EPTI	ON:	S	FU	MB	LES		ST	-		MIS	С		
DATE	OPPONENT	P/S	TK S A	SK	YDS	TFL	YDS	QBH	NO	YDS	LG	TD	PD	FF	FR	YDS	ΤK	S A	FF	FR	S	Α	W/L	SCORE
01/07	Bills	Р	110	0.0	0.0	0	0	0	0	0	0	0	0	0	0	0	0	0 0	0	0	0	0	W	10-3
01/14	at Steelers	Р	110	0.0	0.0	0	0	0	0	0	0	0	1	0	0	0	0	0 0	0	0	0	0	W	45-42
01/21	at Patriots	Р	3 3 0	2.0	4.0	2	4	3	0	0	0	0	0	0	0	0	0	0 0	0	0	0	0	L	20-24
2017 TO	OTALS	3-0	5 5 0	2.0	4.0	2	4	3	0	0	0	0	1	0	0	0	0	0 0	0	0	0	0	2-1	

- » Has seen action in 31 games (four starts) with 55 receptions for 509 yards and 1 touchdown.
- » Appeared in all 16 games with four starts and registered career highs in receptions (49), receiving yards (446) and receiving touchdowns (one) in 2019.
- » In his 2018 rookie season with the Falcons, played in 15 games recording six catches for 63 yards (10.5 average yards per catch).

COLLEGE

- During his four-year stay in Baton Rouge, Gage played in 27 games with six starts for the Tigers.
- Recorded 232 rushing yards and one touchdown, along with 347 receiving yards on 26 catches and four receiving touchdowns; also added 19 special teams tackles during his career.

- » Named a permanent team captain for the 2017 LSU football team. Flourished as a versatile offensive threat and was a steady contributor on special teams.
- Played in all 13 games with two starts as a senior in 2017. As a wide receiver, finished third on the team in rushing with 232 yards and one touchdown on 28 carries while averaging a team-best 8.3 yards per carry. Also finished third on the squad in receiving yards with 285 on 21 receptions and was named LSU's Special Teams Player of the Year along with WR D.J. Chark.
- Played in 11 games with four starts as a junior, making the switch from defensive back to wide receiver. Notched six special teams tackles on the season.

PERSONAL

- » A solid athlete who played significantly on offense, defense, and special teams for Redemptorist High School in Baton Rouge.
- » Majored in interdisciplinary studies.

TRANSACTIONS

- » Selected by the Atlanta Falcons as the first of two sixth-round picks (194th overall) of the 2018 NFL Draft.
- The Falcons traded the 244th and 256th overall picks to the Los Angeles Rams for the 194th overall pick to select Gage.

RUSSELL GAGE'S NFL REGULAR SEASON RUSHING/RECEIVING STATISTICS

					REG	CEIVING				RU	JSHING		
DATE	TEAM	GP	GS	NO.	YDS	AVG	LG	TD	NO.	YDS.	AVG.	LG	TD
2019	Falcons	16	4	49	446	9.1	19	1	4	12	3.0	6	0
2018	Falcons	15	0	6	63	10.5	22	0	0	0	0.0	0	0
NFL TO	OTALS	31	4	55	509	9.3	22	1	4	12	3.0	6	0

RUSSELL GAGE'S NFL REGULAR SEASON RETURN STATISTICS

			KICKOF	F RETURNS					PUNT RETU	JRNS		
DATE	TEAM	RET.	YDS.	AVG.	LG	TD	NO.	FC	YDS	AVG	LG	TD
2019	Falcons	0	0	0.0	0	0	1	0	-6	-6.0	0	0
2018	Falcons	0	0	0.0	0	0	0	0	0	0.0	0	0
NFL TO	OTALS	0	0	0.0	0	0	1	0	-6	-6.0	0	0

RUSSELL GAGE'S SINGLE-GAME HIGHS: RUSHING/RECEIVING

Most TDs

Rush Attempts 2 vs. Jacksonville Jaguars, Dec 22, 2019 Receiving TDs 1 vs. 1 at San Francisco 49ers, Dec 15, 2019 All-purpose yards 76

1 at Minnesota Vikings, Sep 08, 2019

Rushing Yards 7 vs. Jacksonville Jaguars, Dec 22, 2019 6 at San Francisco 49ers, Dec 15, 2019

Longest Runs 6 at San Francisco 49ers, Dec 15, 2019 4 vs. Jacksonville Jaguars. Dec 22, 2019

4 vs. Jacksonville Jaguars, Dec 22, 2019 3 vs. Jacksonville Jaguars, Dec 22, 2019

Receptions 8 vs. Tampa Bay Buccaneers, Nov 24, 2019 7 at Tampa Bay Buccaneers, Dec 29, 2019 7 vs. Seattle Seahawks, Oct 27, 2019

Receiving Yards 76 vs. Tampa Bay Buccaneers, Nov 24, 2019 68 at Tampa Bay Buccaneers, Dec 29, 2019

58 vs. Seattle Seahawks, Oct 27, 2019

Longest Receptions 22 vs. Arizona Cardinals, Dec 16, 2018

19 vs. Tampa Bay Buccaneers, Nov 24, 2019 18 at Carolina Panthers, Nov 17, 2019 ceiving TDs 1 vs. New Orleans Saints, Nov 28, 2019
I-purpose yards 76 vs. Tampa Bay Buccaneers, Nov 24, 2019

68 at Tampa Bay Buccaneers, Dec 29, 2019 58 vs. Seattle Seahawks, Oct 27, 2019 1 vs. Los Angeles Rams, Oct 20, 2019

Punt Returns 1 vs. Los Angeles Rams, Oct 20, 2019
Special Teams Tackles 1 vs. Los Angeles Rams, Oct 20, 2019

1 at Arizona Cardinals, Oct 13, 2019 ...7 more at 1.

1 vs. New Orleans Saints, Nov 28, 2019

RUSSELL GAGE'S 2019 GXG REGULAR SEASON STATISTICS (FALCONS)

				REC	EIVING				RU:	SHING				
DATE	OPPONENT	P/S	NO	YDS	AVG	LG	TD	NO	YDS	AVG	LG	TD V	N/L	SCORE
09/08	at Vikings	Р	1	13	13.0	13	0	1	-1	-1.0	-1	0	L	12-28
09/15	Eagles	P	0	0	0.0	0	0	0	0	0.0	0	0	W	24-20
09/22	at Colts	Р	0	0	0.0	0	0	0	0	0.0	0	0	L	24-27
09/29	Titans	P	0	0	0.0	0	0	0	0	0.0	0	0	L	10-24
10/06	at Texans	Р	1	12	12.0	12	0	0	0	0.0	0	0	L	32-53
10/13	at Cardinals	P	1	6	6.0	6	0	0	0	0.0	0	0	L	33-34
10/20	Rams	Р	1	13	13.0	13	0	0	0	0.0	0	0	L	10-37
10/27	Seahawks	P	7	58	8.3	17	0	0	0	0.0	0	0	L	20-27
11/10	at Saints	Р	4	23	5.8	9	0	0	0	0.0	0	0	W	26-9
11/17	at Panthers	P	2	32	16.0	18	0	0	0	0.0	0	0	W	29-3
11/24	Buccaneers	S	8	76	9.5	19	0	0	0	0.0	0	0	L	22-35
11/28	Saints	P	5	52	10.4	14	1	0	0	0.0	0	0	L	18-26
12/08	Panthers	S	2	17	8.5	14	0	0	0	0.0	0	0	W	40-20
12/15	at 49ers	P	5	27	5.4	11	0	1	6	6.0	6	0	W	29-22
12/22	Jaguars	S	5	49	9.8	17	0	2	7	3.5	4	0	W	24-12
12/29	at Buccaneers	S	7	68	9.7	13	0	0	0	0.0	0	0	W	28-22+
2019 T	OTALS	16-4	49	446	9.1	19	1	4	12	3.0	6	0	7-9	

+ - Overtime

RUSSELL GAGE'S 2018 GXG REGULAR SEASON STATISTICS (FALCONS)

RECEIVING RUSHING														
DATE	OPPONENT	P/S	NO	YDS	AVG	LG	TD	NO	YDS	AVG	LG	TD	W/L	SCORE
09/06	at Eagles	Р	0	0	0.0	0	0	0	0	0.0	0	0	L	12-18
09/16	Panthers						INACTI	IVE					W	31-24
09/23	Saints	Р	0	0	0.0	0	0	0	0	0.0	0	0	L	37-43+
09/30	Bengals	Р	0	0	0.0	0	0	0	0	0.0	0	0	L	36-37
10/07	at Steelers	Р	0	0	0.0	0	0	0	0	0.0	0	0	L	17-41
10/14	Buccaneers	Р	1	9	9.0	9	0	0	0	0.0	0	0	W	34-29
10/22	Giants	Р	0	0	0.0	0	0	0	0	0.0	0	0	W	23-20
11/04	at Washington	Р	0	0	0.0	0	0	0	0	0.0	0	0	W	38-14
11/11	at Browns	Р	0	0	0.0	0	0	0	0	0.0	0	0	L	16-28
11/18	Cowboys	Р	0	0	0.0	0	0	0	0	0.0	0	0	L	19-22
11/22	at Saints	Р	0	0	0.0	0	0	0	0	0.0	0	0	L	17-31
12/02	Ravens	Р	1	7	7.0	7	0	0	0	0.0	0	0	L	16-26
12/09	at Packers	Р	0	0	0.0	0	0	0	0	0.0	0	0	L	20-34
12/16	Cardinals	Р	2	33	16.5	22	0	0	0	0.0	0	0	W	40-14
12/23	at Panthers	Р	0	0	0.0	0	0	0	0	0.0	0	0	W	24-10
12/30	at Buccaneers	Р	2	14	7.0	7	0	0	0	0.0	0	0	W	34-32
2018 T	OTALS	15-0	6	63	10.5	22	0	0	0	0.0	0	0	7-9	

^{+ -} Overtime

- » Appeared in five games in 2019.
- Was inactive 15 games with the Falcons during the 2018 season and did not play in the final game of the season.

COLLEGE

- » Played four seasons (2014-17) at Wesley College, focusing mainly at offensive tackle.
- Was a Gagliardi Trophy semifinalist and named First-Team All-American by the American Football Coaches Association and the Associated Press his senior year, which he did not allow a sack and helped lead the

Wolverines to the best offense in the NJAC.

» Attended the 2018 NFLPA Collegiate Bowl.

PERSONAL

- » Attended Cinnaminson High School (Cinnaminson, N.J.) where he was first introduced to football his freshman year after being recruited by head coach Mario Patrizi.
- Was born in Liberia.

IN THE COMMUNITY

Giving Back

- As part of the Falcons' Hometown Huddle in 2019, Gono visited Children's Healthcare of Atlanta Egleston, where players went on room-to-room visits interaction with patients and their families.
- » During Thanksgiving, Gono also participated in Falcons Feast where the Falcons offensive and defensive lines personally funded turkeys to be distributed to more than 800 families in need in the City of Atlanta.

TRANSACTIONS

Signed by the Atlanta Falcons as a college free agent following the 2018 NFL Draft.

		M	IATT 6	GONO'S NFL REGULAR SEASON STATISTICS
DATE	TEAM	GP	GS	
2019	Falcons	5	0	
2018	Falcons	0	0	
NFL TC	TALS	5	0	

	MATI	GON	NO'S 2019 GXG REGULAR SEASON STATISTICS (FALCONS)		
DATE	OPPONENT	P/S		W/L	SCORE
09/08	at Vikings		ON INACTIVE LIST	L	12-28
09/15	Eagles		INACTIVE	W	24-20
09/22	at Colts		INACTIVE	L	24-27
09/29	Titans		INACTIVE	L	10-24
10/06	at Texans		DID NOT PLAY (NON-INJURY)	L	32-53
10/13	at Cardinals		INACTIVE	L	33-34
10/20	Rams		INACTIVE	L	10-37
10/27	Seahawks	Р		L	20-27
11/10	at Saints		INACTIVE	W	26-9
11/17	at Panthers		INACTIVE	W	29-3
11/24	Buccaneers		INACTIVE	L	22-35
11/28	Saints		INACTIVE	L	18-26
12/08	Panthers	Р		W	40-20
12/15	at 49ers	P		W	29-22
12/22	Jaguars	Р		W	24-12
12/29	at Buccaneers	Р		W	28-22+
2019 T	OTALS	5-0		7-9	
+ - Overt	ime				

	MATT GON	NO'S 2018 GXG REGULAR SEASON STATISTICS (FALCONS)		
DATE	OPPONENT P/S		W/L	SCORE
09/06	at Eagles	INACTIVE	L	12-18
09/16	Panthers	INACTIVE	W	31-24
09/23	Saints	INACTIVE	L	37-43+
09/30	Bengals	INACTIVE	L	36-37
10/07	at Steelers	INACTIVE	L	17-41
10/14	Buccaneers	INACTIVE	W	34-29
10/22	Giants	INACTIVE	W	23-20
11/04	at Washington	INACTIVE	W	38-14
11/11	at Browns	INACTIVE	L	16-28
11/18	Cowboys	INACTIVE	L	19-22
11/22	at Saints	INACTIVE	L	17-31
12/02	Ravens	INACTIVE	L	16-26
12/09	at Packers	INACTIVE	L	20-34
12/16	Cardinals	INACTIVE	W	40-14
12/23	at Panthers	INACTIVE	W	24-10
12/30	at Buccaneers	DID NOT PLAY (NON-INJURY)	W	34-32
2018 T	OTALS 0-0		7-9	
+ - Overt	ime			

CARFER

- Saw action in 16 games with nine receptions for 149 yards and one touchdown and six special teams tackles in 2019.
- » Spent the 2018 season on the Falcons practice squad.

COLLEGE

- » Played 22 career games at Yale University, totaling 26 receptions for 380 yards and four touchdowns all of which came during his senior year.
- » Named First Team All-Ivy League and First Team All-ECAC in 2017.
- Served as a backup tight end in 2015 and 2016, while spending most of his time on special teams during the

2014 season

PERSONAL

- Attended Cherry Creek High School (Aurora, Colo.) where he was a six-time letter winner between football (three), baseball (one) and track (two).
- » Received First-Team All-State honors as a safety and was named a football team captain in 2013.
- Earned First-Team All-State honors in baseball and was also the captain of the track team.
- Was a state qualifier for the triple-jump, long jump, 300 hurdles and 110 hurdles.
- » Son of Jerry and Debbie Graham.

IN THE COMMUNITY

Giving Back

- » In 2019, Graham participated in a police ride-along it Atlanta where players were paired with a police officer to get a look at the life of an officer on duty.
- » He also served food during Celebrity Server Night at Mellow Mushroom in Gainesville to raise proceeds to stop child abuse.
- » Graham competed against teammate QB Kurt Benkert at Fox Theater in Are You Smarter Than A KIPPster? to raise money for the KIPP schools.
- » Last fall, he participated in Battle of the Bases where players served as coaches and play-callers for military base flag football teams.
- » Graham also Spoke to youth and young teens on his experience of growing up with a sibling with diabetes at the Juvenile Diabetes Research Foundation's Annual Summit in Atlanta.

TRANSACTIONS

- Signed by the Atlanta Falcons as a free agent on June 2, 2018.
- » Signed to the Falcons practice squad on September 2, 2018.
- » Signed by the Falcons to reserve/futures contract on December 31, 2018.

JAEDEN GRAHAM'S NFL REGULAR SEASON RUSHING/RECEIVING STATISTICS

					RE	CEIVING				R	USHING		
DATE	TEAM	GP	GS	NO.	YDS	AVG	LG	TD	NO.	YDS.	AVG.	LG	TD
2019	Falcons	16	0	9	149	16.6	53	1	0	0	0.0	0	0
2018	Falcons	0	0	0	0	0.0	0	0	0	0	0.0	0	0
NFL TO	DTALS	16	0	9	149	16.6	53	1	0	0	0.0	0	0

JAEDEN GRAHAM'S SINGLE-GAME HIGHS: RUSHING/RECEIVING

Receptions	4 vs. New Orleans Saints, Nov 28, 2019	All-purpose yards	53 vs. Tampa Bay Buccaneers, Nov 24, 2019
	2 at Carolina Panthers, Nov 17, 2019		41 vs. New Orleans Saints, Nov 28, 2019
	1 vs. Tampa Bay Buccaneers, Nov 24, 2019		23 at Carolina Panthers, Nov 17, 2019

...2 more at 1. Special Teams Tackles 2 vs. Los Angeles Rams, Oct 20, 2019

Receiving Yards 53 vs. Tampa Bay Buccaneers. Nov 24, 2019

1 vs. Jacksonville Jazuars. Dec 22, 2019

 53 vs. Tampa Bay Buccaneers, Nov 24, 2019
 1 vs. Jacksonville Jaguars, Dec 22, 2019

 41 vs. New Orleans Saints, Nov 28, 2019
 1 at New Orleans Saints, Nov 10, 2019

 23 at Carolina Panthers, Nov 17, 2019
 ...2 more at 1.

Longest Receptions 53 vs. Tampa Bay Buccaneers, Nov 24, 2019 Most TDs 1 vs. New Orleans Saints, Nov 28, 2019

23 vs. New Orleans Saints, Nov 28, 2019
21 at Arizona Cardinals, Oct 13, 2019

Receiving TDs 1 vs. New Orleans Saints, Nov 28, 2019

JAEDEN GRAHAM'S 2019 GXG REGULAR SEASON STATISTICS (FALCONS)

				REC	EIVING				RU:	SHING			
DATE	OPPONENT	P/S	NO	YDS	AVG	LG	TD	NO	YDS	AVG	LG	TD W/L	SCORE
09/08	at Vikings	Р	0	0	0.0	0	0	0	0	0.0	0	0 L	12-28
09/15	Eagles	Р	0	0	0.0	0	0	0	0	0.0	0	0 W	24-20
09/22	at Colts	Р	0	0	0.0	0	0	0	0	0.0	0	0 L	24-27
09/29	Titans	Р	0	0	0.0	0	0	0	0	0.0	0	0 L	10-24
10/06	at Texans	Р	0	0	0.0	0	0	0	0	0.0	0	0 L	32-53
10/13	at Cardinals	Р	1	21	21.0	21	0	0	0	0.0	0	0 L	33-34
10/20	Rams	P	0	0	0.0	0	0	0	0	0.0	0	0 L	10-37
10/27	Seahawks	Р	1	11	11.0	11	0	0	0	0.0	0	0 L	20-27
11/10	at Saints	P	0	0	0.0	0	0	0	0	0.0	0	0 W	26-9
11/17	at Panthers	Р	2	23	11.5	12	0	0	0	0.0	0	0 W	29-3
11/24	Buccaneers	Р	1	53	53.0	53	0	0	0	0.0	0	0 L	22-35
11/28	Saints	P	4	41	10.3	23	1	0	0	0.0	0	0 L	18-26
12/08	Panthers	Р	0	0	0.0	0	0	0	0	0.0	0	0 W	40-20
12/15	at 49ers	P	0	0	0.0	0	0	0	0	0.0	0	0 W	29-22
12/22	Jaguars	Р	0	0	0.0	0	0	0	0	0.0	0	0 W	24-12
12/29	at Buccaneers	Р	0	0	0.0	0	0	0	0	0.0	0	0 W	28-22+
2019 T	OTALS	16-0	9	149	16.6	53	1	0	0	0.0	0	0 7-9	

+ - Overtime

JAEDEN GRAHAM'S 2018 GXG REGULAR SEASON STATISTICS (FALCONS)

				REC	EIVING				RUS	SHING				
DATE	OPPONENT	P/S	NO	YDS	AVG	LG	TD	NO	YDS	AVG	LG	TD	W/L	SCORE
09/06	at Eagles					PRA	CTICE S	QUAD					L	12-18
09/16	Panthers					PRA	CTICE S	QUAD					W	31-24
09/23	Saints					PRA	CTICE S	QUAD					L	37-43+
09/30	Bengals					PRA	CTICE S	QUAD					L	36-37
10/07	at Steelers					PRA	CTICE S	QUAD					L	17-41
10/14	Buccaneers					PRA	CTICE S	QUAD					W	34-29
10/22	Giants					PRA	CTICE S	QUAD					W	23-20
11/04	at Washington					PRA	CTICE S	QUAD					W	38-14
11/11	at Browns					PRA	CTICE S	QUAD					L	16-28
11/18	Cowboys					PRA	CTICE S	QUAD					L	19-22
11/22	at Saints					PRA	CTICE S	QUAD					L	17-31
12/02	Ravens					PRA	CTICE S	QUAD					L	16-26
12/09	at Packers					PRA	CTICE S	QUAD					L	20-34
12/16	Cardinals					PRA	CTICE S	QUAD					W	40-14
12/23	at Panthers					PRA	CTICE S	QUAD					W	24-10
12/30	at Buccaneers					PRA	CTICE S	QUAD					W	34-32
2018 T	OTALS	0-0	0	0	0.0	0	0	0	0	0.0	0	0	7-9	

^{+ -} Overtime

» Spent the 2018 and 2019 seasons on the Falcons practice squad.

COLLEGE

- Played 21 career games (2016-17) at University of Cincinnati, totaling 80 receptions for 1,237 receiving yards, including eight touchdowns.
- Was named UC's Newcomer of the Year in 2016, after leading the team with 58 receptions for 860 yards and five touchdowns.
- » Prior to Cincinnati, had a two-year stint at Sierra College totaling 111 receptions for 1,757 yards and 17 touchdowns.

PERSONAL

- Attended Reed High School (Sparks, Nev.) where he was named the region's Offensive Player of the Year as a senior for totaling 93 catches for 1,329 yards and 17 touchdowns.
- » Majored in Criminal Justice.

IN THE COMMUNITY

Giving Back

» Last spring, Gray and a group of teammates visited the Metro Reentry Facility in Atlanta, spending time with 30 current inmates serving time and also with alumni of the program who have been released from prison and are currently employed.

TRANSACTIONS

- » Signed by the Atlanta Falcons as a college free agent following the 2018 NFL Draft.
- » Signed to the Falcons practice squad on September 2, 2018.
- » Signed by the Falcons to reserve/futures contract on December 31, 2018.
- » Waived by the Falcons on August 31, 2019.
- » Signed to Falcons practice squad on October 23, 2019.

	DEVI	N GRAY	'S NF	L REGU	ILAR SI	EASON	RUSH	ING/I	RECEIVI	NG ST	ATISTIC	S	
					REC	EIVING				RU:	SHING		
DATE	TEAM	GP	GS	NO.	YDS	AVG	LG	TD	NO.	YDS.	AVG.	LG	TD
2019	Falcons	0	0	0	0	0.0	0	0	0	0	0.0	0	0
2018	Falcons	0	0	0	0	0.0	0	0	0	0	0.0	0	0
NFL TO	OTALS	0	0	0	0	0.0	0	0	0	0	0.0	0	0

		DEVIN G	RAY'S N	IFL REG	ULAR	SEASC	ON RETL	JRN S1	TATIST	ics		
			KICKOF	F RETURNS					PUNT RETU	JRNS		
DATE	TEAM	RET.	YDS.	AVG.	LG	TD	NO.	FC	YDS	AVG	LG	TD
2019	Falcons	0	0	0.0	0	0	0	0	0	0.0	0	0
2018	Falcons	0	0	0.0	0	0	0	0	0	0.0	0	0
NEL TO	TAIC	0	0	0.0	0		0	0	0	0.0	0	0

	DEVII	V GR/	AY'S 20	19 GX	G REGI	ULAR	SEAS	ON S	TATIST	rics (i	FALCO	INS)		
				REC	EIVING				RU:	SHING				
DATE	OPPONENT	P/S	NO	YDS	AVG	LG	TD	NO	YDS	AVG	LG	TD V	V/L	SCORE
09/08	at Vikings					D	ID NOT	PLAY					L	12-28
10/27	Seahawks					PR.A	ACTICE S	QUAD					L	20-27
11/10	at Saints					PR.A	ACTICE S	QUAD					W	26-9
11/17	at Panthers					PR.A	ACTICE S	QUAD					W	29-3
11/24	Buccaneers					PR.A	ACTICE S	QUAD					L	22-35
11/28	Saints					PR.A	ACTICE S	QUAD					L	18-26
12/08	Panthers					PR.A	ACTICE S	QUAD					W	40-20
12/15	at 49ers					PR.A	ACTICE S	QUAD					W	29-22
12/22	Jaguars					PR.A	ACTICE S	QUAD					W	24-12
12/29	at Buccaneers					PR.A	ACTICE S	QUAD					W	28-22+
2019 T	OTALS	0-0	0	0	0.0	0	0	0	0	0.0	0	0 6	5-4	

^{+ -} Overtime

DEVIN GRAY'S 2018 GXG REGULAR SEASON STATISTICS (FALCONS)

				REC	EIVING			RU:	SHING			
DATE	OPPONENT	P/S	NO	YDS	AVG	LG TD	NO	YDS	AVG	LG	TD W/L	SCORE
09/06	at Eagles					PRACTIC	E SQUAD				L	12-18
09/16	Panthers					PRACTIC	E SQUAD				W	31-24
09/23	Saints					PRACTIC	E SQUAD				L	37-43+
09/30	Bengals					PRACTIC	E SQUAD				L	36-37
10/07	at Steelers					PRACTIC	E SQUAD				L	17-41
10/14	Buccaneers					PRACTIC	E SQUAD				W	34-29
10/22	Giants					PRACTIC	E SQUAD				W	23-20
11/04	at Washington					PRACTIC	E SQUAD				W	38-14
11/11	at Browns					PRACTIC	E SQUAD				L	16-28
11/18	Cowboys					PRACTIC	E SQUAD				L	19-22
11/22	at Saints					PRACTIC	E SQUAD				L	17-31
12/02	Ravens					PRACTIC	E SQUAD				L	16-26
12/09	at Packers					PRACTIC	E SQUAD				L	20-34
12/16	Cardinals					PRACTIC	E SQUAD				W	40-14
12/23	at Panthers					PRACTIC	E SQUAD				W	24-10
12/30	at Buccaneers					PRACTIC	E SQUAD				W	34-32
2018 T	OTALS	0-0	0	0	0.0	0 0	0	0	0.0	0	0 7-9	

^{+ -} Overtime

HONORS

- Played in 73 games with 72 starts producing 5,404 rushing yards and 58 touchdowns on 1,265 carries. He has also totaled 218 receptions for 2,090 yards and 12 receiving touchdowns.
- Tied with Pro Football Hall of Famer Jerry Rice (70 touchdowns) for the fourth-most total touchdowns through a player's first five seasons in NFL history. Only Pro Football Hall of Famers LaDainian Tomlinson (80) and Emmitt Smith (75), as well as Shaun Alexander (72) have had more.
- » Became the first player with at least 12 rushing touchdowns in three consecutive seasons (2017-19) since Adrian Peterson (four seasons; 2009-12). With at least 12 rushing touchdowns in 2020, could become the fourth player in NFL history to reach that mark in four consecutive seasons, joining Tomlinson (six seasons; 2002-07), Alexander (five seasons; 2001-05) and Peterson.
- » Recorded 1,064 scrimmage yards (857 rushing, 207 receiving) and 14 total touchdowns (12 rushing, two receiving) in 15 games for the Los Angeles Rams in 2019. Last season marked his fifth consecutive year with at least 1,000 scrimmage yards.
- » Led the NFL in rushing touchdowns (17) and total touchdowns (21) in 2018.
- » Has appeared in four postseason games, including Super Bowl LII and rushed for 261 yards on 44 attempts with two rushing touchdowns.
- Became the fourth player in Los Angeles Rams franchise history to earn Offensive Rookie of the Year honors (2015).

- » Pro Bowl Selection (3x 2015, 2017-18)
- » AP First-Team All-Pro (2x 2017-18)
- » AP Offensive Player of the Year (2017)
- » AP Offensive Rookie of the Year (2015)
- » NFC Offensive Player of the Month (3x September 2017; December 2017; October 2018)
- NFC Offensive Player of the Week (5x Week 4, 2017; Week 15, 2017; Week 16, 2017; Week 6, 2018; Week 13, 2018)

COLLEGE

- Played in 40 games with 3,285 rushing yards and 36 touchdowns on 510 attempts. He also recorded 65 receptions for 615 yards and six receiving touchdowns.
- Scored 44 career touchdowns (36 rushing, six receiving, two kickoffs), which ranks second in school records behind Herschel Walker (52).
- » Recorded 18 career 100-yard games at Georgia, the second-most in school history.
- One of only four Bulldogs to have 3,000-plus yards rushing in his career.
- » Voted team's offensive MVP for 2014 season.

PERSONAL

- » Attended Tarboro High School in Tarboro, NC
- Earned North Carolina Associated Press Player of the Year honors for 2011.
- » Ran track for Team USA in Europe during the Spring and Summer of 2011.

TRANSACTIONS

- » Selected by the St. Louis Rams in the first round (10th overall) of the 2015 NFL Draft.
- » Signed by the Atlanta Falcons on April 6, 2020.

TODD GURLEY II'S NFL REGULAR SEASON RUSHING/RECEIVING STATISTICS RUSHING RECEIVING DATE TEAM GP AVG LG TD NO AVG LG NO 2019 Rams 15 15 857 38 25 12 31 207 6.7 23 2 2018 Rams 14 14 256 1 251 49 36 17 59 580 9.8 56 4 6 2017 Rams 15 15 279 1.305 47 57t 13 64 788 123 &∩t 43 0 2016 Rams 16 16 278 885 3.2 24t 6 327 7.6 33 2015 Rams 13 12 229 1,106 4.8 71t 10 21 188 9.0 31 0 NFL TOTALS 1.265 5.404 58 218 2.090

	TOD	D GURLE	Y II'S	NFL P	OSTSE	ASON F	USHII	NG/RE	CEIVIN	IG STA	TISTIC	5	
					RU	SHING				REC	EIVING		
DATE	TEAM	GP	GS	NO.	YDS.	AVG.	LG	TD	NO.	YDS	AVG	LG	TD
2018	Rams	3	3	30	160	5.3	35t	2	4	5	1.3	7	0
2017	Rams	1	1	14	101	7.2	33	0	4	10	2.5	4	0
NFL TO	TALS	4	4	44	261	5.9	35t	2	8	15	1.9	7	0

TODO CUDIEV	HIC MEL DECIN	LAR SEASON RET	IDM CTATICTICS
TUUU GURLEY	II 3 NFL REGU	JAIR SIEASIUN REIL	URN STATISTICS

			KICKO	FF RETURN	S				PUNT RE	TURNS		
DATE	TEAM	RET.	YDS.	AVG.	LG	TD	NO.	FC	YDS	AVG	LG	TD
2019	Rams	0	0	0.0	0	0	0	0	0	0.0	0	0
2018	Rams	0	0	0.0	0	0	0	0	0	0.0	0	0
2017	Rams	0	0	0.0	0	0	0	0	0	0.0	0	0
2016	Rams	0	0	0.0	0	0	0	0	0	0.0	0	0
2015	Rams	0	0	0.0	0	0	0	0	0	0.0	0	0
NFL TO	OTALS	0	0	0.0	0	0	0	0	0	0.0	0	0

TODD GURLEY II'S NFL POSTSEASON RETURN STATISTICS

			KICKO	FF RETURN:	S				PUNT RE	TURNS		
DATE	TEAM	RET.	YDS.	AVG.	LG	TD	NO.	FC	YDS	AVG	LG	TD
2018	Rams	0	0	0.0	0	0	0	0	0	0.0	0	0
2017	Rams	0	0	0.0	0	0	0	0	0	0.0	0	0
NFL TO	OTALS	0	0	0.0	0	0	0	0	0	0.0	0	0

TODD GURLEY II'S SINGLE-GAME HIGHS: RUSHING/RECEIVING

Receiving TDs

Rush Attempts 30 at Green Bay Packers, Oct 11, 2015 28 at Denver Broncos, Oct 14, 2018

28 at San Francisco 49ers, Sep 21, 2017

208 at Denver Broncos, Oct 14, 2018 Rushing Yards 159 at Green Bay Packers, Oct 11, 2015

152 at Seattle Seahawks, Dec 17, 2017

Longest Runs 71t vs. San Francisco 49ers, Nov 01, 2015 57t at Seattle Seahawks, Dec 17, 2017

55 at Green Bay Packers, Oct 11, 2015 3 at Seattle Seahawks, Oct 07, 2018

Rushing TDs 3 vs. Arizona Cardinals, Sep 16, 2018

...1 more at 3.

Receptions 10 vs. Philadelphia Eagles, Dec 16, 2018 10 at Tennessee Titans, Dec 24, 2017 7 vs. Tampa Bay Buccaneers, Sep 29, 2019

...1 more at 7.

Receiving Yards 158 at Tennessee Titans, Dec 24, 2017 94 at Dallas Cowboys, Oct 01, 2017

84 at Arizona Cardinals, Dec 03, 2017

80t at Tennessee Titans, Dec 24, 2017 **Longest Receptions**

56 vs. Minnesota Vikings, Sep 27, 2018 53t at Dallas Cowboys, Oct 01, 2017 2 at Tennessee Titans, Dec 24, 2017 1 at Dallas Cowbovs, Dec 15, 2019

1 at Atlanta Falcons, Oct 20, 2019 ...8 more at 1.

276 at Tennessee Titans, Dec 24, 2017 All-purpose vards 225 at Denver Broncos, Oct 14, 2018

215 at Dallas Cowboys, Oct 01, 2017

Miscellaneous Tackles 1 at Cleveland Browns, Sep 22, 2019 1 at Seattle Seahawks, Oct 07, 2018

...2 more at 1.

Most TDs 4 at Seattle Seahawks, Dec 17, 2017 3 at San Francisco 49ers, Oct 21, 2018

3 at Seattle Seahawks, Oct 07, 2018

2 more at 3

TODD GURLEY II'S SINGLE-GAME HIGHS - POSTSEASON: RUSHING/RECEIVING

Rush Attempts 16 vs. Dallas Cowboys, Jan 12, 2019 14 vs. Atlanta Falcons, Jan 06, 2018 10 vs. New England Patriots, Feb 03, 2019 Rushing Yards 115 vs. Dallas Cowboys, Jan 12, 2019

101 vs. Atlanta Falcons, Jan 06, 2018 35 vs. New England Patriots, Feb 03, 2019

35t vs. Dallas Cowboys, Jan 12, 2019 33 vs. Atlanta Falcons, Jan 06, 2018

26 vs. Atlanta Falcons, Jan 06, 2018 1 at New Orleans Saints, Jan 20, 2019

Rushing TDs 1 vs. Dallas Cowboys, Jan 12, 2019 Receptions 4 vs. Atlanta Falcons, Jan 06, 2018

2 vs. Dallas Cowboys, Jan 12, 2019 1 vs. New England Patriots, Feb 03, 2019

1 more at 1

Longest Runs

Receiving Yards 10 vs. Atlanta Falcons, Jan 06, 2018 3 at New Orleans Saints, Jan 20, 2019 3 vs. Dallas Cowbovs, Jan 12, 2019

Longest Receptions 7 vs. Dallas Cowboys, Jan 12, 2019 4 vs. Atlanta Falcons, Jan 06, 2018

3 at New Orleans Saints, Jan 20, 2019 ...2 more at 3.

All-purpose yards

118 vs. Dallas Cowboys, Jan 12, 2019 111 vs. Atlanta Falcons, Jan 06, 2018 34 vs. New England Patriots, Feb 03,

2019

Miscellaneous Tackles 1 at New Orleans Saints, Jan 20, 2019 Most TDs 1 at New Orleans Saints, Jan 20, 2019

1 vs. Dallas Cowboys, Jan 12, 2019

TODD GURLEY II'S 100-YARD RECEIVING GAMES (1): REGULAR SEASON

DATE TEAM	NO.	YDS.	AVG.	LG	TD
12/24/17 at Titans	10	158	15.8	80t	2

	TODD	GURLEY	II'S 100-YARI	RUSHING	GAMES (17): F	REGULAR SEA	SON
DATE	TEAM		ATT.	YDS.	AVG.	LG	TD
10/04/15	at Cardinals		19	146	7.7	52	0
10/11/15	at Packers		30	159	5.3	55	0
10/25/15	BROWNS		19	128	6.7	48	2
11/01/15	49ERS		20	133	6.7	71t	1
12/13/15	LIONS		16	140	8.8	49	2
09/21/17	at 49ers		28	113	4.0	29	2
10/01/17	at Cowboys		23	121	5.3	17	0
10/15/17	at Jaguars		23	116	5.0	14	0
10/22/17	CARDINALS		22	106	4.8	18t	1
12/17/17	at Seahawks		21	152	7.2	57t	3
12/24/17	at Titans		22	118	5.4	34	0
09/10/18	at Raiders		20	108	5.4	23	0
09/23/18	CHARGERS		23	105	4.6	14	1
10/14/18	at Broncos		28	208	7.4	29	2
10/28/18	PACKERS		25	114	4.6	23	0
11/11/18	SEAHAWKS		16	120	7.5	17t	1
12/02/18	at Lions		23	132	5.7	36	2

	TOD	D GURLEY II'S 100-Y	ARD RUSHING G	AMES (2): PO!	STSEASON	
DATE	TEAM	ATT.	YDS.	AVG.	LG	TD
01/06/18	FALCONS	14	101	7.2	33	0
01/12/19	COWBOYS	16	115	7.2	35t	1

	TODE) GUR	LEY II'S	2019	GXG I	REGUL	AR S	EASO	ATS N	TISTIC	S (RA	MS)		
				RU	SHING				REC	EIVING				
DATE	OPPONENT	P/S	NO	YDS	AVG	LG	TD	NO	YDS	AVG	LG	TD	W/L	SCORE
09/08	at Panthers	S	14	97	6.9	25	0	1	4	4.0	4	0	W	30-27
09/15	Saints	S	16	63	3.9	20	1	3	4	1.3	9	0	W	27-9
09/22	at Browns	S	14	43	3.1	9	0	0	0	0.0	0	0	W	20-13
09/29	Buccaneers	S	5	16	3.2	13t	2	7	54	7.7	12	0	L	40-55
10/03	at Seahawks	S	15	51	3.4	12	2	3	6	2.0	3	0	L	29-30
10/13	49ers						INACTI'	VE					L	7-20
10/20	at Falcons	S	18	41	2.3	10	0	1	13	13.0	13t	1	W	37-10
10/27	Bengals	S	10	44	4.4	20	1	0	0	0.0	0	0	W	24-10
11/10	at Steelers	S	12	73	6.1	22	0	0	0	0.0	0	0	L	12-17
11/17	Bears	S	25	97	3.9	13	1	3	36	12.0	23	0	W	17-7
11/25	Ravens	S	6	22	3.7	15	0	3	-3	-1.0	4	0	L	6-45
12/01	at Cardinals	S	19	95	5.0	11	1	1	20	20.0	20	0	W	34-7
12/08	Seahawks	S	23	79	3.4	23	1	4	34	8.5	20	0	W	28-12
12/15	at Cowboys	S	11	20	1.8	8	1	3	18	6.0	9	1	L	21-44
12/21	at 49ers	S	15	48	3.2	8	2	0	0	0.0	0	0	L	31-34
12/29	Cardinals	S	20	68	3.4	14	0	2	21	10.5	14	0	W	31-24
2019 T	OTALS	15-15	223	857	3.8	25	12	31	207	6.7	23	2	9-7	

	TOD	o euo	LEV IIIc	0010	eve n	FOUL	AD C	ra col	LCTA	TICTIO	e (pa	BEC 1	,	
	ועטו	J GUK	LEY II'S	2018	GXG H	EGUL	AH 5	EASU	N SIA	115116	5 (на	IIVI5		
				RU:	SHING				REC	EIVING				
DATE	OPPONENT	P/S	NO	YDS	AVG	LG	TD	NO	YDS	AVG	LG	TD	W/L	SCORE
09/10	at Raiders	S	20	108	5.4	23	0	3	39	13.0	19t	1	W	33-13
09/16	Cardinals	S	19	42	2.2	11t	3	3	31	10.3	15	0	W	34-0
09/23	Chargers	S	23	105	4.6	14	1	5	51	10.2	25	0	W	35-23
09/27	Vikings	S	17	83	4.9	10	0	4	73	18.3	56	1	W	38-31
10/07	at Seahawks	S	22	77	3.5	16	3	4	36	9.0	19	0	W	33-31
10/14	at Broncos	S	28	208	7.4	29	2	2	17	8.5	13	0	W	23-20
10/21	at 49ers	S	15	63	4.2	18	2	4	23	5.8	12t	1	W	39-10
10/28	Packers	S	25	114	4.6	23	0	6	81	13.5	32	1	W	29-27
11/04	at Saints	S	13	68	5.2	24	1	6	11	1.8	8	0	L	35-45
11/11	Seahawks	S	16	120	7.5	17t	1	3	40	13.3	20	0	W	36-31
11/19	Chiefs	S	12	55	4.6	24	0	3	39	13.0	19	0	W	54-51
12/02	at Lions	S	23	132	5.7	36	2	3	33	11.0	19	0	W	30-16
12/09	at Bears	S	11	28	2.5	12	0	3	30	10.0	11	0	L	6-15
12/16	Eagles	S	12	48	4.0	21	2	10	76	7.6	11	0	L	23-30
12/23	at Cardinals						INACTI	VΕ					W	31-9
12/30	49ers					ON	INACTI	/FIIST					W	48-32

	TOD	D GUR	LEY II'S	2017	GXG R	EGUL	AR SI	EASON	I STA	TISTIC	S (RA	MS)		
				RUS	HING				REC	EIVING				
DATE	OPPONENT	P/S	NO	YDS	AVG	LG	TD	NO	YDS	AVG	LG	TD	W/L	SCORE
09/10	Colts	S	19	40	2.1	12	1	5	56	11.2	23	0	W	46-9
09/17	Washington	S	16	88	5.5	18	1	3	48	16.0	28	1	L	20-27
09/21	at 49ers	S	28	113	4.0	29	2	5	36	7.2	27	1	W	41-39
10/01	at Cowboys	S	23	121	5.3	17	0	7	94	13.4	53t	1	W	35-30
10/08	Seahawks	S	14	43	3.1	11	0	2	7	3.5	6	0	L	10-16
10/15	at Jaguars	S	23	116	5.0	14	0	1	4	4.0	4	0	W	27-17
10/22	Cardinals	S	22	106	4.8	18t	1	4	48	12.0	35	0	W	33-0
11/05	at Giants	S	16	59	3.7	36	2	2	45	22.5	44	0	W	51-17
11/12	Texans	S	11	68	6.2	34	0	6	68	11.3	43	0	W	33-7
11/19	at Vikings	S	15	37	2.5	8	1	3	19	6.3	11	0	L	7-24
11/26	Saints	S	17	74	4.4	14	0	4	54	13.5	31	0	W	26-20
12/03	at Cardinals	S	19	74	3.9	14	0	6	84	14.0	33	0	W	32-16
12/10	Eagles	S	13	96	7.4	30	2	3	39	13.0	20	0	L	35-43
12/17	at Seahawks	S	21	152	7.2	57t	3	3	28	9.3	14t	1	W	42-7
12/24	at Titans	S	22	118	5.4	34	0	10	158	15.8	80t	2	W	27-23
12/31	49ers						INACTI	VΕ					L	13-34
2017 T	OTALS	15-15	279	1,305	4.7	57t	13	64	788	12.3	80t	6	11-5	

	Т	ODD GL	JRLEY I	I'S 20	18 GX(s POS	TSE	SON S	STATIS	TICS ([RAM	S)	
				RU	SHING				REC	EIVING			
DATE	OPPONENT	P/S	NO	YDS	AVG	LG	TD	NO	YDS	AVG	LG	TD W/L	SCORE
01/12	Cowboys	S	16	115	7.2	35t	1	2	3	1.5	7	0 W	30-22
01/20	at Saints	S	4	10	2.5	6t	1	1	3	3.0	3	0 W	26-23+
02/03	Patriots	S	10	35	3.5	16	0	1	-1	-1.0	-1	0 L	3-13
2018 T	OTALS	3-3	30	160	5.3	35t	2	4	5	1.3	7	0 2-1	
+ - Overt	ime												

TODD GURLEY II'S 2017 GXG POSTSEASON STATISTICS (RAMS)												
		RUSHING					RECEIVING					
DATE OPPONENT	P/S	NO	YDS	AVG	LG	TD	NO	YDS	AVG	LG	TD W/L	SCORE
01/06 Falcons	S	14	101	7.2	33	0	4	10	2.5	4	0 L	13-26
2017 TOTALS	1-1	14	101	7.2	33	0	4	10	2.5	4	0 0-1	

2018 TOTALS

CARFER

- » Appeared in one game during the 2019 season.
- » Spent the 2018 season on the Falcons practice squad.

COLLEGE

- Started 37 career games, including 23 at left tackle and 14 at right tackle.
- As a senior served as a team captain and started final nine games of the season at left tackle. Helped the Beavers set the OSU single-season record with 5.2 yards per carry and was named a second-team All Pac-12 selection.

- Was a preseason Pac-12 third team selection by Phil Steele as a junior.
- Started all 12 games on the offensive line during his sophomore season. Started the final nine games of his freshman season.

PERSONAL

» His father, Pat Harlow, was selected 11th overall by the New England Patriots in the 1991 NFL Draft. He played eight seasons with New England and Oakland. Was an All-CIF, all-county and All-South Coast League selection as a junior and senior at San Clemente High School.

IN THE COMMUNITY

Giving Back

- » As part of the Falcons' Hometown Huddle in 2019, Harlow participated in a teacher appreciation visit at the Tuskegee Airmen Global Academy where players went from room to room visiting with teachers and students.
- » Prior to a Week 7 game against the Cardinals, Harlow and a group of teammates visited Luke Air Force Base in Arizona where players participated in military simulations on base and took part in a meet and greet with service members.
- » During Thanksgiving, Harlow participated in Falcons Feast where the Falcons offensive and defensive lines personally funded turkeys to be distributed to more than 800 families in need in the City of Atlanta.

TRANSACTIONS

- » Selected by the Falcons in the fourth round (136th overall) of the 2017 NFL Draft.
- » Signed by the Falcons to reserve/futures contract on December 31, 2018.
- » Promoted to the Falcons active roster on November 9, 2019; released on November 22, 2019; signed to practice squad on November 25, 2019.

	SEAN HARLOW'S NFL REGULAR SEASON STATISTICS						
DATE	TEAM	GP	GS				
2019	Falcons	1	0				
2018	Falcons	0	0				
				Went from Indianapolis to Atlanta.			
2018	Colts	0	0				
2018	TOTAL	0	0				
2017	Falcons	0	0				
NFL TC	TALS	1	0				

	SEAN HARLOW'S NFL POSTSEASON STATISTICS								
DATE	TEAM	GP	GS						
2017	Falcons	0	0						
NFL TO	OTALS	0	0						

SEAN HARLOW'S 2019 GXG REGULAR SEASON STATISTICS (FALCONS) DATE OPPONENT P/S W/L SCORE 09/08 at Vikings DID NOT PLAY 12-28 09/15 Eagles PRACTICE SQUAD W 24-20 PRACTICE SOUAD L 24-27 09/22 at Colts 09/29 Titans PRACTICE SOUAD ı 10-24 32-53 10/06 at Texans PRACTICE SQUAD ī 10/13 at Cardinals PRACTICE SOUAD L 33-34 10-37 PRACTICE SQUAD L 10/20 Rams L PRACTICE SQUAD 20-27 10/27 Seahawks 11/10 at Saints DID NOT PLAY (NON-INJURY) W 26-9 11/17 at Panthers W 29-3 11/24 Buccaneers DID NOT PLAY L 22-35 18-26 11/28 Saints PRACTICE SOUAD L PRACTICE SOUAD W 40-20 12/08 Panthers 12/15 at 49ers PRACTICE SQUAD W 29-22 INACTIVE W 24-12 12/22 Jaguars W ON INACTIVE LIST 28-22+ 12/29 at Buccaneers

2019 TOTALS	5
+ - Overtime	

1-0

	SEAN HARLOW	S 2018 GXG REGULAR SEASON STATISTICS (COLTS/FALC	:ONS)
DATE	OPPONENT P/S		W/L	SCORE
09/16	at Washington	PRACTICE SQUAD	W	21-9
09/23	at Eagles	PRACTICE SQUAD	L	16-20
09/30	Texans	PRACTICE SQUAD	L	34-37+
10/04	at Patriots	PRACTICE SQUAD	L	24-38
10/14	at Jets	PRACTICE SQUAD	L	34-42
10/21	Bills	PRACTICE SQUAD	W	37-5
		Went from Colts to Falcons.		
11/04	at Washington	PRACTICE SQUAD	W	38-14
11/11	at Browns	PRACTICE SQUAD	L	16-28
11/18	Cowboys	PRACTICE SQUAD	L	19-22
11/22	at Saints	PRACTICE SQUAD	L	17-31
12/02	Ravens	PRACTICE SQUAD	L	16-26
12/09	at Packers	PRACTICE SQUAD	L	20-34
12/16	Cardinals	PRACTICE SQUAD	W	40-14
12/23	at Panthers	PRACTICE SQUAD	W	24-10
12/30	at Buccaneers	PRACTICE SQUAD	W	34-32
2018 T	OTALS 0-0		6-9	

+	-	Ov	ert	im	ıe

	SEAN HARI	.OW'S 2017 GXG REGULAR SEASON STATISTICS (FALCON	5)	
DATE	OPPONENT P/S		W/L	SCORE
09/10	at Bears	INACTIVE	W	23-17
09/17	Packers	INACTIVE	W	34-23
09/24	at Lions	ON INACTIVE LIST	W	30-26
10/01	Bills	INACTIVE	L	17-23
10/15	Dolphins	INACTIVE	L	17-20
10/22	at Patriots	ON INACTIVE LIST	L	7-23
10/29	at Jets	INACTIVE	W	25-20
11/05	at Panthers	INACTIVE	L	17-20
11/12	Cowboys	INACTIVE	W	27-7
11/20	at Seahawks	INACTIVE	W	34-31
11/26	Buccaneers	INACTIVE	W	34-20
12/03	Vikings	INACTIVE	L	9-14
12/07	Saints	INACTIVE	W	20-17
12/18	at Buccaneers	INACTIVE	W	24-21
12/24	at Saints	INACTIVE	L	13-23
12/31	Panthers	INACTIVE	W	22-10
2017 T	OTALS 0-0		10-6	

7-9

	SEAN HARLOW'S 2017 GXG POSTSEASON STATISTICS (FALCONS)												
DATE	OPPONENT	P/S		W/L	SCORE								
01/06	at Rams		INACTIVE	W	26-13								
01/13	at Eagles		INACTIVE	L	10-15								
2017 T	OTALS	0-0		1-1									

- Drafted in the first round (22nd overall) of the 2017 NFL Draft by the Miami Dolphins.
- Played in 41 games with eight starts and has tallied 61 tackles (34 solo), 10 tackles for loss, 3.5 sacks and 23 quarterback hits in three seasons in Miami.

COLLEGE

A two-time second-team All-SEC selection at the University of Missouri.

- » Posted 30.5 tackles for loss and 16 sacks in his two seasons as a starter.
- » Led the Tigers in sacks (9.0) and tackles for loss (12) as a redshirt junior in 2016.
- » Recorded an SEC-best 18.5 tackles for loss in his first season as a starter in 2015.

PERSONAL

» Born in Kansas City, Missouri.

TRANSACTIONS

- » Drafted by the Miami Dolphins in the first round (22nd overall) of the 2017 NFL Draft.
- » Traded to the Atlanta Falcons on May 1, 2020 for a seventh-round draft pick.

		CHARLE	S HA	RRI	5'	NF	L R	EGL	JLA	R S	EAS	ON	DE	FEN	ISI	VE	5	ГΑ	TIS	ΓIC	S					
							TA	CKLE	S			IN	ITERC	EPT	ION:	5	FL	JME	LES			ST			MI:	SC
DATE	TEAM	GI	e GS	TK	S	Α	TFL	YDS	SK	YDS	QBH	NO	YDS	LG	TD	PD	FF	FR	YDS	TK	S	Α	FF	FR	S	Α
2019	Dolphins	14	1 5	23	11	12	3	7	0.5	3.5	6	0	0	0	0	0	0	0	0	0	0	0	0	0	0	0
2018	Dolphins	1	1 1	19	8	11	2	6	1.0	2.0	5	0	0	0	0	0	0	0	0	0	0	0	0	0	0	0
2017	Dolphins	16	5 2	19	15	4	5	12	2.0	11.0	12	0	0	0	0	2	0	1	0	0	0	0	0	0	0	0
NFL TO	OTALS	4	1 8	61	34	27	10	25	3.5	16.5	23	0	0	0	0	2	0	1	0	0	0	0	0	0	0	0

CHARLES HARRIS' SINGLE-GAME HIGHS: DEFENSIVE

Total Tackles	4 at Indianapolis Colts, Nov 10, 2019	Fumble Recoveries 1 vs. (

4 at New England Patriots, Sep 30, 2018

3 at Cleveland Browns, Nov 24, 2019 ...6 more at 3.

Sacks 1.0 vs. Jacksonville Jaguars, Dec 23, 2018 1.0 at Kansas City Chiefs, Dec 24, 2017

...1 more at 1.0.

Passes Defensed 1 at Carolina Panthers, Nov 13, 2017

1 vs. Tennessee Titans, Oct 08, 2017

Oakland Raiders, Nov 05, 2017 **Tackles For Loss** 2 at Kansas City Chiefs, Dec 24, 2017 2 at Buffalo Bills, Dec 17, 2017

1 at Indianapolis Colts, Nov 10, 2019

...5 more at 1.

	CHARLI	ES HA	RRI	s' 20	19 (XG	REG	UL	AR	SE	A	50	N	ST	ΑT	151	ric	S (JL	PH	IIN	(S)	
				T	ACKL	ES		- 1	INTE	RCE	PTI	ON:	S	FU	MBL	.ES		ST			MI:	SC		
DATE	OPPONENT	P/S	TK S	A SK	YDS	TFL Y	'DS QB	ΗN	ΙΟ ΥΙ	DS I	LG	TD	PD	FF	FR \	/DS	TK	S A	FF	FR	S	Α	W/L	SCORE
09/08	Ravens	S	2 1	1 0.0	0.0	0	0	0	0	0	0	0	0	0	0	0	0	0 0	0	0	0	0	L	10-59
09/15	Patriots	S	3 1	2 0.0	0.0	0	0	0	0	0	0	0	0	0	0	0	0	0 0	0	0	0	0	L	0-43
09/22	at Cowboys	S	1 0	1 0.0	0.0	0	0	2	0	0	0	0	0	0	0	0	0	0 0	0	0	0	0	L	6-31
09/29	Chargers	P	2 1	1 0.0	0.0	1	1	0	0	0	0	0	0	0	0	0	0	0 0	0	0	0	0	L	10-30
10/13	Washington	Р	0 0	0.0	0.0	0	0	0	0	0	0	0	0	0	0	0	0	0 0	0	0	0	0	L	16-17
10/20	at Bills	S	2 2	0.0	0.0	0	0	0	0	0	0	0	0	0	0	0	0	0 0	0	0	0	0	L	21-31
10/28	at Steelers	Р	0 0	0.0	0.0	0	0	0	0	0	0	0	0	0	0	0	0	0 0	0	0	0	0	L	14-27
11/03	Jets	Р	3 1	2 0.0	0.0	1	3	1	0	0	0	0	0	0	0	0	0	0 0	0	0	0	0	W	26-18
11/10	at Colts	Р	4 3	1 0.0	0.0	1	3	0	0	0	0	0	0	0	0	0	0	0 0	0	0	0	0	W	16-12
11/17	Bills	Р	0 0	0.0	0.0	0	0	0	0	0	0	0	0	0	0	0	0	0 0	0	0	0	0	L	20-37
11/24	at Browns	Р	3 1	2 0.5	3.5	0	0	1	0	0	0	0	0	0	0	0	0	0 0	0	0	0	0	L	24-41
12/01	Eagles	Р	2 1	1 0.0	0.0	0	0	1	0	0	0	0	0	0	0	0	0	0 0	0	0	0	0	W	37-31
12/08	at Jets	S	1 0	1 0.0	0.0	0	0	1	0	0	0	0	0	0	0	0	0	0 0	0	0	0	0	L	21-22
12/15	at Giants								IN	IAC	TIV	E											L	20-36
12/22	Bengals								IN	IAC	TIV	E											W	38-35+
12/29	at Patriots	Р	0 0	0.0	0.0	0	0	0	0	0	0	0	0	0	0	0	0	0 0	0	0	0	0	W	27-24
2019 T	OTALS	14-5	23 11	12 0.5	3.5	3	7	6	0	0	0	0	0	0	0	0	0	0 0	0	0	0	0	5-11	

^{+ -} Overtime

CHARLES HARRIS' 2018 GXG REGULAR SEASON STATISTICS (DOLPHINS)

				T	ACKLI	ES			INT	ERCE	EPTI	ON:	5	FU	MBL	ES.		ST			MIS	C		
DATE	OPPONENT	P/S	TK S A	SK	YDS [*]	TFL \	/DS	QBH	NO	YDS	LG	TD	PD	FF	FR \	/DS	TK :	S A	FF	FR	S	Α	W/L	SCORE
09/09	Titans	Р	101	0.0	0.0	0	0	1	0	0	0	0	0	0	0	0	0 (0 0	0	0	0	0	W	27-20
09/16	at Jets	Р	000	0.0	0.0	0	0	0	0	0	0	0	0	0	0	0	0 (0 0	0	0	0	0	W	20-12
09/23	Raiders	Р	3 0 3	0.0	0.0	0	0	0	0	0	0	0	0	0	0	0	0 (0 0	0	0	0	0	W	28-20
09/30	at Patriots	Р	4 1 3	0.0	0.0	1	4	0	0	0	0	0	0	0	0	0	0 (0 0	0	0	0	0	L	7-38
10/07	at Bengals	S	3 2 1	0.0	0.0	0	0	1	0	0	0	0	0	0	0	0	0 (0 0	0	0	0	0	L	17-27
10/14	Bears									INAC	CTIV	Έ											W	31-28+
10/21	Lions									INAC	CTIV	Έ											L	21-32
10/25	at Texans									INAC	CTIV	Έ											L	23-42
11/04	Jets									INAC	CTIV	Έ											W	13-6
11/11	at Packers									INAC	CTIV	Έ											L	12-31
11/25	at Colts	Р	000	0.0	0.0	0	0	0	0	0	0	0	0	0	0	0	0 (0 0	0	0	0	0	L	24-27
12/02	Bills	P	1 1 0	0.0	0.0	0	0	1	0	0	0	0	0	0	0	0	0 (0 0	0	0	0	0	W	21-17
12/09	Patriots	Р	202	0.0	0.0	0	0	0	0	0	0	0	0	0	0	0	0 (0 0	0	0	0	0	W	34-33
12/16	at Vikings	Р	2 2 0	0.0	0.0	0	0	0	0	0	0	0	0	0	0	0	0 (0 0	0	0	0	0	L	17-41
12/23	Jaguars	Р	1 1 0	1.0	2.0	1	2	2	0	0	0	0	0	0	0	0	0 (0 0	0	0	0	0	L	7-17
12/30	at Bills	Р	2 1 1	0.0	0.0	0	0	0	0	0	0	0	0	0	0	0	0 (0 0	0	0	0	0	L	17-42
2018 T	OTALS	11-1	19 8 11	1.0	2.0	2	6	5	0	0	0	0	0	0	0	0	0 (0 0	0	0	0	0	7-9	

+ - Overtime

CHARLES HARRIS' 2017 GXG REGULAR SEASON STATISTICS (DOLPHINS)

		_		Т	ACKLI	FS			INT	ERCE	PTI	ON	5	FUI	MBLES		ST			MIS	SC.		
DATE	OPPONENT	P/S	TK			-	YDS ()BH						-		Τĸ	SA	FF			A	W/L	SCORE
11/19	Buccaneers	P P		0 1 0.0	0.0	Ω	0	1	0	0	0	0	0	Ω	0 0		0 0	0	0	0	Ω	V V / L	20-30
09/17	at Chargers	P	1	1 0 0.0	0.0	0	0	1	0	0	0	0	0	0	0 0	-	0 0	0	0	0	0	W	19-17
09/24		P	1	0 1 0.0	0.0	0	0	0	0	0	0	0	0	0	0 0		0 0	0	0	0	0	L	6-20
10/01	Saints	P	1	1 0 0.0	0.0	0	0	1	0	0	0	0	0	0	0 0		0 0	0	0	0	0	Ī	0-20
10/08	Titans	P	1	1 0 1.0	8.0	1	8	2	0	0	0	0	1	0	0 0		0 0	0	0	0	0	W	16-10
10/15	at Falcons	P	0	0 0 0.0	0.0	0	0	1	0	0	0	0	0	0	0 0		0 0	0	0	0	0	W	20-17
10/22	Jets	P	3	3 0 0.0		0	0	0	0	0	0	0	0	0	0 0	-	0 0	-	0	0	0	W	31-28
10/26	at Ravens	S	1	1 0 0.0	0.0	0	0	1	0	0	0	0	0	0	0 0		0 0		0	0	0	L	0-40
11/05	Raiders	Р	1	1 0 0.0	0.0	0	0	0	0	0	0	0	0	0	1 0		0 0		0	0	0	L	24-27
11/13	at Panthers	P	0	0 0 0.0	0.0	0	0	0	0	0	0	0	1	0	0 0	О	0 0	0	0	0	0	L	21-45
11/26	at Patriots	Р	1	0 1 0.0	0.0	0	0	1	0	0	0	0	0	0	0 0	O	0 0	0	0	0	0	L	17-35
12/03	Broncos	Р	2	2 0 0.0	0.0	0	0	0	0	0	0	0	0	0	0 0	С	0 0	0	0	0	0	W	35-9
12/11	Patriots	Р	1	0 1 0.0	0.0	0	0	0	0	0	0	0	0	0	0 0	С	0 0	0	0	0	0	W	27-20
12/17	at Bills	S	3	3 0 0.0	0.0	2	0	2	0	0	0	0	0	0	0 0	С	0 0	0	0	0	0	L	16-24
12/24	at Chiefs	P	2	2 0 1.0	3.0	2	4	2	0	0	0	0	0	0	0 0	C	0 0	0	0	0	0	L	13-29
12/31	Bills	Р	0	0 0 0.0	0.0	0	0	0	0	0	0	0	0	0	0 0	О	0 0	0	0	0	0	L	16-22
2017 T	OTALS	16-2	19	15 4 2.0	11.0	5	12	12	0	0	0	0	2	0	1 0	С	0 0	0	0	0	0	6-10	

- » Has played in 123 games, serving as the Falcons long snapper on placekicks and punts.
- Saw action in all 16 games as the long snapper on placekicks and punts in 2019. The Falcons converted 34of-38 field goal attempts and 29 PATs. The Falcons punted 52 times with a 42.5 average, three touchbacks and 22 punts downed inside the 20 in 16 games.
- In 2018, snapped for K Matt Bryant and P Matt Bosher on placekicks and punts. Bryant converted on a perfect 13 of his 13 field goal attempts while adding 20 PATs when Harris was snapping; Was placed on the Injured Reserve after suffering an injury during Week 12 against the Baltimore Ravens, missing the rest of season.
- » In 2017, snapped for K Matt Bryant and P Matt Bosher on placekicks and punts. Bryant has converted 34 of his 39 field goal attempts while adding 35 PATs. Bosher has punted 53 times for 2,379 yards with a 44.9-yard average (40.58 net) this season.
- » Snapped for K Matt Bryant as he became the fourth player in NFL history to hit two 50+ yard field goals in a postseason game.
- » Snapped for K Matt Bryant and P Matt Bosher on placekicks and punts in 2016. Bryant converted 34-of-37 field goal attempts, including a 59-yard long, while adding 56 PATs and leading the league with 158 total points. Bosher punted 44 times for 2,060 yards with a 46.8 average (41.6 net) one touchback and 21 kicks downed inside the 20 in 15 games.
- » Snapped for K Matt Bryant, K Shayne Graham, and P Matt Bosher on all placekicks and punts in 2015. Bryant and Graham combined to hit 25-of-31 field goals and 34-of-34 PATs. Bosher averaged 47.2 yards per punt with 24 kicks downed inside the 20.

- » Served as the Falcons long snapper on field goals, PATs, and punts in all 16 games in 2014. Snapped for K Matt Bryant who connected on 29 of 32 field goal attempts, including an NFL best seven kicks from 50-yards-orlonger.
- Played in all 16 games in 2013. Snapped for P Matt Bosher who boasted a 46.6-yard punting average while breaking his own franchise record and ranking sixth in the NFL with a 41.1-yard net punting average. Snapped for K Matt Bryant who connected on 24 of 27 field goal attempts. Bryant's 88.9 field goal percentage was the third highest of his career and his best mark since making a career-high 93.1 percent of his kicks in 2013.
- » Played in all 16 games during his rookie season, serving as the Falcons long snapper on place kicks and punts. Snapped for K Matt Bryant who connected 33 of 38 field goal attempts (86.8 percent) in 2012, including all four of his attempts of 50 yards or longer. Also connected on all 44 of his extra point attempts and scored 143 points.

COLLEGE

- Served as Auburn's long snapper on field goals, punts and PATs for the last three seasons, including 2010 when the Tigers won the BCS National Championship.
- The Carrollton, GA native was an SEC Academic Honor Roll selection in 2008 and 2009.

PERSONAL

- » A native of Carrollton, GA. Began his career at Auburn as a walk-on before earning a scholarship. Named the National Sigma Nu Athlete of the Year in 2011.
- » Majored in Political Science.

IN THE COMMUNITY

Giving Back

- The eight-year veteran has been heavily involved within the community throughout his career with the Falcons. Whether it's serving food at homeless shelters, visiting hospitals and schools or volunteering at local organizations, the Carrollton, Ga. native is one of the most active players throughout Atlanta.
- » In 2019, Harris visited patients with neuromuscular conditions such as spinal cord and brain injuries at the Shepherd Center.
- » Prior to a Week 7 game against the Cardinals, Harris and a group of teammates visited Luke Air Force Base in Arizona where players participated in military simulations on base and took part in a meet and greet with service members.
- » Last year, Harris and a small group of teammates hosted a Thanksgiving Dinner for homeless women at the Atlanta Mission.
- » Harris also participated in First Down for Fighters, an event to honor cancer survivors and fighters for their battle and all they do to give back to their community.

TRANSACTIONS

- Signed by the Falcons as a college free agent on April 30, 2012.
- » Signed a three-year contract extension on November 2, 2018.
- » Placed on the Injured Reserve on December 4, 2018.

		Josh I	HARRIS' NFL REGULAR SEASON STATISTICS
DATE	TEAM	GP	
2019	Falcons	16	
2018	Falcons	11	
2017	Falcons	16	
2016	Falcons	16	
2015	Falcons	16	
2014	Falcons	16	
2013	Falcons	16	
2012	Falcons	16	
NFL TC	TALS	123	

JOSH HARRIS' NFL POSTSEASON STATISTICS

DATE	TEAM	GP
2017	Falcons	2
2016	Falcons	3
2012	Falcons	2
NFL TO	TALS	7

INCH HADDIC! NEI	REGULAR SEASON DEFENSIVE STATISTICS
JUST HARRIS NEL	NEGULAR SEASON DEFENSIVE STATISTICS

				_	_	_	-	A CIZI	F.C.			IN.	TEDC	EDTI	ONIC		EL.	A A D	LEC		_	· T	_		A 41	C C
				_				ACKL				_	TERC					MB	_		_	ST		_	MI	
DATE	TEAM	GP	GS	ΤK	S	Α	TFL	YDS	SK	YDS	QBH	NO	YDS	LG	TD	PD	FF	FR	YDS	TK	S	Α	FF	FR	S	A
2019	Falcons	16	0	0	0	0	0	0	0.0	0.0	0	0	0	0	0	0	0	0	0	2	1	1	0	0	0	C
2018	Falcons	11	0	0	0	0	0	0	0.0	0.0	0	0	0	0	0	0	0	0	0	0	0	0	0	0	0	C
2017	Falcons	16	0	0	0	0	0	0	0.0	0.0	0	0	0	0	0	0	0	0	0	2	1	1	0	0	0	C
2016	Falcons	16	0	0	0	0	0	0	0.0	0.0	0	0	0	0	0	0	0	0	0	3	3	0	0	0	0	C
2015	Falcons	16	0	0	0	0	0	0	0.0	0.0	0	0	0	0	0	0	0	0	0	3	3	0	0	0	0	C
2014	Falcons	16	0	0	0	0	0	0	0.0	0.0	0	0	0	0	0	0	0	0	0	5	3	2	0	0	0	C
2013	Falcons	16	0	0	0	0	0	0	0.0	0.0	0	0	0	0	0	0	0	0	0	2	0	2	0	0	0	C
2012	Falcons	16	0	0	0	0	0	0	0.0	0.0	0	0	0	0	0	0	0	0	0	3	3	0	0	0	0	C
NFL TC	TALS	123	0	0	0	0	0	0	0.0	0.0	0	0	0	0	0	0	0	0	0	20	14	6	0	0	0	(

JOSH HARRIS' NFL POSTSEASON DEFENSIVE STATISTICS

																										-
					TACKLES				INTERCEPTIONS				FUMBLES			ST			MI	SC						
DATE	TEAM	GP	GS	TK	S	Α	TFL	YDS	SK	YDS	QBH	NO	YDS	LG	TD	PD	FF	FR	YDS	ΤK	S	Α	FF	FR	S	Α
2017	Falcons	2	0	0	0	0	0	0	0.0	0.0	0	0	0	0	0	0	0	0	0	0	0	0	0	0	0	0
2016	Falcons	3	0	0	0	0	0	0	0.0	0.0	0	0	0	0	0	0	0	0	0	0	0	0	0	0	0	0
2012	Falcons	2	0	0	0	0	0	0	0.0	0.0	0	0	0	0	0	0	0	0	0	0	0	0	0	0	0	0
NFL TO	OTALS	7	0	0	0	0	0	0	0.0	0.0	0	0	0	0	0	0	0	0	0	0	0	0	0	0	0	0

JOSH HARRIS' 2019 GXG REGULAR SEASON STATISTICS (FALCONS)

DATE	OPPONENT		W/L	SCORE
09/08	at Vikings	Р	L	12-28
09/15	Eagles	Р	W	24-20
09/22	at Colts	Р	L	24-27
09/29	Titans	Р	L	10-24
10/06	at Texans	Р	L	32-53
10/13	at Cardinals	Р	L	33-34
10/20	Rams	Р	L	10-37
10/27	Seahawks	Р	L	20-27
11/10	at Saints	Р	W	26-9
11/17	at Panthers	Р	W	29-3
11/24	Buccaneers	Р	L	22-35
11/28	Saints	Р	L	18-26
12/08	Panthers	Р	W	40-20
12/15	at 49ers	Р	W	29-22
12/22	Jaguars	Р	W	24-12
12/29	at Buccaneers	Р	W	28-22+
2019 T	OTALS	16	7-9	

JOSH HARRIS' 2018 GXG REGULAR SEASON STATISTICS (FALCONS) DATE OPPONENT W/L SCORE 09/06 at Eagles INACTIVE 12-18 09/16 Panthers Р W 31-24 09/23 Saints Р L 37-43+ 09/30 Bengals Р L 36-37 Р 17-41 10/07 at Steelers Τ 10/14 Buccaneers Р W 34-29 Р W 23-20 10/22 Giants Р W 38-14 11/04 at Washington Р 11/11 at Browns L 16-28 11/18 Cowboys Р L 19-22 11/22 at Saints Р L 17-31 16-26 Р L 12/02 Ravens INJURED RESERVE L 20-34 12/09 at Packers 40-14 12/16 Cardinals INJURED RESERVE W INJURED RESERVE W 24-10 12/23 at Panthers W INJURED RESERVE 34-32 12/30 at Buccaneers 2018 TOTALS 7-9

	JOSH	HAR	RIS' 2017 GXG REGULAR SEASON STATISTICS (FALCONS)		
DATE	OPPONENT			W/L	SCORE
09/10	at Bears	Р		W	23-17
09/17	Packers	Р		W	34-23
09/24	at Lions	Р		W	30-26
10/01	Bills	Р		L	17-23
10/15	Dolphins	P		L	17-20
10/22	at Patriots	Р		L	7-23
10/29	at Jets	Р		W	25-20
11/05	at Panthers	Р		L	17-20
11/12	Cowboys	Р		W	27-7
11/20	at Seahawks	Р		W	34-31
11/26	Buccaneers	Р		W	34-20
12/03	Vikings	Р		L	9-14
12/07	Saints	Р		W	20-17
12/18	at Buccaneers	Р		W	24-21
12/24	at Saints	Р		L	13-23
12/31	Panthers	Р		W	22-10
2017 T	OTALS	16		10-6	

	JOSH	HAR	RIS' 2016	GXG	REGUL	AR SI	EASON	ATS I	TISTICS	(FALC	DNS)	
DATE	OPPONENT										W/L	SCORE
09/11	Buccaneers	Р									L	24-31
09/18	at Raiders	Р									W	35-28
09/26	at Saints	P									W	45-32
10/02	Panthers	Р									W	48-33
10/09	at Broncos	P									W	23-16
10/16	at Seahawks	Р									L	24-26
10/23	Chargers	Р									L	30-33+
10/30	Packers	Р									W	33-32
11/03	at Buccaneers	Р									W	43-28
11/13	at Eagles	P									L	15-24
11/27	Cardinals	P									W	38-19
12/04	Chiefs	P									L	28-29
12/11	at Rams	P									W	42-14
12/18	49ers	Р									W	41-13
12/24	at Panthers	Р									W	33-16
01/01	Saints	Р									W	38-32
2016 TC	DTALS	16									11-5	
+ - Overti	ime											

^{+ -} Overtime

JOSH HARRIS' 2015 GXG REGULAR SEASON STATISTICS (FALCONS) DATE OPPONENT W/L SCORE 09/14 Eagles 26-24 09/20 at Giants Р W 24-20 09/27 at Cowboys Р W 39-28 10/04 Texans W 48-21 Р Р W 25-19+ 10/11 Washington 10/15 at Saints Р L 21-31 Р W 10-7 10/25 at Titans Р 20-23+ 11/01 Buccaneers L Р 11/08 at 49ers L 16-17 Р 11/22 Colts L 21-24 11/29 Vikings Р L 10-20 19-23 Р L 12/06 at Buccaneers Р L 0-38 12/13 at Panthers 23-17 12/20 at Jaguars Р W Р W 20-13 12/27 Panthers Р L 17-20 01/03 Saints 2015 TOTALS 16 8-8

+ - Overtime

	JOSH	HAR	RIS' 2014 GXG REGULAR SEASON STATISTICS (FALCONS)	
DATE	OPPONENT			W/L	SCORE
09/07	Saints	Р		W	37-34+
09/14	at Bengals	Р		L	10-24
09/18	Buccaneers	Р		W	56-14
09/28	at Vikings	Р		L	28-41
10/05	at Giants	Р		L	20-30
10/12	Bears	Р		L	13-27
10/19	at Ravens	Р		L	7-29
10/26	Lions	Р		L	21-22
11/09	at Buccaneers	Р		W	27-17
11/16	at Panthers	Р		W	19-17
11/23	Browns	Р		L	24-26
11/30	Cardinals	Р		W	29-18
12/08	at Packers	Р		L	37-43
12/14	Steelers	Р		L	20-27
12/21	at Saints	Р		W	30-14
12/28	Panthers	Р		L	3-34
2014 T	OTALS	16		6-10	

+ - Overtime

	JOSH H	ARRIS'	2013 6	XG REG	ULAR	SEASO	IN STA	TISTICS (FALCONS)	
DATE OP	PONENT									W/L	SCORE
09/08 at 9	Saints F	P								L	17-23
09/15 Ran	ms F	P								W	31-24
09/22 at I	Dolphins F	P								L	23-27
09/29 Pat	riots F	P								L	23-30
10/07 Jet	s F	P								L	28-30
10/20 Bud	ccaneers F	P								W	31-23
10/27 at 0	Cardinals F	P								L	13-27
11/03 at I	Panthers F	P								L	10-34
11/10 Sea	ahawks F	P								L	10-33
11/17 at E	Buccaneers F	P								L	28-41
11/21 Sai	nts F	P								L	13-17
12/01 at E	Bills F	P								W	34-31+
12/08 at I	Packers F	P								L	21-22
12/15 Wa	ashington F	P								W	27-26
12/23 at 4	49ers F	P								L	24-34
12/29 Par	nthers F	P								L	20-21
2013 TOTA	LS 1	6								4-12	
+ - Overtime											

JO	ISH HAR	RIS' 2012 GXG REGULAR SEASON STATISTICS (FALCONS)
DATE OPPONEN	T	W/L
09/09 at Chiefs	P	W
9/17 Broncos	P	W
09/23 at Charger	s P	W
09/30 Panthers	P	W
0/07 at Washing	gton P	W
0/14 Raiders	P	W
0/28 at Eagles	Р	W
1/04 Cowboys	P	W
1/11 at Saints	P	L
1/18 Cardinals	Р	W
1/25 at Buccane	ers P	W
1/29 Saints	P	W
2/09 at Panthers	s P	L
2/16 Giants	Р	W
2/22 at Lions	Р	W
2/30 Buccaneers	s P	

	J	OSH H	ARRIS' 2017 GXG POSTSEASON STATISTICS (FALCONS)		
DATE	OPPONENT			W/L	SCORE
01/06	at Rams	Р		W	26-13
01/13	at Eagles	P		L	10-15
2017 T	OTALS	2		1-1	

	J	OSH H	ARRIS' 2016 GXG POSTSEASON STATISTICS (FALCONS)		
DATE	OPPONENT			W/L	SCORE
01/14	Seahawks	Р		W	36-20
01/22	Packers	Р		W	44-21
02/05	Patriots	Р		L	28-34+
2016 T	OTALS	3		2-1	

+ - Overtime

2012 TOTALS

JI	DSH H	ARRIS' 2012 GXG POSTSEASON STATISTICS (FALCONS)		
DATE OPPONENT			W/L	SCORE
01/13 Seahawks	Р		W	30-28
01/20 49ers	Р		L	24-28
2012 TOTALS	2		1-1	

- Has seen action in 32 NFL games totaling 43 tackles (33 solo) and seven passes defensed in his four-year career.
- Originally signed with the Green Bay Packers as an undrafted free agent in 2016.
- Spent time with the Carolina Panthers and Philadelphia Eagles in 2018.
- » Recorded 11 tackles, four passes defensed, one tackle for loss and two interceptions in five games for the Dallas Renegades in the XFL in 2019.

COLLEGE

- » Played in 36 games with 18 starts.
- » Recorded 97 tackles (63 solo), 16 pass breakups and six intercentions
- Earned a position on the roster as a walk-on in 2011.

PERSONAL

- » Winston-Salem, North Carolina native.
- » Attended Robert B. Glenn High School.

TRANSACTIONS

- Signed with the Green Bay Packers as an undrafted free agent on May 6, 2016; waived on September 1, 2018.
- Signed to the Carolina Panthers practice squad on September 4, 2018; promoted to the active roster on September 22, 2018; waived on November 14, 2018.
- » Signed to the Kansas City Chiefs practice squad on November 18, 2018; released on December 6, 2018.
- » Signed to the Philadelphia Eagles practice squad on December 11, 2018; promoted to the active roster on December 24, 2018.
- Selected in the 2020 XFL Draft by the Dallas Renegades.
- Signed with the Atlanta Falcons on April 15, 2020.

		JOSH H	IAWK	IN!	5' I	NFI	L RI	EGU	LAI	R SE	ASC	INC	DEF	EN!	SIV	E :	ST/	AT	IST	ICS	•					
							T	ACKLE	ES .			IN	ITERC	EPTI	ONS	5	FU	MB	LES			ST			MI:	SC
DATE	TEAM	GF	GS GS	TK	S	Α	TFL	YDS	SK	YDS	QBH	NO	YDS	LG	TD	PD	FF	FR	YDS	ΤK	S	Α	FF	FR	S	Α
2018	Eagles		0	0	0	0	0	0	0.0	0.0	0	0	0	0	0	0	0	0	0	0	0	0	0	0	0	0
						٧	Vent	from	Kans	as Cit	y to Pl	nilad	elphia													
2018	Chiefs	C	0	0	0	0	0	0	0.0	0.0	0	0	0	0	0	0	0	0	0	0	0	0	0	0	0	0
							We	nt from	n Cai	rolina	to Kar	ısas	City.													
2018	Panthers	4	0	0	0	0	0	0	0.0	0.0	0	0	0	0	0	0	0	0	0	0	0	0	0	0	0	0
2018	TOTAL	5	0	0	0	0	0	0	0.0	0.0	0	0	0	0	0	0	0	0	0	0	0	0	0	0	0	0
2017	Packers	15	3	37	27	10	0	0	0.0	0.0	0	0	0	0	0	6	1	0	0	1	1	0	0	0	0	0
2016	Packers	1	0	0	0	0	0	0	0.0	0.0	0	0	0	0	0	1	0	0	0	5	5	0	0	0	0	0
NFL TC	TALS	3.	3	37	27	10	0	0	0.0	0.0	0	0	0	0	0	7	1	0	0	6	6	0	0	0	0	0

		JOSH	HAW	/KI	N	5'	NF	L PC	IST	SEA	1901	I DI	444	VSI	VE	51	Αì	115	TIC	5						
							Т	ACKL	ES			١N	ITERC	EPT	ION:	S	FL	JMB	LES			ST			MI:	SC
DATE	TEAM	GP	GS	ΤK	S	Α	TFL	YDS	SK	YDS	QBH	NO	YDS	LG	TD	PD	FF	FR	YDS	ΤK	S	Α	FF	FR	S	Α
2018	Eagles	2	0	3	3	0	0	0	0.0	0.0	0	0	0	0	0	0	0	0	0	0	0	0	0	0	0	0
2016	Packers	3	0	1	1	0	0	0	0.0	0.0	0	0	0	0	0	0	0	0	0	1	0	1	0	0	0	0
NFL TO	TALS	5	0	4	4	0	0	0	0.0	0.0	0	0	0	0	0	0	0	0	0	1	0	1	0	0	0	0

JOSH HAWKINS' SINGLE-GAME HIGHS: DEFENSIVE

Forced Fumbles

Total Tackles

6 at Minnesota Vikings, Oct 15, 2017 5 vs. Minnesota Vikings, Dec 23, 2017 5 at Carolina Panthers, Dec 17, 2017

...1 more at 5.

Passes Defensed 3 vs. Chicago Bears, Sep 28, 2017 2 vs. Tampa Bay Buccaneers, Dec 03, 2017 1 at Dallas Cowbovs, Oct 08, 2017

...1 more at 1.

JOSH HAWKINS' SINGLE-GAME HIGHS - POSTSEASON: DEFENSIVE

Total Tackles 3 at New Orleans Saints, Jan 13, 2019 1 at Dallas Cowboys, Jan 15, 2017

Special Teams Tackles 1 vs. New York Giants, Jan 08, 2017

Special Teams Tackles 2 vs. Seattle Seahawks, Dec 11, 2016

...1 more at 1.

1 at Minnesota Vikings, Oct 15, 2017

2 vs. Houston Texans, Dec 04, 2016

1 at Detroit Lions, Dec 31, 2017

JOSH HAWKINS' 2018 GXG REGULAR SEASON STATISTICS (PANTHERS/CHIEFS/EAGLES)

			Т	ACKL	ES			INTE	RCE	PTI	ONS	5	FUI	MBLE	S		ST		1	MIS	2		
DATE	OPPONENT	P/S	TK S A SK	YDS ⁻	ΓFL Y	DS Q	ВН	NO Y	DS I	LG ⁻	TD I	PD	FF	FR YE	os	ΤK	S A	FF	FR	S	W	/L	SCORE
09/09	Cowboys							PRAC	TICE	SQ	UAI)									٧	V	16-8
09/16	at Falcons							PRAC	TICE	SQ	UAI)									I	- 1	24-31
09/23	Bengals							DID	NO.	T PL	ΑY										V	V	31-21
10/07	Giants	Р	0 0 0 0.0	0.0	0	0	0	0	0	0	0	0	0	0	0	0	0 0	0	0	0 () V	V	33-31
10/14	at Washington	Р	0.0 0.0	0.0	0	0	0	0	0	0	0	0	0	0	0	0	0 0	0	0	0 () [.	17-23
10/21	at Eagles	Р	0 0 0 0.0	0.0	0	0	0	0	0	0	0	0	0	0	0	0	0 0	0	0	0 () V	V	21-17
10/28	Ravens	Р	0 0 0 0.0	0.0	0	0	0	0	0	0	0	0	0	0	0	0	0 0	0	0	0 () V	V	36-21
11/04	Buccaneers							IN	IAC	TIVE	Ξ										٧	V	42-28
11/08	at Steelers							IN	IAC	TIVE	Ξ										l	.	21-52
						V	Vent	from I	Pant	hers	s to	Chi	efs.										
11/19	at Rams							PRAC	TICE	SQ	UAI)									I	-	51-54
12/02	at Raiders							PRAC	TICE	SQ	UAI)									٧	V	40-33
12/09	Ravens							PRAC	TICE	SQ	UAI)									V	V	27-24+
12/13	Chargers							PRAC	TICE	SQ	UAI)									I	-	28-29
12/23	at Seahawks							PRAC	TICE	SQ	UAI)									ı	-	31-38
						,	Wen	t from	Chi	efs	to E	agle											
12/30	at Washington	Р	0 0 0 0.0	0.0	0	0	0	0	0	0	0	0	0	0	0	0	0 0	0	0	0 () /	V	24-0
2018 T	OTALS	5-0	0 0 0 0.0	0.0	0	0	0	0	0	0	0	0	0	0	0	0	0 0	0	0	0 (9.	6	
+ - Overt	ime																						

.INSH HAWKI	INS' 2017 GYG R	FRIII AR SFASN	IN STATISTICS	(DACKERS)

					TA	ACKLE	ES			INT	ERCE	PTI	ON:	S	FU	MBLE	S	ST			MIS	SC		
DATE	OPPONENT	P/S	TK	S	A SK	YDS	TFL \	YDS (QBH	NO Y	'DS	LG	TD	PD	FF	FR YI	os	TK S A	FF	FR	S	Α	W/L	SCORE
09/10	Seahawks									IN	IAC.	TIVE	Ε										W	17-9
09/17	at Falcons	P	0	0	0.0	0.0	0	0	0	0	0	0	0	0	0	0	0	000	0	0	0	0	L	23-34
09/24	Bengals	Р	0	0	0.0	0.0	0	0	0	0	0	0	0	0	0	0	0	000	0	0	0	0	W	27-24+
09/28	Bears	P	5	5	0.0	0.0	0	0	0	0	0	0	0	3	0	0	0	000	0	0	0	0	W	35-14
10/08	at Cowboys	Р	2	1	1 0.0	0.0	0	0	0	0	0	0	0	1	0	0	0	000	0	0	0	0	W	35-31
10/15	at Vikings	S	6	5	1 0.0	0.0	0	0	0	0	0	0	0	0	1	0	0	000	0	0	0	0	L	10-23
10/22	Saints	Р	1	1	0.0	0.0	0	0	0	0	0	0	0	0	0	0	0	000	0	0	0	0	L	17-26
11/06	Lions	P	1	1	0.0	0.0	0	0	0	0	0	0	0	0	0	0	0	000	0	0	0	0	L	17-30
11/12	at Bears	Р	0	0	0.0	0.0	0	0	0	0	0	0	0	0	0	0	0	000	0	0	0	0	W	23-16
11/19	Ravens	P	0	0	0.0	0.0	0	0	0	0	0	0	0	0	0	0	0	000	0	0	0	0	L	0-23
11/26	at Steelers	Р	3	3	0.0	0.0	0	0	0	0	0	0	0	0	0	0	0	000	0	0	0	0	L	28-31
12/03	Buccaneers	P	3	3	0.0	0.0	0	0	0	0	0	0	0	2	0	0	0	000	0	0	0	0	W	26-20+
12/10	at Browns	Р	2	1	1 0.0	0.0	0	0	0	0	0	0	0	0	0	0	0	000	0	0	0	0	W	27-21+
12/17	at Panthers	S	5	2	3 0.0	0.0	0	0	0	0	0	0	0	0	0	0	0	000	0	0	0	0	L	24-31
12/23	Vikings	S	5	2	3 0.0	0.0	0	0	0	0	0	0	0	0	0	0	0	000	0	0	0	0	L	0-16
12/31	at Lions	P	4	3	1 0.0	0.0	0	0	0	0	0	0	0	0	0	0	0	1 1 0	0	0	0	0	L	11-35
2017 T	OTALS	15-3	37	27	10 0.0	0.0	0	0	0	0	0	0	0	6	1	0	0	1 1 0	0	0	0	0	7-9	

^{+ -} Overtime

	JO	SH H/	AWK	(IN	IS'	20	18	GXC	3 PC	ST	SE/	\5(JN	5	TA	TI	STI	CS	(E	Αt	L	S]			
					T.	ACKI	_ES			IN	TERC	EPTI	ON	S	FU	МВ	LES		S	Τ		MI:	SC		
DATE	OPPONENT	P/S	TK S	Α	SK	YDS	TFL	YDS	QBH	NO	YDS	LG	TD	PD	FF	FR	YDS	ΤK	S A	\ FF	FR	S	Α	W/L	SCORE
01/06	at Bears	Р	0 0	0	0.0	0.0	0	0	0	0	0	0	0	0	0	0	0	0	0 0	0	0	0	0	W	16-15
01/13	at Saints	P	3 3	0	0.0	0.0	0	0	0	0	0	0	0	0	0	0	0	0	0 0	0 (0	0	0	L	14-20
2018 T	OTALS	2-0	3 3	0	იი	0.0	0	0	0	0	0	0	0	0	0	0	0	0	0.0	0 0	0	0	0	1-1	

CARFER

- Has seen action in a total of 29 games, making two career starts. Has recorded 109 carries for 517 yards and two touchdowns, while adding 13 receptions for 114 yards and one touchdown
- Recorded 323 rushing yards on 78 carries (4.1 avg.) and two rushing touchdowns in 12 games with two starts in 2019. Also, had 10 receptions for 69 yards (6.9 avg.) and one receiving touchdown.
- » Saw action in 10 games in 2018 with the Falcons. recording 20 carries for 157 yards, while also adding one catch for nine yards; recorded first career 100-yard rushing game during Week 16 against the Carolina Panthers
- » Spent time on Cincinnati's active roster in 2017, seeing action in six games for the Bengals, tallying 11 carries for 37 yards, and adding two catches for 36 yards.
- Selected by the Falcons in the fifth round (156th overall) in 2017.

COLLEGE

- » Ran for 4,287 yards on 775 carries (5.5 yards per carry) with 35 touchdowns during his three seasons at Wyoming. He added 41 receptions for 403 yards and totaled at least 1,000 scrimmage yards for three years.
- » Was named a finalist for the Doak Walker Award after becoming Wyoming's first 1.000-yard rusher since 2008.

PERSONAL

- » A versatile athlete in high school playing on both sides of the football for Belleville West High.
- » His senior season, he was named an All-City running back, rushing for 778 yards on 88 carries for 15 touchdowns. Caught 10 passes for 332 yards and six receiving touchdowns.
- » Majored in communications at Wyoming.

IN THE COMMUNITY

Giving Back

- » Following an OTA practice in 2019, Hill and a group of teammates joined members of a local organization, Forever Family, for lunch and had discussions regarding upbringing, perseverance and other social justice issues.
- As part of the Falcons' Hometown Huddle last year, Hill visited Children's Healthcare of Atlanta Scottish Rite, where players interacted with patients and their families.

TRANSACTIONS

- Originally selected by the Atlanta Falcons in the fifth round (156th overall) in the 2017 NFL Draft.
- Waived by the Falcons on October 14, 2017, and was re-signed to the practice squad.
- Signed to the Cincinnati Bengals practice squad on November 14, 2017.
- Signed to the Atlanta Falcons practice squad on September 3, 2018. Promoted to the Falcons active roster on September 11, 2018.

	RDI/	AN HILL'S	S NEI	DECII	IAD SE	ASON E	шенп	NG/DE	CEIVIN	IC STA	TISTIC	2	
	- Dini.		· IIII	. ILLUU	LAN JE	AUUN I		40/ HL	. OLIVIN	. J.A	113110	_	
					RUS	SHING				REC	EIVING		
DATE	TEAM	GP	GS	NO.	YDS.	AVG.	LG	TD	NO.	YDS	AVG	LG	TD
2019	Falcons	12	2	78	323	4.1	27	2	10	69	6.9	12	1
2018	Falcons	10	0	20	157	7.9	60	0	1	9	9.0	9	0
2017	Bengals	6	0	11	37	3.4	11	0	2	36	18.0	34	0
					Went from	n Atlanta te	Cincinn	ati.					
2017	Falcons	1	0	0	0	0.0	0	0	0	0	0.0	0	0
2017	TOTAL	7	0	11	37	3.4	11	0	2	36	18.0	34	0
NFL TO	DTALS	29	2	109	517	4.7	60	2	13	114	8.8	34	1

		BRIAN H	IILL'S N	FL REGL	JLAR S	EASO	N RETU	RN ST	ATISTI	CS		
			KICKOFF	RETURNS					PUNT RETU	IRNS		
DATE	TEAM	RET.	YDS.	AVG.	LG	TD	NO.	FC	YDS	AVG	LG	TD
2019	Falcons	0	0	0.0	0	0	0	0	0	0.0	0	0
2018	Falcons	1	16	16.0	16	0	0	0	0	0.0	0	0
2017	Bengals	0	0	0.0	0	0	0	0	0	0.0	0	0
				Went fi	rom Atlan	ta to Cinc	innati.					
2017	Falcons	0	0	0.0	0	0	0	0	0	0.0	0	0
2017	TOTAL	0	0	0.0	0	0	0	0	0	0.0	0	0
NFL TO	OTALS	1	16	16.0	16	0	0	0	0	0.0	0	0

BRIAN HILL'S SINGLE-GAME HIGHS: RUSHING/RECEIVING

Kickoff Returns

Rushing TDs 1 vs. Carolina Panthers, Dec 08, 2019
1 vs. Seattle Seahawks, Oct 27, 2019
Receptions 3 vs. New Orleans Saints, Nov 28, 2019
3 vs. Tampa Bay Buccaneers, Nov 24, 2019

Receiving Yards 2 vs. Lampa Bay Buccaneers, Nov 24, 201 2 vs. Los Angeles Rams, Oct 20, 2019 34 vs. Detroit Lions, Dec 24, 2017 24 vs. New Orleans Saints. Nov 28, 2019

14 vs. Los Angeles Rams, Oct 20, 2019

Longest Receptions 34 vs. Detroit Lions, Dec 24, 2017 12 vs. New Orleans Saints, Nov 28, 2019 12 vs. Los Angeles Rams, Oct 20, 2019

Receiving TDs 1 at New Orleans Saints, Nov 10, 2019

All-purpose yards 115 at Carolina Panthers, Dec 23, 2018

71 at New Orleans Saints, Nov 10, 2019 66 vs. Jacksonville Jaguars, Dec 22, 2019 1 at Cleveland Browns. Nov 11, 2018

Kickoff Return Yards 16 at Cleveland Browns, Nov 11, 2018 Longest Kickoff Return 16 at Cleveland Browns, Nov 11, 2018 Special Teams Tackles 2 at Baltimore Ravens, Dec 31, 2017 1 vs. New Orleans Saints. Nov 28, 2019

1 vs. Detroit Lions, Dec 24, 2017

Miscellaneous Tackles 1 vs. New Orleans Saints, Nov 28, 2019

1 vs. Carolina Panthers, Dec 08, 2019

1 at New Orleans Saints, Nov 10, 2019

...1 more at 1.

	BRI	AN HILL'S 100-Y	ARD RUSHING	GAMES (1): REG	ULAR SEASO	N
DATE	TEAM	ATT.	YDS.	AVG.	LG	TD
12/23/18	at Panthers	8	115	14.4	60	0

	BRIA	N HII	LL'S 20	19 GX	G REGL	JLAR	SEAS	DN S1	ATIST	ICS (F	ALCO	NS)		
				RU	SHING				REC	EIVING				
DATE (OPPONENT	P/S	NO	YDS	AVG	LG	TD	NO	YDS	AVG	LG	TD	W/L	SCORE
09/08 a	at Vikings						INACTI	/E					L	12-28
09/15 E	Eagles						INACTIV	/E					W	24-20
09/22 a	at Colts						INACTI	/E					L	24-27
09/29 T	Titans	Р	0	0	0.0	0	0	0	0	0.0	0	0	L	10-24
10/06 a	at Texans	Р	0	0	0.0	0	0	0	0	0.0	0	0	L	32-53
10/13 a	at Cardinals						INACTIV	/E					L	33-34
10/20 F	Rams	Р	5	11	2.2	5	0	2	14	7.0	12	0	L	10-37
10/27 5	Seahawks	Р	3	29	9.7	23t	1	0	0	0.0	0	0	L	20-27
11/10 a	at Saints	Р	20	61	3.1	15	0	1	10	10.0	10t	1	W	26-9
11/17 a	at Panthers	S	15	30	2.0	11	0	1	8	8.0	8	0	W	29-3
11/24 E	Buccaneers	S	9	14	1.6	5	0	3	13	4.3	7	0	L	22-35
11/28 9	Saints	P	4	13	3.3	8	0	3	24	8.0	12	0	L	18-26
12/08 F	anthers	Р	9	62	6.9	27	1	0	0	0.0	0	0	W	40-20
12/15 a	at 49ers	Р	1	16	16.0	16	0	0	0	0.0	0	0	W	29-22
12/22 J	laguars	P	7	66	9.4	18	0	0	0	0.0	0	0	W	24-12
12/29 a	at Buccaneers	Р	5	21	4.2	9	0	0	0	0.0	0	0	W	28-22+
2019 TO	TALS	12-2	78	323	4.1	27	2	10	69	6.9	12	1	7-9	

+ - Overtime

BRIAN HILL'S 2018 GXG REGULAR SEASON STATISTICS (FALCONS)

				RU:	SHING				REC	EIVING				
DATE	OPPONENT	P/S	NO	YDS	AVG	LG	TD	NO	YDS	AVG	LG	TD	W/L	SCORE
09/06	at Eagles					PR.	ACTICE S	QUAD					L	12-18
09/16	Panthers	P	0	0	0.0	0	0	0	0	0.0	0	0	W	31-24
09/23	Saints	Р	0	0	0.0	0	0	0	0	0.0	0	0	L	37-43+
09/30	Bengals	P	0	0	0.0	0	0	0	0	0.0	0	0	L	36-37
10/07	at Steelers						INACTI	VΕ					L	17-41
10/14	Buccaneers						INACTI	٧E					W	34-29
10/22	Giants						INACTI	٧E					W	23-20
11/04	at Washington						INACTI	٧E					W	38-14
11/11	at Browns	P	0	0	0.0	0	0	0	0	0.0	0	0	L	16-28
11/18	Cowboys	P	0	0	0.0	0	0	0	0	0.0	0	0	L	19-22
11/22	at Saints	P	0	0	0.0	0	0	0	0	0.0	0	0	L	17-31
12/02	Ravens						INACTI	٧E					L	16-26
12/09	at Packers	P	1	5	5.0	5	0	0	0	0.0	0	0	L	20-34
12/16	Cardinals	P	3	7	2.3	5	0	0	0	0.0	0	0	W	40-14
12/23	at Panthers	P	8	115	14.4	60	0	0	0	0.0	0	0	W	24-10
12/30	at Buccaneers	P	8	30	3.8	12	0	1	9	9.0	9	0	W	34-32
2018 T	OTALS	10-0	20	157	7.9	60	0	1	9	9.0	9	0	7-9	

+ - Overtime

BRIAN HILL'S 2017 GXG REGULAR SEASON STATISTICS (FALCONS/BENGALS)

				RU:	SHING				REC	EIVING				
DATE	OPPONENT	P/S	NO	YDS	AVG	LG	TD	NO	YDS	AVG	LG	TD	W/L	SCORE
09/10	at Bears						INACTI	VE					W	23-17
09/17	Packers						INACTI	VE					W	34-23
09/24	at Lions				D	ID NOT	PLAY (N	ON-INJU	JRY)				W	30-26
10/01	Bills	Р	0	0	0.0	0	0	0	0	0.0	0	0	L	17-23
10/15	Dolphins					D	ID NOT F	PLAY					L	17-20
10/29	at Jets					D	ID NOT F	PLAY					W	25-20
11/05	at Panthers					D	ID NOT F	PLAY					L	17-20
11/12	Cowboys					D	ID NOT F	PLAY					W	27-7
					V	Vent fro	m Falcon	s to Beng	gals.					
11/19	at Broncos	Р	0	0	0.0	0	0	0	0	0.0	0	0	W	20-17
11/26	Browns						INACTI	VE					W	30-16
12/04	Steelers	Р	0	0	0.0	0	0	0	0	0.0	0	0	L	20-23
12/10	Bears	Р	2	8	4.0	4	0	1	2	2.0	2	0	L	7-33
12/17	at Vikings	Р	5	12	2.4	8	0	0	0	0.0	0	0	L	7-34
12/24	Lions	Р	4	17	4.3	11	0	1	34	34.0	34	0	W	26-17
12/31	at Ravens	Р	0	0	0.0	0	0	0	0	0.0	0	0	W	31-27
2017 T	OTALS	7-0	11	37	3.4	11	0	2	36	18.0	34	0	9-6	

- Selected by the Baltimore Ravens in the first round (25th overall) of the 2018 NFL Draft.
- » Has seen action in 28 games and registered a total of 43 receptions for 512 yards and three touchdowns in his career.
- » Recorded 30 receptions for 349 yards and two touchdowns in 16 games with Baltimore in 2019.

COLLEGE

- » Recorded 100 career receptions for 1282 yards and three touchdowns.
- 2017: Team Captain, First-Team All-SEC (AP and Coaches), Mackey Award Semifinalist, Burlsworth Trophy Semifinalist, Strength & Conditioning Award, Unselfish

- Teammate Award, Tenacity Award, SEC Fall Academic Honor Roll, Outstanding Student-Athlete Representative.
- 2016: Team Captain, Co-Strength & Conditioning Award, Co-Tenacity Award - Offense, SEC Fall Academic Honor Roll.

PERSONAL

- » Majored in sport and entertainment management at the University of South Carolina.
- » A major advocate for mental health awareness; started The Hayden Hurst Family Foundation to educate and provide resources to young athletes in an effort to end the stigma surrounding mental health.
- Selected by the Pittsburgh Pirates in the 17th round of the 2012 MLB Draft. Played two seasons in the Pittsburgh Pirates organization in the rookie Gulf Coast League.

TRANSACTIONS

- Selected by the Baltimore Ravens in the first round (25th overall) of the 2018 NFL Draft.
- Acquired in a trade on March 18, 2020 along with the Ravens' fourth-round pick in the 2020 draft in exchange for one of the Falcons second-round picks and their fifth-round pick.

HAYDEN HURST'S NFL REGULAR SEASON RUSHING/RECEIVING STATISTICS

					RE	CEIVING				RU	JSHING		
DATE	TEAM	GP	GS	NO.	YDS	AVG	LG	TD	NO.	YDS.	AVG.	LG	TD
2019	Ravens	16	4	30	349	11.6	61t	2	0	0	0.0	0	0
2018	Ravens	12	0	13	163	12.5	32	1	1	0	0.0	0	0
NFL TO	OTALS	28	4	43	512	11.9	61t	3	1	0	0.0	0	0

HAYDEN HURST'S NFL POSTSEASON RUSHING/RECEIVING STATISTICS

					RE	CEIVING				R	USHING		
DATE	TEAM	GP	GS	NO.	YDS	AVG	LG	TD	NO.	YDS.	AVG.	LG	TD
2019	Ravens	1	1	4	53	13.3	18	1	0	0	0.0	0	0
2018	Ravens	1	0	0	0	0.0	0	0	0	0	0.0	0	0
NFL TO	OTALS	2	1	4	53	13.3	18	1	0	0	0.0	0	0

HAYDEN HURST'S NFL REGULAR SEASON RETURN STATISTICS

			KICKO	FF RETURNS	5				PUNT RE	TURNS		
DATE	TEAM	RET.	YDS.	AVG.	LG	TD	NO.	FC	YDS	AVG	LG	TD
2019	Ravens	0	0	0.0	0	0	0	0	0	0.0	0	0
2018	Ravens	0	0	0.0	0	0	0	0	0	0.0	0	0
NFL TO	OTALS	0	0	0.0	0	0	0	0	0	0.0	0	0

HAYDEN HURST'S NFL POSTSEASON RETURN STATISTICS

			KICKOF	F RETURNS					PUNT RETU	JRNS		
DATE	TEAM	RET.	YDS.	AVG.	LG	TD	NO.	FC	YDS	AVG	LG	TD
2019	Ravens	0	0	0.0	0	0	0	0	0	0.0	0	0
2018	Ravens	0	0	0.0	0	0	0	0	0	0.0	0	0
NFL TO	OTALS	0	0	0.0	0	0	0	0	0	0.0	0	0

HAYDEN HURST'S SINGLE-GAME HIGHS: RUSHING/RECEIVING

Rush Attempts Receptions

1 at Tennessee Titans, Oct 14, 2018 4 at Pittsburgh Steelers, Oct 06, 2019 3 at Buffalo Bills, Dec 08, 2019

3 vs. San Francisco 49ers, Dec 01, 2019

...3 more at 3.

Receiving Yards

73 at Buffalo Bills, Dec 08, 2019 43 vs. Cleveland Browns, Dec 30, 2018

41 at Miami Dolphins, Sep 08, 2019

Longest Receptions 61t at Buffalo Bills, Dec 08, 2019

32 vs. Cleveland Browns, Dec 30, 2018 29 vs. Cleveland Browns, Sep 29, 2019

Receiving TDs

Most TDs

1 at Buffalo Bills, Dec 08, 2019 1 vs. Arizona Cardinals, Sep 15, 2019

...1 more at 1.

All-purpose yards 73 at Buffalo Bills, Dec 08, 2019

43 vs. Cleveland Browns, Dec 30, 2018 41 at Miami Dolphins, Sep 08, 2019 1 at Buffalo Bills, Dec 08, 2019 1 vs. Arizona Cardinals, Sep 15, 2019

...1 more at 1.

HAYDEN HURST'S SINGLE-GAME HIGHS - POSTSEASON: RUSHING/RECEIVING

Receptions Receiving Yards

4 vs. Tennessee Titans, Jan 11, 2020 53 vs. Tennessee Titans, Jan 11, 2020 Longest Receptions 18 vs. Tennessee Titans, Jan 11, 2020

15t vs. Tennessee Titans, Jan 11, 2020 12 vs. Tennessee Titans, Jan 11, 2020

Receiving TDs Most TDs

1 vs. Tennessee Titans, Jan 11, 2020 All-purpose yards 53 vs. Tennessee Titans, Jan 11, 2020 1 vs. Tennessee Titans, Jan 11, 2020

	HAYD	EN HL	IRST'S	2019 (GXG RI	GUL <i>P</i>	AR SE	ASON	STATI	STICS	(RAV	/ENS)	
				REC	EIVING				RU:	SHING				
DATE	OPPONENT	P/S	NO	YDS	AVG	LG	TD	NO	YDS	AVG	LG	TDν	W/L	SCORE
09/08	at Dolphins	Р	3	41	13.7	23	0	0	0	0.0	0	0	W	59-10
09/15	Cardinals	Р	1	1	1.0	1t	1	0	0	0.0	0	0	W	23-17
09/22	at Chiefs	S	2	14	7.0	11	0	0	0	0.0	0	0	L	28-33
09/29	Browns	Р	2	39	19.5	29	0	0	0	0.0	0	0	L	25-40
10/06	at Steelers	P	4	32	8.0	13	0	0	0	0.0	0	0	W	26-23+
10/13	Bengals	Р	1	4	4.0	4	0	0	0	0.0	0	0	W	23-17
10/20	at Seahawks	S	1	10	10.0	10	0	0	0	0.0	0	0	W	30-16
11/03	Patriots	Р	2	15	7.5	8	0	0	0	0.0	0	0	W	37-20
11/10	at Bengals	S	2	20	10.0	14	0	0	0	0.0	0	0	W	49-13
11/17	Texans	P	2	16	8.0	12	0	0	0	0.0	0	0	W	41-7
11/25	at Rams	Р	0	0	0.0	0	0	0	0	0.0	0	0	W	45-6
12/01	49ers	Р	3	21	7.0	10	0	0	0	0.0	0	0	W	20-17
12/08	at Bills	Р	3	73	24.3	61t	1	0	0	0.0	0	0	W	24-17
12/12	Jets	S	1	19	19.0	19	0	0	0	0.0	0	0	W	42-21
12/22	at Browns	Р	1	9	9.0	9	0	0	0	0.0	0	0	W	31-15
12/29	Steelers	Р	2	35	17.5	20	0	0	0	0.0	0	0	W	28-10
2019 T	OTALS	16-4	30	349	11.6	61t	2	0	0	0.0	0	0	14-2	

^{+ -} Overtime

	HAYE	JEN HU	IRST'S	2018 (GXG RI	EGUL	AR SE	ASON	STATI	STICS	(RAV	/ENS)	
				REC	EIVING				RU:	SHING				
DATE	OPPONENT	P/S	NO	YDS	AVG	LG	TD	NO	YDS	AVG	LG	TD	W/L	SCORE
09/09	Bills						INACTI	/E					W	47-3
09/13	at Bengals						INACTI	/E					L	23-34
09/23	Broncos						INACTI	/E					W	27-14
09/30	at Steelers						INACTI	/E					W	26-14
10/07	at Browns	P	1	7	7.0	7	0	0	0	0.0	0	0	L	9-12+
10/14	at Titans	P	0	0	0.0	0	0	1	0	0.0	0	0	W	21-0
10/21	Saints	Р	0	0	0.0	0	0	0	0	0.0	0	0	L	23-24
10/28	at Panthers	P	2	29	14.5	26t	1	0	0	0.0	0	0	L	21-36
11/04	Steelers	P	1	21	21.0	21	0	0	0	0.0	0	0	L	16-23
11/18	Bengals	Р	0	0	0.0	0	0	0	0	0.0	0	0	W	24-21
11/25	Raiders	P	3	25	8.3	11	0	0	0	0.0	0	0	W	34-17
12/02	at Falcons	Р	0	0	0.0	0	0	0	0	0.0	0	0	W	26-16
12/09	at Chiefs	Р	0	0	0.0	0	0	0	0	0.0	0	0	L	24-27+
12/16	Buccaneers	P	3	20	6.7	8	0	0	0	0.0	0	0	W	20-12
12/22	at Chargers	Р	1	18	18.0	18	0	0	0	0.0	0	0	W	22-10
12/30	Browns	P	2	43	21.5	32	0	0	0	0.0	0	0	W	26-24
2018 T	OTALS	12-0	13	163	12.5	32	1	1	0	0.0	0	0	10-6	

^{+ -} Overtime

		HAYDEN	HURST'	S 201	9 GXG	POS1	ISEA	SON S	TATIS	rics (F	RAVE	NS)	
				REC	EIVING				RU	SHING			
DATE	OPPONE	NT P/S	NO	YDS	AVG	LG	TD	NO	YDS	AVG	LG	TD W/L	SCORE
01/11	Titans	S	4	53	13.3	18	1	0	0	0.0	0	0 L	12-28
2019 T	OTALS	1-1	4	53	13.3	18	1	0	0	0.0	0	0 0-1	
		HAYDEN	HURST	S 201	B GXG	POST	ISEA	SON S	TATIS	rics (F	RAVE	NS)	
				REC	EIVING				RU	SHING			
DATE	OPPONE	NT P/S	NO	YDS	AVG	LG	TD	NO	YDS	AVG	LG	TD W/L	SCORE
01/06	Chargers	Р	0	0	0.0	0	0	0	0	0.0	0	0 L	17-23
2010 T	OTALC	1.0			0.0					0.0		0 0 1	

- Has seen action in 77 games with 62 starts while totaling 248 tackles (133 solo) with 21.5 sacks, 43 tackles for loss, five forced fumbles, one fumble recovery and 56 quarterback hits.
- Started all 16 games in 2019. Recorded 69 tackles (38 solo), 12 tackles for loss, career-high 7.5 sacks, 16 quarterback hits and two forced fumbles.
- » Selected to his first career Pro Bowl in 2019.
- Started all 16 games in 2017, tallying 56 tackles (35 solo), 15 tackles for loss, four sacks, and 13 quarterback hits. Logged two tackles and two quarterback hits in two postseason games. Finished the regular season tied with Rams DT Aaron Donalds for the league lead in tackles for loss by a defensive tackle.
- Played in 16 games with 14 starts and totaled 47 tackles (20 solo) while adding three sacks, four tackles for loss, and one fumble recovery in 2016.
- >> Tied an NFL record with three sacks in Super Bowl L1 against New England. Since sacks became an official statistic in 1982, three other players have posted three in the Super Bowl - Darnell Dockett, Kony Ealy, and Reggie White
- Played in 15 games, making two starts, and totaled 24 tackles (13 solo) with one sack, four tackles for loss and two quarterback hits as a rookie in 2015. Had his best game as a rookie at Tampa Bay (12/6), logging four tackles, one tackle for loss, and his first career sack. Made his first career start at Carolina (12/13). Posted a career-best six tackles.

HONORS

- » Pro Bowl Selection (2019)
- » NFC Defensive Player of the Week (Week 15, 2018)

» Atlanta Falcons Walter Payton NFL Man of the Year Nominee (2018)

COLLEGE

- Finished his career starting 37 of the 48 games he played in and tallied 207 total tackles, 29.5 tackles for loss, 5.5 sacks, two forced fumbles and four fumble recoveries.
- In 2014, he was named a permanent co-captain and was named a third-team All-American by Athlon. He was also selected first-team All-ACC. He started all 13 games during his senior year in 2014 and recorded 73 total tackles, 10 tackles for loss, 1.5 sacks, two forced fumbles and one fumble recovery.
- In 2013 he posted 83 tackles, 11 tackles for loss, two sacks and two fumble recoveries. He earned All-ACC honors from the media and coaches as well.
- In 2012, he was selected as an honorable mention sophomore All-American, an honorable mention All-ACC pick and was named the co-defensive player of the year by Clemson's coaching staff.

PERSONAL

- » He attended Rockdale County High School in Conyers, GA and recorded 101 tackles, 31.5 tackles for loss and nine sacks as a senior.
- » He graduated from Clemson with a degree in Management in December 2014.

IN THE COMMUNITY

Giving Back

- » The Conyers, Georgia native has served the Atlanta community since his rookie season in 2015. Whether it's visiting local schools and hospitals or volunteering at homeless shelters, Jarrett is heavily involved within the community.
- » In April of 2020, Jarrett began a first responders' delivery program in the City of Atlanta and Rockdale County, providing nearly 5,000 meals to first responders fighting on the front lines of the COVID-19 pandemic.
- » In part of the NFL's recent expansion to its social justice platform, Jarrett helped implement a Social Justice Committee within the Falcons. The committee, which includes other players from the Falcons, focuses on developing initiatives and strategies with the goal of getting the team more involved within the city of Atlanta.

Big Men Don't Bully

» During his rookie season in 2015, Jarret started 'Big Men Don't Bully' - an anti-bullying campaign that educates youth about the harmful effects of bullying. In 2016, Jarrett received the opportunity to speak to elected leaders at the State House of Representatives at the Georgia State Capital to advocate the campaign's anti-bullying efforts.

Honors

» Jarrett was nominated as the Falcons 2018 Walter Payton NFL Man of the Year.

TRANSACTIONS

- » Selected by the Falcons in the fifth round (137th overall) of the 2015 NFL Draft.
- » Placed under franchise tag on March 4, 2019.

GRADY JARRETT'S NFL REGULAR SEASON DEFENSIVE STATISTICS

							TΑ	CKLE	S			IN	TERC	EPT	IONS	5	FL	JMB	LES			ST			MI:	SC
DATE	TEAM	GP	GS	TK	S	Α	TFL	YDS	SK	YDS	QBH	NO	YDS	LG	TD	PD	FF	FR	YDS	ΤK	S	Α	FF	FR	S	Α
2019	Falcons	16	16	69	38	31	12	62	7.5	49.0	16	0	0	0	0	0	2	0	0	0	0	0	0	0	0	0
2018	Falcons	14	14	52	27	25	8	38	6.0	36.0	16	0	0	0	0	0	3	0	0	0	0	0	0	0	0	0
2017	Falcons	16	16	55	34	21	15	64	4.0	33.0	13	0	0	0	0	0	0	0	0	0	0	0	0	0	0	0
2016	Falcons	16	14	48	21	27	4	21	3.0	18.0	9	0	0	0	0	0	0	1	0	0	0	0	0	0	0	0
2015	Falcons	15	2	24	13	11	4	14	1.0	5.0	2	0	0	0	0	0	0	0	0	0	0	0	0	0	0	0
NFL TC	TALS	77	62	248	133	115	43	199	21.5	141.0	56	0	0	0	0	0	5	1	0	0	0	0	0	0	0	0

		GRAD	Y JAF	RRE	T	T':	5 N	FL P	os	TSE	ASO	IN I	DEFI	ENS	iv	E S	TA	ΙΤΙ	STI	CS						
							Т	ACKL	ES.			ΙΝ	NTERC	EPT	ION:	5	FL	JМВ	LES			ST			MIS	SC
DATE	TEAM	GI	P GS	TK	S	Α	TFL	YDS	SK	YDS	QBH	NO	YDS	LG	TD	PD	FF	FR	YDS	TK	S	Α	FF	FR	S	Α
2017	Falcons		2 2	2	2	0	0	0	0.0	0.0	2	0	0	0	0	0	0	0	0	0	0	0	0	0	0	0
2016	Falcons	1	3 3	10	7	3	3	11	3.0	11.0	5	0	0	0	0	0	0	0	0	0	0	0	0	0	0	0
NEL TO	TAIS		5 5	12	9	3	3	11	3.0	11.0	7	0	0	0	0	0	o	0	0	0	O	o	O	0	O	0

GRADY JARRETT'S SINGLE-GAME HIGHS: DEFENSIVE

Total Tackles 8 vs. Seattle Seahawks, Oct 27, 2019 7 at Houston Texans, Oct 06, 2019

7 vs. Tennessee Titans, Sep 29, 2019 ...5 more at 7.

Sacks 2.5 at New Orleans Saints, Nov 10, 2019

2.0 vs. Arizona Cardinals, Dec 16, 2018 2.0 vs. New York Giants, Oct 22, 2018

Forced Fumbles 2 vs. Baltimore Ravens, Dec 02, 2018 1 at Houston Texans, Oct 06, 2019

1 at Minnesota Vikings, Sep 08, 2019

...1 more at 1.

Fumble Recoveries 1 vs. Kansas City Chiefs, Dec 04, 2016
Tackles For Loss 3 vs. Carolina Panthers, Dec 31, 2017

3 at New York Jets, Oct 29, 2017 2 at New Orleans Saints, Nov 10, 2019

...7 more at 2.

GRADY JARRETT'S SINGLE-GAME HIGHS - POSTSEASON: DEFENSIVE

Total Tackles 5 vs. New England Patriots, Feb 05, 2017 **Tackles For Loss** 3 vs. New England Patriots, Feb 05, 2017

4 vs. Seattle Seahawks, Jan 14, 2017 2 at Philadelphia Eagles, Jan 13, 2018 3.0 vs. New England Patriots, Feb 05, 2017

2 at Philadelphia Eagles, Jan 13, 2018

	GRADY	JARI	RET	Т	S 20	19 (3XC	R	GU	LAF	ł SI	EΑ	50	N	S 1	ΓAΤ	ıs	TIC	5	(F <i>l</i>	۱L	Cl	JN	S)	
					T	ACKLE	S			INT	ERCE	PTI	ON:	S	FU	MBLE	S		ST			MIS	SC.		
DATE	OPPONENT	P/S	TK	S	A SK	YDS	TFL '	YDS	QBH	NO ,	YDS	LG	TD	PD	FF	FR YI	OS	TK S	S A	FF I	₹R	S	Α	W/L	SCORE
09/08	at Vikings	S	5	3	2 1.0	1.0	1	4	1	0	0	0	0	0	1	0	0	0 0	0 (0	0	0	0	L	12-28
09/15	Eagles	S	5	3	2 1.0	8.0	1	8	2	0	0	0	0	0	0	0	0	0 0	0 (0	0	0	0	W	24-20
09/22	at Colts	S	2	2	0.0	0.0	2	5	0	0	0	0	0	0	0	0	0	0 0	0 (0	0	0	0	L	24-27
09/29	Titans	S	7	1	6 0.0	0.0	0	0	1	0	0	0	0	0	0	0	0	0 0	0 (0	0	0	0	L	10-24
10/06	at Texans	S	7	5	2 0.0	0.0	1	1	0	0	0	0	0	0	1	0	0	0 0	0 (0	0	0	0	L	32-53
10/13	at Cardinals	S	6	2	4 0.0	0.0	0	0	0	0	0	0	0	0	0	0	0	0 0	0 (0	0	0	0	L	33-34
10/20	Rams	S	4	3	1 0.0	0.0	0	0	1	0	0	0	0	0	0	0	0	0 0	0 (0	0	0	0	L	10-37
10/27	Seahawks	S	8	3	5 1.0	9.0	1	9	2	0	0	0	0	0	0	0	0	0 0	0 (0	0	0	0	L	20-27
11/10	at Saints	S	3	2	1 2.5	17.0	2	14	5	0	0	0	0	0	0	0	0	0 0	0 (0	0	0	0	W	26-9
11/17	at Panthers	S	0	0	0.0	0.0	0	0	1	0	0	0	0	0	0	0	0	0 0	0 (0	0	0	0	W	29-3
11/24	Buccaneers	S	2	0	2 0.0	0.0	0	0	0	0	0	0	0	0	0	0	0	0 0	0 (0	0	0	0	L	22-35
11/28	Saints	S	6	5	1 0.0	0.0	0	0	0	0	0	0	0	0	0	0	0	0 0	0 (0	0	0	0	L	18-26
12/08	Panthers	S	4	4	0.0	0.0	1	1	0	0	0	0	0	0	0	0	0	0 0	0 (0	0	0	0	W	40-20
12/15	at 49ers	S	6	2	4 0.0	0.0	1	6	0	0	0	0	0	0	0	0	0	0 0	0 (0	0	0	0	W	29-22
12/22	Jaguars	S	3	2	1 1.0	6.0	1	6	2	0	0	0	0	0	0	0	0	0 0	0 (0	0	0	0	W	24-12
12/29	at Buccaneers	S	1	1	0 1.0	8.0	1	8	1	0	0	0	0	0	0	0	0	0 0	0 (0	0	0	0	W	28-22+
2019 T	OTALS	16-16	69	38	31 7.5	49.0	12	62	16	0	0	0	0	0	2	0	0	0 0	0 (0	0	0	0	7-9	

^{+ -} Overtime

Sacks

GRADY JARRETT'S 2018 GXG REGULAR SEASON STATISTICS (FALCONS)

					TA	ACKLE	S			INT	ERCE	PTI	ON	S	FU	MBLE	S	ST			MIS	C		
DATE	OPPONENT	P/S	TK	S	A SK	YDS	TFL	YDS (QBH	NO)	/DS	LG	TD	PD	FF	FR YI	DS	TK S A	FF	FR	S	Α	W/L	SCORE
09/06	at Eagles	S	5	3	2 0.0	0.0	0	0	1	0	0	0	0	0	0	0	0	0 0 0	0	0	0	0	L	12-18
09/16	Panthers	S	5	2	3 0.0	0.0	0	0	3	0	0	0	0	0	0	0	0	000	0	0	0	0	W	31-24
09/23	Saints	S	3	2	1 0.0	0.0	0	0	0	0	0	0	0	0	0	0	0	000	0	0	0	0	L	37-43+
09/30	Bengals	S	3	2	1 0.0	0.0	1	2	0	0	0	0	0	0	0	0	0	000	0	0	0	0	L	36-37
10/07	at Steelers									I١	IAC1	TIVE	Ξ										L	17-41
10/14	Buccaneers									I١	IAC1	ΓIVE	Ξ										W	34-29
10/22	Giants	S	5	2	3 2.0	11.0	2	11	2	0	0	0	0	0	0	0	0	000	0	0	0	0	W	23-20
11/04	at Washington	S	3	1	2 1.0	9.0	1	9	1	0	0	0	0	0	0	0	0	000	0	0	0	0	W	38-14
11/11	at Browns	S	3	1	2 0.0	0.0	0	0	0	0	0	0	0	0	0	0	0	000	0	0	0	0	L	16-28
11/18	Cowboys	S	3	2	1 0.0	0.0	0	0	2	0	0	0	0	0	0	0	0	000	0	0	0	0	L	19-22
11/22	at Saints	S	1	0	1 0.0	0.0	0	0	1	0	0	0	0	0	0	0	0	000	0	0	0	0	L	17-31
12/02	Ravens	S	7	4	3 1.0	4.0	0	0	1	0	0	0	0	0	2	0	0	000	0	0	0	0	L	16-26
12/09	at Packers	S	2	2	0.0	0.0	1	2	0	0	0	0	0	0	0	0	0	000	0	0	0	0	L	20-34
12/16	Cardinals	S	7	4	3 2.0	12.0	2	12	2	0	0	0	0	0	1	0	0	000	0	0	0	0	W	40-14
12/23	at Panthers	S	3	1	2 0.0	0.0	0	0	2	0	0	0	0	0	0	0	0	000	0	0	0	0	W	24-10
12/30	at Buccaneers	S	2	1	1 0.0	0.0	1	2	1	0	0	0	0	0	0	0	0	000	0	0	0	0	W	34-32
2018 T	OTALS	14-14	52	27	25.60	36 O	R	38	16	0	Λ	٥	٥	Λ	3	٥	Ω	0.00	Λ	Λ	Λ	Ω	7-9	

^{+ -} Overtime

	GRADY	JARI	RET	T'	S 20	17 0	XC	RE	GU	LAR	S	EΑ	S0	N	S 1	ΑT	15	TICS	(F	Αl	.C	DΝ	S)	
					TA	ACKLE	S			INT	ERCE	PTI	ON:	S	FU	MBLI	ES	S	Т		MI	SC		
DATE	OPPONENT	P/S	TK	S	A SK	YDS :	TFL	YDS	QBH	NO Y	′DS	LG	TD	PD	FF	FR Y	DS	TK S /	\ FF	FR	S	Α	W/L	SCORE
09/10	at Bears	S	0	0	0.00	0.0	0	0	0	0	0	0	0	0	0	0	0	00) (0	0	0	W	23-17
09/17	Packers	S	0	0	0.0	0.0	0	0	0	0	0	0	0	0	0	0	0	00) (0	0	0	W	34-23
09/24	at Lions	S	4	4	0.0	0.0	2	2	2	0	0	0	0	0	0	0	0	00) (0	0	0	W	30-26
10/01	Bills	S	7	4	3 0.0	0.0	2	6	0	0	0	0	0	0	0	0	0	00) (0	0	0	L	17-23
10/15	Dolphins	S	4	1	3 0.0	0.0	0	0	0	0	0	0	0	0	0	0	0	00) (0	0	0	L	17-20
10/22	at Patriots	S	5	4	1 0.0	0.0	0	0	0	0	0	0	0	0	0	0	0	00) (0	0	0	L	7-23
10/29	at Jets	S	7	4	3 0.5	3.5	3	11	1	0	0	0	0	0	0	0	0	00) (0	0	0	W	25-20
11/05	at Panthers	S	6	4	2 0.0	0.0	1	4	1	0	0	0	0	0	0	0	0	00) (0	0	0	L	17-20
11/12	Cowboys	S	1	0	1 0.0	0.0	0	0	0	0	0	0	0	0	0	0	0	00) (0	0	0	W	27-7
11/20	at Seahawks	S	3	2	1 1.0	8.0	2	12	3	0	0	0	0	0	0	0	0	00) (0	0	0	W	34-31
11/26	Buccaneers	S	2	1	1 0.0	0.0	0	0	1	0	0	0	0	0	0	0	0	00) (0	0	0	W	34-20
12/03	Vikings	S	5	3	2 1.0	9.0	1	9	1	0	0	0	0	0	0	0	0	00) (0	0	0	L	9-14
12/07	Saints	S	2	1	1 0.0	0.0	0	0	0	0	0	0	0	0	0	0	0	00) (0	0	0	W	20-17
12/18	at Buccaneers	S	1	0	1 0.5	1.5	0	0	2	0	0	0	0	0	0	0	0	00) (0	0	0	W	24-21
12/24	at Saints	S	5	3	2 0.0	0.0	1	3	0	0	0	0	0	0	0	0	0	00) (0	0	0	L	13-23
12/31	Panthers	S	3	3	0 1.0	11.0	3	17	2	0	0	0	0	0	0	0	0	00) (0	0	0	W	22-10
2017 T	OTALS	16-16	55	34	21 4.0	33.0	15	64	13	0	0	0	0	0	0	0	0	0.0) (0	0	O	10-6	

	GRAD	JY J#	ARRI	311	r's	20	17	GXI	3 PC	151	'SE/	451	ON	5	ΤA	П	STI	CS	(F	AL	G	IN:	5)		
					T.	ACKI	.ES			IN	TERC	EPT	ION	S	FU	МВ	LES		ST			MIS	C		
DATE	OPPONENT	P/S	TK S	S A	SK	YDS	TFL	YDS	QBH	NO	YDS	LG	TD	PD	FF	FR	YDS	ΤK	S A	FF	FR	S	Α	W/L	SCORE
01/06	at Rams	S	0 0	0 (0.0	0.0	0	0	1	0	0	0	0	0	0	0	0	0	0 0	0	0	0	0	W	26-13
01/13	at Eagles	S	2 2	2 0	0.0	0.0	0	0	1	0	0	0	0	0	0	0	0	0	0 0	0	0	0	0	L	10-15
2017 T	OTALS	2-2	2 2	2 0	0.0	0.0	0	0	2	0	0	0	0	0	0	0	0	0	0 0	0	0	0	0	1-1	

- Has seen action in 53 games with 51 starts while totaling 407 tackles (268 solo) with two sacks, nine interceptions (four touchdowns), two forced fumbles and 32 passes defensed
- Notched 110 total tackles (68 solo), eight tackles for loss, four quarterback hits, one interception return for a touchdown, one fumble recovery and five passes defensed in 2019.
- » In Week 17 against Tampa Bay in 2019, Jones intercepted Jameis Winston and ran 27 yards to the end zone for a game-winning touchdown in overtime. It marked his fourth career pick-six, becoming the only player in the NFL with at least four interceptions returned for touchdowns since 2016. He also became the seventh player with a game-winning interception return for a touchdown in overtime since 2002 and the first since 2015.
- » In 2018, was placed on Injured Reserve after Week 1 contest at the Philadelphia Eagles, missing 10 games. Played and started the remaining five games of the season, tallying 53 tackles (34 solo), two interceptions (one touchdown), one sack, six passes defensed, one forced fumble and one tackle for loss.
- Recorded a career-high 15 tackles (13 solo) during Week 13 against the Baltimore Ravens, his first game back after injury in 2018.
- Intercepted QB Josh Rosen during Week 15 against the Arizona Cardinals for his third pick-six since 2016, tied for the most in the NFL during that span with Eddie Jackson and Alec Ogletr (2018).
- » In 2017 playing in 16 games, tallied a career-best 138 tackles (91 solo), three interceptions, one sack, six tackles for loss, and nine passes defensed. Named to his first Pro Bowl, replacing an injured Luke Kuechly.
- Made a playoff-high 10 stops (seven solo) with one tackle for loss and one pass defense in Atlanta's Wild-Card win over the Los Angeles Rams.
- Played in 15 games with 13 starts. Tied for the team lead with 106 total tackles (75 solo). Has also added three interceptions, two touchdowns, two quarterback hits, four tackles for loss, two forced fumbles and 11 passes defensed.
- Started at linebacker in his NFL debut against Tampa Bay (9/11/16).
- Posted six tackles (five solo) with one quarterback hit. Totaled nine tackles, one interception and two passes defensed at New Orleans (9/26/16). Lifted the Falcons to victory with a 90-yard pick six in the third quarter. His interception return is tied for the third longest in franchise history with Ken Reaves and trails only Tom Pridemore (101), Chevis Jackson (95).
- Earned NFC Defensive Rookie of the Month in September. Recorded 25 total tackles, which led all rookies in that category during the month.
- Grabbed his third interception of the season and second touchdown in Atlanta's 42-14 win over Los Angeles (12/11/16). The rookie from LSU intercepted Jared Goff and returned the pick 33 yards for a score. With the INT, Jones became just the fourth Falcon - first Falcons rookie -

- to return two interceptions for touchdowns in a single
- » Sealed Atlanta's Divisional Round playoff win when he intercepted a Russell Wilson pass with just over two minutes remaining in the game. Added five tackles and one tackle for loss.

HONORS

- » Pro Bowl Selection (2018)
- » NFC Defensive Player of the Week (Week 14, 2017)

COLLEGE

- » Played in 51 games with 12 starts, with 11 of those starts coming last season during his senior year for the Tigers. Jones made the most of his senior season by leading LSU in tackles with 100. He recorded a total of 165 tackles, 21.0 tackles for loss, and 5.0 sacks during his career in Baton Rouge. Earned recognition as a permanent team captain for the 2015 season in a post-season vote by the team.
- Was also named LSU's defensive MVP for 2015, along with defensive back Jamal Adams. Played in all 12 games with 11 starts as a senior in 2015. Named one of five finalists for the Butkus Award, which is given annually to the top linebacker in college football. Led Tigers with 100 tackles and 13.5 tackles for loss. Also added 5.0 sacks, six QB hurries and a pair of interceptions. Posted double-digit tackles in six of LSU's 12 games, including a career-best 14 stops against Ole Miss.
- Saw action in all 13 games and started at Will linebacker in place of Kwon Alexander versus Louisiana Monroe during his junior season in 2014. Tallied 27 total tackles and 3.5 tackles for a loss. His eight special teams tackles ranked third on the team.
- Played in all 13 games as a sophomore in 2013. Continued to make his mark as a hard-hitting player on kickoff coverage. Tallied 15 total tackles.
- Saw action in 13 games as a true freshman. Made an impact on kickoff coverage and finished the year with 23 tackles, most of which came on special teams. Also added three tackles for loss and recovered a fumble.

PERSONAL

- Led Jesuit High School to one of the best seasons in school history as a senior, finishing 12-1 and reaching the quarterfinals of the 5A playoffs. Named LSWA Class 5A Outstanding Defensive Player and first-team All-State in 2011 after posting 179 tackles, eight sacks, five forced fumbles, three interceptions and three fumble recoveries. Named the New Orleans 5A Catholic League Defensive Player of the Year in 2011. Also named to the New Orleans Times-Picayune 2012 Blue Chip list and was listed on the 2011 Jackson Clarion Herald Elite Football Team in addition to earning the New Orleans Times-Picayune Nates Defensive Players of the Vers parent Metro Defensive Player of the Year award.
- Parents are Cal and Tahonas Jones. Nicknamed "Debo". Has a sister, Cassidy.
- » Majored in sports administration.

2 3 165 90t 2 11 1 0

4 32 2

9 295 90t

TRANSACTIONS

3 0.0 0.0

45 2.0 4.0

Selected by the Falcons in the second round (52nd overall) of the 2016 NFL Draft.

75

51 407 268 139 23

» Placed on Injured Reserve on September 11, 2018.

DEIUN	JUNI	-51	NIFL	. HI	-151	LA	4 5	EAS	UN	DE	FEN	511	4	-11/	ALL	15	Ш	-						
					TAC	KLES				IN	ITERC	EPTI	ONS	5	FL	JMB	LES			ST			MIS	SC.
GP	GS	TK	S	Α	TFL	YDS	SK	YDS	QBH	NO	YDS	LG	TD	PD	FF	FR	YDS	ΤK	S	Α	FF	FR	S	Α
16	16	110	68	42	8	19	0.0	0.0	4	1	27	27t	1	5	0	1	5	0	0	0	0	0	0	0
6	6	53	34	19	1	4	1.0	4.0	0	2	61	41t	1	6	1	0	0	0	0	0	0	0	0	0
16	16	138	91	47	10	19	1.0	0.0	0	3	42	41	0	10	0	0	0	0	0	0	0	0	0	0

0 2 0 2 0 0

2020000

15

53

TEAM

Falcons

Falcons

Falcone

Falcons

2018

2017

2016

NFL TOTALS

DEION JONES' NFL POSTSEASON DEFENSIVE STATISTICS TACKLES INTERCEPTIONS ST TEAM S A TFL YDS SK YDS QBH NO YDS LG TD PD FF FR YDS TK S A FF FR GSI TKI 2017 Falcons 2 2 13 9 4 1 5 0.0 0.0 0 0 0 0 0 1 0 0 0 0 0 0 0 0 0 0 2016 Falcons 3 3 20 15 5 2 3 0.0 0.0 1 1 28 28 0 3 1 0 0 0000000 5 33 24 9 8 0.0 0.0 28 28 0 4 1 0 0 0 0 0 0 0 0 NFL TOTALS

DEION JONES' SINGLE-GAME HIGHS: DEFENSIVE

15 vs. Baltimore Ravens, Dec 02, 2018 Total Tackles Tackles For Loss 3 vs. Los Angeles Rams, Oct 20, 2019 14 at Carolina Panthers, Dec 23, 2018 3 vs. New Orleans Saints, Dec 07, 2017 13 vs. New Orleans Saints, Dec 07, 2017 2 at Indianapolis Colts, Sep 22, 2019 ...1 more at 13. 1.0 vs. Baltimore Ravens, Dec 02, 2018 ...3 more at 2. Sacks Interceptions 1 at Tampa Bay Buccaneers, Dec 29, 1.0 vs. Buffalo Bills, Oct 01, 2017 2019 **Passes Defensed** 3 vs. New Orleans Saints, Jan 01, 2017 1 vs. Arizona Cardinals, Dec 16, 2018 2 vs. Arizona Cardinals, Dec 16, 2018 7 more at 1 2 at Green Bay Packers, Dec 09, 2018 Interception Return Yards 90 at New Orleans Saints, Sep 26, ...4 more at 2. 2016 Forced Fumbles 1 at Carolina Panthers, Dec 23, 2018 42 vs. San Diego Chargers, Oct 23, 1 vs. San Francisco 49ers, Dec 18, 2016 2016 Fumble Recoveries 1 at Tampa Bay Buccaneers, Dec 29, 2019 41 vs. Arizona Cardinals, Dec 16, 2018 1 more at 41 **Special Teams Tackles** 2 at Seattle Seahawks, Oct 16, 2016

DEION JONES' SINGLE-GAME HIGHS - POSTSEASON: DEFENSIVE

Total Tackles 10 at Los Angeles Rams, Jan 06, 2018 9 vs. New England Patriots, Feb 05, 2017 6 vs. Green Bay Packers, Jan 22, 2017

Passes Defensed 1 at Los Angeles Rams, Jan 06, 2018 1 vs. New England Patriots, Feb 05, 2017 1 vs. Seattle Seahawks, Jan 14, 2017 1 vs. New England Patriots, Feb 05, 2017 1 vs. New England Patr

	DEIO	N JOI	NES	1 2	2019	GXC	3 A	EGU	ILA	R S	EΑ	SO	N :	ST	A1	TIS'	TIC	:s (F	AL	CC	IN	5)		
					TA	CKLE:	S			INT	ΓERC	EPTI	ONS	5	FU	MBL	ES		ST			MIS	C		
DATE	OPPONENT	P/S	TK	S	A SK	YDS T	TFL	YDS (QBH	NO	YDS	LG	TD	PD	FF	FR Y	DS	TK S	Α	FF	FR	S	Α	W/L	SCORE
09/08	at Vikings	S	4	4	0.00	0.0	0	0	0	0	0	0	0	0	0	0	0	0 0	0	0	0	0	0	L	12-28
09/15	Eagles	S	7	6	1 0.0	0.0	1	2	1	0	0	0	0	0	0	0	0	0 0	0	0	0	0	0	W	24-20
09/22	at Colts	S	9	7	2 0.0	0.0	2	8	0	0	0	0	0	1	0	0	0	0 0	0	0	0	0	0	L	24-27
09/29	Titans	S	8	3	5 0.0	0.0	0	0	0	0	0	0	0	0	0	0	0	0 0	0	0	0	0	0	L	10-24
10/06	at Texans	S	11	6	5 0.0	0.0	0	0	0	0	0	0	0	0	0	0	0	0 0	0	0	0	0	0	L	32-53
10/13	at Cardinals	S	6	5	1 0.0	0.0	1	2	0	0	0	0	0	0	0	0	0	0 0	0	0	0	0	0	L	33-34
10/20	Rams	S	11	8	3 0.0	0.0	3	4	0	0	0	0	0	0	0	0	0	0 0	0	0	0	0	0	L	10-37
10/27	Seahawks	S	4	2	2 0.0	0.0	0	0	0	0	0	0	0	0	0	0	0	0 0	0	0	0	0	0	L	20-27
11/10	at Saints	S	5	2	3 0.0	0.0	0	0	0	0	0	0	0	0	0	0	0	0 0	0	0	0	0	0	W	26-9
11/17	at Panthers	S	8	4	4 0.0	0.0	0	0	0	0	0	0	0	0	0	0	0	0 0	0	0	0	0	0	W	29-3
11/24	Buccaneers	S	9	5	4 0.0	0.0	1	3	1	0	0	0	0	0	0	0	0	0 0	0	0	0	0	0	L	22-35
11/28	Saints	S	9	7	2 0.0	0.0	0	0	1	0	0	0	0	1	0	0	0	0 0	0	0	0	0	0	L	18-26
12/08	Panthers	S	4	2	2 0.0	0.0	0	0	0	0	0	0	0	1	0	0	0	0 0	0	0	0	0	0	W	40-20
12/15	at 49ers	S	9	3	6 0.0	0.0	0	0	1	0	0	0	0	0	0	0	0	0 0	0	0	0	0	0	W	29-22
12/22	Jaguars	S	3	2	1 0.0	0.0	0	0	0	0	0	0	0	1	0	0	0	0 0	0	0	0	0	0	W	24-12
12/29	at Buccaneers	S	3	2	1 0.0	0.0	0	0	0	1	27	27	1	1	0	1	5	0 0	0	0	0	0	0	W	28-22+
2019 To	OTALS	16-16	110	68	42 0.0	0.0	8	19	4	1	27	27t	1	5	0	1	5	0 0	0	0	0	0	0	7-9	

^{+ -} Overtime

Forced Fumbles 1 vs. New England Patriots, Feb 05, 2017

DEION JONES' 2018 GXG REGULAR SEASON STATISTICS ((FALCONS)

					TA	ACKLE	ES			INT	ERC	EPTI	ONS	5	FUI	MBLE	S	ST			MIS	SC		
DATE	OPPONENT	P/S	TK	S	A SK	YDS	TFL \	YDS (QBH	NO ,	YDS	LG	TD I	PD	FF I	R YI	DS	TK S A	FF	FR	S	Α	W/L	SCORE
09/06	at Eagles	S	9	4	5 0.0	0.0	0	0	0	1	20	20	0	2	0	0	0	000	0	0	0	0	L	12-18
09/16	Panthers									INJU	RED	RESE	RVI	Ε									W	31-24
09/23	Saints									INJU	RED	RESE	RVE	Ε									L	37-43+
09/30	Bengals									INJU	RED	RESE	RVE	Ξ									L	36-37
10/07	at Steelers									INJU	RED	RESE	RVE	Ε									L	17-41
10/14	Buccaneers									INJU	RED	RESE	RVE	Ε									W	34-29
10/22	Giants									INJU	RED	RESE	RVI	Ε									W	23-20
11/04	at Washington									INJU	RED	RESE	RVE	Ε									W	38-14
11/11	at Browns									INJU	RED	RESE	RVE	Ξ									L	16-28
11/18	Cowboys									- 1	NAC	TIVE											L	19-22
11/22	at Saints									- 1	NAC	TIVE											L	17-31
12/02	Ravens	S	15	13	2 1.0	4.0	1	4	0	0	0	0	0	0	0	0	0	000	0	0	0	0	L	16-26
12/09	at Packers	S	7	3	4 0.0	0.0	0	0	0	0	0	0	0	2	0	0	0	000	0	0	0	0	L	20-34
12/16	Cardinals	S	4	3	1 0.0	0.0	0	0	0	1	41	41	1	2	0	0	0	000	0	0	0	0	W	40-14
12/23	at Panthers	S	14	8	6 0.0	0.0	0	0	0	0	0	0	0	0	1	0	0	000	0	0	0	0	W	24-10
12/30	at Buccaneers	S	4	3	1 0.0	0.0	0	0	0	0	0	0	0	0	0	0	0	000	0	0	0	0	W	34-32
2∩18 T	OTAIS	6-6	53	3/1	10 1 0	40	1	1	Λ	2	61	/1+	1	6	1	Λ	Λ	0.00	Λ		Λ	Λ	7-9	

^{+ -} Overtime

	DEIO	N JOI	NES) :	2017	GXI	3 R	EGI	JLA	R S	EA	50	N :	ST	A٦	IST	IC	S (F/	ALI	CO	IN!	5)		
					TΑ	CKLE	S			INT	ERCE	PTI	ON:	S	FU	MBLE:	S	ST			MIS	С		
DATE	OPPONENT	P/S	TK	S	A SK	YDS	TFL '	YDS	QBH	NO '	YDS	LG	TD	PD	FF	FR YC	S	TK S A	FF	FR	S	Α	W/L	SCORE
09/10	at Bears	S	7	6	1 0.0	0.0	1	3	0	0	0	0	0	0	0	0	0	0 0 0	0	0	0	0	W	23-17
09/17	Packers	S	5	4	1 0.0	0.0	0	0	0	0	0	0	0	1	0	0	0	000	0	0	0	0	W	34-23
09/24	at Lions	S	7	6	1 0.0	0.0	0	0	0	0	0	0	0	1	0	0	0	000	0	0	0	0	W	30-26
10/01	Bills	S	8	6	2 1.0	0.0	0	0	0	0	0	0	0	0	0	0	0	0 0 0	0	0	0	0	L	17-23
10/15	Dolphins	S	11	6	5 0.0	0.0	0	0	0	1	1	1	0	1	0	0	0	000	0	0	0	0	L	17-20
10/22	at Patriots	S	11	6	5 0.0	0.0	0	0	0	0	0	0	0	0	0	0	0	000	0	0	0	0	L	7-23
10/29	at Jets	S	11	9	2 0.0	0.0	1	1	0	0	0	0	0	0	0	0	0	000	0	0	0	0	W	25-20
11/05	at Panthers	S	11	4	7 0.0	0.0	0	0	0	0	0	0	0	1	0	0	0	000	0	0	0	0	L	17-20
11/12	Cowboys	S	4	4	0.0	0.0	2	4	0	0	0	0	0	1	0	0	0	000	0	0	0	0	W	27-7
11/20	at Seahawks	S	7	6	1 0.0	0.0	0	0	0	0	0	0	0	1	0	0	0	000	0	0	0	0	W	34-31
11/26	Buccaneers	S	6	1	5 0.0	0.0	0	0	0	0	0	0	0	0	0	0	0	000	0	0	0	0	W	34-20
12/03	Vikings	S	8	6	2 0.0	0.0	0	0	0	0	0	0	0	0	0	0	0	0 0 0	0	0	0	0	L	9-14
12/07	Saints	S	13	7	6 0.0	0.0	3	5	0	1	0	0	0	2	0	0	0	000	0	0	0	0	W	20-17
12/18	at Buccaneers	S	9	7	2 0.0	0.0	0	0	0	0	0	0	0	0	0	0	0	000	0	0	0	0	W	24-21
12/24	at Saints	S	10	8	2 0.0	0.0	2	3	0	1	41	41	0	1	0	0	0	000	0	0	0	0	L	13-23
12/31	Panthers	S	10	5	5 0.0	0.0	1	3	0	0	0	0	0	1	0	0	0	000	0	0	0	0	W	22-10
2017 T	OTALS	16-16	138	91	47 1.0	0.0	10	19	0	3	42	41	0	10	0	0	o	0 0 0	0	Λ	0	Ω	10-6	

	DEIUN JUNES' 2017 GXG PUSTSEASUN STATISTICS (FALCUNS)															5)								
					TACK	LES			IN	TERC	EPT	ON:	S	FU	MBI	LES		ST	-		MIS	C		
DATE	OPPONENT	P/S	TK S	A Sk	(YDS	TFL	YDS	QBH	NO	YDS	LG	TD	PD	FF	FR '	YDS	ΤK	S A	FF	FR	S	Α	W/L	SCORE
01/06	at Rams	S	10 7	3 0.0	0.0	1	5	0	0	0	0	0	1	0	0	0	0	0 0	0	0	0	0	W	26-13
01/13	at Eagles	S	3 2	1 0.0	0.0	0	0	0	0	0	0	0	0	0	0	0	0	0 0	0	0	0	0	L	10-15
2017 T	OTALS	2-2	13 9	4 0.0	0.0	1	5	0	0	0	0	0	1	0	0	0	0	0 0	0	0	0	0	1-1	

- In nine seasons, Jones has emerged as one of the premier receivers in NFL history with 797 receptions for 12,125 yards (15.2 YPC) and 57 touchdowns, while playing in 126 games with 125 starts.
- Eclipsed 12,000 receiving yards in 125 career games, surpassing Pro Football Hall of Famer Jerry Rice (142 games) as the fastest player to reach 12,000 receiving yards in NFL history.
- » Among players who have appeared in at least 100 career games, Jones is the NFL's all-time leader with an average of 96.2 receiving yards per game.
- Established himself as one of the most explosive receivers in the NFL over the last nine seasons as his 193 receptions of 20+ yards lead the NFL. Antonio Brown ranks second over that time span with 161.
- » Has scored seven touchdowns of 60+ yards and 12 touchdowns of 40-or-more yards in his career.
- Has posted 49 100-yard games and 16 games with 10-ormore catches in his career.
- Surpassed Roddy White (10,863) for the most receiving yards in franchise history.
- » Recorded 99 receptions for 1,394 yards and six touchdowns in 2019, marking his sixth-consecutive season with at least 1,250 receiving yards. He joins Torry Holt (2000-05) and Antonio Brown (2013-18) as the only players to reach that mark in six consecutive seasons. If he eclipses 1,250 receiving yards in 2020, Jones would be the first player to accomplish the feat in seven consecutive seasons in NFL history.
- » Named to his fourth consecutive Pro Bowl selection after finishing second in the NFL with 1,444 receiving yards in 2017. Caught 88 passes with three touchdowns.
- In 2017, named to the Pro Football Writers of America All-NFC team.
- » Jones and Marvin Harrison are the only players in NFL history to record four straight seasons with 80 catches and 1,400 yards.
- » Reached 500 career receptions in his 80th game to tie WR Anquan Boldin as the fastest player in NFL history to accomplish that feat. Pulled in four catches for 66 yards in Atlanta's season-opening win at Chicago.
- » Became the fastest player to reach 8,000 receiving yards since the 1970 NFL-AFL merger, accomplishing the feat in 85 games - Lance Alworth - 82 games.
- Caught 12 passes for 253 yards and two touchdowns in a Week 12 win over Tampa Bay making him the first player in NFL history to post three games with at least 250 receiving yards.
- Set an NFL record for most receptions (563) and receiving yards (8,649) in a player's first 90 games.
- Earned his third consecutive Pro Bowl selection after finishing second in the NFL and leading the NFC with 1,409 receiving yards in 2016. Caught 83 passes with six touchdowns, including a 75-yard score. Was the only receiver in the NFL to average 100 yards per game.
- » Named a first-team All-Pro by the Associated Press for the second straight season in 2016.
- » Set a franchise record with 300 receiving yards on 12 receptions, including a 75-yard TD, in Atlanta's 48-33 win over the Carolina Panthers (10/2/16). He became just the fourth player in the Super Bowl era to record 300 receiving yards in a single game.
- » Shattered his own club record of 259 yards set in Green Bay in 2014 and became the only player in the Super Bowl era to post two games with 250+ yards. Earned NFC Offensive Player of the Week for his efforts.
- Tied Alfred Jenkins for fourth on the club's all-time receiving touchdown list with 40 career TDs. Became the first player in NFL history to have two postseason games with at least 180 receiving yards and two touchdowns after catching nine passes for 180 yards with two scores in the NFC Championship game against Green Bav.
- » Earned his second straight Pro Bowl selection after leading

- the NFL with 1,871 yards and tying for the League lead with 136 receptions. Named an All-Pro selection by the Associated Press, Pro Football Focus, Yahoo!, and Sporting News.
- » Posted one of the best seasons by a receiver in NFL history as he now ranks second in receiving yards and tied for second in receptions. Joined Pittsburgh's Antonio Brown as one of two players in NFL history with at least 136 catches and 1,800 yards in a single season.
- Earned his first NFC Player of the Week award for his performance in Week 1.
- » Became the first player in NFL history to post 135+ receiving yards in each of a team's first three games in a season.
- » Also set an NFL record for the most catches in the first three games of a season (34).
- Was named NFC Player of the Month after his performance in September. Led the NFL with 34 receptions and 440 yards while adding four touchdowns in the first month of the season. Was the only player in the NFC to post multiple games with 10-or-more receptions and his four receiving touchdowns ranked second in the conference.
- » Became the second player in franchise history to post two 100-catch seasons.
- » Broke WR Roddy White's single-season receptions record (115) at Jacksonville (12/20) running his season total to 118 catches.
- » He became the second player in NFL history with at least 125 catches and 1,700 receiving yards in a season, joining WR Marvin Harrison (2002).
- » Passed Pro Football Hall of Famer Jerry Rice for second on the NFL's single-season receiving list (1,871) and tied Antonio Brown for second in single-season receptions (136) after catching nine passes for 149 yards against New Orleans (1/3).
- Had another impressive season in 2014. During his 15 starts, he recorded 104 catches, which was good enough for third best in the NFL. He also recorded 1,593 receiving yards, which was also third best in the NFL, along with six touchdowns. His impressive numbers earned him his second trip to the Pro Bowl.
- » Enjoyed the best game of his career at Green Bay (12/8/14) setting a franchise record with 259 yards on 11 catches while adding one touchdown. His 259 receiving yards was the best performance by any receiver that season. Jones also broke Roddy White's franchise record for single-season receiving yards (1,389) in the game.
- Caught 41 passes for 580 yards (14.1 avg.) with two touchdowns, including an 81-yard score in five games before being placed on Injured Reserve in 2013. Led the NFL in receptions and yards prior to his injury.
- » Built on the success of his impressive rookie campaign to earn his first career Pro Bowl selection in 2012. Set careerhighs with 79 receptions for 1,198 yards and 10 touchdowns.
- » Posted four 100-yard games and two multi-touchdown games in 2012.
- In 2012, teamed up with WR Roddy White to form one of the NFL's top receiving tandems posting an NFL-best 2,549 yards on 171 catches with 17 touchdowns.
- Had the best game of his career, catching 11 passes for 182 yards with two touchdowns in the NFC Championship Game against San Francisco (1/20/13).
- Set a Falcons franchise-record for the most receiving yards in a playoff game vs. San Francisco (1/20/13), topping Alfred Jenkins who posted 155 yards against the Cowboys in the NFC Divisional Playoff round in 1981. Tied White's club postseason record of 11 catches In the NFC Championship game against San Francisco (1/20/13).
- White caught 11 passes in Atlanta's Wild Card game at Arizona following the 2008 season.
- » Posted the first 100-yard playoff game by a Falcons receiver since WR Tony Martin posted 129 yards on five catches at Minnesota (1/17/99) in the NFC Championship game. Became the sixth Falcon receiver to post 100-plus

receiving yards in a postseason game.

- » Joined Roddy White to become the first Falcons teammates to post 1,000 receiving yards in the same season since WR Tony Martin (1,181) and Terance Mathis (1,136) each accomplished that feat in 1998.
- » Posted the best season by a Falcons rookie receiver in 2011 after notching 54 receptions for 959 yards and eight touchdowns. Recorded more yards and touchdowns than any Falcons rookie before him and only Shawn Collins caught more passes in his first season when he pulled down 58 balls in 1989.
- » Earned NFL Rookie of the Month honors for December/January after catching 24 passes for 461 yards and six touchdowns in the final five games of the regular season in 2011.
- » Posted back-to-back 100-yard games at Tampa Bay in Week 3 and at Seattle in Week 4. Became the first Falcons rookie since Alfred Jenkins in 1975 to accomplish that feat and the first NFL rookie to do so since DeSean Jackson in 2008.
- » Recorded five receptions for 71 yards in his NFL debut against Chicago (9/11/11), including a team-long 32-yard reception.
- Set career-highs in receptions (11) and receiving yards (127) and recorded his second-consecutive 100-yard receiving game at Seattle (10/2/11).
- » Became the first Falcons rookie to record 11 receptions in a game when he posted 11 catches for 127 yards at Seattle in Week 4. Became the first rookie to post 11-or-more catches in a game since Denver's Eddie Royal in 2008.
- » Hauled in three passes for 131 yards, including his first two career touchdowns, and added two carries for 33 yards at Indianapolis (11/6/11).
- » Registered 104 yards and two touchdowns on three catches, including a long reception of 75 yards, at Carolina (12/11/11).
- » Logged eight catches for 128 yards, including his third consecutive game with a touchdown, at New Orleans (12/26/11).
- » Notched his third multi-touchdown game of the season after recording four catches for 76 yards and two scores vs. Tampa Bay (1/1/11).

HONORS

- » Pro Bowl Selection (7x 2012, 2014-19)
- » First-Team All-Pro (2x 2015-16)
- » NFC Offensive Player of the Month (September 2015)
- » NFC Offensive Player of the Week (4x Week 1, 2015; Week 16, 2015; Week 4, 2016; Week 12, 2017)

COLLEGE

Established himself as one of the premier wide receivers in

- college football at the University of Alabama. In 40 games he caught 179 passes for 2,653 yards with 15 touchdowns and accumulated 3,084 all-purpose yards.
- His 179 receptions rank second all-time at Alabama, while his 2,653 receiving yards rank second in school history and his 15 touchdowns are tied for fourth in Crimson Tide annals.
- » In 2010, garnered second-team All-American honors and was a first-team All-Southeastern Conference selection.
- Was a member of the watch lists for the Maxwell Award, given to the nation's top player, and the Biletnikoff Award, given to the nation's top receiver in both his sophomore and junjor seasons.
- Started all 13 games and led the Tide with 78 receptions for 1,133 yards (14.53 avg.) and seven touchdowns as a junior in 2010. Also added 135 yards with two scores on eight carries on the ground.
- Set a single-season school record with 78 receptions, breaking D.J. Hall's previous mark of 67 set in 2007.
- » As a junior, set a new school record with 1,133 receiving yards, breaking Hall's mark of 1,056 yards set in 2006. Earned Freshman All-American first-team honors from the Football Writers Association of America and Sporting News.

PERSONAL

- Attended Foley High School (AL), playing football for head coach Todd Watson where he was regarded as the nation's top receiver by Rivals.com, Scout.com, and SuperPrep. He was also named the top high school player in the country by Sports Illustrated and Takkle.com.
- Concluded his prep career with 194 catches for 3,287 yards (16.94 avg.) with 43 touchdowns while adding three rushing touchdowns, two kickoff-return touchdowns, two punt-return touchdowns and two fumble returns for scores.
- Was named a two-time All-America choice by Rivals.com and a two-time All-State selection by the Birmingham News & Alabama Sportswriters Association.
- As a senior, caught 68 passes for 1,181 yards (17.37 avg.) with 16 touchdowns while leading the Lions to a 12-1 overall record, a Region 2 title and an appearance in the state quarterfinals.
- Was named "Mr. Football" and Gatorade Player of the Year for the state of Alabama. An all-American choice by Parade Magazine, USA Today, EA Sports and Scout.com in 2007.
- » Is a two-time recipient of Alabama's Commitment to Academic Excellence Award (2009-10).
- Ded community service projects in high school which included Santa America Foundation and local Optimist International Club.
- Credits his mother, Queen Mavin, as the largest influence in his life as she never let him quit at anything.
- » His given name is Quintorris Jones.

IN THE COMMUNITY

Giving Back

- » Throughout his decorated nine-year career with the Falcons, Jones is just as active off-the-field as he is on it.
- Since joining the club in 2011, he has worked and volunteered with numerous organizations such as the Wounded Warrior Project, Locks for Love, Huddle Up for Miracles, including numerous league-wide initiatives such as My Cause My Cleats and Salute to Service.

TRANSACTIONS

- » Selected as a first round (6th pick overall) draft choice by Atlanta in 2011.
- » Agreed to a five-year contract extension on Aug. 29, 2015.
- » Agreed to a three-year contract extension on Sept. 7, 2019.

JULIO JONES' NFL REGULAR SEASON RUSHING/RECEIVING STATISTICS

					RE	CEIVING				R	USHING		
DATE	TEAM	GP	GS	NO.	YDS	AVG	LG	TD	NO.	YDS.	AVG.	LG	TD
2019	Falcons	15	15	99	1,394	14.1	54t	6	2	-3	-1.5	1	0
2018	Falcons	16	16	113	1,677	14.8	58	8	2	12	6.0	11	0
2017	Falcons	16	16	88	1,444	16.4	53	3	1	15	15.0	15	0
2016	Falcons	14	14	83	1,409	17.0	75t	6	0	0	0.0	0	0
2015	Falcons	16	16	136	1,871	13.8	70t	8	0	0	0.0	0	0
2014	Falcons	15	15	104	1,593	15.3	79	6	1	1	1.0	1	0
2013	Falcons	5	5	41	580	14.1	81t	2	1	7	7.0	7	0
2012	Falcons	16	15	79	1,198	15.2	80t	10	6	30	5.0	18	0
2011	Falcons	13	13	54	959	17.8	80t	8	6	56	9.3	19	0
NFL TO	OTALS	126	125	797	12,125	15.2	81t	57	19	118	6.2	19	0

JULIO JONES' NFL POSTSEASON RUSHING/RECEIVING STATISTICS

					RE	CEIVING				R	USHING		
DATE	TEAM	GP	GS	NO.	YDS	AVG	LG	TD	NO.	YDS.	AVG.	LG	TD
2017	Falcons	2	2	18	195	10.8	27	1	1	13	13.0	13	0
2016	Falcons	3	3	19	334	17.6	73t	3	0	0	0.0	0	0
2012	Falcons	2	2	17	241	14.2	46t	2	1	-1	-1.0	-1	0
2011	Falcons	1	1	7	64	9.1	20	0	1	13	13.0	13	0
NFL TO	TALS	8	8	61	834	13.7	73t	6	3	25	8.3	13	0

JULIO JONES' SINGLE-GAME HIGHS: RUSHING/RECEIVING

Rush Attempts	2 at Indianapolis Colts, Nov 06, 2011 1 at Carolina Panthers, Nov 17, 2019 1 vs. Tennessee Titans, Sep 29, 2019 15 more at 1.
Rushing Yards	33 at Indianapolis Colts, Nov 06, 2011 18 vs. New York Giants, Dec 16, 2012 17 vs. Green Bay Packers, Oct 09, 2011

Longest Runs

19 at Indianapolis Colts, Nov 06, 2011 18 vs. New York Giants, Dec 16, 2012 17 vs. Green Bay Packers, Oct 09, 2011

Receptions 13 at San Francisco 49ers, Dec 15, 2019 13 at New York Giants, Sep 20, 2015 12 vs. Tampa Bay Buccaneers, Nov 26, 2017 3 more at 12

Receiving Yards 300 vs. Carolina Panthers, Oct 02, 2016 259 at Green Bay Packers, Dec 08, 2014 253 vs. Tampa Bay Buccaneers, Nov 26, 2017 Longest Receptions 81t vs. St. Louis Rams, Sep 15, 2013

80t at Tampa Bay Buccaneers, Nov 25, 2012 80t at Indianapolis Colts, Nov 06, 2011 Receiving TDs 2 at San Francisco 49ers, Dec 15, 2019 2 vs. Philadelphia Eagles, Sep 15, 2019

All-purpose yards 300 vs. Carolina Panthers, Oct 02, 2016 268 vs. Tampa Bay Buccaneers, Nov 26, 2017 259 at Green Bay Packers, Dec 08, 2014

Miscellaneous Tackles 2 at New Orleans Saints, Nov 22, 2018
1 vs. Jacksonville Jaguars, Dec 22, 2019
1 vs. Philadelphia Eagles, Sep 15, 2019
...13 more at 1.

...10 more at 2.

Most TDs 2 at San Francisco 49ers, Dec 15, 2019 2 vs. Philadelphia Eagles, Sep 15, 2019

...10 more at 2.

JULIO JONES' SINGLE-GAME HIGHS - POSTSEASON: RUSHING/RECEIVING

Most TDs

Rush Attempts 1 at Los Angeles Rams, Jan 06, 2018 1 vs. Seattle Seahawks, Jan 13, 2013 ...1 more at 1.

Rushing Yards 13 at Los Angeles Rams, Jan 06, 2018 13 at New York Giants, Jan 08, 2012

Longest Runs 13 at Los Angeles Rams, Jan 06, 2018 13 at New York Giants, Jan 08, 2012 Receptions 11 vs. San Francisco 49ers, Jan 20, 2013

9 at Philadelphia Eagles, Jan 13, 2018 9 at Los Angeles Rams, Jan 06, 2018 ...1 more at 9.

Receiving Yards 182 vs. San Francisco 49ers, Jan 20, 2013 180 vs. Green Bay Packers, Jan 22, 2017 101 at Philadelphia Eagles, Jan 13, 2018 Longest Receptions 73t vs. Green Bay Packers, Jan 22, 2017 46t vs. San Francisco 49ers, Jan 20, 2013

46t vs. San Francisco 49ers, Jan 20, 201. 27 at Los Angeles Rams, Jan 06, 2018 ...2 more at 27.

Receiving TDs 2 vs. Green Bay Packers, Jan 22, 2017 2 vs. San Francisco 49ers, Jan 20, 2013 1 at Los Angeles Rams, Jan 06, 2018

...1 more at 1.

All-purpose yards 182 vs. San Francisco 49ers, Jan 20, 2013

180 vs. Green Bay Packers, Jan 22, 2017 107 at Los Angeles Rams, Jan 06, 2018 2 vs. Green Bay Packers, Jan 22, 2017 2 vs. San Francisco 49ers, Jan 20, 2013 1 at Los Angeles Rams, Jan 06, 2018 ...1 more at 1.

	JULIO	JONES'	100-YARD	RECEIVING	GAMES (55): R	EGULAR SEASO	IN
DATE	TEAM		NO.	YDS.	AVG.	LG	TD
09/25/11	at Buccaneers		6	115	19.2	49	0
10/02/11	at Seahawks		11	127	11.5	45	0
11/06/11	at Colts		3	131	43.7	80t	2
12/11/11	at Panthers		3	104	34.7	75t	2
12/26/11	at Saints		8	128	16.0	40	1
09/09/12	at Chiefs		6	108	18.0	31	2
10/28/12	at Eagles		5	123	24.6	63t	1
11/04/12	COWBOYS		5	129	25.8	48	0
11/25/12	at Buccaneers		6	147	24.5	80t	1
09/15/13			11	182	16.5	81t	1
	at Dolphins		9	115	12.8	28	0
	PATRIOTS		6	108	18.0	49	0
09/07/14			7	116	16.6	27	0
09/18/14	BUCCANEERS		9	161	17.9	40t	2
10/05/14	at Giants		11	105	9.5	22	0
11/09/14	at Buccaneers		8	119	14.9	39	0
	CARDINALS		10	189	18.9	41	1
	at Packers		11	259	23.5	79	1
12/21/14			7	107	15.3	24	0
09/14/15			9	141	15.7	44	2
09/20/15			13	135	10.4	37	0
	at Cowboys		12	164	13.7	45t	2
11/01/15	BUCCANEERS		12	162	13.5	35	1
11/08/15			10	137	13.7	54	0
11/22/15			9	160	17.8	36	0
	at Jaguars		9	118	13.1	23	1
	PANTHERS		9	178	19.8	70t	1
01/03/16	SAINTS		9	149	16.6	29	0
	at Raiders		5	106	21.2	48	1
	PANTHERS		12	300	25.0	75t	1
	at Seahawks		7	139	19.9	36t	1
., ., .	CHARGERS		9	174	19.3	50	0
	at Buccaneers		8	111	13.9	21	1
11/13/16			10	135	13.5	29	0
12/04/16			7	113	16.1	21	0
	PACKERS		5	108	21.6	34	0
	at Panthers		6	118	19.7	34	0
	BUCCANEERS		12	253	21.1	51t	2
12/24/17			7	149	21.3	44	0
09/06/18	-		10	169	16.9	36	0
	BENGALS		9	173	19.2	49	0
	BUCCANEERS		10	144	14.4	32	0
10/22/18			9	104	11.6	19	0
	at Washington		7	121	17.3	35t	1
11/11/18	at Browns		7	107	15.3	30	1
	COWBOYS		6	118	19.7	34t	1
11/22/18			11	147	13.4	21	0
	at Packers		8	106	13.3	28	2
	at Buccaneers		9	138	15.3	37	1
09/15/19			5	106	21.2	54t	2
09/22/19			8	128	16.0	34	1
	at Cardinals		8	108	13.5	22	0
	SEAHAWKS		10	152	15.2	25	0
12/15/19			13	134	10.3	28	2
12/22/19	JAGUARS		10	166	16.6	32	0

	JULIC	JONES' 100-YARD	RECEIVING G	AMES (3): POST	TSEASON	
DATE	TEAM	NO.	YDS.	AVG.	LG	TD
01/20/13	49ERS	11	182	16.5	46t	2
01/22/17	PACKERS	9	180	20.0	73t	2
01/13/18	at Eagles	9	101	11.2	21	0

JULIO JONES' 2019 GXG REGULAR SEASON STATISTICS (FALCONS)

				REC	EIVING				RUS	SHING				
DATE	OPPONENT	P/S	NO	YDS	AVG	LG	TD	NO	YDS	AVG	LG	TD	W/L	SCORE
09/08	at Vikings	S	6	31	5.2	10	1	0	0	0.0	0	0	L	12-28
09/15	Eagles	S	5	106	21.2	54t	2	0	0	0.0	0	0	W	24-20
09/22	at Colts	S	8	128	16.0	34	1	0	0	0.0	0	0	L	24-27
09/29	Titans	S	4	52	13.0	20	0	1	1	1.0	1	0	L	10-24
10/06	at Texans	S	3	42	14.0	20	0	0	0	0.0	0	0	L	32-53
10/13	at Cardinals	S	8	108	13.5	22	0	0	0	0.0	0	0	L	33-34
10/20	Rams	S	6	93	15.5	39	0	0	0	0.0	0	0	L	10-37
10/27	Seahawks	S	10	152	15.2	25	0	0	0	0.0	0	0	L	20-27
11/10	at Saints	S	3	79	26.3	54	0	0	0	0.0	0	0	W	26-9
11/17	at Panthers	S	6	91	15.2	48	0	1	-4	-4.0	-4	0	W	29-3
11/24	Buccaneers	S	5	68	13.6	31	0	0	0	0.0	0	0	L	22-35
11/28	Saints						INACTI	٧E					L	18-26
12/08	Panthers	S	5	66	13.2	38	0	0	0	0.0	0	0	W	40-20
12/15	at 49ers	S	13	134	10.3	28	2	0	0	0.0	0	0	W	29-22
12/22	Jaguars	S	10	166	16.6	32	0	0	0	0.0	0	0	W	24-12
12/29	at Buccaneers	S	7	78	11.1	29	0	0	0	0.0	0	0	W	28-22+
2019 T	OTALS	15-15	99	1,394	14.1	54t	6	2	-3	-1.5	1	0	7-9	

^{+ -} Overtime

	JULI	0 JOI	NES' 20	18 GX(REGU	ILAR :	SEAS	ON ST	ATIST	ICS (F	ALCO	INS)	
				REC	EIVING				RU:	HING			
DATE	OPPONENT	P/S	NO	YDS	AVG	LG	TD	NO	YDS	AVG	LG	TD W/L	SCORE
09/06	at Eagles	S	10	169	16.9	36	0	1	11	11.0	11	0 L	12-18
09/16	Panthers	S	5	64	12.8	30	0	0	0	0.0	0	0 W	31-24
09/23	Saints	S	5	96	19.2	58	0	0	0	0.0	0	0 L	37-43+
09/30	Bengals	S	9	173	19.2	49	0	0	0	0.0	0	0 L	36-37
10/07	at Steelers	S	5	62	12.4	18	0	0	0	0.0	0	0 L	17-41
10/14	Buccaneers	S	10	144	14.4	32	0	0	0	0.0	0	0 W	34-29
10/22	Giants	S	9	104	11.6	19	0	0	0	0.0	0	0 W	23-20
11/04	at Washington	S	7	121	17.3	35t	1	0	0	0.0	0	0 W	38-14
11/11	at Browns	S	7	107	15.3	30	1	0	0	0.0	0	0 L	16-28
11/18	Cowboys	S	6	118	19.7	34t	1	0	0	0.0	0	0 L	19-22
11/22	at Saints	S	11	147	13.4	21	0	1	1	1.0	1	0 L	17-31
12/02	Ravens	S	2	18	9.0	9	0	0	0	0.0	0	0 L	16-26
12/09	at Packers	S	8	106	13.3	28	2	0	0	0.0	0	0 L	20-34
12/16	Cardinals	S	6	82	13.7	22	1	0	0	0.0	0	0 W	40-14
12/23	at Panthers	S	4	28	7.0	11	1	0	0	0.0	0	0 W	24-10
12/30	at Buccaneers	S	9	138	15.3	37	1	0	0	0.0	0	0 W	34-32
2018 T	OTALS	16-16	113	1,677	14.8	58	8	2	12	6.0	11	0 7-9	

^{+ -} Overtime

	JULI	0 JOI	NES' 20	17 GXC	REGU	LAR :	SEAS	ON ST	ATIST	ICS (F	ALCO	INS)	
				REC	EIVING				RU:	SHING			
DATE	OPPONENT	P/S	NO	YDS	AVG	LG	TD	NO	YDS	AVG	LG	TD W	/L SCORE
09/10	at Bears	S	4	66	16.5	25	0	0	0	0.0	0	0 V	V 23-17
09/17	Packers	S	5	108	21.6	34	0	0	0	0.0	0	0 V	V 34-23
09/24	at Lions	S	7	91	13.0	18	0	0	0	0.0	0	0 V	V 30-26
10/01	Bills	S	3	30	10.0	16	0	0	0	0.0	0	0 1	. 17-23
10/15	Dolphins	S	6	72	12.0	18	0	0	0	0.0	0	0 1	. 17-20
10/22	at Patriots	S	9	99	11.0	16	1	0	0	0.0	0	0 l	. 7-23
10/29	at Jets	S	3	74	24.7	53	0	0	0	0.0	0	0 V	V 25-20
11/05	at Panthers	S	6	118	19.7	34	0	0	0	0.0	0	0 1	. 17-20
11/12	Cowboys	S	6	57	9.5	24	0	0	0	0.0	0	0 V	V 27-7
11/20	at Seahawks	S	5	71	14.2	29	0	0	0	0.0	0	0 V	V 34-31
11/26	Buccaneers	S	12	253	21.1	51t	2	1	15	15.0	15	0 V	V 34-20
12/03	Vikings	S	2	24	12.0	13	0	0	0	0.0	0	0 1	9-14
12/07	Saints	S	5	98	19.6	38	0	0	0	0.0	0	0 V	V 20-17
12/18	at Buccaneers	S	3	54	18.0	29	0	0	0	0.0	0	0 V	V 24-21
12/24	at Saints	S	7	149	21.3	44	0	0	0	0.0	0	0 1	. 13-23
12/31	Panthers	S	5	80	16.0	27	0	0	0	0.0	0	0 V	V 22-10
2017 T	OTALS	16-16	88	1,444	16.4	53	3	1	15	15.0	15	0 10	-6

	J	ULIO J	ONES'	2017 (SXG PO	STSE	EASO	N STA	TISTIC	S (FAI	.con	5)		
				REC	EIVING				RU	SHING				
DATE	OPPONENT	P/S	NO	YDS	AVG	LG	TD	NO	YDS	AVG	LG	TD	W/L	SCORE
01/06	at Rams	S	9	94	10.4	27	1	1	13	13.0	13	0	W	26-13
01/13	at Eagles	S	9	101	11.2	21	0	0	0	0.0	0	0	L	10-15
2017 T	OTALS	2-2	18	195	10.8	27	1	1	13	13.0	13	0	1-1	

CARFER

- Has seen action in 48 games with 30 starts, totaling 167 tackles (110 solo), ten interceptions, two forced fumbles, three tackles for loss and 13 passes defensed.
- » Registered 69 total tackles (42 solo), two tackles for loss, three interceptions and three passes defensed in 16 games in 2019.
- » Has 10 interceptions over the past two seasons, tied with Chicago's Kyle Fuller for the most in the NFL over that snan.
- » Marked a stellar sophomore campaign in 2018, recording 80 tackles (58 solo), seven interceptions, one tackle for loss, one forced fumble and 10 passes defensed. His seven interceptions tied for the most in the NFL with Chicago Bears Kyler Fuller and Miami Dolphins Xavien Howard.
- » Recorded first career interception during Week 4 against the Cincinnati Bengals (2018).
- Made his NFL debut in Atlanta's season-opening win at Chicago. Started and led the team with nine tackles (four solo) and one forced fumble in Week 3 against Buffalo. Totaled 17 tackles (nine solo) and one forced fumble during his rookie season.
- » Recorded three tackles and forced a fumble on special teams in Atlanta's Wild Card win over the Los Angeles Rams in 2017.

COLLEGE

- Started the final 41 games of his career at right cornerback and is SDSU's all-time leader with 17 interceptions.
- » He finished his career ranked sixth with 30 PBUs, tied for sixth with six forced fumbles and seventh in interception yards (214).
- The first player in program history to record six-or-more interceptions in consecutive seasons and a two-time

- Mountain West Defensive Player of the Year (2015 & 2016)
- » Earned his second straight Mountain West Defensive Player of the Year award after having 65 tackles (45 solo), three tackles for loss, seven interceptions for 156 yards and one touchdown during his senior season. Also added eight pass breakups and a quarterback hurry.
- Was named the Mountain West Defensive Player of the Year by the league's coaches and media as a junior, the first SDSU player to be named the MW Defensive Player of the Year since Kirk Morrison won it in back-to-back seasons in 2003-04.
- » Recorded 75 tackles (team-high 58 solo), a team-best eight interceptions, 5.5 tackles for loss, seven pass breakups and two forced fumbles in 14 starts in 2015.
- » A second-team all-Mountain West selection as a sophomore. Started all 13 games for SDSU, making 58 tackles (40 solo), with a team-high 13 pass breakups, an interception, a fumble recovery, 4.0 TFL and two quarterback hurries.
- Had 41 tackles (28 solo), four forced fumbles, 3.0 TFL, two pass breakups, an interception, a sack and a blocked kick as a redshirt freshman in 2013.

PERSONAL

- A three-time All-CIF athlete who played both sides of the ball at Cajon High in San Bernardino, California. Helped the Cowboys to a 9-2 overall record as a senior in 2011, including a 6-1 mark in league play. Recorded 27 tackles, two interceptions and a forced fumble on defense during his senior year.
- » Lettered in football, basketball, and track at Cajon.
 - Son of Latrease and Walter Kazee. Has three brothers and two sisters. Brother, Walter, was a four-year running back for the Aztecs from 2009-12.
- » Majoring in criminal justice.

IN THE COMMUNITY

Giving Back

- » Last year, Kazee participated in a police ride-along it Atlanta where players were paired with a police officer to get a look at the life of an officer on duty.
- As part of the Falcons Hometown Huddle, Kazee participated in a teacher appreciation visit at the Tuskegee Airmen Global Academy where players went from room to room visiting with teachers and students.

TRANSACTIONS

Selected by the Falcons in the fifth round (149th overall) of the 2017 NFL Draft.

DAMONTAE KAZEE'S NFL REGULAR SEASON DEFENSIVE STATISTICS TACKLES INTERCEPTIONS FUMBLES MISC DATE TEAM GP gs tkl S A TFL YDS SK YDS QBH NO YDS LG TD PD FF FR YDS TK S A FF FR S A 2019 Falcons 16 14 42 27 2 1 0 0 0.03 22 Ω 3 \cap Λ 5 4 1 1 Λ 2018 Falcons 15 80 58 22 1 0.0 0.0 O 7 54 33 0 10 0 Ω 2 2 0 0 0 0 0 16 1 0 2017 Falcons 16 1Ω 10 8 0 0.0 0.0 0 n 0 0 0 1 0 Ω 5 4 1 1 0 0 0 107 33 0 13 2 0 0 12 10 2 2 IFI TOTALS

	DAMON	TAE K	(AZ	ZEE	'S I	NFL I	PO!	STS	EAS	ON	DEF	EN	SI	/E	ST.	AT	IST	ICS	•					
					T	ACKL	ES			II.	NTERC	EPT	ION:	5	FU	MB	LES			ST			MIS	C
DATE TEAM	GP	GS	TK	SA	TFL	YDS	SK	YDS	QBH	NO	YDS	LG	TD	PD	FF	FR	YDS	TK	s	Α	FF	FR	S	Α
2017 Falcons	2	0	0	0 0	0	0	0.0	0.0	0	0	0	0	0	0	0	0	0	3	3	0	1	0	0	0
NFL TOTALS	2	0	0	0 0	0	0	0.0	0.0	0	0	0	0	0	0	0	0	0	3	3	0	1	0	0	0

DAMONTAE KAZEE'S SINGLE-GAME HIGHS: DEFENSIVE

9 vs. Tampa Bay Buccaneers, Nov 24, 2019 Interceptions Total Tackles 9 vs. New Orleans Saints, Sep 23, 2018

...1 more at 9.

Passes Defensed 2 vs. Carolina Panthers, Dec 08, 2019

1 at Carolina Panthers, Nov 17, 2019 1 at Tampa Bay Buccaneers, Dec 30, 2018

1 vs. New York Giants, Oct 22, 2018

...9 more at 1.

Forced Fumbles 1 at Pittsburgh Steelers, Oct 07, 2018 1 vs. Buffalo Bills, Oct 01, 2017 Tackles For Loss 2 vs. Los Angeles Rams, Oct 20, 2019

Special Teams Tackles

1 at Tampa Bay Buccaneers, Dec 30, 2018 ...6 more at 1.

2 vs. Carolina Panthers, Dec 08, 2019

1 at Carolina Panthers, Nov 17, 2019

43 vs. Carolina Panthers, Dec 08, 2019 Interception Return Yards 33 at Cleveland Browns, Nov 11, 2018

23 vs. Cincinnati Bengals, Sep 30, 2018 2 vs. Philadelphia Eagles, Sep 15, 2019 2 vs. New Orleans Saints, Dec 07, 2017 1 vs. Carolina Panthers, Dec 08, 2019

7 more at 1

Special Teams Forced Fumbles 1 vs. Carolina Panthers, Dec 08, 2019 1 at Chicago Bears, Sep 10, 2017

DAMONTAE KAZEE'S SINGLE-GAME HIGHS - POSTSEASON: DEFENSIVE

Special Teams Tackles 3 at Los Angeles Rams, Jan 06, 2018 Special Teams Forced Fumbles 1 at Los Angeles Rams, Jan 06, 2018

	DAMON	- A - 14	. A 5		ic of	210	CV	- D	r C		D 6			20		T A -		TIDE	•				ue)	
	DAMON	AE R	AZ	3				5 KI	35										U	- A			NEI	
					TA	ACKLE	S			INT	ERCE	PTI	ON:	S	FUI	MBLE	S	ST			MIS	SC.		
DATE	OPPONENT	P/S	TK	S	A SK	YDS	TFL Y	/DS C	QBH	NO ,	YDS	LG	TD	PD	FF	FR YE)S	TK S A	FF	FR	S	Α	W/L	SCORE
09/08	at Vikings	Р	1	1	0.0	0.0	0	0	0	0	0	0	0	0	0	0	0	000	0	0	0	0	L	12-28
09/15	Eagles	S	6	3	3 0.0	0.0	0	0	0	0	0	0	0	0	0	0	0	2 1 1	0	0	0	0	W	24-20
09/22	at Colts	S	6	4	2 0.0	0.0	0	0	0	0	0	0	0	0	0	0	0	000	0	0	0	0	L	24-27
09/29	Titans	S	1	1	0.0	0.0	0	0	0	0	0	0	0	0	0	0	0	000	0	0	0	0	L	10-24
10/06	at Texans	S	2	0	2 0.0	0.0	0	0	0	0	0	0	0	0	0	0	0	000	0	0	0	0	L	32-53
10/13	at Cardinals	S	4	2	2 0.0	0.0	0	0	0	0	0	0	0	0	0	0	0	000	0	0	0	0	L	33-34
10/20	Rams	S	8	6	2 0.0	0.0	2	1	0	0	0	0	0	0	0	0	0	000	0	0	0	0	L	10-37
10/27	Seahawks	S	5	5	0.0	0.0	0	0	0	0	0	0	0	0	0	0	0	1 1 0	0	0	0	0	L	20-27
11/10	at Saints	Р	5	2	3 0.0	0.0	0	0	0	0	0	0	0	0	0	0	0	1 1 0	0	0	0	0	W	26-9
11/17	at Panthers	S	3	3	0.0	0.0	0	0	0	1	10	10	0	1	0	0	0	000	0	0	0	0	W	29-3
11/24	Buccaneers	S	9	2	7 0.0	0.0	0	0	0	0	0	0	0	0	0	0	0	000	0	0	0	0	L	22-35
11/28	Saints	S	4	3	1 0.0	0.0	0	0	0	0	0	0	0	0	0	0	0	000	0	0	0	0	L	18-26
12/08	Panthers	S	2	1	1 0.0	0.0	0	0	0	2	43	22	0	2	0	0	0	1 1 0	1	0	0	0	W	40-20
12/15	at 49ers	S	7	4	3 0.0	0.0	0	0	0	0	0	0	0	0	0	0	0	000	0	0	0	0	W	29-22
12/22	Jaguars	S	1	1	0.0	0.0	0	0	0	0	0	0	0	0	0	0	0	000	0	0	0	0	W	24-12
12/29	at Buccaneers	S	5	4	1 0.0	0.0	0	0	0	0	0	0	0	0	0	0	0	000	0	0	0	0	W	28-22+
2019 TO	OTALS	16-14	69	42	27 0.0	0.0	2	1	0	3	53	22	0	3	0	0	0	5 4 1	1	0	0	0	7-9	

Overtime

	DAMON	TAE K	ΆZ	EE	'S 2	018	GX	G A	EGI	JLA	AR S	SE/	15	01	I S	TA	TIS	STI	CS	(F	A	LC	0	NS)	
					TA	ACKLI	S			INT	ΓERC	EPTI	ON:	S	FU	MBL	ES		ST			MIS	SC		
DATE	OPPONENT	P/S	TK	S	A SK	YDS	TFL `	YDS	QBH	NO	YDS	LG	TD	PD	FF	FR Y	'DS	ΤK	S A	FF	FR	S	Α	W/L	SCORE
09/06	at Eagles	Р	2	2	0.0	0.0	0	0	0	0	0	0	0	1	0	0	0	1	1 0	0	0	0	0	L	12-18
09/16	Panthers	S	3	3	0.0	0.0	0	0	0	0	0	0	0	0	0	0	0	0	0 0	0	0	0	0	W	31-24
09/23	Saints	S	9	7	2 0.0	0.0	0	0	0	0	0	0	0	0	0	0	0	1	1 0	0	0	0	0	L	37-43+
09/30	Bengals	S	7	7	0.0	0.0	0	0	0	1	23	23	0	1	0	0	0	0	0 0	0	0	0	0	L	36-37
10/07	at Steelers	S	6	5	1 0.0	0.0	0	0	0	1	0	0	0	1	1	0	0	0	0 0	0	0	0	0	L	17-41
10/14	Buccaneers	S	4	3	1 0.0	0.0	0	0	0	1	-4	-4	0	1	0	0	0	0	0 0	0	0	0	0	W	34-29
10/22	Giants	S	5	3	2 0.0	0.0	1	1	0	0	0	0	0	1	0	0	0	0	0 0	0	0	0	0	W	23-20
11/04	at Washington	S	5	3	2 0.0	0.0	0	0	0	1	0	0	0	-1	0	0	0	0	0 0	0	0	0	0	W	38-14
11/11	at Browns	S	3	1	2 0.0	0.0	0	0	0	1	33	33	0	1	0	0	0	0	0 0	0	0	0	0	L	16-28
11/18	Cowboys	S	5	2	3 0.0	0.0	0	0	0	0	0	0	0	0	0	0	0	0	0 0	0	0	0	0	L	19-22
11/22	at Saints	S	5	4	1 0.0	0.0	0	0	0	1	0	0	0	1	0	0	0	0	0 0	0	0	0	0	L	17-31
12/02	Ravens	S	6	3	3 0.0	0.0	0	0	0	0	0	0	0	0	0	0	0	0	0 0	0	0	0	0	L	16-26
12/09	at Packers	S	5	4	1 0.0	0.0	0	0	0	0	0	0	0	0	0	0	0	0	0 0	0	0	0	0	L	20-34
12/16	Cardinals	S	6	4	2 0.0	0.0	0	0	0	0	0	0	0	0	0	0	0	0	0 0	0	0	0	0	W	40-14
12/23	at Panthers	S	4	3	1 0.0	0.0	0	0	0	0	0	0	0	1	0	0	0	0	0 0	0	0	0	0	W	24-10
12/30	at Buccaneers	S	5	4	1 0.0	0.0	0	0	0	1	2	2	0	1	0	0	0	0	0 0	0	0	0	0	W	34-32
2018 T		16-15	80	58	22 0.0	0.0	1	1	0	7	54	33	0	10	1	0	0	2	2 0	0	0	0	0	7-9	

^{+ -} Overtime

DAMONTAE KAZEE'S 2017 GXG REGULAR SEASON STATISTICS (FALCONS)

				Т	ACKL	ES.			INT	ERCE	PTI	ON:	5	FUI	MBLES		ST	•		MI:	SC		
DATE	OPPONENT	P/S	TK	S A SK	YDS	TFL	YDS QE	зн	NO Y	′DS	LG	TD	PD	FF I	FR YD	s ī	rk s a	FF	FR	S	Α	W/L	SCORE
09/10	at Bears	Р	1	1 0 0.0	0.0	0	0	0	0	0	0	0	0	0	0	0	1 1 0	1	0	0	0	W	23-17
09/17	Packers	P	0	0 0 0.0	0.0	0	0	0	0	0	0	0	0	0	0)	0 0 0	0	0	0	0	W	34-23
09/24	at Lions	Р	0	0 0 0.0	0.0	0	0	0	0	0	0	0	0	0	0	0	0 0 0	0	0	0	0	W	30-26
10/01	Bills	S	9	4 5 0.0	0.0	0	0	0	0	0	0	0	0	1	0	0	0 0 0	0	0	0	0	L	17-23
10/15	Dolphins	Р	0	0 0 0.0	0.0	0	0	0	0	0	0	0	0	0	0	0	0 0 0	0	0	0	0	L	17-20
10/22	at Patriots	P	0	0 0 0.0	0.0	0	0	0	0	0	0	0	0	0	0	0	0 0 0	0	0	0	0	L	7-23
10/29	at Jets	P	0	0 0 0.0	0.0	0	0	0	0	0	0	0	0	0	0	0	0 0 0	0	0	0	0	W	25-20
11/05	at Panthers	P	0	0 0 0.0	0.0	0	0	0	0	0	0	0	0	0	0	0	0 0 0	0	0	0	0	L	17-20
11/12	Cowboys	P	0	0 0 0.0	0.0	0	0	0	0	0	0	0	0	0	0	0	0 0 0	0	0	0	0	W	27-7
11/20	at Seahawks	Р	1	1 0 0.0	0.0	0	0	0	0	0	0	0	0	0	0	0	1 1 0	0	0	0	0	W	34-31
11/26	Buccaneers	P	5	3 2 0.0	0.0	0	0	0	0	0	0	0	0	0	0	0	0 0 0	0	0	0	0	W	34-20
12/03	Vikings	P	2	1 1 0.0	0.0	0	0	0	0	0	0	0	0	0	0	0	0 0 0	0	0	0	0	L	9-14
12/07	Saints	P	0	0 0 0.0	0.0	0	0	0	0	0	0	0	0	0	0	0	2 1 1	0	0	0	0	W	20-17
12/18	at Buccaneers	P	0	0 0 0.0	0.0	0	0	0	0	0	0	0	0	0	0	0	1 1 0	0	0	0	0	W	24-21
12/24	at Saints	P	0	0 0 0.0	0.0	0	0	0	0	0	0	0	0	0	0	0	0 0 0	0	0	0	0	L	13-23
12/31	Panthers	Р	0	0 0 0.0	0.0	0	0	0	0	0	0	0	0	0	0	0	0 0 0	0	0	0	0	W	22-10
2017 T	OTALS	16-1	18	10 8 0.0	0.0	0	0	0	0	0	0	0	0	1	0	Ы	5 4 1	1	0	0	0	10-6	

DAMONTAE KAZEE'S 2017 GXG POSTSEASON STATISTICS (FALCONS)

					T	ACKI	.ES			ΙN	TERC	EPT	ION	S	FU	MBI	LES		ST			MI:	SC		
DATE	OPPONENT	P/S	TK :	S A	SK	YDS	TFL	YDS	QBH	NO	YDS	LG	TD	PD	FF	FR '	YDS	ΤK	S A	FF	FR	S	Α	W/L	SCORE
01/06	at Rams	Р	0 (0 0	0.0	0.0	0	0	0	0	0	0	0	0	0	0	0	3	3 0	1	0	0	0	W	26-13
01/13	at Eagles	Р	0 (0 0	0.0	0.0	0	0	0	0	0	0	0	0	0	0	0	0	0 0	0	0	0	0	L	10-15
2017 T	OTALS	2-0	0 (0 0	0.0	0.0	0	0	0	0	0	0	0	0	0	0	0	3	3 0	1	0	0	0	1-1	

- 26-for-32 on field goals in his career, including a careerlong 50-yard kick.
- » Played in eight games for the Falcons in 2019, converting 23-of-26 field goal attempts, 15 PATs and totaling 84 points. Koo led the NFL with most points from Week 10-17
- Went four-for-four (37, 36, 48, 30) on field goals in his debut with the Falcons against the New Orleans Saints in Week 10 of 2019. Named NFC Special Teams Player of the Week for his performance.
- » Made all four field goal attempts, including a 37-yarder, 35-yarder, 29-yarder, and a season-long 50-yarder during Week 14 against the Carolina Panthers in 2019. The Georgia Southern alum also recovered Damontae Kazee's fumble at the Carolina 16-yard line, which set up his 29yard field goal. Named NFC Special Teams Player of the Week for his performance.
- » Spent time with the New England Patriots practice squad during October of 2019.
- Signed with the Atlanta Legends of the AAF in January of 2019 where he was 14-for-14 on field goals in eight games.
- Signed by the Los Angeles Chargers as a free agent following the 2017 NFL Draft; converted three of six field-

goal attempts and all nine of his extra-point attempts.

HONORS

» NFC Special Teams Player of the Week (2x - Week 10, 2019; Week 14, 2019)

COLLEGE

- » Became the first kicker in Georgia Southern history to be named a finalist for the Lou Groza Award.
- » In 2016, he became the program's first FBS All-American (Third-Team).
- » During his senior season (2016), he led the team in scoring with 85 points and also ranked second in the country for field goal percentage hitting 19 of 20 tries.
- At the end of his collegiate career, he set a new school record for career field goal percentage, hitting 31 of 35 (88.6%).
- » Received All-Sun Belt honors.

PERSONAL

» One of four NFL players born in South Korea.

IN THE COMMUNITY

Giving Back

» In 2019, his first season with the Falcons, Koo and a small group of teammates hosted a Thanksgiving Dinner for homeless women at the Atlanta Mission.

TRANSACTIONS

- » Signed with the Los Angeles Chargers as an undrafted free agent following the 2017 NFL Draft.
- Signed with the Atlanta Legends of the AAF on January 14, 2019.
- » Signed to the New England Patriots practice squad on October 4, 2019.
- » Signed by the Atlanta Falcons on October 29, 2019.

		Welling									
		YUUNG	HOE KOC	'S NFL	REGULA	H SEAS	SUN KI	SKING 5	TATISTIC	:5	
DATE	TEAM	GP	FGM	FGA	PCT.	LG	XP	XPA	PCT.	BLK	PTS
2019	Falcons	8	23	26	88.5	50	15	16	93.8	0	84
				Wen	t from L.A. C	hargers to	Atlanta.				
2019	Chargers	0	0	0	0.0	0	0	0	0.0	0	0
2019	TOTAL	8	23	26	88.5	50	15	16	93.8	0	84
2018	Chargers	0	0	0	0.0	0	0	0	0.0	0	0
2017	Chargers	4	3	6	50.0	41	9	9	100.0	1	18
NFL TO	OTALS	12	26	32	81.3	50	24	25	96.0	1	102

YOUNGHOE KOO'S NFL REGULAR SEASON FIELD-GOAL ACCURACY STATISTICS

DATE	TEAM	1-19	PCT.	20-29	PCT.	30-39	PCT.	40-49	PCT.	50+	PCT.
2019	Falcons	0-0	0.0	6-6	100.0	9-10	90.0	7-9	77.8	1-1	100.0
				Went	from L.A. Ch	argers to A	lanta.				
2019	Chargers	0-0	0.0	0-0	0.0	0-0	0.0	0-0	0.0	0-0	0.0
2019	TOTAL	0-0	0.0	6-6	100.0	9-10	90.0	7-9	77.8	1-1	100.0
2018	Chargers	0-0	0.0	0-0	0.0	0-0	0.0	0-0	0.0	0-0	0.0
2017	Chargers	0-0	0.0	2-2	100.0	0-0	0.0	1-4	25.0	0-0	0.0
NFL TO	TALS	0-0	0.0	8-8	100.0	9-10	90.0	8-13	61.5	1-1	100.0

YOUNGHOE KOO'S SINGLE-GAME HIGHS: KICKER

Field Goals Made 5 at Tampa Bay Buccaneers, Dec 29, 2019

4 vs. Carolina Panthers, Dec 08, 2019

4 at New Orleans Saints, Nov 10, 2019 5 at Tampa Bay Buccaneers, Dec 29, 2019

4 vs. Carolina Panthers, Dec 08, 2019 4 at Carolina Panthers, Nov 17, 2019

Field Goal Attempts

...1 more at 4.

Longest Field Goals Made 50 vs. Carolina Panthers, Dec 08, 2019 48 at New Orleans Saints, Nov 10, 2019

45 at Tampa Bay Buccaneers, Dec 29, 2019

...1 more at 45.

PATs Made

Points

4 vs. Carolina Panthers, Dec 08, 2019 3 vs. Jacksonville Jaguars, Dec 22, 2019 3 vs. Philadelphia Eagles, Oct 01, 2017

...1 more at 3.

PAT Attempts 4 vs. Carolina Panthers, Dec 08, 2019 3 vs. Jacksonville Jaguars, Dec 22, 2019

3 vs. Philadelphia Eagles, Oct 01, 2017

...1 more at 3.

16 at Tampa Bay Buccaneers, Dec 29, 2019 16 vs. Carolina Panthers, Dec 08, 2019 14 at New Orleans Saints, Nov 10, 2019

YOUNGHOE KOO'S 2019 GXG REGULAR SEASON STATISTICS (CHARGERS/FALCONS)

				FIELD GO	ALS			EXTR	RA POINTS		0 14 W 0 11 W 0 10 L 0 6 L 0 16 W 0 5 W 0 6 W				
DATE	OPPONENT		FGM	FGA	PCT	LG	XP	XPA	PCT	BLK	PTS	W/L	SCORE		
09/08	Colts					NOT C	N ROSTE	R				W	30-24+		
09/15	at Lions					NOT C	N ROSTE	R				L	10-13		
09/22	Texans					NOT C	N ROSTE	R				L	20-27		
09/29	at Dolphins					NOT C	N ROSTE	R				W	30-10		
10/06	Broncos					NOT C	N ROSTE	R				L	13-20		
10/13	Steelers														
10/20	at Titans														
10/27	at Bears			NOT ON ROSTER W 17-16											
				Went from Chargers to Falcons .											
11/10	at Saints	Р	4	4	100.0	48	2	2	100.0	0	14	W	26-9		
11/17	at Panthers	Р	3	4	75.0	38	2	2	100.0	0	11	W	29-3		
11/24	Buccaneers	Р	3	3	100.0	40	1	1	100.0	0	10	L	22-35		
11/28	Saints	Р	2	3	66.7	45	0	1	0.0	0	6	L	18-26		
12/08	Panthers	Р	4	4	100.0	50	4	4	100.0	0	16	W	40-20		
12/15	at 49ers	Р	1	1	100.0	43	2	2	100.0	0	5	W	29-22		
12/22	Jaguars	Р	1	2	50.0	23	3	3	100.0	0	6	W	24-12		
12/29	at Buccaneers	Р	5	5	100.0	45	1	1	100.0	0	16	W	28-22+		
2019 T	OTALS	8	23	26	88.5	50	15	16	93.8	0	84	9-7			
+ - Overt	ime														

+ - Overtime

YOUNGHOE KOO'S 2018 GXG REGULAR SEASON STATISTICS (CHARGERS) FIELD GOALS **EXTRA POINTS** DATE OPPONENT FGM LG ΧP PTS W/L SCORE

09/09	Chiefs	NOT ON ROSTER	L	28-38
09/16	at Bills	NOT ON ROSTER	W	31-20
09/23	at Rams	NOT ON ROSTER	L	23-35
09/30	49ers	NOT ON ROSTER	W	29-27
10/07	Raiders	NOT ON ROSTER	W	26-10
10/14	at Browns	NOT ON ROSTER	W	38-14
10/21	Titans	NOT ON ROSTER	W	20-19
11/04	at Seahawks	NOT ON ROSTER	W	25-17
11/11	at Raiders	NOT ON ROSTER	W	20-6
11/18	Broncos	NOT ON ROSTER	L	22-23
11/25	Cardinals	NOT ON ROSTER	W	45-10
12/02	at Steelers	NOT ON ROSTER	W	33-30
12/09	Bengals	NOT ON ROSTER	W	26-21
12/13	at Chiefs	NOT ON ROSTER	W	29-28
12/22	Ravens	DID NOT PLAY	L	10-22
12/30	at Broncos	NOT ON ROSTER	W	23-9
2∩18 T	OTAIS 0		12-4	

YOUNGHOE KOO'S 2017 GXG REGULAR SEASON STATISTICS (CHARGERS)

				FIELD GO.	ALS		EXTRA POINTS							
DATE	OPPONENT		FGM	FGA	PCT	LG	XP	XPA	PCT	BLK	PTS	W/L	SCORE	
09/11	at Broncos	Р	0	1	0.0	0	3	3	100.0	0	3	L	21-24	
09/17	Dolphins	Р	1	3	33.3	41	2	2	100.0	0	5	L	17-19	
09/24	Chiefs	Р	1	1	100.0	29	1	1	100.0	0	4	L	10-24	
10/01	Eagles	Р	1	1	100.0	28	3	3	100.0	0	6	L	24-26	
10/08	at Giants			DID NOT PLAY W										
10/15	at Raiders			DID NOT PLAY W 1										
10/29	at Patriots					DID 1	NOT PLAY					L	13-21	
11/12	at Jaguars					DID N	NOT PLAY					L	17-20+	
11/19	Bills					DID N	NOT PLAY					W	54-24	
11/23	at Cowboys					DID N	NOT PLAY					W	28-6	
12/03	Browns					DID N	NOT PLAY					W	19-10	
12/10	Washington					DID N	NOT PLAY					W	30-13	
12/24	at Jets			DID NOT PLAY W 14										
12/31	Raiders					DID N	NOT PLAY					W	30-10	
2017 T	OTALS	4	3	6	50.0	41	9	9	100.0	0	18	8-6		

^{+ -} Overtime

	YOUNGHOE KOO'S 2018 GXG POSTSEASON STATISTICS (CHARGERS)													
	FIELD GOALS EXTRA POINTS													
DATE	OPPONENT		FGM	FGA	PCT	LG	XP	XPA	PCT	BLK	PTS	W/L	SCORE	
01/06	at Ravens					NOT	ON ROSTE	R				W	23-17	
01/13	at Patriots			NOT ON ROSTER L 28-										
2018 T	OTALS	0	0	0	0.0	0	0	0	0.0	0	0	1-1		

- Selected as an undrafted free agent by the Houston Texans in 2015.
- Has spent time with the Chicago Bears, the Detroit Lions and the Buffalo Bills.
- » Appeared in 34 career games (seven starts) with two catches and 12 yards.

» Recorded eight catches for 91 yards and two touchdowns in five games with the DC Defenders of the XFL in 2020.

PERSONAL

» Attended Western Tech High School in Baltimore, Maryland.

TRANSACTIONS

- » Originally signed by the Houston Texans as a college free agent following the 2015 NFL Draft.
- » Traded to the Chicago Bears on Sept. 2, 2015.
- » Waived by Chicago on Sept. 4, 2016.
- » Claimed off waivers by the Detroit Lions on Sept. 6, 2016.
- » Waived by Detroit on Nov. 8, 2016.
- » Signed to Detroit's practice squad on Nov. 11, 2016.
- » Waived by Detroit on Sept. 2, 2017.
- » Claimed off waivers by the Buffalo Bills on Sept. 3, 2017.
- » Waived by Buffalo on Oct. 7, 2018.
- » Signed by the Atlanta Falcons on March 25, 2020.

	КН	ARI LEE'	S NFL	REGUL	AR SE	ASON F	RUSHI	NG/RE	CEIVIN	IG STA	TISTICS						
	RECEIVING									RU:	SHING	NG					
DATE	TEAM	GP	GS	NO.	YDS	AVG	LG	TD	NO.	YDS.	AVG.	LG	TD				
2018	Bills	2	0	1	5	5.0	5	0	0	0	0.0	0	0				
2017	Bills	8	0	0	0	0.0	0	0	0	0	0.0	0	0				
					Went fr	om Detroi	to Buffa	lo.									
2017	Lions	0	0	0	0	0.0	0	0	0	0	0.0	0	0				
2017	TOTAL	8	0	0	0	0.0	0	0	0	0	0.0	0	0				
2016	Lions	8	0	0	0	0.0	0	0	0	0	0.0	0	0				
2015	Bears	16	7	1	7	7.0	7	0	0	0	0.0	0	0				
NFL TO	TALS	34	7	2	12	6.0	7	0	0	0	0.0	0	0				

		KHARI L	EE'S I	NFL PO	STSEA	SON RL	ISHIN	G/RE	CEIVING	G STAT	ISTICS		
	RECEIVING										USHING		
DATE	TEAM	GP	GS	NO.	YDS	AVG	LG	TD	NO.	YDS.	AVG.	LG	TD
2017	Bills	0	0	0	0	0.0	0	0	0	0	0.0	0	0
2016	Lions	0	0	0	0	0.0	0	0	0	0	0.0	0	0
NFL TO	TALS	0	0	0	0	0.0	0	0	0	0	0.0	0	0

		KHARI L	EE'S NI	FL REGU	LAR S	EASOI	N RETUI	RN ST	ATISTIC	: S		
			KICKOFF	PUNT RETURNS								
DATE	TEAM	RET.	YDS.	AVG.	LG	TD	NO.	FC	YDS	AVG	LG	TD
2018	Bills	0	0	0.0	0	0	0	0	0	0.0	0	0
2017	Bills	0	0	0.0	0	0	0	0	0	0.0	0	0
				Went	from Det	roit to Bu	ffalo.					
2017	Lions	0	0	0.0	0	0	0	0	0	0.0	0	0
2017	TOTAL	0	0	0.0	0	0	0	0	0	0.0	0	0
2016	Lions	0	0	0.0	0	0	0	0	0	0.0	0	0
2015	Bears	0	0	0.0	0	0	0	0	0	0.0	0	0
NFL TO	TALS	0	0	0.0	0	0	0	0	0	0.0	0	0

KHARI LEE'S NFL POSTSEASON RETURN STATISTICS

			KICKO	FF RETURN	PUNT RETURNS							
DATE	TEAM	RET.	YDS.	AVG.	LG	TD	NO.	FC	YDS	AVG	LG	TD
2017	Bills	0	0	0.0	0	0	0	0	0	0.0	0	0
2016	Lions	0	0	0.0	0	0	0	0	0	0.0	0	0
NFL TOTALS 0 0 0.0 0 0 0 0						0.0	0	0				

KHARI LEE'S SINGLE-GAME HIGHS: RUSHING/RECEIVING

Receptions 1 at Green Bay Packers, Sep 30, 2018 1 at Green Bay Packers, Nov 26, 2015 Receiving Yards 7 at Green Bay Packers, Nov 26, 2015 5 at Green Bay Packers, Sep 30, 2018 Longest Receptions 7 at Green Bay Packers, Nov 26, 2015 5 at Green Bay Packers, Sep 30, 2018 All-purpose yards 7 at Green Bay Packers, Nov 26, 2015

5 at Green Bay Packers, Sep 30, 2018

	ı	KHARI I	LEE'S 2	018 G)	KG REG	ULAI	R SEA	SON S	STATIS	TICS (BILLS	5)	
			RU	SHING									
DATE	OPPONENT	P/S	NO	YDS	AVG	LG	TD	NO	YDS	AVG	LG	TD W	/L SCORE
09/09	at Ravens						INACT	IVE					3-47
09/16	Chargers						INACT	IVE					20-31
09/23	at Vikings	Р	0	0	0.0	0	0	0	0	0.0	0	0 V	V 27-6
09/30	at Packers	P	1	5	5.0	5	0	0	0	0.0	0	0 1	0-22
10/07	Titans					D	ID NOT	PLAY				V	V 13-12
10/21	at Colts					PR/	ACTICE	SQUAD					5-37
11/11	at Jets					PR/	ACTICE	SQUAD				V	V 41-10
2018 TO	OTALS	2-0	1	5	5.0	5	0	0	0	0.0	0	0 3	-4

17 GXG REGULAR SE/	

				RECE	EIVING				RUS	HING				
DATE	OPPONENT	P/S	NO	YDS	AVG	LG	TD	NO	YDS	AVG	LG	TD	W/L	SCORE
09/10	Cardinals					D	ID NOT I	PLAY					W	35-23
						Went	from Lio i	ns to Bills						
09/17	at Panthers						INACTI'	VE					L	3-9
09/24	Broncos						INACTI'	VE					W	26-16
10/01	at Falcons						INACTI'	VE					W	23-17
10/08	at Bengals						INACTI'	VE					L	16-20
10/22	Buccaneers	Р	0	0	0.0	0	0	0	0	0.0	0	0	W	30-27
10/29	Raiders	Р	0	0	0.0	0	0	0	0	0.0	0	0	W	34-14
11/02	at Jets	Р	0	0	0.0	0	0	0	0	0.0	0	0	L	21-34
11/12	Saints						INACTI'	VE					L	10-47
11/19	at Chargers	Р	0	0	0.0	0	0	0	0	0.0	0	0	L	24-54
11/26	at Chiefs	Р	0	0	0.0	0	0	0	0	0.0	0	0	W	16-10
12/03	Patriots	Р	0	0	0.0	0	0	0	0	0.0	0	0	L	3-23
12/10	Colts						INACTI'	VE					W	13-7+
12/17	Dolphins						INACTI'	VE					W	24-16
12/24	at Patriots	Р	0	0	0.0	0	0	0	0	0.0	0	0	L	16-37
12/31	at Dolphins	Р	0	0	0.0	0	0	0	0	0.0	0	0	W	22-16
2017 T	OTALS	8-0	0	0	0.0	0	0	0	0	0.0	0	0	9-7	
+ - Overt	ime				,	,				,				

KHARI LEE'S 2017 GXG POSTSEASON STATISTICS (BILLS) RECEIVING RUSHING AVG AVG DATE OPPONENT P/S YDS LG TD NO YDS LG TD W/L SCORE INACTIVE 01/07 at Jaguars 0 0-1 0-0

0.0

0 0

0.0

2017 TOTALS

for 13th nationally with just 13 sacks allowed.

Has seen action in five games, making five starts during the 2019 season

COLLEGE

- » During his four-year career at Boston College saw action in 50 games, earning All-ACC honors twice and was named an All-American by the AFCA (second team), The Athletic (second team) and the Associated Press (third team).
- » In 2018, saw action in 12 games, not allowing a single sack and only three hurries, earning All-ACC first-team honors.
- » Named All-ACC second-team honors after junior campaign, leading his team in career starts (36) and career games played (38). Helped lead a productive offensive line unit that ranked second in the ACC and tied

PERSONAL

- Member of the Shepherd Hill High School's offensive line that allowed the Rams to run for over 3,000 yards in junior and senior campaigns.
- » Named to the 2014 Massachusetts Football Coaches All-State team, a two-time ESPN Boston All-State selection, earned ESPN Boston's Lineman of the Year award as a senjor.
- » Parents are Chris and Dawn Lindstrom, the second oldest of six children.
- His father, Chris, was a hall of fame lineman at Boston University and spent three seasons in the NFL, and his uncle, Eric, played defensive end at The Heights (1984-88).

IN THE COMMUNITY

Giving Back

- » Last fall, Lindstrom and a small group of teammates packed food for families in need at the Atlanta Community Food Bank.
- » During Halloween, the rookie offensive lineman dressed up in a Halloween costume and surprised patients with room-to-room visits at Children's Healthcare of Atlanta Egleston.
- Also in 2019, Lindstrom participated in a ping pong tournament with military and local high school football players in a Pros vs. Joes event in Flowery Branch, Ga.
- At Thanksgiving, Lindstrom participated in Falcons Feast where the Falcons offensive and defensive lines personally funded turkeys to be distributed to more than 800 families in need in the City of Atlanta.

TRANSACTIONS

Selected by the Atlanta Falcons in the first round (14th overall) of the 2019 NFL Draft.

	CHRIS LINDSTROM'S NFL REGULAR SEASON STATISTICS											
DATE	TEAM	GP	GS									
2019	Falcons	5	5									
NFL TO	DTALS	5	5									

	CHRIS	LINDS	(ROM'S 2019 GXG REGULAR SEASON STATISTICS (FALCO	NS)	
DATE	OPPONENT	P/S		W/L	SCORE
09/08	at Vikings	S		L	12-28
09/15	Eagles		INJURED RESERVE	W	24-20
09/22	at Colts		INJURED RESERVE	L	24-27
09/29	Titans		INJURED RESERVE	L	10-24
10/06	at Texans		INJURED RESERVE	L	32-53
10/13	at Cardinals		INJURED RESERVE	L	33-34
10/20	Rams		INJURED RESERVE	L	10-37
10/27	Seahawks		INJURED RESERVE	L	20-27
11/10	at Saints		INJURED RESERVE	W	26-9
11/17	at Panthers		INJURED RESERVE	W	29-3
11/24	Buccaneers		INJURED RESERVE	L	22-35
11/28	Saints		INJURED RESERVE	L	18-26
12/08	Panthers	S		W	40-20
12/15	at 49ers	S		W	29-22
12/22	Jaguars	S		W	24-12
12/29	at Buccaneer	s S		W	28-22+
2019 TC	OTALS	5-5		7-9	
+ - Overti	ime		<u> </u>		

145

- A six-time Pro Bowler (2018, 2017, 2016, 2015, 2013, 2010), has started all 165 games in which he has played.
- One of three centers in Browns history to earn multiple Pro Bowl honors.
- » Started all 16 games at center in 2019.
- Started all 16 games at center in 2018, blocking for an offense that averaged 389.1 yards and 6.16 yards per play, the sixth-best mark in the NFL.
- Named to the Pro Bowl (2018) for the fourth-straight season - third time as a Falcon.
- In 2017, blocked for an offense that averaged 364.8 yards and 5.93 yards per play, the third-best mark in the NFL.
- Started at center and blocked for an offense that totaled 322 yards, including 124 on the ground, in a 26-13 Wild-Card win over the Los Angeles Ram. Named to the Pro Bowl for the third-straight season - second time as a Falcon.
- Started all 16 games at center, blocking for an offense that set a franchise record with 540 points and averaged 415.8 yards per game in 2016. Earned his fourth career Pro Bowl selection in his first season with the Falcons after anchoring the offensive line for the NFL's top scoring unit.
- Started at center and blocked for an offense that set a franchise record with 571 total yards against Carolina (10/2/16). Protected QB Matt Ryan as he became the 19th player in NFL history to throw for 500+ yards in a single game.
- In 2015, Mack returned from injury to play in all 16 games and was selected to his third career Pro Bowl. Played every offensive snap (4,998 consecutive) through his first 80 career games, and was one of only four NFL offensive linemen to play every offensive snap for his team since at least 2009.
- » Played and started in five games during the 2014 season in Cleveland before going down with an injury. During those five games, the offense averaged 26.8 points per game, 383.2 total yards per game, 146.4 rushing yards per game, and 4.4 yards per carry.
- » In 2013, earned his second career Pro Bowl selection and was named a second-team AP All-Pro. Started all 16 games at center, playing all 1,106 offensive snaps.
- w Was voted a first-alternate to the AFC Pro Bowl squad after starting all 16 games at center in 2012. Part of an offensive line that helped Trent Richardson set Browns rookie records in rushing yards (950), rushing TDs (11) and total scrimmage yards (1,317).
- Started all 16 games at center in 2011, and did not miss an offensive snap, despite undergoing an appendectomy in October. In 2010, Mack anchored an offensive line that helped Peyton Hillis rush for 1,177 yards and 11 touchdowns. Earned his first career Pro Bowl selection and was named to Sports Illustrated's All-Pro team.
- » During his rookie season in 2009, Mack became the fifth rookie to start all 16 games at center and helped his teamrecord four consecutive games with more than 160 rushing yards.
- Was named to the Pro Football Weekly/Professional Football Writers of America All-Rookie team and selected to USA Today's All-Joe team. One of four rookie offensive linemen to start all 16 games in 2009, along with Buffalo's Andy Levitre (LG), Seattle's Max Unger (13 at RG, 3 at C)

and Baltimore's Michael Oher (12 at RT, 4 at LT). Became just the fifth NFL rookie to start all 16 games at C since 1998, joining Damien Woody (New England, 1999), Alex Stepanovich (Arizona, 2004), Nick Mangold (Jets, 2006) and Samson Satele (Miami, 2007).

COLLEGE

- Was a two-time Rimington Trophy finalist, a two-time All-American and a four-time league academic honor roll honoree at California. Awarded the Draddy Trophy as a senior, given to college football's top scholar-athlete.
- Named the PAC-10 Conference's 2008 Scholar-Athlete of the Year and was a member of ESPN's All-Bowl Team in 2006 and 2008.
- Was a finalist for the Lowe's Senior CLASS Award, given for academic and athletic accomplishment.
- The 2008 winner of the Schlessinger Coaches Award, which recognizes outstanding athletic ability, academic success and community service at Cal.
- » Did not allow any quarterback sacks or pressures on 397 pass plays in 2008. Was penalized just twice on a total of 832 snaps as a senior. Became the third player in PAC-10 Conference annals to receive the Morris Trophy in back-to-back seasons.
- Led a line that allowed just 11 sacks in 2007, the thirdlowest figure in the country that year.
- » Redshirted as a freshman.
- Earned a degree in legal studies, spent his senior season as a graduate student and is working towards his master's degree.

PERSONAL

- » Participated in the NFL's second annual "NFL Pro Hollywood Boot Camp" during the 2013 offseason, which offered a comprehensive overview of creative disciplines in the film industry including screenwriting, directing, producing and film financing.
- » Attended San Marcos High School (Santa Barbara, Calif.). Played on both the offensive and defensive lines.
- » Named the Channel League's co-Most Valuable Player on defense and a first team all-league selection. Was a twotime All-CIF choice and a three-time all-county and allleague member. Named to Prep Star's All-West team as a senior, helping his team rush for 2,031 yards in 2003.
- Added four letters in wrestling, advancing to the state wrestling tournament as a CIF heavyweight champion and compiled a 28-2 record on the mat as a senior, when he ranked second in the state.
- Embarked on his second weeklong visit to U.S. troops at military bases in Iraq this offseason. In 2011, Mack went on his first weeklong visit to U.S. troops at military bases throughout Afghanistan and Kyrgyzstan during the offseason as part of the NFL USO program; his father and cousin both served in the military.
- » Enjoys helping children, including through school visits and reading to kids.
- » An avid traveler who has visited Australia, Brazil, England, France, Greece, Indonesia, Italy, Japan, Morocco, Portugal, Spain, Taiwan, Thailand and Turkey.
- » An avid reader with diverse tastes, including historicalfiction, science-fiction and fantasy books.

IN THE COMMUNITY

Giving Back

» During Thanksgiving of 2019, Mack participated in Falcons Feast where the Falcons offensive and defensive lines personally funded turkeys to be distributed to more than 800 families in need in the City of Atlanta.

TRANSACTIONS

- » Originally selected by Cleveland Browns in the first round (21st overall) of 2009 NFL Draft.
- » Signed to offer sheet by Jacksonville Jaguars on April 11, 2014. Re-signed by Browns after the team exercised first-refusal rights on April 14, 2014.
- » Signed by the Atlanta Falcons as an unrestricted free agent on March 9, 2016.

		A	LEX IV	IACK'S NFL REGULAR SEASON STATISTICS
DATE	TEAM	GP	GS	
2019	Falcons	16	16	
2018	Falcons	16	16	
2017	Falcons	16	16	
2016	Falcons	16	16	
2015	Browns	16	16	
2014	Browns	5	5	
2013	Browns	16	16	
2012	Browns	16	16	
2011	Browns	16	16	
2010	Browns	16	16	
2009	Browns	16	16	
NFL TO	TALS	165	165	

	ALEX MACK'S NFL POSTSEASON STATISTICS										
DATE	TEAM	GP	GS								
2017	Falcons	2	2								
2016	Falcons	3	3								
NFL TC	TALS	5	5								

	ALEX	(MAC	K'S 2019 GXG REGULAR SEASON STATISTICS (FALCONS)		
DATE	OPPONENT	P/S		W/L	SCORE
09/08	at Vikings	S		L	12-28
09/15	Eagles	S		W	24-20
09/22	at Colts	S		L	24-27
09/29	Titans	S		L	10-24
10/06	at Texans	S		L	32-53
10/13	at Cardinals	S		L	33-34
10/20	Rams	S		L	10-37
10/27	Seahawks	S		L	20-27
11/10	at Saints	S		W	26-9
11/17	at Panthers	S		W	29-3
11/24	Buccaneers	S		L	22-35
11/28	Saints	S		L	18-26
12/08	Panthers	S		W	40-20
12/15	at 49ers	S		W	29-22
12/22	Jaguars	S		W	24-12
12/29	at Buccaneers	S		W	28-22+
2019 T	OTALS	16-16		7-9	
+ - Over	time		_		

	ALEX	MAC	K'S 2018 GXG REGULAR SEASON STATISTICS (FALCONS)		
DATE	OPPONENT	P/S		W/L	SCORE
09/06	at Eagles	S		L	12-18
09/16	Panthers	S		W	31-24
09/23	Saints	S		L	37-43+
09/30	Bengals	S		L	36-37
10/07	at Steelers	S		L	17-41
10/14	Buccaneers	S		W	34-29
10/22	Giants	S		W	23-20
11/04	at Washington	S		W	38-14
11/11	at Browns	S		L	16-28
11/18	Cowboys	S		L	19-22
11/22	at Saints	S		L	17-31
12/02	Ravens	S		L	16-26
12/09	at Packers	S		L	20-34
12/16	Cardinals	S		W	40-14
12/23	at Panthers	S		W	24-10
12/30	at Buccaneers	S		W	34-32
2018 T	OTALS	16-16		7-9	

+ - Overtime

CARFER

- In five seasons, has started all 95 games that he has played in.
- » Started all 16 games at left tackle in 2019.
- Started at left tackle all 16 games in 2018, blocking for an offense that averaged 389.1 yards and 6.16 yards per play, the sixth-best mark in the NFL.
- » Named to his first Pro Bowl (2018) as a replacement for Redskins offensive tackle Trent Williams.
- In 2017, blocked for an offense that has averaged 364.8 yards and 5.93 yards per play, the third-best mark in the NFL.
- Started at left tackle and blocked for an offense that totaled 322 yards, including 124 on the ground, in a 26-13 Wild-Card win over the Los Angeles Rams.
- Started all 16 games at left tackle, blocking for an offense that set a franchise record with 540 points and averaged 415.8 yards per game in 2016.
- Started at left tackle and blocked for an offense that set a franchise record with 571 total yards against Carolina (10/2/16).
- Protected QB Matt Ryan as he became the 19th player in NFL history to throw for 500+ yards in a single game.
- » Started all 16 games at left tackle and blocked for an offense that ranked seventh in the NFL averaging 374.1 yards per game in 2015. Protected Matt Ryan's blindside as the quarterback became one of four passers to throw for 4,000 yards in each of the last five seasons.
- Started 15 games at left tackle during his rookie season in 2014, and blocked for an offense that broke several franchise records.
- Started at left tackle and helped block for an offense that generated a franchise record 548 yards of total offense vs. New Orleans (9/7/14).
- Started at left tackle and helped block for an offense that scored 56 points (2nd most in franchise history) and recorded 488 total yards vs Tampa Bay (9/18/14).

COLLEGE

- » Appeared in 52 games for Texas A&M, starting his final 46 contests, the first 33 at right tackle and the final 13 on the left side.
- » As a senior, was a consensus All-American and a

- unanimous All-Southeastern Conference first-team selection. He was recipient of the Bobby Bowden Award, presented for high performance on the field, in class and in the community.
- » In 2012, earned first-team All-American honors from The NFL Draft Report and the Football Writers of America Association, adding second-team accolades from the Walter Camp Football Foundation and third-team recognition from the Associated Press.
- » As a sophomore, quickly developed into the cornerstone of the Aggies' offensive front that allowed just nine sacks in 13 games and set then-school records for total offense (seventh in the nation at 490.2 ypg), passing (291.1 ypg) and scoring (11th nationally at 39.08 ppg) offense. The sophomore delivered 13 touchdown-resulting blocks and 96 key blocks/hockdowns while helping the Aggies rush for 199.2 yard per game.
- In 2011, was named to ESPN.com's All-Big 12 Conference Freshman team and was an honorable mention All-Big 12 pick. He was one of 10 freshman to letter for the Aggies, starting the final seven games of the season.

PERSONAL

- Matthews is the next to carry on the family NFL tradition. He is the fourth family member to be selected in the first round of the draft and the seventh to reach the National Football League.
- Matthews' NFL linage began with Clay Matthews Sr., who played four seasons for the San Francisco 49ers in the 1950's. His father, Bruce Matthews, was a 14-time Pro Bowl selection and Green Bay Packers LB Clay Matthews Ill is his cousin.
- » Attended Elkins High School in Missouri City, Texas. Was named first-team all-district and all-greater Houston honoree. Matthews also had offers from Oklahoma, Alabama, Arkansas, Oregon, Texas, Texas Tech, USC and Stanford.
- Was a consensus All-American selection in high school. Earned a five-star rating from Scout.com, as that recruiting service regarded him as the best offensive guard in the nation.
- » Rated as the seventh-best offensive tackle in the prep ranks, placed 48th on the Rivals100 team while also being named the eighth-best overall prospect in the state of Texas by Rivals.com.
- A university studies major in the Mays Business School at Texas A&M.
- Son of Carrie and Bruce Matthews.

IN THE COMMUNITY

Giving Back

- In 2019, Matthews and a small group of teammates spent a day with rising seniors from Carver High School and Mill Creek High School football teams, participating in team meetings and at practice.
- As part of the Falcons Hometown Huddle last year, Matthews served food from a food truck and visited with the Atlanta Fire Rescue Station 1.

TRANSACTIONS

Selected as a first-round (6th overall) draft choice by the Atlanta Falcons in 2014.

JAKE MATTHEWS' NFL REGULAR SEASON STATISTICS GΡ GS Falcons Falcons Falcons Falcons

	JAKE MATTHEWS' NFL POSTSEASON STATISTICS											
DATE	TEAM	GP	GS									
2017	Falcons	2	2									
2016	Falcons	3	3									
NEL TO	TAIC											

	JAKE I	MATTI	HEWS' 2019 GXG REGULAR SEASON STATISTICS (FALCON	IS)	
DATE	OPPONENT	P/S		W/L	SCORE
09/08	at Vikings	S		L	12-28
09/15	Eagles	S		W	24-20
09/22	at Colts	S		L	24-27
09/29	Titans	S		L	10-24
10/06	at Texans	S		L	32-53
10/13	at Cardinals	S		L	33-34
10/20	Rams	S		L	10-37
10/27	Seahawks	S		L	20-27
11/10	at Saints	S		W	26-9
11/17	at Panthers	S		W	29-3
11/24	Buccaneers	S		L	22-35
11/28	Saints	S		L	18-26
12/08	Panthers	S		W	40-20
12/15	at 49ers	S		W	29-22
12/22	Jaguars	S		W	24-12
12/29	at Buccaneers	S		W	28-22+
2019 T	OTALS	16-16		7-9	

+ -	Overtime
_	

DATE TEAM

Falcons

Falcons

NFL TOTALS

	JAKE N	/ATTI	JAKE MATTHEWS' 2018 GXG REGULAR SEASON STATISTICS (FALCONS)										
DATE	OPPONENT	P/S		W/L	SCORE								
09/06	at Eagles	S		L	12-18								
09/16	Panthers	S		W	31-24								
09/23	Saints	S		L	37-43+								
09/30	Bengals	S		L	36-37								
10/07	at Steelers	S		L	17-41								
10/14	Buccaneers	S		W	34-29								
10/22	Giants	S		W	23-20								
11/04	at Washington	S		W	38-14								
11/11	at Browns	S		L	16-28								
11/18	Cowboys	S		L	19-22								
11/22	at Saints	S		L	17-31								
12/02	Ravens	S		L	16-26								
12/09	at Packers	S		L	20-34								
12/16	Cardinals	S		W	40-14								
12/23	at Panthers	S		W	24-10								
12/30	at Buccaneers	S		W	34-32								
2018 T	OTALS	16-16		7-9									
+ - Overt	ime												

- » He has seen action in 40 career games with 17 starts.
- » Played in 15 games with four starts at guard for Cleveland in 2019 and blocked for an offense that helped Pro Bowler Nick Chubb rush for a career-high 1,494 yards on 298 carries and eight touchdowns.
- Originally signed with the Tennesee Titans as an undrafted free agent in 2014.
- » Has spent time with the Arena Football League, Green Bay Packers and Cleveland Browns.

COLLEGE

- » Played in 31 games with 16 starts.
- » All-American Athletic Conference First Team; Team Captain; Iron Man Award Winner. (2013)
- » Conference USA All-Freshman Team (2010)

PERSONAL

- » Born and raised in Miami, Florida.
- » Has a twin brother, Jordan McCray.

TRANSACTIONS

- » Signed with the Tennessee Titans as an undrafted free agent on May 12, 2014; waived on August 30, 2015.
- » Joined the AAF's Orlando Predators; Assigned to the Tampa Bay Storm on October 14, 2016.
- » Signed with the Green Bay Packers on March 29, 2017; Re-signed on March 12, 2018.
- » Traded to the Cleveland Browns on August 31, 2019.
- » Signed with the Atlanta Falcons on March 27, 2020.

		JUS.	TIN M	CCRAY'S NFL REGULAR SEASON STATISTICS
DATE	TEAM	GP	GS	
2019	Browns	15	4	
				Went from Green Bay to Cleveland.
2019	Packers	0	0	
2019	TOTAL	15	4	
2018	Packers	12	5	
2017	Packers	13	8	
NEL TO	TAIS	40	17	

DATE	OPPONENT	P/S		W/L	SCORE
	at Bears		DID NOT PLAY	W	10-3
			Went from Packers to Browns.		
09/16	at Jets		DID NOT PLAY (NON-INJURY)	W	23-3
09/22	Rams	S		L	13-20
09/29	at Ravens	Р		W	40-25
10/07	at 49ers	P		L	3-31
10/13	Seahawks	P		L	28-32
10/27	at Patriots	S		L	13-27
11/03	at Broncos	P		L	19-24
11/10	Bills	Р		W	19-16
11/14	Steelers	Р		W	21-7
11/24	Dolphins	Р		W	41-24
12/01	at Steelers	S		L	13-20
12/08	Bengals	P		W	27-19
12/15	at Cardinals	Р		L	24-38
12/22	Ravens	P		L	15-31
12/29	at Bengals	S		L	23-33
2019 T	OTALS	14-4		7-9	

JUSTIN MCCRAY'S 2018 GXG REGULAR SEASON STATISTICS (PACKERS) DATE OPPONENT P/S W/L SCORE 09/09 Bears S 24-23 09/16 Vikings S L 29-29 S L 17-31 09/23 at Washington 09/30 Bills INACTIVE W 22-0 10/07 at Lions DID NOT PLAY (NON-INJURY) 23-31 Τ 10/15 49ers Р W 33-30 INACTIVE 27-29 10/28 at Rams L 17-31 INACTIVE L 11/04 at Patriots Р 11/11 Dolphins W 31-12 11/15 at Seahawks Р L 24-27 11/25 at Vikings Р L 17-24 17-20 Р L 12/02 Cardinals S W 34-20 12/09 Falcons 12/16 at Bears Р ı 17-24 Р W 44-38+ 12/23 at Jets

12/30 Lions 2018 TOTALS + - Overtime S

	JUSTIN	MCC	RAY'S 2017 GXG REGULAR SEASON STATISTICS (PACKE	15)	
DATE	OPPONENT	P/S		W/L	SCORE
09/10	Seahawks	Р		W	17-9
09/17	at Falcons	S		L	23-34
09/24	Bengals	P		W	27-24+
09/28	Bears	S		W	35-14
10/08	at Cowboys	S		W	35-31
10/15	at Vikings	Р		L	10-23
10/22	Saints	S		L	17-26
11/06	Lions	Р		L	17-30
11/12	at Bears	S		W	23-16
11/19	Ravens	S		L	0-23
11/26	at Steelers		DID NOT PLAY (NON-INJURY)	L	28-31
12/03	Buccaneers		DID NOT PLAY (NON-INJURY)	W	26-20+
12/10	at Browns	Р		W	27-21+
12/17	at Panthers		DID NOT PLAY (NON-INJURY)	L	24-31
12/23	Vikings	S		L	0-16
12/31	at Lions	S		L	11-35
2017 T	OTALS	13-8		7-9	

ı

6-10

0-31

CARFER

Started all 16 games as a rookie in 2019.

COLLEGE

- Played in 53 games with 47 starts for the Huskies at right tackle in four seasons.
- In 2018, was named to the All-Pac-12 first team and won the Morris Trophy as the top offensive lineman in the Pac-12.
- » In four years, McGary played 3,216 snaps and only allowed

siv sacks

PERSONAL

- » As a senior at Fife, was named the South Puget Sound League's 2A Defensive Lineman of the Year also first-team All-SPSL at tight end and defensive line.
- » Recorded 76 tackles during senior season, and 51 tackles as a junior, earning first-team All-SPSL at both tight end and defensive line
- » Was a standout basketball player for the Trojans.
- » Played football for Coach Kent Nevin.

IN THE COMMUNITY

Giving Back

- As a rookie in 2019, McGary served dinner to pediatric cancer patients and their families at the Ronald McDonald House in Atlanta.
- >> Last year, McGary participated in a ping pong tournament with military and local high school football players in a Pros vs. Joes event in Flowery Branch, Ga.
- » During Thanksgiving of 2019, McGary participated in Falcons Feast where the Falcons offensive and defensive lines personally funded turkeys to be distributed to more than 800 families in need in the City of Atlanta.

TRANSACTIONS

» Selected by the Atlanta Falcons in the first round (31st overall) of the 2019 NFL Draft.

		KAL	EB MC	GARY'S NFL REGULAR SEASON STATISTICS
DATE	TEAM	GP	GS	
2019	Falcons	16	16	
NFL TO	OTALS	16	16	

	KALEB	MCG	ARY'S 2019 GXG REGULAR SEASON STATISTICS (FALCON	(S)	
DATE	OPPONENT	P/S		W/L	SCORE
09/08	at Vikings	S		L	12-28
09/15	Eagles	S		W	24-20
09/22	at Colts	S		L	24-27
09/29	Titans	S		L	10-24
10/06	at Texans	S		L	32-53
10/13	at Cardinals	S		L	33-34
10/20	Rams	S		L	10-37
10/27	Seahawks	S		L	20-27
11/10	at Saints	S		W	26-9
11/17	at Panthers	S		W	29-3
11/24	Buccaneers	S		L	22-35
11/28	Saints	S		L	18-26
12/08	Panthers	S		W	40-20
12/15	at 49ers	S		W	29-22
12/22	Jaguars	S		W	24-12
12/29	at Buccaneers	S		W	28-22+
2019 T	OTALS	16-16		7-9	
+ - Overt	time				

+ - Overtim

- Has seen action in 45 games with 21 starts. Has totaled 16.5 sacks for a loss of 122.0 yards, 71 tackles (48 solo), 21 tackles for loss, two forced fumbles, one fumble recovery. one pass defensed and 38 quarterback hits.
- Started 13-of-14 games in 2019, totaling 29 tackles (18 solo), including seven for a loss, 3.5 sacks and 13 QB hits before being placed on injured reserve.
- » Played in 15 games with eight starts in 2018, tallying 22 tackles (15 solo), seven tackles for loss, seven sacks and 15 guarterback hits. His 7.0 sacks led the Falcons in 2018.
- » Tallied three sacks during Week 4 of the 2018 season against the Cincinnati Bengals, becoming the fifth Falcons player to produce three-or-more sacks in the second half of a single game.
- Collared 20 tackles (15 solo) with nine quarterback hits, four tackles for loss, six sacks, two forced fumbles, and one pass defense in his rookie season.
- Notched five tackles with two sacks, two tackles for loss, two quarterback hits nad one pass defense in two postseason games.
- Made his first start and dropped QB Matthew Stafford for his first career sack in a Week 3 win at Detroit.

COLLEGE

- Played in 34 games over three seasons at UCLA, totaling 102 tackles (80 solo) with 29 tackles for loss, 17 sacks, 10 passes defensed, six forced fumbles, and one fumble recovery.
- » Earned first-team All Pac-12 honors in 2016, finishing the season with 10 sacks which ranked third in the Pac-12 and

- his 18 tackles for loss ranked second in the conference
- Appeared in 13 games and made 12 starts along the defensive line in 2015. Finished the year tied for 10th on the team in tackles (35), third on the team with 7.5 tackles for loss and 4.0 sacks.
- Entered UCLA in the fall quarter of 2014, after transferring from Contra Costa College. Saw action in 10 games, with one start, credited with six tackles, 3.5 for loss and 2.5 sacks
- Attended Contra Costa College and played one season of football. Was named first-team all-league after totaling 33 tackles, 18 for loss, and 10 sacks.

PERSONAL

- » Played football for coach Mack Cariminer at Kennedy High School in Richmond, California. Credited with 60 tackles in his senior season and 11 sacks.
- » Totaled 15 sacks among his 50 tackles as a junior.
- » Was also a standout on the track, making it to the state meet in the 100 and 200 meter events in his junior and senior seasons
 - Full Name: Takkarist Jaune McKinley.
- Son of Sylvester and Peggy Wiggins.
- » Born in Oakland, California.
- » Has one brother Sylvester III and a sister, Marie.
- Ran a 10.58 100 meters in his first year running on the track
- » Hobbies include running.
- Afro-American Studies major.

TRANSACTIONS

Selected by the Falcons in the first round (26th overall) of the 2017 NFL Draft.

	TAKK MCKINLEY'S NFL REGULAR SEASON DEFENSIVE STATISTICS																									
							T	ACKLI	ES			IN	ITERC	EPT	ION:	S	FU	JMB	BLES			ST			MIS	SC
DATE	TEAM	GP	GS	TK	S	Α	TFL	YDS	SK	YDS	QBH	NO	YDS	LG	TD	PD	FF	FR	YDS	ΤK	S	Α	FF	FR	S	Α
2019	Falcons	14	13	29	18	11	7	32	3.5	30.0	13	0	0	0	0	0	0	0	0	0	0	0	0	0	0	0
2018	Falcons	15	8	22	15	7	7	44	7.0	50.0	15	0	0	0	0	0	0	0	0	0	0	0	0	0	0	0
2017	Falcons	16	0	20	15	5	7	26	6.0	42.0	10	0	0	0	0	1	2	1	0	0	0	0	0	0	0	0
NFL TC	TALS	45	21	71	48	23	21	102	16.5	122.0	38	0	0	0	0	1	2	1	0	0	0	0	0	0	0	0

		TAKK I	MCKI	NL	E١	7'5	i N	FL P	os	TSE	ASO	IN I	DEFI	NS	SIV	E S	TA	ΙTI	STI	CS						
								ACKL					NTERC						LES			ST			MIS	
DATE	TEAM	GP	GS	ΤK	S	Α	TFL	YDS	SK	YDS	QBH	NO	YDS	LG	TD	PD	FF	FR	YDS	TK	S	Α	FF	FR	S	Α
2017	Falcons	2	0	5	4	1	2	13	2.0	13.0	2	0	0	0	0	1	0	0	0	0	0	0	0	0	0	0
NFL TO	OTALS	2	0	5	4	1	2	13	2.0	13.0	2	0	0	0	0	1	0	0	0	0	0	0	0	0	0	0

TAKK MCKINLEY'S SINGLE-GAME HIGHS: DEFENSIVE

Total Tackles 5 vs. Carolina Panthers, Dec 08, 2019 4 vs. New York Giants, Oct 22, 2018 3 vs. Seattle Seahawks, Oct 27, 2019

...7 more at 3.

Sacks

2.5 vs. Cincinnati Bengals, Sep 30, 2018

2.0 vs. Carolina Panthers, Dec 08, 2019 1.0 at Carolina Panthers, Nov 17, 2019

...10 more at 1.0.

Passes Defensed 1 at Detroit Lions, Sep 24, 2017

Forced Fumbles 1 at Tampa Bay Buccaneers, Dec 18, 2017

1 at New York Jets, Oct 29, 2017 Fumble Recoveries 1 vs. Dallas Cowboys, Nov 12, 2017

2 vs. Carolina Panthers, Dec 08, 2019 Tackles For Loss 2 vs. Cincinnati Bengals, Sep 30, 2018

...1 more at 2.

TAKK MCKINLEY'S SINGLE-GAME HIGHS - POSTSEASON: DEFENSIVE

Total Tackles 3 at Los Angeles Rams, Jan 06, 2018 2 at Philadelphia Eagles, Jan 13, 2018 Sacks

1.0 at Philadelphia Eagles, Jan 13, 2018 1.0 at Los Angeles Rams, Jan 06, 2018

Passes Defensed 1 at Los Angeles Rams, Jan 06, 2018 Tackles For Loss 1 at Philadelphia Eagles, Jan 13, 2018 1 at Los Angeles Rams, Jan 06, 2018

TAKK MCKINLEY'S 2019 GXG REGULAR SEASON STATISTICS (FALCONS) TACKLES INTERCEPTIONS FUMBLES ST DATE OPPONENT P/S TK S A SK YDS TFL YDS QBH NO YDS LG TD PD FF FR YDS TK S A FF FR S A W/L SCORE 09/08 at Vikings ς 3 2 1 0.0 0.0 2 0 0 0 0 0 0 0 0 0000000 12-28 24-20 09/15 Eagles ς 2 2 0 0.0 0.0 2 0 0 0 0 0 0 0 00000 0 0 W S 24-27 09/22 at Colts 1 0 1 0.5 5.0 0 0 0 0 0 0 0 0 0 0 0000 0 0 0 L 09/29 Titans S 2 1 0.0 0.0 0 Λ Λ 0 0000 0 0 Λ L 10-24 S 3 32-53 10/06 at Texans 2 2 0 0.0 0.0 1 1 0 Λ 0 0 0 0 0 0 0000 0 0 0 L 10/13 at Cardinals 3 2 1 0 0 0.0 0 0 0 0 0 0 0 0 0 0 00000 0 0 33-34 S Ω 2 0000000 L 10-37 10/20 Rams 1 1 0 0.0 0.0 Ω Ω Ω Ω 0 0 0 0 Ω 20-27 10/27 Seahawks S 3 1 2 0 0 0.0 Ω Ω Ω Ω Ω Ω 0 0 0 Ω 00000 0 0 1 1 S W 26-9 2 2 0 0.0 0 0 Λ 0 Λ 0 0 0 0 0 0000000 11/10 at Saints 0.0 11/17 at Panthers 2 1 1 1.0 9.0 1 9 2 0 Ω 0 0 0 0 0 0 00000 0 0 W 29-3 Р 0 L 22-35 11/24 Buccaneers 0.000.0 0.0 0 0 0 0 0 0 0 0 0 0 0000000 ς 1 0 1 0.0 0 0 0 0 0 0 0000 0 0 0 L 18-26 11/28 Saints 0.0 Ω Ω Ω S 0 0 0 0 0 0 0 0000000 W 40-20 12/08 Panthers 5 3 2 2.0 16.0 2 16 2 S W 29-22 12/15 at 49ers 1 0 1 0.0 0.0 0 0 0 0 0 0 0 0 0 0 0 0000000 12/22 Jaguars INJURED RESERVE W 24-12 12/29 at Buccaneers INJURED RESERVE W 28-22+ 14-13 29 18 11 3.5 30.0 0 0 0 0 0 0 0 0 0 0 0

^{+ -} Overtime

	TAKK	MCKII	NLE	Y'S	20	118	GX	G RI	EGU	LAI	R S	EΑ	SC	IN	51	ſΑī	IS'	TIC	:5	(F	AL	CC	IN	S)	
					T.	ACKL	ES			INT	ERCE	PTI	ON:	S	FU	MBL	ES		ST			MIS	SC		
DATE	OPPONENT	P/S	ΤK	S A	SK	YDS	TFL	YDS (QBH	NO ,	YDS	LG	TD	PD	FF	FR Y	'DS	TK	S A	FF	FR	S	Α	W/L	SCORE
09/06	at Eagles	S	1	1 0	1.0	6.0	1	6	2	0	0	0	0	0	0	0	0	0	0 0	0	0	0	0	L	12-18
09/16	Panthers	S	2	2 0	1.0	5.0	- 1	5	1	0	0	0	0	0	0	0	0	0	0 0	0	0	0	0	W	31-24
09/23	Saints									- 1	NAC	TIV	E											L	37-43+
09/30	Bengals	S	3	2 1	2.5	24.0	2	19	3	0	0	0	0	0	0	0	0	0	0 0	0	0	0	0	L	36-37
10/07	at Steelers	Р	2	1 1	0.0	0.0	0	0	0	0	0	0	0	0	0	0	0	0	0 0	0	0	0	0	L	17-41
10/14	Buccaneers	S	0	0 0	0.0	0.0	0	0	0	0	0	0	0	0	0	0	0	0	0 0	0	0	0	0	W	34-29
10/22	Giants	S	4	3 1	1.0	8.0	1	8	2	0	0	0	0	0	0	0	0	0	0 0	0	0	0	0	W	23-20
11/04	at Washington	n S	1	1 0	0.0	0.0	0	0	0	0	0	0	0	0	0	0	0	0	0 0	0	0	0	0	W	38-14
11/11	at Browns	Р	0	0 0	0.0	0.0	0	0	0	0	0	0	0	0	0	0	0	0	0 0	0	0	0	0	L	16-28
11/18	Cowboys	Р	2	1 1	0.0	0.0	1	2	1	0	0	0	0	0	0	0	0	0	0 0	0	0	0	0	L	19-22
11/22	at Saints	Р	0	0 0	0.0	0.0	0	0	0	0	0	0	0	0	0	0	0	0	0 0	0	0	0	0	L	17-31
12/02	Ravens	S	1	1 0	0.0	0.0	0	0	0	0	0	0	0	0	0	0	0	0	0 0	0	0	0	0	L	16-26
12/09	at Packers	S	0	0 0	0.0	0.0	0	0	0	0	0	0	0	0	0	0	0	0	0 0	0	0	0	0	L	20-34
12/16	Cardinals	P	2	1 1	0.0	0.0	0	0	0	0	0	0	0	0	0	0	0	0	0 0	0	0	0	0	W	40-14
12/23	at Panthers	Р	3	1 2	0.5	3.0	0	0	4	0	0	0	0	0	0	0	0	0	0 0	0	0	0	0	W	24-10
12/30	at Buccaneers	Р	1	1 0	1.0	4.0	- 1	4	2	0	0	0	0	0	0	0	0	0	0 0	0	0	0	0	W	34-32
2018 T		15-8	22	15 7	7.0	50.0	7	44	15	0	0	0	0	0	0	0	0	0	0 0	0	0	0	0	7-9	

^{+ -} Overtime

TAKK MCKINLEY'S 2017 GXG REGULAR SEASON STATISTICS (FALCONS)

					Т	ACKL	ES			INT	ERCE	PTI	ON:	5	FU	MBLE:	S	S7			MIS	SC		
DATE	OPPONENT	P/S	TK	S	A SK	YDS	TFL	YDS (QBH	NO Y	′DS	LG	TD	PD	FF	FR YE	S	TK S A	FF	FR	S	Α	W/L	SCORE
09/10	at Bears	Р	2	1	1 0.0	0.0	0	0	0	0	0	0	0	0	0	0	0	0 0 0	0	0	0	0	W	23-17
09/17	Packers	P	0	0	0.0	0.0	0	0	2	0	0	0	0	0	0	0	0	0 0 0	0	0	0	0	W	34-23
09/24	at Lions	Р	2	2	0 1.0	3.0	2	7	1	0	0	0	0	1	0	0	0	0 0 0	0	0	0	0	W	30-26
10/01	Bills	P	0	0	0.0	0.0	0	0	0	0	0	0	0	0	0	0	0	0 0 0	0	0	0	0	L	17-23
10/15	Dolphins	Р	1	1	0.0	0.0	1	1	0	0	0	0	0	0	0	0	0	0 0 0	0	0	0	0	L	17-20
10/22	at Patriots	Р	0	0	0.0	0.0	0	0	0	0	0	0	0	0	0	0	0	0 0 0	0	0	0	0	L	7-23
10/29	at Jets	Р	2	2	0 1.0	7.0	1	1	2	0	0	0	0	0	1	0	0	0 0 0	0	0	0	0	W	25-20
11/05	at Panthers	Р	0	0	0.0	0.0	0	0	0	0	0	0	0	0	0	0	0	0 0 0	0	0	0	0	L	17-20
11/12	Cowboys	Р	3	3	0.0	0.0	1	2	0	0	0	0	0	0	0	1	0	0 0 0	0	0	0	0	W	27-7
11/20	at Seahawks	Р	2	2	0 1.0	10.0	0	0	2	0	0	0	0	0	0	0	0	0 0 0	0	0	0	0	W	34-31
11/26	Buccaneers	Р	2	1	1 1.0	4.0	1	4	1	0	0	0	0	0	0	0	0	0 0 0	0	0	0	0	W	34-20
12/03	Vikings	P	2	1	1 1.0	11.0	1	11	1	0	0	0	0	0	0	0	0	0 0 0	0	0	0	0	L	9-14
12/07	Saints	Р	0	0	0.0	0.0	0	0	0	0	0	0	0	0	0	0	0	0 0 0	0	0	0	0	W	20-17
12/18	at Buccaneers	Р	1	1	0 1.0	7.0	0	0	1	0	0	0	0	0	1	0	0	0 0 0	0	0	0	0	W	24-21
12/24	at Saints	Р	0	0	0.0	0.0	0	0	0	0	0	0	0	0	0	0	0	0 0 0	0	0	0	0	L	13-23
12/31	Panthers	Р	3	1	2 0.0	0.0	0	0	0	0	0	0	0	0	0	0	0	0 0 0	0	0	0	0	W	22-10
2017 T	OTALS	16-0	20	15	5 6.0	42.0	7	26	10	0	0	0	0	1	2	1	o	0 0 0	0	0	0	0	10-6	

TARK MOVINI EVIC DOLT EVE DOCTERACON CTATICS	HOC !	(CALOOME)
TAKK MCKINLEY'S 2017 GXG POSTSEASON STATIST	1165	FALGUNS

		TA	CKLES		IN	TERCE	PTION	1S	FUME	LES	9	ST		MISC		
DATE OPPONENT	P/S	TK S A SK Y	DS TFL	YDS QBH	NO	YDS I	LG TD	PD	FF FR	YDS	TK S	A FF	FR	S A	W/L	SCORE
01/06 at Rams	Р	3 2 1 1.0 5	5.0 1	5 1	0	0	0 0	1	0 0	0	0 0	0 0	0	0 (W	26-13
01/13 at Eagles	Р	2 2 0 1.0 8	3.0 1	8 1	0	0	0 0	0	0 0	0	0 0	0 0	0	0 () L	10-15
2017 TOTALS	2-0	5 4 1 2.0 13	3.0 2	13 2	0	0	0 0	1	0 0	0	0 0	0 0	0	0 (1-1	

CARFER

- Saw action in eight games making four starts, recording 14 tackles (seven solo), three tackles for loss and one sack during his 2018 season with the Falcons.
- Played in 10 games for the Tampa Bay Buccaneers during his rookie season.
- Spent time with the Baltimore Ravens, Houston Texans and Philadelphia Eagles.
- Played in six games for the Eagles in 2017, recording one sack and three tackles.

COLLEGE

» Played four seasons at the University of Buffalo.

» Registered 186 total tackles, 30.5 tackles for loss, 19.5 sacks, three forced fumbles, two interceptions and five blocked kicks.

PERSONAL

- » Attended Grover Cleveland High School in Buffalo where he participated in basketball, track and field, swimming and football.
- Father, Steven Means, Sr., played football at Buffalo State College.

IN THE COMMUNITY

Giving Back

- » Since joining the Falcons in 2018, Means has been a member of the Falcons Social Justice Committee, which is dedicated to addressing social justice issues within the Atlanta community.
- Last year, Means visited the Thomasville Heights Boys & Girls Club in Atlanta and facilitated coversations with 15 teenage males about the stigma of mental health and the stability in black culture.
- » Means also participated in a police ride-along in Atlanta where he was paired with a police officer to get a look at the life of an officer on duty.

TRANSACTIONS

- » Signed by the Tampa Bay Buccaneers in the fifth round (147th overall) of the 2013 NFL Draft.
- » Signed to the Baltimore Ravens practice squad on October 7, 2014. Added to the Ravens active roster on December 23, 2014.
- » Signed to the Houston Texans practice squad on October 21, 2015.
- » Signed on to the Philadelphia Eagles active roster on December 8, 2015. Waived by the Eagles on September 1, 2018.
- Signed by the Atlanta Falcons on September 10, 2018.
- » Signed a one-year contract extension on February 13, 2019.

		STEVEN	MEA	NS	i I	۱F	L R	EGU	LA	R SI	EAS	DN	DEF	EN	SI\	/E	ST	ΑT	IST	IC!	5					
							T.	ACKLI	ES				ITERC	EPT	IONS	5	FU	MB	LES			ST			MIS	5C
DATE	TEAM	GP	GS	ΤK	S	Α	TFL	YDS	SK	YDS	QBH	NO	YDS	LG	TD	PD	FF	FR	YDS	ΤK	S	Α	FF	FR	S	Α
2019	Falcons	0	0	0	0	0	0	0	0.0	0.0	0	0	0	0	0	0	0	0	0	0	0	0	0	0	0	0
2018	Falcons	8	4	14	7	7	3	11	1.0	7.0	1	0	0	0	0	0	0	0	0	0	0	0	0	0	0	0
2017	Eagles	6	0	3	3	0	2	8	1.0	7.0	2	0	0	0	0	0	0	0	0	0	0	0	0	0	0	0
2016	Eagles	8	0	3	2	1	0	0	1.0	5.0	0	0	0	0	0	0	1	0	0	0	0	0	0	0	0	0
2015	Eagles	0	0	0	0	0	0	0	0.0	0.0	0	0	0	0	0	0	0	0	0	0	0	0	0	0	0	0
2014	Ravens	0	0	0	0	0	0	0	0.0	0.0	0	0	0	0	0	0	0	0	0	0	0	0	0	0	0	0
							We	nt fro	m Ta	mpa E	ay to	Baltir	nore.													
2014	Buccaneer	s 1	0	1	0	1	0	0	0.0	0.0	0	0	0	0	0	0	0	0	0	0	0	0	0	0	0	0
2014	TOTAL	1	0	- 1	0	-1	0	0	0.0	0.0	0	0	0	0	0	0	0	0	0	0	0	0	0	0	0	0
2013	Buccaneer	s 10	0	5	3	2	0	0	0.0	0.0	2	0	0	0	0	0	0	0	0	0	0	0	0	0	0	0
NFL TC	TALS	33	4	26	15	11	5	19	3.0	19.0	5	0	0	0	0	0	1	0	0	0	0	0	0	0	0	0

		STE	/EN M	EA	N	5'	NF	L PO	ST	SEA	SON	l Di	EFEN	ISI	VE	ST	Αī	ΠS	TIC	S						
							Т	ACKL	ES			IN	ITERC	EPT	ION:	S	FL	JMB	LES			ST			MI	SC
DATE	TEAM	GF	GS	TK	S	Α	TFL	YDS	SK	YDS	QBH	NO	YDS	LG	TD	PD	FF	FR	YDS	ΤK	S	Α	FF	FR	S	Α
2017	Eagles	C	0	0	0	0	0	0	0.0	0.0	0	0	0	0	0	0	0	0	0	0	0	0	0	0	0	0
2014	Ravens	C	0	0	0	0	0	0	0.0	0.0	0	0	0	0	0	0	0	0	0	0	0	0	0	0	0	0
NFL TO	TALS	(0	0	0	0	0	0	0.0	0.0	0	0	0	0	0	0	0	0	0	0	0	0	0	0	0	0

STEVEN MEANS' SINGLE-GAME HIGHS: DEFENSIVE

Total Tackles 4 at Carolina Panthers, Dec 23, 2018

3 vs. Arizona Cardinals, Dec 16, 2018 3 at Green Bay Packers, Dec 09, 2018

...1 more at 3.

1.0 vs. Arizona Cardinals, Dec 16, 2018 1.0 vs. Dallas Cowboys, Dec 31, 2017

...1 more at 1.0.

Forced Fumbles 1 vs. Minnesota Vikings, Oct 23, 2016

Tackles For Loss 2 at Green Bay Packers, Dec 09, 2018 2 vs. Dallas Cowboys, Dec 31, 2017

1 vs. Arizona Cardinals, Dec 16, 2018

	STEVEN I	MEANS'	2019 GXG	REGULAR SE	ASON	STATISTI	CS (FA	LCONS	i)	
			TACKLES	INTERCE	PTIONS	FUMBLES	ST	MISC		
DATE	OPPONENT P/S	TK S A	SK YDS TFL '	YDS QBH NO YDS	LG TD PD	FF FR YDS T	K S A FF	FR S A	W/L	SCORE
09/08	at Vikings			DID NO	T PLAY				L	12-28
09/15	Eagles			INJURED	RESERVE				W	24-20
09/22	at Colts			INJURED	RESERVE				L	24-27
09/29	Titans			INJURED	RESERVE				L	10-24
10/06	at Texans			INJURED	RESERVE				L	32-53
10/13	at Cardinals			INJURED	RESERVE				L	33-34
10/20	Rams			INJURED	RESERVE				L	10-37
10/27	Seahawks			INJURED	RESERVE				L	20-27
11/10	at Saints			INJURED	RESERVE				W	26-9
11/17	at Panthers			INJURED	RESERVE				W	29-3
11/24	Buccaneers			INJURED	RESERVE				L	22-35
11/28	Saints			INJURED	RESERVE				L	18-26
12/08	Panthers			INJURED	RESERVE				W	40-20
12/15	at 49ers			INJURED	RESERVE				W	29-22
12/22	Jaguars			INJURED	RESERVE				W	24-12
12/29	at Buccaneers			INJURED	RESERVE				W	28-22+

- Overtime

Sacks

	STEVE	N ME	ANS	' 20	18 6	XG	RE	GUI	LAF	SE	AS	3 01	N S	ST	ATIS	T	ICS	(1	FA	LC	0	NS)	
				Т	ACKL	ES			INT	ERC	PTI	ON:	S	FU	MBLES			ST			MIS	SC.		
DATE	OPPONENT	P/S	TK S	A SK	YDS	TFL	YDS (QBH	NO	YDS	LG :	TD	PD	FF	FR YD	S	TK S	Α	FF	FR	S	Α	W/L	SCORE
09/16	Panthers									INAC	TIV	Έ											W	31-24
09/23	Saints	Р	0 0	0.0	0.0	0	0	0	0	0	0	0	0	0	0	0	0 0	0	0	0	0	0	L	37-43+
09/30	Bengals	Р	1 0	1 0.0	0.0	0	0	0	0	0	0	0	0	0	0	0	0 0	0	0	0	0	0	L	36-37
10/07	at Steelers	S	1 1	0.0	0.0	0	0	0	0	0	0	0	0	0	0	0	0 0	0	0	0	0	0	L	17-41
10/14	Buccaneers	Р	0 0	0.0	0.0	0	0	0	0	0	0	0	0	0	0	0	0 0	0	0	0	0	0	W	34-29
10/22	Giants									INAC	TIV	Έ											W	23-20
11/04	at Washington									INAC	TIV	Έ											W	38-14
11/11	at Browns									INAC	TIV	Έ											L	16-28
11/18	Cowboys									INAC	TIV	Έ											L	19-22
11/22	at Saints									INAC	TIV	Έ											L	17-31
12/02	Ravens									INAC	TIV	Έ											L	16-26
12/09	at Packers	Р	3 2	1 0.0	0.0	2	4	0	0	0	0	0	0	0	0	0	0 0	0	0	0	0	0	L	20-34
12/16	Cardinals	S	3 1	2 1.0	7.0	1	7	1	0	0	0	0	0	0	0	0	0 0	0	0	0	0	0	W	40-14
12/23	at Panthers	S	4 3	1 0.0	0.0	0	0	0	0	0	0	0	0	0	0	0	0 0	0	0	0	0	0	W	24-10
12/30	at Buccaneers	S	2 0	2 0.0	0.0	0	0	0	0	0	0	0	0	0	0	0	0 0	0	0	0	0	0	W	34-32
2018 T	OTALS	8-4	14 7	7 1.0	7.0	3	11	1	0	0	0	0	0	0	0	o	0 0	0	0	0	0	0	7-8	
+ - Overl	ime																							

STEVEN MEANS' 2017 GXG REGULAR SEASON STATISTICS (EAGLES)

				T.	ACKLE	S			INT	ERCE	PTI	ON:	5	FU	MBLES		S	Т		MIS	SC		
DATE	OPPONENT	P/S	TK S A	SK	YDS T	FL Y	DS Q	вн	VО ,	YDS	LG :	TD	PD	FF	R YD	S T	KS	A FF	FR	S	Α	W/L	SCORE
09/10	at Washington									INAC	TIV	Έ										W	30-17
09/17	at Chiefs								ONI	INAC	TIV	E LIS	Τ									L	20-27
09/24	Giants									INAC	TIV	Έ										W	27-24
10/01	at Chargers	Р	0 0 0	0.0	0.0	0	0	0	0	0	0	0	0	0	0 (0	0 0	0 0	0	0	0	W	26-24
10/08	Cardinals	Р	000	0.0	0.0	0	0	0	0	0	0	0	0	0	0 (0	0 0	0 0	0	0	0	W	34-7
10/12	at Panthers	Р	000	0.0	0.0	0	0	0	0	0	0	0	0	0	0 (О	0 0	0 0	0	0	0	W	28-23
10/23	Washington									INAC	TIV	Έ										W	34-24
10/29	49ers									INAC	TIV	Έ										W	33-10
11/05	Broncos									INAC	TIV	Έ										W	51-23
11/19	at Cowboys									INAC	TIV	Έ										W	37-9
11/26	Bears	P	000	0.0	0.0	0	0	0	0	0	0	0	0	0	0 (0	0 0	0 0	0	0	0	W	31-3
12/03	at Seahawks									INAC	TIV	Έ										L	10-24
12/10	at Rams	Р	000	0.0	0.0	0	0	0	0	0	0	0	0	0	0 (0	0 0	0 0	0	0	0	W	43-35
12/17	at Giants									INAC	TIV	Έ										W	34-29
12/25	Raiders									INAC	TIV	Έ										W	19-10
12/31	Cowboys	Р	3 3 0	1.0	7.0	2	8	2	0	0	0	0	0	0	0 (О	0 0	0 0	0	0	0	L	0-6
2017 T	OTALS	6-0	3 3 0	1.0	7.0	2	8	2	0	0	0	0	0	0	0 (οl	0 0	0 0	0	0	0	13-3	

	51	TEVEN	MEAN	S' 2	017	GXG	PN	STS	ASI	IN	ST	ΔΤΙ	STI	rs.	(F/	AGL	FS	1		
					CKLES				RCEPTI			FUME			ST			ISC		
DATE	OPPONENT	P/S	TK S A	SK YI	DS TFL	YDS	QBH	NO Y	S LG	TD F	PD	FF FR	YDS	TK	S A	FF FI	R S	Α	W/L	SCORE
01/13	Falcons							11	IACTIV	/E									W	15-10
01/21	Vikings							11	IACTIV	Æ.									W	38-7
02/04	at Patriots							11	IACTIV	Æ.									W	41-33
2017 TO	OTALS		0000	00.0	0 0	0	0	0	0 0	0	0	0 0	0	0	ე ი	0 (0 0	0	3-0	

- Spent the majority of the 2019 season the Falcons practice squad.
- » Appeared in one career game.

COLLEGE

» Played in all 14 games with 12 starts; Ranked fifth on the team with 19 catches, 327 receiving yards and four receiving touchdowns; Averaged 17.2 yards per catch; Academic All-Big 12 Second Team (2018).

- Played in all 14 games; Academic All-Big 12 Second Team selection (2017).
- » Played in all 13 games; Academic All-Big 12 Second Team honoree (2016).
- » Played in all 13 games; Named to Academic All-Big 12 First Team (2015).

PERSONAL

Solution of the second of t

IN THE COMMUNITY

Giving Back

- » As a rookie in 2019, Meier participated in a ping pong tournament with military and local high school football players in a Pros vs. Joes event in Flowery Branch, Ga.
- » At Halloween, Meier and a group of teammates dressed up in a Halloween costume and surprised patients with room-to-room visits at Children's Healthcare of Atlanta Egleston.
- » Last fall, Meier also packed food for families in need at the Atlanta Food Bank.

TRANSACTIONS

- » Signed with the Jacksonville Jaguars as an undrafted free agent following the 2019 Draft.
- » Signed to the Falcons practice squad on September 3, 2019; released on September 19, 2019; signed to the practice squad on September 24, 2019; released on October 6, 2019; signed on October 15, 2019.
- » Signed to the Falcons active roster on November 27, 2019.
- » Waived by the Falcons on December 7, 2019.
- » Signed to the Atlanta Falcons practice squad on December 9, 2019.

CARSON MEIER'S NFL REGULAR SEASON RUSHING/RECEIVING STATISTICS

					REC	EIVING				RU	SHING		
DATE	TEAM	GP	GS	NO.	YDS	AVG	LG	TD	NO.	YDS.	AVG.	LG	TD
2019	Falcons	1	1	0	0	0.0	0	0	0	0	0.0	0	0
NFL TO	DTALS		1	0	0	0.0	0	0	0	0	0.0	0	0

CARSON MEIER'S NFL REGULAR SEASON RETURN STATISTICS

		KICKOF	F RETURNS					PUNT RETU	JRNS		
DATE TEAM	RET.	YDS.	AVG.	LG	TD	NO.	FC	YDS	AVG	LG	TD
2019 Falcons	0	0	0.0	0	0	0	0	0	0.0	0	0
NEL TOTALS	0	0	0.0	0	0	0	0	0	0.0	0	0

CARSON MEIER'S 2019 GXG REGULAR SEASON STATISTICS (FALCONS)

				RECI	EIVING				RUS	HING				
DATE	OPPONENT	P/S	NO	YDS	AVG	LG	TD	NO	YDS	AVG	LG	TD	W/L	SCORE
09/08	at Vikings					DI	D NOT P	LAY					L	12-28
09/15	Eagles					PRA	CTICE SO	QUAD					W	24-20
09/29	Titans					PRA	CTICE SO	QUAD					L	10-24
10/06	at Texans					PRA	CTICE SO	QUAD					L	32-53
10/20	Rams					PRA	CTICE SO	QUAD					L	10-37
10/27	Seahawks					PRA	CTICE SO	QUAD					L	20-27
11/10	at Saints					PRA	CTICE SO	QUAD					W	26-9
11/17	at Panthers					PRA	CTICE SO	QUAD					W	29-3
11/24	Buccaneers					PRA	CTICE SO	QUAD					L	22-35
11/28	Saints	S	0	0	0.0	0	0	0	0	0.0	0	0	L	18-26
12/08	Panthers					DI	D NOT P	LAY					W	40-20
12/15	at 49ers					PRA	CTICE SO	QUAD					W	29-22
12/22	Jaguars					PRA	CTICE SO	QUAD					W	24-12
12/29	at Buccaneers					PRA	CTICE SO	QUAD					W	28-22+
2019 T	OTALS	1-1	0	0	0.0	0	0	0	0	0.0	0	0	7-7	

^{+ -} Overtime

CARFER

» Appeared in 10 games with four tackles (three solo) and one special teams fumble recovery as a rookie in 2019.

COLLEGE

- Four-season career at Washington, playing in 46 games. Started all 12 of the games he played his senior year.
- » Was an honorable mention All-Pac-12 Conference performer.
- » In 2017, started the first seven games before suffering a season-ending injury at Arizona State.

PERSONAL

- » Was a PrepStar All-Region selection and first-team All-CIF San Diego Section in 2014.
- » Ranked as the No. 76 prospect in California, the No. 88 cornerback in the nation by scout.com and rated the nation's No. 86 corner by ESPN.
- Also participated in track and field at Oceanside, winning the CIF San Diego Section 100-meter championship with a time of 10.80 and the triple jump with a leap of 48 feet, 4 inches. Also took second place in the 4x100 and third in the long jump at the San Diego Section meet.

IN THE COMMUNITY

Giving Back

- In 2019, Miller served dinner to pediatric cancer patients and their families at the Ronald McDonald House in Atlanta and participated in a community event at the Boys & Girls Club of Gainesville, where players teamed up with kids to compete in a dodgeball tournament.
- » At Halloween, Miller and a group of teammates dressed up in a Halloween costume and surprised patients with room-to-room visits at Children's Healthcare of Atlanta Egleston.
- » Miller also participated in a ping pong tournament with military and local high school football players in a Pros vs. Joes event in Flowery Branch, Ga.

TRANSACTIONS

Selected by the Atlanta Falcons in the fifth round (172nd overall) of the 2019 NFL Draft.

		JORDAN	MILL	.ER	'5	N	IFL	REG	UL	AR :	SEA	50I	N DE	FE	NS	IV	S	TA	TIS	TIC	S					
							T	ACKL	ES.			١N	ITERC	EPT	ION:	S	FL	JME	LES			ST			MI:	SC
DATE	TEAM	GP	GS	TK	S	Α	TFL	YDS	SK	YDS	QBH	NO	YDS	LG	TD	PD	FF	FR	YDS	TK	S	Α	FF	FR	S	Α
2019	Falcons	10	0	4	3	1	0	0	0.0	0.0	0	0	0	0	0	0	0	0	0	0	0	0	0	1	0	0
NFL TO	TALS	10	0	4	3	1	0	0	0.0	0.0	0	0	0	0	0	0	0	0	0	0	0	0	0	1	0	0

JORDAN MILLER'S SINGLE-GAME HIGHS: DEFENSIVE

Total Tackles 2 vs. Carolina Panthers, Dec 08, 2019 1 at New Orleans Saints, Nov 10, 2019 1 vs. Los Angeles Rams, Oct 20, 2019 Special Teams Fumble Recoveries 1 at Houston Texans, Oct 06, 2019

	JORDA	и Міі	LLER'S	20	119	GXC	RE	GU	ILAI	R S	ΕA	SC	IN	5	ΓAΊ	ris'	TIC	S	(F	AL	CO	IN	S)	
				TA	4CKLI	S			INT	ERCE	PTI	ONS	5	FU	MBL	ES		ST			MIS	C		
DATE	OPPONENT	P/S	TK S A	SK `	YDS T	TFL Y	'DS C)BH	NO Y	/DS	LG	TD	PD	FF	FR Y	′DS	TK S	Α	FF	FR	S	Α	W/L	SCORE
09/08	at Vikings								ONI	NAC	TIV	E LIS	Τ										L	12-28
09/15	Eagles								- 1	INAC	TIV	Έ											W	24-20
09/22	at Colts								- 1	INAC	TIV	Έ											L	24-27
09/29	Titans								- 1	INAC	TIV	Έ											L	10-24
10/06	at Texans	Р	0000	0.0	0.0	0	0	0	0	0	0	0	0	0	0	0	0 0	0	0	1	0	0	L	32-53
10/13	at Cardinals	Р	0000	0.0	0.0	0	0	0	0	0	0	0	0	0	0	0	0 0	0	0	0	0	0	L	33-34
10/20	Rams	Р	1100	0.0	0.0	0	0	0	0	0	0	0	0	0	0	0	0 0	0	0	0	0	0	L	10-37
10/27	Seahawks	Р	0000	0.0	0.0	0	0	0	0	0	0	0	0	0	0	0	0 0	0	0	0	0	0	L	20-27
11/10	at Saints	P	1100	0.0	0.0	0	0	0	0	0	0	0	0	0	0	0	0 0	0	0	0	0	0	W	26-9
11/17	at Panthers	Р	0000	0.0	0.0	0	0	0	0	0	0	0	0	0	0	0	0 0	0	0	0	0	0	W	29-3
11/24	Buccaneers	Р	0000	0.0	0.0	0	0	0	0	0	0	0	0	0	0	0	0 0	0	0	0	0	0	L	22-35
11/28	Saints	Р	0000	0.0	0.0	0	0	0	0	0	0	0	0	0	0	0	0 0	0	0	0	0	0	L	18-26
12/08	Panthers	Р	2 1 1 (0.0	0.0	0	0	0	0	0	0	0	0	0	0	0	0 0	0	0	0	0	0	W	40-20
12/15	at 49ers	P	0000	0.0	0.0	0	0	0	0	0	0	0	0	0	0	0	0 0	0	0	0	0	0	W	29-22
12/22	Jaguars								- 1	INAC	TIV	Έ											W	24-12
12/29	at Buccaneers							RE	SERV	E/LE	AG	UE S	USI	P.									W	28-22+
2019 T	OTALS	10-0	4 3 1 0	0.0	0.0	0	0	0	0	0	0	0	0	0	0	0	0 0	0	0	1	0	0	7-9	

^{+ -} Overtime

- » Has totaled 234 tackles (165 solo) with one interception, eight forced fumbles, three fumble recoveries and 15 passes defensed in three seasons.
- » Recorded 14 tackles (11 solo) in three games in 2019 before spending the remainder of the season on injured reserve.
- » Missed the 2018 season after tearing his ACL during opening game at Philadelphia E
- In 2017, recorded 113 tackles (81 solo) with three forced fumbles, four tackles for loss, two fumble recoveries, one interception and five passes defensed.
- » Named to his first Pro Bowl in 2017, replacing Malcolm Jenkins. Collared 13 tackles (11 solo) with one pass defense, one fumble recovery, and one tackle for loss in two postseason games.
- » Recorded his first career interception in a Week 17 win over the Carolina Panthers, picking off QB Cam Newton.
- Started all 14 games in which he played. His 105 total tackles (72 solo) ranked second to fellow rookie Deion Jones for the team lead. Ranked second to Jones in tackles among all rookies. Also added two tackles for loss, five forced fumbles, one fumble recovery and seven passes defensed.
- His five forced fumbles were the most by a defensive back since Dwight Lowery had five in 2008.
- » Made his playoff debut with a team-high nine tackles (eight solo) in Atlanta's Divisional Round win over Seattle.

- Started 19 of the 34 games he played in during his three years as a Gator. During his first year as a starter in 2014, he racked up 45 total tackles and three interceptions, which was the second-highest total on the team. Two of those interceptions that season came against the University of Kentucky, which became a new career-high for most interceptions in a game.
- » Played in 12 games and started 11 times at safety as a senior in 2015. Finished third on the team with 96 total tackles, including a team-high 51 solo tackles. Had 3.5 tackles-for-loss and 2.0 sacks on the year.Posted a careerhigh 14 tackles against Tennessee and at LSU. Led the team in tackles five times on the season.
- » Played in 10 games, starting eight times at safety in 2014. Totaled 45 tackles on the season and ranked second with three interceptions. Earned Honorable Mention CFPA Defensive Back of the Week honors after his performance at Alabama, leading the team with 10 tackles while forcing a fumble and returning a fumble 49 yards for a touchdown. Also led the team in tackles against Missouri (10 tackles) and East Carolina (8). Named to the SEC Academic Honor Roll.
- » Played in all 12 games as a true freshman in 2013. Was a key member on special teams who tied for the team lead with five special teams tackles. Also saw time as a backup at safety.
- » Joined Florida teammate Vernon Hargreaves III to become the second set of SEC defensive backs from the same school to be selected during the first round of the NFL Draft.

PERSONAL

» Attended South Sumter High School in Bushnell, Florida.

COLLEGE

TRANSACTIONS

- Selected by the Falcons in the first round (17th overall) of the 2016 NFL Draft.
- » Placed on Injured Reserve on September 10, 2018.

		KEANU	I NEA	L'S	NF	L A	REG	ULA	R S	SEA	SON	DI	EFEI	IS I	VE	S	ΓA	TIS	STIC	S						
							TA	CKLES	5			IN	ITERC	EPT	ION	S	FU	JME	LES			ST			MI:	SC
DATE	TEAM	GP	GS	TK	S	Α	TFL	YDS	SK	YDS	QBH	NO	YDS	LG	TD	PD	FF	FR	YDS	ΤK	S	Α	FF	FR	S	Α
2019	Falcons	3	3	14	11	3	0	0	0.0	0.0	1	0	0	0	0	0	0	0	0	0	0	0	0	0	0	0
2018	Falcons	1	1	2	1	1	0	0	0.0	0.0	0	0	0	0	0	0	0	0	0	0	0	0	0	0	0	0
2017	Falcons	16	16	113	81	32	4	7	0.0	0.0	0	1	19	19	0	6	3	2	0	3	2	1	0	0	0	0
2016	Falcons	14	14	105	72	33	2	2	0.0	0.0	0	0	0	0	0	9	5	1	0	- 1	0	1	0	0	0	0
NFL TO	TALS	34	34	234	165	69	6	9	0.0	0.0	1	1	19	19	0	15	8	3	0	4	2	2	0	0	0	0

		KEAN	IU NI	EAI	L'S	N	FL	POS	its	EAS	ON	DE	FEN!	SIV	E S	6T <i>I</i>	۱TI	S 1	rics	i						
							T	ACKLI	ES			I۱	ITERC	EPT	ION:	S	FU	ME	LES			ST			MIS	SC
DATE	TEAM	GP	GS	ΤK	S	Α	TFL	YDS	SK	YDS	QBH	NO	YDS	LG	TD	PD	FF	FR	YDS	ΤK	S	Α	FF	FR	S	Α
2017	Falcons	2	2	13	11	2	1	1	0.0	0.0	0	0	0	0	0	1	0	1	0	1	0	1	0	0	0	О
2016	Falcons	3	3	28	22	6	0	0	0.0	0.0	1	0	0	0	0	0	0	0	0	2	2	0	0	0	0	0
NFL TO	TALS	5	5	41	33	8	1	1	0.0	0.0	1	0	0	0	0	1	0	1	0	3	2	1	0	0	0	0

KEANU NEAL'S SINGLE-GAME HIGHS: DEFENSIVE

Total Tackles 11 at Seattle Seahawks, Oct 16, 2016 10 at New Orleans Saints, Dec 24, 2017

10 at New England Patriots, Oct 22, 2017 ...1 more at 10. 2 vs. Tampa Bay Buccaneers, Nov 26, 2017

2 vs. New Orleans Saints, Jan 01, 2017 ...1 more at 2.

Passes Defensed

Forced Fumbles 2 at Carolina Panthers, Nov 05, 2017

1 at Tampa Bay Buccaneers, Dec 18, 2017 1 vs. New Orleans Saints, Jan 01, 2017 ...4 more at 1.

Fumble Recoveries 1 at Tampa Bay Buccaneers, Dec 18, 2017 1 at Carolina Panthers, Nov 05, 2017

...1 more at 1.

Tackles For Loss 2 at New Orleans Saints, Dec 24, 2017

> 1 vs. Carolina Panthers, Dec 31, 2017 1 vs. Green Bay Packers, Sep 17, 2017

...2 more at 1.

1 vs. Carolina Panthers, Dec 31, 2017 Interceptions Interception Return Yards 19 vs. Carolina Panthers, Dec 31, 2017 Special Teams Tackles 1 vs. Carolina Panthers, Dec 31, 2017

1 at Tampa Bay Buccaneers, Dec 18, 2017

...2 more at 1.

KEANU NEAL'S SINGLE-GAME HIGHS - POSTSEASON: DEFENSIVE

Total Tackles 13 vs. New England Patriots, Feb 05, 2017

9 vs. Seattle Seahawks, Jan 14, 2017 7 at Los Angeles Rams, Jan 06, 2018

Passes Defensed 1 at Los Angeles Rams, Jan 06, 2018 Fumble Recoveries 1 at Philadelphia Eagles, Jan 13, 2018 Tackles For Loss 1 at Philadelphia Eagles, Jan 13, 2018 Special Teams Tackles 2 vs. Seattle Seahawks, Jan 14, 2017

1 at Los Angeles Rams, Jan 06, 2018

	KEAN	IU NE	AL'	' S	201	9 G	KG	REG	UL	AR	SE	150	N	S	TA	TI	STI	CS	(A	LC	0 N	IS]		
					Т	ACKL	ES			INT	ERCE	PTIC	NS		FUI	MBL	.ES		S	Γ		MI:	SC		
DATE	OPPONENT	P/S	ΤK	S	A SK	YDS	TFL `	YDS (QBH	NO	YDS	LG T	D F	PD	FF	FR \	/DS	ΤK	S A	FF	FR	S	Α	W/L	SCORE
09/08	at Vikings	S	1	1	0.0	0.0	0	0	1	0	0	0	0	0	0	0	0	0	0 0	0	0	0	0	L	12-28
09/15	Eagles	S	9	8	1 0.0	0.0	0	0	0	0	0	0	0	0	0	0	0	0	0 0	0	0	0	0	W	24-20
09/22	at Colts	S	4	2	2 0.0	0.0	0	0	0	0	0	0	0	0	0	0	0	0	0 0	0	0	0	0	L	24-27
09/29	Titans									INJU	JRED	RESE	RV	Ε										L	10-24
10/06	at Texans									INJU	JRED	RESE	RV	Ε										L	32-53
10/13	at Cardinals									INJU	JRED	RESE	RV	Ε										L	33-34
10/20	Rams									INJU	JRED	RESE	RV	Ε										L	10-37
10/27	Seahawks									INJU	JRED	RESE	RV	Ε										L	20-27
11/10	at Saints									INJU	JRED	RESE	RV	Ε										W	26-9
11/17	at Panthers									INJU	JRED	RESE	RV	Ε										W	29-3
11/24	Buccaneers									INJU	JRED	RESE	RV	Ε										L	22-35
11/28	Saints									INJU	JRED	RESE	RV	Ε										L	18-26
12/08	Panthers									INJU	JRED	RESE	RV	E										W	40-20
12/15	at 49ers									INJU	JRED	RESE	RV	Ε										W	29-22
12/22	Jaguars									INJU	JRED	RESE	RV	E										W	24-12
12/29	at Buccaneers									INJU	JRED	RESE	RV	Ε										W	28-22+
2019 T	OTALS	3-3	14	11	3 0.0	0.0	0	0	1	0	0	0	0	0	0	0	0	0	0 0	0	0	0	0	7-9	
+ - Overt	ime																								

	KEAN	U NE	AL'S	5 2	201	8 G	XG	RE	GUL	.AR	SE	ASO	N S	TA	TIS	H	CS	(F	ΑL	.C(DN	S)		
					T	ACKL	ES			INT	ERC	PTION	٧S	FUN	ИBLE	S		ST			MIS	C		
DATE	OPPONENT	P/S	TK S	A	SK	YDS	TFL '	YDS	QBH	NO '	YDS	LG TD	PD	FF F	RY	DS .	TK S	A	FF	FR	S	Α	W/L	SCORE
09/06	at Eagles	S	2 1	1 1	0.0	0.0	0	0	0	0	0	0 0	0	0	0	0	0 0	0 (0	0	0	0	L	12-18
09/16	Panthers									INJU	JRED	RESER	RVE										W	31-24
09/23	Saints									INJU	JRED	RESER	RVE.										L	37-43+
09/30	Bengals									INJU	JRED	RESER	RVE										L	36-37
10/07	at Steelers									INJU	JRED	RESER	RVE										L	17-41
10/14	Buccaneers									INJU	JRED	RESER	RVE.										W	34-29
10/22	Giants									INJU	JRED	RESER	RVE										W	23-20
11/04	at Washington									INJU	JRED	RESER	RVE										W	38-14
11/11	at Browns									INJU	JRED	RESER	RVE.										L	16-28
11/18	Cowboys									INJU	JRED	RESER	RVE										L	19-22
11/22	at Saints									INJU	JRED	RESER	RVE										L	17-31
12/02	Ravens									INJU	JRED	RESER	RVE.										L	16-26
12/09	at Packers									INJU	JRED	RESER	RVE										L	20-34
12/16	Cardinals									INJU	JRED	RESER	RVE.										W	40-14
12/23	at Panthers									INJU	JRED	RESER	RVE.										W	24-10
12/30	at Buccaneers									INJU	JRED	RESER	RVE										W	34-32
2018 T	OTALS	1-1	2 1	1 1	0.0	0.0	0	0	0	0	0	0 0	0	0	0	0	0 0	0	0	0	0	0	7-9	

^{+ -} Overtime

	VEA	NU NE	A I '	e	2017	CV	·C	DEC	111 /	\D 6	: = /	er	IM	e.	r A	TIE		ce (i	Α.		пы	e1		
	KEA	AD ME	AL	=				11-10	UL											-0		_		
					TA	ACKLE	ES			INT	ERCI	PTI	ON	S	FU	MBLE	S	S	T		MIS	C		
DATE	OPPONENT	P/S	TK	S	A SK	YDS	TFL	YDS	QBH	NO)	YDS	LG	TD	PD	FF	FR YI	DS	TK S A	\ FF	FR	S	Α	W/L	SCORE
09/10	at Bears	S	5	4	1 0.0	0.0	0	0	0	0	0	0	0	0	0	0	0	000	0 (0	0	0	W	23-17
09/17	Packers	S	7	5	2 0.0	0.0	1	2	0	0	0	0	0	0	0	0	0	000	0 (0	0	0	W	34-23
09/24	at Lions	S	5	4	1 0.0	0.0	0	0	0	0	0	0	0	0	0	0	0	000	0 (0	0	0	W	30-26
10/01	Bills	S	7	4	3 0.0	0.0	0	0	0	0	0	0	0	1	0	0	0	000	0 (0	0	0	L	17-23
10/15	Dolphins	S	8	7	1 0.0	0.0	0	0	0	0	0	0	0	0	0	0	0	000	0 (0	0	0	L	17-20
10/22	at Patriots	S	10	6	4 0.0	0.0	0	0	0	0	0	0	0	1	0	0	0	000	0 (0	0	0	L	7-23
10/29	at Jets	S	9	8	1 0.0	0.0	0	0	0	0	0	0	0	0	0	0	0	000	0 (0	0	0	W	25-20
11/05	at Panthers	S	8	6	2 0.0	0.0	0	0	0	0	0	0	0	0	2	1	0	000	0 (0	0	0	L	17-20
11/12	Cowboys	S	6	5	1 0.0	0.0	0	0	0	0	0	0	0	0	0	0	0	000	0 (0	0	0	W	27-7

0 0

0 0 0 0

0 2 0 0

9-14 12/03 Vikings S 9 5 4 0.0 0.0 Ω Ω Ω Ω 0 0 Ω 0 0 0 Ω 1010000 L S 0 0 0 00000 W 20-17 12/07 Saints 4 2 2 0.0 0.0 0 0 0 0 0 0 0 ς \٨/ 24-21 12/18 at Buccaneers 4 3 10.0 0.0 0 0 0 0 0 0 0 0 1 1 0 1100000 10 8 2 0.0 0.0 0 0 0 0 13-23 12/24 at Saints S 2 3 0 1 0 0 0 000000 L 12/31 Panthers S 4 3 10.0 0.0 0 19 19 0 1 0 0 1100000 22-10 2017 TOTALS 16-16 113 81 32 0.0 0.0 4 7 0 3 2 1 0 0 0 0 10-6 0 1 19 19 0 6 3 2

9 5 4 0.0 0.0

8 6 2 0.0 0.0 0

0 0 0 0 0 0

> 0 0 0

S

	KI	EANU	NE <i>F</i>	\L'	5 2	017	G)	(G I	POS	TSI	EAS	0 N	I S'	TΑ	TI	ST	ICS	(F	ΑL	.cc	IN	S)			
					T.	ACKL	.ES			IN'	TERC	EPT	ONS	5	FU	MBL	.ES		ST			MIS	С		
DATE	OPPONENT	P/S	TK	S A	SK	YDS	TFL	YDS	QBH	NO	YDS	LG	TD I	PD	FF	FR `	YDS	TK S	Α	FF	FR	S	Α	W/L	SCORE
01/06	at Rams	S	7	6	0.0	0.0	0	0	0	0	0	0	0	1	0	0	0	1 0	1	0	0	0	0	W	26-13
01/13	at Eagles	S	6	5	0.0	0.0	1	1	0	0	0	0	0	0	0	1	0	0 0	0	0	0	0	0	L	10-15
2017 To	OTALS	2-2	13 1	11 2	0.0	0.0	1	1	0	0	0	0	0	1	0	1	0	1 0	1	0	0	0	0	1-1	

W

W

0 0000000

0 000000

34-31

34-20

11/20 at Seahawks

11/26 Buccaneers S

- Has seen action in 41 games, recording 45 tackles (32 solo), four passes defensed and two tackles for loss.
- Registered four special teams tackles in 15 games in 2019.
- Played in 12 games in 2018. Posted 41 tackles (29 solo), four passes defensed and two tackles for loss, while adding three special teams tackles.
- Was active for the Falcons in Super Bowl LI.

COLLEGE

- Played in 42 games for the Owls, recording 150 tackles (87 solo), five interceptions, 12 passes defensed and two forced fumbles.
- Tallied a team-high 10 tackles his senior year against Tulsa. Named the team's 2015 Student-Athlete of the

PERSONAL

- » Played for Ed Volz at Braden River High School.
- » Majored in mechanical engineering.
- Son of Latanya Neasman and was born in Sarasota, Fl.

IN THE COMMUNITY

Giving Back

- » Last year, Neasman served as a celebrity chef at a March of Dimes fundraiser at the College Football Hall of Fame and participated in First Down for Fighters, an event to honor cancer survivors and fighters for their battle and all they do to give back to their community.
- » As part of the Falcons' Hometown Huddle in 2019, Neasman visited Children's Healthcare of Atlanta at Egleston. Players made room to room visits to pediatric cancer patients and their families.
- » Prior to a Week 7 game against the Cardinals in 2019, Neasman and a group of teammates visited Luke Air Force Base in Arizona where players participated in military simulations on base and took part in a meet and greet with service members.

TRANSACTIONS

- » Signed by the Atlanta Falcons as an undrafted free agent on May 5, 2016.
- Signed by the New Orleans Saints on May 31, 2018. Later was waived on September 1, 2018.
- Signed by the Falcons on September 25, 2018.
- » Re-signed by the Falcons on March 3, 2020.

	SH	ARROD	NEAS	M	AN'	' S	NFI	L RE	GU	LAR	SE	ASI	DN I	DEF	EN	SI	VE	5 1	AT	ST	10	:5				
							T	ACKLE	S			١N	ITERC	EPT	ION:	S	FU	IMB	LES			ST			MIS	5C
DATE	TEAM	GP	GS	TK	S	Α	TFL	YDS	SK	YDS	QBH	NO	YDS	LG	TD	PD	FF	FR	YDS	ΤK	S	Α	FF	FR	S	Α
2019	Falcons	15	0	0	0	0	0	0	0.0	0.0	0	0	0	0	0	0	0	0	0	4	2	2	0	1	0	0
2018	Falcons	12	0	41	29	12	2	2	0.0	0.0	0	0	0	0	0	4	0	0	0	3	2	1	0	0	0	0
							Wei	nt fror	n Ne	w Orl	eans to	Atl	anta.													
2018	Saints	0	0	0	0	0	0	0	0.0	0.0	0	0	0	0	0	0	0	0	0	0	0	0	0	0	0	0
2018	TOTAL	12	0	41	29	12	2	2	0.0	0.0	0	0	0	0	0	4	0	0	0	3	2	-1	0	0	0	0
2017	Falcons	11	0	1	1	0	0	0	0.0	0.0	0	0	0	0	0	0	0	0	0	1	1	0	0	0	0	0
2016	Falcons	3	0	3	2	1	0	0	0.0	0.0	0	0	0	0	0	0	0	0	0	0	0	0	0	0	0	0
NFL TO	TALS	41	0	45	32	13	2	2	0.0	0.0	0	0	0	0	0	4	0	0	0	8	5	3	0	1	0	0

		SHARRO	ID NE	AS	M	Al	V'5	NFL	PC	IST!	SEAS	50N	I DE	FE	NS	IVE	5	TA	TIS	TIC	S					
							Т	ACKL	ES			١N	NTERC	EPT	ION:	5	FL	JMB	LES			ST			MI	ISC
DATE	TEAM	GP	GS	TK	S	Α	TFL	YDS	SK	YDS	QBH	NO	YDS	LG	TD	PD	FF	FR	YDS	TK	S	Α	FF	FR	S	Α
2017	Falcons	2	0	0	0	0	0	0	0.0	0.0	0	0	0	0	0	0	0	0	0	0	0	0	0	0	0	0
2016	Falcons	3	0	0	0	0	0	0	0.0	0.0	0	0	0	0	0	0	0	0	0	1	1	0	0	0	0	0
NFL TO	OTALS	5	0	0	0	0	0	0	0.0	0.0	0	0	0	0	0	0	0	0	0	1	1	0	0	0	0	0

SHARROD NEASMAN'S SINGLE-GAME HIGHS: DEFENSIVE

Special Teams Tackles

Total Tackles 11 at Carolina Panthers, Dec 23, 2018 6 vs. Arizona Cardinals, Dec 16, 2018

6 vs. Baltimore Ravens, Dec 02, 2018

Passes Defensed 2 at Washington Redskins, Nov 04, 2018

1 at Tampa Bay Buccaneers, Dec 30, 2018

1 at New Orleans Saints, Nov 22, 2018 Tackles For Loss 1 vs. Arizona Cardinals, Dec 16, 2018

1 at Green Bay Packers, Dec 09, 2018

2 at Carolina Panthers, Nov 17, 2019 1 at Arizona Cardinals, Oct 13, 2019

1 at Minnesota Vikings, Sep 08, 2019 ...4 more at 1.

Special Teams Fumble Recoveries 1 vs. Philadelphia Eagles, Sep 15, 2019

SHARROD NEASMAN'S SINGLE-GAME HIGHS - POSTSEASON: DEFENSIVE

Special Teams Tackles

1 vs. New England Patriots, Feb 05, 2017

				10			- 27/0												. ,	7		-		
	SHARROD	NEA	SMAN	'5	201	<u>.</u>	5XG	HE	601	.AH	5	EΑ	51	1M	51	ΑI	15111	Η:	į	34	1 L	Н	JN5	
				T.	ACKL	ES			INT	ERCE	PTI	ON:	S	FU	MBL	S	S	T		ı	MIS	C		
DATE	OPPONENT	P/S	TK S A	SK	YDS T	ΓFL	YDS	QBH	NO ,	/DS	LG :	TD	PD	FF	FR Y	DS	TK S /	\ F	FF	R	S	Α	W/L	SCORE
09/08	at Vikings	P	000	0.0	0.0	0	0	0	0	0	0	0	0	0	0	0	1 1 () (0	О	0	0	L	12-28
09/15	Eagles	Р	000	0.0	0.0	0	0	0	0	0	0	0	0	0	0	0	000) (0	1	0	0	W	24-20
09/22	at Colts	Р	000	0.0	0.0	0	0	0	0	0	0	0	0	0	0	0	000) (0	О	0	0	L	24-27
09/29	Titans	Р	000	0.0	0.0	0	0	0	0	0	0	0	0	0	0	0	000) (0	О	0	0	L	10-24
10/06	at Texans	Р	000	0.0	0.0	0	0	0	0	0	0	0	0	0	0	0	000) (0	О	0	0	L	32-53
10/13	at Cardinals	Р	000	0.0	0.0	0	0	0	0	0	0	0	0	0	0	0	1 1 () (0	О	0	0	L	33-34
10/20	Rams	Р	000	0.0	0.0	0	0	0	0	0	0	0	0	0	0	0	000) (0	О	0	0	L	10-37
10/27	Seahawks	Р	000	0.0	0.0	0	0	0	0	0	0	0	0	0	0	0	000) (0	О	0	0	L	20-27
11/10	at Saints	P	000	0.0	0.0	0	0	0	0	0	0	0	0	0	0	0	000) (0	О	0	0	W	26-9
11/17	at Panthers	Р	000	0.0	0.0	0	0	0	0	0	0	0	0	0	0	0	20	2 (0	О	0	0	W	29-3
11/24	Buccaneers	Р	000	0.0	0.0	0	0	0	0	0	0	0	0	0	0	0	000) (0	О	0	0	L	22-35
11/28	Saints	Р	000	0.0	0.0	0	0	0	0	0	0	0	0	0	0	0	000) (0	О	0	0	L	18-26
12/08	Panthers									INAC	TIV	Έ											W	40-20
12/15	at 49ers	P	000	0.0	0.0	0	0	0	0	0	0	0	0	0	0	0	000) (0	О	0	0	W	29-22
12/22	Jaguars	P	000	0.0	0.0	0	0	0	0	0	0	0	0	0	0	0	000) (0	О	0	0	W	24-12
12/29	at Buccaneers	Р	000	0.0	0.0	0	0	0	0	0	0	0	0	0	0	0	000) (0	О	0	0	W	28-22+
2019 T	OTALS	15-0	000	0.0	0.0	0	0	0	0	0	0	0	0	0	0	0	4 2 :	2 (0	1	0	0	7-9	

^{+ -} Overtime

+ - Overtime

SH	ARROD NE	ASM <i>E</i>	N'	5	2018	GX	G A	EGU	ILA	R S	EA	SO	IN	51	Αī	risti	C!	i (S	All	NT	5/	F	ALC	DNS)
					TA	ACKLE	S			INT	ERCE	EPTI	ON:	S	FU	MBLES		ST			MIS	SC		
DATE	OPPONENT	P/S	TK	S	A SK	YDS ⁻	TFL '	YDS C	QBH	NO Y	/DS	LG	TD	PD	FF	FR YDS	TI	< S A	FF	FR	S	Α	W/L	SCORE
09/23	at Falcons									DID	NO	T PL	ΑY										W	43-37+
								٧	Vent	from	Sair	ı ts t	o Fa	lco	ns.									
09/30	Bengals									IN	VAC.	TIVE	Ξ										L	36-37
10/07	at Steelers	Р	0	0	0.0	0.0	0	0	0	0	0	0	0	0	0	0 0	(0 0	0	0	0	0	L	17-41
10/14	Buccaneers	Р	0	0	0.0	0.0	0	0	0	0	0	0	0	0	0	0 0	(0 0	0	0	0	0	W	34-29
10/22	Giants	Р	3	3	0.0	0.0	0	0	0	0	0	0	0	0	0	0 0)	1 1 0	0	0	0	0	W	23-20
11/04	at Washington	Р	4	3	1 0.0	0.0	0	0	0	0	0	0	0	2	0	0 0	(0 0	0	0	0	0	W	38-14
11/11	at Browns	Р	1	1	0.0	0.0	0	0	0	0	0	0	0	0	0	0 0)	1 1 0	0	0	0	0	L	16-28
11/18	Cowboys	Р	3	1	2 0.0	0.0	0	0	0	0	0	0	0	0	0	0 0	(0 0	0	0	0	0	L	19-22
11/22	at Saints	Р	2	2	0.0	0.0	0	0	0	0	0	0	0	1	0	0 0	(0 0	0	0	0	0	L	17-31
12/02	Ravens	Р	6	5	1 0.0	0.0	0	0	0	0	0	0	0	0	0	0 0	(0 0	0	0	0	0	L	16-26
12/09	at Packers	Р	3	2	1 0.0	0.0	1	1	0	0	0	0	0	0	0	0 0	(0 0	0	0	0	0	L	20-34
12/16	Cardinals	Р	6	5	1 0.0	0.0	- 1	1	0	0	0	0	0	0	0	0 0	(0 0 0	0	0	0	0	W	40-14
12/23	at Panthers	Р	11	5	6 0.0	0.0	0	0	0	0	0	0	0	0	0	0 0	(0 0	0	0	0	0	W	24-10
12/30	at Buccaneers	Р	2	2	0.0	0.0	0	0	0	0	0	0	0	1	0	0 0)	101	0	0	0	0	W	34-32
2019 T	OTALS	12-0	41	20	12 0 0	0.0	2	2	\sim	_			Λ	4	Λ	Λ (2 2 1	_	\sim	^	\sim	7-7	

SHARROD NEASMAN'S 2017 GXG REGULAR SEASON STATISTICS (FALCONS)

				TACK	LES			INT	ΓERC	PTI	ON:	S	FU	MBLE	S	ST			MIS	C		
DATE	OPPONENT	P/S	TK S A S	K YDS	TFL	YDS	QBH	NO	YDS	LG	TD	PD	FF	FR YI	os	TK S A	FF	FR	S	Α	W/L	SCORE
09/10	at Bears								INAC	TIV	Έ										W	23-17
09/17	Packers								INAC	TIV	Έ										W	34-23
09/24	at Lions	Р	0000	0.0	0	0	0	0	0	0	0	0	0	0	0	1 1 0	0	0	0	0	W	30-26
10/01	Bills	Р	1100	0.0	0	0	0	0	0	0	0	0	0	0	0	000	0	0	0	0	L	17-23
10/15	Dolphins	Р	0000	.0 0.0	0	0	0	0	0	0	0	0	0	0	0	000	0	0	0	0	L	17-20
10/22	at Patriots							ON	INAC	TIV	E LIS	ST									L	7-23
10/29	at Jets	Р	0000	.0 0.0	0	0	0	0	0	0	0	0	0	0	0	000	0	0	0	0	W	25-20
11/05	at Panthers	Р	0000	0.0	0	0	0	0	0	0	0	0	0	0	0	0 0 0	0	0	0	0	L	17-20
11/12	Cowboys								INAC	TIV	Έ										W	27-7
11/20	at Seahawks								INAC	TIV	Έ										W	34-31
11/26	Buccaneers	Р	0000	0.0	0	0	0	0	0	0	0	0	0	0	0	000	0	0	0	0	W	34-20
12/03	Vikings	P	0000	0.0	0	0	0	0	0	0	0	0	0	0	0	0 0 0	0	0	0	0	L	9-14
12/07	Saints	Р	0000	0.0	0	0	0	0	0	0	0	0	0	0	0	0 0 0	0	0	0	0	W	20-17
12/18	at Buccaneers	Р	0000	0.0	0	0	0	0	0	0	0	0	0	0	0	000	0	0	0	0	W	24-21
12/24	at Saints	Р	0000	0.0	0	0	0	0	0	0	0	0	0	0	0	0 0 0	0	0	0	0	L	13-23
12/31	Panthers	Р	0000	.0 0.0	0	0	0	0	0	0	0	0	0	0	0	0 0 0	0	0	0	0	W	22-10
2017 T	OTALS	11-0	1100	.0 0.0	0	0	0	0	0	0	0	0	0	0	0	1 1 0	0	0	0	0	10-6	

SHARROD NEASMAN'S 2017 GXG POSTSEASON STATISTICS (FALCONS)

								-		_					-					٠.,				_,	
					TA	CKL	ES			IN	TERC	EPTI	ON:	S	FU	MB	LES		ST	•		MIS	SC.		
DATE	OPPONENT	P/S	TK S	Α :	SK Y	'DS	TFL	YDS	QBH	NO	YDS	LG	TD	PD	FF	FR	YDS	ΤK	S A	FF	FR	S	Α	W/L	SCORE
01/06	at Rams	Р	0 0	0 0	.0 (0.0	0	0	0	0	0	0	0	0	0	0	0	0	0 0	0	0	0	0	W	26-13
01/13	at Eagles	P	0 0	0 0	0.0	0.0	0	0	0	0	0	0	0	0	0	0	0	0	0 0	0	0	0	0	L	10-15
2017 T	OTALS	2-0	0 0	0 0	0.0	0.0	0	0	0	0	0	0	0	0	0	0	0	0	0 0	0	0	0	0	1-1	

CARFER

- Has seen action in 30 games with 18 starts. Has recorded 80 tackles (65 solo), one interception, one forced fumble, one quarterback hit and 18 passes defensed
- Recorded career highs in tackles (61), passes defensed (11) and interceptions (one) in 16 games in 2019.
- Registered 19 tackles (16 solo) and seven passes defensed in 14 games as a rookie in 2018.

COLLEGE

- The ninth player in the University of Colorado's history to declare for the NFL draft after his junior season, Oliver recorded 82 total tackles, 32 passes defensed - 10th most in school history - and three interceptions.
- » In 2017, earned first-team All-Pac-12 honors after playing and starting in 10 games and recording 26 total tackles, two interceptions, and 13 passes defensed
- Played in all 13 games as a sophomore -starting two, at Oregon and versus Utah - in addition to starting in the Alamo Bowl. Was a mainstay in the secondary playing 440 snaps at cornerback, Named the team's Bill McCartney Award recipient, honoring a player for special teams' achievement. Recorded 25 tackles on the year. broke up 13 passes to tie for third on the team, and recorded eight third-down stops.
- » Saw action in all 13 games during his freshman season in Boulder, including three starts. Recorded 19 tackles (16 solo), with six passes defensed, and five third-down stops.

PERSONAL

- Competed for two seasons in the decathlon on CU's outdoor track team, and was a two-time All-Pac-12 performer in the event. As a sophomore (2017), he finished fourth at the Pac-12 Championships with 7,394 points (just 136 out of the lead), and he won the 100meter (10.82) and 400-meter (48.15) dashes as well as the long jump (24-1) while placing second in the 110hurdles (14.36) and the shot put (42-2) and third in the discus (121-7).
- » As a sophomore in the California Invitational, he had posted the highest score by a CU decathlete in 43 years in rolling up 7,331 points - finishing third - until topping it at the Pac-12 multis with 7,394.
- » His father, Muhammad, played cornerback at the University of Oregon and was a world-class decathlete and an NCAA track All-American. He was selected in the ninth round of the 1992 NFL Draft by the Denver Broncos and played five seasons in the league with five teams (Denver, Green Bay, Kansas City, Miami, and Washington).
- » His uncle, Damon Mays, was a wide receiver at Missouri played in the NFL with Houston and Washington.
- » Earned first-team All-State and All-Section honors as a senior at Brophy Prep, when he also garnered All-Arizona Super Top 25 honors and was ranked as the No. 19 overall prospect in the state of Arizona (Scout.com; No. 24 by the Arizona Republic). Blocked an incredible nine kicks (field goals or extra points) during his high school career.
- Majoring in Strategic Communication with a minor in Business at Colorado.

IN THE COMMUNITY

Giving Back

- In 2018, Oliver spent his first year with the club part of the Atlanta Falcons rookie club where they visited schools and hospitals to visit individuals within the community on 'Giving Tuesdays.
- » Last year, Oliver participated in Fashion Play with Big Brothers Big Sisters of Metro Atlanta where Falcons players walked in a fashion show with BBBS pairs to help raise money for the local chapter.
- In 2019, Oliver also participated in a police ride-along in Atlanta where players were paired with a police officer to get a look at the life of an officer on duty.

TRANSACTIONS

Selected by the Atlanta Falcons in the second round (58th overall) of the 2018 NFL Draft.

		ISAIAH	OLIVI	ER'	S 1	۱F	L R	EGU	LA	R SI	EAS	DN	DEF	EN	SI\	/E	ST	ΑT	IST	IC!	5					
							TA	ACKLE	S			١N	ITERC	EPT	ION:	5	FL	IMB	LES			ST			MI:	SC
DATE	TEAM	GP	GS	ΤK	S	Α	TFL	YDS	SK	YDS	QBH	NO	YDS	LG	TD	PD	FF	FR	YDS	ΤK	S	Α	FF	FR	S	Α
2019	Falcons	16	16	61	49	12	0	0	0.0	0.0	1	0	0	0	0	11	1	0	0	1	1	0	0	0	0	0
2018	Falcons	14	2	19	16	3	0	0	0.0	0.0	0	1	0	0	0	7	0	0	0	4	4	0	0	0	0	0
NFL TC	TALS	30	18	80	65	15	0	0	0.0	0.0	1	1	0	0	0	18	1	0	0	5	5	0	0	0	0	0

ISAIAH OLIVER'S SINGLE-GAME HIGHS: DEFENSIVE

Total Tackles 9 at San Francisco 49ers, Dec 15, 2019 7 at Indianapolis Colts, Sep 22, 2019

6 at New Orleans Saints, Nov 10, 2019 2 more at 6

Passes Defensed 2 vs. Jacksonville Jaguars, Dec 22, 2019 2 at Carolina Panthers, Nov 17, 2019

...4 more at 2.

Forced Fumbles 1 at Houston Texans, Oct 06, 2019

1 at Carolina Panthers, Dec 23, 2018 Interceptions

Special Teams Tackles 2 vs. New Orleans Saints, Sep 23, 2018

1 vs. Philadelphia Eagles, Sep 15, 2019 1 at Carolina Panthers, Dec 23, 2018

1 more at 1

ISAIAH OLIVER'S 2019 GXG REGULAR SEASON STATISTICS (FALCONS)

					TA	ACKLE	S			INT	ERCE	PTI	ON:	S	FU	MBLI	ES	ST			MIS	SC.		
DATE	OPPONENT	P/S	TK	S	A SK	YDS	TFL	YDS (QBH	NO Y	'DS	LG	TD	PD	FF	FR Y	DS	TK S A	FF	FR	S	Α	W/L	SCORE
09/08	at Vikings	S	1	1	0.0	0.0	0	0	0	0	0	0	0	0	0	0	0	000	0	0	0	0	L	12-28
09/15	Eagles	S	5	3	2 0.0	0.0	0	0	0	0	0	0	0	2	0	0	0	1 1 0	0	0	0	0	W	24-20
09/22	at Colts	S	7	6	1 0.0	0.0	0	0	0	0	0	0	0	2	0	0	0	000	0	0	0	0	L	24-27
09/29	Titans	S	2	2	0.0	0.0	0	0	0	0	0	0	0	0	0	0	0	000	0	0	0	0	L	10-24
10/06	at Texans	S	6	4	2 0.0	0.0	0	0	0	0	0	0	0	0	1	0	0	000	0	0	0	0	L	32-53
10/13	at Cardinals	S	6	6	0.0	0.0	0	0	0	0	0	0	0	0	0	0	0	000	0	0	0	0	L	33-34
10/20	Rams	S	4	2	2 0.0	0.0	0	0	0	0	0	0	0	0	0	0	0	000	0	0	0	0	L	10-37
10/27	Seahawks	S	1	1	0.0	0.0	0	0	0	0	0	0	0	2	0	0	0	000	0	0	0	0	L	20-27
11/10	at Saints	S	6	6	0.0	0.0	0	0	1	0	0	0	0	0	0	0	0	000	0	0	0	0	W	26-9
11/17	at Panthers	S	3	2	1 0.0	0.0	0	0	0	0	0	0	0	2	0	0	0	000	0	0	0	0	W	29-3
11/24	Buccaneers	S	2	1	1 0.0	0.0	0	0	0	0	0	0	0	0	0	0	0	000	0	0	0	0	L	22-35
11/28	Saints	S	1	1	0.0	0.0	0	0	0	0	0	0	0	0	0	0	0	000	0	0	0	0	L	18-26
12/08	Panthers	S	3	3	0.0	0.0	0	0	0	0	0	0	0	0	0	0	0	000	0	0	0	0	W	40-20
12/15	at 49ers	S	9	7	2 0.0	0.0	0	0	0	0	0	0	0	0	0	0	0	000	0	0	0	0	W	29-22
12/22	Jaguars	S	3	2	1 0.0	0.0	0	0	0	0	0	0	0	2	0	0	0	000	0	0	0	0	W	24-12
12/29	at Buccaneers	S	2	2	0.0	0.0	0	0	0	0	0	0	0	1	0	0	0	000	0	0	0	0	W	28-22+
2010 T	OTALS	16-16	61	10	12 0 0	0.0	Λ	Λ	1	Λ	Λ	Λ	Λ	11	1	Λ		1 1 0	Λ	Λ	Λ	Λ	7-9	

+ - Overtime

ISAIAH OLIVER'S 2018 GXG REGULAR SEASON STATISTICS (FALCONS)

					T	ACKLE	S			INT	RCE	PTI	ONS	5	FUI	MBLES	5	ST			MIS	SC.		
DATE	OPPONENT	P/S	ΤK	S A	SK	YDS T	ΓFL \	/DS Q	ВН	NO Y	'DS	LG	TD I	PD	FF I	R YC	S	TK S A	FF	FR	S	Α	W/L	SCORE
09/06	at Eagles									11	VAC	TIV	E										L	12-18
09/16	Panthers									11	VAC	TIV	E										W	31-24
09/23	Saints	P	2	2 0	0.0	0.0	0	0	0	0	0	0	0	0	0	0	0	2 2 0	0	0	0	0	L	37-43+
09/30	Bengals	S	4	4 0	0.0	0.0	0	0	0	0	0	0	0	1	0	0	0	0 0 0	0	0	0	0	L	36-37
10/07	at Steelers	P	1	1 0	0.0	0.0	0	0	0	0	0	0	0	1	0	0	0	0 0 0	0	0	0	0	L	17-41
10/14	Buccaneers	P	0	0 0	0.0	0.0	0	0	0	0	0	0	0	0	0	0	0	0 0 0	0	0	0	0	W	34-29
10/22	Giants	P	0	0 0	0.0	0.0	0	0	0	0	0	0	0	0	0	0	0	1 1 0	0	0	0	0	W	23-20
11/04	at Washington	S	4	3 1	0.0	0.0	0	0	0	0	0	0	0	2	0	0	0	0 0 0	0	0	0	0	W	38-14
11/11	at Browns	Р	0	0 0	0.0	0.0	0	0	0	0	0	0	0	0	0	0	0	0 0 0	0	0	0	0	L	16-28
11/18	Cowboys	P	0	0 0	0.0	0.0	0	0	0	0	0	0	0	1	0	0	0	0 0 0	0	0	0	0	L	19-22
11/22	at Saints	Р	1	1 0	0.0	0.0	0	0	0	0	0	0	0	0	0	0	0	0 0 0	0	0	0	0	L	17-31
12/02	Ravens	P	0	0 0	0.0	0.0	0	0	0	0	0	0	0	0	0	0	0	0 0 0	0	0	0	0	L	16-26
12/09	at Packers	P	4	3 1	0.0	0.0	0	0	0	0	0	0	0	1	0	0	0	0 0 0	0	0	0	0	L	20-34
12/16	Cardinals	P	0	0 0	0.0	0.0	0	0	0	0	0	0	0	0	0	0	0	0 0 0	0	0	0	0	W	40-14
12/23	at Panthers	P	2	1 1	0.0	0.0	0	0	0	1	0	0	0	1	0	0	0	1 1 0	0	0	0	0	W	24-10
12/30	at Buccaneers	Р	1	1 0	0.0	0.0	0	0	0	0	0	0	0	0	0	0	0	0 0 0	0	0	0	0	W	34-32
2018 T	OTALS	14-2	19	16 3	0.0	0.0	0	0	0	1	0	0	0	7	0	0	0	4 4 0	0	0	0	0	7-9	

^{+ -} Overtime

- Rushed for 50 yards and four touchdowns on 22 carries as a rookie in 2019. His four touchdowns were tied for the third-most rushing touchdowns by a rookie in franchise history.
- » Recorded a two-yard touchdown on his first career rushing attempt during Week 11 in 2019 against the Carolina Panthers.

COLLEGE

- Named All-ACC Second Team (2018).
- Made starts in all 14 games in 2018 and recorded 1,213 vards and 11 touchdowns on 194 carries
- Ranked second in the ACC in total rushing yards, third in rushing yards per game (86.6 avg.) and yards per carry; Became the sixth player in Pitt history to achieve multiple

- 1,000-yard rushing seasons (2018).
- » Played in all 12 games with eight starts; rushed for 398 yards and five touchdowns on 90 carries and recorded 23 receptions for 194 yards (2017).
- » As a redshirt sophomore, played in all 13 games with two starts; rushed for 127 yards on 33 carries and two touchdowns, while catching two passes for 38 yards.

PERSONAL

- » Attended Canisius in Niagra Falls, N.Y.
- » The top running back prospect in the state of New York in 2014 according to Rivals and 247Sports; two-time New York State Sportswriters Association (NYSSWA) Class AA All-State selection.
- » Finished as the all-time career rushing leader at Canisius with 4,147 yards, a total that ranked third in Monsignor Martin Association (MMA) history.

IN THE COMMUNITY

Giving Back

- » As part of the Falcons' Hometown Huddle in 2019, Ollison painted and helped with landscaping at a Habitat for Humanity Build on the Westside alongside members of the Atlanta Police Department.
- Last year, Ollison served dinner to pediatric cancer patients and their families at the Ronald McDonald House in Atlanta and Packed food for families in need at the Atlanta Community Food Bank.
- At Halloween in 2019, Ollison dressed up in a Halloween costume and surprised patients with room-to-room visits at Children's Healthcare of Atlanta - Egleston.

TRANSACTIONS

Selected by the Atlanta Falcons in the fifth round (152nd overall) of the 2019 NFL Draft.

QADREE OLLISON'S NFL REGULAR SEASON RUSHING/RECEIVING STATISTICS

					RU	SHING				REC	EIVING		
DATE	TEAM	GP	GS	NO.	YDS.	AVG.	LG	TD	NO.	YDS	AVG	LG	TD
2019	Falcons	8	0	22	50	2.3	6	4	1	7	7.0	7	0
NFL TO	OTALS	8	0	22	50	2.3	6	4	1	7	7.0	7	0

QADREE OLLISON'S NFL REGULAR SEASON RETURN STATISTICS

			KICKOF	F RETURNS					PUNT RETU	JRNS		
DATE	TEAM	RET.	YDS.	AVG.	LG	TD	NO.	FC	YDS	AVG	LG	TD
2019	Falcons	0	0	0.0	0	0	0	0	0	0.0	0	0
NFL TO	DTALS	0	0	0.0	0	0	0	0	0	0.0	0	0

QADREE OLLISON'S SINGLE-GAME HIGHS: RUSHING/RECEIVING

Rush Attempts 8 vs. Tampa Bay Buccaneers, Nov 24, 2019 4 at Tampa Bay Buccaneers, Dec 29, 2019 4 vs. Carolina Panthers, Dec 08, 2019

...1 more at 4.

Rushing Yards 20 vs. Tampa Bay Buccaneers, Nov 24, 2019 11 at Carolina Panthers, Nov 17, 2019

9 at Tampa Bay Buccaneers, Dec 29, 2019 Longest Runs 6 vs. Tampa Bay Buccaneers, Nov 24, 2019 6 vs. Tampa Bay Buccaneers, Nov 24, 2019

5 at Tampa Bay Buccaneers, Dec 29, 2019 ...1 more at 5.

Rushing TDs 1 vs. Jacksonville Jaguars, Dec 22, 2019 1 at San Francisco 49ers, Dec 15, 2019

...2 more at 1.

Receptions 1 vs. Tampa Bay Buccaneers, Nov 24, 2019 **Receiving Yards** Longest Receptions

All-purpose yards

Special Teams Tackles 2 vs. Carolina Panthers, Dec 08, 2019

Most TDs

7 vs. Tampa Bay Buccaneers, Nov 24, 2019 7 vs. Tampa Bay Buccaneers, Nov 24, 2019 27 vs. Tampa Bay Buccaneers, Nov 24, 2019

11 at Carolina Panthers, Nov 17, 2019 9 at Tampa Bay Buccaneers, Dec 29, 2019

2 vs. Tampa Bay Buccaneers, Nov 24, 2019 1 vs. Jacksonville Jaguars, Dec 22, 2019 1 at San Francisco 49ers, Dec 15, 2019

...2 more at 1.

QADREE OLLISON'S 2019 GXG REGULAR SEASON STATISTICS (FALCONS)

				RU:	SHING				RECI	EIVING				
DATE	OPPONENT	P/S	NO	YDS	AVG	LG	TD	NO	YDS	AVG	LG	TD	W/L	SCORE
09/08	at Vikings					ON	INACTI	VE LIST					L	12-28
09/15	Eagles						INACT	IVE					W	24-20
09/22	at Colts						INACT	IVE					L	24-27
09/29	Titans						INACT	IVE					L	10-24
10/06	at Texans						INACT	IVE					L	32-53
10/13	at Cardinals						INACT	IVE					L	33-34
10/20	Rams						INACTI	IVE					L	10-37
10/27	Seahawks						INACT	IVE					L	20-27
11/10	at Saints	P	0	0	0.0	0	0	0	0	0.0	0	0	W	26-9
11/17	at Panthers	P	4	11	2.8	3	1	0	0	0.0	0	0	W	29-3
11/24	Buccaneers	P	8	20	2.5	6	1	1	7	7.0	7	0	L	22-35
11/28	Saints	P	0	0	0.0	0	0	0	0	0.0	0	0	L	18-26
12/08	Panthers	P	4	6	1.5	3	0	0	0	0.0	0	0	W	40-20
12/15	at 49ers	P	1	1	1.0	1t	1	0	0	0.0	0	0	W	29-22
12/22	Jaguars	P	1	3	3.0	3t	1	0	0	0.0	0	0	W	24-12
12/29	at Buccaneers	Р	4	9	2.3	5	0	0	0	0.0	0	0	W	28-22+
2019 T	OTALS	8-0	22	50	2.3	6	4		7	7.0	7	0	7-9	

^{+ -} Overtime

CARFER

- Has seen action in 32 games with 10 starts. Recorded 145 tackles (87 solo), two quarterback hits, four tackles for loss, two forced fumbles and one pass defensed.
- Recorded a career-high 56 tackles (32 solo), two tackles for loss and six special teams tackles in 16 games in 2019.
- During rookie campaign (2018), played in 16 games with seven starts, tallying 89 tackles (50 solo), two tackles for loss, two QB hits, one pass defensed and one special teams tackle.
- Started his first game at linebacker against the Pittsburgh Steelers, recording five tackles (two solo).
- Posted a career-high 10 tackles in three consecutive games in 2018 (Weeks 10-12).
- Became the first Falcons rookie since Keanu Neal (2016) to record 89 tackles in a single season - marking the fourth-most tackles by a rookie in Falcons history.

COLLEGE

- Played in 42 total games for the Bulldogs and tallied 271 total tackles, 13.5 tackles for loss, and four interceptions.
- Last season, he was selected to the All-Ivy League second-

- team and won the Robert Gardner Anderson Award after recording 50 total tackles, which was the second highest on the team. Oluokun also recorded three sacks, two forced fumbles, and one interception.
- Made 75 total stops in 2016, earning Ivy League Honor Roll in games against Cornell and Princeton.
- Played in just three games before suffering an injury in 2015. Blocked two FG attempts with eight tackles and two pass breakups.
- Earned second-team All-Ivy League honors after playing in all 10 games and tallying a team-high 79 total tackles (36 solo) with two interceptions, one blocked kick, two pass breakups, and 1.5 tackles for a loss in 2014.
- » Named a second-team All-Ivy League performer after starting all 10 games during his freshman season. Received Yale's Charles Loftus Award for the most valuable freshman, posting 59 tackles, one tackle for loss, and four pass breakups.

PERSONAL

» Named all-league, all-district, and first-team all-state during his senior year at Johns Burroughs High School. Earned eight varsity letters between football and basketball and was a team captain, all-league, and alldistrict in basketball.

IN THE COMMUNITY

Giving Back

- » Last year, Oluokun visited the DeKalb County Jail, taking a tour of the prison and participating in a Know Your Rights Panel led by city leaders.
- In 2019, he served as a celebrity chef at a March of Dimes fundraiser at the College Football Hall of Fame and participated in the 12th Annual Fishing with Falcons - a deep-sea fishing trip with wounded veterans.
- Oluokun also participated in Fashion Play with Big Brothers Big Sisters of Metro Atlanta where players walked in a fashion show with BBBS pairs to help raise money for the local chapter.
- The third-year linebacker also spent time reading to students at several local schools, including Oakwood Elementary, M. Agnes Jones Elementary School and Myers Elementary School.

TRANSACTIONS

Selected by the Atlanta Falcons as the second of two sixth-round picks (200th overall) of the 2018 NFL Draft.

FOYESADE OLUOKUN'S NFL REGULAR SEASON DEFENSIVE STATISTICS TEAM GP FF FR YDS TK S A FF FR S Falcons 16 56 32 24 3 0.0 0.0 0 0 0 0 0 0 1 0 6 4 2 0 0 0 2018 Falcons 16 7 89 55 34 4 0.0 0.0 2 0 0 0 0 1 1 0 0 2 1 1 0 0 0 0 145 87 58 0 00 0

FOYESADE OLUOKUN'S SINGLE-GAME HIGHS: DEFENSIVE

Total Tackles 10 vs. Carolina Panthers, Dec 08, 2019 10 vs. Baltimore Ravens, Dec 02, 2018

...2 more at 10.

Passes Defensed 1 at Green Bay Packers, Dec 09, 2018

Forced Fumbles 1 at Tampa Bay Buccaneers, Dec 29, 2019

1 vs. Baltimore Ravens, Dec 02, 2018

Tackles For Loss 1 at Tampa Bay Buccaneers, Dec 29,

1 vs. Philadelphia Eagles, Sep 15, 2019

...2 more at 1. Special Teams Tackles 2 vs. Los Angeles Rams, Oct 20, 2019

1 vs. Carolina Panthers, Dec 08, 2019 1 vs. New Orleans Saints, Nov 28, 2019

...4 more at 1.

FOYESADE OLUOKUN'S 2019 GXG REGULAR SEASON STATISTICS (FALCONS)

					TA	CKLE	S			INT	ERCE	PTI	ON	S	FU	MBLE	S	ST	Ī		MI:	SC		
DATE	OPPONENT	P/S	TK	S	A SK	YDS	TFL '	YDS (QBH	NO Y	/DS	LG	TD	PD	FF	FR YI	os	TK S A	FF	FR	S	Α	W/L	SCORE
09/08	at Vikings	Р	4	3	1 0.0	0.0	0	0	0	0	0	0	0	0	0	0	0	0 0 0	0	0	0	0	L	12-28
09/15	Eagles	P	2	2	0.0	0.0	1	2	0	0	0	0	0	0	0	0	0	1 1 0	0	0	0	0	W	24-20
09/22	at Colts	Р	1	0	1 0.0	0.0	0	0	0	0	0	0	0	0	0	0	0	0 0 0	0	0	0	0	L	24-27
09/29	Titans	P	0	0	0.0	0.0	0	0	0	0	0	0	0	0	0	0	0	0 0 0	0	0	0	0	L	10-24
10/06	at Texans	Р	0	0	0.0	0.0	0	0	0	0	0	0	0	0	0	0	0	0 0 0	0	0	0	0	L	32-53
10/13	at Cardinals	Р	2	1	1 0.0	0.0	0	0	0	0	0	0	0	0	0	0	0	0 0 0	0	0	0	0	L	33-34
10/20	Rams	Р	1	0	1 0.0	0.0	0	0	0	0	0	0	0	0	0	0	0	2 1 1	0	0	0	0	L	10-37
10/27	Seahawks	Р	1	1	0.0	0.0	0	0	0	0	0	0	0	0	0	0	0	1 1 0	0	0	0	0	L	20-27
11/10	at Saints	S	8	7	1 0.0	0.0	0	0	0	0	0	0	0	0	0	0	0	0 0 0	0	0	0	0	W	26-9
11/17	at Panthers	P	7	1	6 0.0	0.0	0	0	0	0	0	0	0	0	0	0	0	0 0 0	0	0	0	0	W	29-3
11/24	Buccaneers	Р	5	1	4 0.0	0.0	0	0	0	0	0	0	0	0	0	0	0	0 0 0	0	0	0	0	L	22-35
11/28	Saints	P	3	3	0.0	0.0	0	0	0	0	0	0	0	0	0	0	0	1 1 0	0	0	0	0	L	18-26
12/08	Panthers	Р	10	6	4 0.0	0.0	0	0	0	0	0	0	0	0	0	0	0	101	0	0	0	0	W	40-20
12/15	at 49ers	S	3	1	2 0.0	0.0	0	0	0	0	0	0	0	0	0	0	0	0 0 0	0	0	0	0	W	29-22
12/22	Jaguars	S	6	3	3 0.0	0.0	0	0	0	0	0	0	0	0	0	0	0	0 0 0	0	0	0	0	W	24-12
12/29	at Buccaneers	P	3	3	0.0	0.0	1	1	0	0	0	0	0	0	1	0	0	0 0 0	0	0	0	0	W	28-22+
2019 T	OTALS	16-3	56	32	24 0.0	0.0	2	3	0	0	0	0	Ω	Ω	1	0	0	6 4 2	0	0	0	٥	7-9	

+ - Overtime

FOYESADE OLUOKUN'S 2018 GXG REGULAR SEASON STATISTICS (FALCONS)

					TA	CKLE	S			INT	ERCE	PTI	ON:	S	FU	MBLE	S	ST			MIS	SC.		
DATE	OPPONENT	P/S	TK	S	A SK	YDS	TFL	YDS (QBH	NO Y	ΏS	LG	TD	PD	FF	FR YI	OS	TK S A	FF	FR	S	Α	W/L	SCORE
09/06	at Eagles	Р	0	0	0.0	0.0	0	0	0	0	0	0	0	0	0	0	0	1 1 0	0	0	0	0	L	12-18
09/16	Panthers	Р	4	2	2 0.0	0.0	0	0	0	0	0	0	0	0	0	0	0	000	0	0	0	0	W	31-24
09/23	Saints	Р	4	4	0.0	0.0	0	0	0	0	0	0	0	0	0	0	0	000	0	0	0	0	L	37-43+
09/30	Bengals	Р	3	2	1 0.0	0.0	0	0	0	0	0	0	0	0	0	0	0	000	0	0	0	0	L	36-37
10/07	at Steelers	S	5	2	3 0.0	0.0	0	0	0	0	0	0	0	0	0	0	0	000	0	0	0	0	L	17-41
10/14	Buccaneers	Р	9	7	2 0.0	0.0	0	0	0	0	0	0	0	0	0	0	0	101	0	0	0	0	W	34-29
10/22	Giants	Р	6	3	3 0.0	0.0	0	0	1	0	0	0	0	0	0	0	0	0 0 0	0	0	0	0	W	23-20
11/04	at Washington	Р	6	5	1 0.0	0.0	1	1	1	0	0	0	0	0	0	0	0	000	0	0	0	0	W	38-14
11/11	at Browns	S	3	2	1 0.0	0.0	0	0	0	0	0	0	0	0	0	0	0	0 0 0	0	0	0	0	L	16-28
11/18	Cowboys	S	10	6	4 0.0	0.0	0	0	0	0	0	0	0	0	0	0	0	000	0	0	0	0	L	19-22
11/22	at Saints	S	10	5	5 0.0	0.0	0	0	0	0	0	0	0	0	0	0	0	0 0 0	0	0	0	0	L	17-31
12/02	Ravens	Р	10	5	5 0.0	0.0	0	0	0	0	0	0	0	0	1	0	0	0 0 0	0	0	0	0	L	16-26
12/09	at Packers	Р	2	2	0.0	0.0	0	0	0	0	0	0	0	1	0	0	0	0 0 0	0	0	0	0	L	20-34
12/16	Cardinals	S	5	4	1 0.0	0.0	0	0	0	0	0	0	0	0	0	0	0	000	0	0	0	0	W	40-14
12/23	at Panthers	S	5	2	3 0.0	0.0	1	3	0	0	0	0	0	0	0	0	0	000	0	0	0	0	W	24-10
12/30	at Buccaneers	S	7	4	3 0.0	0.0	0	0	0	0	0	0	0	0	0	0	0	000	0	0	0	0	W	34-32
2018 T	OTALS	16-7	89	55	34 0.0	0.0	2	4	2	0	0	0	0	1	1	0	0	2 1 1	0	0	0	0	7-9	

^{+ -} Overtime

- » Spent time on the Falcons practice squad and active roster in 2019, but did not appear in a game.
- Signed with the Detroit Lions as an undrafted free agent on May 11, 2018.
- » Played six games with one start as a rookie in 2018.
- » Caught 11 passes for 129 yards during the 2018 season.

COLLEGE

Played in 49 games with 131 receptions for 1,330 yards and nine receiving touchdowns.

- Totaled 41 carries for 122 yards and two rushing touchdowns.
- » Had 49 returns during his career (33 kickoffs, 16 punts).
- » His 131 career receptions are the most by a UF player since Percy Harvin snared 133 passes from 2006-08 and the 11th-most in Florida history.
- » Completed his career riding a streak of 25 consecutive games with a reception.

PERSONAL

» Attended Deerfield Beach High School in Deerfield Beach, Florida.

IN THE COMMUNITY

Giving Back

- » In his first season with the Falcons, Powell and a group of teammates served BBQ to men in Atlanta who are experiencing homelessness. Players helped prepare and serve lunch, as well as spent time with men at the sanctuary.
- » Prior to a Week 7 game against the Cardinals in 2019, Powell and teammates visited Luke Air Force Base in Arizona where players participated in military simulations on base and took part in a meet and greet with service members.

TRANSACTIONS

- Signed with the Detroit Lions as an undrafted free agent on May 11, 2018; waived on August 31, 2019.
- » Signed to the Atlanta Falcons practice squad on September 2, 2019.
- » Promoted to the Falcons' active roster on November 5, 2019.

	BRANDO	N POWI	ELL'S	NFL RE	GULAF	SEAS	ON RL	ISHIN	G/RECI	EIVING	STATIS	TICS	
					REC	EIVING				RU:	SHING		
DATE	TEAM	GP	GS	NO.	YDS	AVG	LG	TD	NO.	YDS.	AVG.	LG	TD
2019	Falcons	0	0	0	0	0.0	0	0	0	0	0.0	0	0
2018	Lions	6	1	11	129	11.7	41	0	1	4	4.0	4	0
NFL TO	TALS	6	1	11	129	11.7	41	0	1	4	4.0	4	0

		BRANDON	POWEL	L'S NFL	REGUI	LAR SI	EASON	RETUR	N STAT	ISTICS		
			KICKO	FF RETURN	S				PUNT RET	URNS		
DATE	TEAM	RET.	YDS.	AVG.	LG	TD	NO.	FC	YDS	AVG	LG	TD
2019	Falcons	0	0	0.0	0	0	0	0	0	0.0	0	0
2018	Lions	2	43	21.5	27	0	2	3	8	4.0	5	0
NFL TO	TALS	2	43	21.5	27	0	2	3	8	4.0	5	0

BRANDON POWELL'S SINGLE-GAME HIGHS: RUSHING/RECEIVING

Rush Attempts Rushing Yards Longest Runs Receptions	1 at Buffalo Bills, Dec 16, 2018 4 at Buffalo Bills, Dec 16, 2018 4 at Buffalo Bills, Dec 16, 2018 6 at Green Bay Packers, Dec 30, 2018 3 at Buffalo Bills, Dec 16, 2018 1 vs. Minnesota Vikings, Dec 23, 2018 1 more at 1.	Kickoff Returns Kickoff Return Yards Longest Kickoff Return Fair Catches	2 at Minnesota Vikings, Nov 04, 2018 43 at Minnesota Vikings, Nov 04, 2018 127 at Minnesota Vikings, Nov 04, 2018 16 at Minnesota Vikings, Nov 04, 2018
Receiving Yards	103 at Green Bay Packers, Dec 30, 2018 11 at Buffalo Bills, Dec 16, 2018 9 vs. Minnesota Vikings, Dec 23, 2018	Punt Return Yards Longest Punt Return	2 at Minnesota Vikings, Nov 04, 2018 1 vs. Seattle Seahawks, Oct 28, 2018 8 vs. Seattle Seahawks, Oct 28, 2018 5 vs. Seattle Seahawks, Oct 28, 2018
Longest Receptions	41 at Green Bay Packers, Dec 30, 2018 18 at Green Bay Packers, Dec 30, 2018 15 at Green Bay Packers, Dec 30, 2018	Punt Returns	3 vs. Seattle Seahawks, Oct 28, 2018 2 vs. Seattle Seahawks, Oct 28, 2018
All-purpose yards	103 at Green Bay Packers, Dec 30, 2018 43 at Minnesota Vikings, Nov 04, 2018		

15 at Buffalo Bills, Dec 16, 2018

BRANDON POWELL'S 100-YARD RECEIVING GAMES (1): REGULAR SEASON

DATE TEAM	NO.	YDS.	AVG.	LG	TD
12/30/18 at Packers	6	103	17.2	41	0

BRANDON POWELL'S 2019 GXG REGULAR SEASON STATISTICS (FALCONS)

				RECEIVING					RUS	HING				
DATE	OPPONENT	P/S	NO	YDS	AVG	LG	TD	NO	YDS	AVG	LG	TD	W/L	SCORE
09/08	at Vikings					DIE	NOT PL	AY					L	12-28
09/15	Eagles					PRAC	CTICE SQ	UAD					W	24-20
09/22	at Colts			PRACTICE SQUAD L										
09/29	Titans			PRACTICE SQUAD L										
10/06	at Texans					PRAC	CTICE SQ	UAD					L	32-53
10/13	at Cardinals					PRAC	CTICE SQ	UAD					L	33-34
10/20	Rams					PRAC	CTICE SQ	UAD					L	10-37
10/27	Seahawks					PRAC	CTICE SQ	UAD					L	20-27
11/10	at Saints					- 1	NACTIVE	Ξ					W	26-9
11/17	at Panthers					I	NACTIVE	Ε					W	29-3
11/24	Buccaneers					- 1	NACTIVE	Ξ					L	22-35
11/28	Saints					I	NACTIVE	Ξ					L	18-26
12/08	Panthers					1	NACTIVE	Ē					W	40-20
12/15	at 49ers			INACTIVE W										29-22
12/22	Jaguars			INACTIVE W										24-12
12/29	at Buccaneers					ONII	NACTIVE	LIST					W	28-22+
2019 T	OTALS	0-0	0	0	0.0	0	0	0	0	0.0	0	0	7-9	

+ - Overtime

DDANDON DOMELL	.'S 2018 GXG REGULAR SEAS	ON CTATICTICS (HONE)

				RECEIVING					RUSHING						
DATE	OPPONENT	P/S	NO	YDS	AVG	LG	TD	NO	YDS	AVG	LG	TD	W/L	SCORE	
09/10	Jets						INACTI	VE					L	17-48	
09/16	at 49ers						INACTI	VE					L	27-30	
09/23	Patriots						INACTI	VE					W	26-10	
09/30	at Cowboys						INACTI	VE					L	24-26	
10/07	Packers						INACTI	VE					W	31-23	
10/21	at Dolphins						INACTI	VE					W	32-21	
10/28	Seahawks	Р	0	0	0.0	0	0	0	0	0.0	0	0	L	14-28	
11/04	at Vikings	Р	0	0	0.0	0	0	0	0	0.0	0	0	L	9-24	
11/11	at Bears	Р	1	6	6.0	6	0	0	0	0.0	0	0	L	22-34	
11/18	Panthers						INACTI	VE					W	20-19	
11/22	Bears						INACTI	VE					L	16-23	
12/02	Rams						INACTI	VE					L	16-30	
12/09	at Cardinals						INACTI	VE					W	17-3	
12/16	at Bills	Р	3	11	3.7	5	0	1	4	4.0	4	0	L	13-14	
12/23	Vikings	Р	1	9	9.0	9	0	0	0	0.0	0	0	L	9-27	
12/30	at Packers	S	6	103	17.2	41	0	0	0	0.0	0	0	W	31-0	
2018 T	OTALS	6-1	11	129	11.7	41	0	1	4	4.0	4	0	6-10		

- » Signed to the Falcons practice squad in November 2019.
- Signed with the Jacksonville Jaguars as an undrafted free agent in April of 2018, appearing in four games during his rookie season with one tackle.

COLLEGE

- » Transferred to Marshall University in 2016; played in nine games with 69 tackles (23 solo) and two tackles for loss.
- Transferred to East Mississippi in 2015; recorded 40 tackles, eight pass breakups and two interceptions.
- Recorded eight total tackles during his freshman year at Virginia Tech in 2014.

PERSONAL

» Attended Thomas Dale High School in Chester, Virginia.

TRANSACTIONS

- » Signed with the Jacksonville Jaguars as an undrafted free agent on April 28, 2018; signed to the practice squad on September 2, 2018; promoted to active roster on November 27, 2018; waived on August 31, 2019.
- » Signed to the Atlanta Falcons practice squad on November 5, 2019.

		C.J. R	EAVI	S' I	NI	L	RE	GUL	AR	SEA	\SOI	N D	EFE	NS	IVE	S	TA	TIS	STIC	S						
							T.	ACKL	ES			١N	NTERC	EPT	ION	S	FL	JMB	LES			ST			MIS	5C
DATE	TEAM	GP	GS	TK	S	Α	TFL	YDS	SK	YDS	QBH	NO	YDS	LG	TD	PD	FF	FR	YDS	ΤK	S	Α	FF	FR	S	Α
2019	Falcons	0	0	0	0	0	0	0	0.0	0.0	0	0	0	0	0	0	0	0	0	0	0	0	0	0	0	0
							W	ent fro	om J a	cksor	nville t	o Atl	anta.													
2019	Jaguars	0	0	0	0	0	0	0	0.0	0.0	0	0	0	0	0	0	0	0	0	0	0	0	0	0	0	0
2019	TOTAL	0	0	0	0	0	0	0	0.0	0.0	0	0	0	0	0	0	0	0	0	0	0	0	0	0	0	0
2018	Jaguars	4	0	0	0	0	0	0	0.0	0.0	0	0	0	0	0	0	0	0	0	1	1	0	0	0	0	0
NFL TO	OTALS	4	0	0	0	0	0	0	0.0	0.0	0	0	0	0	0	0	0	0	0	1	1	0	0	0	0	0

C.J. REAVIS' SINGLE-GAME HIGHS: DEFENSIVE

Special Teams Tackles

1 vs. Indianapolis Colts, Dec 02, 2018

		TACKLES INTERCEPTIONS FUMBLES ST MISC		
DATE	OPPONENT P/S	TK S A SK YDS TFL YDS QBH NO YDS LG TD PD FF FR YDS TK S A FF FR S A	W/L	SCORE
09/08	Chiefs	NOT ON ROSTER	L	26-40
09/15	at Texans	NOT ON ROSTER	L	12-13
09/19	Titans	NOT ON ROSTER	W	20-7
09/29	at Broncos	NOT ON ROSTER	W	26-24
10/06	at Panthers	NOT ON ROSTER	L	27-34
10/13	Saints	NOT ON ROSTER	L	6-13
10/20	at Bengals	NOT ON ROSTER	W	27-17
10/27	Jets	NOT ON ROSTER	W	29-15
11/03	Texans	NOT ON ROSTER	L	3-26
		Went from Jaguars to Falcons.		
11/10	at Saints	PRACTICE SQUAD	W	26-9
11/17	at Panthers	PRACTICE SQUAD	W	29-3
11/24	Buccaneers	PRACTICE SQUAD	L	22-35
11/28	Saints	PRACTICE SQUAD	L	18-26
12/08	Panthers	PRACTICE SQUAD	W	40-20
12/15	at 49ers	PRACTICE SQUAD	W	29-22
12/22	Jaguars	PRACTICE SQUAD	W	24-12
12/29	at Buccaneers	PRACTICE SQUAD	W	28-22-
019 T	OTALS	0000.00.0000000000000000000000000000000	10-7	

^{+ -} Overtime

C.J. REAVIS' 2018 GXG REGULAR SEASON STATISTICS (JAGUARS) TACKLES INTERCEPTIONS FUMBLES MISC ST DATE OPPONENT P/S TK S.A. SK YDS TFL YDS OBH NO YDS LG TD PD FF FR YDS TK S.A. FF FR S.A. W/L SCORE 09/30 Jets PRACTICE SQUAD W 31-12 PRACTICE SOUAD L 14-30 10/07 at Chiefs 10/14 at Cowboys 7-40 PRACTICE SOUAD ı 7-20 10/21 Texans PRACTICE SOUAD ī 10/28 Eagles PRACTICE SOUAD L 18-24 26-29 PRACTICE SQUAD L 11/11 at Colts L 16-20 11/18 Steelers PRACTICE SQUAD 11/25 at Bills PRACTICE SQUAD L 21-24 12/02 Colts 0 0 0 0 0 0 0 0 0 0 0 0 0 0 0 0 1 1 0 0 0 0 W 6-0 0 INACTIVE 9-30 12/06 at Titans L L 13-16 12/16 Washington Ρ 0 0 0 0 0 0 0 0 0000000 0.0 0.0 0.0 0 0 Р W 17-7 12/23 at Dolphins 0 0 0 0 0 0 0 Ω 0 0 Ω 0 0 0 0 0 0 0 0000000 12/30 at Texans Р 0.0 0.0 0.0 0 0 0 0 0 0 0 0 0 0 0000000 1 3-20

0 0 0 0 0 0

0 1 1 0 0 0 0 0 3-10

2018 TOTALS

4-0

0.0 0.0 0.0

- » Appeared in three games with the Washington Redskins during the 2019 season.
- » Spent the majority of the 2019 season on the Falcons practice squad.

COLLEGE

» Finished his collegiate career as the school's third all-time leading rusher with 2,650 yards and second in school history with 5,277 all-purpose yards.

- » Named 2018 Team MVP, 2x Team Caption (2017, 2018), 3x All-PSAC East First Team (2016, 2017, 2018), 2x Don Hansen Gazette All-Region (2016 First Team, 2017 Third Team) and 2018 Don Hansen Gazette Honorable Mention All-America
- » Holds school records for most career rushings TDs (34), rushing yards in a game (261) and all-purpose yards in a game (345).

PERSONAL

Attended Abington High School in Abington, Pennsylvania.

TRANSACTIONS

- » Signed with the Washington Redskins as an undrafted free agent on May 13, 2019; Signed to the team's practice squad on September 1, 2019; Promoted to active roster on October 19, 2019; waived on November 5, 2019.
- Signed to the Atlanta Falcons practice squad on November 12, 2019.

CRAIG REYNOLDS' NFL REGULAR SEASON RUSHING/RECEIVING STATISTICS

RUSHING										RECEIVING							
DATE	TEAM	GP	GS	NO.	YDS.	AVG.	LG	TD	NO.	YDS	AVG	LG	TD				
2019	Falcons	0	0	0	0	0.0	0	0	0	0	0.0	0	0				
	Went from Washington to Atlanta.																
2019	Washington	3	0	0	0	0.0	0	0	0	0	0.0	0	0				
2019	TOTAL	3	0	0	0	0.0	0	0	0	0	0.0	0	0				
NFL TO	TALS	3	0	0	0	0.0	0	0	0	0	0.0	0	0				

CRAIG REYNOLDS' NFL REGULAR SEASON RETURN STATISTICS

			KICKOFI	FRETURNS			PUNT RETURNS								
DATE	TEAM	RET.	YDS.	AVG.	LG	TD	NO.	FC	YDS	AVG	LG	TD			
2019	Falcons	0	0	0.0	0	0	0	0	0	0.0	0	0			
Went from Washington to Atlanta.															
2019	Washington	0	0	0.0	0	0	0	0	0	0.0	0	0			
2019	TOTAL	0	0	0.0	0	0	0	0	0	0.0	0	0			
NFL TOTALS 0			0	0.0	0	0	0	0	0	0.0	0	0			

CRAIG REYNOLDS' 2019 GXG REGULAR SEASON STATISTICS (WASHINGTON/FALCONS),

			RUSHING											
DATE	OPPONENT	P/S	NO	YDS	AVG	LG	TD	NO	YDS	AVG	LG	TD	W/L	SCORE
09/08	at Eagles					D	ID NOT I	PLAY					L	27-32
09/15	Cowboys					D	ID NOT I	PLAY					L	21-31
09/23	Bears					D	ID NOT I	PLAY					L	15-31
09/29	at Giants					D	ID NOT I	PLAY					L	3-24
10/06	Patriots					D	ID NOT I	PLAY					L	7-33
10/13	at Dolphins					D	ID NOT I	PLAY					W	17-16
10/20	49ers	Р	0	0	0.0	0	0	0	0	0.0	0	0	L	0-9
10/24	at Vikings	Р	0	0	0.0	0	0	0	0	0.0	0	0	L	9-19
11/03	at Bills	Р	0	0	0.0	0	0	0	0	0.0	0	0	L	9-24
					We	nt from	Washing	ton to Fa	lcons.					
11/17	at Panthers					PR.A	ACTICE S	QUAD					W	29-3
11/24	Buccaneers					PR.A	ACTICE S	QUAD					L	22-35
11/28	Saints					PR.A	ACTICE S	QUAD					L	18-26
12/08	Panthers					PR.A	ACTICE S	QUAD					W	40-20
12/15	at 49ers					PR.A	ACTICE S	QUAD					W	29-22
12/22	Jaguars					PR.A	ACTICE S	QUAD					W	24-12
12/29	at Buccaneers					PR.A	ACTICE S	QUAD					W	28-22+
2019 T	OTALS	3-0	0	0	0.0	0	0	0	0	0.0	0	0	6-10	
+ - Overt	ime			,	,	,		,	,		,			

179

- » He has seen action in 99 career games with 102 tackles (75 solo), three tackles for loss and three quarterback hits.
- The eight-year pro previously spent two seasons with the Falcons (2016-17), totaling 37 tackles, including 14 solo, and 12 special teams tackles in 25 games. Reynolds has also spent time with the Chicago, Philadelphia and Cincinnati.
- » Appeared in 15 games with six tackles, one pass defensed and three special teams tackles for Cincinnati in 2019.
- 2012 Started 10 games; finished No.2 on the team and No. 8 in the ACC with 90 tackles; All-ACC honorable mention; Team Captain; Coaches All-ACC honorable mention.
- » 2011 Started all 13 games; Finished second on the team with 81 tackles.
- 2010 Moved from safety to linebacker; Appeared in all 12 games with 11 starts; Led the team with 66 tackles.
- 2009 Appeared in all 10 games on special teams; Registered six total tackles.

PERSONAL

» Attended Maury High School in Norfolk, Virginia.

IN THE COMMUNITY

Giving Back

COLLEGE

» In April of 2020, Reynolds surprised several front-line workers at Emory Hospital through Zoom during the battle to fight the COVID-19 pandemic.

TRANSACTIONS

- Signed by the Jacksonville Jaguars on August 30, 2013.
- » Signed with the Chicago Bears on September 29, 2015.
- » Signed with the Atlanta Falcons on March 16, 2016
- » Signed a one-year contract extension with the Falcons on March 9, 2017
- » Signed with the Philadelphia Eagles on May 15, 2018.
- » Signed with the San Francisco 49ers on May 6, 2019.
- » Signed with the Cincinnati Bengals on September 10, 2019.
- » Signed with the Atlanta Falcons on March 24, 2020.

		LADOVE	EVAL		cl	NI				. D. C		· O N	DE		VIC.				TIC							
		LAROY R	EYNL	11-11	5	NI		126	ULF	th s	1=/45	חשנ	I DE	FE	45	IVE	: 5	II A	11115	1114	.5					
							TA	ACKLE	ES			IN	TERC	EPT	ON:	5	FU	MB	LES			ST			MIS	SC
DATE	TEAM	GP	GS	TK	S	Α	TFL	YDS	SK	YDS	QBH	NO	YDS	LG	TD	PD	FF	FR	YDS	ΤK	S	Α	FF	FR	s	Α
2019	Bengals	15	0	3	2	1	0	0	0.0	0.0	1	0	0	0	0	1	0	0	0	3	3	0	0	0	0	0
						٧	Vent	from	San I	Franci	sco to	Cinc	innati													
2019	49ers	0	0	0	0	0	0	0	0.0	0.0	0	0	0	0	0	0	0	0	0	0	0	0	0	0	0	0
2019	TOTAL	15	0	3	2	- 1	0	0	0.0	0.0	1	0	0	0	0	- 1	0	0	0	3	3	0	0	0	0	0
2018	Eagles	16	0	0	0	0	0	0	0.0	0.0	0	0	0	0	0	0	0	0	0	6	5	1	0	0	0	0
2017	Falcons	9	0	2	1	1	0	0	0.0	0.0	0	0	0	0	0	0	0	0	0	5	4	1	0	0	0	0
2016	Falcons	16	3	23	13	10	0	0	0.0	0.0	1	0	0	0	0	0	0	0	0	7	5	2	0	1	0	0
2015	Bears	13	1	12	11	1	2	10	0.0	0.0	0	0	0	0	0	0	0	0	0	4	4	0	0	0	0	0
							Wei	nt fro	n Jac	kson	ville to	Chic	ago.													
2015	Jaguars	2	0	0	0	0	0	0	0.0	0.0	0	0	0	0	0	0	0	0	0	2	2	0	0	0	0	0
2015	TOTAL	15	1	12	-11	- 1	2	10	0.0	0.0	0	0	0	0	0	0	0	0	0	6	6	0	0	0	0	0
2014	Jaguars	16	3	13	9	4	1	1	0.0	0.0	1	0	0	0	0	0	0	0	0	10	6	4	0	1	0	0
2013	Jaguars	12	0	9	7	2	0	0	0.0	0.0	0	0	0	0	0	1	0	0	0	6	6	0	0	0	0	0
NFL TO	DTALS	99	7	62	43	19	3	11	0.0	0.0	3	0	0	0	0	2	0	0	0	43	35	8	0	2	0	0

		LAHU	Y HEY	ΝU	LL	II S	. M		U5	TSE	ASU	N L	JEFE	:NE	SIV	E S	W.	Ш	STI	55						
							Т	ACKL	ES			١N	ITERC	EPT	ION:	S	FL	JMB	LES			ST			MIS	5C
DATE	TEAM	GF	GS	TK	S	Α	TFL	YDS	SK	YDS	QBH	NO	YDS	LG	TD	PD	FF	FR	YDS	ΤK	S	Α	FF	FR	S	Α
2018	Eagles	2	. 0	1	0	1	0	0	0.0	0.0	0	0	0	0	0	0	0	0	0	- 1	0	1	0	0	0	0
2017	Falcons	2	. 0	0	0	0	0	0	0.0	0.0	0	0	0	0	0	0	0	0	0	3	0	3	0	2	0	0
2016	Falcons	3	0	0	0	0	0	0	0.0	0.0	0	0	0	0	0	0	0	0	0	0	0	0	0	0	0	0
NFL TO	TALS	7	0	1	0	1	0	0	0.0	0.0	0	0	0	0	0	0	0	0	0	4	0	4	0	2	0	0

LAROY REYNOLDS' SINGLE-GAME HIGHS: DEFENSIVE

6 at Seattle Seahawks, Oct 16, 2016 **Total Tackles**

6 at Philadelphia Eagles, Sep 07, 2014 ...1 more at 6.

Passes Defensed 1 at Baltimore Ravens, Oct 13, 2019

1 at Indianapolis Colts, Dec 29, 2013 Tackles For Loss 1 at Detroit Lions, Oct 18, 2015 1 at Kansas City Chiefs, Oct 11, 2015

...1 more at 1.

Special Teams Tackles

3 at Washington Redskins, Sep 14, 2014 2 at Washington Redskins, Dec 30, 2018 2 vs. Houston Texans, Dec 23, 2018

...5 more at 2.

Special Teams Fumble Recoveries 1 at New Orleans Saints, Sep 26, 2016

1 vs. Cleveland Browns, Oct 19, 2014

LAROY REYNOLDS' SINGLE-GAME HIGHS - POSTSEASON: DEFENSIVE

Total Tackles 1 at New Orleans Saints, Jan 13, 2019 Special Teams Fumble Recoveries 1 at Philadelphia Eagles, Jan 13, 2018 Special Teams Tackles 2 at Los Angeles Rams, Jan 06, 2018 1 at Los Angeles Rams, Jan 06, 2018

1 at New Orleans Saints, Jan 13, 2019 1 at Philadelphia Eagles, Jan 13, 2018

			7	ACKL	ES			INT	ERCE	PTI	ONS	5	FU	MBL	ES		ST			MIS	SC.		
DATE	OPPONENT	P/S	TK S A SK	YDS	TFL `	YDS Q	ВН	NO Y	'DS	LG	TD	PD	FF	FR Y	DS	TK S	A	FF	FR	S	Α	W/L	SCORE
09/08	at Buccaneers							DIE) NC	T PI	LAY											W	31-17
							Wer	nt fron	n 49	ers 1	o B	eng	als.										
09/15	49ers	Р	0 0 0 0.0	0.0	0	0	0	0	0	0	0	0	0	0	0	0 0	0	0	0	0	0	L	17-41
09/22	at Bills	Р	1 1 0 0.0	0.0	0	0	1	0	0	0	0	0	0	0	0	0 0	0	0	0	0	0	L	17-21
09/30	at Steelers	Р	2 1 1 0.0	0.0	0	0	0	0	0	0	0	0	0	0	0	0 0	0	0	0	0	0	L	3-27
10/06	Cardinals	P	0 0 0 0.0	0.0	0	0	0	0	0	0	0	0	0	0	0	0 0	0	0	0	0	0	L	23-26
10/13	at Ravens	Р	0 0 0 0.0	0.0	0	0	0	0	0	0	0	1	0	0	0	0 0	0	0	0	0	0	L	17-23
10/20	Jaguars	Р	0 0 0 0.0	0.0	0	0	0	0	0	0	0	0	0	0	0	0 0	0	0	0	0	0	L	17-27
10/27	at Rams	Р	0.0 0 0.0	0.0	0	0	0	0	0	0	0	0	0	0	0	1	1 0	0	0	0	0	L	10-24
11/10	Ravens	P	0 0 0 0.0	0.0	0	0	0	0	0	0	0	0	0	0	0	0 0	0	0	0	0	0	L	13-49
11/17	at Raiders	Р	0 0 0 0.0	0.0	0	0	0	0	0	0	0	0	0	0	0	0 0	0	0	0	0	0	L	10-17
11/24	Steelers	P	0 0 0 0.0	0.0	0	0	0	0	0	0	0	0	0	0	0	1	1 0	0	0	0	0	L	10-16
12/01	Jets	Р	0 0 0 0.0	0.0	0	0	0	0	0	0	0	0	0	0	0	0 0	0	0	0	0	0	W	22-6
12/08	at Browns	Р	0 0 0 0.0	0.0	0	0	0	0	0	0	0	0	0	0	0	1	1 0	0	0	0	0	L	19-27
12/15	Patriots	Р	0.0 0 0.0	0.0	0	0	0	0	0	0	0	0	0	0	0	0 0	0 (0	0	0	0	L	13-34
12/22	at Dolphins	Р	0 0 0 0.0	0.0	0	0	0	0	0	0	0	0	0	0	0	0 0	0	0	0	0	0	L	35-38+
12/29	Browns	Р	0.0 0 0.0	0.0	0	0	0	0	0	0	0	0	0	0	0	0 0	0 (0	0	0	0	W	33-23
2019 TO	OTALS	15-0	3 2 1 0.0	0.0	0	0	1	0	0	0	0	1	0	0	0	3 3	3 0	0	o	0	o	3-13	

	LAROY	REY	NOLI)S' 2	018	G	XG	REG	UL	AR :	SE	AS	01	N S	TΑ	TI	STI	CS	(I	EΑ	GL	ES	i)	
				T.	ACKL	ES			INT	ERC	PTI	ONS	5	FU	MBL	ES		ST			MIS	C		
DATE	OPPONENT	P/S	TK S	A SK	YDS	TFL	YDS	QBH	NO ,	YDS	LG	TD	PD	FF	FR Y	′DS	TK	S A	FF	FR	S	Α	W/L	SCORE
09/06	Falcons	Р	0 0	0.0	0.0	0	0	0	0	0	0	0	0	0	0	0	1	1 0	0	0	0	0	W	18-12
09/16	at Buccaneers	Р	0 0	0.0	0.0	0	0	0	0	0	0	0	0	0	0	0	0 (0 0	0	0	0	0	L	21-27
09/23	Colts	Р	0 0	0.0	0.0	0	0	0	0	0	0	0	0	0	0	0	0 (0 0	0	0	0	0	W	20-16
09/30	at Titans	Р	0 0	0.0	0.0	0	0	0	0	0	0	0	0	0	0	0	1	1 0	0	0	0	0	L	23-26+
10/07	Vikings	Р	0 0	0.0	0.0	0	0	0	0	0	0	0	0	0	0	0	0 (0 0	0	0	0	0	L	21-23
10/11	at Giants	Р	0 0	0.0	0.0	0	0	0	0	0	0	0	0	0	0	0	0 (0 0	0	0	0	0	W	34-13
10/21	Panthers	Р	0 0	0.0	0.0	0	0	0	0	0	0	0	0	0	0	0	0 (0 0	0	0	0	0	L	17-21
10/28	at Jaguars	P	0 0	0.0	0.0	0	0	0	0	0	0	0	0	0	0	0	0 (0 0	0	0	0	0	W	24-18
11/11	Cowboys	Р	0 0	0.0	0.0	0	0	0	0	0	0	0	0	0	0	0	0 (0 0	0	0	0	0	L	20-27
11/18	at Saints	Р	0 0	0.0	0.0	0	0	0	0	0	0	0	0	0	0	0	0 (0 0	0	0	0	0	L	7-48
11/25	Giants	Р	0 0	0.0	0.0	0	0	0	0	0	0	0	0	0	0	0	0 (0 0	0	0	0	0	W	25-22
12/03	Washington	Р	0 0	0.0	0.0	0	0	0	0	0	0	0	0	0	0	0	0 (0 0	0	0	0	0	W	28-13
12/09	at Cowboys	Р	0 0	0.0	0.0	0	0	0	0	0	0	0	0	0	0	0	0 (0 0	0	0	0	0	L	23-29+
12/16	at Rams	Р	0 0	0.0	0.0	0	0	0	0	0	0	0	0	0	0	0	0 (0 0	0	0	0	0	W	30-23
12/23	Texans	Р	0 0	0.0	0.0	0	0	0	0	0	0	0	0	0	0	0	2	2 0	0	0	0	0	W	32-30
12/30	at Washington	Р	0 0	0.0	0.0	0	0	0	0	0	0	0	0	0	0	0	2	1 1	0	0	0	0	W	24-0
2018 T	OTALS	16-0	0 0	0.0	0.0	0	0	0	0	0	0	0	0	0	0	0	6	5 1	0	0	0	0	9-7	
+ - Overl	ime																							

LADOV DEVNULUE, SUL	7 GXG REGULAR SEASON STATISTICS (EALCHNEL

				T.	ACKL	ES			INT	ERCE	PTI	ON:	S	FU	MBL	ES		ST			MIS	C		
DATE	OPPONENT	P/S	TK S A	SK	YDS	TFL \	/DS (QBH	NO Y	/DS	LG :	TD	PD	FF	FR Y	DS	TK :	S A	FF	FR	S	Α	W/L	SCORE
09/10	at Bears					INJU	JRED	RESE	RVE -	- DES	SIGN	NAT	ED	FOF	RET	URN	1						W	23-17
09/17	Packers					INJU	JRED	RESE	RVE -	- DES	SIGN	NAT	ED	FOF	RET	URN	1						W	34-23
09/24	at Lions					INJU	JRED	RESE	RVE -	- DES	SIGN	NAT	ED	FOF	RET	URN	1						W	30-26
10/01	Bills					INJU	JRED	RESE	RVE -	- DES	SIGN	NAT	ED	FOF	RET	URN	1						L	17-23
10/15	Dolphins					INJU	JRED	RESE	RVE -	- DES	SIGN	NAT	ED	FOF	RET	URN	1						L	17-20
10/22	at Patriots					INJU	JRED	RESE	RVE -	- DES	SIGN	NAT	ED	FOF	RET	URN	1						L	7-23
10/29	at Jets					INJU	JRED	RESE	RVE -	- DES	SIGN	TAP	ED	FOF	RET	URN	1						W	25-20
11/05	at Panthers	Р	000	0.0	0.0	0	0	0	0	0	0	0	0	0	0	0	1	1 0	0	0	0	0	L	17-20
11/12	Cowboys	P	000	0.0	0.0	0	0	0	0	0	0	0	0	0	0	0	1 () 1	0	0	0	0	W	27-7
11/20	at Seahawks	Р	000	0.0	0.0	0	0	0	0	0	0	0	0	0	0	0	0 (0 0	0	0	0	0	W	34-31
11/26	Buccaneers	P	000	0.0	0.0	0	0	0	0	0	0	0	0	0	0	0	1	1 0	0	0	0	0	W	34-20
12/03	Vikings	P	2 1 1	0.0	0.0	0	0	0	0	0	0	0	0	0	0	0	1	1 0	0	0	0	0	L	9-14
12/07	Saints	Р	000	0.0	0.0	0	0	0	0	0	0	0	0	0	0	0	0 (0 0	0	0	0	0	W	20-17
12/18	at Buccaneers	P	000	0.0	0.0	0	0	0	0	0	0	0	0	0	0	0	0 (0 0	0	0	0	0	W	24-21
12/24	at Saints	Р	000	0.0	0.0	0	0	0	0	0	0	0	0	0	0	0	1	1 0	0	0	0	0	L	13-23
12/31	Panthers	P	000	0.0	0.0	0	0	0	0	0	0	0	0	0	0	0	0 (0 0	0	0	0	0	W	22-10
2017 T	OTALS	9-0	2 1 1	0.0	0.0	0	0	0	0	0	0	0	0	0	0	0	5 4	4 1	0	0	0	0	10-6	

LAROY REYNOLDS' 2018 GXG POSTSEASON STATISTICS (FAGI FG1
LANUT NETROLDS ZUID DAD PUSISEASUN STATISTIUS	

					Т	ACKI	_ES			IN	TERC	EPTI	ION	S	FU	MB	LES		ST			MI	SC		
DATE	OPPONENT	P/S	TK S	A	SK	YDS	TFL	YDS	QBH	NO	YDS	LG	TD	PD	FF	FR	YDS	ΤK	S A	FF	FR	S	Α	W/L	SCORE
01/06	at Bears	Р	0 0	0	0.0	0.0	0	0	0	0	0	0	0	0	0	0	0	0	0 0	0	0	0	0	W	16-15
01/13	at Saints	P	1 0) 1	0.0	0.0	0	0	0	0	0	0	0	0	0	0	0	1	0 1	0	0	0	0	L	14-20
2018 T	OTALS	2-0	1 0) 1	0.0	0.0	0	0	0	0	0	0	0	0	0	0	0	1	0 1	0	0	0	0	1-1	

LAROY REYNOLOS' 2017 GXG POSTSEASON STATISTICS (FALCONS)

					Т	ACKI	_ES			IN	TERC	EPT	ION	S	FU	MB	LES		S	Т			MIS	SC.		
DATE	OPPONENT	P/S	TK :	S A	SK	YDS	TFL	YDS	QBH	NO	YDS	LG	TD	PD	FF	FR	YDS	ΤK	SA	١F	FF	R	S	Α	W/L	SCORE
01/06	at Rams	Р	0 (0 0	0.0	0.0	0	0	0	0	0	0	0	0	0	0	0	2	0 2	2 (0	1	0	0	W	26-13
01/13	at Eagles	P	0 (0 0	0.0	0.0	0	0	0	0	0	0	0	0	0	0	0	1	0	1 (0	1	0	0	L	10-15
2017 T	OTALS	2-0	0 (0 0	0.0	0.0	0	0	0	0	0	0	0	0	0	0	0	3	0 3	3 (0	2	0	0	1-1	

- Has seen action in 29 games making 15 starts, while totaling 127 receptions for 1,687 yards and 17 touchdowns
- Saw action in 13 games with 10 starts in 2019, totaling 63 receptions for career-high 866 yards and seven touchdowns before spending the remainder of the season on injured reserve.
- » In his first two seasons, he totaled 17 touchdown catches, the most by a player in his first two seasons since Odell Beckham (2014-15: 25).
- In 2018, he recorded eight receptions for 105 yards, marking his second 100-plus receiving yard game during Week 2 against the Philadelphia Eagles.

COLLEGE

Had 224 receptions for 2,781 yards and 19 touchdowns over his three seasons at Alabama.

- Finished second in Alabama history for receptions (224) and receiving touchdowns (19), while ranking third in receiving yards with 2,781 yards. Also added eight 100yard receiving games in his career to tie for third in school annals.
- » One of the nation's most explosive wide receivers, he caught 63 passes for 967 yards and five touchdowns, while averaging 15.3 yards per catch in his final season with the Crimson Tide.
- Totaled 32 yards on four catches, including a game-tying seven-yard touchdown reception in the College Football Playoff National Championship game at Mercedes-Benz Stadium.

PERSONAL

The Fort Lauderdale native was the nation's top-ranked wide receiver coming out of high school by ESPN, 247Sports, and Rivals. Was only able to play three games during his senior season due to age restrictions but hauled in 18 passes for 420 yards and four touchdowns in those three games. Caught 41 passes for 1,131 yards and 12 touchdowns as a junior in 2013.

IN THE COMMUNITY

Giving Back

- The rookie receiver not only put up impressive numbers on the field but he showed active support within the community throughout 2018. Whether it was volunteering or attending Community Relations events on 'Giving Tuesdays', Ridley was active within the Atlanta community.
- » Ridley participated in the NFL's league-wide initiative, My Cause My Cleats, in 2018, where he showed support to the SOS Children's Village of Coconut Creek, where he spent his childhood.
- » As part of the Falcons' Hometown Huddle in 2019, Ridley participated in a teacher appreciation visit at the Barack & Michelle Obama Academy where players went room to room visiting with teachers and students.

TRANSACTIONS

Selected by the Atlanta Falcons in the first round (26th overall) of the 2018 NFL Draft.

CALVIN RIDLEY'S NFL REGULAR SEASON RUSHING/RECEIVING STATISTICS

					REC	EIVING				RU:	SHING		
DATE	TEAM	GP	GS	NO.	YDS	AVG	LG	TD	NO.	YDS.	AVG.	LG	TD
2019	Falcons	13	10	63	866	13.7	36	7	2	34	17.0	19	0
2018	Falcons	16	5	64	821	12.8	75t	10	6	27	4.5	9	0
NFL TO	OTALS	29	15	127	1,687	13.3	75t	17	8	61	7.6	19	0

CALVIN RIDLEY'S NFL REGULAR SEASON RETURN STATISTICS

			KICKOFI	RETURNS					PUNT RETU	JRNS		
DATE	TEAM	RET.	YDS.	AVG.	LG	TD	NO.	FC	YDS	AVG	LG	TD
2019	Falcons	0	0	0.0	0	0	0	0	0	0.0	0	0
2018	Falcons	2	50	25.0	32	0	0	0	0	0.0	0	0
NEL TO	TAIS	2	50	25.0	32	0	0	0	0	0.0	0	0

CALVIN RIDLEY'S SINGLE-GAME HIGHS: RUSHING/RECEIVING

Kickoff Returns

Most TDs

Rush Attempts 1 vs. Tampa Bay Buccaneers, Nov 24, 2019 1 at New Orleans Saints, Nov 10, 2019

...6 more at 1.

Rushing Yards 19 at New Orleans Saints, Nov 10, 2019 15 vs. Tampa Bay Buccaneers, Nov 24, 2019

9 vs. New Orleans Saints, Sep 23, 2018 19 at New Orleans Saints, Nov 10, 2019 15 vs. Tampa Bay Buccaneers, Nov 24, 2019

9 vs. New Orleans Saints, Sep 23, 2018 Receptions 8 vs. New Orleans Saints, Nov 28, 2019 8 at Carolina Panthers, Nov 17, 2019

...2 more at 8.

Longest Runs

Receiving Yards 146 vs. New Orleans Saints, Sep 23, 2018 143 at Carolina Panthers, Nov 17, 2019

105 vs. Philadelphia Eagles, Sep 15, 2019 Longest Receptions 75t at Carolina Panthers, Dec 23, 2018 75t vs. New Orleans Saints, Sep 23, 2018 50 at New Orleans Saints, Nov 22, 2018

Receiving TDs 3 vs. New Orleans Saints, Sep 23, 2018 2 vs. Cincinnati Bengals, Sep 30, 2018 1 vs. Carolina Panthers, Dec 08, 2019

11 more at 1

155 vs. New Orleans Saints, Sep 23, 2018 All-purpose yards

143 at Carolina Panthers, Nov 17, 2019 117 vs. Carolina Panthers, Sep 16, 2018 2 vs. Carolina Panthers, Sep 16, 2018 Kickoff Return Yards 50 vs. Carolina Panthers, Sep 16, 2018 Longest Kickoff Return 32 vs. Carolina Panthers, Sep 16, 2018

18 vs. Carolina Panthers, Sep 16, 2018 Miscellaneous Tackles 1 vs. Tampa Bay Buccaneers, Nov 24, 2019 3 vs. New Orleans Saints, Sep 23, 2018

2 vs. Cincinnati Bengals, Sep 30, 2018

1 vs. Carolina Panthers, Dec 08, 2019

...11 more at 1.

	CALVIN	RIDLEY'S 100-	YARD RECEIVIN	IG GAMES (3):	REGULAR SEA	SON
DATE	TEAM	NO.	YDS.	AVG.	LG	TD
09/23/18	SAINTS	7	146	20.9	75t	3
09/15/19	EAGLES	8	105	13.1	34t	1
11/17/19	at Panthers	8	143	17.9	36	1

	CALVI	N RID	LEY'S 2	2019 G	XG RE	GULA	R SEA	SON S	STATI	STICS	(FALC	:ONS)		
				REC	EIVING				RU:	SHING				
DATE	OPPONENT	P/S	NO	YDS	AVG	LG	TD	NO	YDS	AVG	LG	TD W	//L	SCORE
09/08	at Vikings	S	4	64	16.0	20t	1	0	0	0.0	0	0	L	12-28
09/15	Eagles	S	8	105	13.1	34t	1	0	0	0.0	0	0 '	W	24-20
09/22	at Colts	Р	1	6	6.0	6	0	0	0	0.0	0	0	L	24-27
09/29	Titans	S	3	32	10.7	21	0	0	0	0.0	0	0	L	10-24
10/06	at Texans	S	5	88	17.6	29t	1	0	0	0.0	0	0	L	32-53
10/13	at Cardinals	S	4	48	12.0	23	1	0	0	0.0	0	0	L	33-34
10/20	Rams	Р	4	30	7.5	14	0	0	0	0.0	0	0	L	10-37
10/27	Seahawks	Р	4	70	17.5	30	0	0	0	0.0	0	0	L	20-27
11/10	at Saints	S	3	28	9.3	15	0	1	19	19.0	19	0 '	W	26-9
11/17	at Panthers	S	8	143	17.9	36	1	0	0	0.0	0	0 '	W	29-3
11/24	Buccaneers	S	6	85	14.2	21t	1	1	15	15.0	15	0	L	22-35
11/28	Saints	S	8	91	11.4	18	0	0	0	0.0	0	0	L	18-26
12/08	Panthers	S	5	76	15.2	18	1	0	0	0.0	0	0 '	W	40-20
12/15	at 49ers					INJU	JRED RE	SERVE				,	W	29-22
12/22	Jaguars					INJU	JRED RE	SERVE				,	W	24-12
12/29	at Buccaneers					INJU	JRED RE	SERVE				,	W	28-22+
2019 T	OTALS	13-10	63	866	13.7	36	7	2	34	17.0	19	0 7	-9	

⁻ Overtime

CALVIN RIDLEY'S 2018 GXG REGULAR SEASON STATISTICS (FALCONS)

				REC	CEIVING				RUS	HING			
DATE	OPPONENT	P/S	NO	YDS	AVG	LG	TD	NO	YDS	AVG	LG	TD W/L	SCORE
09/06	at Eagles	Р	0	0	0.0	0	0	0	0	0.0	0	0 L	12-18
09/16	Panthers	Р	4	64	16.0	22	1	1	3	3.0	3	0 W	31-24
09/23	Saints	Р	7	146	20.9	75t	3	1	9	9.0	9	0 L	37-43+
09/30	Bengals	Р	4	54	13.5	30t	2	1	1	1.0	1	0 L	36-37
10/07	at Steelers	Р	4	38	9.5	21	0	0	0	0.0	0	0 L	17-41
10/14	Buccaneers	Р	3	47	15.7	22	0	0	0	0.0	0	0 W	34-29
10/22	Giants	P	5	43	8.6	19	0	0	0	0.0	0	0 W	23-20
11/04	at Washington	Р	6	71	11.8	40t	1	1	6	6.0	6	0 W	38-14
11/11	at Browns	S	3	37	12.3	31	0	1	3	3.0	3	0 L	16-28
11/18	Cowboys	Р	3	32	10.7	14	0	1	5	5.0	5	0 L	19-22
11/22	at Saints	P	8	93	11.6	50	1	0	0	0.0	0	0 L	17-31
12/02	Ravens	S	3	22	7.3	10	0	0	0	0.0	0	0 L	16-26
12/09	at Packers	S	1	10	10.0	10	0	0	0	0.0	0	0 L	20-34
12/16	Cardinals	S	5	42	8.4	14	0	0	0	0.0	0	0 W	40-14
12/23	at Panthers	Р	3	90	30.0	75t	1	0	0	0.0	0	0 W	24-10
12/30	at Buccaneers	S	5	32	6.4	12	1	0	0	0.0	0	0 W	34-32
2018 T	OTALS	16-5	64	821	12.8	75t	10	6	27	4.5	9	0 7-9	

^{+ -} Overtime

- Played in 22 games (one start) and produced 13 tackles and one pass defensed in four years.
- Originally selected by the Minnesota Vikings in the seventh round of the 2015 NFL Draft, he has also spend time with the New York Jets, Arizona Cardinals and Arizona Hotshots.
- » Notched 22 tackles (14 solo) 2.0 sacks, three quarterback hits, one forced fumble and one fumble recovery in five games for the Houston Roughnecks of the XFL in 2020.

COLLEGE

- Played in 41 games with 29 starts. Totaled 200 tackles (137 solo), 2.5 sacks and two forced fumbles.
- » Named All-South Atlantic Conference First-Team at linebacker in 2013.

PERSONAL

» Born and raised in Wadmalaw Island, South Carolina.

TRANSACTIONS

- » Selected by the Minnesota Vikings in the seventh round (232th overall) of the 2015 NFL Draft; Released on September 3, 2017.
- » Claimed off waivers by the New York Jets on September 3, 2017; Released on December 19, 2017.
- » Signed to the Arizona Cardinals practice squad on December 22, 2017; Promoted to the active roster on December 26, 2017; Waived on September 1, 2018.
- » Signed with the Arizona Hotshots of the Alliance of American Football for the 2019 season.
- » Picked by the Houston Roughnecks in October 2019 for the 2020 XFL Draft.
- Signed by the Atlanta Falcons on March 28, 2020.

	EDN	NOND RO	BIN	50	IN	' S	NF	L RI	EGU	ILAF	l SE	ASI	ON E	DEI	EN	SI	VE	S 1	ATI	ST	IC	S				
							T.	ACKL	ES			IN	ITERC	EPT	IONS	5	FU	MB	LES			ST			MIS	С
DATE	TEAM	GP	GS	ΤK	S	Α	TFL	YDS	SK	YDS	QBH	NO	YDS	LG	TD	PD	FF	FR	YDS	ΤK	S	Α	FF	FR	S	Α
2017	Cardinals	0	0	0	0	0	0	0	0.0	0.0	0	0	0	0	0	0	0	0	0	0	0	0	0	0	0	0
							٧	Vent f	rom	N.Y. J	ets to	Arizo	na.													
2017	Jets	1	0	0	0	0	0	0	0.0	0.0	0	0	0	0	0	0	0	0	0	1	1	0	0	0	0	0
2017	TOTAL	1	0	0	0	0	0	0	0.0	0.0	0	0	0	0	0	0	0	0	0	- 1	1	0	0	0	0	0
2016	Vikings	12	0	0	0	0	0	0	0.0	0.0	0	0	0	0	0	0	0	0	0	2	1	1	0	0	0	0
2015	Vikings	9	2	6	4	2	0	0	0.0	0.0	0	0	0	0	0	1	0	0	0	4	3	1	0	0	0	0
NEL TO)TAIS	22	2	6	4	2	٥	Ω	0.0	0.0	٥	٥	٥	Ω	٥	1	٥	0	٥	7	5	2	Ω			$\overline{\cap}$

		EDMONI) ROI	31N	SC	IN	' S	NFL	PO	STS	EAS	ON	DE	FEI	ISI	VE	S 1	ΓA'	TIST	ric	5					
							Т	ACKL	ES			۱N	NTERC	EPT	ION:	5	FL	JMB	BLES			ST			MI:	SC
DATE	TEAM	GP	GS	TK	S	Α	TFL	YDS	SK	YDS	QBH	NO	YDS	LG	TD	PD	FF	FR	YDS	TK	S	Α	FF	FR	S	Α
2015	Vikings	1	0	0	0	0	0	0	0.0	0.0	0	0	0	0	0	0	0	0	0	1	1	0	0	0	0	0
NFL TO	OTALS	1	0	0	0	0	0	0	0.0	0.0	0	0	0	0	0	0	0	0	0	1	1	0	0	0	0	0

EDMOND ROBINSON'S SINGLE-GAME HIGHS: DEFENSIVE

Total Tackles	4 vs. New York Giants, Dec 27, 2015	Special Teams Tackles 2 at Oakland Raiders, Nov 15, 2015
	1 vs. Chicago Bears, Dec 20, 2015	1 at Buffalo Bills, Sep 10, 2017
	1 at Arizona Cardinals, Dec 10, 2015	1 at Green Bay Packers, Dec 24, 2016
Passes Defensed	1 vs. Chicago Bears, Dec 20, 2015	3 more at 1.

EDMOND ROBINSON'S SINGLE-GAME HIGHS - POSTSEASON: DEFENSIVE

Special Teams Tackles 1 vs. Seattle Seahawks, Jan 10, 2016

EDMOND ROBINSON'S 2017 GXG REGULAR SEASON STATISTICS (JETS/CARDINALS)

																	_	_				
					T.	ACKLI	ES			INTE	RCE	PTION	S	FUM	BLES		ST		MI	SC		
DATE	OPPONENT	P/S	TK	S A	SK	YDS [*]	TFL Y	DS C	QBH	NO Y	DS L	G TD	PD	FF FF	R YDS	TK S	A	FF F	R S	Α	W/L	SCORE
09/10	at Bills	Р	0 (0 0	0.0	0.0	0	0	0	0	0	0 0	0	0 0	0	1.1	1 0	0	0 0	0	L	12-21
09/17	at Raiders									DID	NOT	PLAY	,								L	20-45
09/24	Dolphins									DID	NOT	PLAY	,								W	20-6
10/01	Jaguars									DID	NOT	PLAY	,								W	23-20+
10/15	Patriots									DID	NOT	PLAY	′								L	17-24
10/22	at Dolphins									DID	NOT	PLAY	,								L	28-31
10/29	Falcons									DID	NOT	PLAY	′								L	20-25
11/02	Bills									INJUF	RED F	RESERV	/E								W	34-21
11/12	at Buccaneers									INJUF	RED F	RESERV	/E								L	10-15
11/26	Panthers									INJUF	RED F	RESERV	/E								L	27-35
12/03	Chiefs									INJUF	RED F	RESERV	/E								W	38-31
12/10	at Broncos									INJUF	RED F	RESERV	/E								L	0-23
12/17	at Saints									INJUF	RED F	RESERV	/E								L	19-31
12/24	Chargers									INJUF	RED F	RESERV	/E								L	7-14
									Wen	t from	Jets	to Ca	rdina	ls.								
12/31	at Seahawks									11	NACT	ΓIVE									W	26-24
2017 TO	OTALS	1-0	0 (0 0	0.0	0.0	0	0	0	0	0	0 0	0	0 (0	1 1	1 0	0	0 0	0	5-10	

^{+ -} Overtime

- In 12 seasons, has completed 4,460-of-6,817 pass attempts for 51,186 yards and 321 touchdowns.
- » Owns franchise records for career passing yards (51,186), career pass attempts (6,817), career completions (4,460), career touchdowns (321), career passer rating (94.6), career completion percentage (65.4), and career 300yard games (64).
- » Named NFL MVP and Offensive Player of the Year by the Associated Press after completing 69.9 percent of his passes for 4,944 yards with 38 touchdowns and a 117.1 passer rating in 2016. Posted a passer rating above 100 in 12 of 16 games, tying Tom Brady and Steve Young for the second-most such games in a single season.
- Earned his fourth career Pro Bowl nod and his first AP All-Pro selection in 2016.
- Has set single-season franchise marks for passing yards (4,944), pass attempts (651), completions (439), completion percentage (69.9), touchdown passes (38), and 300-yard games (7). Also owns the club records for consecutive passes without an interception (272) and consecutive completions (22).
- Surpassed Peyton Manning (50,128 yards) for the most passing yards through a player's first 12 seasons in NFL history.
- Eclisped 50,000 passing yards in 186 career games, becoming the 10th quarterback in NFL history to reach 50,000 passing yards and the second-fastest quarterback to reach the mark behind only Drew Brees (183 games).
- » Became the 11th quarterback in NFL history with at least 300 career touchdown passes.
- Completed 408-of-616 pass attempts (66.2%) for 4,466 yards and 26 touchdowns in 2019, marking his ninth-consecutive season with at least 4,000 passing yards, the second-longest such streak in league history and the longest active streak in the NFL.
- » Became the fastest player in NFL history to reach 40,000 passing yards in 2017, accomplishing the feat in 151 games (Drew Brees 152).
- Set franchise records for passing yards (4,944), touchdowns (38), passer rating (117.1), completion percentage (69.9), and 25+ yard passes (42) in 2016.
- » Ryan's 117.1 passer rating in 2016 was the sixth-highest in a single season in NFL history.
- Set an NFL record by completing touchdown passes to 13 different receivers in 2016.
- » Completed 17-of-23 passes for 284 yards and threw a pair of touchdowns in Super Bowl LI against New England. His 144.1 passer rating was the fourth-highest in Super Bowl history.
- Led the Falcons to their second NFC title after throwing for 392 yards and four touchdowns in the conference championship game in 2016. Ryan completed 71.1 percent of his passes and finished the game with a 139.4 passer rating. He also scrambled for a 14-yard touchdown, his first TD run since 2012.
- » Completed 407-of-614 pass attempts (66.3 percent) for 4,591 yards with 21 touchdowns, 16 interceptions, and an 89.0 quarterback rating in 2015. Became one of four passers to throw for 4,000 yards in each of the last five seasons. Also eclipsed 200 career touchdown passes.
- » Became the fifth-fastest QB to pass for 30,000 yards, accomplishing the feat in his 117th game - Kurt Warner (114 games), Dan Marino (114 games), Peyton Manning (115 games), and Aaron Rodgers (116 games).
- In 2014, set single-game records for passer rating (155.9), completion percentage (87.5), and passing yards (448).
- » Completed 415 of 628 passes (66.1 percent) for 4,694 yards and 28 touchdowns, while posting 93.9 passer rating in 2014. Posted his fifth straight season throwing for 4,000 yards only QB in franchise history to do so.
- » Broke former Falcons QB Steve Bartkowski's franchise record for career passing touchdowns (181) in 2014.
- Completed 439 of 651 pass attempts (67.4 percent) for 4,515 yards with 26 touchdowns, 17 interceptions, and an

- 89.6 quarterback rating. Became the first quarterback in club history to throw for 4,000 yards in three straight seasons in 2013.
- Continued to rewrite the Falcons record books in his sixth NFL season (2013), topping his own franchise records for attempts (651) and completions (439) while breaking QB Steve Bartkowski's record for career passing yards with 23,472.
- » Broke QB Steve Bartkowski's franchise record for career completions with his 1,872nd career completion on a 32-yard pass to WR Harry Douglas at Carolina (11/3/13). Bartkowski completed 1,871 passes in 11 seasons with the Falcons while Ryan completed 2,093 passes in his first six NFL seasons.
- Earned his second career Pro Bowl nod in 2012 after completing 422 of 615 pass attempts with an NFL-best 68.6 completion percentage for 4,719 yards with 32 touchdowns and a 99.1 passer rating.
- » Ryan earned his 50th career win in his 69th career start, with a 30-17 victory over the Eagles in Week 8 (10/28/12). He tied QB Ben Roethlisberger as the second-fastest active quarterback to reach the 50 win milestone. QB Tom Brady is the only active quarterback to reach 50 wins in fewer games (65).
- » Led the Falcons to a 13-3 regular season record and a trip to the NFC Championship Game in 2012. Picked up his first career playoff win, topping Seattle in the NFC Divisional round.
- His 68.6 completion percentage led the NFL in 2012 and was the 13th best single-season performance by any NFL quarterback attempting at least 300 passes.
- » Joined NFC South rival QB Drew Brees as the only quarterbacks in NFL history to attempt 600+ passes and complete 68+ percent of those passes in a single season in 2012.
- » Broke QB Steve Bartkowski's franchise record of 197 consecutive pass attempts without an interception by tossing 272 attempts without an INT before being picked off at San Diego (9/23/12).
- » Set a franchise record by completing 22 consecutive pass attempts, including his first 12 at Detroit (12/22/12), which was tied for the third-longest in NFL history.
- Completed 30 of 42 pass attempts for a Falcons' playoff record 396 yards with three touchdowns and a 114.8 passer rating in the NFC Championship Game vs. San Francisco (1/20).
- » Broke QB Steve Bartkowski franchise record of 23,470 career passing yards in 2013.
- » His 56 wins in his first five seasons were the most by any starting quarterback in his first five seasons in NFL history.
- » Completed 347 of 566 pass attempts (61.3 percent) for 4,177 yards with 29 touchdown passes, 12 interceptions and a 92.2 passer rating in 2011.
- » Joined QB Dan Marino and QB Joe Flacco as one of three quarterbacks since 1950 to post 40-or-more wins in their first four seasons after leading the Falcons to an 11-5 record in 2011.
- Earned his first Pro Bowl selection in 2010. In 16 starts, set franchise records with 357 completions on 571 pass attempts. Threw for career-highs with 3,705 yards and 28 touchdowns with a career-low nine interceptions and a 91.0 passer rating.
- w With a 31-10 win over the Carolina Panthers in the season finale in 2010, Ryan tied Hall of Fame QB Dan Marino for the most wins by a quarterback in his first three seasons since the 1970 AFL-NFL merger with 33. In three seasons, Ryan posted a 33-13 record.
- Searned NFC Offensive Player of the Month honors in November (2010) after completing 106 of 153 pass attempts (69.3 percent) for 1,001 yards, seven touchdowns and zero interceptions in leading the Falcons to a 4-0 record in the month.
- Named Associated Press NFL Offensive Rookie of the Year and Sporting News Rookie of the Year after completing 265 of 434 passes for 3,440 yards, 16 touchdowns and 11 interceptions for an 87.7 passer rating in his first season.
- His 3,440 passing yards in 2008 ranked sixth in a single

- season in team history as he became one of two rookie quarterbacks in NFL history to amass over 3,000 passing yards in his first season (Peyton Manning).
- » Became the first rookie quarterback in club history to win 11 games and, along with Baltimore Ravens quarterback Joe Flacco, was the first rookie quarterback to start all 16 games and lead their teams to the playoffs.
- Tied with Flacco by posting the best regular season record (since the 1970 merger) by a rookie quarterback who started all 16 games (11-5).
- » Became the first player in franchise history to earn NFC Rookie of the Month accolades (October of 2008) while earning conference offensive player of the week honors (9) and Diet Pepsi Rookie of the Week twice (Weeks 6 and 15).

HONORS

- » AP NFL Most Valuable Player (2016)
- » AP First-Team All-Pro (2016)
- » Pro Bowl Selection (4x 2010, 2012, 2014, 2016)
- » AP Offensive Player of the Year (2016)
- » NFC Offensive Player of the Month (3x November 2010; September 2012; September 2016)
- » NFC Offensive Player of the Week (8x Week 9, 2008; Week 14, 2011; Week 16, 2012; Week 7, 2013; Week 1, 2014; Week 3, 2014; Week 9, 2016; Week 17, 2016)
- Atlanta Falcons Walter Payton NFL Man of the Year Award Nominee (2016)

COLLEGE

- » Following a stellar career at Boston College, emerged as a Heisman Trophy candidate while earning ACC Player of the Year honors as a senior.
- » Ranked eighth in the nation in total offense and established school records for 400-yard passing performances in both a career and a season while tallying 4,507 yards in 2007. His five 400-yard performances in a career broke the school record set by Doug Flutie and his four games with over 400 yards in 2007 also set a Boston College season record.
- » Completed 807 of 1,347 passes for 9,313 yards and 56 touchdowns in his Eagle career.
- » His 807 completions and 1,347 attempts established school career-records while his completion percentage of

- 59.9 ranked third in school annals.
- » His 9,313 passing yards placed him third on the Boston College all-time record list behind Doug Flutie and Glenn Foley.
- With his 388 pass completions in 2007, Ryan joined Philip Rivers of North Carolina State and Ben Bennett of Duke as the only quarterbacks in ACC history to complete 300 passes in a season.
- » Ryan's 31 touchdown passes in 2007 broke the old school season-record of 27 by Doug Flutie in 1984.
- His career-high 435 yards against Georgia Tech in 2007 rank sixth on the school's game-record passing list.
- With five touchdown passes against Wake Forest in 2007, Ryan finished one shy of tying the school record of six, held by Flutie.
- Of the Division I-A quarterbacks in the draft who started 24 or more games, Ryan won 76.5 percent of his 34 starts.

PERSONAL

- Attended William Penn Charter School in Philadelphia, Pa. and earned All-East honors from Tom Lemming's Prep Football Report.
- Captured All-Southeastern Pennsylvania accolades as a senior quarterback in addition to receiving All-City firstteam honors in 2002 and second-team recognition in 2001.
- Threw for more than 1,300 yards with 15 touchdowns and just two interceptions as a senior.
- » Captained the school's basketball and baseball teams.
- 2004 recipient of Boston College's Mall Scholar-Athlete Award.
- » Son of Michael and Bernice Ryan and has three siblings.
- » Holds the annual Matt Ryan Celebrity Am Classic to benefit Children's Healthcare of Atlanta at TPC Sugarloaf.
- » Hosts the annual Matt Ryan Football camp at Centennial High School, providing area youth the opportunity to learn football fundamentals from some of Ryan's teammates as well as area youth coaches.
- » Participated as a celebrity waiter for the 4th annual Huddle Up for Miracles hosted by Head Coach Mike Smith at 103 West in Atlanta to benefit Children's Miracle Network.
- Participated in the Extra Yard partnership program the past (3) seasons and has purchased (40) season tickets and t-shirts for the Metro Atlanta Boys & Girls Club.

IN THE COMMUNITY

Giving Back

- » Ryan has partnered annually with the Make-A-Wish Foundation, granting "Meet Matt Ryan" wishes throughout the year. During the 2018 season, Ryan welcomed fifteen-year-old Alex, who was battling a life-threatening liver disease, to become a real member of the Brotherhood.
- » Each season, Ryan regularly takes part in the NFL's My Cause My Cleats campaign, which features players wearing customized cleats promoting charitable causes during games.
- » Donated \$500,000 and raised nearly \$1.3 million toward a GoFundMe fundraiser he established aimed at advancing lives in the black community of Atlanta in June of 2020.

Matt Ryan Foundation

- Since being drafted in 2008, Ryan has developed a strong and special bond with the Children's Healthcare of Atlanta. In 2010, he began annually hosting the "Matt Ryan Celebrity-Am Golf Tournament" with proceeds benefitting the Aflac Cancer and Blood Disorders Center of Children's Healthcare of Atlanta.
- » In addition to his golf tournament, Ryan also raises funds for the Aflac Cancer and Blood Disorders Center of CHOA through his annual "Dinner for Two with No. 2".

Honors

» In 2016, Ryan was nominated by the Falcons as the 2016 Walter Payton NFL Man of the Year, which recognizes an NFL player for outstanding community service activities off the field, as well as excellence on the field.

TRANSACTIONS

- » Selected as a first round (3rd pick overall) draft choice by Atlanta in 2008.
- » Signed a five-year contract extension on July 25, 2013.
- » Signed a five-year contract extension on May 4, 2018.

		MATT	RYAN	I'S NFL	. REGU	LAR :	SEASOI	N PAS	SING	STAT	risti	cs		
DATE	TEAM	GP	GS	ATT.	CMP.	PCT.	YDS	AVG.	TD	INT.	LG	SK	LST	RATE
2019	Falcons	15	15	616	408	66.2	4,466	7.3	26	14	93t	48	316	92.1
2018	Falcons	16	16	608	422	69.4	4,924	8.1	35	7	75t	42	296	108.1
2017	Falcons	16	16	529	342	64.7	4,095	7.7	20	12	88t	24	156	91.4
2016	Falcons	16	16	534	373	69.9	4,944	9.3	38	7	76t	37	235	117.1
2015	Falcons	16	16	614	407	66.3	4,591	7.5	21	16	70t	30	206	89.0
2014	Falcons	16	16	628	415	66.1	4,694	7.5	28	14	79	31	205	93.9
2013	Falcons	16	16	651	439	67.4	4,515	6.9	26	17	81t	44	298	89.6
2012	Falcons	16	16	615	422	68.6	4,719	7.7	32	14	80t	28	210	99.1
2011	Falcons	16	16	566	347	61.3	4,177	7.4	29	12	80t	26	173	92.2
2010	Falcons	16	16	571	357	62.5	3,705	6.5	28	9	46	23	158	91.0
2009	Falcons	14	14	451	263	58.3	2,916	6.5	22	14	90t	19	92	80.9
2008	Falcons	16	16	434	265	61.1	3,440	7.9	16	11	70t	17	104	87.7
TOTAL	.S	189	189	6,817	4,460	65.4	51,186	7.5	321	147	93t	369	2,449	94.6

		MA	TT RY	'AN'S I	NFL PO	STSE	ASON F	ASSIN	IG ST	ATIST	ics			
DATE	TEAM	GP	GS	ATT.	CMP.	PCT.	YDS	AVG.	TD	INT.	LG	SK	LST	RATE
2017	Falcons	2	2	66	43	65.2	428	6.5	2	0	52	6	35	93.5
2016	Falcons	3	3	98	70	71.4	1,014	10.3	9	0	73t	8	59	135.3
2012	Falcons	2	2	77	54	70.1	646	8.4	6	3	47t	1	0	105.2
2011	Falcons	1	1	41	24	58.5	199	4.9	0	0	21	2	16	71.1
2010	Falcons	1	1	29	20	69.0	186	6.4	1	2	22	5	37	69.0
2008	Falcons	1	1	40	26	65.0	199	5.0	2	2	28	3	9	72.8
TOTAL	S	10	10	351	237	67.5	2,672	7.6	20	7	73t	25	156	100.8

		MATT	RYAN	S NFL REGULAR SEASON	RUSHING STATIST	ICS
DATE	TEAM	NO.	YDS.	AVG.	LG	TD
2019	Falcons	34	147	4.3	12	1
2018	Falcons	33	125	3.8	15	3
2017	Falcons	32	143	4.5	16	0
2016	Falcons	35	117	3.3	18	0
2015	Falcons	36	63	1.8	18	0
2014	Falcons	29	145	5.0	15	0
2013	Falcons	17	55	3.2	17	0
2012	Falcons	34	141	4.1	16	1
2011	Falcons	37	84	2.3	12	2
2010	Falcons	46	122	2.7	20	0
2009	Falcons	30	49	1.6	7	1
2008	Falcons	55	104	1.9	17	1
TOTAL	.S	418	1,295	3.1	20	9

		MA	TT RY	AN'S NFL POSTSEASO	N RUSHING STATIST	ICS
DATE	TEAM	NO.	YDS.	AVG.	LG	TD
2017	Falcons	6	5	0.8	4	0
2016	Falcons	6	20	3.3	14t	1
2012	Falcons	3	9	3.0	6	0
2011	Falcons	3	3	1.0	3	0
2010	Falcons	1	0	0.0	0	0
2008	Falcons	4	6	1.5	2	0
TOTAL	.S	23	43	1.9	14t	1

MATT RYAN'S SINGLE-GAME HIGHS: QUARTERBACK

61 at Arizona Cardinals, Oct 27, 2013 Passer Rating 155.9 vs. Tampa Bay Buccaneers, Sep 18, 2014 Pass Attempts 54 vs. New England Patriots, Sep 29, 2013 148.4 vs. Tampa Bay Buccaneers, Oct 20, 2013 53 vs. Tennessee Titans, Sep 29, 2019 148.1 vs. New Orleans Saints, Sep 23, 2018 **Pass Completions** 38 at Cleveland Browns, Nov 11, 2018 Rush Attempts 6 at New York Jets, Oct 29, 2017 37 vs. Tampa Bay Buccaneers, Nov 01, 2015 6 vs. Carolina Panthers. Dec 27, 2015 37 at San Francisco 49ers, Dec 23, 2013 ...7 more at 6. Yards Passing 503 vs. Carolina Panthers, Oct 02, 2016 Rushing Yards 37 at New England Patriots, Oct 22, 2017 448 vs. New Orleans Saints, Sep 07, 2014 29 at Tampa Bay Buccaneers, Dec 18, 2017 421 vs. New England Patriots, Sep 29, 2013 28 at Cincinnati Bengals, Sep 14, 2014 TD Passes 5 vs. New Orleans Saints, Sep 23, 2018 Longest Runs 20 vs. New Orleans Saints, Dec 27, 2010 4 at Arizona Cardinals, Oct 13, 2019 18 at New Orleans Saints, Sep 26, 2016 4 at Washington Redskins, Nov 04, 2018 18 at Dallas Cowboys, Sep 27, 2015 7 more at 1 Rushing TDs 2 vs. Carolina Panthers, Sep 16, 2018 Long Passes 93t vs. Carolina Panthers, Dec 08, 2019 1 at Houston Texans, Oct 06, 2019 90t at San Francisco 49ers, Oct 11, 2009 1 vs. Arizona Cardinals, Dec 16, 2018 88t at Chicago Bears, Sep 10, 2017 ...5 more at 1. Completion Percentage 87.5 vs. Tampa Bay Buccaneers, Sep 18, 2014 85.7 vs. Green Bay Packers, Nov 28, 2010 85.3 at Indianapolis Colts, Sep 22, 2019 MATT RYAN'S SINGLE-GAME HIGHS - POSTSEASON: OUARTERBACK Pass Attempts 42 vs. San Francisco 49ers, Jan 20, 2013 Passer Rating 144.1 vs. New England Patriots, Feb 05, 2017 41 at New York Giants, Jan 08, 2012 139.4 vs. Green Bay Packers, Jan 22, 2017 125.7 vs. Seattle Seahawks, Jan 14. 2017 40 at Arizona Cardinals, Jan 03, 2009 **Pass Completions** 30 vs. San Francisco 49ers, Jan 20, 2013 Rush Attempts 6 at Los Angeles Rams, Jan 06, 2018 27 vs. Green Bay Packers, Jan 22, 2017 4 at Arizona Cardinals, Jan 03, 2009 26 vs. Seattle Seahawks, Jan 14, 2017 3 vs. Green Bay Packers, Jan 22, 2017 ...1 more at 26. 2 more at 3 Yards Passing 396 vs. San Francisco 49ers, Jan 20. Rushing Yards 23 vs. Green Bay Packers, Jan 22, 2017 2013 6 vs. Seattle Seahawks, Jan 13, 2013

Rushing TDs

6 at Arizona Cardinals, Jan 03, 2009

14t vs. Green Bay Packers, Jan 22, 2017

9 vs. Green Bay Packers, Jan 22, 2017

6 vs. Seattle Seahawks, Jan 13, 2013

1 vs. Green Bay Packers, Jan 22, 2017

392 vs. Green Bay Packers, Jan 22, 2017
338 vs. Seattle Seahawks, Jan 14, 2017

TD Passes 4 vs. Green Bay Packers, Jan 22, 2017

Longest Runs

3 vs. Seattle Seahawks, Jan 14, 2017 3 vs. San Francisco 49ers, Jan 20, 2013 1 more at 3

...I more at 3.

Long Passes 73t vs. Green Bay Packers, Jan 22, 2017 53 vs. Seattle Seahawks, Jan 14, 2017 52 at Los Angeles Rams, Jan 06, 2018

Completion Percentage 73.9 vs. New England Patriots, Feb 05, 2017
71.4 vs. San Francisco 49ers, Jan 20,

2013 71.1 vs

71.1 vs. Green Bay Packers, Jan 22, 2017

	MATT RYAN'S	300-YARD I	PASSING GAME	ES (64): REGUL <i>i</i>	AR SEASON	
DATE	TEAM	NO.	YDS.	AVG.	LG	TD
10/12/08	BEARS	22	301	13.7	47	1
12/07/08	at Saints	24	315	13.1	59	1
10/11/09	at 49ers	22	329	15.0	90t	2
11/11/10	RAVENS	32	316	9.9	33t	3
09/11/11	at Bears	31	319	10.3	32	0
09/25/11	at Buccaneers	26	330	12.7	49	1
11/13/11	SAINTS	29	351	12.1	46	2
11/20/11	TITANS	22	316	14.4	43	1
12/11/11	at Panthers	22	320	14.5	75t	4
12/26/11	at Saints	34	373	11.0	40	1
09/30/12	PANTHERS	25	369	14.8	60t	3
10/07/12	at Washington	34	345	10.1	29	2
11/04/12	COWBOYS	24	342	14.3	48	0
11/11/12	at Saints	34	411	12.1	52	3
11/18/12	CARDINALS	28	301	10.8	37	0
11/25/12	at Buccaneers	26	353	13.6	80t	1
12/09/12	at Panthers	34	342	10.1	21	2
09/08/13	at Saints	25	304	12.2	50	2
09/15/13	RAMS	33	374	11.3	81t	2
09/29/13	PATRIOTS	34	421	12.4	49	2
10/07/13	JETS	36	319	8.9	46	2
10/27/13	at Cardinals	34	301	8.9	25	1
12/01/13	at Bills	28	311	11.1	29	1
12/23/13	at 49ers	37	348	9.4	59	2
09/07/14	SAINTS	31	448	14.5	54t	3
10/05/14	at Giants	29	316	10.9	74t	1
11/30/14	CARDINALS	30	361	12.0	41	2
12/08/14	at Packers	24	375	15.6	79	4
12/14/14	STEELERS	26	310	11.9	46	2
12/21/14	at Saints	30	322	10.7	36	1
09/20/15	at Giants	30	363	12.1	41	1
11/01/15	BUCCANEERS	37	397	10.7	35	2
11/08/15	at 49ers	30	303	10.1	54	1
12/27/15	PANTHERS	23	306	13.3	70t	1
01/03/16	SAINTS	24	334	13.9	42t	2
09/11/16	BUCCANEERS	27	334	12.4	59	2
09/18/16	at Raiders	26	396	15.2	48	3
10/02/16	PANTHERS	28	503	18.0	75t	4
10/16/16	at Seahawks	27	335	12.4	46t	3
11/03/16	at Buccaneers	25	344	13.8	32t	4
01/01/17	SAINTS	27	331	12.3	35	4
09/10/17	at Bears	21	321	15.3	88t	1
11/05/17	at Panthers	24	313	13.0	40	2
11/26/17	BUCCANEERS	26	317	12.2	44	1
12/31/17	PANTHERS	28	317	11.3	27	1
09/23/18		26	374	14.4	75t	5
09/30/18	BENGALS	29	419	14.4	49	3
10/14/18	BUCCANEERS	31	355	11.5	35t	3
10/14/18	GIANTS	31	379	12.2	47t	1
11/04/18	at Washington	26	350	13.5	40t	4
			330	8.7		
11/11/18	at Browns	38			31	2
11/22/18	at Saints	35	377	10.8	50	2

12/30/18	at Buccaneers	31	378	12.2	37	2
09/08/19	at Vikings	33	304	9.2	23	2
09/15/19	EAGLES	27	320	11.9	54t	3
09/22/19	at Colts	29	304	10.5	34	3
09/29/19	TITANS	35	397	11.3	28	0
10/06/19	at Texans	32	330	10.3	29t	3
10/13/19	at Cardinals	30	356	11.9	30	4
11/17/19	at Panthers	21	311	14.8	48	1
11/28/19	SAINTS	35	312	8.9	23	2
12/08/19	PANTHERS	20	313	15.7	93t	2
12/22/19	JAGUARS	32	384	12.0	32	1
12/29/19	at Buccaneers	30	313	10.4	35t	1

	MATT RYAN'S 300-YARD PASSING GAMES (3): POSTSEASON												
DATE	TEAM	NO.	YDS.	AVG.	LG	TD							
01/20/13	49ERS	30	396	13.2	46t	3							
01/14/17	SEAHAWKS	26	338	13.0	53	3							
01/22/17	PACKERS	27	392	14.5	73t	4							

	MAT	T RY	N'S	201	9 GX	G RI	EGUI	LAR	SE	ASI	DN	STATI	STIC	S (F	ALC	:ON	IS)		
							PA	SSING	ì					R	USHII	٧G			
DATE	OPPONENT	P/S	ATT	CMP	YDS	PCT	Y/A	Y/C	TD	INT	LG	SK/YD	RATE	ATT	YDS	LG	TD	W/L	SCORE
09/08	at Vikings	S	46	33	304	71.7	6.6	9.2	2	2	23	4/32	85.8	2	24	12	0	L	12-28
09/15	Eagles	S	43	27	320	62.8	7.4	11.9	3	3	54t	1/10	79.6	2	3	4	0	W	24-20
09/22	at Colts	S	34	29	304	85.3	8.9	10.5	3	1	34	0/0	121.1	2	3	4	0	L	24-27
09/29	Titans	S	53	35	397	66.0	7.5	11.3	0	0	28	5/33	88.3	2	18	12	0	L	10-24
10/06	at Texans	S	46	32	330	69.6	7.2	10.3	3	1	29t	2/14	102.6	3	7	7	1	L	32-53
10/13	at Cardinals	S	36	30	356	83.3	9.9	11.9	4	0	30	2/15	144.9	2	7	6	0	L	33-34
10/20	Rams	S	27	16	159	59.3	5.9	9.9	0	1	39	5/38	60.6	1	2	2	0	L	10-37
10/27	Seahawks								INA	CTIV	Έ							L	20-27
11/10	at Saints	S	35	20	182	57.1	5.2	9.1	2	1	54	1/8	78.5	2	13	8	0	W	26-9
11/17	at Panthers	S	31	21	311	67.7	10.0	14.8	1	0	48	3/19	111.1	2	0	1	0	W	29-3
11/24	Buccaneers	S	46	23	271	50.0	5.9	11.8	0	1	53	6/46	59.2	1	8	8	0	L	22-35
11/28	Saints	S	50	35	312	70.0	6.2	8.9	2	2	23	9/53	83.1	3	21	9	0	L	18-26
12/08	Panthers	S	34	20	313	58.8	9.2	15.7	2	0	93t	1/11	109.1	1	8	8	0	W	40-20
12/15	at 49ers	S	39	25	210	64.1	5.4	8.4	2	0	28	2/9	95.0	5	27	9	0	W	29-22
12/22	Jaguars	S	45	32	384	71.1	8.5	12.0	1	2	32	1/1	85.8	4	6	9	0	W	24-12
12/29	at Buccaneers	S	51	30	313	58.8	6.1	10.4	1	0	35t	6/27	83.2	2	0	1	0	W	28-22+
2019 T	OTALS	15-15	616	408	4,466	66.2	7.3	10.9	26	14	93t	48/316	92.1	34	147	12	1	7-9	

^{+ -} Overtime

MATT RYAN'S 2018 GXG REGULAR SEASON STATISTICS (FALCONS)

				PASSING							RUSHING								
DATE	OPPONENT	P/S	ATT	CMP	YDS	PCT	Y/A	Y/C	TD	INT	LG	SK/YD	RATE	ATT	YDS	LG	TD	W/L	SCORE
09/06	at Eagles	S	43	21	251	48.8	5.8	12.0	0	1	36	4/26	57.4	2	8	6	0	L	12-18
09/16	Panthers	S	28	23	272	82.1	9.7	11.8	2	1	30	0/0	116.1	4	18	8t	2	W	31-24
09/23	Saints	S	35	26	374	74.3	10.7	14.4	5	0	75t	3/15	148.1	4	12	7	0	L	37-43+
09/30	Bengals	S	39	29	419	74.4	10.7	14.4	3	0	49	3/16	134.5	2	5	4	0	L	36-37
10/07	at Steelers	S	38	26	285	68.4	7.5	11.0	1	0	43t	6/43	99.1	1	10	10	0	L	17-41
10/14	Buccaneers	S	41	31	355	75.6	8.7	11.5	3	0	35t	1/8	125.6	1	13	13	0	W	34-29
10/22	Giants	S	39	31	379	79.5	9.7	12.2	1	0	47t	3/23	115.7	2	1	2	0	W	23-20
11/04	at Washington	S	38	26	350	68.4	9.2	13.5	4	1	40t	2/13	121.6	0	0	0	0	W	38-14
11/11	at Browns	S	52	38	330	73.1	6.3	8.7	2	0	31	2/19	102.2	3	13	8	0	L	16-28
11/18	Cowboys	S	34	24	291	70.6	8.6	12.1	1	1	34t	3/17	94.1	1	1	1	0	L	19-22
11/22	at Saints	S	47	35	377	74.5	8.0	10.8	2	1	50	6/37	102.9	2	16	9	0	L	17-31
12/02	Ravens	S	26	16	131	61.5	5.0	8.2	1	0	17	3/34	87.2	2	4	5	0	L	16-26
12/09	at Packers	S	42	28	262	66.7	6.2	9.4	3	1	28	2/25	97.5	1	0	0	0	L	20-34
12/16	Cardinals	S	36	22	231	61.1	6.4	10.5	2	0	22	2/11	98.3	3	18	15	1	W	40-14
12/23	at Panthers	S	26	15	239	57.7	9.2	15.9	3	0	75t	1/6	126.9	1	-1	-1	0	W	24-10
12/30	at Buccaneers	S	44	31	378	70.5	8.6	12.2	2	1	37	1/3	102.3	4	7	10	0	W	34-32
2010 T	OTALC	16-16	600	422	1021	(0.4	0.1	11 7	2.	7	75+	12/206	1001	22	125	1.	3	7_Q	

^{+ -} Overtime

	MATT RYAN'S 2017 GXG REGULAR SEASON STATISTICS (FALCONS)																		
							PA	SSING	ì					R	USHII	NG			
DATE	OPPONENT	P/S	ATT	CMP	YDS	PCT	Y/A	Y/C	TD	INT	LG	SK/YD	RATE	ATT	YDS	LG	TD	W/L	SCORE
09/10	at Bears	S	30	21	321	70.0	10.7	15.3	1	0	88t	2/13	116.1	3	11	13	0	W	23-17
09/17	Packers	S	28	19	252	67.9	9.0	13.3	1	0	34	3/29	108.0	1	8	8	0	W	34-23
09/24	at Lions	S	35	24	294	68.6	8.4	12.3	2	3	40t	2/17	77.6	1	-1	-1	0	W	30-26
10/01	Bills	S	42	24	242	57.1	5.8	10.1	1	2	39	1/0	61.8	1	8	8	0	L	17-23
10/15	Dolphins	S	35	24	248	68.6	7.1	10.3	1	- 1	40t	2/9	86.4	0	0	0	0	L	17-20
10/22	at Patriots	S	33	23	233	69.7	7.1	10.1	1	0	22	1/10	99.7	3	37	16	0	L	7-23
10/29	at Jets	S	29	18	254	62.1	8.8	14.1	2	0	53	1/8	113.3	6	17	14	0	W	25-20
11/05	at Panthers	S	38	24	313	63.2	8.2	13.0	2	1	40	2/11	95.6	1	-1	-1	0	L	17-20
11/12	Cowboys	S	29	22	215	75.9	7.4	9.8	2	1	34	1/11	104.8	0	0	0	0	W	27-7
11/20	at Seahawks	S	27	19	195	70.4	7.2	10.3	2	0	29	1/5	115.5	3	12	14	0	W	34-31
11/26	Buccaneers	S	35	26	317	74.3	9.1	12.2	1	0	44	0/0	111.2	1	1	1	0	W	34-20
12/03	Vikings	S	29	16	173	55.2	6.0	10.8	0	0	20	0/0	72.9	1	1	1	0	L	9-14
12/07	Saints	S	27	15	221	55.6	8.2	14.7	1	3	38	1/10	55.2	3	0	2	0	W	20-17
12/18	at Buccaneers	S	31	17	212	54.8	6.8	12.5	1	0	29	1/3	87.0	3	29	12	0	W	24-21
12/24	at Saints	S	36	22	288	61.1	8.0	13.1	1	1	44	5/24	84.0	2	7	8	0	L	13-23
12/31	Panthers	S	45	28	317	62.2	7.0	11.3	1	0	27	1/6	90.7	3	14	13	0	W	22-10
2017 To	OTALS	16-16	529	342	4,095	64.7	7.7	12.0	20	12	88t	24/156	91.4	32	143	16	0	10-6	

	MATT RYAN'S 2017 GXG POSTSEASON STATISTICS (FALCONS)																		
	PASSING RUSHING																		
DATE	OPPONENT	P/S	ATT	CMP	YDS	PCT	Y/A	Y/C	TD	INT	LG	SK/YD	RATE	ATT	YDS	LG	TD	W/L	SCORE
01/06	at Rams	S	30	21	218	70.0	7.3	10.4	1	0	52	3/20	101.8	6	5	4	0	W	26-13
01/13	at Eagles	S	36	22	210	61.1	5.8	9.5	1	0	24	3/15	86.6	0	0	0	0	L	10-15
2017 T	OTALS	2-2	66	43	428	65.2	6.5	10.0	2	0	52	6/35	93.5	6	5	4	0	1-1	

- In 14 seasons, has played in 154 games with 93 starts. Schaub has thrown for 25,467 yards with 136 touchdowns against 91 interceptions and has a career passer rating of 89.5.
- Schaub is a two-time Pro Bowler (2009 and 2012) and was the Pro Bowl MVP in 2009.
- Completed 50-of-67 pass attempts (74.6%) for 580 yards and three touchdowns in six games with one start in 2019.
- » Passed for 460 yards on 39-of-52 passing (75.0%) and one touchdown against Seattle in Week 8 of 2019. His 39 completions set a single-game franchise record and his 460 passing yards ranked second in a single game in franchise history.
- >> He was named AFC Offensive Player of the Week (Week 11, 2012; Week 6, 2010; Week 2, 2009 and Week 14, 2008), FedEx Air NFL Player of the Week (Week 11, 2012; Week 2, 2010) and won the Texans Ed Block Courage Award winner in 2012.
- Threw for the second-most yards in a single game in NFL history (tied with Warren Moon), producing a Texans' franchise-record 527 yards and 5 TDs (a then-franchise record) on 43-of-55 passing (78.2%) vs. Jax. (11/18/12).
- Has thrown for 4,000 yards three times (4,770 in 2009, 4,370 in 2010 and 4,008 in 2012).
- Is the Texans' franchise leader in every major passing category and owns three of the top five single-game QB ratings in team history.
- Saw action in four games, completing one of three passes while serving as Matt Ryan's backup in 2016.
- Played in two games, starting both, and completed 52of-80 passes (65 percent) for 540 yards with thre touchdowns, four interceptions, and a 76.0 passer rating as a member of the Ravens in 2015.
- Saw action in 11 games with the Raiders in 2014, throwing 10 passes (five completions) for 57 yards in a backup role for the Raiders after being acquired in a trade with the Texas
- » In 2013, he completed 219 of 358 passes (61.2 percent) for 2,310 yards and 10 TDs despite not playing in six games in his final season with the Texans.
- » Named to his second Pro Bowl after completing 350 of 544 passes (64.3 percent) for 4,008 yards (his thirdcareer 4,000-yard season) and 22 TDs for a 90.7 QB rating in 2012. Led the Texans to a franchise-best 12-4 record and their second-consecutive AFC South title.
- Threw for 2,479 yards and 15 TDs, completing 178 of 292 passes (61.0 percent) in 2011. Also rushed for nine yards and a career-high-tying two TDs, despite missing the final six games of the season after being placed on Injured Reserve (foot) on 11/23.
- » Started every game for the second-consecutive season and completed 63.6 percent of his passes (365 of 574) for 4,370 yards (fourth in the NFL), 24 TDs and 12 INTs with a 92.0 QB rating in 2010.
- » Named to his first-career Pro Bowl after establishing Texans' franchise records and career highs in passing yards (4,770 - led the NFL), passing attempts (583), completions (396), TDs (29) and QB rating (98.6) in 2009.
- » Produced 10 games with a QB rating of at least 90 and topped 300 yards passing in nine different games, tying for the second-most in a single season in NFL history.

- » Completed 251-of-380 passes (66.1 percent) for 3,043 yards and 15 TDs despite missing five games in 2008. Ranked second in the NFL in yards per pass attempt (8.01), fourth in passing yards per game (276.6) and completion percentage (66.1%) and eighth in QB rating (92.7).
- Finished the 2007 season completing 192-of-289 (66.4 percent) passes for 2,241 yards and 9 TDs for an 87.2 QB rating in his first full season as a starter.
- Was the primary backup to QB Michael Vick in 2006 and threw for 208 yards, 1 TD and 2 INTs on 18-of-27 passing on the season.
- » Played in 16 games with one start in 2005. Completed 33 of 64 passes for 495 yards, four TDs and 0 INTs for a 98.1 QB rating.
- Saw action in six games with one start. Completed 33 of 70 passes for 330 yards, one TD and four INTs, serving as the primary backup to QB Michael Vick as a rookie in 2004

COLLEGE

- Saw action in 40 games over four seasons at Virginia and left as the Cavaliers' all-time leader in passing yards (7,502), passing attempts (1,069), completions (716), total offensive yards (7,560), TD passes (56), 300-yard passing games (eight) and 200-yard passing games (20).
- Completed 66.9% of his passes during his career, the second-best mark at the time in NCAA Division I-A history (Tim Couch - Kentucky - 67.2 percent, 1996-98).
- Earned first-team All-Atlantic Coast Conference honors after completing 281-of-403 passes for 2,952 yards, 18 TDs, and 10 INTs as a senior in 2003.
- » Named the ACC Player of the Year as a junior in 2002 after leading the conference and finishing sixth in the country in passing (2,976 yards) Also led the ACC in TD passes (28), completion percentage (68.9), completions (288), and attempts (418). Ranked second in the country in completion percentage, tied for sixth in TD passes and eighth in completions.
- » Completed at least 70 percent of his passes eight times, including topping 80 percent twice and posted three of the ACC's top-seven passing performances.
- Saw action in 12 games and completed 140 of 240 passes for 1,524 yards and 10 TDs as a sophomore in 2001.
- » Played in eight games and threw 8 passes (7 completions) for 50 yards as a true freshman.

PERSONAL

- » Prepped at East (West Chester, PA) HS, where he lettered in football, baseball, and basketball. Completed 277of-544 passes for 3,990 yards and 35 TDs during his career, setting school records for pass attempts, completions, yards per game and total yards for the Vikings.
- » Matt and his wife, Laurie have three daughters, Madison (5) and twins, Makalya and Mackenzie (4) and one son, Matthew (1).
- » Established the GR8 Foundation in 2011 to provide resources and support to promote lasting improvements and bring healing to children with medical needs, hope for our future generations, and happiness to the children and their families enduring medical challenges.
- » Participated in the Atlanta Falcons Coaches Academy in addition to various charity golf tournaments and community outreach programs in 2004.

IN THE COMMUNITY

Giving Back

As part of the Falcons' Hometown Huddle in 2019, Schaub visited patients with neuromuscular conditions such as spinal cord and brain injuries at the Shepherd Center.

TRANSACTIONS

- » Originally selected by the Falcons in the third round (90th overall) of the 2004 NFL Draft.
- » Traded to the Houston Texans on March 21, 2007.
- » Placed on Injured Reserve (foot) on November 23, 2011.
- » Signed a four-year contract extension with the Texans on September 9, 2012.
- » Traded to the Oakland Raiders on March 21, 2014.
- » Signed with the Baltimore Ravens on March 31, 2015.
- » Signed with the Atlanta Falcons on March 9, 2016.

		MATT	SCHA	UB'S N	FL REC	SULAF	SEASC	IN PA	SSIN	G STA	TIST	ics		
DATE	TEAM	GP	GS	ATT.	CMP.	PCT.	YDS	AVG.	TD	INT.	LG	SK	LST	RATE
2019	Falcons	6	1	67	50	74.6	580	8.7	3	1	35	2	19	109.0
2018	Falcons	3	0	7	5	71.4	20	2.9	0	0	9	0	0	74.1
2017	Falcons	0	0	0	0	0.0	0	0.0	0	0	0	0	0	0.0
2016	Falcons	4	0	3	1	33.3	16	5.3	0	0	16	0	0	52.1
2015	Ravens	2	2	80	52	65.0	540	6.8	3	4	48	3	27	76.0
2014	Raiders	11	0	10	5	50.0	57	5.7	0	2	16	3	24	27.9
2013	Texans	10	8	358	219	61.2	2,310	6.5	10	14	46	21	162	73.0
2012	Texans	16	16	544	350	64.3	4,008	7.4	22	12	60t	27	216	90.7
2011	Texans	10	10	292	178	61.0	2,479	8.5	15	6	80t	16	98	96.8
2010	Texans	16	16	574	365	63.6	4,370	7.6	24	12	60	32	226	92.0
2009	Texans	16	16	583	396	67.9	4,770	8.2	29	15	72t	25	149	98.6
2008	Texans	11	11	380	251	66.1	3,043	8.0	15	10	65	23	149	92.7
2007	Texans	11	11	289	192	66.4	2,241	7.8	9	9	77t	16	126	87.2
2006	Falcons	16	0	27	18	66.7	208	7.7	1	2	47	2	8	71.2
2005	Falcons	16	1	64	33	51.6	495	7.7	4	0	53	6	27	98.1
2004	Falcons	6	1	70	33	47.1	330	4.7	1	4	59	4	14	42.0
TOTAL	.S	154	93	3,348	2,148	64.2	25,467	7.6	136	91	80t	180	1,245	89.5

		MAT	r sch	AUB'S	NFL P	OSTSE	ASON	PASS	ING S	TATIS	STICS	;		
DATE	TEAM	GP	GS	ATT.	CMP.	PCT.	YDS	AVG.	TD	INT.	LG	SK	LST	RATE
2017	Falcons	0	0	0	0	0.0	0	0.0	0	0	0	0	0	0.0
2016	Falcons	0	0	0	0	0.0	0	0.0	0	0	0	0	0	0.0
2012	Texans	2	2	89	63	70.8	605	6.8	2	2	28	1	9	87.5
2004	Falcons	0	0	0	0	0.0	0	0.0	0	0	0	0	0	0.0
TOTAL	_S	2	2	89	63	70.8	605	6.8	2	2	28	1	9	87.5

		MATT S	CHAU	B'S NFL REGULAR SE	ASON RUSHING STA	ristics
DATE	TEAM	NO.	YDS.	AVG.	LG	TD
2019	Falcons	3	-3	-1.0	0	0
2018	Falcons	1	0	0.0	0	0
2017	Falcons	0	0	0.0	0	0
2016	Falcons	2	-2	-1.0	0	0
2015	Ravens	4	10	2.5	7	0
2014	Raiders	0	0	0.0	0	0
2013	Texans	5	24	4.8	7	0
2012	Texans	21	-9	-0.4	8	0
2011	Texans	15	9	0.6	3	2
2010	Texans	22	28	1.3	8	0
2009	Texans	48	57	1.2	19	0
2008	Texans	31	68	2.2	10	2
2007	Texans	17	52	3.1	12	0
2006	Falcons	7	21	3.0	19	0
2005	Falcons	9	76	8.4	23	0
2004	Falcons	8	26	3.3	11	0
TOTAL	.S	193	357	1.8	23	4

		MAT	r sch/	AUB'S NFL POSTSEAS	ON RUSHING STATIS	STICS
DATE	TEAM	NO.	YDS.	AVG.	LG	TD
2017	Falcons	0	0	0.0	0	0
2016	Falcons	0	0	0.0	0	0
2012	Texans	5	2	0.4	2	0
2004	Falcons	0	0	0.0	0	0
TOTAL	.S	5	2	0.4	2	0

MATT SCHAUB'S SINGLE-GAME HIGHS: QUARTERBACK

	MINI I SCHAUD S SINGLE-DAM	ic niona: yo	ARIERDAUK
Pass Attempts	62 vs. Baltimore Ravens, Dec 13, 2010 55 vs. Jacksonville Jaguars, Nov 18, 2012 54 at Tennessee Titans, Dec 19, 2010	Passer Rating	154.9 at Tampa Bay Buccaneers, Nov 13, 2011 147.7 at Tennessee Titans, Oct 23, 2011 144 vs. Cincinnati Bengals, Oct 26, 2008
Pass Completions	43 vs. Jacksonville Jaguars, Nov 18, 2012 39 vs. Seattle Seahawks, Oct 27, 2019 38 at Washington Redskins, Sep 19, 2010	Rush Attempt	s 8 at Buffalo Bills, Nov 01, 2009 5 at St. Louis Rams, Dec 20, 2009 5 vs. San Francisco 49ers, Oct 25, 2009
Yards Passing	527 vs. Jacksonville Jaguars, Nov 18, 2012 497 at Washington Redskins, Sep 19, 2010 460 vs. Seattle Seahawks, Oct 27, 2019	Rushing Yards	3 more at 5. 56 vs. Minnesota Vikings, Oct 02, 2005 24 at Jacksonville Jaguars, Sep 28, 2008
TD Passes	5 vs. Jacksonville Jaguars, Nov 18, 2012 4 at Denver Broncos, Sep 23, 2012 4 at Cincinnati Bengals, Oct 18, 2009 1 more at 4.	Longest Runs	21 at Indianapolis Colts, Nov 08, 2009 2 more at 21. 23 vs. Minnesota Vikings, Oct 02, 2005 21 vs. Minnesota Vikings, Oct 02, 2005
Long Passes	80t at Tampa Bay Buccaneers, Nov 13, 2011 78t at Tampa Bay Buccaneers, Nov 13, 2011 78t at Tennessee Titans. Oct 23, 2011	Rushing TDs	19 at Indianapolis Colts, Nov 08, 2009 1 more at 19. 1 vs. Cleveland Browns, Nov 06, 2011
Completion Percentag	e 85.7 vs. Cincinnati Bengals, Oct 26, 2008 83.9 vs. Detroit Lions, Oct 19, 2008 81.8 vs. Jacksonville Jaguars, Jan 02, 2011 1 more at 81.8.	Rushing IDS	1 vs. Jacksonville Jaguars, Oct 30, 2011 2 more at 1.

Completion Perc	78t at Tennessee Titans, Oct 23, 2011 entage 85.7 vs. Cincinnati Bengals, Oct 26, 20 83.9 vs. Detroit Lions, Oct 19, 2008 81.8 vs. Jacksonville Jaguars, Jan 02, 2 1 more at 81.8.	008	1 vs. Cleveland Browns, Nov 06, 2011 1 vs. Jacksonville Jaguars, Oct 30, 2011 2 more at 1.
	MATT SCHAUB'S SINGLE-GAME I	HIGHS - POSTSEA	SON: QUARTERBACK
Pass Attempts	51 at New England Patriots, Jan 13, 2013 38 vs. Cincinnati Bengals, Jan 05, 2013	Completion Percenta	age 76.3 vs. Cincinnati Bengals, Jan 05, 2013 66.7 at New England Patriots, Jan 13, 2013
Pass Completion	s 34 at New England Patriots, Jan 13, 2013 29 vs. Cincinnati Bengals, Jan 05, 2013	Passer Rating	90.6 at New England Patriots, Jan 13, 2013 83.4 vs. Cincinnati Bengals, Jan 05, 2013
Yards Passing	343 at New England Patriots, Jan 13, 2013 262 vs. Cincinnati Bengals, Jan 05, 2013	Rush Attempts	4 vs. Cincinnati Bengals, Jan 05, 2013 1 at New England Patriots, Jan 13, 2013
TD Passes Long Passes	2 at New England Patriots, Jan 13, 2013 28 at New England Patriots, Jan 13, 2013	Rushing Yards	1 at New England Patriots, Jan 13, 2013 1 vs. Cincinnati Bengals, Jan 05, 2013
	25 at New England Patriots, Jan 13, 2013 25t at New England Patriots, Jan 13, 2013	Longest Runs	2 vs. Cincinnati Bengals, Jan 05, 2013 1 at New England Patriots, Jan 13, 2013 1 vs. Cincinnati Bengals, Jan 05, 2013

	MATT SCHA	UB'S 300-YAR	D PASSING	GAMES (29): F	REGULAR SEA	SON
DATE	TEAM	NO.	YDS.	AVG.	LG	TD
09/30/07	at Falcons	28	317	11.3	45	1
09/28/08	at Jaguars	29	307	10.6	34	3
10/12/08	DOLPHINS	22	379	17.2	61	1
12/07/08	at Packers	28	414	14.8	58t	2
12/28/08	BEARS	27	328	12.1	43t	2
09/20/09	at Titans	25	357	14.3	72t	4
09/27/09	JAGUARS	26	300	11.5	25	3
10/11/09	at Cardinals	35	371	10.6	27	2
10/18/09	at Bengals	28	392	14.0	59	4
11/08/09	at Colts	32	311	9.7	45	1
11/23/09	TITANS	25	305	12.2	49	2
12/13/09	SEAHAWKS	29	365	12.6	64t	2
12/20/09	at Rams	28	367	13.1	49	1
01/03/10	PATRIOTS	24	303	12.6	26	2
09/19/10	at Washington	38	497	13.1	50	3
10/17/10	CHIEFS	25	305	12.2	44	2
11/14/10	at Jaguars	22	314	14.3	60	2
12/02/10	at Eagles	22	337	15.3	42	2
12/13/10	RAVENS	31	393	12.7	46t	3
12/19/10	at Titans	35	325	9.3	23	2
12/26/10	at Broncos	23	310	13.5	47	1
09/25/11	at Saints	22	373	17.0	62	3
10/09/11	RAIDERS	24	416	17.3	60	2
11/18/12	JAGUARS	43	527	12.3	48t	5
11/22/12	at Lions	29	315	10.9	43	1
09/09/13	at Chargers	34	346	10.2	30	3
09/29/13	SEAHAWKS	31	355	11.5	31t	2
12/06/15	at Dolphins	32	308	9.6	41t	1
10/27/19	SEAHAWKS	39	460	11.8	35	1

	MATT	SCHA	\UB'S	20	19 (XG I	REGI	JLAI	R SI	EA!	SON	STA	TIST	ICS	(FAI	LCC	INS	5)	
							PA	SSING						R	IIHZU	١G			
DATE	OPPONENT	P/S	ATT	СМР	YDS	PCT	Y/A	Y/C	TD	INT	LG	SK/YD	RATE	ATT	YDS	LG	TD	W/L	SCORE
09/08	at Vikings						DID	NOT	PLAY	(NC	N-IN	JURY)						L	12-28
09/15	Eagles						DID	NOT	PLAY	(NC	N-IN	JURY)						W	24-20
09/22	at Colts						DID	NOT	PLAY	(NC	N-IN	JURY)						L	24-27
09/29	Titans						DID	NOT	PLAY	(NC	N-IN	JURY)						L	10-24
10/06	at Texans						DID	NOT	PLAY	(NC	N-IN	JURY)						L	32-53
10/13	at Cardinals	Р	0	0	0	0.0	0.0	0.0	0	0	0	0/0	0.0	0	0	0	0	L	33-34
10/20	Rams	P	6	6	65	100.0	10.8	10.8	1	0	19	0/0	151.4	1	-1	-1	0	L	10-37
10/27	Seahawks	S	52	39	460	75.0	8.8	11.8	1	1	35	2/19	99.8	0	0	0	0	L	20-27
11/10	at Saints						DID	NOT	PLAY	(NC	NI-NC	JURY)						W	26-9
11/17	at Panthers	Р	0	0	0	0.0	0.0	0.0	0	0	0	0/0	0.0	1	-1	-1	0	W	29-3
11/24	Buccaneers	Р	9	5	55	55.6	6.1	11.0	1	0	21t	0/0	110.9	0	0	0	0	L	22-35
11/28	Saints						DID	NOT	PLAY	(NC	N-IN	JURY)						L	18-26
12/08	Panthers	Р	0	0	0	0.0	0.0	0.0	0	0	0	0/0	0.0	1	-1	-1	0	W	40-20
12/15	at 49ers						DID	NOT	PLAY	(NC	N-IN	JURY)						W	29-22
12/22	Jaguars						DID	NOT	PLAY	(NC	N-IN	JURY)						W	24-12
12/29	at Buccaneers						DID	NOT	PLAY	(NC	N-IN	JURY)						W	28-22+
2019 T	OTALS	6-1	67	50	580	74.6	8.7	11.6	3	1	35	2/19	109.0	3	-3	-1	0	7-9	
+ - Overt	ime	,										•							

+ - Overtime

MATT SCHAUB'S 2018 GXG REGULAR SEASON STATISTICS (FALCONS)

							P.A	ASSING	ò					R	IH2U:	٧G			
DATE	OPPONENT	P/S	ATT	CMP	YDS	PCT	Y/A	Y/C	TD	INT	LG	SK/YD	RATE	ATT	YDS	LG	TD	W/L	SCORE
09/06	at Eagles						DI	D NOT	PLA	Y (N	II-NO	NJURY)						L	12-18
09/16	Panthers	Р	0	0	0	0.0	0.0	0.0	0	0	0	0/0	0.0	1	0	0	0	W	31-24
09/23	Saints						DI	D NOT	PLA	Y (N	II-NO	NJURY)						L	37-43+
09/30	Bengals						DI	D NOT	PLA	Y (N	II-NO	NJURY)						L	36-37
10/07	at Steelers	Р	7	5	20	71.4	2.9	4.0	0	0	9	0/0	74.1	0	0	0	0	L	17-41
10/14	Buccaneers						DI	D NOT	PLA	Y (N	II-NO	NJURY)						W	34-29
10/22	Giants						DI	D NOT	PLA	Y (N	II-NO	NJURY)						W	23-20
11/04	at Washington						DI	D NOT	PLA	Y (N	II-NO	NJURY)						W	38-14
11/11	at Browns						DI	D NOT	PLA	Y (N	II-NO	NJURY)						L	16-28
11/18	Cowboys						DI	D NOT	PLA	Y (N	II-NO	NJURY)						L	19-22
11/22	at Saints						DI	D NOT	PLA	Y (N	II-NO	NJURY)						L	17-31
12/02	Ravens						DI	D NOT	PLA	Y (N	II-NO	NJURY)						L	16-26
12/09	at Packers						DI	D NOT	PLA	Y (N	II-NO	NJURY)						L	20-34
12/16	Cardinals	Р	0	0	0	0.0	0.0	0.0	0	0	0	0/0	0.0	0	0	0	0	W	40-14
12/23	at Panthers						DI	D NOT	PLA	Y (N	II-NO	NJURY)						W	24-10
12/30	at Buccaneers						DI	D NOT	PLA	Y (N	II-NO	NJURY)						W	34-32
2018 T	OTALS	3-0	7	5	20	71.4	2.9	4.0	0	0	9	0/0	74.1	1	0	0	0	7-9	

^{+ -} Overtime

	MATT	SCH <i>F</i>	/UB	5 20	117 (GXG	REG	ULA	R S	EASO	N ST/	\TIST	ICS	(FA	LCO	NS)	
							P.A	ASSING	6				F	RUSHII	NG			
DATE	OPPONENT	P/S	ATT	СМР	YDS	PCT	Y/A	Y/C	TD	NT LG	SK/YD	RATE	ATT	YDS	LG	TD '	W/L	SCORE
09/10	at Bears						DI	D NOT	PLA	(NON-	INJURY)						W	23-17
09/17	Packers						DI	D NOT	PLA)	(NON-	INJURY)						W	34-23
09/24	at Lions						DI	D NOT	PLA	(NON-	INJURY)						W	30-26
10/01	Bills						DI	D NO	[PLA	(NON-	INJURY)						L	17-23
10/15	Dolphins						DI	D NOT	PLA	(NON-	INJURY)						L	17-20
10/22	at Patriots						DI	D NOT	PLA	(NON-	INJURY)						L	7-23
10/29	at Jets						DI	D NOT	PLA	(NON-	INJURY)						W	25-20
11/05	at Panthers						DI	D NO	[PLA	(NON-	INJURY)						L	17-20
11/12	Cowboys						DI	D NOT	PLA	(NON-	INJURY)						W	27-7
11/20	at Seahawks						DI	D NO	[PLA	(NON-	INJURY)						W	34-31
11/26	Buccaneers						DI	D NOT	PLA	(NON-	INJURY)						W	34-20
12/03	Vikings						DI	D NOT	PLA	(NON-	INJURY)						L	9-14
12/07	Saints						DI	D NOT	PLA	(NON-	INJURY)						W	20-17
12/18	at Buccaneers						DI	D NOT	PLA	(NON-	INJURY)						W	24-21
12/24	at Saints						DI	D NOT	PLA	(NON-	INJURY)						L	13-23
12/31	Panthers						DI	D NOT	PLAY	(NON-	INJURY)						W	22-10
2017 T	OTALS	0-0	0	0	0	0.0	0.0	0.0	0	0 0	0/0	0.0	0	Ω	0	0	10-6	

	MA	rt sc	HAU	B'S	201	7 GX	(G P	OST	SE	ASO	N S	STATI	STIC	S (F.	ALC	ON:	5)		
							P.A	ASSING	3					F	RUSHII	NG			
DATE	OPPONENT	P/S	ATT	CMP	YDS	PCT	Y/A	Y/C	TD	INT	LG	SK/YD	RATE	ATT	YDS	LG	TD	W/L	SCORE
01/06	at Rams						DI	D NO.	T PLA	Y (N	I-NC	NJURY)						W	26-13
01/13	at Eagles						DI	D NO	T PLA	Y (N	I-NC	NJURY)						L	10-15
2017 T	OTALS	0-0	0	0	0	0.0	0.0	0.0	0	0	0	0/0	0.0	0	0	0	0	1-1	

CARFER

- Has seen action in two games during the 2019 season, recording one quarterback hit.
- During his rookie campaign in 2018, he saw action in 15 games making two starts, recording 30 tackles (15 solo), two tackles for loss and three quarterback hits.

COLLEGE

- » Recorded 178 total tackles, 23.5 tackles for loss, seven sacks, and two forced fumbles over his four years with the Bulls
- » Was an all-conference first-team selection in the American Athletic Conference in 2017 after posting 66 total tackles, including 10.5 tackles for loss, and six sacks. His 66 tackles ranked second on the team, and he recorded 59 tackles in his final eight games – 7.4 tackles per game. Selected to play in the East-West Shrine Game.
- » In 2016, was a second-team all-conference selection and earned USF's Defensive MVP award after playing in all 13

- games, 12 starts. Led the Bulls defensive linemen with 49 tackles. 34 solo tackles. 7.0 tackles for loss, and one sack.
- » Appeared in 12 of 13 games in 2015, including 10 starts at defensive tackle. Notched 46 tackles which led the defensive linemen and ranked fifth-most on the team. Also added 5.5 tackles for loss, one fumble recovery, and one forced fumble.
- In his first season on the field in 2014, started two games and saw action in all 12. Posted 18 tackles and 0.5 tackles for loss on the year.

PERSONAL

- Was a two-way standout that started on both sides of the ball at Immokalee High School. Tallied 156 tackles, four sacks, 12.5 TFL, 11 pressures, two forced fumbles, and three fumble recoveries over his final two prep seasons.
- » Majoring in interdisciplinary social sciences at South Florida.

IN THE COMMUNITY

Giving Back

- » As part of the Falcons' Hometown Huddle in 2019, Senat and a group of teammates served BBQ to men in Atlanta who are experiencing homelessness. Players helped prepare and serve lunch, as well as spent time with men at the sanctuary.
- At Thanksgiving in 2019, Senat participated in Falcons Feast where the Falcons offensive and defensive lines personally funded turkeys to be distributed to more than 800 families in need in the City of Atlanta.

TRANSACTIONS

Selected by the Atlanta Falcons in the third round (90th overall) of the 2018 NFL Draft.

		DEADRII	N SEN	ΑT	' S	N	FLI	REG	UL <i>I</i>	AR S	EAS	ON	l DE	FEI	NSI	VE	S	ГΑ	TIS	TIC	5					
							T,	ACKLI	ES			١N	NTERC	EPT	ION:	5	FU	MB	LES			ST			MIS	SC
DATE	TEAM	GP	GS	TK	S	Α	TFL	YDS	SK	YDS	QBH	NO	YDS	LG	TD	PD	FF	FR	YDS	ΤK	S	Α	FF	FR	S	Α
2019	Falcons	2	0	0	0	0	0	0	0.0	0.0	1	0	0	0	0	0	0	0	0	0	0	0	0	0	0	0
2018	Falcons	15	2	30	15	15	2	2	0.0	0.0	3	0	0	0	0	0	0	0	0	0	0	0	0	0	0	0
NEL TO	TAIS	17	2	30	15	15	2	2	0.0	0.0	4	Ο	٥	Ω	0	Ω	Ο	٥	Ω	٥	n	Λ	٥		٥	0

DEADRIN SENAT'S SINGLE-GAME HIGHS: DEFENSIVE

Total Tackles 5 at Pittsburgh Steelers, Oct 07, 2018 4 vs. Baltimore Ravens, Dec 02, 2018 4 vs. New York Giants. Oct 22, 2018 **Tackles For Loss** 1 vs. Cincinnati Bengals, Sep 30, 2018 1 vs. New Orleans Saints, Sep 23, 2018

DEADRIN SENAT'S 2019 GXG REGULAR SEASON STATISTICS (FALCONS)

				TA	CKLE	S			IN	ERCE	PTIC	SNC	F	UMB	LES		ST			MIS	С		
DATE	OPPONENT	P/S	TK S A	SK Y	DS T	FL YI	DS Q	ВН	NO	YDS	LG T	D P	D FI	FR	YDS	TK S	Α	FF F	R	S	Α	W/L	SCORE
09/08	at Vikings								ON	INAC	TIVE	LIST	Ī									L	12-28
09/15	Eagles									INAC	TIVE											W	24-20
09/22	at Colts									INAC	TIVE	Ξ										L	24-27
09/29	Titans									INAC	TIVE											L	10-24
10/06	at Texans									INAC	TIVE											L	32-53
10/13	at Cardinals									INAC	TIVE											L	33-34
10/20	Rams									INAC	TIVE	Ξ										L	10-37
10/27	Seahawks									INAC	TIVE											L	20-27
11/10	at Saints									INAC	TIVE	Ξ.										W	26-9
11/17	at Panthers									INAC	TIVE											W	29-3
11/24	Buccaneers									INAC	TIVE	Ξ.										L	22-35
11/28	Saints									INAC	TIVE	Ξ										L	18-26
12/08	Panthers									INAC	TIVE	Ξ.										W	40-20
12/15	at 49ers	P	0000	0.0	0.0	0	0	1	0	0	0	0	0 (0 (0	0 0	0	0	0	0	0	W	29-22
12/22	Jaguars									INAC	TIVE	1										W	24-12
12/29	at Buccaneers	P	0000	0.0	0.0	0	0	0	0	0	0	0	0 (0 (0	0 0	0	0	0	0	0	W	28-22+
2010 T	OTALC	2-0	0000	000	2.0	0	^	- 1	0	^	0	^	\sim	٠ ٥		0.0		0	ᆈ	0	\sim	7.0	

+ - Overtime

DEADRIN SENAT'S 2018 GXG REGULAR SEASON STATISTICS (FALCONS)

					TA	ACKLE	S			INT	ERCE	PTI	ON:	5	FU	MBLE	S		ST			MIS	SC.		
DATE	OPPONENT	P/S	TK	S	A SK	YDS ⁻	TFL \	/DS Q	ВН	NO Y	′DS	LG	TD	PD	FF	FR YI	OS	TK S	Α	FF	FR	S	Α	W/L	SCORE
09/06	at Eagles	Р	3	2	1 0.0	0.0	0	0	0	0	0	0	0	0	0	0	0	0 0	0	0	0	0	0	L	12-18
09/16	Panthers	Р	1	1	0.0	0.0	0	0	0	0	0	0	0	0	0	0	0	0 0	0	0	0	0	0	W	31-24
09/23	Saints	Р	2	2	0.0	0.0	1	1	0	0	0	0	0	0	0	0	0	0 0	0	0	0	0	0	L	37-43+
09/30	Bengals	Р	1	1	0.0	0.0	1	1	1	0	0	0	0	0	0	0	0	0 0	0	0	0	0	0	L	36-37
10/07	at Steelers	S	5	1	4 0.0	0.0	0	0	1	0	0	0	0	0	0	0	0	0 0	0	0	0	0	0	L	17-41
10/14	Buccaneers	Р	2	1	1 0.0	0.0	0	0	1	0	0	0	0	0	0	0	0	0 0	0	0	0	0	0	W	34-29
10/22	Giants	Р	4	2	2 0.0	0.0	0	0	0	0	0	0	0	0	0	0	0	0 0	0	0	0	0	0	W	23-20
11/04	at Washington	Р	1	1	0.0	0.0	0	0	0	0	0	0	0	0	0	0	0	0 0	0	0	0	0	0	W	38-14
11/11	at Browns	S	1	0	1 0.0	0.0	0	0	0	0	0	0	0	0	0	0	0	0 0	0	0	0	0	0	L	16-28
11/18	Cowboys	Р	0	0	0.0	0.0	0	0	0	0	0	0	0	0	0	0	0	0 0	0	0	0	0	0	L	19-22
11/22	at Saints									11	NAC	TIV	Ε											L	17-31
12/02	Ravens	Р	4	2	2 0.0	0.0	0	0	0	0	0	0	0	0	0	0	0	0 0	0	0	0	0	0	L	16-26
12/09	at Packers	Р	3	1	2 0.0	0.0	0	0	0	0	0	0	0	0	0	0	0	0 0	0	0	0	0	0	L	20-34
12/16	Cardinals	Р	2	1	1 0.0	0.0	0	0	0	0	0	0	0	0	0	0	0	0 0	0	0	0	0	0	W	40-14
12/23	at Panthers	Р	0	0	0.0	0.0	0	0	0	0	0	0	0	0	0	0	0	0 0	0	0	0	0	0	W	24-10
12/30	at Buccaneers	Р	1	0	1 0.0	0.0	0	0	0	0	0	0	0	0	0	0	0	0 0	0	0	0	0	0	W	34-32
2018 T	OTALS	15-2	30	15	15 0.0	0.0	2	2	3	0	0	0	0	0	0	0	0	0 0	0	0	0	0	0	7-9	

^{+ -} Overtime

- » Appeared in 16 games with 11 starts, including 43 tackles (30 solo), three passes defensed and six kickoff returns for 106 yards as a rookie in 2019.
- » Blocked a PAT in the third quarter against Tampa Bay in Week 12 of 2019. This was the Falcons' first blocked point after a touchdown since Dec. 4, 2016, against Kansas City.

COLLEGE

- Two-season career with the Buckeyes after transferring from Blinn College, in Brenham, Texas, in the spring of 2017.
- Was a starting cornerback for all of the 2018 season and was an honorable mention All-Big Ten Conference performer.
- » Made 14 starts as a fourth-year junior in 2018 and

recorded team highs in both pass break-ups with eight and pass defensed with 10 and tallied one interception his senior campaign.

PERSONAL

- Was rated as the No. 1 cornerback coming out of junior college by ESPN, Rivals, and 247Sports, and was the No. 4 junior college prospect overall by ESPN.
- Was a consensus 5-star prospect in the 2015 recruiting class out of Thurgood Marshall High School in Missouri City, Texas, signing with Alabama and then redshirted the 2015 season before transferring to Blinn.
- » Also participated in track and field at Thurgood Marshall, winning the 2014 Texas state 5A 110-meter and 300meter hurdles championships and repeated as 110-meter champion in 2015.
- » The son of Sheila and Cecil Sheffield.

IN THE COMMUNITY

Giving Back

- » As a rookie in 2019, Sheffield served dinner to pediatric cancer patients and their families at the Ronald McDonald House in Atlanta and packed food for families in need at the Atlanta Community Food Bank.
- » As part of the Falcons' Hometown Huddle in 2019, Sheffied painted and helped with landscaping at a Habitat for Humanity Build on the Westside alongside members of the Atlanta Police Department.
- » During Halloween, Sheffield and a group of teammates dressed up in Halloween costumes and surprised patients with room-to-room visits at Children's Healthcare of Atlanta Egleston.

TRANSACTIONS

Selected by the Atlanta Falcons in the fourth round (111th overall) of the 2019 NFL Draft.

	KE	NDALL S	SHEFI	FIE	LD,	S	NF	. RE	GU	LAR	SE	ASI	ם אנ	DEF	EN	SII	ΙE	Sī	ATI	ST	IC	S				
							T/	ACKLE	S			I۱	NTERC	EPT	ION:	S	FL	JMB	LES			ST			MIS	SC
DATE	TEAM	GP	GS	TK	S	Α	TFL	YDS	SK	YDS	QBH	NO	YDS	LG	TD	PD	FF	FR	YDS	ΤK	s	Α	FF	FR	S	Α
2019	Falcons	16	11	43	30	13	0	0	0.0	0.0	0	0	0	0	0	3	0	0	0	3	3	0	1	0	0	0
NFL TO	TALS	16	11	43	30	13	0	0	0.0	0.0	0	0	0	0	0	3	0	0	0	3	3	0	1	0	0	0

KENDALL SHEFFIELD'S SINGLE-GAME HIGHS: DEFENSIVE

Total Tackles	5 vs. Carolina Panthers, Dec 08, 2019
	F . N. O

5 at New Orleans Saints, Nov 10, 2019 ...1 more at 5.

Passes Defensed 1 vs. Carolina Panthers, Dec 08, 2019 1 vs. New Orleans Saints, Nov 28, 2019

...1 more at 1.

Special Teams Tackles 1 at Houston Texans, Oct 06, 2019

1 at Indianapolis Colts, Sep 22, 2019

Special Teams Forced Fumbles 1 vs. Philadelphia Eagles, Sep 15, 2019

KENDALL SHEFFIELD'S 2019 GXG REGULAR SEASON STATISTICS (FALCONS)

					TA	ACKLI	ES			INT	ERCE	PTI	ON:	5	FUI	MBLES		ST			MIS	SC		
DATE	OPPONENT	P/S	TK	S	A SK	YDS	TFL \	/DS C	(BH	NO Y	'DS I	LG	TD	PD	FF I	FR YDS	TK	SA	FF	FR	S	Α	W/L	SCORE
09/08	at Vikings	Р	0	0	0.0	0.0	0	0	0	0	0	0	0	0	0	0 0	C	0 0	0	0	0	0	L	12-28
09/15	Eagles	P	1	1	0.0	0.0	0	0	0	0	0	0	0	0	0	0 0	1	10	1	0	0	0	W	24-20
09/22	at Colts	Р	0	0	0.0	0.0	0	0	0	0	0	0	0	0	0	0 0	1	10	0	0	0	0	L	24-27
09/29	Titans	P	1	1	0.0	0.0	0	0	0	0	0	0	0	0	0	0 0	C	0 0	0	0	0	0	L	10-24
10/06	at Texans	Р	4	4	0.0	0.0	0	0	0	0	0	0	0	0	0	0 0	1	10	0	0	0	0	L	32-53
10/13	at Cardinals	S	4	2	2 0.0	0.0	0	0	0	0	0	0	0	0	0	0 0	C	0 0	0	0	0	0	L	33-34
10/20	Rams	S	4	2	2 0.0	0.0	0	0	0	0	0	0	0	0	0	0 0	C	0 0	0	0	0	0	L	10-37
10/27	Seahawks	S	5	5	0.0	0.0	0	0	0	0	0	0	0	0	0	0 0	C	0 0	0	0	0	0	L	20-27
11/10	at Saints	S	5	4	1 0.0	0.0	0	0	0	0	0	0	0	1	0	0 0	C	0 0	0	0	0	0	W	26-9
11/17	at Panthers	S	4	0	4 0.0	0.0	0	0	0	0	0	0	0	0	0	0 0	C	0 0	0	0	0	0	W	29-3
11/24	Buccaneers	S	4	3	1 0.0	0.0	0	0	0	0	0	0	0	0	0	0 0	C	0 0	0	0	0	0	L	22-35
11/28	Saints	S	3	1	2 0.0	0.0	0	0	0	0	0	0	0	1	0	0 0	C	0 0	0	0	0	0	L	18-26
12/08	Panthers	S	5	4	1 0.0	0.0	0	0	0	0	0	0	0	1	0	0 0	C	0 0	0	0	0	0	W	40-20
12/15	at 49ers	S	1	1	0.0	0.0	0	0	0	0	0	0	0	0	0	0 0	C	0 0	0	0	0	0	W	29-22
12/22	Jaguars	S	1	1	0.0	0.0	0	0	0	0	0	0	0	0	0	0 0	C	0 0	0	0	0	0	W	24-12
12/29	at Buccaneers	S	1	1	0.0	0.0	0	0	0	0	0	0	0	0	0	0 0	C	0 0	0	0	0	0	W	28-22+
2019 T	OTALS	16-11	43	30	13 0.0	0.0	0	0	0	0	0	0	0	3	0	0 0	3	3 0	1	0	0	0	7-9	

^{+ -} Overtime

CARFER

- Has seen action in 21 games with 421 yards on 112 carries, 239 yards on 38 receptions and five touchdowns.
- » Rushed for 106 yards on 22 attempts (4.82 avg.) and one touchdown, and recorded 11 receptions for 87 yards (7.9 avg.) in seven games in 2019, before being placed on injured reserve.
- During his 2018 rookie campaign, rushed for 315 yards on 90 carries and four touchdowns while adding 27 catches for 152 yards in 2018, despite missing the final two games of the season due to injury.
- Tallied his first career rushing touchdown during Week 4 against the Cincinnati Bengals.
- Became the first Falcons rookie running back to have rushing touchdowns in three consecutive games (Weeks 4-6)
- » Became the first Falcons rookie since T.J. Duckett in 2002 to record four-rushing touchdowns in a season.

COLLEGE

- » Finished his career at Southern Miss as the school's alltime leader in all-purpose yards with 6,534, averaging 125.7 yards per game over his 52-game career.
- Led the Golden Eagles in rushing in each of his four years at the university - only one of three players to accomplish that feat.
- Was one of only 10 players in FBS history to record at least 4,000-yards rushing (4,538) and 1,000-yards receiving (1,446) during his career.

- As a senior in 2017, was a Conference USA first-team selection after he led his team with 1,415 rushing yards and averaged 5.7 yards per carry.
- Started all 13 games and was one of Conference USA's best runners during his junior season in 2016. Ranked fourth in the league averaging 112.2 rushing yards per game, fifth with 19 touchdowns (17 rushing, two receiving), and sixth with 147.5 all-purpose yards per game
- » Appeared in all 14 games, starting seven, as a sophomore. Was one of two Golden Eagles to rush for more than 1,000 yards, netting a team-high 1,128 yards on 171 carries 6.6 yards a carry. Scored 10 touchdowns and ran for 100 yards or more six times.
- » Played in all 12 games as a true freshman, making six starts. Tallied 835 all-purpose yards as a rookie, notching 536 rushing yards with 76 receiving yards and 223 kickoff return yards.

PERSONAL

- » As a senior at McGill-Toolen Catholic High School, tallied 255 carries for 1,803 and 24 rushing touchdowns. Also had 27 receptions for 383 yards (14.19 average) and five receiving touchdowns.
- » Majoring in liberal studies at Southern Miss.

IN THE COMMUNITY

Giving Back

- » In 2018, the rookie out of Southern Mississippi was part of the Atlanta Falcons rookie club where on 'Giving Tuesday's' the group would visit schools, hospitals or volunteer at local organizations to give back to the community.
- » As part of the Falcons' Hometown Huddle initiative in 2019, Smith and a group of teammates visited Children's Healthcare of Atlanta Egleston, where Falcons players went on room-to-room visits interaction with patients and their families.

TRANSACTIONS

- » Selected by the Atlanta Falcons in the fourth round (126th overall) of the 2018 NFL Draft.
- » Placed on the Injured Reserve on December 17, 2018

ITO SMITH'S NFL REGULAR SEASON RUSHING/RECEIVING STATISTICS

					RU:	SHING				REC	EIVING		
DATE	TEAM	GP	GS	NO.	YDS.	AVG.	LG	TD	NO.	YDS	AVG	LG	TD
2019	Falcons	7	0	22	106	4.8	28	1	11	87	7.9	11	0
2018	Falcons	14	0	90	315	3.5	18	4	27	152	5.6	20	0
NFL TO	OTALS	21	0	112	421	3.8	28	5	38	239	6.3	20	0

ITO SMITH'S NFL REGULAR SEASON RETURN STATISTICS

			KICKO	FF RETURN:	5				PUNT RE	TURNS		
DATE	TEAM	RET.	YDS.	AVG.	LG	TD	NO.	FC	YDS	AVG	LG	TD
2019	Falcons	2	59	29.5	33	0	0	0	0	0.0	0	0
2018	Falcons	0	0	0.0	0	0	0	0	0	0.0	0	0
NFL TO	OTALS	2	59	29.5	33	0	0	0	0	0.0	0	0

ITO SMITH'S SINGLE-GAME HIGHS: RUSHING/RECEIVING

Rush Attempts 11 at Green Bay Packers, Dec 09, 2018 11 vs. Tampa Bay Buccaneers, Oct 14, 2018 10 at Washington Redskins, Nov 04, 2018

Rushing Yards 60 at Green Bay Packers, Dec 09, 2018 60 at Washington Redskins, Nov 04, 2018 46 vs. Carolina Panthers, Sep 16, 2018

Longest Runs 28 vs. Philadelphia Eagles, Sep 15, 2019 18 vs. Carolina Panthers, Sep 16, 2018 17 at Green Bay Packers, Dec 09, 2018

Rushing TDs 1 vs. Tennessee Titans, Sep 29, 2019 1 at Washington Redskins, Nov 04, 2018 ...3 more at 1.

Receptions 6 at Houston Texans, Oct 06, 2019 4 at Cleveland Browns, Nov 11, 2018 3 at Green Bay Packers, Dec 09, 2018

...2 more at 3.

45 at Houston Texans, Oct 06, 2019 **Receiving Yards** 41 vs. New Orleans Saints, Sep 23, 2018

29 vs. New York Giants, Oct 22, 2018 Longest Receptions 20 vs. New York Giants, Oct 22, 2018

18 vs. New Orleans Saints, Sep 23, 2018 12 vs. New Orleans Saints, Sep 23, 2018 All-purpose yards

74 at Green Bay Packers, Dec 09, 2018 65 at Arizona Cardinals, Oct 13, 2019 64 at Houston Texans, Oct 06, 2019 ...1 more at 64.

Kickoff Returns

2 at Arizona Cardinals, Oct 13, 2019 Kickoff Return Yards 59 at Arizona Cardinals, Oct 13, 2019 Longest Kickoff Return 33 at Arizona Cardinals, Oct 13, 2019 26 at Arizona Cardinals, Oct 13, 2019

Miscellaneous Tackles 1 vs. Dallas Cowbovs, Nov 18, 2018 Most TDs 1 vs. Tennessee Titans, Sep 29, 2019 1 at Washington Redskins, Nov 04, 2018

...3 more at 1.

	ITO	SMIT	H'S 2019	9 GXG	REGU	LAR	SEAS	IN ST	ATIST	ICS (F	ALCO	NS)			
				RU:	SHING				REC	EIVING					
DATE	OPPONENT	P/S	NO	YDS	AVG	LG	TD	NO	YDS	AVG	LG	TD	W/L	SCORE	
09/08	at Vikings	Р	6	31	5.2	16	0	1	9	9.0	9	0	L	12-28	
09/15	Eagles	Р	4	32	8.0	28	0	2	13	6.5	8	0	W	24-20	
09/22	at Colts	Р	1	0	0.0	0	0	0	0	0.0	0	0	L	24-27	
09/29	Titans	P	2	11	5.5	10	1	2	20	10.0	11	0	L	10-24	
10/06	at Texans	Р	5	19	3.8	11	0	6	45	7.5	10	0	L	32-53	
10/13	at Cardinals	Р	3	6	2.0	3	0	0	0	0.0	0	0	L	33-34	
10/20	Rams	Р	1	7	7.0	7	0	0	0	0.0	0	0	L	10-37	
10/27	Seahawks			INACTIVE L 20-27											
11/10	at Saints					INJ	IURED RE	SERVE					W	26-9	
11/17	at Panthers					INJ	IURED RE	SERVE					W	29-3	
11/24	Buccaneers					INJ	IURED RE	SERVE					L	22-35	
11/28	Saints					INJ	IURED RE	SERVE					L	18-26	
12/08	Panthers					INJ	IURED RE	SERVE					W	40-20	
12/15	at 49ers					INJ	IURED RE	SERVE					W	29-22	
12/22	Jaguars					INJ	IURED RE	SERVE					W	24-12	
12/29	at Buccaneers					INJ	IURED RE	SERVE					W	28-22+	
2019 T	OTALS	7-0	22	106	4.8	28	1	11	87	7.9	11	0	7-9		
+ - Overt	time														

	ITO :	SMIT	H'S 201	8 GXC	REGU	LAR	SEASI	DN ST	ATIST	ICS (F	ALCO	NS)		
				RU	SHING				REC	EIVING				
DATE	OPPONENT	P/S	NO	YDS	AVG	LG	TD	NO	YDS	AVG	LG	TD	W/L	SCORE
09/06	at Eagles	Р	0	0	0.0	0	0	0	0	0.0	0	0	L	12-18
09/16	Panthers	Р	9	46	5.1	18	0	1	8	8.0	8	0	W	31-24
09/23	Saints	Р	2	-6	-3.0	-2	0	3	41	13.7	18	0	L	37-43+
09/30	Bengals	Р	7	35	5.0	13	1	3	13	4.3	5	0	L	36-37
10/07	at Steelers	Р	3	5	1.7	4	1	1	5	5.0	5	0	L	17-41
10/14	Buccaneers	Р	11	22	2.0	14t	1	2	-1	-0.5	4	0	W	34-29
10/22	Giants	Р	7	16	2.3	6	0	2	29	14.5	20	0	W	23-20
11/04	at Washington	Р	10	60	6.0	13	1	1	4	4.0	4	0	W	38-14
11/11	at Browns	Р	4	11	2.8	4	0	4	15	3.8	8	0	L	16-28
11/18	Cowboys	Р	6	10	1.7	5	0	2	12	6.0	9	0	L	19-22
11/22	at Saints	Р	4	0	0.0	3	0	2	7	3.5	4	0	L	17-31
12/02	Ravens	Р	7	22	3.1	11	0	1	0	0.0	0	0	L	16-26
12/09	at Packers	Р	11	60	5.5	17	0	3	14	4.7	11	0	L	20-34
12/16	Cardinals	Р	9	34	3.8	16	0	2	5	2.5	8	0	W	40-14
12/23	at Panthers					IN	JURED RE	SERVE					W	24-10
12/30	at Buccaneers					IN	JURED RE	SERVE					W	34-32
2018 T	OTALS	14-0	90	315	3.5	18	4	27	152	5.6	20	0	7-9	
+ - Overl	ime													

205

CARFER

- Has seen action in 79 games (12 starts) with 29 tackles (22 solo). Has recorded eight rushes for 13 yards.
- » Appeared in all 16 games in 2019 and led the team with eight special teams tackles and two special teams forced fumbles.
- » Signed with the Dallas Cowboys as an undrafted free agent on May 11, 2014, and spent time on both the practice squad and active roster during the 2014 - 2015 seasons.
- During the 2016 season, he contributed to rookie running back Ezekiel Elliott winning the NFL rushing title, while finishing his first season as a fullback with two carries for five yards and three receptions for 20 receiving yards.
- After four seasons with the Cowboys, Smith signed with the Oakland Raiders on March 15, 2018.
- Played in all 16 games and made three starts for the Raiders in 2018.

COLLEGE

- » Four-year starter at linebacker.
- » Appeared in 49 games with 45 starts.
- » Four-time All-Conference linebacker; Western Athletic Conference (WAC) Freshman of the Year; 2010 Academic All-WEC honoree; 2011 San Jose State University Scholar-Athlete.
- » Finished his career ninth in NCAA Division I Football Bowl Subdivision (FBS) history and second on the San Jose State list with 476 tackles.
- First Spartan in five years with back-to-back seasons (2010 and 2011) with 100 or more tackles; 23 games with 10 or more tackles; set the San Jose State career record for forced fumbles (8).
- » Played in the 2014 Medal of Honor All-Star Game in Charleson. SC.

PERSONAL

- » Communication Studies Major at San Jose State.
- » Attended Charter Oak High School in Covina, California.

IN THE COMMUNITY

Giving Back

- In his first season with the Falcons in 2019, Smith participated in First Down for Fighters, an event to honor cancer survivors and fighters for their battle and all they do to give back to their community.
- >> Last year, Smith also visited the Davis Middle School football team in Flowery Branch, Ga. and spoke with the team about the importance of character and teamwork.
- » As part of the Falcons' Hometown Huddle in 2019, Smith visited Children's Healthcare of Atlanta Scottish Rite, where players interacted with patients and their families.

TRANSACTIONS

- » Signed with the Dallas Cowboys as an undrafted free agent on May 11, 2014.
- » Entered the 2018 offseason as a restricted free agent.
- » Signed with the Oakland Raiders on March 15, 2018; released on August 31, 2019.
- » Signed with the Atlanta Falcons on September 2, 2019.

KEITH SMITH'S NFL REGULAR SEASON RUSHING/RECEIVING STATISTICS

							RE	CEIVING					
DATE	TEAM	GP	GS	NO.	YDS.	AVG.	LG	TD	NO.	YDS	AVG	LG	TD
2019	Falcons	16	5	5	8	1.6	3	0	1	13	13.0	13	0
2018	Raiders	16	3	1	0	0.0	0	0	5	23	4.6	8	0
2017	Cowboys	16	3	0	0	0.0	0	0	5	26	5.2	12	0
2016	Cowboys	16	1	2	5	2.5	3	0	3	20	6.7	14	0
2015	Cowboys	5	0	0	0	0.0	0	0	0	0	0.0	0	0
2014	Cowboys	10	0	0	0	0.0	0	0	0	0	0.0	0	0
NFL TO	TALS	79	8	13	1.6	3	0	14	82	5.9	14	0	

KEITH SMITH'S NFL POSTSEASON RUSHING/RECEIVING STATISTICS

					REC	EIVING							
DATE	TEAM	GP	GS	NO.	YDS.	AVG.	LG	TD	NO.	YDS	AVG	LG	TD
2016	Cowboys	1	0	0	0	0.0	0	0	0	0	0.0	0	0
2014	Cowboys	0	0	0	0	0.0	0	0	0	0	0.0	0	0
NFL TC	TALS	1	0	0	0	0.0	0	0	0	0	0.0	0	0

KEITH SMITH'S NFL REGULAR SEASON RETURN STATISTICS KICKOFF RETURNS PUNT RETURNS DATE TEAM RET. YDS. TD NO. YDS AVG. ΙG FC AVG IG 2019 Falcons 0 0 0.0 0 0 0 0 0 0.0 0 0 0 0 0 0 2018 Raiders 0 0.0 0 0 0 0.0 0 2017 Cowboys 0 0 0.0 0 0 0 0 0 0.0 0 0 2016 Cowboys 0 0 0.0 0 0 0 0 0 0.0 0 2015 Cowbovs 0 0 0.0 0 0 0 0 0 0.0 0 0 Cowboys 0 0 0 Ω O 0 0.0 0 2014 0.0 0 0 NFL TOTALS 0.0 0 0 0.0 0

0

0

0

		KEITH	SMITH'	S NFL P	OSTSE	ASON	RETUR	N STA	TISTIC	5			
KICKOFF RETURNS PUNT RETURNS													
DATE	TEAM	RET.	YDS.	AVG.	LG	TD	NO.	FC	YDS	AVG	LG	TD	
2016	Cowboys	0	0	0.0	0	0	0	0	0	0.0	0	0	
2014	Cowboys	0	0	0.0	0	0	0	0	0	0.0	0	0	
NFL TC	TALS	0.0	0	0	0	0	0	0.0	0	0			

KEITH SMITH'S SINGLE-GAME HIGHS: RUSHING/RECEIVING

Rush Attempts 2 vs. New Orleans Saints, Nov 28, 2019 1 at Tampa Bay Buccaneers, Dec 29, 2019 1 at Carolina Panthers, Nov 17, 20194 more at 1.	Receiving Yards	14 at San Francisco 49ers, Oct 02, 2016 13 vs. Jacksonville Jaguars, Dec 22, 2019 12 at Denver Broncos, Sep 16, 2018 1 more at 12.
Rushing Yards 4 vs. New Orleans Saints, Nov 28, 2019 3 at Carolina Panthers, Nov 17, 2019	Longest Receptions	14 at San Francisco 49ers, Oct 02, 2016 13 vs. Jacksonville Jaguars, Dec 22, 2019
3 vs. New York Giants, Sep 11, 2016		12 at Oakland Raiders, Dec 17, 2017
Longest Runs 3 vs. New Orleans Saints, Nov 28, 2019	All-purpose yards	16 at San Francisco 49ers, Oct 02, 2016
3 at Carolina Panthers, Nov 17, 2019		13 vs. Jacksonville Jaguars, Dec 22, 2019
1 more at 3.		12 at Denver Broncos, Sep 16, 2018

2 at Denver Broncos, Sep 16, 2018 Receptions ...1 more at 12. 2 vs. Green Bay Packers, Oct 08, 2017 Special Teams Tackles 3 at Carolina Panthers, Nov 17, 2019 1 vs. Jacksonville Jaguars, Dec 22, 2019 2 vs. Denver Broncos, Dec 24, 2018 ...9 more at 1. 2 vs. Cleveland Browns, Sep 30, 2018 ...3 more at 2.

	KEITI	I SMI	TH'S 20)19 GX	G REG	ULAR	SEA	SON S	TATIS	TICS (I	FALC	DNS)		
				RU:	SHING				REC	EIVING				
DATE	OPPONENT	P/S	NO	YDS	AVG	LG	TD	NO	YDS	AVG	LG	TD	W/L	SCORE
09/08	at Vikings	Р	0	0	0.0	0	0	0	0	0.0	0	0	L	12-28
09/15	Eagles	Р	0	0	0.0	0	0	0	0	0.0	0	0	W	24-20
09/22	at Colts	Р	0	0	0.0	0	0	0	0	0.0	0	0	L	24-27
09/29	Titans	Р	0	0	0.0	0	0	0	0	0.0	0	0	L	10-24
10/06	at Texans	Р	0	0	0.0	0	0	0	0	0.0	0	0	L	32-53
10/13	at Cardinals	P	1	2	2.0	2	0	0	0	0.0	0	0	L	33-34
10/20	Rams	S	0	0	0.0	0	0	0	0	0.0	0	0	L	10-37
10/27	Seahawks	S	0	0	0.0	0	0	0	0	0.0	0	0	L	20-27
11/10	at Saints	Р	0	0	0.0	0	0	0	0	0.0	0	0	W	26-9
11/17	at Panthers	S	1	3	3.0	3	0	0	0	0.0	0	0	W	29-3
11/24	Buccaneers	Р	0	0	0.0	0	0	0	0	0.0	0	0	L	22-35
11/28	Saints	S	2	4	2.0	3	0	0	0	0.0	0	0	L	18-26
12/08	Panthers	Р	0	0	0.0	0	0	0	0	0.0	0	0	W	40-20
12/15	at 49ers	S	0	0	0.0	0	0	0	0	0.0	0	0	W	29-22
12/22	Jaguars	Р	0	0	0.0	0	0	1	13	13.0	13	0	W	24-12
12/29	at Buccaneers	Р	1	-1	-1.0	-1	0	0	0	0.0	0	0	W	28-22+

0

1.6

13.0

0 7-9

16-5

0

0

²⁰¹⁹ TOTALS - Overtime

KEITH SMITH'S 2018 GXG REGULAR SEASON STATISTICS (RAIDERS)

				RUSHING					REC	EIVING			
DATE	OPPONENT	P/S	NO	YDS	AVG	LG	TD	NO	YDS	AVG	LG	TD W/L	SCORE
09/10	Rams	Р	0	0	0.0	0	0	0	0	0.0	0	0 L	13-33
09/16	at Broncos	Р	0	0	0.0	0	0	2	12	6.0	7	0 L	19-20
09/23	at Dolphins	Р	1	0	0.0	0	0	1	2	2.0	2	0 L	20-28
09/30	Browns	Р	0	0	0.0	0	0	0	0	0.0	0	0 W	45-42+
10/07	at Chargers	S	0	0	0.0	0	0	0	0	0.0	0	0 L	10-26
10/14	Seahawks	Р	0	0	0.0	0	0	0	0	0.0	0	0 L	3-27
10/28	Colts	S	0	0	0.0	0	0	1	8	8.0	8	0 L	28-42
11/01	at 49ers	Р	0	0	0.0	0	0	0	0	0.0	0	0 L	3-34
11/11	Chargers	Р	0	0	0.0	0	0	0	0	0.0	0	0 L	6-20
11/18	at Cardinals	S	0	0	0.0	0	0	0	0	0.0	0	0 W	23-21
11/25	at Ravens	Р	0	0	0.0	0	0	0	0	0.0	0	0 L	17-34
12/02	Chiefs	P	0	0	0.0	0	0	0	0	0.0	0	0 L	33-40
12/09	Steelers	Р	0	0	0.0	0	0	0	0	0.0	0	0 W	24-21
12/16	at Bengals	Р	0	0	0.0	0	0	0	0	0.0	0	0 L	16-30
12/24	Broncos	Р	0	0	0.0	0	0	1	1	1.0	1	0 W	27-14
12/30	at Chiefs	Р	0	0	0.0	0	0	0	0	0.0	0	0 L	3-35
2018 T	OTALS	16-3	1	0	0.0	0	0	5	23	4.6	8	0 4-12	

+ - Overtime

KEITH SMITH'S	2017 GYG REGIILA	R SEASON STATISTICS	(COWROVS)

													,	
				RU:	SHING				RECI	EIVING				
DATE	OPPONENT	P/S	NO	YDS	AVG	LG	TD	NO	YDS	AVG	LG	TD	W/L	SCORE
09/10	Giants	Р	0	0	0.0	0	0	0	0	0.0	0	0	W	19-3
09/17	at Broncos	Р	0	0	0.0	0	0	0	0	0.0	0	0	L	17-42
09/25	at Cardinals	Р	0	0	0.0	0	0	0	0	0.0	0	0	W	28-17
10/01	Rams	Р	0	0	0.0	0	0	0	0	0.0	0	0	L	30-35
10/08	Packers	S	0	0	0.0	0	0	2	10	5.0	6	0	L	31-35
10/22	at 49ers	P	0	0	0.0	0	0	0	0	0.0	0	0	W	40-10
10/29	at Washington	P	0	0	0.0	0	0	0	0	0.0	0	0	W	33-19
11/05	Chiefs	Р	0	0	0.0	0	0	0	0	0.0	0	0	W	28-17
11/12	at Falcons	P	0	0	0.0	0	0	1	1	1.0	1	0	L	7-27
11/19	Eagles	Р	0	0	0.0	0	0	0	0	0.0	0	0	L	9-37
11/23	Chargers	S	0	0	0.0	0	0	0	0	0.0	0	0	L	6-28
11/30	Washington	Р	0	0	0.0	0	0	0	0	0.0	0	0	W	38-14
12/10	at Giants	S	0	0	0.0	0	0	1	3	3.0	3	0	W	30-10
12/17	at Raiders	Р	0	0	0.0	0	0	1	12	12.0	12	0	W	20-17
12/24	Seahawks	Р	0	0	0.0	0	0	0	0	0.0	0	0	L	12-21
12/31	at Eagles	Р	0	0	0.0	0	0	0	0	0.0	0	0	W	6-0
2017 TO	DTALS	16-3	0	0	0	5	26	5.2	12	0	9-7			

- Selected by the Minnesota Vikings in the first round (23rd overall) of the 2016 NFL Draft.
- He has seen action in 53 career games with 16 starts and has produced 65 catches for 701 yards and two touchdowns.
- » Recorded nine receptions for 184 yards (20.4 avg.) and one touchdown in 13 games in 2019.

COLLEGE

SEC Freshman of the Year (2013), FirstTeam All-SEC

- (2015), Third Team All American (2015).
- » All-time leading pass catcher in Ole Miss history with 202 career receptions (seventh-most in SEC history) in three seasons
- Finished his career ranked third in school history with 2,393 receiving yards, third with 21 TD catches and tied for second with nine career 100-yard receiving games.
- » Caught a pass in all 35 games he played in.

PERSONAL

» Attended Crete-Monee High School in Crete, Illinois.

TRANSACTIONS

- » Drafted by the Minnesota Vikings in the first round (23rd overall) of the 2016 NFL Draft.
- » Signed with the Atlanta Falcons on March 22, 2020.

LAOUON TREADWELL'S NFL REGULAR SEASON RUSHING/RECEIVING STATISTICS

					RI	ECEIVING				R	USHING		
DATE	TEAM	GP	GS	NO.	YDS	AVG	LG	TD	NO.	YDS.	AVG.	LG	TD
2019	Vikings	13	1	9	184	20.4	58t	1	0	0	0.0	0	0
2018	Vikings	15	7	35	302	8.6	22	1	0	0	0.0	0	0
2017	Vikings	16	7	20	200	10.0	25	0	0	0	0.0	0	0
2016	Vikings	9	1	1	15	15.0	15	0	0	0	0.0	0	0
NFL TO	TALS	53	16	65	701	10.8	58t	2	0	0	0.0	0	0

LAQUON TREADWELL'S NFL POSTSEASON RUSHING/RECEIVING STATISTICS

					REC	EIVING				RU	SHING		
DATE	TEAM	GP	GS	NO.	YDS	AVG	LG	TD	NO.	YDS.	AVG.	LG	TD
2019	Vikings	1	0	0	0	0.0	0	0	0	0	0.0	0	0
2017	Vikings	2	0	0	0	0.0	0	0	0	0	0.0	0	0
NFL TO	OTALS	3	0	0	0	0.0	0	0	0	0	0.0	0	0

LAQUON TREADWELL'S NFL REGULAR SEASON RETURN STATISTICS

			KICKC	FF RETURN	S				PUNT RE	TURNS		
DATE	TEAM	RET.	YDS.	AVG.	LG	TD	NO.	FC	YDS	AVG	LG	TD
2019	Vikings	0	0	0.0	0	0	0	0	0	0.0	0	0
2018	Vikings	0	0	0.0	0	0	0	0	0	0.0	0	0
2017	Vikings	0	0	0.0	0	0	0	0	0	0.0	0	0
2016	Vikings	1	0	0.0	0	0	0	0	0	0.0	0	0
NFL TO	OTALS	1	0	0.0	0	0	0	0	0	0.0	0	0

LAQUON TREADWELL'S NFL POSTSEASON RETURN STATISTICS

			KICKOFI	FRETURNS					PUNT RETU	JRNS		
DATE	TEAM	RET.	YDS.	AVG.	LG	TD	NO.	FC	YDS	AVG	LG	TD
2019	Vikings	0	0	0.0	0	0	0	0	0	0.0	0	0
2017	Vikings	0	0	0.0	0	0	0	0	0	0.0	0	0
NFL TO	OTALS	0	0	0.0	0	0	0	0	0	0.0	0	0

LADUON TREADWELL'S SINGLE-GAME HIGHS: RUSHING/RECEIVING

Most TDs

4 vs. Arizona Cardinals, Oct 14, 2018 Receptions 4 at Los Angeles Rams, Sep 27, 2018

...1 more at 4.

Receiving Yards 58 at Seattle Seahawks, Dec 02, 2019

58 at Kansas City Chiefs, Nov 03, 2019 51 vs. Green Bay Packers, Oct 15, 2017

Longest Receptions 58t at Seattle Seahawks, Dec 02, 2019

36 vs. Detroit Lions, Dec 08, 2019 26 at Kansas City Chiefs, Nov 03, 2019

Receiving TDs 1 at Seattle Seahawks, Dec 02, 2019 1 at Green Bay Packers, Sep 16, 2018

All-purpose yards 58 at Seattle Seahawks, Dec 02, 2019 58 at Kansas City Chiefs, Nov 03, 2019

51 vs. Green Bay Packers, Oct 15, 2017

1 vs. New York Giants, Oct 03, 2016 Kickoff Returns Special Teams Tackles 1 at Jacksonville Jaguars, Dec 11, 2016 Miscellaneous Tackles 1 vs. New Orleans Saints, Oct 28, 2018

1 vs. Green Bay Packers, Oct 15, 2017

...1 more at 1.

1 at Seattle Seahawks, Dec 02, 2019 1 at Green Bay Packers, Sep 16, 2018

LANGON TREADWELL'S 2019 GYG REGULAR SEASON STATISTICS (VIKINGS)

	Engoun				U UKU		17.11.6	o Eno.			שן טע	IIIIII OO	
				REC	EIVING				RU:	SHING			
DATE	OPPONENT	P/S	NO	YDS	AVG	LG	TD	NO	YDS	AVG	LG	TD W/L	SCORE
09/08	Falcons					DI	D NOT	PLAY				W	28-12
09/15	at Packers					NO	T ON R	OSTER				L	16-21
09/22	Raiders					NO	T ON R	OSTER				W	34-14
09/29	at Bears	Р	0	0	0.0	0	0	0	0	0.0	0	0 L	6-16
10/06	at Giants	Р	0	0	0.0	0	0	0	0	0.0	0	0 W	28-10
10/13	Eagles	P	1	15	15.0	15	0	0	0	0.0	0	0 W	38-20
10/20	at Lions	Р	0	0	0.0	0	0	0	0	0.0	0	0 W	42-30
10/24	Washington	Р	1	1	1.0	1	0	0	0	0.0	0	0 W	19-9
11/03	at Chiefs	Р	3	58	19.3	26	0	0	0	0.0	0	0 L	23-26
11/10	at Cowboys	Р	1	10	10.0	10	0	0	0	0.0	0	0 W	28-24
11/17	Broncos	Р	0	0	0.0	0	0	0	0	0.0	0	0 W	27-23
12/02	at Seahawks	Р	1	58	58.0	58t	1	0	0	0.0	0	0 L	30-37
12/08	Lions	Р	2	42	21.0	36	0	0	0	0.0	0	0 W	20-7
12/15	at Chargers	Р	0	0	0.0	0	0	0	0	0.0	0	0 W	39-10
12/23	Packers	Р	0	0	0.0	0	0	0	0	0.0	0	0 L	10-23
12/29	Bears	S	0	0	0.0	0	0	0	0	0.0	0	0 L	19-21
2019 T	OTALS	13-1	9	184	20.4	58t	1	0	0	0.0	0	0 10-6	

	LAQUON	TREA	DWELL'	S 201	8 GXG	REGI	JLAR :	SEASC	JN ST	ATISTI	cs (v	IKING	S)
				REC	EIVING				RU:	SHING			
DATE	OPPONENT	P/S	NO	YDS	AVG	LG	TD	NO	YDS	AVG	LG	TD W	/L SCORE
09/09	49ers	S	2	18	9.0	16	0	0	0	0.0	0	0 V	V 24-16
09/16	at Packers	P	2	23	11.5	14t	1	0	0	0.0	0	0 1	29-29
09/23	Bills	Р	4	33	8.3	14	0	0	0	0.0	0	0 1	6-27
09/27	at Rams	P	4	47	11.8	19	0	0	0	0.0	0	0 1	31-38
10/07	at Eagles	Р	3	21	7.0	8	0	0	0	0.0	0	0 V	V 23-21
10/14	Cardinals	S	4	38	9.5	10	0	0	0	0.0	0	0 V	V 27-17
10/21	at Jets	S	3	11	3.7	5	0	0	0	0.0	0	0 V	V 37-17
10/28	Saints	Р	3	25	8.3	12	0	0	0	0.0	0	0 1	20-30
11/04	Lions	S	2	37	18.5	22	0	0	0	0.0	0	0 V	V 24-9
11/18	at Bears	S	1	7	7.0	7	0	0	0	0.0	0	0 1	20-25
11/25	Packers	Р	1	6	6.0	6	0	0	0	0.0	0	0 V	V 24-17
12/02	at Patriots	S	2	13	6.5	9	0	0	0	0.0	0	0 1	10-24
12/10	at Seahawks	S	3	16	5.3	7	0	0	0	0.0	0	0 1	7-21
12/16	Dolphins	P	0	0	0.0	0	0	0	0	0.0	0	0 V	V 41-17
12/23	at Lions						INACTI	VE				V	V 27-9
12/30	Bears	Р	1	7	7.0	7	0	0	0	0.0	0	0 1	10-24
2018 T	OTALS	15-7	35	302	8.6	22	1	0	0	0.0	0	0 8	-8

LAQUON TREADWELL'S 2017 GXG REGULAR SEASON STATISTICS (VIKINGS)

				REC	EIVING				RUS	SHING			
DATE	OPPONENT	P/S	NO	YDS	AVG	LG	TD	NO	YDS	AVG	LG	TD W/L	SCORE
09/11	Saints	S	1	7	7.0	7	0	0	0	0.0	0	0 W	29-19
09/17	at Steelers	S	3	33	11.0	15	0	0	0	0.0	0	0 L	9-26
09/24	Buccaneers	Р	1	2	2.0	2	0	0	0	0.0	0	0 W	34-17
10/01	Lions	Р	0	0	0.0	0	0	0	0	0.0	0	0 L	7-14
10/09	at Bears	S	0	0	0.0	0	0	0	0	0.0	0	0 W	20-17
10/15	Packers	Р	3	51	17.0	25	0	0	0	0.0	0	0 W	23-10
10/22	Ravens	S	3	28	9.3	11	0	0	0	0.0	0	0 W	24-16
10/29	at Browns	Р	1	21	21.0	21	0	0	0	0.0	0	0 W	33-16
11/12	at Washington	S	0	0	0.0	0	0	0	0	0.0	0	0 W	38-30
11/19	Rams	Р	2	10	5.0	10	0	0	0	0.0	0	0 W	24-7
11/23	at Lions	Р	0	0	0.0	0	0	0	0	0.0	0	0 W	30-23
12/03	at Falcons	Р	1	9	9.0	9	0	0	0	0.0	0	0 W	14-9
12/10	at Panthers	Р	2	23	11.5	15	0	0	0	0.0	0	0 L	24-31
12/17	Bengals	Р	0	0	0.0	0	0	0	0	0.0	0	0 W	34-7
12/23	at Packers	S	0	0	0.0	0	0	0	0	0.0	0	0 W	16-0
12/31	Bears	S	3	16	5.3	12	0	0	0	0.0	0	0 W	23-10
2017 T	OTALS	16-7	20	200	10.0	25	0	0	0	0.0	0	0 13-3	

LAQUON TREADWELL'S 2019 GXG POSTSEASON STATISTICS (VIKINGS)

				REC	EIVING				RU:	SHING				
DATE	OPPONENT	P/S	NO	YDS	AVG	LG	TD	NO	YDS	AVG	LG	TD	W/L	SCORE
01/05	at Saints						INACT	IVE					W	26-20+
01/11	at 49ers	P	0	0	0.0	0	0	0	0	0.0	0	0	L	10-27
2019 T	OTALS	1-0	0	0	0.0	0	0	0	0	0.0	0	0	1-1	

+ - Overtime

LAOUON TREADWELL'S 2017 GXG POSTSEASON STATISTICS (VIKINGS)

	Endo	310 1111	LADVE	LLJ	.017 0		,313	LAJUN	JIAI	131103	· (UIII	undaj	
				REC	EIVING				RU	SHING			
DATE	OPPONENT	P/S	NO	YDS	AVG	LG	TD	NO	YDS	AVG	LG	TD W/L	SCORE
01/14	Saints	Р	0	0	0.0	0	0	0	0	0.0	0	0 W	29-24
01/21	at Eagles	Р	0	0	0.0	0	0	0	0	0.0	0	0 L	7-38
2017 T	OTALS	2-0	0	0	0.0	0	0	0	0	0.0	0	0 1-1	

- » Played in eight games with one start and recorded 14 tackles (eight solo) and one quarterback hit in 2019.
- » Spent the 2018 season on the Falcons practice squad.

COLLEGE

- » Played 48 career games and started his final 22 games on the defensive line for UCLA. Totals include 137 tackles (93 solo), 18 tackles for loss, 12.5 sacks and four fumble recoveries.
- His senior year, started all 13 games posting career-bests in tackles, tackles for loss and sacks. Named honorable mention All-Pac 12 selection.

PERSONAL

- Was the 11. best prospect in the state of California after totaling 108 tackles, 12 sacks, two forced fumbles and three fumble recoveries as a senior at St. John Bosco High School (Corona, Calif.). Led the team to an undefeated season and the Open Division Bowl Game title.
- » Also played volleyball and won two league titles.
- Son of Max and Josie Tuioti-Mariner. Full name is Jacob Siaosiselaginato Tuioti-Mariner.
- » His cousin, Pisa Tinoisamaoa, has played in the NFL.
- » Majored in Political Science.

Pronunciation: two-ee-oh-tee

IN THE COMMUNITY

Giving Back

- » Last year, Tuioti-Mariner participated in a police ride-along in Atlanta where players were paired with a police officer to get a look at the life of an officer on duty.
- » Tuioti-Mariner also visited the Atlanta Youth Detention Center and engaged in small-group conversations regarding respect, perseverance and translating teamwork attributes on the field into society with 15 teens/young adults currently serving time.
- » As part of the Falcons' Hometown Huddle, Tuioti-Mariner visited patients with neuromuscular conditions such as spinal cord and brain injuries at the Shepherd Center.
- » Prior to a Week 7 game against the Cardinals in 2019, Tuioti-Mariner and a group of teammates visited Luke Air Force Base in Arizona where players participated in military simulations on base and took part in a meet and greet with service members.

TRANSACTIONS

- » Signed by the Atlanta Falcons as a college free agent following the 2018 NFL Draft.
- » Signed to the Falcons practice squad on September 2, 2018. Waived on September 11, 2018.
- » Signed back to the Falcons practice squad on September 19, 2018.
- Signed by the Falcons to reserve/futures contract on December 31, 2018.

	JACO	IB TUIO	ΓΙ-Μ <i>Ι</i>	۱RI	NI	R	'S	NFL	RE	GUL	AR :	SE <i>F</i>	\SOI	N E	DEF	EN	SI	VE	ST	λTI	S 1	ric	cs			
							Т	ACKL	ES			١N	NTERC	EPT	ION:	S	FU	JMB	BLES			ST			MI:	SC
DATE	TEAM	GP	GS	ΤK	S	Α	TFL	YDS	SK	YDS	QBH	NO	YDS	LG	TD	PD	FF	FR	YDS	TK	S	Α	FF	FR	S	Α
2019	Falcons	8	1	14	8	6	1	1	0.0	0.0	1	0	0	0	0	0	1	0	0	0	0	0	0	0	0	0
2018	Falcons	0	0	0	0	0	0	0	0.0	0.0	0	0	0	0	0	0	0	0	0	0	0	0	0	0	0	0
NFL TO	TALS	8	1	14	8	6	1	1	0.0	0.0	1	0	0	0	0	0	1	0	0	0	0	0	0	0	0	0

JACOB TUIOTI-MARINER'S SINGLE-GAME HIGHS: DEFENSIVE

Total Tackles 4 at San Francisco 49ers, Dec 15, 2019

3 at Tampa Bay Buccaneers, Dec 29, 2019 3 vs. Jacksonville Jaguars, Dec 22, 2019 ...1 more at 3.

Forced Fumbles 1 at Tampa Bay Buccaneers, Dec 29, 2019

Tackles For Loss 1 at Tampa Bay Buccaneers, Dec 29, 2019

JACOB TUIOTI-MARINER'S 2019 GXG REGULAR SEASON STATISTICS (FALCONS)

			7	ACKL	ES			INT	ERC	PTI	ONS	5	FUI	MBLES	5	ST			MIS	SC.		
DATE	OPPONENT	P/S	TK S A SK	YDS	TFL `	YDS Q	(BH	NO Y	/DS	LG	TD	PD	FF I	FR YC	S	TK S A	FF	FR	S	Α	W/L	SCORE
09/08	at Vikings							DIE	O NC	T PI	LAY										L	12-28
09/15	Eagles							PRAG	CTIC	E SC	QUA	D									W	24-20
09/22	at Colts							PRAG	CTIC	E SC	QUA	D									L	24-27
09/29	Titans							PRAG	CTIC	E SC	QUA	D									L	10-24
10/06	at Texans							PRAG	CTIC	E SC	QUA	D									L	32-53
10/13	at Cardinals							PRAG	CTIC	E SC	QUA	D									L	33-34
10/20	Rams							PRAG	CTIC	E SC	QUA	D									L	10-37
10/27	Seahawks							PRAG	CTIC	E SC	QUA	D									L	20-27
11/10	at Saints	Р	0.0 0 0.0	0.0	0	0	0	0	0	0	0	0	0	0	0	0 0 0	0	0	0	0	W	26-9
11/17	at Panthers	P	1 1 0 0.0	0.0	0	0	1	0	0	0	0	0	0	0	0	0 0 0	0	0	0	0	W	29-3
11/24	Buccaneers	Р	3 2 1 0.0	0.0	0	0	0	0	0	0	0	0	0	0	0	0 0 0	0	0	0	0	L	22-35
11/28	Saints	P	0 0 0 0.0	0.0	0	0	0	0	0	0	0	0	0	0	0	0 0 0	0	0	0	0	L	18-26
12/08	Panthers	Р	0 0 0 0.0	0.0	0	0	0	0	0	0	0	0	0	0	0	0 0 0	0	0	0	0	W	40-20
12/15	at 49ers	P	4 1 3 0.0	0.0	0	0	0	0	0	0	0	0	0	0	0	0 0 0	0	0	0	0	W	29-22
12/22	Jaguars	Р	3 1 2 0.0	0.0	0	0	0	0	0	0	0	0	0	0	0	0 0 0	0	0	0	0	W	24-12
12/29	at Buccaneers	S	3 3 0 0.0	0.0	1	1	0	0	0	0	0	0	1	0	0	0 0 0	0	0	0	0	W	28-22+
2019 T	OTALS	8-1	14 8 6 0.0	0.0			1	0	0	0	0	0	1	0	0	0 0 0	0	0	0	0	7-9	

+ - Overtime

JACOB TUIOTI-MARINER'S 2018 GXG REGULAR SEASON STATISTICS (FALCONS)

			TACKLI	.5	INTERCEPTIONS	FOWRTE2	51	MISC	
DATE	OPPONENT	P/S	TK S A SK YDS	FL YDS QBH I	NO YDS LG TD PD	FF FR YDS T	K S A FF FR	S A W/L	SCORE
09/06	at Eagles				PRACTICE SQUAD			L	12-18
09/23	Saints				PRACTICE SQUAD			L	37-43+
09/30	Bengals				PRACTICE SQUAD			L	36-37
10/07	at Steelers				PRACTICE SQUAD			L	17-41
10/14	Buccaneers				PRACTICE SQUAD			W	34-29
10/22	Giants				PRACTICE SQUAD			W	23-20
11/04	at Washington				PRACTICE SQUAD			W	38-14
11/11	at Browns				PRACTICE SQUAD			L	16-28
11/18	Cowboys				PRACTICE SQUAD			L	19-22
11/22	at Saints				PRACTICE SQUAD			L	17-31
12/02	Ravens				PRACTICE SQUAD			L	16-26
12/09	at Packers				PRACTICE SQUAD			L	20-34
12/16	Cardinals				PRACTICE SQUAD			W	40-14
12/23	at Panthers				PRACTICE SQUAD			W	24-10
12/30	at Buccaneers				PRACTICE SQUAD			W	34-32
2018 T	OTALS		0.0 0.0 0.0	0 0 0	0 0 0 0 0	0 0 0	00000	0 0 6-9	

+ - Overtime

- Through three seasons, has seen action in 42 games with 24 starts at both right and left tackle, and right guard.
- » Appeared in two games for the Falcons in 2019.
- » In 2017, played in all 16 games for the second consecutive season with 11 starts at left tackle (four) and right tackled (seven).
- Played all 16 games in 2016 with eight starts seeing action at three different positions, left and right tackle and right guard.

COLLEGE

» Played in 28 games (24 starts) in four seasons at Boston

College.

- Started all 12 games at right tackle as a senior, helping the Eagles average 269.3 passing yards per game.
- » Started every game at left tackle during his junior season.

PERSONAL

- » Attended Brashear (Pittsburgh, PA) High School where he played offensive tackle and defensive end.
- » A two-time all-city selection and part of a team that won consecutive city league titles.
- » Had 70 tackles and seven sacks as a senior.
- » Also played basketball, volleyball and track and field.

TRANSACTIONS

- » Signed by the Oakland Raiders as an undrafted free agent on April 29, 2013.
- » Signed to the Dallas Cowboys practice squad on November 13, 2013.
- » Signed to the Indianapolis Colts practice squad on November 24, 2015.
- » Signed by the Arizona Cardinals on December 1, 2015. Re-signed with the Cardinals on April 3, 2018.
- » Signed by the Atlanta Falcons on April 16, 2019; released on August 31, 2019.
- » Signed by the Atlanta Falcons on September 9, 2019; released on October 12, 2019; signed on October 15, 2019.
- » Signed by the Atlanta Falcons on December 2, 2019.
- » Re-signed by the Atlanta Falcons on March 4, 2020.

		JOI	HN W	ETZEL'S NFL REGULAR SEASON STATISTICS
DATE	TEAM	GP	GS	
2019	Falcons	2	0	
2018	Cardinals	8	5	
2017	Cardinals	16	11	
2016	Cardinals	16	8	
NEL TO	TAIS	12	2/	

	JOHN	WET	ZEL'S 2019 GXG REGULAR SEASON STATISTICS (FALCONS	i)	
DATE	OPPONENT	P/S		W/L	SCORE
09/08	at Vikings		DID NOT PLAY	L	12-28
09/15	Eagles		INACTIVE	W	24-20
09/22	at Colts		DID NOT PLAY	L	24-27
09/29	Titans		INACTIVE	L	10-24
10/06	at Texans		DID NOT PLAY	L	32-53
10/13	at Cardinals		DID NOT PLAY	L	33-34
10/20	Rams		INACTIVE	L	10-37
10/27	Seahawks		DID NOT PLAY	L	20-27
12/08	Panthers	Р		W	40-20
12/15	at 49ers	Р		W	29-22
12/22	Jaguars		INACTIVE	W	24-12
12/29	at Buccaneers		ON INACTIVE LIST	W	28-22+
2019 TC	OTALS	2-0		5-7	
+ - Overti	me				

					_
	JOHN /	NETZ	EL'S 2018 GXG REGULAR SEASON STATISTICS (CARDINA)	LS)	
ATE	OPPONENT	P/S		W/L	ĺ
9/09	Washington	P		L	
9/16	at Rams	S		L	
9/23	Bears	S		L	
9/30	Seahawks	S		L	
0/07 8	at 49ers	Р		W	
0/14	at Vikings	Р		L	
0/18	Broncos	S		L	
0/28	49ers	S		W	
/11 ;	at Chiefs		DID NOT PLAY	L	
018 TO	TALS	8-5		2-7	ı
	JOHN 1	WETZ	EL'S 2017 GXG REGULAR SEASON STATISTICS (CARDINAI	LS)	
ATE	OPPONENT	P/S		W/L	İ
9/10	at Lions	Р		L	
9/17	at Colts	S		W	
9/25	Cowboys	S		L	
0/01	49ers	S		W	
0/08	at Eagles	S		L	
0/15	Buccaneers	Р		W	
0/22	at Rams	P		L	
1/05	at 49ers	Р		W	
1/09	Seahawks	P		L	
1/19	at Texans	S		L	
1/26 .	Jaguars	S		W	
2/03	Rams	S		L	
2/10	Titans	S		W	
2/17	at Washington	S		L	
		_			

2017 TOTALS + - Overtime

12/24 Giants 12/31 at Seahawks S

S

23-0

W 26-24

8-8

CAREER

- Through seven seasons, has seen action in 60 games with 16 starts, recording 112 tackles (95 solo) while adding one tackle for loss, one interception, one forced fumble, 23 passes defensed and 11 special teams tackles.
- » Recorded 24 tackles (20 solo) and seven passes defensed in 14 games with one start in 2019.
- Saw action in three games in 2018, recording two solo tackles and adding two tackles on special teams.
- » Made his first start as a Falcons in Week 13 against the Vikings in 2017, logging two tackles and one pass defense. Recorded three tackles (two solo) in eight games, making one start.
- » Played in one game with the Falcons in 2016,
- » In 2014, Wreh-Wilson started 11 games at cornerback and ranked second on the team with 10 passes defensed. He notched 57 tackles, an interception, and a quarterback pressure.
- » As a rookie in 2013, Wreh-Wilson played in 13 games in a

reserve role and contributed nine tackles, one tackle for loss, one pass defensed and one forced fumble. On special teams, he added five tackles and one forced fumble.

COLLEGE

- » In four seasons at the University of Connecticut, Wreh-Wilson played in 46 games with 39 starts. He posted 181 total tackles, a half sack, three tackles for loss, eight interceptions, 27 passes defensed and a fumble recovery. He returned two of his interceptions for touchdowns.
- » Graduated in 2012 with a double major in economics and agricultural resource economics.

PERSONAL

» Attended General McClane (Edinboro, Pa.) High School, where he was an honorable mention All-State pick as a senior - his only season playing high school football. Also named All-District and All-Region in 2007. Named to the Meadville Tribune's Dream Team.

IN THE COMMUNITY

Giving Back

» Last year, Wreh-Wilson visited the Metro Reentry Facility in Atlanta, spending time with 30 current inmates serving time and also with alumni of the program who have been released from prison and are currently employed.

TRANSACTIONS

- » Selected by the Tennessee Titans in the third round (70th overall) of the 2013 NFL Draft.
- » Signed by the Atlanta Falcons on November 29, 2016.
- » Signed a one-year contract extension on February 22, 2019.
- » Re-signed by the Falcons on March 22, 2020.

BLIDI WREH-WILSON'S NFL REGULAR SEASON DEFENSIVE STATISTICS TACKIES INTERCEPTIONS FLIMBLES ST

DATE	TEAM	GP	GS	ΤK	S	Α	TFL	YDS	SK	YDS	QBH	NO	YDS	LG	TD	PD	FF	FR	YDS	TK	S	Α	FF	FR	S	Α
2019	Falcons	14	1	24	20	4	0	0	0.0	0.0	0	0	0	0	0	7	0	0	0	1	1	0	0	0	0	0
2018	Falcons	3	0	2	2	0	0	0	0.0	0.0	0	0	0	0	0	2	0	0	0	2	1	1	0	0	0	0
2017	Falcons	8	1	4	3	1	0	0	0.0	0.0	0	0	0	0	0	1	0	0	0	0	0	0	0	0	0	0
2016	Falcons	1	0	0	0	0	0	0	0.0	0.0	0	0	0	0	0	0	0	0	0	0	0	0	0	0	0	0
2015	Titans	10	3	17	16	1	0	0	0.0	0.0	0	0	0	0	0	3	0	0	0	3	3	0	0	0	0	0
2014	Titans	11	11	57	48	9	0	0	0.0	0.0	0	1	34	34	0	10	0	0	0	0	0	0	0	0	0	0
2013	Titans	13	0	8	6	2	1	1	0.0	0.0	0	0	0	0	0	1	1	0	0	5	3	2	0	0	0	0
NEL TO	TAIS	60	16	112	95	17	1	1	0.0	0.0	0	1	34	34	Ω	24	1	Λ	0	11	R	3	n	0		0

BLIDI WREH-WILSON'S NFL POSTSEASON DEFENSIVE STATISTICS

																									_	_
							Т	ACKL	ES			- IN	ITERC	EPT	NO!	5	FL	JMB	LES			ST			MI	SC
DATE	TEAM	GP	GS	ΤK	S	Α	TFL	YDS	SK	YDS	QBH	NO	YDS	LG	TD	PD	FF	FR	YDS	ΤK	S	Α	FF	FR	S	Α
2017	Falcons	2	0	1	1	0	0	0	0.0	0.0	0	0	0	0	0	0	0	0	0	0	0	0	0	0	0	0
2016	Falcons	0	0	0	0	0	0	0	0.0	0.0	0	0	0	0	0	0	0	0	0	0	0	0	0	0	0	0
NFL TO	OTALS	2	0	1	1	0	0	0	0.0	0.0	0	0	0	0	0	0	0	0	0	0	o	0	0	О	0	0

BLIDI WREH-WILSON'S SINGLE-GAME HIGHS: DEFENSIVE

Total Tackles 11 vs. Jacksonville Jaguars, Oct 12, 2014

8 vs. Los Angeles Rams, Oct 20, 2019 7 vs. Houston Texans, Oct 26, 2014

...1 more at 7.

Passes Defensed 4 at San Francisco 49ers, Dec 15, 2019 2 vs. Jacksonville Jaguars, Dec 22, 2019 2 vs. Pittsburgh Steelers, Nov 17, 2014

...2 more at 2.

Forced Fumbles 1 at Oakland Raiders, Nov 24, 2013 Tackles For Loss 1 vs. Arizona Cardinals, Dec 15, 2013

1 vs. Jacksonville Jaguars, Oct 12, 2014 Interceptions Interception Return Yards 34 vs. Jacksonville Jaguars, Oct 12, 2014 Special Teams Tackles 2 vs. Cincinnati Bengals, Sep 30, 2018

2 at Denver Broncos, Dec 08, 2013 1 at San Francisco 49ers, Dec 15, 2019

...6 more at 1.

BLIDI WREH-WILSON'S SINGLE-GAME HIGHS - POSTSEASON: DEFENSIVE

Total Tackles 1 at Los Angeles Rams, Jan 06, 2018

	BLIDI WR	EH-W	/ILS	SON'S	2019	9 6	XG	REC	GUL	.AR	SI	EA!	50	N	ST	AT	ISTIC	5	(F	AL	CC	INS]	
				T.	ACKLE	S			INT	ERCE	PTI	ON:	S	FU	MBL	.ES	ST			MIS	SC.		
DATE	OPPONENT	P/S	TK	S A SK	YDS ⁻	TFL	YDS	QBH	NO ,	YDS	LG	TD	PD	FF	FR \	/DS	TK S A	FF	FR	S	Α	W/L	SCORE
09/08	at Vikings	Р	0	0 0 0.0	0.0	0	0	0	0	0	0	0	0	0	0	0	0 0 0	0	0	0	0	L	12-28
09/15	Eagles	Р	1	1 0 0.0	0.0	0	0	0	0	0	0	0	0	0	0	0	000	0	0	0	0	W	24-20
09/22	at Colts	Р	0	0 0 0.0	0.0	0	0	0	0	0	0	0	0	0	0	0	000	0	0	0	0	L	24-27
09/29	Titans	Р	0	0 0 0.0	0.0	0	0	0	0	0	0	0	0	0	0	0	000	0	0	0	0	L	10-24
10/06	at Texans								- 1	NAC	TIVI	E										L	32-53
10/13	at Cardinals								I	NAC	TIVI	Ε										L	33-34
10/20	Rams	Р	8	8 0 0.0	0.0	0	0	0	0	0	0	0	0	0	0	0	000	0	0	0	0	L	10-37
10/27	Seahawks	Р	2	1 1 0.0	0.0	0	0	0	0	0	0	0	0	0	0	0	0 0 0	0	0	0	0	L	20-27
11/10	at Saints	Р	4	3 1 0.0	0.0	0	0	0	0	0	0	0	0	0	0	0	000	0	0	0	0	W	26-9
11/17	at Panthers	Р	0	0.0 0.0	0.0	0	0	0	0	0	0	0	0	0	0	0	0 0 0	0	0	0	0	W	29-3
11/24	Buccaneers	Р	0	0 0 0.0	0.0	0	0	0	0	0	0	0	0	0	0	0	0 0 0	0	0	0	0	L	22-35
11/28	Saints	Р	0	0 0 0.0	0.0	0	0	0	0	0	0	0	0	0	0	0	0 0 0	0	0	0	0	L	18-26
12/08	Panthers	Р	2	1 1 0.0	0.0	0	0	0	0	0	0	0	0	0	0	0	0 0 0	0	0	0	0	W	40-20
12/15	at 49ers	Р	2	2 0 0.0	0.0	0	0	0	0	0	0	0	4	0	0	0	1 1 0	0	0	0	0	W	29-22
12/22	Jaguars	Р	3	2 1 0.0	0.0	0	0	0	0	0	0	0	2	0	0	0	0 0 0	0	0	0	0	W	24-12
12/29	at Buccaneers	S	2	2 0 0.0	0.0	0	0	0	0	0	0	0	1	0	0	0	0 0 0	0	0	0	0	W	28-22+
2019 T	OTALS	14-1	24	20 4 0.0	0.0	0	0	0	0	0	0	0	7	0	0	0	1 1 0	0	0	0	0	7-9	

^{+ -} Overtime

	BLIDI WA	REH-W	/ILS	ON'	5 20	18	GXC	RE	GU	LAR	SEA	151	JN	SI	ΑT	S	IC.	5	(F	AL	CC	INS)	
·					TACK	LES			INT	ΓERC	PTION	S	FU	MBL	ES.		ST			MIS	SC.		
DATE	OPPONENT	P/S	TK S	S A S	k yds	TFL	YDS	QBH	NO	YDS	LG TD	PD	FF	FR \	/DS	TK S	A	FF	FR	S	Α	W/L	SCORE
09/06	at Eagles									INAC	CTIVE											L	12-18
09/16	Panthers	Р	0 0	0 0.	0.0	0	0	0	0	0	0 0	1	0	0	0	0 0	0 (0	0	0	0	W	31-24
09/23	Saints									INAC	CTIVE											L	37-43+
09/30	Bengals	Р	2 2	2 0 0.	0.0	0	0	0	0	0	0 0	0	0	0	0	2	1 1	0	0	0	0	L	36-37
10/07	at Steelers									INAC	CTIVE											L	17-41
10/14	Buccaneers									INAC	CTIVE											W	34-29
10/22	Giants									INAC	CTIVE											W	23-20
11/04	at Washington	Р	0 0	0 0.	0.0	0	0	0	0	0	0 0	1	0	0	0	0 0	0 (0	0	0	0	W	38-14
11/11	at Browns									INAC	CTIVE											L	16-28
11/18	Cowboys									INAC	CTIVE											L	19-22
11/22	at Saints									INAC	CTIVE											L	17-31
12/02	Ravens									INAC	CTIVE											L	16-26
12/09	at Packers									INAC	CTIVE											L	20-34
12/16	Cardinals									INAC	CTIVE											W	40-14
12/23	at Panthers									INAC	CTIVE											W	24-10
12/30	at Buccaneers								ON	INAC	TIVE LI	ST										W	34-32
2018 T	OTALS	3-0	2 2	2 0 0.	0.0	0	0	0	0	0	0 0	2	0	0	0	2	1 1	0	0	0	0	7-9	

^{+ -} Overtime

BLIDI WREH-WILSON'S 2017 GXG REGULAR SEASON STATISTICS (FALCONS)

				T.	ACKL	ES			INT	ERCE	PTI	ON:	5	FU	MBLES		ST			MIS	C		
DATE	OPPONENT	P/S	TK S A	SK	YDS T	ΓFL	YDS C	(BH	NO	YDS	LG	TD	PD	FF	FR YD	S	ΓK S A	FF	FR	S	Α	W/L	SCORE
09/10	at Bears									INAC	TIV	Έ										W	23-17
09/17	Packers									INAC	TIV	Έ										W	34-23
09/24	at Lions	Р	000	0.0	0.0	0	0	0	0	0	0	0	0	0	0	0	0 0 0	0	0	0	0	W	30-26
10/01	Bills	Р	000	0.0	0.0	0	0	0	0	0	0	0	0	0	0	0	000	0	0	0	0	L	17-23
10/15	Dolphins									INAC	TIV	Έ										L	17-20
10/22	at Patriots	Р	1 1 0	0.0	0.0	0	0	0	0	0	0	0	0	0	0	0	0 0 0	0	0	0	0	L	7-23
10/29	at Jets									INAC	TIV	Έ										W	25-20
11/05	at Panthers									INAC	TIV	Έ										L	17-20
11/12	Cowboys									INAC	TIV	Έ										W	27-7
11/20	at Seahawks									INAC	TIV	Έ										W	34-31
11/26	Buccaneers									INAC	TIV	Έ										W	34-20
12/03	Vikings	S	3 2 1	0.0	0.0	0	0	0	0	0	0	0	1	0	0	0	0 0 0	0	0	0	0	L	9-14
12/07	Saints	Р	000	0.0	0.0	0	0	0	0	0	0	0	0	0	0	0	0 0 0	0	0	0	0	W	20-17
12/18	at Buccaneers	Р	000	0.0	0.0	0	0	0	0	0	0	0	0	0	0	0	0 0 0	0	0	0	0	W	24-21
12/24	at Saints	Р	000	0.0	0.0	0	0	0	0	0	0	0	0	0	0	0	0 0 0	0	0	0	0	L	13-23
12/31	Panthers	Р	000	0.0	0.0	0	0	0	0	0	0	0	0	0	0	0	0 0 0	0	0	0	0	W	22-10
2017 T	OTALS	8-1	4 3 1	0.0	0.0	0	0	0	0	0	0	0	1	0	0	0	0 0 0	0	0	0	0	10-6	

BLIDI WREH-WILSON'S 2017 GXG POSTSEASON STATISTICS (FALCONS)

					Т	ACKI	.ES			IN	TERC	EPTI	ON:	S	FU	MB	LES		ST			MIS	С		
DATE	OPPONENT	P/S	TK	S A	SK	YDS	TFL	YDS	QBH	NO	YDS	LG	TD	PD	FF	FR	YDS	ΤK	S A	FF	FR	S	Α	W/L	SCORE
01/06	at Rams	Р	1	1 0	0.0	0.0	0	0	0	0	0	0	0	0	0	0	0	0	0 0	0	0	0	0	W	26-13
01/13	at Eagles	Р	0	0 0	0.0	0.0	0	0	0	0	0	0	0	0	0	0	0	0	0 0	0	0	0	0	L	10-15
2017 TO	TALS	2-0	1	1 0	0.0	0.0	0	0	0	0	0	0	0	0	0	0	0	0	0 0	0	0	0	0	1-1	

CAREER

- » Appeared in 10 games with three catches for 115 yards, including one receiving touchdown, and recovered a fumble in the end zone for a touchdown as a rookie in 2019.
- » Recorded his first NFL catch during Week 14 against the Carolina Panthers. According to the Elias Sports Bureau, his 93-yard touchdown catch is the longest first-career reception in NFL history. It is the third-longest reception in Falcons' history behind a 98-yard reception by Michael Haynes (1993) and a 94-yard catch by Jamal Anderson (2001).
- In Week 16 with two seconds left in the game, the Falcons kicked off and the 49ers fumbled on a lateral pass that led to Olamide Zaccheaus recovering the ball in the end zone for a touchdown. The last fumble recovery for a touchdown on a kickoff in franchise history occurred on Nov. 13. 1994 (Firic Iack).

COLLEGE

- Played in 50 games throughout four seasons at Virginia, recording 250 receptions for 2,753 yards and 22 touchdowns with a career-long 86-yard reception.
- » Saw career-highs during senior campaign, marking 93 receptions for 1,058 receiving yards and nine touchdowns.

PERSONAL

- » Played running back and defensive back at St. Joseph's Prep for head coach Gabe Infante and was rated a threestar recruit by ESPN.com, Scout.com, Rivals.com, and 247Sports.com.
- » Part of USA Football's 2015 International Bowl roster.
- » Ran track in the AAU Junior Olympics and made it to nationals from 2007 to 2010.

IN THE COMMUNITY

Giving Back

- » As part of the Falcons' Hometown Huddle in 2019, Zaccheaus painted and helped with landscaping at a Habitat for Humanity Build on the Westside alongside members of the Atlanta Police Department.
- » In his rookie season in 2019, Zaccheaus served dinner to pediatric cancer patients and their families at the Ronald McDonald House in Atlanta and packed food for families in need at the Atlanta Community Food Bank.
- » During Halloween last year, Zaccheaus and a group of teammates dressed up in Halloween costumes and surprised patients with room-to-room visits at Children's Healthcare of Atlanta Egleston.

TRANSACTIONS

Signed by the Atlanta Falcons as a college free agent on April 29, 2019.

OLAMIDE ZACCHEAUS' NFL REGULAR SEASON RUSHING/RECEIVING STATISTICS

					RE	CEIVING				RI	JSHING		
DATE	TEAM	GP	GS	NO.	YDS	AVG	LG	TD	NO.	YDS.	AVG.	LG	TD
2019	Falcons	10	0	3	115	38.3	93t	1	0	0	0.0	0	0
NFL TO	DTALS	10	0	3	115	38.3	93t	1	0	0	0.0	0	0

OLAMIDE ZACCHEAUS' NFL REGULAR SEASON RETURN STATISTICS

			KICKO	FF RETURN	S				PUNT RE	TURNS		
DATE	TEAM	RET.	YDS.	AVG.	LG	TD	NO.	FC	YDS	AVG	LG	TD
2019	Falcons	0	0	0.0	0	0	0	0	0	0.0	0	0
NFL TO	OTALS	0	0	0.0	0	0	0	0	0	0.0	0	0

OLAMIDE ZACCHEAUS' SINGLE-GAME HIGHS: RUSHING/RECEIVING

Most TDs

Receptions 2 at Tampa Bay Buccaneers, Dec 29, 2019 1 vs. Carolina Panthers, Dec 08, 2019 Receiving Yards 93 vs. Carolina Panthers, Dec 08, 2019

22 at Tampa Bay Buccaneers, Dec 29, 2019 Longest Receptions 93t vs. Carolina Panthers, Dec 08, 2019

11 at Tampa Bay Buccaneers, Dec 08, 2019

11 at Tampa Bay Buccaneers, Dec 29, 2019 Receiving TDs 1 vs. Carolina Panthers, Dec 08, 2019 All-purpose yards 93 vs. Carolina Panthers, Dec 08, 2019 22 at Tampa Bay Buccaneers, Dec 29, 2019

Special Teams Tackles 1 at New Orleans Saints, Nov 10, 2019

1 at Arizona Cardinals, Oct 13, 2019 1 at San Francisco 49ers, Dec 15, 2019 1 vs. Carolina Panthers, Dec 08, 2019

OLAMIDE ZACCHEAUS' 2019 GXG REGULAR SEASON STATISTICS (FALCONS)

				REC	EIVING				RU:	SHING				
DATE	OPPONENT	P/S	NO	YDS	AVG	LG	TD	NO	YDS	AVG	LG	TD	W/L	SCORE
09/08	at Vikings					ON	INACTI	/E LIST					L	12-28
09/15	Eagles						INACTI	VΕ					W	24-20
09/22	at Colts						INACTI	VΕ					L	24-27
09/29	Titans						INACTI	VΕ					L	10-24
10/06	at Texans						INACTI	VΕ					L	32-53
10/13	at Cardinals	Р	0	0	0.0	0	0	0	0	0.0	0	0	L	33-34
10/20	Rams						INACTI	٧E					L	10-37
10/27	Seahawks	Р	0	0	0.0	0	0	0	0	0.0	0	0	L	20-27
11/10	at Saints	Р	0	0	0.0	0	0	0	0	0.0	0	0	W	26-9
11/17	at Panthers	P	0	0	0.0	0	0	0	0	0.0	0	0	W	29-3
11/24	Buccaneers	Р	0	0	0.0	0	0	0	0	0.0	0	0	L	22-35
11/28	Saints	P	0	0	0.0	0	0	0	0	0.0	0	0	L	18-26
12/08	Panthers	Р	1	93	93.0	93t	1	0	0	0.0	0	0	W	40-20
12/15	at 49ers	P	0	0	0.0	0	0	0	0	0.0	0	0	W	29-22
12/22	Jaguars	Р	0	0	0.0	0	0	0	0	0.0	0	0	W	24-12
12/29	at Buccaneers	Р	2	22	11.0	11	0	0	0	0.0	0	0	W	28-22+
2019 T	OTALS	10-0	3	115	38.3	93t	1	0	0	0.0	0	0	7-9	

+ - Overtime

COLLEGE

- » Played in 51 games with 175 tackles (90 solo), 29.5 tackles for loss, 17 sacks, nine passes defended, four forced fumbles, three blocks and four fumble recoveries.
- » In 2019, he posted season-highs 48 tackles, 7.5 sacks and two forced fumbles.
- » Second-team All-America and first-team All-SEC (2019).
- » SEC all-freshman team (2016).

PERSONAL

- » Attended Greenville High School in Greenville, Alabama.
- » His brother played football at Auburn University.

TRANSACTIONS

» Selected by the Atlanta Falcons in the second round (47th overall) of the 2020 NFL Draft.

- In three seasons, he recorded 158 tackles, 9.5 tackles for loss, 2.0 sacks, 10 interceptions that he returned for 90 yards, seven pass breakups, 17 passes defended, three forced fumbles and nine kick returns for 129 yards to total 219 all-purpose yards.
- » Registered career highs of 56 tackles, 4.5 tackles for loss, 2.0 sacks (-6 yards), two forced fumbles and 47 kick

return yards in a career-high-tying 13 games and a career-high 13 starts as a senior.

PERSONAL

- » His uncle, Jeremiah Hawkins, is a senior wide receiver at Cal in 2020 and was his prep football teammate at Buena Park High School.
- » He graduated from Cal in December of 2019 with a bachelor's degree in American studies.

TRANSACTIONS

» Selected by the Atlanta Falcons in the fourth round (134th overall) of the 2020 NFL Draft.

- » Became a consistent starter for the team as a redshirt freshman in 2017 and remained a starter through the next two seasons, playing in 38 total games for the Owls.
- 2019 Midseason First Team All-Amercian (PFF), Midseason Second Team All-American.
- 2018 American Athletic Conference Scholar-Athlete of the Year, Parliament Spirit Award for Football by Temple Athletics, Temple Owl Club Academic Award, First Team All-ECAC, American Athletic Conference All-Academic

Team, Athletic Director's Honor Roll.

- » 2017 ECAC First Team All-East, President's Honor Roll .
- 3016 American Athletic Conference All-Academic Team, Athletic Director's Honor Roll.

PERSONAL

- » His older brother, Thomas Hennessy, plays for the New York Jets.
- » Born in Bardonia, New York.

TRANSACTIONS

» Selected by the Atlanta Falcons in the third round (78th overall) of the 2020 NFL Draft.

- » Held the role as Syracuse's starting punter for all 49 games from 2016-19.
- » Ended his career No. 1 all-time at Syracuse in punting yardage (11,651), second in gross average (43.27) and second in number of punts (270). His 11,651 punting yards and 270 punts were No. 5 and No. 8, respectively, in ACC history at the conclusion of 2019.
- » Voted to seven different All-America teams in 2019 to become the second Syracuse punter to earn All-America

- recognition.
- Served as Syracuse's special teams captain for three straight seasons (2017-19).
- » Three-time All-ACC performer (2016, 2018, 2019).

PERSONAL

- » Two of his siblings are collegiate swimmers.
- » Holds a bachelors degree from Syracuse University in Health and Exercise Science.

TRANSACTIONS

» Selected by the Atlanta Falcons in the seventh round (228th overall) by the Atlanta Falcons.

- » Played in 44 games with 30 starts.
- » Recorded 107 career tackles (3.5 for loss), 29 pass breakups, six interceptions (returned for a total of 160 yards including a 44-yard touchdown) and two forced fumbles in his three-year career.
- » First-team All-ACC selection (2019), Third-team All-ACC (2018).

PERSONAL

- » Attended Westlake High School in Atlanta, Georgia.
- » Studied Sociology.

TRANSACTIONS

» Selected by the Atlanta Falcons in the first round (16th overall) of the 2020 NFL Draft on April 23, 2020.

- Played in 26 games and recorded 183 tackles (94 solo), 23 tackles for loss, 7.0 sacks, three forced fumbles, three fumble recoveries, eight quarterback hits, one interception and two blocked kicks.
- First team All-Mountain West linebacker (2019), All-Mountain West First-Team selection (2018).

PERSONAL

- Attended Vacaville High School in Vacaville, CA where he was a three-sport athlete (football, basketball, track & field).
- » Has a twin brother, Malyk Walker.

TRANSACTIONS

» Selected by the Atlanta Falcons in the fourth round (119th overall) of the 2020 NFL Draft.

COLLEGE

- » Played in 20 games with 18 starts.
- » Recorded 89 tackles, two tackles for loss, 15 pass breakups, nine third-down stops, four quarterback pressures and one forced fumble.

PERSONAL

- » Born in Bogalusa, La.
- » Briefly appeared in the Netflix show "Last Chance U" while at Independence Community College for season three of the show documenting the team's 2017 season.

TRANSACTIONS

» Signed with the Atlanta Falcons as a college free agent on April 27, 2020.

COLLEGE

- Played in 32 games with 120 tackles (58 solo), 16.0 tackles for loss and 11 sacks.
- » 2-time All-MIAA selection.

PERSONAL

- » Born in Sierra Leone.
- Moved to the United States in 2013.

TRANSACTIONS

» Signed with the Atlanta Falcons as a college free agent on April 27, 2020.

COLLEGE

- Four-year starter at left tackle, playing in a total of 49 straight games.
- 2019 All-Sun Belt Conference (first team), 2018 All-Sun Belt Conference (third team), Dean's List, Spring 2017, Sun Belt Conference Honor Roll, 2016-17.

PERSONAL

- » Flowery Branch, Georgia is his hometown.
- » Began his collegiate career as a tight end during a redshirt season in 2015 before moving to tackle in the spring of 2016.

TRANSACTIONS

Signed with the Atlanta Falcons as a college free agent on April 27, 2020.

COLLEGE

- » Played in 48 games with 364 carries for 1728 yards and 29 touchdowns.
- » MVFC Honor Roll (2017, 2019).

Missouri Valley Football Conference Commissioner's Academic Excellence Award (2017).

PERSONAL

» Born in Brookings, South Dakota.

TRANSACTIONS

» Signed by the Atlanta Falcons as a college free agent on April 27, 2020.

COLLEGE

- Played in 30 games and recorded 84 tackles (26 solo), 4.0 sacks and one pass defensed,
- 2019 Gene Upshaw Divison II Lineman of the Year; 2019 Great Lakes Intercollegiate Athletic Conference

Player of the Year.

PERSONAL

» Born in Lansing, Michigan.

TRANSACTIONS

» Signed with the Atlanta Falcons as a college free agent on April 28, 2020.

COLLEGE

- » Graduate transfer from Ouachita Baptist who started 11 of 12 games at right tackle and started 46 of 47 games during his combined college career.
- All-Conference USA honorable mention selection by league coaches.
- Selected for the College Gridiron All-Star Showcase as one of the top senior college offensive linemen in the country.
- » Allowed two sacks in 320 passing attempts.

PERSONAL

» Born in Little Rock, Arkansas.

TRANSACTIONS

» Signed by the Atlanta Falcons as a college free agent on April 26, 2020.

COLLEGE

- In two seasons with the Great Danes, he played in 23 games with five starts. Caught 106 passes for 1,815 yards and 21 touchdowns. Returned seven kickoffs for 163 yards.
- » Before transferring to UAlbany, he played two seasons at Lackawanna (Pa.) College where he recorded 11 allpurpose touchdowns as a wide receiver and kick returner; Caught 38 passes for 743 yards in his second year; Was NEFC First-Team All-Conference in 2016 and Team MVP

in 2017.

PERSONAL

- » Born in Martinsburg, West Virginia.
- » Played four seasons of basketball and ran track at Martinsburg High School before joining the football team as a senior.

TRANSACTIONS

» Signed with the Atlanta Falcons as a college free agent on April 26, 2020.

COLLEGE

- » Played in 31 games with 70 tackles, 2.5 tackles for loss, three forced fumbles, one fumble recovery, two pass breakups and three interceptions.
- Earned Honorable Mention All-Mountain West in 2017

and Honorable Mention All-Conference in 2018.

PERSONAL

- » Played cornerback and receiver in high school.
- Majored in social science at the University of Wyoming.

TRANSACTIONS

» Signed with the Atlanta Falcons as an undrafted college free agent on April 26, 2020.

COLLEGE

- » Played in 50 games with 39 starts.
- » Helped block for an offense that has rushed for a schoolrecord 3,256 yards and allowed a program-low eight sacks (2019).

» All-MAC First Team (2019), All-MAC Second Team (2018).

PERSONAL

» Born in West Seneca, NY.

TRANSACTIONS

» Signed with the Atlanta Falcons as a college free agent on April 26, 2020.

COLLEGE

- » Played in 28 games with 28 starts at nose tackle and defensive end.
- In two seasons at SJSU, he recorded 107 tackles (50 solo), 3.5 tackles for loss and one pass defensed.
- Spent two years playing for Mt. San Antonio College. The Mounties won the 2014 California Community College

state championship in 2014.

PERSONAL

- » Nativeove Vaioola, Tonga. Came to the United States at age 16.
- » Played rugby while growing up in Tonga.

TRANSACTIONS

» Signed with the Atlanta Falcons as a college free agent on April 26, 2020.

COLLEGE

- » Saw action in 13 games at Tulane where he caught 37 passes for 581 yards and four touchdowns.
- » Before transferring to Tulane, he played at Oklahoma State where he had 167 catches for 1,865 yards and 17 touchdowns in four seasons.

PERSONAL

- » Born in New Orleans, Louisiana.
- » His father, J.J. McCleskey, played college football at Tennessee and in the NFL for the New Orleans Saints and Arizona Cardinals.

TRANSACTIONS

» Signed with the Atlanta Falcons as a college free agent on April 26, 2020.

COLLEGE

- Played in 39 games with 114 receptions for 1,560 yards and 14 touchdowns.
- 2019: John Mackey Award Watch List, Biletnikoff Award Watch List, Preseason All-American First Team Tight End
- (Street & Smith's, Sporting News), Preseason All-American Third Team Tight End (Phil Steele), Preseason All-American Second Team Tight End (CollegeFootballNews.com), Preseason All-SEC Second Team Tight End (SEC Media Day voters), Preseason All-SEC Second Team Tight End.
- » 2018: Associated Press All-SEC second team, John

Mackey Award watch list, Two-time John Mackey Tight End of the Week.

PERSONAL

» Norcross, Georgia native.

TRANSACTIONS

Signed with the Atlanta Falcons as a college free agent on April 26, 2020.

COLLEGE

- Played in 40 games with 55 carries for 319 yards and one touchdown. Recorded 194 receptions for 2,578 yards and 14 touchdowns. Also recorded 46 punt returns for 543 yards and one touchdown, as well as 74 kick returns for 1,689 yards and one touchdown.
- 2018 HERO Sports FCS All-America Third Team Return Specialist, Phil Steele OVC Special Teams Player of the Year, 2018 Phil Steele All-OVC First Team - Punt Returner, 2018 Phil Steele All-OVC Second Team - Wide Receiver, 2018 All-Ohio Valley Conference Second Team - Wide
- Receiver, 2018 All-Ohio Valley Conference Second Team Return Specialist.
- » 2017 Preseason All-Ohio Valley Conference.
- » 2016 HERO Sports FCS Freshman All-American, 2016 BOXTOROW Honorable Mention, 2016 All-Ohio Valley Conference First Team, 2016 Ohio Valley Conference All-Newcomer Team.

PERSONAL

» Nolensville, Tennessee native.

TRANSACTIONS

Signed by the Atlanta Falcons as a college free agent on April 28, 2020.

COLLEGE

- » Recorded 166 tackles (93 solo), 12.5 tackles for loss, 3.0 sacks, eight passes defensed and four interceptions during his two seasons at Ball State.
- 2019: Made the move from linebacker to safety late in the spring season. Started all 12 games at safety and finished third on the team with 83 tackles.
- » 2018: Started all 12 games at outside linebacker. Led the

Cardinals in tackles (83) and tackles for loss (10.5).

Played the previous two years at Garden City Community College in Kansas. Recorded 120 tackles, 8.5 sacks and 23 tackles for loss in 23 games with the Broncbusters.

PERSONAL

» Born in Lansing, Michigan.

TRANSACTIONS

» Signed with the Atlanta Falcons as a college free agent on April 26, 2020.

2020 ATLANTA FALGONS MEDIA GUIDE

TEAM STATS

WON 7, LOST 9				DAN QUINN (16 GAMES)
09/08	L	12-28	at Minnesota	66,714
09/15	W	24-20	Philadelphia	72,443
09/22	L	24-27	at Indianapolis	60,295
09/29	L	10-24	Tennessee	72,108
10/06	L	32-53	at Houston	71,787
10/13	L	33-34	at Arizona	60,140
10/20	L	10-37	L.A. Rams	71,856
10/27	L	20-27	Seattle	71,483
11/10	W	26-9	at New Orleans	73,283
11/17	W	29-3	at Carolina	73,106
11/24	L	22-35	Tampa Bay	71,463
11/28	L	18-26	New Orleans	71,993
12/08	W	40-20	Carolina	70,592
12/15	W	29-22	at San Francisco	70,910
12/22	W	24-12	Jacksonville	70,873
12/29	W	28-22 (OT)	at Tampa Bay	50,417

12/29	W 28-22 (OT)	at Tampa Ba	y		50,417
		2019 T	EAM STATIST	rics		
					ATI	OPP.
FIRST DOWN	IS				383	330
	Rushing				84	
	Passing				258	192
	Penalty				4	
	Third Down-Made				87/207	77/193
	Third Down Efficie				42.0%	
	Fourth Down-Mad				13/2	
	Fourth Down Effici	iency			61.9%	60.0%
TOTAL NET					6,075	
	Avg. Per Game				379.7	
	Total Plays				1,096	985
	Avg. Per Play				5.5	5.8
NET YARDS	RUSHING				1,36	1,775
	Avg. Per Game				85.	110.9
	Total Rushes				362	421
	Avg. Per Rush				3.8	4.2
NET YARDS	PASSING				4,714	3,918
	Avg. Per Game				294.6	244.9
	Sacked/Yards Los	t			50/335	28/219
	Gross Yards				5,049	4,137
	Attempts/Comple	tions			684/459	536/351
	Pct. of Completion				67.1%	65.5%
	Had Intercepted				15	12
PUNTS/AVE	RAGE				52/42.5	58/46.7
	Net Punting Avera	ge			38.	42.2
PUNT RETUR	N/AVG.	_			37/7.	19/7.0
KICKOFF RET	URN/AVG.				25/22.8	31/22.9
INTERCEPTION	ON RETURN/AVG.				12/10.8	15/10.1
PENALTIES/	YARDS				119/956	127/1080
FUMBLES/BA	ALL LOST				21/10	22/8
TOUCHDOW	/NS				42	45
	Rushing				10	13
	Passing				29	28
	Returns					4
EXTRA POIN	TS/ATTEMPTS				29/3	35/41
TWO POINT	CONVERSION/ATT				2/9	2/4
FIELD GOALS	ATTEMPTS				32/40	30/34
AVG. TIME C	F POSSESSION				30:56	29:4
* SCORE BY F	PERIODS	01	Q2	Q3	Q4 (DT PI

TEAM			77	81	64	15:	3	6	381
OPPONENTS			71	160	69	99)	0	399
SCORING	TD	RU	PA	RT	K-PAT	FG	2PT	S	PTS
Y. Koo	0	0	0	0	15/16	23/26	0	0	84
C. Ridley	7	0	7	0	0/0	0/0	1	0	44
M. Bryant	0	0	0	0	14/15	9/14	0	0	41
A. Hooper	6	0	6	0	0/0	0/0	1	0	38
D. Freeman	6	2	4	0	0/0	0/0	0	0	36
J. Jones	6	0	6	0	0/0	0/0	0	0	36
Q. Ollison	4	4	0	0	0/0	0/0	0	0	24
B. Hill	3	2	1	0	0/0	0/0	0	0	18
O. Zaccheaus	2	0	1	1	0/0	0/0	0	0	12
K. Barner	1	0	0	1	0/0	0/0	0	0	6
R. Gage	1	0	1	0	0/0	0/0	0	0	6
J. Graham	1	0	1	0	0/0	0/0	0	0	6
D. Jones	1	0	0	1	0/0	0/0	0	0	6
M. Ryan	1	1	0	0	0/0	0/0	0	0	6
T. Sambrailo	1	0	1	0	0/0	0/0	0	0	6
M. Sanu	1	0	1	0	0/0	0/0	0	0	6
I. Smith	1	1	0	0	0/0	0/0	0	0	6
TEAM	42	10	29	3	29/31	32/40	2	0	381
OPPONENTS	45	13	28	4	35/41	30/34	2	0	399

* RUSHING	NO.	YDS	_^^1	VG	LONG	TD
D. Freeman	184	656	3	.6	28	2
B. Hill	78	323		l.1	27	2
M. Ryan	34	147		.3	12	1
I. Smith O. Ollison	22 22	106 50		.8	28 6	1 4
C. Ridley	22	34		.0	19	0
K. Barner	4	28		.0	12	0
R. Gage	4	12	3	.0	6	0
K. Smith	5	8		.6	3	0
M. Sanu	2	3		.5	2	0
M. Schaub	3	-3	-1 -1		-1	0
J. Jones	2 362	-3 1,361		.8	1 28	0
TEAM OPPONENTS	421	1,775		.2	37	13
* RECEIVING	TAR	NO	YDS	AVG	LONG	
J. Jones	157	99	1,394	14.1	54t	6
C. Ridley	93	63	866	13.7	36	7
A. Hooper	97	75	787 446	10.5	35 19	6
R. Gage D. Freeman	74 70	49 59	446	9.1 6.9	28	1 4
D. Freeman M. Sanu	42	33	313	9.5	28	4
J. Hardy	26	19	195	10.3	23	0
J. Graham	10	9	149	16.6	53	1
O. Zaccheaus	5	3	115	38.3	93t	1
C. Blake	24	11	91	8.3	13	0
I. Smith	14	11	87	7.9	11	0
B. Hill L. Stocker	14 14	10	69 53	6.9	12 18	1 0
L. Stocker T. Sambrailo	14	1	35	35.0	35t	1
K Barner	8	6	22	3.7	13	0
K. Smith	3	1	13	13.0	13	0
O. Ollison	2	1	7	7.0	7	0
K. McGary	1	1	-3	-3.0	-3	0
TEAM	655	459	5,049	11.0 11.8	93 t	29
OPPONENTS	502	351	4,137		71 t	28
* INTERCEPTIONS	NO.	YDS	A\	/G	LONG	TD
D. Trufant D. Kazee	4	26 53	6. 17	.5	16 22	0
D. Kazee R. Allen	2	29	14		27	0
D. Campbell	2	-5	-2		0	0
D. Jones	1	27	27	.0	27t	1
TEAM OPPONENTS	12	130	10		27 t	1
OPPONENTS	15	151	10).1	79 t	1
* FUMBLES	FUM	LS'	T	FF	REC	TD
M. Ryan	9	5		0	2	0
D. Freeman	3	2		0	1	0
K. Barner	4	1		0	3	0
M. Schaub	1	1		0	0	0
R. Gage J. Jones	1	0		0	0	0
O. Ollison						
	1	0		0	1	0
	0	0		0	1	0
M. Sanu L. Stocker	0	0		0	1	0 0 0
M. Sanu L. Stocker K. McGary	0 1 0	0		0 0 0	1 0 1	0 0 0
M. Sanu L. Stocker K. McGary	0 1 0 0	0 0 0		0 0 0	1 0 1	0 0 0 0
M. Sanu L. Stocker K. McGary	0 1 0 0	0 0 0 0		0 0 0 0	1 0 1 1	0 0 0 0
M. Sanu L. Stocker K. McGary J. Brown TEAM OPPONENTS	0 1 0 0 21 22	0 0 0 0 10		0 0 0 0	1 0 1 1 10 5	0 0 0 0 0
M. Sanu L. Stocker K. McGary J. Brown TEAM OPPONENTS * PUNTING	0 1 0 0 21 22 NO.	0 0 0 0 10 8	VG NE	0 0 0 0 0	1 0 1 1 10 5	0 0 0 0 0 0
M. Sanu L. Stocker K. McGary J. Brown TEAM OPPONENTS * PUNTING R. Allen	0 1 0 0 21 22 NO.	0 0 0 0 10 8 YDS A 1,172 4	NG NE	0 0 0 0 0 0	1 0 1 1 10 5 IN 14	0 0 0 0 0 0 0 0 0
M. Sanu L. Stocker K. McGary J. Brown TEAM OPPONENTS * PUNTING R. Allen M. Bosher	0 0 0 0 21 22 NO. 28	0 0 0 0 10 8 YDS A 1,172 4 377 4	NG NE 11.9 37 11.9 36	0 0 0 0 0 0 0 TB	1 0 1 1 10 5 IN 14 2	0 0 0 0 0 0 0 0 0 0 0 0 0 0 0 0 0 0 0
M. Sanu L. Stocker K. McGary J. Brown TEAM OPPONENTS *PUNTING R. Allen M. Bosher K. Redfern	0 0 0 0 21 22 NO. 28 9	0 0 0 0 10 8 YDS A 1,172 4 377 4 371 4	NG NE 11.9 37 11.9 36 11.2 36	0 0 0 0 0 0 0 0 5 5 3 .7 0 9	1 0 1 1 10 5 IN 14 2 3	0 0 0 0 0 0 0 0 LG B 59 0 52 1 54 0
M. Sanu L. Stocker K. McGary J. Brown TEAM OPPONENTS PUNTING R. Allen M. Bosher K. Redfern M. Wile	0 0 0 0 21 22 NO. 28	O O O O O O O O O O O O O O O O O O O	NG NE 11.9 37 11.9 36 11.2 36 18.3 44	0 0 0 0 0 0 0 0 0 0 0 0 0 0 0 0 0 0 0	1 0 1 1 10 5 IN 14 2	0 0 0 0 0 0 0 0 0 0 0 0 0 0 59 0 59 0 5
M. Sanu L. Stocker K. McGary J. Brown TEAM OPPONENTS PUNTING R. Allen M. Bosher K. Redfern M. Wile	0 1 0 0 21 22 NO. 28 9 9	YDS A 1,172 4 377 4 290 4 2,210 4	NG NE 11.9 37 11.9 36 11.2 36 18.3 44	0 0 0 0 0 0 0 0 0 0 0 0 0 0 0 0 0 0 0	1 0 1 1 10 5 IN 14 2 3	0 0 0 0 0 0 0 0 0 0 0 0 0 0 0 0 0 0 0
M. Sanu L. Stocker K. McGary J. Brown TEAM OPPONENTS PUNTING R. Allen M. Bosher K. Redfern M. Wile TEAM OPPONENTS	0 1 0 0 21 22 NO. 28 9 9 6 52 58	YDS A 1,172 4 377 4 290 4 2,210 4 2,710 4	N/G NE 11.9 37 11.9 36 11.2 36 18.3 44 12.5 38 16.7 42	0 0 0 0 0 0 0 0 0 0 0 0 0 0 0 0 0 0 0	1 0 1 1 10 5 IN 14 2 3 3 3 22 26	0 0 0 0 0 0 0 0 0 0 0 0 0 0 0 0 0 0 0
M. Sanu L. Stocker K. McGary J. Brown TEAM OPPONENTS *PUNTING R. Allen M. Bosher K. Redfern	0 1 0 0 21 22 NO. 28 9 9 6	YDS A 1,172 4 377 4 290 4 2,210 4	NG NE 11.9 37 11.9 36 11.2 36 11.2 36	0 0 0 0 0 0 0 0 0 0 0 0 0 0 0 0 0 0 0	1 0 1 1 10 5 IN 14 2 3 3	0 0 0 0 0 0 0 0 0 0 0 0 0 0 59 0 59 0 5
M. Sanu L. Stocker K. McGary J. Brown TEAM OPPONENTS PUNTING R. Allen M. Bosher K. Redfern M. Wile TEAM OPPONENTS PUNT RETURNS K. Barner	0 1 0 0 21 22 NO. 28 9 9 6 52 58	YDS A 1,172 4 377 4 290 4 2,210 4 2,710 4	NVG NE 11.9 37 11.9 36 11.2 36 18.3 44 12.5 38 16.7 42	0 0 0 0 0 0 0 0 0 0 0 0 0 0 0 0 0 0 0	1 0 1 1 10 5 IN 14 2 3 3 22 26 LONG	0 0 0 0 0 0 0 0 0 0 0 0 0 0 0 0 0 0 0
M. Sanu L. Stocker K. McGary J. Brown TEAM OPPONENTS PUNTING R. Allen M. Bosher K. Redfern M. Wile TEAM OPPONENTS PUNT RETURNS K. Barner M. Sanu R. Sanu	0 1 0 0 21 22 NO. 28 9 9 6 52 58 RET 35	YDS A 1,172 4 371 4 2,210 4 2,710 4 4 FC 1	NVG NEB NI	0 0 0 0 0 0 0 0 0 0 0 0 0 0 0 0 0 0 0	1 0 1 1 1 10 5 IN 14 2 3 3 22 26 LONG 78t 2 6 -6	0 0 0 0 0 0 0 0 0 0 0 0 0 0 0 0 0 0 0
M. Sanu L. Stocker K. McGary J. Brown TEAM. OPPONENTS PUNTING R. Allen M. Bosher K. Redfern M. Wile TEAM. OPPONENTS PUNT RETURNS K. Barner M. Sanu R. Gage TEAM.	0 1 0 0 21 22 NO. 28 9 9 6 52 58 RET 35 1 1 37	VDS # 1,172 # 2,210 # 4,2,210 # FC	NVG NE 11.9 371.1.9 361.1.2 366.8.3 44.2.5 38.66.7 42.7 42.66.	0 0 0 0 0 0 0 0 0 0 0 0 0 0 0 0 0 0 0	1 0 1 1 1 10 5 IN 14 2 3 3 3 22 26 LONG 78t 2 -6 6 78t	0 0 0 0 0 0 0 0 0 0 0 0 0 0 0 0 0 0 0
M. Sanu L. Stocker K. McGary J. Brown TEAM OPPONENTS PUNTING R. Allen M. Bosher K. Redfern M. Wile TEAM OPPONENTS PUNT RETURNS K. Barner M. Sanu R. Sanu	0 1 0 0 21 22 NO. 28 9 9 6 52 58 RET 35	YDS A 1,172 4 377 4 2,210 4 2,210 4 2,710 4	NVG NEB NI	0 0 0 0 0 0 0 0 0 0 0 0 0 0 0 0 0 0 0	1 0 1 1 1 10 5 IN 14 2 3 3 22 26 LONG 78t 2 6 -6	0 0 0 0 0 0 0 0 0 0 0 0 0 0 0 0 0 0 0
M. Sanu L. Stocker K. McGary J. Brown TEAM OPPONENTS **PUNITING R. Allen M. Bosher K. Radfern M. Wile TEAM OPPONENTS **PUNIT RETURN K. Barner M. Sanu R. Gage TEAM OPPONENTS	0 1 0 0 0 21 22 NO. 28 9 9 6 52 58 RET 35 1 1 37	VDS # 1,172 # 2,210 # 4,2,210 # FC	NVG NE NI	0 0 0 0 0 0 0 0 0 0 0 0 0 0 0 0 0 0 0	1 0 1 1 1 1 10 5 1N 14 2 3 3 22 26 LONG 78t 2 -6 6 78t 35	0 0 0 0 0 0 0 0 0 0 0 0 0 0 0 0 0 0 0
M. Sanu L. Stocker K. McGary J. Brown TEAM OPPONENTS **PUNTING R. Allen M. Bosher M. Wile TEAM OPPONENTS **PUNT RETURNS K. Barner M. Sanu R. Gage TEAM OPPONENTS ** **ICKGOFF RETURNS K. Barner ** **KICKGOFF RETURNS K. Barner	0 1 0 0 21 22 NO. 28 9 6 52 58 RET 35 1 1 37 19 NO.	O O O O O O O O O O O O O O O O O O O	NVG NE 111.9 37 111.9 36 111.2 36 111.2 36 111.2 36 111.2 38 12.5 38 12.5 38 12.5 38 13.3 44 12.5 38 13.3 44 12.5 38 13.3 44 12.5 38 13.3 44 12.5 38 13.3 44 12.5 38 13.3 44 12.5 38 13.3 44 12.5 38 1	0 0 0 0 0 0 0 0 0 0 0 0 0 0 0 0 0 0 0	1 0 1 1 1 1 10 5 IN 144 2 3 3 3 22 26 LONG 78t 2 5 6 78t 35 LONG 47	0 0 0 0 0 0 0 0 0 0 0 0 0 0 0 0 0 0 0
M. Sanu L. Stocker K. McGary J. Brown TEAM OPPONENTS PUNTING R. Allen M. Bosher K. Redfern M. Wile TEAM OPPONENTS PUNT RETURNS K. Barner M. Sanu R. Gage PUNT RETURNS K. Barner M. Sanu R. Gage FACKOFF RETURNS K. Barner K. K. Barner K. K. Sanrer	0 1 0 0 21 22 NO. 28 9 9 6 52 58 RET 35 1 1 1 1 9 NO.	0 0 0 0 0 0 0 0 0 0 0 0 0 0 0 0 0 0 0	NVG NE 11.9 37 11.9 36 141.2 36 141.2 36 141.2 36 141.2 5 38 144 12.5 38 16.6 7 42 15 15 15 15 15 15 15 15 15 15 15 15 15	0 0 0 0 0 0 0 0 0 0 0 0 0 0 0 0 0 0 0	1 0 1 1 1 1 1 1 1 1 1 1 1 1 1 1 1 1 1 1	0 0 0 0 0 0 0 0 0 0 0 0 0 0 0 0 0 0 0
M. Sanu L. Stocker K. McGary J. Brown TEAM OPPONENTS * PUNTING R. Allen M. Bosher K. Redfern TEAM OPPONENTS * PUNT RETURNS K. Barner M. Sanu R. Gage TEAM OPPONENTS * YECKOFF BETURNS K. Barner K. Sheffield L. Smith	0 1 0 0 0 21 22 NO. 28 9 6 52 58 RET 35 1 1 37 19 NO. 17 6 2	O O O O O O O O O O O O O O O O O O O	NVG NB11.9 37:11.9 36:11.2 36:	0 0 0 0 0 0 0 0 0 0 0 0 0 0 0 0 0 0 0	1 0 1 1 1 1 1 1 1 1 1 1 1 1 1 1 1 1 1 1	0 0 0 0 0 0 0 0 0 0 0 0 0 0 0 0 0 0 0
M. Sanu L. Stocker K. McGary J. Brown TEAM OPPONENTS * PUNTING R. Allen M. Bosher K. Redfern TEAM OPPONENTS * PUNT RETURNS K. Barner M. Sanu R. Gage TEAM OPPONENTS * YECKOFF BETURNS K. Barner K. Sheffield L. Smith	0 1 1 0 0 21 22 NO. 28 9 9 6 52 58 RET 35 1 1 1 37 19 NO. 17 6 2 2 25	0 0 0 0 0 0 0 0 0 0 0 0 0 0 0 0 0 0 0	NVG NB 11.9 37 11.9 36 11.9 36 11.9 36 11.9 36 11.2 36 11.2 36 11.2 36 11.2 36 11.2 36 11.2 36 11.2 36 11.2 36 11.2 37	0 0 0 0 0 0 0 0 0 0 0 0 0 0 0 0 0 0 0	1 0 1 1 1 1 1 1 1 1 1 1 1 1 1 1 1 1 1 1	0 0 0 0 0 0 0 0 0 0 0 0 0 0 0 0 0 0 0
M. Sanu L. Stocker K. McGary J. Brown TEAM OPPONENTS * PUNTING R. Allen M. Bosher K. Redfern M. Wile TEAM OPPONENTS * PUNT RETURNS K. Barner M. Sanu FEAM OPPONENTS * KICKOFF RETURNS K. Sharie K. Sherifield L. Smith TEAM	0 1 1 0 0 21 22 NO. 28 9 9 6 52 58 RET 35 1 1 37 19 NO. 17 6 2 2 25 31	O 0 0 0 0 0 0 0 0 0 0 0 0 0 0 0 0 0 0 0	NVG NEW	0 0 0 0 0 0 0 0 0 0 0 0 0 0 0 0 0 0 0	1 0 1 1 1 1 1 1 1 1 1 1 1 1 1 1 1 1 1 1	0 0 0 0 0 0 0 0 0 0 0 0 0 0 0 0 0 0 0
M. Sanu L. Stocker K. McGary J. Brown TEAM OPPONENTS PUNTING R. Allen M. Bosher K. Redfern M. Wile TEAM OPPONENTS PUNT RETURNS K. Barner M. Sanu R. Gage TEAM OPPONENTS K. KEKKOFF RETURNS K. Barner K. Barner TEAM M. Sonu TEAM M	0 1 1 0 0 0 0 1 1 0 0 0 0 0 0 0 0 0 0 0	O 0 0 0 0 0 0 0 0 0 0 0 0 0 0 0 0 0 0 0	NES 267 22 22 22 3300	0 0 0 0 0 0 0 0 0 0 0 0 0 0 0 0 0 0 0	1 0 1 1 1 1 1 1 1 1 1 1 1 1 1 1 1 1 1 1	0 0 0 0 0 0 0 0 0 0 0 0 0 0 0 0 0 0 0
M. Sanu L. Stocker K. McGary J. Brown TEAM OPPONENTS * PUNTINIG R. Allen M. Bosher K. Redfern M. Wile TEAM OPPONENTS * PUNT RETURNS K. Barner H. Sanue TEAM OPPONENTS * KICKER	0 1 1 0 0 0 0 0 0 0 0 0 0 0 0 0 0 0 0 0	O 0 0 0 0 0 0 0 0 0 0 0 0 0 0 0 0 0 0 0	NYG NI119 37/1119 36/1112 36/1112 36/	0 0 0 0 0 0 0 0 0 0 0 0 0 0 0 0 0 0 0	1 0 1 1 1 1 1 1 1 1 1 1 1 1 1 1 1 1 1 1	0 0 0 0 0 0 0 0 0 0 0 0 0 0 0 0 0 0 0
M. Sanu L. Stocker K. McGary J. Brown TEAM OPPONENTS PUNTING R. Allen M. Bosher K. Redfern M. Wile TEAM OPPONENTS PUNT RETURNS K. Barner M. Sanu R. Gage TEAM OPPONENTS *KICKOFF RETURNS K. Barner K. Sheffield L. Smith TEAM OPPONENTS *FILED GOALS M. Byant M. Sanu R. Gage TEAM OPPONENTS *FILED GOALS M. Byant M. Sanu R. Barner K. Sheffield L. Smith TEAM OPPONENTS *FILED GOALS M. Byant M. Syant M. Sya	0 1 1 0 0 0 0 1 1 0 0 0 0 1 1 0 0 0 1 1 0 0 1 1 0 1	0 0 0 0 0 0 0 0 0 0 0 0 0 0 0 0 0 0 0	AVG NE 11.19 37.11.19 36.11.2 36.11.2 36.11.2 36.11.2 36.11.2 37.1 37.1 37.1 37.1 37.1 37.1 37.1 37.1	0 0 0 0 0 0 0 0 0 0 0 0 0 0 0 0 0 0 0	1 0 1 1 1 1 1 1 1 1 1 1 1 1 1 1 1 1 1 1	0 0 0 0 0 0 0 0 0 0 0 0 0 0 0 0 0 0 0
M. Sanu L. Stocker K. McGary J. Brown TEAM OPPONENTS * PUNTINIG R. Allen M. Bosher K. Redfern M. Wile TEAM OPPONENTS * PUNT RETURNS K. Barner H. Sanue TEAM OPPONENTS * KICKER	0 1 1 0 0 0 0 0 0 0 0 0 0 0 0 0 0 0 0 0	O 0 0 0 0 0 0 0 0 0 0 0 0 0 0 0 0 0 0 0	NYG NI119 371119 371119 371119 361112 3611112 361112 361112 361112 3611112 361112 3611112 361112 361112 361	0 0 0 0 0 0 0 0 0 0 0 0 0 0 0 0 0 0 0	1 0 1 1 1 1 1 1 1 1 1 1 1 1 1 1 1 1 1 1	0 0 0 0 0 0 0 0 0 0 0 0 0 0 0 0 0 0 0

2-Pt Conv: A. Hooper 1, C. Ridley 1, M. Ryan 0 TM 2-10 OPP 2-4

SACKS: V. Beasley Jr. 8.0, G. Jarrett 7.5, A. Clayborn 4.0, T. McKinley 3.5, D. Campbell 2.0, A. Bailey 1.0, T. Davison 1.0, J. Crawford 0.5, J. Cominsky 0.5, TM 28.0, OPP 5.0 of UM/LOST: M. Ryan 9/5, K. Barner 4/1, D. Freeman 3/2, R. Gage 1/1, M. Schaub 1/1, Q. Ollison 1/0, J. Jones 1/0, L. Stocker 1/0, TM 21/10, OPP 22/8

* PASSING		CM P	YDS	CMP %	YDS/AT T		TD %			LON G	SACK /	LOS	RATIN G
M. Ryan	616	408	4,46	66.2	7.3	26	4.2	14	2.3	93t	48/	316	92.1
M. Schaub	67	50	580	74.6	8.7		4.5	1	1.5	35	2/	19	109.0
K. Barner	1	1	3	100.0	3.0	0	0.0	0	0.0	3	0/	0	79.2
TEAM	684	459	5,04 9	67.1	7.4	29	4.2	15	2.2	93 t	50/	335	93.8
OPPONENTS	536	351	4,137	65.5	7.7	28	5.2	12	2.2	71 t	28/	219	96.9

STATISTICAL REVIEW

20	19 RESULTS			DAN QUIN	N (16 GAMES)		201	9 INDIV	IDUAL S	TATISTIC	CS	
			9, 1 ST NFC S	SOUTH)		PASS RECEIVING	TAR 157				G LON	
)9/08	L 12-28		nesota		66,714	J. Jones		99	1,39		1 54	t 6
09/15	W 24-20 L 24-27	Philad			72,443 60,295	C. Ridley	93	63	866			7
09/22 09/29	L 10-24	Tenne	anapolis		72,108	A. Hooper	97 74	75 49	787 446			6
10/06	L 32-53	at Hou			71,787	R. Gage D. Freeman	70	59	410			4
10/13	L 33-34	at Ariz			60,140	M. Sanu	42	33	313	9.5		1
10/20	L 10-37	L.A. Ra			71,856	J. Hardy	26	19	195			0
10/27	L 20-27	Seattle			71,483	J. Graham	10	9	149		6 53	1
11/10	W 26-9		/ Orleans		73,283	O.	5	3	115	38.	3 93	t 1
11/17	W 29-3	at Card			73,106	O. Zaccheaus						_
11/24	L 22-35	Tampa			71,463	C. Blake	24	11	91	8.3		0
11/28	L 18-26 W 40-20	New O			71,993	I. Smith B. Hill	14 14	11 10	87 69	7.9 6.9		0
12/08 12/15	W 29-22		1a Francisco		70,592 70,910	L. Stocker	14	8	53	6.6		0
12/13 12/22	W 24-12	Jackso			70,910 70,873	T. Sambrailo	1	1	35	35.		
12/29		T) at Tam			50,417	K. Barner	8	6	22	3.7		0
.L/ L/	(-		I STATIST	ıcs	50,117	K. Smith	3	1	13	13.0	0 13	Ö
		UI9 I EAN	ATL	OPP.		Q. Ollison	2	1	7	7.0		0
FIRST DO	OWNS		383	330		K. McGary	1	1	-3	-3.0		0
	Rushing		84	108		FALCONS TOTAL	655	459	5,04	9 11.0) 93 [.]	t 29
	Passing		258	192		OPP TOTAL	502	351	4,13	7 11.8	3 71	: 28
F	Penalty		41	30								
	Third Óown-Ma		87/207	77/193		RUSHING	NO.		DS	AVG	LONG	TD
	Third Down Effic		42.0%	39.9%		D. Freeman	184		56	3.6	28	2
	Fourth Down-M		13/21	12/20		B. Hill	78 34		23 47	4.1 4.3	27 12	2
	Fourth Down Eff	ficiency	61.9%	60.0%		M. Ryan	22		06	4.8	28	1
	NET YARDS		6,075	5,693		I. Smith Q. Ollison	22		50	2.3	6	4
	Avg. Per Game Total Plays		379.7 1,096	355.8 985		C. Ridley	2		34	17.0	19	0
	Avg. Per Plav		5.5	5.8		K. Barner	4		28	7.0	12	Ö
	RDS RUSHING		1,361	1.775		R. Gage	4		12	3.0	6	0
	Avg. Per Game		85.1	110.9		K. Smith	5		8	1.6	3	0
-	Total Rushes		362	421		M. Sanu	2		3	1.5	2	0
	Avg. Per Rush		3.8	4.2		M. Schaub	3		-3	-1.0	-1	0
	RDS PASSING		4,714	3,918		J. Jones	2		-3	-1.5	1	0
	Avg. Per Game		294.6	244.9		FALCONS TOTAL	362	1,.	361	3.8	28	10
	Sacked/Yards L	ost	50/335	28/219		OPP TOTAL	421	1.7	775	4.2	37	13
	Gross Yards	alatiana	5,049 684/459	4,137 536/351								
	Attempts/Comp Pct. of Completi		67.1%	65.5%		PUNTING	NO. 28	YDS 1,172	AVG 41.9	NET 37.5	TB IN 3 14	LG B 59 0
	Had Intercepted		15	12		R. Allen M. Bosher	9	377	41.9	36.7	0 2	59 0 52 1
PUNTS/	AVERAGE		52/42.5	58/46.7		K. Redfern	9	371	41.2	36.9	0 3	54 0
	Net Punting Ave	erage	38.1	42.2		M. Wile	6	290	48.3	44.7	0 3	60 0
	TURN/AVG.		37/7.1	19/7.0		FALCONS	52	2,210	42.5	38.1	3 22	60 1
	F RETURN/AVO		25/22.8	31/22.9		TOTAL						
	PTION RETUR	N/AVG.	12/10.8	15/10.1		OPP TOTAL	58	2,710	46.7	42.2	0 26	59 0
	IES/YARDS			127/1080		PUNT						
	S/BALL LOST		21/10	22/8		PUNT RETURNS	RET	FC	YDS	AVG	LON	G TD
TOUCH			42 10	45 13		K. Barner	35	1	267	7.6	78t	
	Rushing Passing		29	28		M. Sanu	1	0	2	2.0	2	0
	Returns		3	4		R. Gage	1	0	-6	-6.0		0
	POINTS/ATTEN	MPTS	29/31	35/41		FALCONS TOTAL	37		263	7.1	78t	1
	INT CONVERS		2/9	2/4		OPP TOTAL	19	18	133	7.0	35	
FIELD GO	DALS/ATTEMP	PTS	32/40	30/34		_	- '-		.55	,.0		
AVG. TII	ME OF POSSES	SION	30:56	29:4		KICKOFF RETURNS	NO.	~	DS	AVG	LONG	TD
SCORE B	Y PERIODS		Q1	Q2 Q3	Q4 OT PTS	K. Barner	17		06	23.9	47	0
	IS TOTAL		77		153 6 381	K. Sheffield	6		06	17.7	29	0
OPP TO	TAL		71 1	160 69	99 0 399	I. Smith	2	5	59	29.5	33	ő
						FALCONS	25	5	71	22.8	47	0
						TOTAL						
						OPP TOTAL	31	7	09	22.9	46	0
PASSING	G	ATT	CMP Y	DS CMF	% YDS/ATT	TD TD%	INT I	INT%	LONG	SACK/	LOST	RATING
M. Ryan		616	408 4,	466 66.	2 7.3	26 4.2	14	2.3	93t	48/	316	92.1
M. Schau	ıb	67		80 74.		3 4.5	1	1.5	35	2/	19	109.0
K. Barner	r	1		3 100		0 0.0	0	0.0	3	0/	0	79.2
	IS TOTAL	684		049 67.		29 4.2	15	2.2	93 t	50/	335	93.8
OPP TOT	ΓAL	536	351 4,	137 65.	5 7.7	28 5.2	12	2.2	71 t	28/	219	96.9

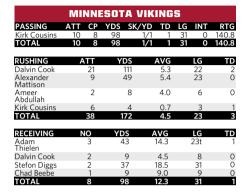
STATISTICAL REVIEW

SCORING TD Y. Koo 0	RU 0	PA 0	RT 0	K-PAT 15/16	FG 23/26	2PT 0	0	PTS 84
C. Ridley 7	0	7	0	0/0 14/15	23/26 0/0 9/14	1	0	44
A Hooner 6	0	6	0	0/0	0/0	1	0	38
D. Freeman 6	2	4	Ō	0/0	0/0	0	0	36
J. Jones 6 Q. Ollison 4	4	6	0	0/0	0/0	0	0	36 24
B. Hill 3 O. Zaccheaus 2	2	1	0	0/0	0/0	0	0	18
K. Barner 1	0	0	1	0/0	0/0	0	0	6
R. Gage 1 J. Graham 1	0	1	0	0/0	0/0	0	0	6
D. Jones 1	0	0	1	0/0	0/0	0	0	6
M. Ryan I	1	0	0	0/0	0/0	0	0	6
M. Sanu 1	0	1	0	0/0	0/0	0	0	6
I Smith 1	1	0	0	0/0 29/31	0/0	0	0	6
FALCONS TOTAL 42 OPP TOTAL 45	13	28	4	35/41	30/34	2	+	381 399
TWO-POINT CONVER	SION	S						
FALCONS TOTAL OPP TOTAL							- 7	2-10 2-4
* FIELD GOALS 1-19 M. Bryant 0/0	2	0-29 1/1		30-39	40			50+ 276
Y. Koo 0/0		5/6		3/4 9/10		/9		2/6 1/1
FALCONS 0/0 TOTAL		7/7		12/14	10	/12		3/7
OPP TOTAL 0/0	10	0/10		4/5		/16		3/3
	DIV	Ш	UA	L SI	NGLE	-G	ΑN	ΙE
		BES						
Points	26	Mat	t Rya onta	n	at Texa	ns	10	/06 /22
Touchdowns	2	Free	man		vs. Jagu			
		Julio	Jone	25	at 49en	s inal-	12	2/15
		Devi	man		at Card		10	
		Aust	tin H	poper	at Colts vs. Eagl	es	09	/22 9/15
Passes Attempted	53	Mat	t Rya	n	vs. Tita	ns nawks	09	/29
Passes Completed		Mat	t Sch	aub	vs. Seah	nawks	10	/27
Completion Percentage Passing Yards	460	Mat	t Rya t Sch	aub	at Colts vs. Seah	nawks	09	/27
Yards Per Attempt	10.8	Mat	t Sch t Rya	aub	vs. Ram	is inals	10	/20
Touchdown Passes Pass Receptions Receiving Yards	13	Julio	Jone	25	at 49er	5	12	2/15
Receiving Yards	166	Julio	Jone Jone	es.	vs. Jagu at 49er	ars	12	/22 2/15
Touchdown Receptions		Devi	onta	s	at 49er	inals	10)/13
	_	Free	man tin H	ooper	at Colts		09	
		Julio	Jone	S S	vs. Eagl	es	09	7/15
Rushing Yards	88	Dev	onta		at Card	inais)/13
		Dow	onta		at Colts		09	/22
Rushing Attempts	20	Brian	n Hill		at Saint	S	11	/10
Rushing Average Rushing Touchdowns	9.4	Brian	n Hill onta		vs. Jagu vs. Jagu	ars		/22
nashing rodendowns		Free	man	Ilison			12	122
	_	Qad	ree C	Ollison	vs. Jagu at 49er			/22 2/15
	_	Dev	onta		vs. Pant		12,	2/15 /08
		Free	n Hill		vs. Pant	hers	12,	/08
		0 1	ree C	Ilison	VS.			/24
		Qad					11	
	_	Qad	ree C	Illison	at Panti	eers ners	1	1/17
	_	Qad	ree C n Hill		at Panti vs. Seal	ners nawks	10	/27
		Qad Brian Mat	ree C n Hill t Rya		at Panti vs. Seal at Texa	ners nawks ns	10	/27 /06
Yards From Scrimmage	166	Qad Brian Mat Ito S Julio	ree C n Hill t Rya imith	n es	at Panti vs. Seah at Texa vs. Tita vs. Jagu	ners nawks ns ns ars	10 10 09	/27 /06
Combined Net Yards	166 166 2	Qad Brian Mat Ito S Julio Julio Dam	ree C n Hill t Rya imith Jone Jone	n es	at Panti vs. Seal at Texa vs. Tita	ners nawks ns ns ars	10 10 09 12	/27 /06 /29
Combined Net Yards	166	Qad Brian Mat Ito S Julio Julio Dam Kaze	ree C n Hill t Rya imith Jone Jone nonta	n es e	at Panti vs. Seah at Texa vs. Tital vs. Jagu vs. Jagu vs. Pant	ners nawks ns ns ars ars hers	10 10 09 12 12	/27 /06 /29 /22 /22 /08
Combined Net Yards Interceptions Made	2	Qad Brian Mati Ito S Julio Julio Dam Kaze Desi Truf	ree C n Hill t Rya imith Jone Jone nonta ee mond ant	n es e	at Panti vs. Seal at Texa vs. Tital vs. Jagu vs. Jagu vs. Pant vs. Eagl	ners nawks ns ns ns ars ars hers	10 10 09 12 12 12 09	/27 /06 /29 /22 /22 /08
Combined Net Yards Interceptions Made	166	Qad Brian Mati Ito S Julio Julio Dam Kaze Desi Truf Dam Kaze	ree C n Hill t Rya imith Jone Jone nonta ee mono ant nonta	n ess e e	at Panti vs. Seah at Texa vs. Tital vs. Jagu vs. Jagu vs. Pant vs. Eagl vs. Pant	ners nawks ns ns ns iars iars thers	10 10 09 12 12 12,	/27 /06 /29 /22 /08 9/15
Combined Net Yards Interceptions Made	2	Qad Brian Mati Ito S Julio Julio Dam Kaze Desi Truf Dam Kaze Deio	ree Con Hill t Rya imith Jone Jone montage montage montage on Jone Jone Jone Jone Jone Jone Jone	n ess ee	at Panti vs. Seah at Texa vs. Tital vs. Jagu vs. Jagu vs. Pant vs. Eagl vs. Pant	ners nawks ns ns ns ars ars hers es	10 10 09 12 12 12, 09	/27 /06 /29 /22 /22 /08 9/15 /08
Combined Net Yards Interceptions Made	166	Qad Brian Mati Ito S Julio Julio Dam Kaze Desi Truf Dam Kaze Deio Blidi Wils	ree Con Hill t Rya imith o Jone on Jon	n ess e e	at Panti vs. Seal at Texa vs. Tital vs. Jagu vs. Jagu vs. Pant vs. Eagl vs. Pant vs. Ram vs. Ram	ners nawks ns ns lars lars hers es thers	10 10 09 12 12 12 12, 09	/27 /06 /29 /22 /22 /08 9/15 /08 /20 /20
Combined Net Yards Interceptions Made INT Return Yards	166	Qad Brian Mati Ito S Julio Julio Dam Kaze Desi Truf Kaze Desidi Wils De'\	ree Con Hill t Rya imith Jone Jone nonta e monta e mon	n es h-	at Panti vs. Seal at Texa vs. Tital vs. Jagu vs. Jagu vs. Pant vs. Eagl vs. Pant vs. Ram vs. Ram at Card	ners nawks ns ns ns ns iars iars thers es thers	10 10 09 12 12 12, 09 12, 10	/27 /06 /29 /22 /08 /08 /20 /20 /20
Combined Net Yards Interceptions Made INT Return Yards	166	Qad Brian Mati Ito S Julio Julio Dam Kaze Desi Truf Dam Kaze Deio Blidi Wils De'\ Cam De'\	ree Con Hill transport tra	n esses	at Panti vs. Seal at Texa vs. Tital vs. Jagu vs. Jagu vs. Pant vs. Eagl vs. Pant vs. Ram vs. Ram	ners nawks ns ns ns ns iars iars thers es thers	10 10 09 12 12 12, 09 12, 10	/27 /06 /29 /22 /22 /08 9/15 /08 /20 /20
Combined Net Yards Interceptions Made INT Return Yards Tackles	43 8	Qad Brian Mati Ito S Julio Dan Kaze Deio Blidi Wilsl De'\ Cam Cam Kear	ree Con Hill t Rya smith Jone Jone nonta ee moncta ee n Jor Wre so/ondi nobel /ondi nobel none /ondi nobel	n es e e e e e e e e e e e e e e e e e e	at Panti vs. Seal at Texa vs. Tital vs. Jagu vs. Jagu vs. Pant vs. Eagl vs. Pant vs. Ram vs. Ram at Card at Texa vs. Eagl	nawks nawks ns ns nars nars nars hers es sinals	11 5 10 10 09 12 12 12 10 10 10 10 10 10 10 10 10 10	/27 /06 /29 /22 /22 /08 //08 //08 //08 //06 //06
Combined Net Yards Interceptions Made INT Return Yards Tackles	166	Qad Brian Mati Ito S Julio Dan Kaze Deio Blidi Wilsl De'\ Cam Cam Kear	ree Con Hill t Rya smith Jone Jone nonta ee moncta ee n Jor Wre so/ondi nobel /ondi nobel none /ondi nobel	n es e e e e e e e e e e e e e e e e e e	at Panti vs. Seal at Texa vs. Titat vs. Jagu vs. Jagu vs. Pant vs. Eagl vs. Pant vs. Ram vs. Ram at Card at Texa vs. Eagl at Saint	nawks nawks ns ns nars nars nars hers es sinals	11 5 10 10 09 12 12 12 10 10 10 10 10 10 10 10 10 10	/27 /06 /29 /22 /22 /08 //08 //08 //08 //06 //06
Combined Net Yards Interceptions Made INT Return Yards Tackles Sacks Punts	43 8 2.5 6	Qad Brian Mati Ito S Julio Dam Kaze Desic Truf Dam Kaze Deic Cam De'V Cam Kear Ryar	ree Con Hill t Rya smith o Jone o Jon	e e e e e e e e e e e e e e e e e e e	at Panti vs. Seal at Texa vs. Tital vs. Jagu vs. Jagu vs. Pant vs. Eagl vs. Pant vs. Ram vs. Ram at Card at Texa vs. Eagl	ners nawks ns	10 10 09 12 12 12 12 10 10 10 10	/27 /06 /29 /22 /22 /08 /08 /20 /20 /20 /20 /20 /20 /20 /20 /22 /22
Combined Net Yards Interceptions Made INT Return Yards Tackles Sacks Punts Punts Inside the 20	166 2 43 8 2.5 6	Qad Brian Math Ilto S Julio Dam Kaze Dess Truf Dam Kaze Blidi Wils De'\ Cam Cam Kear Ryan	ree Cn Hilli t Rya Jones Jones Jones Jones Jones Jones Jones Jones Wre Son Vondi Jones Jon	essesseed de eessessesseed de eessessesseed de eessesseed de eessessesseed de eessessesseed de eessessesseed de eessessesseed de eessessesseed de eessessessessesseed de eessessessessessessessessessessessesse	at Panti vs. Seal at Texa vs. Tital vs. Jagu vs. Jagu vs. Pant vs. Eagl vs. Pant vs. Ram vs. Ram vs. Ram vs. Eagl at Card at Texa vs. Eagl at Saint vs. Buccan vs. Buccan	ners nawks ns ns ns ns ns ns ns ars hers les les s s linals ns s ees s eers	10 10 09 12 12 12 12 10 10 10 10 11 11	/27 /06 /29 /22 /08 //08 //08 //20 //20 //20 //20 /
INT Return Yards Tackles Sacks Punts Punts Inside the 20 Punting Average	166 2 43 8 2.5 6	Qad Brian Math Ilto S Julio Dam Kaze Desc Truf Dam Kaze Blidi Wils De'\ Cam Kear Ryan Ryan	ree Creation Aller Aller Aller Aller	n essesse e e e e e e e e e e e e e e e	at Panti vs. Seal at Texa vs. Tital vs. Jagu vs. Jagu vs. Pant vs. Eagl vs. Pant vs. Ram vs. Ram vs. Ram vs. Eagl at Card at Texa vs. Eagl at Saint vs. Buccan vs. Buccan	ners nawks ns ns ns ns ns ns ns ars hers les les s s linals ns s ees s eers	10 10 09 12 12 12 12 10 10 10 10 11 11	/27 /06 /29 /22 /08 //08 //08 //20 //20 //20 //20 /
Combined Net Yards Interceptions Made INT Return Yards Tackles Sacks Punts Punts Inside the 20 Punts Inside the 20 Punts Returns	166 2 43 8 8 2.5 6 3 50.4	Qad Brian Matt Ito S Julio Julio Dam Kaze Cam Kean Grac Ryan Ryan Ryan	ree Cran Hill t Rya imith Jone Jone montaee montaee montaee for Alle Alle in Alle in Bi in	n essesse e e e e e e e e e e e e e e e	at Pantl vs. Seal at Texa vs. Tital vs. Jagu vs. Jagu vs. Pant vs. Eagl vs. Ram at Card at Texa vs. Eagl at Saint vs. Eagl vs. Eagl at Saint vs. Eagl vs. Eagl vs. Eagl at Saint vs. Eagl vs. Ea	ners nawks ns ns ns ns ns nars lars lars lars lars lars lars lars l	10 00 09 12 12 12 09 12 10 10 10 11 11 11 11	/27 /06 /29 /22 /08 /08 /20 /20 /20 /20 /20 /24 /24 /24 /24 /24 /27 /28
Combined Net Yards Interceptions Made INT Return Yards Tackles Sacks Punts Punts Inside the 20 Punting Average Punt Return Yards	166 2 43 8 2.5 6 3 50.4	Qad Brian Mattito S Julio Dan Kaze Deio Den Kaze Deio Cam Kear Ryar Ryar Kenj Kenj	ree Cran Hill It Rya imith Jone Jone monta ee monta ee nonta ee no	n essesse e e e e e e e e e e e e e e e	at Panti vs. Seal at Texa vs. Tital vs. Jagu vs. Jagu vs. Pant vs. Eagl at Card at Texa at Card at Texa sus. Eagl at Saint vs. Buccan vs. Buccan vs. Buccan at 49en at 49en at Panti	ners nawks ns	10 10 09 12 12 12 12 10 10 10 10 11 11 11 11 12 12	/27 /06 /29 /22 /08 /08 /20 /20 /20 /20 /20 /20 /20 /20 /21 /24 /24 /24 /24 /24 /24 /24
Combined Met Yards Interceptions Made Interceptions Made IntR Return Yards Tackles Sacks Punts Punts Inside the 20 Punts Inside the 20 Punt Returns Punt Returns Punt Returns Punt Returns	166 2 43 8 8 2.5 6 3 50.4 4 78 4	Qad Brian Mattito S Julio Dam Kaze Deisi Blidi De'\ Cam Kear Grac Ryar Kenj Kenj Kenj Kenj	ree Cron Hill t Rya mith Jones Jones Jones Jones Jones Jones Son Jones Son Jones Jon	n n n n n n n n n n n n n n n n n n n	at Panti vs. Seal at Texa vs. Seal at Texa vs. Seal at Texa vs. Jagu vs. Jagu vs. Panti vs. Lagu vs. Panti vs. Ram vs. Ram at Card at Texa at Texa at Seal vs. Eagl at Saint v	ners ners ners ners ners ners ners ners	10 10 10 09 12 12 12 10 10 10 10 10 10 10 10 10 10	/27 /06 /29 /22 /08 /08 /20 /20 /20 /20 /20 /20 /20 /21 /24 /24 /24 /24 /24 /26 /08
Combined Net Yards Interceptions Made INT Return Yards Tackles Sacks Punts Punts Inside the 20 Punts Inside the 20 Punt Return Yards Funt Return Yards	166 2 43 8 8 2.5 6 3 50.4 78	Qad Brian Mattito S Julio Julio Dan Kazz Desis Deir Cam Deir Cam Ryar Ryar Ryar Ryar Kenj Kenj Kenj Kenj Kenj Kenj	ree Con Hill t Rya mith Jone Jone Jone Jone Jone Jone Jone Jone	n essesse e e e e e e e e e e e e e e e	at Panth vs. Seal at Texa vs. Seal at Texa vs. Seal at Texa vs. Text vs. Jaguv vs. Panth vs. Panth vs. Panth vs. Ram vs. Ram vs. Ram vs. Ram vs. Ram vs. Ram vs. Buccan at Saint vs. Buccan at 49en at Vikin at Panth vs. Sain vs. S	ners nawks ns	10 10 10 09 12 12 12 10 10 10 10 10 10 10 10 10 10	/27 /06 /29 /22 /08 /08 /20 /20 /20 /20 /20 /20 /20 /24 /24 /24 /24 /24 /24 /24 /27 /28 /27 /28 /27 /28 /28 /28 /28 /28 /28 /28 /28 /28 /28
Combined Net Yards Interceptions Made Interceptions Made Intractives Intractives Intractives Punts Punts Inside the 20 Punting Average Punts Punt Return Yards Kickoff Return Yards Field Goals Attempted	166 2 43 8 2.5 6 3 50.4 4 78 4	Qad Brian Mat Ito S Julio Dan Kaze Deic Blidi Wils Blidi Wils Bryan Kean Grac Ryan Ryan Kenj Kenj Kenj Youn	ree C n Hill t Rya mith Jone Done montaee montaee n Jor Wre son /ondi npbel jon Bi jon Bi field jon Bi field jon Bi	n e e e e e e e e e e e e e e e e e e e	at Panth vs. Seah at Texa vs. Texa vs. Texa vs. Texa vs. Texa vs. Texa vs. Lagu vs. Jagu vs. Jagu vs. Pant vs. Ram at Card at Texa at Texa at Card at Texa vs. Eagl at Saint vs. Buccan at 49en at Vikin at Panth vs. Vs. Sain at 49en at Vikin at Panth vs. Vs. Sain at 49en at Vikin at Panth vs. Sain at Ukin at Vikin at Panth vs. Sain at Ukin at Vikin at Viki	ners nawks ns	11 10 09 12 12 12 10 10 10 10 11 11 11 11 12 11 12	/27 /06 /29 /22 /08 /08 /08 /20 /20 /20 /20 /20 /20 /20 /20 /20 /20
Combined Net Yards interceptions Made	166 2 43 8 8 50.4 4 76 5	Qad Brian Mat Ito S Julio Dan Kaze Dest Truf Dan Kaze Deic Blidi Wils De'\ Cam Kear Ryar Ryar Ryar Kenj Kenj Kenj Kenj Your	ree Con Hill t Rya mith J Jone J Jone monta ee m	n sissing siss	at Panth vs. Seah at Texa vs. Texa vs. Texa vs. Texa vs. Iagu vs. Jagu vs. Jagu vs. Panth vs. Eagl at Saint vs. Ram vs. Ram at Card at Texa buccan at 49er at Vis. Buccan at 49er at Vis. Saint at Texa vs. Saint at Texa vs. Saint at Texa buccan at	ners nawks ns	11 10 09 12 12 12 10 10 10 10 11 11 11 11 12 11 12	/27 /06 /29 /22 /08 /08 /20 /20 /20 /20 /20 /20 /20 /21 /24 /24 /24 /24 /24 /26 /08
Combined Net Yards Interceptions Made Interceptions Made INT Return Yards Tackles Sacks Punts Punts Inside the 20 Punts Inside the 20 Punts Average Punt Return Yards Gickoff Return Yards Gickoff Return Yards FALCON FALCON	166 2 43 8 8 50.4 4 76 5	Qad Brian Mat Ito S Julio Dam Kaze Desi Truf. Wils De'\ Cam Ryar Ryar Ryar Ryar Kenj Kenj You	ree Con Hill ree Con Hill ree Con Hill ree Con Hill ree Figure 1 Jones J	n ssssssssssssssssssssssssssssssssssss	at Panth vs. Seah at Texa vs. Texa vs. Texa vs. Texa vs. Texa vs. Texa vs. Lagu vs. Jagu vs. Jagu vs. Pant vs. Ram at Card at Texa at Texa at Card at Texa vs. Eagl at Saint vs. Buccan at 49en at Vikin at Panth vs. Vs. Sain at 49en at Vikin at Panth vs. Vs. Sain at 49en at Vikin at Panth vs. Sain at Ukin at Vikin at Panth vs. Sain at Ukin at Vikin at Viki	ners nawks ns	11 10 09 12 12 12 10 10 10 10 11 11 11 11 12 11 12	/27 /06 /29 /22 /08 /08 /08 /20 /20 /20 /20 /20 /20 /20 /20 /20 /20
Combined Net Yards Interceptions Made Interceptions Made INT Return Yards Tackles Sacks Punts Punts Inside the 20 Punts Inside the 20 Punts Average Punt Return Yards Gickoff Return Yards Gickoff Return Yards FALCON FALCON	166 2 43 8 8 50.4 4 76 5	Qad Brian Math Ito S Julio Julio Dan Kaze Desic Desic Cam Kear Kear Kenr Kenr Kenr Kenr Your	ree Con Hill transport to the transport transp	n sss sss se e e e e e e e e e e e e e e	at Panth vs. Seah at Texa vs. Texa vs. Texa vs. Texa vs. Iagu vs. Jagu vs. Jagu vs. Panth vs. Eagl at Saint vs. Ram vs. Ram at Card at Texa buccan at 49er at Vis. Buccan at 49er at Vis. Saint at Texa vs. Saint at Texa vs. Saint at Texa buccan at	ners nawks ns	10 10 09 12 12 12 10 10 10 10 10 11 11 11 12 12 12 12 11 11 11 12 12 12	/27 /06 /29 /22 /08 /08 /08 /20 /20 /20 /20 /20 /20 /20 /20 /20 /20
Combined Net Yards Interceptions Made Interceptions Made INT Return Yards Tackles Sacks Punts Punts Inside the 20 Punts Inside the 20 Punts Inside the 20 Punts Average Punt Return Yards Kickoff Ret	166 2 43 8 8 2.5 6 3 50.4 4 78 4 76 5	Qad Brian Mattle S Julio Julio Julio Julio Julio Julio Julio Den Kazz Deice Blidi Wils Grac Ryar Ryar Ryar Ryar Ryar Ryar Ryar Ryar	ree C n Hill t Rya mith d Jone Jone Jone Jone Jone Jone Jone Jone	e e e e e e e e e e e e e e e e e e e	at Panth vs. Seal vs. Fanth vs. Fant	ners nawks ns ns ns ns ns ns ns hers es hers s s s s s s s s s s s s s s s s s s	11 10 09 11 11 12 12 12 09 09 09 09 09 09 09 09 12 12 12 12 12 12 12 12 12 12 12 12 12	/27 /066 /29 /22 /08 /08 /20 /20 /20 /20 /20 /20 /21 /24 /24 /24 /24 /24 /24 /24 /27 /29 /29 /29 /29 /29 /29 /29 /29 /29 /29
Combined Net Yards Interceptions Made Interceptions	166 2 43 8 8 50.4 4 76 5 5	Qadd Brian Mathia Mathi	ree C n Hill t Rya n Jone n Jone monta ee mononta ee mononta ee monon Jor Wre son Vondi npbel on B ion	e e e e e e e e e e e e e e e e e e e	at Panth vs. seah at Texa vs. Titata vs. Titata vs. Titata vs. Pant vs. Pant vs. Pant vs. Ram vs. Sain at Card vs. Sain at Gard vs. Sain at Gard vs. Sain	ners ns ns ns ns ns ns ns ns hers es hers s s s s s s s s s s s s s s s s s s	11 10 09 11 11 12 12 12 12 12 12 12 12 12 12 12	/27 /066 /29 /29 /22 /08 /08 /06 /20 /06 /06 /06 /06 /06 /06 /07 /06 /08 /07 /06 /07 /08 /07 /08 /07 /08 /07 /08 /07 /08 /07 /07 /07 /07 /07 /07 /07 /07 /07 /07
Combined Net Yards Interceptions Made Interceptions Made INT Return Yards Tackles Sacks Punts Punts Inside the 20 Punts Inside the 20 Punts Inside the 20 Punts Average Punt Return Yards Kickoff Return Yards Kickoff Return Yards Kickoff Return Scholar FALCON Run From Scrimmage FALCON Run From Scrimmage	166 2 43 8 8 2.5 6 3 50.4 4 78 4 76 5	Qad Brian Mati Ito S Julio Dan Kaze Desis Desis Desis Desis Ryar Ryar Ryar Ryar Ryar Ryar Ryar Ryar	ree C n Hill t Ryag mith t Jone Jone Jone Jone Mith Jone Jone Mith Jone Jone Mith Jone	e e e e e e e e e e e e e e e e e e e	at Panth at	ners awks ns	11 10 09 11 11 12 12 12 09 09 10 12 12 12 12 12 12 12 12 12 12 12 12 12	/27 /066 /29 /22 /08 /08 /20 /20 /20 /20 /20 /20 /21 /24 /24 /24 /24 /24 /24 /24 /27 /29 /29 /29 /29 /29 /29 /29 /29 /29 /29
Combined Net Yards Interceptions Made Interceptions Made Intractive Made Intractive Made Intractive Made Intractive Made Intractive Made Interceptions Interception Intercepti	166 2 43 8 8 2.5 6 3 50.4 4 76 5 5 2 2 9	Qad Brian Mat Ito S Julio Dan Kazz Deio Gam Kean Kazz Fruf Bidd Wils De'\ Cam Kean Kean Ken Ken Ken Ken Youn Youn Youn 1 Ito S Mat	ree C n Hill t Ryaa imith Jones Jone	e e e e e e e e e e e e e e e e e e e	at Panth vs. seah at Texa vs. Titata vs. Titata vs. Titata vs. Pant vs. Pant vs. Pant vs. Ram vs. Sain at Card vs. Sain at Gard vs. Sain at Gard vs. Sain	ners awks ns	110 100 100 100 100 100 100 100 100 100	/27 /066 /29 /22 /22 /08 /08 /20 /20 /20 /20 /21 /24 /24 /24 /24 /24 /24 /24 /24 /25 /29 /29 /29 /29 /29 /29 /29 /29 /20 /20 /20 /20 /20 /20 /20 /20 /20 /20
Combined Met Yards Interceptions Made Interceptions	166 2 43 8 8 2.5 6 3 50.4 4 76 5 5 2 2 9	Qad Brian Mat Ito S Julio Julio Dam Kazz Desic S Blidi Wils S Ryar Ryar Ryar Ryar Ryar Ryar Ryar Ryar	ree C n Hill t Rya i Jone Jone Jone Jone Jone Jone Jone Jone	e e e e e e e e e e e e e e e e e e e	at Panth at	ners nawks nawks ns	110 100 099 122 120 100 100 100 100 100 111 111 112 122 12	/27 /066 /066 /229 /22 /28 /20 /20 /20 /20 /20 /21 /24 /24 /24 /24 /24 /24 /24 /24 /24 /25 /27 /29 /29 /29 /29 /29 /29 /29 /29 /29 /29
Combined Met Yards Interceptions Made Interception Intercept	166 2 43 8 8 2.5 6 3 3 78 4 76 5 5 5 9 9 9	Qad Brian Matt Ito S Julio Julio Darn Kazz Deic Cam Ken Ryar Ryar Ryar Ryar Ryar Ryar Ryar Ryar	ree Con Hill to the property of the property o	e e e e e e e e e e e e e e e e e e e	at Panth vs. Seahau vs. Panth vs. Pa	ners anawks anawks anawks anas anawks anas anas anas anas anas anas anas an	10 10 10 10 10 12 12 12 10 10 10 10 11 11 11 12 12 12 10 10 10 10 10 10 10 10 10 10 10 10 10	/27/066 //08 //08 //08 //08 //08 //08 //06 //08 //06 //08 //0
Combined Net Yards Interceptions Made Interceptions Made Interceptions Made Interceptions Made Interceptions Made Interception Made Interc	166 2 43 8 8 50.4 4 78 4 76 5 5 2 9 9 9 9	Qad Brian Matt Ito S Julio Dan Kaze Deio Cam Cam Ryar Ryar Ryar Ryar Ryar Ryar Ryar Ryar	ree C n Hill t Rya imith Jones Jones Jones Jones Jones Mononta See	e e e e e e e e e e e e e e e e e e e	at Panth at	ners anawks ans ans ars ars ars ars ars ars ars ars ars ar	11 10 09 11 12 12 12 12 12 12 12 12 12 12 12 12	/27 /066 /29 /29 /22 /08 /08 /20 /20 /20 /21 /24 /24 /24 /24 /24 /24 /25 /25 /27 /08 /29 /29 /29 /29 /29 /29 /29 /29 /20 /20 /20 /20 /20 /20 /20 /20 /20 /20
Combined Met Yards Combined Met Yards INT Return Yards Tackles Sacks Punts Punts Inside the 20 Punting Average Punt Return Yards Teld Goals Made FALCION Run From Scrimmage Touchdown Run Passing Long Touchdown Run Passing Long Touchdown Run Passing Long Touchdown Reception	166 2 43 8 8 50.4 4 78 4 76 5 5 2 9 9 9 9	Qad Brian Matt Matt Ito S Julio Darn Kaze Deic S Blidi Wils Blidi Wils Blidi Wils S Ryar Ryar Ryar Ryar Ryar Ryar Ryar Ryar	ree C n Hill t Rya imith Jone j Jone	e e e e e e e e e e e e e e e e e e e	at Panth vs. Seahave vs. Farit vs. F	ners anawks ans ans ans ans ans ans ans ans ans an	11 10 09 11 12 12 12 12 12 12 12 12 12 12 12 12	/27 /066 /29 /29 /22 /08 /08 /20 /20 /20 /21 /24 /24 /24 /24 /24 /24 /25 /25 /27 /08 /29 /29 /29 /29 /29 /29 /29 /29 /20 /20 /20 /20 /20 /20 /20 /20 /20 /20
Combined Net Yards Interceptions Made Interceptions Made INT Return Yards Tackles Sacks Punts Punts Inside the 20 Punts Inside the 20 Punts Inside the 20 Punts Inside the 20 Punts Average Punt Returns Funt Return Yards Kickoff Return Yards Kickoff Return Yards Kickoff Return Scrimmage Touchdown Run Passing Long Touchdown Pass Long Passing Long Touchdown Pass Reception Touchdown Reception Interception Return Touchdown Reception Touchdown Rece	166 2 43 8 8 50.4 4 76 5 5 5 2 2 9 9 9 9	Qad Brian Amatt Matt Ito S Julio Dam Kaze Deix Grac Grac Grac Grac Ryar Ryar Ryar Ryar Ryar Ryar Ryar Ryar	ree C n Hilli t Rya imith t Rya imith t Rya imith t Rya imith to Jone monta ee monta	e e e e e e e e e e e e e e e e e e e	at Panti vs. Seah vs.	ners nawks ns	11 10 10 10 10 10 10 10 10 10 10 10 10 1	/27 /066 /29 /22 /28 /08 /75 /08 /70 /70 /70 /70 /70 /70 /70 /70 /70 /70
Combined Met Yards Interceptions Made Interceptions Made IntR Return Yards Tackles Sacks Punts Punts Inside the 20 Punts Inside the 20 Punts Inside the 20 Punt Return Yards Globel Returns Punt Return Yards Globel Returns	166 2 43 8 8 2.5 6 3 50.4 4 76 5 5 9 9 9 9	Qad Briate Matter Matte	ree C n Hill t Rya mith by Jone bonna on Jone	e e e e e e e e e e e e e e e e e e e	at Panth vs. Seahave vs. Farit vs. F	ners nawks ns	11 10 09 11 12 12 12 12 12 12 12 12 12 12 12 12	/27 /066 /29 /29 /22 /08 /08 /20 /20 /20 /21 /24 /24 /24 /24 /24 /24 /25 /25 /27 /08 /29 /29 /29 /29 /29 /29 /29 /29 /20 /20 /20 /20 /20 /20 /20 /20 /20 /20

PLAYER D. Campbell D. Jones R. Allen D. Kazee G. Jarrett I. Oliver F. Oluokun T. Davison K. Sheffield V. Beasley Jr. K. Ishmael T. McKinley B. Wreh Wilson J. Crawford D. Trufant A. Clayborn K. Neal J. Tuioti-	75 68 53 42 38 49 32 26 30 28 23 18 14 20 6	54 42 31 27 31 12 24 29 13 14 18 11 12 4	110 84 69 69 61 56 55 43 42 41 29	6 8 4 2 12 0 2 4 0 8 2	2.0/18.0 0.0/0.0 0.0/0.0 0.0/0.0 7.5/49.0 0.0/0.0 0.0/0.0 1.0/2.0 0.0/0.0 8.0/69.0	2 1 3 4 1 0 0 0 0 0 0 0 16 0 2 1 0 1 0 0 1 2 1 0 0 0 0 12 0 2	7./YD 2/-5 1/27 2/29 3/53 0/0 0/0 0/0 0/0 0/0
D. Jones R. Allen D. Kazee G. Jarrett I. Oliver F. Oluokun T. Davison K. Sheffield V. Beasley Jr. K. Ishmael T. McKinley A. Bailey B. Wreh- Wilson J. Crawford D. Trufant A. Clalyborn K. Neal	68 53 42 38 49 32 26 30 28 23 18 14 20	42 31 27 31 12 24 29 13 14 18 11	110 84 69 69 61 56 55 43 42 41 29	8 4 2 12 0 2 4 0 8	0.0/0.0 0.0/0.0 0.0/0.0 7.5/49.0 0.0/0.0 1.0/2.0 0.0/0.0 8.0/69.0	4 1 0 0 0 0 0 0 0 16 0 2 1 0 1 0 0 1 2 1 0 0 0 0	1/27 2/29 3/53 0/0 0/0 0/0 0/0
R. Allen D. Kazee G. Jarrett I. Oliver F. Oluokun T. Davison K. Sheffield V. Beasley Jr. K. Ishmael T. McKinley A. Bailey B. Wreh- Wilson D. Trufant A. Clayborn K. Neal	53 42 38 49 32 26 30 28 23 18 14 20	31 27 31 12 24 29 13 14 18 11	84 69 69 61 56 55 43 42 41 29	4 2 12 0 2 4 0 8	0.0/0.0 0.0/0.0 7.5/49.0 0.0/0.0 0.0/0.0 1.0/2.0 0.0/0.0 8.0/69.0	0 0 0 0 0 0 16 0 2 1 0 1 0 0 1 2 1 0 0 0 0	2/29 3/53 0/0 0/0 0/0 0/0
D. Kazee G. Jarrett I. Oliver F. Oluokun T. Davison K. Sheffield V. Beasley Jr. K. Ishmael T. McKinley A. Bailey B. Wreh- Wilson J. Crawford D. Trufant A. Clayborn K. Neal	42 38 49 32 26 30 28 23 18 14 20	27 31 12 24 29 13 14 18 11 12	69 69 61 56 55 43 42 41 29	2 12 0 2 4 0 8	0.0/0.0 7.5/49.0 0.0/0.0 0.0/0.0 1.0/2.0 0.0/0.0 8.0/69.0	0 0 0 16 0 2 1 0 1 0 0 1 2 1 0 0 0 0	3/53 0/0 0/0 0/0 0/0
G. Jarrett I. Oliver F. Oluokun T. Davison K. Sheffield V. Beasley Jr. K. Ishmael T. McKinley B. Wreh- Wilson D. Trufant A. Clayborn K. Neal	38 49 32 26 30 28 23 18 14 20	31 12 24 29 13 14 18 11 12	69 61 56 55 43 42 41 29	12 0 2 4 0 8	7.5/49.0 0.0/0.0 0.0/0.0 1.0/2.0 0.0/0.0 8.0/69.0	16 0 2 1 0 1 0 0 1 2 1 0 0 0 0	0/0 0/0 0/0 0/0
I. Oliver F. Oluokun T. Davison K. Sheffield V. Beasley Jr. K. Ishmael T. McKinley A. Bailey B. Wreh- Wilson J. Crawford D. Trufant A. Clayborn K. Neal	49 32 26 30 28 23 18 14 20	12 24 29 13 14 18 11 12	61 56 55 43 42 41 29	0 2 4 0 8	0.0/0.0 0.0/0.0 1.0/2.0 0.0/0.0 8.0/69.0	1 0 1 0 0 1 2 1 0 0 0 0	0/0 0/0 0/0
F. Oluokun T. Davison K. Sheffield V. Beasley Jr. K. Ishmael T. McKinley A. Bailey B. Wreh- Wilson J. Crawford D. Trufant A. Clayborn K. Neal	32 26 30 28 23 18 14 20	24 29 13 14 18 11 12	56 55 43 42 41 29	2 4 0 8	0.0/0.0 1.0/2.0 0.0/0.0 8.0/69.0	0 0 1 2 1 0 0 0 0	0/0
T. Davison K. Sheffield V. Beasley Jr. K. Ishmael T. McKinley A. Bailey B. Wreh- Wilson J. Crawford D. Trufant A. Clayborn K. Neal	26 30 28 23 18 14 20	29 13 14 18 11 12	55 43 42 41 29	4 0 8	1.0/2.0 0.0/0.0 8.0/69.0	2 1 0 0 0 0	0/0
K. Sheffield V. Beasley Jr. K. Ishmael T. McKinley A. Bailey B. Wreh- Wilson J. Crawford D. Trufant A. Clayborn K. Neal	30 28 23 18 14 20	13 14 18 11 12	43 42 41 29	0	1.0/2.0 0.0/0.0 8.0/69.0	0 0 0	0/0
K. Sheffield V. Beasley Jr. K. Ishmael T. McKinley A. Bailey B. Wreh- Wilson J. Crawford D. Trufant A. Clayborn K. Neal	30 28 23 18 14 20	13 14 18 11 12	43 42 41 29	8	0.0/0.0 8.0/69.0	0 0 0	0/0
V. Beasley Jr. K. Ishmael T. McKinley A. Bailey B. Wreh- Wilson J. Crawford D. Trufant A. Clayborn K. Neal	28 23 18 14 20	14 18 11 12	42 41 29	8	8.0/69.0		
K. Ishmael T. McKinley A. Bailey B. Wreh- Wilson J. Crawford D. Trufant A. Clayborn K. Neal	23 18 14 20	18 11 12	41 29				0/0
T. McKinley A. Bailey B. Wreh- Wilson J. Crawford D. Trufant A. Clayborn K. Neal	18 14 20 6	11 12	29		0.0/0.0	0 0 1	0/0
A. Bailey B. Wreh- Wilson J. Crawford D. Trufant A. Clayborn K. Neal	14 20 6	12		7		13 0 0	0/0
B. Wreh- Wilson J. Crawford D. Trufant A. Clayborn K. Neal	20 6				3.5/30.0		0/0
Wilson J. Crawford D. Trufant A. Clayborn K. Neal	6	4	26	4	1.0/11.0	2 0 0	0/0
J. Crawford D. Trufant A. Clayborn K. Neal			24	0	0.0/0.0	0 0 0	0/0
D. Trufant A. Clayborn K. Neal		10	24		0.5 (1.0		0 (0
A. Clayborn K. Neal		18		1	0.5/1.0	5 0 0	0/0
K. Neal		5	18	1	0.0/0.0	0 0 0	4/10
K. Neal J. Tuioti-	12	6	18	4	4.0/38.0	702	0/0
J. Tuioti-	11	3	14	0	0.0/0.0	1 0 0	0/0
	8	6	14	1	0.0/0.0	1 0 1	0/0
Mariner							
J. Cominsky	3	8	11	0	0.5/1.0	2 0 0	0/0
J. Carter	5	4	9	0	0.0/0.0	000	0/0
J. Miller	3	1	4	ō	0.0/0.0	0 0 0	0/0
J. Cyprien	1	1	2	0	0.0/0.0	0 0 0	0/0
	Ö	i	1	Ö	0.0/0.0	0 0 0	0/0
J. Taylor	0	0	0	0		100	0/0
D. Senat		375	953		0.0/0.0	100	
TOTALS	578	3/3	903	00	28.0/219.0	כו כ פס	12/114
INTERCEPTION							
S	NO 4).	YD	S	AVG	LONG	
D. Trufant	3		26 53)	6.5 17.7	16 22	
D. Kazee R. Allen	2		29		14.5	27	
K. Allen D. Campbell	2		-5		-2.5	0	
D. Campbell D. Jones	1		-5 27		27.0	27t	
FALCONS	12		180		10.8	27(_
TOTAL							
OPP TOTAL	15		151		10.1	79 t	
FUMBLES	FL	JM		ST	0	REC	
M. Ryan		3		2	0	1	
D. Freeman K. Barner		4		1	0	3	
K. Barner M. Schaub		1		1	0	0	
R. Gage		í		i	Ö	ő	
J. Jones		1		0	0	0	
O. Ollison		i		ŏ	Ö	1	
M. Sanu		0		0	Ö	i	
		1		Ö	ő	ò	
K. McGary	- 1	0		0	0	1	
J. Brown	-	0		0	0	1	
FALCONS TOTAL	- 2	21		10	0	10	
TOTAL OPP TOTAL		22		8	0	5	
OFF TOTAL			ECIAL				
	2	019 SP Solo	Asst.	. Tota		sh	
Smith, Keith		5	3	8	Stocker, L	uke	-
Grace, Jermaine				6	Zaccheau:	s, Olamide	
Graham, Jaeden		5	1 2	6	Allen, Rica		
Oluokun, Foyesa		4	1	5	Blake, Chr	istian	
Kazee, Damontae	2	2	2	4	Carter, Jan	IIIdl	
Neasman, Sharro	IU	3	1	4	Hill, Brian	-4:-	
		2	1	3	Larkin, Au	SUN :-L	
Ollison, Qadree		3	0	3	Oliver, Isa Thomas, A	Ahmad	
Ishmael, Kemal		2	ő	2	Wreh-Wil	Ison, Blidi	
Ishmael, Kemal Sheffield, Kendall	1	- 2			ve		
Ishmael, Kemal Sheffield, Kendall Gage, Russell			AMS BI				Bay (12
shmael, Kemal Sheffield, Kendall Gage, Russell DEFENSIVE AND TD (3): Deion Jor	SPECI	AL TEA	٧T			at Tampa	
Ishmael, Kemal Sheffield, Kendall Gage, Russell DEFENSIVE AND TD (3): Deion Jor Olamide	nes, 27- Zacche	AL TEA yard IN	۷T . Moste			at Tampa at San Fran	cisco (1
Ishmael, Kemal Sheffield, Kendall Gage, Russell DEFENSIVE AND TD (3): Deion Jor Olamide Kenjon Ba	nes, 27- Zacche arner, 7	AL TEA yard IN aus (R. 8-yard	NT . Moste I PR	ert) FR		at Tampa at San Fran at Ca	cisco (12 olina (1
Ishmael, Kemal Sheffield, Kendall Gage, Russell DEFENSIVE AND TD (3): Deion Jor Olamide Kenjon Bi FR (4): Sharrod h	nes, 27- Zacche arner, 7 Neasma	ALTE yard IN aus (R. 8-yard an (C. C	NT . Moste ! PR :lement	ert) FR	:	at Tampa at San Fran at Ca PHILADEL	rolina (1 PHIA (9
Ishmael, Kemal Sheffield, Kendall Gage, Russell DEFENSIVE AND TD (3): Deion Jor Olamide Kenjon B FR (4): Sharrod N Jordan M	D SPEC nes, 27- Zacche arner, 7 Neasma liller (D	ALTEA yard IN aus (R. 8-yard an (C. C	NT . Moste ! PR :lement r)	ert) FR			
Ishmael, Kemal Sheffield, Kendall Gage, Russell DEFENSIVE AND TD (3): Deion Jor Olamide Kenjon Bi FR (4): Sharrod N Jordan M Youngho	D SPEC nes, 27- Zacche arner, 7 Neasma hiller (D e Koo (ALTE yard IN eaus (R. '8-yard an (C. C Carter G. Dort	NT . Moste ! PR :lement r)	ert) FR		CARC	uston (1)LINA (1
Ishmael, Kemal Sheffield, Kendall Gage, Russell DEFENSIVE AND TD (3): Deion Jor Olamide Kenjon Bi FR (4): Sharrod N Jordan M Youngho Brian Hill	D SPEC nes, 27- Zacche arner, 7 Neasma liller (D e Koo ((M. W	AL TEA yard IN eaus (R. '8-yard an (C. C . Carter G. Dort 'alker)	NT . Moste I PR :lement r) tch)	ert) FR t)		CARC JACKSONV	uston (1)LINA (1
Ishmael, Kemal Sheffield, Kendall Gage, Russell DEFENSIVE AND TD (3): Deion Jor (3): Deion Jor Kenjon B: FR (4): Sharrod N Jordan M Youngho Brian Hill	nes, 27- Zacche arner, 7 Neasma liller (D e Koo ((M. W	ALTE -yard IN- taus (R. '8-yard an (C. C Carter (G. Dort alker)	NT . Moste I PR :lement r) tch)	ert) FR t)	BY YAI	CARC JACKSONV	uston (1)LINA (1
Olamide Kenjon Bi FR (4): Sharrod N Jordan M Youngho Brian Hill	D SPEC nes, 27- Zacche arner, 7 Neasma liller (D e Koo ((M. W	ALTE -yard IN- taus (R. '8-yard an (C. C Carter (G. Dort alker)	NT . Moste I PR :lement r) tch)	ert) FR t)	BY YAI	CARC JACKSONV	USTON (1 DLINA (1 TILLE (12

WEEK 1

II S. Rank Stadium





28-12

ATLANTA FALCONS



PASSING	ATT	CP	YDS	SK/YI	O TD	LG	INT	RTG
Matt Rvan	46	33	304	4/3	2 2	23	2	85.8
TOTAL	46	33	304	4/3	2 2	23	2	85.8
RUSHING	Δ		ΥC	ns	AVG		LG	TD
Ito Smith	^	6		31	5.2		16	0
Matt Ryan		2	2	24	12.0		12	0
Devonta Freeman		8		19	2.4		5	0
Russell Gage		1		-1	-1.0		-1	0
TOTAL		17	7	73	4.3		16	0
RECEIVING	N	0	YD:	S	AVG		LG	TD
Austin Hooper		9	7		8.6		16	0

RECEIVING	NO	YDS	AVG	LG	TD
Austin Hooper	9	77	8.6	16	0
Julio Jones	6	31	5.2	10	1
Mohamed Sanu	5	57	11.4	23	0
Calvin Ridley	4	64	16.0	20t	1
Justin Hardy	4	41	10.3	23	0
Devonta Freeman	3	12	4.0	7	0
Ito Smith	1	9	9.0	9	0
Russell Gage	1	13	13.0	13	0
TOTAL	33	304	9.2	23	2

			SCORING DRIVES		
TEAM	QTR	TIME	SCORING PLAY	ATL	MIN
Vikings	1	11:50	A.Thielen 23 yd. pass from K.Cousins (D.Bailey kick) (2-21, 1:03)	0	7
Vikings	1	08:22	D.Cook 19 yd. run (D.Bailey kick) (4-41, 1:33)	0	14
Vikings	2	04:40	K.Cousins 1 yd. run (D.Bailey kick) (10-79, 5:41)	0	21
Vikings	3	00:29	D.Cook 7 yd. run (D.Bailey kick) (6-80, 2:39)	0	28
Falcons	4	09:19	C.Ridley 20 yd. pass from M.Ryan (pass failed) (8-66, 3:16)	6	28
Falcons	4	01:05	J.Jones 2 yd. pass from M.Ryan (pass failed) (12-71, 3:23)	12	28

WEEK 2

Marcadae-Ronz Stadium







		ATL	ANTA F	ALCON	5			
PASSING	ATT	CP	YDS	SK/YD	TD	LG	INT	RTG
Matt Ryan	43	27	320	1/10	3	54	3	79.6
TOTAL	43	27	320	1/10	3	54	3	79.6
RUSHING	A	TT	YDS		AVG		.G	TD
Ito Smith		4	32		8.0	- 2	28	0
Devonta Freeman		11	22		2.0		9	0
Matt Ryan		2	3		1.5		4	0
TOTAL		17	57		3.4		28	0
RECEIVING	1	10	YDS	,	AVG		.G	TD
Calvin Ridley		8	105		13.1		4t	1
Julio Jones		5	106		21.2	5-	4t	2
Austin Hooper		4	34		8.5		14	0
Mohamed Sanu		4	16		4.0		7	0
Devonta Freeman		3	42		14.0	- 2	28	0
Ito Smith		2	13		6.5		8	0
Luke Stocker		1	4		4.0		4	0
TOTAL		27	320		11.9	5	4	3

	P	HILA	DELPHI	A EAG	LES			
PASSING	ATT	CP	YDS	SK/YD	TD	LG	INT	RTG
Carson Wentz	43	25	231	3/18	1	43	2	61.3
Josh McCown	5	3	24	0/0	0	13	0	72.1
TOTAL	48	28	255	3/18	11	43	2	62.4
RUSHING		ATT	YDS		AVG	L	G	TD
Miles Sanders		10	28		2.8		5	0
Jordan Howard		8	18		2.3		5	0
Carson Wentz		3	3		1.0		2	1
TOTAL		21	49	1	2.3		5	1
RECEIVING		10	YDS		AVG	L		TD
Nelson Agholor		8	107		13.4	4	3	1
Zach Ertz		8	72		9.0	1	6	0
Mack Hollins		5	50		10.0	1	7	0
Miles Sanders		3	9		3.0		7	0
Darren Sproles		2	5		2.5		3	0
J.J. Arcega- Whiteside		1	4		4.0		4	0
Jordan Howard		1	8		8.0		8	0
TOTAL		28	255		9.1	4	3	1

	SCORING DRIVES								
TEAM	QTR	TIME	SCORING PLAY	PH	I ATL				
Falcons	1	09:28	M.Bryant 50 yd. Field Goal (11-43, 5:32)	0	3				
Eagles	2	10:45	J.Elliott 34 yd. Field Goal (9-27, 4:45)	3	4				
Falcons	2	04:56	C.Ridley 34 yd. pass from M.Ryan (M.Bryant kick) (5-65, 2:31)	3	10				
Eagles	2	00:00	J.Elliott 41 vd. Field Goal (8-18, 0:43)	6	11				
Falcons	3	13:23	J.Jones 4 yd. pass from M.Ryan (M.Bryant kick) (3-33, 1:28)	6	17				
Eagles	3	04:57	N.Agholor 4 yd. pass from C.Wentz (run failed) (6-27, 3:08)	12	17				
Eagles	4	03:13	C.Wentz 1 vd. run (C.Wentz-Z.Ertz pass) (13-73, 8:29)	20					
Falcons	4	02:10	J.Jones 54 yd. pass from M.Ryan (M.Bryant kick) (6-75, 1:03)	20	24				

WEEK 3







	IND	IAN	IAPO	LI	s CC)LT	5		
PASSING	ATT	CP	YDS	SK	/YD	TD	LG	INT	RTG
Jacoby Brissett	37	28	310		1/10	2	35	0	118.1
TOTAL	37	28	310		1/10	2	35	0	118.1
RUSHING	Α		YD		Α	VG		LG	TD
Marlon Mack		16	7	74		4.6		26	1
Jacoby Brissett		3		4		1.3		6	0
Nyheim Hines		2		3		1.5		2	0
Jordan Wilkins		3		-2	-	0.7		0	0
TOTAL		24	7	79		3.3		26	1

2	35	0	118.1	
2	35	0	118.1	
5	LC	5	TD 1	
3	ϵ	5	0	
5	2	2	0	
7	C)	0	
3	26	,	1	

ATLANTA FALCONS									
PASSING	ATT	CP	YDS	SK/YD	TD	LG	INT	RTG	
Matt Ryan	34	29	304	0/0	3	34	1	121.1	
TOTAL	34	29	304	0/0	3	34	1	121.1	

RUSHING	ATT	YDS	AVG	LG	TD
Devonta Freeman	16	88	5.5	28	0
Matt Ryan	2	3	1.5	4	0
Mohamed Sanu	1	2	2.0	2	0
Ito Smith	1	0	0.0	0	0
TOTAL	20	93	4.7	28	0

TOTAL	24	19	3.3	20	-
RECEIVING	NO	YDS	AVG	LG	TD
T.Y. Hilton	8	65	8.1	26	1
Jack Doyle	4	46	11.5	14	0
Eric Ebron	3	47	15.7	30	0
Nyheim Hines	3	26	8.7	17	0
Parris Campbell	3	24	8.0	11	0
Marlon Mack	2	14	7.0	9	0
Mo Alie-Cox	2	25	12.5	16	0
Zach Pascal	2	53	26.5	35	1
Deon Cain	1	10	10.0	10	0
TOTAL	28	310	11.1	35	2

RECEIVING	NO	YDS	AVG	LG	TD
Julio Jones	8	128	16.0	34	1
Austin Hooper	6	66	11.0	20	2
Mohamed Sanu	6	75	12.5	16	0
Devonta Freeman	3	7	2.3	7	0
Luke Stocker	3	12	4.0	5	0
Calvin Ridley	1	6	6.0	6	0
Justin Hardy	1	6	6.0	6	0
Kenjon Barner	1	4	4.0	4	0
TOTAL	29	304	10.5	34	3

	SCORING DRIVES									
TEAM	QTR	TIME	SCORING PLAY	ATL	IND					
Colts	1	09:30	A.Vinatieri 49 yd. Field Goal (9-44, 5:30)	0	4					
Colts	1	01:25	Z.Pascal 18 yd. pass from J.Brissett (A.Vinatieri kick) (7-93, 4:17)	0	10					
Colts	2	05:51	A.Vinatieri 21 yd. Field Goal (15-94, 8:20)	0	13					
Falcons	2	02:20	M.Bryant 34 yd. Field Goal (9-59, 3:31)	3	14					
Colts	2	00:09	T.Hilton 4 yd. pass from J.Brissett (A.Vinatieri kick) (10-64, 2:11)	3	20					
Falcons	3	10:30	A.Hooper 13 yd. pass from M.Ryan (M.Bryant kick) (8-75, 4:30)	10	20					
Falcons	4	13:51	A.Hooper 2 yd. pass from M.Ryan (M.Bryant kick) (16-78, 9:56)	17	20					
Colts	4	08:40	M.Mack 4 yd. run (A.Vinatieri kick) (11-75, 5:11)	17	27					
Falcons	4	04:11	J.Jones 10 yd. pass from M.Ryan (M.Bryant kick) (10-71, 4:29)	24	27					

WEEK 4

Marcadae-Ronz Stadium







IENNESSEE IIIANS											
PASSING	ATT	CP		SK/YD	TD	LG	INT	RTG			
Marcus Mariota	27	18	227	0/0	3	55	0	129.7			
TOTAL	27	18	227	0/0	3	55	0	129.7			
RUSHING	Α	Ti I	YD9	5 /	AVG		LG	TD			
Derrick Henry		27	100		3.7		16	С			
Marcus Mariota		3	22	2	7.3		11	C			
Dion Lewis		4	16	5	4.0		7	C			
TOTAL		34	138	3	4.1		16	0			
RECEIVING	N	0	YDS		VG		.G	TD			
Corey Davis		5	91	1	8.2	2	3t				
Dion Lewis		4	4		1.0		11	(
A.J. Brown		3	94		31.3	5	5t	- :			
Adam Humphries		2	15		7.5		9	(
Darius Jennings		1	6		6.0		6	(
Delanie Walker		1	4		4.0		4	(
Derrick Henry		1	8		8.0		8	(
Jonnú Smith		1	5		5.0		5	(
TOTAL		18	227	1	2.6		55	3			

ATEMITA TALBONS										
PASSING	ATT	CP	YDS	SK/YD	TD	LG	INT	RTG		
Matt Ryan	53	35	397	5/33	0	28	0	88.3		
TOTAL	53	35	397	5/33	0	28	0	88.3		
RUSHING	A1		ΥD	S	AVG		G	TD		
Devonta Freeman		12	2	!8	2.3		8	0		
Matt Ryan		2	1	18	9.0		12	0		
Ito Smith		2		11	5.5		10	1		
Julio Jones		1		1	1.0		1	0		
TOTAL		17	5	8	3.4		12	1		

Julio Jones			1.0		
TOTAL	17	58	3.4	12	1
RECEIVING	NO	YDS	AVG	LG	TD
Austin Hooper	9	130	14.4	28	0
Mohamed Sanu	9	91	10.1	28	0
Devonta Freeman	8	72	9.0	22	0
Julio Jones	4	52	13.0	20	0
Calvin Ridley	3	32	10.7	21	0
Ito Smith	2	20	10.0	11	0
TOTAL	35	397	11.3	28	0

	SCORING DRIVES										
TEAM	QTR	TIME	SCORING PLAY	TEN	ATL						
Titans	1	11:57	A.Brown 55 yd. pass from M.Mariota (C.Santos kick) (1-55, 0:12)	7	0						
Falcons	1	08:30	I.Smith 1 yd. run (M.Bryant kick) (6-85, 3:27)	7	7						
Titans	1	02:26	A.Brown 11 yd. pass from M.Mariota (C.Santos kick) (13-75, 6:04)	14	7						
Titans	2	10:03	C.Santos 45 vd. Field Goal (5-35, 2:09)	18	7						
Titans	2	02:23		24	7						
Ealcone	3	11.30	M Pryant 42 vd Field Goal (10 F1 3:21)	2/	10						

Devonta Freeman

WEEK 5



RECEIVING	NO	YDS	AVG	LG	TD
Will Fuller V	14	217	15.5	44t	3
DeAndre Hopkins	7	88	12.6	29	0
Keke Coutee	3	72	24.0	51	0
Darren Fells	2	20	10.0	12t	2
Duke Johnson	1	8	8.0	8	0
Jordan Akins	1	21	21.0	21	0
TOTAL	28	426	15.2	51	5



	-				-		-	
	A1	ΓLA	NTA	FALC	ONS	;		
PASSING	ATT	CP	YDS	SK/YD	TD	LG	INT	RTG
Matt Ryan	46	32	330	2/14	3	29	1	102.6
TOTAL	46	32	330	2/14	3	29	1	102.6
RUSHING	Α		Υ	DS	AVG		LG	TD

30

Ito Smith	5	19	3.8	11	0
Matt Ryan	3	7	2.3	7	1
Mohamed Sanu	1	1	1.0	1	0
TOTAL	20	57	2.9	21	1
RECEIVING	NO	YDS	AVG	LG	TD
Austin Hooper	6	56	9.3	18	0
Ito Smith	6	45	7.5	10	0
Calvin Ridley	5	88	17.6	29t	1
Devonta Freeman	5	40	8.0	9t	1
Mohamed Sanu	5	42	8.4	14t	1
Julio Jones	3	42	14.0	20	0
Justin Hardy	1	5	5.0	5	0
Russell Gage	1	12	12.0	12	0
TOTAL	32	330	10.3	29	3

			SCORING DRIVES		
TEAM	QTR	TIME	SCORING PLAY	ATL	HOU
Falcons	1	09:03	M.Sanu 14 yd. pass from M.Ryan (M.Bryant kick) (6-66, 2:35)	7	0
Texans	1	04:09	W.Fuller 6 yd. pass from D.Watson (K.Fairbairn kick) (11-75, 4:54)	7	7
Falcons	2	14:52	M.Bryant 35 yd. Field Goal (10-57, 4:17)	10	7
Texans	2	12:06	W.Fuller 33 yd. pass from D.Watson (kick failed, wl) (6-60, 2:46)	10	13
Texans	2	04:02	K.Fairbairn 50 yd. Field Goal (10-60, 5:08)	11	16
Falcons	2	00:22	D.Freeman 9 yd. pass from M.Ryan (M.Bryant kick) (11-82, 3:40)	17	16
Texans	3	11:51	C.Hyde 1 yd. run (K.Fairbairn kićk) (7-75, 3:09)	17	23
Texans	3	07:37	K.Fairbairn 26 yd. Field Goal (7-59, 2:29)	17	27
Texans	3	01:58	D.Fells 8 yd. pass from D.Watson (K.Fairbairn kick) (6-88, 3:46)	17	33
Falcons	4	11:16	M.Ryan 1 yd. run (M.Ryan-A.Hooper pass) (7-16, 3:25)	25	33
Texans	4	06:24	D.Fells 12 yd. pass from D.Watson (K.Fairbairn kick) (9-81, 5:00)	25	40
Falcons	4	03:22	C.Ridley 29 yd. pass from M.Ryan (M.Bryant kick) (8-75, 3:02)	32	40
Texans	4	01:51	W.Fuller 44 yd. pass from D.Watson (K.Fairbairn kick) (6-60, 1:31)	32	47
Texans	4	00:24	T.Gipson 79 vd. interception return (kick failed, wl)	32	53

WEEK 6



Devonta Freeman

Matt Ryan

Ito Smith Keith Smith TOTAL

34-33



6

0

0

PASSING	ATT	CP	YDS	SK/YE) TD	LG	INT	RTG
Kyler Murray	37	27	340	0/0) 3	58	0	128.2
TOTAL	37	27	340	0/0) 3	58	0	128.2
RUSHING	Α	ΤΤ	ΥI	OS	AVG		LG	TD
Chase Edmonds		5	3	34	6.8		15	0
David Johnson		12	3	34	2.8		17	1
Kyler Murray		11		32	2.9		14	0
Pharoh Cooper		1		2	2.0		2	0
TOTAL		29	10)2	3.5		17	1

ARIZONA CARDINALS

RTG
44.9
44.9
TD
0

7

6

3.5

2.0

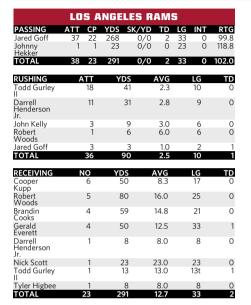
2

<u> </u>					
RECEIVING	NO	YDS	AVG	LG	TD
David Johnson	6	68	11.3	30	1
Larry Fitzgerald	6	69	11.5	22	0
Maxx Williams	3	34	11.3	20t	1
Pharoh Cooper	3	16	5.3	7	0
Charles Clay	2	8	4.0	6	0
Chase Edmonds	2	33	16.5	31	1
Damiere Byrd	2	60	30.0	58	0
KeeSean Johnson	2	14	7.0	7	0
Trent Sherfield	1	38	38.0	38	0
TOTAL	27	340	12.6	58	3

RECEIVING	NO	YDS	AVG	LG	TD
Austin Hooper	8	117	14.6	30	1
Julio Jones	8	108	13.5	22	0
Calvin Ridley	4	48	12.0	23	1
Devonta Freeman	3	30	10.0	12t	2
Mohamed Sanu	3	29	9.7	15	0
Jaeden Graham	1	21	21.0	21	0
Kaleb McGary	1	-3	-3.0	-3	0
Luke Stocker	1	0	0.0	0	0
Russell Gage	1	6	6.0	6	0
TOTAL	30	356	11.9	30	4

			SCORING DRIVES		
TEAM	QTR	TIME	SCORING PLAY	ATL	ARI
Falcons	1	09:23	C.Ridley 9 yd. pass from M.Ryan (M.Bryant kick) (10-80, 5:37)	7	0
Cardinals	1	05:41	Z.Gonzalez 39 yd. Field Goal (9-57, 3:42)	7	4
Cardinals	2	13:02	C.Edmonds 2 yd. pass from K.Murray (Z.Gonzalez kick) (9-86, 4:52)	7	10
Cardinals	2	09:02	D.Johnson 1 yd. run (Z.Gonzalez kick) (4-79, 1:52)	7	17
Falcons	2	03:37	M.Bryant 29 yd. Field Goal (11-64, 5:25)	10	17
Cardinals	2	00:04	Z.Gonzalez 22 yd. Field Goal (15-71, 3:33)	10	21
Cardinals	3	11:25	M.Williams 20 yd. pass from K.Murray (Z.Gonzalez kick) (9-64, 3:35)	10	27
Falcons	3	07:46	M.Bryant 44 yd. Field Goal (8-49, 3:39)	14	27
Falcons	3	01:02	D.Freeman 7 yd. pass from M.Ryan (M.Bryant kick) (10-93, 4:34)	20	27
Falcons	4	10:50	A.Hooper 6 yd. pass from M.Ryan (M.Bryant kick) (8-83, 3:12)	27	27
Cardinals	4	05:12	D.Johnson 14 yd. pass from K.Murray (Z.Gonzalez kick) (5-45, 2:00)	27	34
Falcons	4	01:53	D.Freeman 12 yd. pass from M.Ryan (kick failed, wl) (7-75, 3:19)	33	34

WEEK 7





27 16

6

PASSING

Matt Ryan

37-10

ATT CP YDS SK/YD TD LG INT RTG

5/38 0/0



60.6

0 151.4

0 39

TVICEL INYOIT	21	10	107	5/ 50	0	٠,		00.0
Matt Schaub	6	6	65	0/0	1	19	0	151.4
TOTAL	33	22	224	5/38	1	39	1	83.4
RUSHING	Α	Tit	YDS		AVG		.G	TD
Devonta Freeman		7	19		2.7		9	0
Brian Hill		5	11		2.2		5	0
Ito Smith		1	7		7.0		7	0
Matt Ryan		1	2		2.0		2	0
Matt Schaub		1	-1		-1.0		-1	0
TOTAL		15	38		2.5		a	0

159 65

RECEIVING	NO	YDS	AVG	LG	TD
Julio Jones	6	93	15.5	39	0
Austin Hooper	4	46	11.5	19	1
Calvin Ridley	4	30	7.5	14	0
Brian Hill	2	14	7.0	12	0
Devonta Freeman	2	6	3.0	4	0
Justin Hardy	2	19	9.5	15	0
Mohamed Sanu	1	3	3.0	3	0
Russell Gage	1	13	13.0	13	0
TOTAL	22	224	10.2	39	1

			SCORING DRIVES		
TEAM	QTR	TIME	SCORING PLAY	LAR	ATL
Falcons	1	11:23	M.Bryant 52 yd. Field Goal (9-33, 3:37)	0	3
Rams	1	01:42	G.Zuerlein 55 yd. Field Goal (5-20, 1:24)	4	3
Rams	2	11:16	T.Gurley 13 yd. pass from J.Goff (G.Zuerlein kick) (9-85, 3:44)	10	3
Rams	2	01:56	G.Zuerlein 25 yd. Field Goal (11-70, 4:51)	14	3
Rams	3	10:35	G.Everett 8 yd. pass from J.Goff (G.Zuerlein kick) (9-75, 4:25)	20	3
Rams	3	06:34	J.Goff 1 yd. run (G.Zuerlein kick) (5-16, 3:09)	27	3
Rams	4	05:42	G.Zuerlein 20 yd. Field Goal (15-62, 8:04)	30	4
Falcons	4	02:36	A.Hooper 10 yd. pass from M.Schaub (M.Bryant kick) (8-75, 3:06)	30	10
Rams	4	00:11	D.Williams fumble recovery in end zone (G.Zuerlein kick)	37	10

WEEK 8









PASSING	ATT	CP	YDS	SK/YD	TD	LG	INT	RTG	
Matt Schaub	52	39	460	2/19	1	35	1	99.8	
TOTAL	52	39	460	2/19	1	35	1	99.8	
RUSHING	Α	TT	YΕ	os <i>A</i>	١VG		LG	TD	
Devonta Freeman		13	3	39	3.0		12	0	
Brian Hill		3	2	29	9.7	2	23t	1	
Kenjon Barner		1		1	1.0		1	0	
TOTAL		17	E	59	4.1		23	1	

RECEIVING	NO	YDS	AVG	LG	TD
Julio Jones	10	152	15.2	25	0
Devonta Freeman	8	63	7.9	13	0
Russell Gage	7	58	8.3	17	0
Austin Hooper	6	65	10.8	35	1
Calvin Ridley	4	70	17.5	30	0
Justin Hardy	2	23	11.5	15	0
Jaeden Graham	1	11	11.0	11	0
Luke Stocker	1	18	18.0	18	0
TOTAL	39	460	11.8	35	1

			SCORING DRIVES		
TEAM	QTR	TIME	SCORING PLAY	SEA	ATL
Seahawks	1	11:17	J.Myers 42 yd. Field Goal (9-51, 3:43)	4	0
Seahawks	2	11:47	DK.Metcalf 4 yd. pass from R.Wilson (J.Myers kick) (6-59, 3:08)	10	0
Seahawks	2	04:46	C.Carson 1 yd. run (J.Myers kick) (7-46, 4:17)	17	0
Seahawks	2	00:27	DK.Metcalf 2 yd. pass from R.Wilson (J.Myers kick) (9-57, 2:00)	24	0
Falcons	3	10:54	B.Hill 23 yd. run (M.Schaub-C.Ridley pass) (7-75, 4:06)	24	8
Falcons	3	03:25	M.Bryant 47 yd. Field Goal (10-34, 5:06)	24	11
Seahawks	4	05:53	J.Myers 54 yd. Field Goal (10-58, 6:50)	27	11
Falcons	4	03:08	A.Hooper 1 yd. pass from M.Schaub (pass failed) (11-75, 2:45)	27	17
Falcons	4	01:17	M.Bryant 37 yd. Field Goal (8-67, 1:24)	27	20

WEEK 10

Mercedes-Renz Superdome







ATLANTA FALCONS										
PASSING	ATT	CP	YDS	SK/YD	TD	LG	INT	RTG		
Matt Ryan	35	20	182	1/8	2	54	1	78.5		
TOTAL	35	20	182	1/8	2	54	1	78.5		

RUSHING	ATT	YDS	AVG	LG	TD
Brian Hill	20	61	3.1	15	0
Devonta Freeman	10	38	3.8	12	0
Calvin Ridley	1	19	19.0	19	0
Matt Ryan	2	13	6.5	8	0
Kenjon Barner	1	12	12.0	12	0

TOTAL	34	143	4.2	19	0
RECEIVING	NO	YDS	AVG	LG	TD
Austin Hooper	4	17	4.3	9	1
Russell Gage	4	23	5.8	9	0
Calvin Ridley	3	28	9.3	15	0
Devonta Freeman	3	10	3.3	7	0
Julio Jones	3	79	26.3	54	0
Christian Blake	2	15	7.5	11	0
Brian Hill	1	10	10.0	10t	1
TOTAL	20	182	9.1	54	2

NEW ORLEANS SAINTS									
PASSING	ATT	CP	YDS	SK/YD	TD	LG	INT	RTG	
Drew Brees	45	32	287	6/46	0	22	0	87.9	
Taysom Hill	1	- 1	17	0/0	0	17	0	118.8	
TOTAL	46	33	304	6/46	0	22	0	89.4	

RUSHING	ATT	YDS	AVG	LG	TD
Alvin Kamara	4	24	6.0	8	0
Latavius Murray	5	12	2.4	6	0
Taysom Hill	1	11	11.0	11	0
Ted Ginn Jr.	1	5	5.0	5	0
TOTAL	11	52	4.7	11	0

RECEIVING	NO	YDS	AVG	LG	TD
Michael Thomas	13	152	11.7	18	0
Alvin Kamara	8	50	6.3	14	0
Jared Cook	6	74	12.3	22	0
Latavius Murray	2	7	3.5	6	0
Zach Line	2	5	2.5	5	0
Taysom Hill	1	3	3.0	3	0
Tre'Quan Smith	1	13	13.0	13	0
TOTAL	33	304	9.2	22	0

			SCORING DRIVES		
TEAM	QTR	TIME	SCORING PLAY	ATI	. NO
Falcons	1	09:27	Y.Koo 37 yd. Field Goal (10-56, 5:33)	3	0
Saints	1	04:09	W.Lutz 29 yd. Field Goal (10-64, 5:18)	4	3
Falcons	2	11:09	A.Hooper 8 yd. pass from M.Ryan (Y.Koo kick) (17-75, 8:00)	10	3
Falcons	2	01:31	Y.Koo 36 yd. Field Goal (8-65, 1:17)	13	3
Saints	2	00:00	W.Lutz 47 yd. Field Goal (9-46, 1:31)	13	6
Saints	3	06:05	W.Lutz 28 yd. Field Goal (9-28, 3:19)	14	
Falcons	4	14:53	B.Hill 10 yd. pass from M.Ryan (Y.Koo kick) (13-75, 6:12)	20	9
Falcons	4	07:27	Y.Koo 48 yd. Field Goal (11-37, 5:04)	23	9
Falcons	4	02:32	Y.Koo 30 yd. Field Goal (4-6, 1:01)	26	9

WEEK 11

Bank of America Stadium

Calvin Ridley Julio Jones

Justin Hardy Russell Gage

Jaeden Graham

Brian Hill Christian Blake TOTAL



29-3



PASSING	A T.T	CD	YDS	CIZ /V/D	TO		INT	DTC
	ATT	CP		SK/YD	ΤD	LG		RTG
Matt Ryan	31	21	311	3/19		48	0	111.1
Kenjon Barner	1	1	3	0/0	0	3	0	79.2
TOTAL	32	22	314	3/19	1	48	0	110.7
RUSHING	Α	Ti I	YD:	5 /	AVG		LG	TD
Brian Hill		15	30)	2.0		11	0
Kenjon Barner		2	15	5	7.5		9	0
Qadree Ollison		4	1	1	2.8		3	1
Keith Smith		1	3	3	3.0		3	0
Matt Ryan		2	()	0.0		1	0
Matt Schaub		1	_	1	-1.0		-1	0
Julio Jones		1	-4	1	-4.0		-4	0
TOTAL		26	54	1	2.1		11	1
RECEIVING	١	Ю	YDS		VG		LG	TD

143

91

23

14 32

8

3

314

17.9

15.2

11.5

7.0 16.0

8.0

3.0

14.3

36

48

12

13 18

8

0

0

0

0

8

6

2

2

1

ATLANTA FALCONS

CAROLINA PANTHERS										
PASSING	ATT	CP	YDS	SK/YD	TD	LG	INT	RTG		
Kyle Allen	50	31	325	5/55	0	31	4	47.5		
TOTAL	50	31	325	5/55	0	31	4	47.5		
TOTAL	50	31	325	5/55	0	31	4	4		

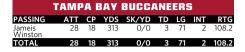
RUSHING	ATT	YDS	AVG	LG	TD
Christian McCaffrey	14	70	5.0	18	0
Kyle Allen	1	7	7.0	7	0
TOTAL	15	77	5.1	18	0

RECEIVING	NO	YDS	AVG	LG	TD
Christian McCaffrey	11	121	11.0	23	0
DJ Moore	8	95	11.9	31	0
Greg Olsen	5	57	11.4	26	0
Curtis Samuel	4	25	6.3	14	0
Reggie Bonnafon	2	8	4.0	6	0
Jarius Wright	1	19	19.0	19	0
TOTAL	31	325	10.5	31	0

			SCORING DRIVES			
TEAM	QTR	TIME	SCORING PLAY	Α	ΤL	CAR
Falcons	1	11:39	Y.Koo 38 yd. Field Goal (8-55, 3:21)		4	0
Falcons	1	00:59	K.Barner 78 yd. punt return (Y.Koo kick)	1	0	0
Falcons	2	05:42	Y.Koo 23 yd. Field Goal (10-75, 5:00)	1	4	0
Falcons	2	01:34	Q.Ollison 2 yd. run (Y.Koo kick) (7-71, 1:23)	2	20	0
Falcons	3	06:40	C.Ridley 6 yd. pass from M.Ryan (pass failed) (10-53, 4:52)	2	26	0
Panthers	4	13:00	J.Slye 31 yd. Field Goal (12-78, 4:49)	2	26	3
Falcons	4	07:01	Y.Koo 29 vd. Field Goal (12-64, 5:59)	2	29	3

WEEK 12

Mercedes-Renz Stadium



RUSHING	ATT	YDS	AVG	LG	TD
Ronald Jones II	12	51	4.3	25	1
Jameis Winston	8	38	4.8	24	0
Peyton Barber	11	32	2.9	8	0
Dare Ogunbowale	1	12	12.0	12	0
T.J. Logan	1	2	2.0	2	0
Scotty Miller	1	-2	-2.0	-2	0
TOTAL	34	133	3.9	25	1
RECEIVING	NO	VDS	AVG	IG	TD

RECEIVING	NO	YDS	AVG	LG	TD
Chris Godwin	7	184	26.3	71t	2
Mike Evans	4	50	12.5	17	0
Ronald Jones II	3	16	5.3	8	0
Breshad Perriman	1	44	44.0	44	0
O.J. Howard	1	10	10.0	10	0
Scotty Miller	1	8	8.0	8	0
Vita Vea	1	1	1.0	1t	1
TOTAL	18	313	17.4	71	3



35-22



	ATEMITA TACOUNS										
PASSING	ATT	CP	YDS	SK/YD	TD	LG	INT	RTG			
Matt Ryan	46	23	271	6/46	0	53	1	59.2			
Matt Schaub	9	5	55	0/0	1	21	0	110.9			
TOTAL	55	28	326	6/46	1	53	1	67.7			
DITCHING	Λ	-	VI	25	VVC.		I G	ΤD			

BUCHING		VDC	41/6	1.0	775
RUSHING	ATT	YDS	AVG	LG	TD
Qadree Ollison	8	20	2.5	6	1
Calvin Ridley	1	15	15.0	15	0
Brian Hill	9	14	1.6	5	0
Matt Ryan	1	8	8.0	8	0
TOTAL	19	57	3.0	15	1

RECEIVING	NO	YDS	AVG	LG	TD
Russell Gage	8	76	9.5	19	0
Calvin Ridley	6	85	14.2	21t	1
Julio Jones	5	68	13.6	31	0
Brian Hill	3	13	4.3	7	0
Christian Blake	2	16	8.0	9	0
Kenjon Barner	2	8	4.0	5	0
Jaeden Graham	1	53	53.0	53	0
Qadree Ollison	1	7	7.0	7	0
TOTAL	28	326	11.6	53	1

			SCORING DRIVES		
TEAM	QTR	TIME	SCORING PLAY	ТВ	ATL
Falcons	1	12:47	Y.Koo 25 yd. Field Goal (7-68, 2:13)	1	3
Buccaneers	1	06:45	C.Godwin 71 yd. pass from J.Winston (M.Gay kick) (5-97, 2:37)	7	3
Falcons	1	00:46	Q.Ollison 1 yd. run (Y.Koo kick) (6-19, 2:31)	7	10
Buccaneers	2	07:55	C.Godwin 1 yd. pass from J.Winston (kick failed, wl) (6-51, 3:31)	13	10
Buccaneers	2	00:40	V.Vea 1 yd. pass from J.Winston (kick failed, wl) (11-95, 4:04)	19	10
Buccaneers	3	10:58	R.Jones 4 yd. run (kick blocked) (9-75, 4:02)	25	10
Falcons	3	01:40	Y.Koo 40 yd. Field Goal (13-34, 5:56)	25	13
Buccaneers	4	12:48	M.Gay 32 yd. Field Goal (8-61, 3:52)	28	13
Falcons	4	08:12	Y.Koo 38 yd. Field Goal (13-55, 4:36)	29	16
Buccaneers	4	03:06	N.Suh 6 yd. fumble return (M.Gay kick)	35	16
Falcons	4	01:50	C.Ridley 21 yd. pass from M.Schaub (pass failed) (9-75, 1:16)	35	22

WEEK 13

Mercedes-Renz Stadium





26-18



ATLANTA FALCONS									
PASSING	ATT	CP	YDS	SK/YD	TD	LG	INT	RTG	
Matt Ryan	50	35	312	9/53	2	23	2	83.1	
TOTAL	50	35	312	9/53	2	23	2	83.1	

RUSHING	ATT	YDS	AVG	LG	TD
Devonta Freeman	17	51	3.0	6	0
Matt Ryan	3	21	7.0	9	0
Brian Hill	4	13	3.3	8	0
Keith Smith	2	4	2.0	3	0
TOTAL	26	89	3.4	9	0

RECEIVING	NO	YDS	AVG	LG	TD
Calvin Ridley	8	91	11.4	18	0
Christian Blake	6	57	9.5	13	0
Russell Gage	5	52	10.4	14	1
Devonta Freeman	4	13	3.3	7	0
Jaeden Graham	4	41	10.3	23	1
Brian Hill	3	24	8.0	12	0
Justin Hardy	3	28	9.3	13	0
Kenjon Barner	2	6	3.0	13	0
TOTAL	35	312	8.9	23	2

SCORING DRIVES								
TEAM	QTR	TIME	SCORING PLAY	NO	ATL			
Saints	1	11:07	T.Hill 3 yd. pass from D.Brees (W.Lutz kick) (4-30, 1:56)	7	0			
Falcons	2	12:35	J.Graham 18 yd. pass from M.Ryan (kick failed, wl) (3-55, 0:56)	7	6			
Saints	2	09:05	W.Lutz 22 yd. Field Goal (8-77, 3:30)	11	6			
Saints	2	01:53	T.Hill 30 yd. run (W.Lutz kick) (4-68, 2:04)	17	6			
Falcons	2	00:03	Y.Koo 45 yd. Field Goal (9-48, 1:50)	17	9			
Saints	3	05:54	W.Lutz 47 vd. Field Goal (10-51, 4:48)	20	9			
Saints	4	10:14	W.Lutz 42 yd. Field Goal (4-5, 1:31)	23	9			
Saints	4	06:27	W.Lutz 45 yd. Field Goal (6-12, 2:14)	26	9			
Falcons	4	03:26	R.Gage 13 yd. pass from M.Ryan (pass failed) (9-75, 3:01)	26	15			
Falcons	4	01:56	Y.Koo 43 vd. Field Goal (8-34, 1:30)	26	18			

WEEK 14

Mercedes-Renz Stadium



40-20 _[2]



ATLANTA FALCONS										
PASSING	ATT	CP	YDS	SK/	ΥD	TD	LG	INT	RTG	
Matt Ryan	34	20	313		1/11	2	93	0	109.1	
TOTAL	34	20	313		/11	2	93	0	109.1	
RUSHING	Α	ш	YE	os	A	VG		LG	TD	
Devonta Freeman		17	8	34		4.9		13t	1	
Brian Hill		9	6	52		6.9		27	1	
Matt Ryan		1		8		8.0		8	0	
Qadree Ollison		4		6		1.5		3	0	
Matt Schaub		1		-1		-1.0		-1	0	
TOTAL		32	15	59		5.0		27	2	

Matt Ryan		8	8.0	8	Ü
Qadree Ollison	4	6	1.5	3	0
Matt Schaub	1	-1	-1.0	-1	0
TOTAL	32	159	5.0	27	2
RECEIVING	NO	YDS	AVG	LG	TD
Calvin Ridley	5	76	15.2	18	1
Julio Jones	5	66	13.2	38	0
Devonta Freeman	4	10	2.5	11	0
Austin Hooper	2	32	16.0	18	0
Russell Gage	2	17	8.5	14	0
Justin Hardy	1	19	19.0	19	0
Olamide Zaccheaus	1	93	93.0	93t	1
TOTAL	20	313	15.7	93	2

	CAROL	INA P	ANTHER	S	
PASSING	ATT CP		(/YD TD	LG IN	
Kyle Allen	41 28		5/48 1	39	2 76.6
TOTAL	41 28	293	5/48 1	39	2 76.6
RUSHING	ATT	YDS	AVG	LG	TD
Christian McCaffrey	11	53	4.8	11	0
Kyle Allen	6	24	4.0	8	1
Curtis Samuel	3	17	5.7	13	0
Reggie Bonnafon	1	6	6.0	6	0
DJ Moore	1	0	0.0	0	0
TOTAL	22	100	4.5	13	1
RECEIVING	NO	YDS	AVG	LG	TD
Christian McCaffrey	11	82	7.5	13	0
Ian Thomas	5	57	11.4	19	1
DJ Moore	4	81	20.3	39	0
Jarius Wright	4	30	7.5	15	0
Curtis Samuel	2	25	12.5	13	0
Brandon Zylstra	1	7	7.0	7	0
Chris Manhertz	1	11	11.0	11	0
TOTAL	28	293	10.5	39	1

			SCORING DRIVES		
TEAM	QTR	TIME	SCORING PLAY	CAR	ATL
Falcons	1	02:47	Y.Koo 37 yd. Field Goal (13-55, 6:24)	0	3
Panthers	2	14:51	J.Slye 46 yd. Field Goal (9-47, 2:56)	3	4
Falcons	2	05:15	C.Ridley 15 yd. pass from M.Ryan (Y.Koo kick) (6-74, 2:03)	3	10
Panthers	2	01:05	I.Thomas 1 yd. pass from K.Allen (J.Slye kick) (9-87, 1:29)	10	10
Falcons	2	00:00	Y.Koo 35 yd. Field Goal (6-58, 1:05)	10	14
Falcons	3	11:08	D.Freeman 13 yd. run (Y.Koo kick) (5-46, 2:35)	10	20
Falcons	3	06:30	O.Zaccheaus 93 yd. pass from M.Ryan (Y.Koo kick) (3-95, 1:03)	10	27
Falcons	3	04:55	Y.Koo 29 yd. Field Goal (4-5, 1:27)	10	30
Falcons	4	11:40	Y.Koo 50 yd. Field Goal (7-17, 3:20)	10	33
Panthers	4	07:54	J.Slye 42 yd. Field Goal (7-51, 3:46)	13	34
Falcons	4	05:08	B.Hill 3 yd. run (Y.Koo kick) (6-42, 2:46)	13	40
Panthers	4	01:26	K.Allen 1 yd. run (J.Slye kick) (13-75, 3:42)	20	40

WEEK 15

Levi's Stadium







ATLANTA FALCONS								
PASSING	ATT	CP	YDS	SK/YD	TD	LG	INT	RTG
Matt Ryan	39	25	210	2/9	2	28	0	95.0
TOTAL	39	25	210	2/9	2	28	0	95.0

RUSHING	ATT	YDS	AVG	LG	TD
Devonta Freeman	12	39	3.3	11	0
Matt Ryan	5	27	5.4	9	0
Brian Hill	1	16	16.0	16	0
Russell Gage	1	6	6.0	6	0
Qadree Ollison	1	1	1.0	1t	1
TOTAL	20	89	4.5	16	1

RECEIVING	NO	YDS	AVG	LG	TD
Julio Jones	13	134	10.3	28	2
Russell Gage	5	27	5.4	11	0
Austin Hooper	3	20	6.7	9	0
Devonta Freeman	2	16	8.0	13	0
Kenjon Barner	1	4	4.0	4	0
Luke Stocker	1	9	9.0	9	0
TOTAL	25	210	8.4	28	2

SAN FRANCISCO 49ERS									
PASSING	ATT	CP	YDS			LG	INT	RTG	
Jimmy Garoppolo	34	22	200	1/7	1	29	0	90.3	
TOTAL	34	22	200	1/7	1	29	0	90.3	

TOTAL	J4 ZZ	200	//	23	0 90.5
RUSHING	ATT	YDS	AVG	LG	TD
Raheem Mostert	14	54	3.9	8	1
Tevin Coleman	4	40	10.0	37	0
Matt Breida	4	11	2.8	9	0
Deebo Samuel	1	8	8.0	8	0
Jimmy Garoppolo	2	6	3.0	3	0
Kyle Juszczyk	2	1	0.5	2	0
TOTAL	27	120	4.4	37	1

RECEIVING	NO	YDS	AVG	LG	TD
George Kittle	13	134	10.3	21	0
Emmanuel Sanders	2	9	4.5	5	0
Kyle Juszczyk	2	6	3.0	4	1
Matt Breida	2	6	3.0	5	0
Deebo Samuel	1	29	29.0	29	0
Kendrick Bourne	1	11	11.0	11	0
Raheem Mostert	1	5	5.0	5	0
TOTAL	22	200	9.1	29	1

			SCORING DRIVES		
TEAM	QTR	TIME	SCORING PLAY	ATL	SF
49ers	2	12:55	R.Mostert 2 yd. run (R.Gould kick) (21-88,10:43)	0	7
Falcons	2	07:01	J.Jones 5 yd. pass from M.Ryan (Y.Koo kick) (10-70, 5:54)	7	7
Falcons	2	02:36	Y.Koo 43 yd. Field Goal (9-40, 3:37)	10	7
49ers	2	00:24	R.Gould 22 yd. Field Goal (8-71, 2:12)	10	10
49ers	3	05:14	R.Gould 46 yd. Field Goal (6-35, 4:00)	10	13
49ers	4	10:07	K.Juszczyk 2 yd. pass from J.Garoppolo (kick failed, wl) (2-1, 0:37)	10	19
Falcons	4	05:15	Q.Ollison 1 yd. run (Y.Koo kick) (9-75, 4:52)	17	19
49ers	4	01:48	R.Gould 43 yd. Field Goal (8-50, 3:27)	17	22
Falcons	4	00:02	J.Jones 5 yd. pass from M.Ryan (run failed) (10-70, 1:46)	23	22
Falcons	4	00:00	O.Zaccheaus fumble recovery in end zone	29	22

WEEK 16

Mercedes-Renz Stadium



RUSHING	ATT	YDS	AVG	LG	TD
Brian Hill	7	66	9.4	18	0
Devonta Freeman	13	53	4.1	17t	1
Russell Gage	2	7	3.5	4	0
Matt Ryan	4	6	1.5	9	0
Qadree Ollison	1	3	3.0	3t	1
TOTAL	27	135	5.0	18	2
RECEIVING	NO	YDS	AVG	LG	TD
RECEIVING Julio Jones	NO 10	YDS 166	AVG 16.6	LG 32	TD 0
Julio Jones Devonta	10	166	16.6	32	
Julio Jones Devonta Freeman Austin	10 9	166 74	16.6 8.2	32 16	0
Julio Jones Devonta Freeman Austin Hooper	10 9 7	166 74 82	16.6 8.2 11.7	32 16 31	0 1 0
Julio Jones Devonta Freeman Austin Hooper Russell Gage	10 9 7	166 74 82 49	16.6 8.2 11.7 9.8	32 16 31 17	0 1 0



					-			
J	IACK	SO	NVIL	LE JA	GUA	۱RS		
PASSING	ATT	CP	YDS	SK/YD	TD	LG	INT	RTG
Gardner Minshew II	31	13	181	3/15	1	42	0	72.1
Logan Cooke	1	1	7	0/0		7	0	95.8
TOTAL	32	14	188	3/15	1	42	0	73.4
RUSHING	Α	TT	ΥD	S	AVG		LG	ΤD
Leonard Fournette		15		71	4.7		23	C
Gardner Minshew II		7	3	86	5.1		17	C
Keelan Cole		1		6	6.0		6	C
Ryquell Armstead		1		2	2.0		2	C
TOTAL		24	11	15	4.8		23	C
RECEIVING	N	0	YD9	5	AVG		LG	ΤD
Leonard Fournette		3	34	1	11.3		16	C
Seth DeValve		3	45	5	15.0		20	C
Chris Conley		2	56		28.0		12t	
DJ Chark Jr.		2	18		9.0		17	C
Dede Westbrook		2		5	2.5		3	C
Cody Davis		1	7		7.0		7	C
Keelan Cole		1	23		23.0		23	(

			SCORING DRIVES		
TEAM	QTR	TIME	SCORING PLAY	JAX	ATL
Falcons	1	11:27	D.Freeman 17 yd. run (Y.Koo kick) (6-82, 3:33)	0	7
Falcons	1	09:28	D.Freeman 8 yd. pass from M.Ryan (Y.Koo kick) (4-25, 1:50)	0	14
Jaguars	2	09:12	J.Lambo 40 yd. Field Goal (11-62, 5:03)	3	14
Falcons	2	00:10	Y.Koo 23 yd. Field Goal (11-54, 1:37)	3	17
Jaguars	3	02:29	J.Lambo 27 yd. Field Goal (9-62, 4:10)	6	18
Falcons	4	13:36	Q.Ollison 3 yd. run (Y.Koo kick) (7-87, 3:53)	6	24
Jaguars	4	12:00	C.Conley 42 yd. pass from G.Minshew II (pass failed) (4-75, 1:36)	12	24

WEEK 17

Raymond James Stadium



RUSHING	ATT	YDS	AVG	LG	TD
Devonta Freeman	18	58	3.2	12	0
Brian Hill	5	21	4.2	9	0
Qadree Ollison	4	9	2.3	5	0
Matt Ryan	2	0	0.0	1	0
Keith Smith	1	-1	-1.0	-1	0
TOTAL	30	87	2.9	12	0

RECEIVING	NO	YDS	AVG	LG	TD
Austin Hooper	7	45	6.4	12	0
Julio Jones	7	78	11.1	29	0
Russell Gage	7	68	9.7	13	0
Justin Hardy	3	40	13.3	21	0
Devonta Freeman	2	15	7.5	11	0
Olamide Zaccheaus	2	22	11.0	11	0
Luke Stocker	1	10	10.0	10	0
Ty Sambrailo	1	35	35.0	35t	1
TOTAL	30	313	10.4	35	1



T	AMP#	\ E	BAY B	UCC#	NE	ERS		
PASSING	ATT	СР	YDS S	K/YD	TD	LG	NT	RTG
Jameis Winston	24	13	201	1/8	2	37	2	75.2
TOTAL	24	13	201	1/8	2	37	2	75.2
RUSHING	AT		YDS		٩VG	LO		TD
Ronald Jones II		11	106		9.6	3:		0
John Franklin		1	11		11.0	1	1	0
Peyton Barber		6	10		1.7	•	5	0
Jameis Winston		2	5		2.5	:	3	0
Dare Ogunbowale		1	4		4.0	4	4	0
TOTAL	2	1	136		6.5	3:	3	0
RECEIVING	NC	_	YDS		VG	LO		TD
Breshad Perriman	NC 5		134		26.8	37		1
Justin Watson	2	!	27		13.5	17	7	0
Peyton Barber	2		25		12.5	14	1	0
Ronald Jones II	2		10		5.0	1	1	0
Cameron Brate		l	2		2.0	2	t	1
Cyril Gravson			3		3.0	3	3	0
TOTAL	13		201		15.5	37	/	2

			SCORING DRIVES		
TEAM	QTR	TIME	SCORING PLAY	ATL	ТВ
Falcons	1	10:33	T.Sambrailo 35 yd. pass from M.Ryan (Y.Koo kick) (7-75, 4:27)	7	0
Falcons	1	06:55	Y.Koo 27 yd. Field Goal (7-20, 3:23)	10	1
Buccaneers	2	10:23	C.Brate 2 yd. pass from J.Winston (M.Gay kick) (9-67, 5:15)	10	7
Falcons	2	05:20	Y.Koo 33 yd. Field Goal (13-60, 5:03)	13	7
Buccaneers	2	03:07	D.White 91 yd. fumble return (M.Gay kick)	13	14
Falcons	2	00:58	Y.Koo 45 yd. Field Goal (9-48, 2:09)	16	16
Buccaneers	2	00:11	B.Perriman 24 yd. pass from J.Winston (J.Winston run) (5-76, 0:47)	16	22
Falcons	4	06:27	Y.Koo 43 yd. Field Goal (9-37, 3:19)	19	22
Falcons	4	00:00	Y.Koo 33 yd. Field Goal (14-65, 3:01)	22	22
Falcons	5	09:53	D.Jones 27 yd. interception return	28	22

PLAYER PARTICIPATION

				2019 PE	GULAR	SEASON	ΙΔΤΙΔΕ	ΝΤΔ ΕΔ	CONS	DI AVED	PARTIC	^IPATI	ON							
	@ MIN	PHI	@ IND	TEN	@ HOU		LAR	SEA		@ CAR	ТВ	NO	CAR	@ SF	JAX	@ TB				
PLAYERS	9/8	9/15	9/22	9/29	10/6	10/13	10/20	10/27	11/10	11/17	11/24	11/28	12/8	12/15	12/22	12/29	GP	GS	DNP	IN
Allen, Ricardo	S	S	S	S	S	S	s	S	s	s	s	S	S	s	S	s	16	16	0	0
Allen, Ryan	_	-	^	^	_	-	_	^	Р	Р	Р	Р	Р	Р	Р	Р	8	0	0	0
Bailey, Allen	DE	Р	Р	DE	Р	Р	DE	DE	Р	Р	DE	Р	Р	N	Р	Р	15	5	0	1
Barner, Kenjon	Р	Р	Р	N	N	Р	Р	Р	Р	Р	Р	Р	Р	Р	Р	Р	14	0	0	2
Beasley Jr., Vic	DE	DE	DE	DE	DE	DE	P	DE	DE	DE	DE	DE	DE	DE	DE	DE	16	15	0	0
Benkert, Kurt	IR	IR	IR	IR	IR	IR	IR	IR	IR	IR	IR	IR	IR	IR	IR	IR	0	0	0	0
Bennett, Michael	Active	IR	IR	IR	IR	IR	IR	IR	IR	IR	IR	IR	IR	IR	IR	IR	0	0	0	0
Blake, Christian	PS	PS	PS	PS	PS	PS	PS	Р	Р	Р	Р	WR	Р	WR	Р	WR	9	3	0	0
Bosher, Matt	P	P	N	Р	IR	IR	IR	IR	IR	IR	IR	IR	IR	IR	IR	IR	3	0	0	1
Brown, Jamon	N	RG	RG	RG	N	RG	RG	RG	RG	RG	RG	P	N	N	N	N	10	9	0	6
Brown, Richie	IR	IR	IR	IR	IR	IR	IR	IR	IR	IR	IR	IR.	IR	IR	IR	^	0	0	0	0
Bryant, Matt	X	P	P	P	P	P	P	P	^	^	^	^	^	^	^	^	7	0	1	0
Calhoun, Taveze	IR	IR	IR	IR	IR	IR	IR	IR	IR	IR	IR	IR	IR	IR	IR		0	0	0	0
	LB	LB	LB	LB	LB	LB	LB	P	LB	LB	LB	LB	LB	LB	LB	LB	16	15	0	0
Campbell, De'Vondre	LG	LG	LG	LG	LG	LG	LG	N	LG	LG	LG	LG	N	N	IR	IR	11	11	0	3
Carpenter, James	PS	PS			P	P	P	P		P	P	P	P	P	P	P	_	-	-	1
Carter, Jamal	P	P	PS P	X P	P	P	P	P	N P	P	P	P	P	P	DE	N	11	0	0	1
Clayborn, Adrian			P			P								_				-	-	-
Cominsky, John	P	P		P	P		P	P	N	N	N	N	N	N	P	P	10	0	0	6
Cooper, Chris	PS	PS	PS	PS	PS	PS	PS	PS	PS	PS	PS	PS	PS	PS	PS	N	0	0	0	1
Coyle, Anthony									PS	PS							0	0	0	0
Crawford, Jack	P	DT	DT	P	DT	DT	P	Р	Р	Р	P	Р	Р	P	P	P	16	4	0	0
Cyprien, Johnathan	^				S	IR	IR	IR	IR	IR	IR	IR	IR	IR	IR	IR	1	1	0	0
Davison, Tyeler	DT	Р	Р	DT	Р	P	DT	DT	DT	DT	DT	DT	DT	DT	DT	DT	16	12	0	0
Etling, Danny	PS	PS	PS	PS	PS	PS	PS	X	PS	PS	PS	PS	PS	PS	PS	PS	0	0	1	0
Freeman, Devonta	RB	RB	RB	RB	RB	RB	RB	RB	RB	N	N	RB	RB	RB	RB	RB	14	14	0	2
Gage, Russell	Р	Р	Р	Р	Р	P	Р	Р	Р	Р	WR	Р	WR	Р	WR	WR	16	4	0	0
Gono, Matt	N	Ν	Ν	Ν	X	N	N	Р	N	Ν	Ν	Ν	Р	Р	Р	Р	5	0	1	10
Grace, Jermaine	^	^	^	^	^	^	^	^	^	Р	^	^	^	^	^	^	1	0	0	0
Graham, Jaeden	P	Р	Р	Р	Р	Р	Р	Р	Р	Р	Р	Р	Р	Р	Р	Р	16	0	0	0
Gray, Alex	IR	IR	IR	IR	IR	IR	IR	IR	IR	IR	IR	IR	IR	IR	IR	IR	0	0	0	0
Gray, Devin	Active	^	•	^	^	^	^	PS	PS	PS	PS	PS	PS	PS	PS	PS	0	0	0	0
Hageman, Ra'Shede	R/SUS	R/SUS	IR	IR	IR	IR	IR	IR	IR	IR	IR	IR	IR	IR	IR	IR	0	0	0	0
Hardy, Justin	Р	Р	Р	Р	Р	Р	Р	Р	Р	Р	WR	Р	Р	Р	Р	Р	16	1	0	0
Harlow, Sean	Active	PS	PS	PS	PS	PS	PS	PS	Х	Р	Active	PS	PS	PS	N	N	1	0	1	2
Harris, Josh	Р	Р	Р	Р	Р	Р	Р	Р	Р	Р	Р	Р	Р	Р	Р	Р	16	0	0	0
Hill, Brian	N	N	N	Р	Р	N	Р	Р	Р	RB	RB	Р	Р	Р	Р	Р	12	2	0	4
Hooper, Austin	TE	Р	TE	TE	TE	TE	TE	TE	TE	N	N	N	Р	Р	TE	TE	13	10	0	3
Irwin-Hill, Sam	Active	^	^	^	_	PS	^	^	^	-	^	^	^	^	^	^	0	0	0	0
Ishmael, Kemal	Р	Р	P	Р	P	S	s	P	s	N	N	Р	Р	Р	Р	Р	14	3	0	2
Jarrett, Grady	DT	DT	DT	DT	DT	DT	DT	DT	DT	DT	DT	DT	DT	DT	DT	DT	16	16	0	0
Jones, Deion	LB	LB	LB	LB	LB	LB	LB	LB	LB	LB	LB	LB	LB	LB	LB	LB	16	16	0	0
Jones, Julio	WR	WR	WR	WR	WR	WR	WR	WR	WR	WR	WR	N	WR	WR	WR	WR	15	15	0	1
Kazee, Damontae	P	СВ	СВ	СВ	СВ	СВ	СВ	СВ	P	S	S	S	S	S	S	S	16	14	0	0
	,		,	,	,		, CD	^	P	P	P	P	P	P	P	P	8	0	0	0
Koo, Younghoe	Active	PS	_	PS	_		_	_			P	PS	PS	PS	N	P	2	0	0	1
Larkin, Austin	RG	IR	IR	IR	IR	IR	IR	IR	IR	IR	IR	IR	G	RG	RG	RG	5	5	0	0
Lindstrom, Chris	С	C	C	C	C	C	C	C	C	C	C	C	С	С	C	С	16	16	0	0
Mack, Alex	LT	LT	LT	LT	LT	LT	LT	LT	LT	LT	LT	LT	LT	LT	LT	LT	_	-	-	0
Matthews, Jake	_					_		_					_				16	16	0	-
McGary, Kaleb	RT	RT	RT	RT	RT	RT	RT	RT	RT DE	RT DE	RT	RT DE	RT	RT	RT IR	RT	16 14	16	0	0
	Dr.	Dr.	D-	Dr	D-	P-	ם ו			l DE	P	DΕ	DE	DE	IK.		14	13	0	0
McKinley, Takk	DE	DE	DE	DE	DE	DE	DE	DE		nc	nc	nc	nc	DC	nc	IR	_	_		
McNeil, Lukayus	Active	^	^	^	PS	PS	PS	PS	PS	PS	PS	PS	PS	PS	PS	PS	0	0	0	0
McNeil, Lukayus Means, Steven	Active Active	îR	DE ^ IR	îR	PS IR	_	PS IR	PS IR	PS IR	IR	IR	IR	IR	IR	IR	PS IR	0	0	0	0
McNeil, Lukayus Means, Steven Meier, Carson	Active Active Active	IR PS	IR	IR PS	PS IR PS	PS IR	PS IR PS	PS IR PS	PS IR PS	IR PS	IR PS	IR TE	IR Active	IR PS	IR PS	PS IR PS	0 0 1	0	0	0
McNeil, Lukayus Means, Steven Meier, Carson Miller, Jordan	Active Active Active N	IR PS N	IR ^	IR PS N	PS IR PS P	PS IR ^ P	PS IR PS P	PS IR PS P	PS IR PS P	IR PS P	IR PS P	IR TE P	IR Active P	IR PS P	IR PS N	PS IR PS R/SUS	0 0 1 10	0 1 0	0 0	0
McNeil, Lukayus Means, Steven Meier, Carson Miller, Jordan Neal, Keanu	Active Active Active N S	IR PS N S	IR ^ N S	IR PS N IR	PS IR PS P	PS IR P IR	PS IR PS P	PS IR PS P IR	PS IR PS P IR	IR PS P IR	IR PS P IR	IR TE P IR	IR Active P IR	IR PS P IR	IR PS N IR	PS IR PS R/SUS IR	0 0 1 10 3	0 1 0 3	0 0 0	0 0 5
McNeil, Lukayus Means, Steven Meier, Carson Miller, Jordan	Active Active Active N S	IR PS N S	IR N S P	IR PS N IR P	PS IR PS P IR P	PS IR P IR P	PS IR PS P IR P	PS IR PS P IR P	PS IR PS P IR P	IR PS P IR	IR PS P IR P	IR TE P IR P	IR Active P IR N	IR PS P IR P	IR PS N IR P	PS IR PS R/SUS IR P	0 0 1 10 3	0 1 0 3 0	0 0 0 0 0	0 0 5 0
McNeil, Lukayus Means, Steven Meier, Carson Miller, Jordan Neal, Keanu	Active Active Active N S P CB	IR PS N S P CB	IR N S P CB	IR PS N IR P CB	PS IR PS P IR P CB	PS IR P IR P CB	PS IR PS P IR P CB	PS IR PS P IR P CB	PS IR PS P IR P CB	IR PS P IR P CB	IR PS P IR P CB	IR TE P IR P CB	IR Active P IR N CB	IR PS P IR P CB	IR PS N IR P CB	PS IR PS R/SUS IR P CB	0 0 1 10 3 15	0 1 0 3 0	0 0 0 0 0	0 0 5 0 1
McNeil, Lukayus Means, Steven Meier, Carson Miller, Jordan Neal, Keanu Neasman, Sharrod	Active Active Active N S P CB	PS N S P CB N	^ IR	IR PS N IR P CB	PS IR PS P IR P CB	PS IR P IR P CB	PS IR PS P IR P	PS IR PS P IR P CB	PS IR PS P IR P	IR PS P IR P CB	IR PS P IR P CB	IR TE P IR P	IR Active P IR N CB P	IR PS P IR P	IR PS N IR P	PS IR PS R/SUS IR P	0 0 1 10 3	0 1 0 3 0	0 0 0 0 0	0 0 5 0 1 0
McNeil, Lukayus Means, Steven Meier, Carson Miller, Jordan Neal, Keanu Neasman, Sharrod Oliver, Isaiah	Active Active Active N S P CB	IR PS N S P CB	IR N S P CB	IR PS N IR P CB	PS IR PS P IR P CB N P	PS IR P IR P CB	PS IR PS P IR P CB	PS IR PS P IR P CB	PS IR PS P IR P CB	IR PS P IR P CB	IR PS P IR P CB	IR TE P IR P CB	IR Active P IR N CB	IR PS P IR P CB	IR PS N IR P CB	PS IR PS R/SUS IR P CB	0 0 1 10 3 15	0 1 0 3 0	0 0 0 0 0	0 0 5 0 1
McNeil, Lukayus Means, Steven Meier, Carson Miller, Jordan Neal, Keanu Neasman, Sharrod Oliver, Isaiah Ollison, Qadree	Active Active Active N S P CB	PS N S P CB N	^ IR	IR PS N IR P CB	PS IR PS P IR P CB	PS IR P IR P CB	PS IR PS P IR P CB	PS IR PS P IR P CB	PS IR PS P IR P CB P	IR PS P IR P CB	IR PS P IR P CB	IR TE P IR P CB	IR Active P IR N CB P	IR PS P IR P CB	IR PS N IR P CB	PS IR PS R/SUS IR P CB	0 0 1 10 3 15 16 8	0 1 0 3 0 16 0	0 0 0 0 0	0 0 5 0 1 0

PLAYER PARTICIPATION

Powell, Brandon	Active	PS	PS	PS	PS	PS	PS	PS	N	N	N	N	N	N	Ν	N	0	0	0	8
Reavis, C.J.	^	•	•	,	^	^	^	^	PS	0	0	0	0							
Redfern, Kasey	^	^	•	,	^	Р	Р	Р	,	•	^	•	^	^	•	•	3	0	0	0
Reynolds, Craig	^	^	•	,	^	^	^	^	•	PS	0	0	0	0						
Ridley, Calvin	WR	WR	Р	WR	WR	WR	Р	Р	WR	WR	WR	WR	WR	IR	IR	IR	13	10	0	0
Riley, Duke	Р	Р	Р	Р	Active	^	^	^	•	^	^	^	^	^	^	^	4	0	0	0
Ryan, Matt	QB	QB	QB	QB	QB	QB	QB	N	QB	15	15	0	1							
Sambrailo, Ty	Р	Р	Р	Р	Р	Р	Х	Р	Р	Р	Р	Р	N	N	Р	Р	13	0	1	2
Sanu, Mohamed	Р	WR	WR	WR	WR	WR	WR	Active	•	•	^	^	^	^	^	-	7	6	0	0
Schaub, Matt	X	Х	Х	Χ	Х	Р	Р	Н	Х	Р	Р	Х	Р	Х	Х	Х	6	1	10	0
Schweitzer, Wes	Р	Р	Р	Р	С	Р	Р	С	N	Р	Р	С	С	С	LG	LG	15	7	0	1
Senat, Deadrin	N	N	N	N	N	N	N	N	N	N	N	N	N	Р	N	Р	2	0	0	14
Sheffield, Kendall	Р	Р	Р	Р	Р	СВ	СВ	СВ	СВ	СВ	СВ	СВ	СВ	СВ	СВ	СВ	16	11	0	0
Simms, Matt	Active	IR	IR	IR	IR	IR	IR	IR	IR	IR	IR	IR	IR	IR	IR	IR	0	0	0	0
Smith, Ito	Р	Р	Р	Р	Р	Р	Р	N	IR	7	0	0	1							
Smith, Keith	Р	Р	Р	Р	Р	Р	FB	FB	Р	FB	Р	FB	Р	FB	Р	Р	16	5	0	0
Stocker, Luke	TE	TE	TE	Р	Р	Р	Р	Р	TE	TE	Р	N	TE	TE	TE	Р	15	8	0	1
Taylor, Jamar	Active	^	^	^	^	^	^	^	^	^	^	^	^	Р	Р	Р	3	0	0	0
Thomas, Ahmad	^	^	^	^	PS	PS	PS	^	PS	PS	^	^	PS	N	Р	N	1	0	0	2
Trufant, Desmond	СВ	СВ	СВ	СВ	СВ	N	N	N	N	СВ	СВ	СВ	СВ	IR	IR	IR	9	9	0	4
Tuioti-Mariner, J.	Active	PS	PS	PS	PS	PS	PS	PS	Р	Р	Р	Р	Р	Р	Р	DE	8	1	0	0
Wetzel, John	Active	N	Active	N	Active	Active	N	Active	^	^	^	^	Р	Р	N	N	2	0	0	5
White, D.J.	^	^	^	^	_	Р	N	N	^	^	^	^	^	^	^	^	1	0	0	2
Wilcox, J.J.	Active	IR	IR	IR	IR	IR	IR	IR	IR	IR	IR	IR	IR	IR	IR	IR	0	0	0	0
Wile, Matt	^	^	Р	NOT	Р	N	NOT	NOT	^	^	^	^	^	^	^	^	2	0	0	1
Wozniak, Nate	^	^	PS	PS	^	^	^	^	^	^	^	^	^	^	^	^	0	0	0	0
Wreh-Wilson, Blidi	Р	Р	Р	Р	N	N	Р	Р	Р	Р	Р	Р	Р	Р	Р	СВ	14	1	0	2
Zaccheaus, Olamide	N	N	N	N	N	Р	N	Р	Р	Р	Р	Р	Р	Р	Р	Р	10	0	0	6
Zimmer, Justin	PS	PS	PS	PS	PS	PS	PS	PS	PS	PS	PS	PS	^	Ŷ	^	^	0	0	0	0

CAPS=Starter, P=Player was a substitution, N=On Inactive List, X=Did Not Play (Non-injury), IR=Injured Reserve, R/SUS=Reserve/League Susp., PS=Practice Squad, NOT=Not on Roster, ^=With Other Team

PLAYER PARTICIPATION - FINAL

				2019 PE	EGULAR	SEASON	ΙΔΤΙΔΙ	ΝΤΔ ΕΔ	LCONS	DI AVED	PARTIC	^IDATI	ON							
	@ MIN	PHI	@ IND	TEN	@ HOU			SEA		@ CAR	ТВ	NO	CAR	@ SF	JAX	@ TB				
PLAYERS	9/8	9/15	9/22	9/29	10/6	10/13	10/20		11/10	11/17	11/24	11/28	12/8	12/15	12/22	12/29	GP	GS	DNP	IN
Allen, Ricardo	S	S	S	S	S	S	S	S	S	S	S	S	S	S	S	S	16	16	0	0
Allen, Ryan	^	^	^	^	_	^	^	^	P	P	P	Р	P	P	P	P	8	0	0	0
Bailey, Allen	DE	P	P	DE	P	P	DE	DE	P	P	DE	P	P	N	P	P	15	5	0	1
Barner, Kenjon	P	P	P	N	N	Р	P	P	P	P	Р	Р	Р	P	Р	Р	14	0	0	2
Beasley Jr., Vic	DE	DE	DE	DE	DE	DE	Р	DE	DE	DE	DE	DE	DE	DE	DE	DE	16	15	0	0
Benkert, Kurt	IR	IR	IR	IR	IR	IR	IR	IR	IR	IR	IR	IR	IR	IR	IR	IR	0	0	0	0
Bennett, Michael	Active	IR	IR	IR	IR	IR	IR	IR	IR	IR	IR	IR	IR	IR	IR	IR	0	0	0	0
Blake, Christian	PS	PS	PS	PS	PS	PS	PS	P	P	P	P	WR	P	WR	P	WR	9	3	0	0
Bosher, Matt	P	P	N	P	IR	IR	IR	IR.	IR.	IR.	IR.	IR	IR.	IR	IR.	IR	3	0	0	1
-	N N	RG	RG	RG	N	RG	RG	RG	RG	RG	RG	P	N	N	N	N	10	9	0	6
Brown, Jamon	LB	LB	LB	LB	LB	LB	LB	P	LB	LB	LB	LB	LB	LB	LB	LB	16	15	0	0
Campbell, De'Vondre	LG	LG	LG	LG	LG	LG	LG	N	LG	LG	LG	LG	N	N	IR	IR	11	11	0	3
Carpenter, James	PS	PS	PS	X	P	P	P	P	N	P	P	P	P	P	P	P	11	0	1	1
Carter, Jamal	P	P	P	P	P	P	P	P	P	P	P	P	P	P	DE	N	_	-	0	1
Clayborn, Adrian		P	P	P	P		P	P	_				_		P	P	15	1		-
Cominsky, John	P					P			N	N	N	N	N	N			10	0	0	6
Cooper, Chris	PS	PS	PS	PS	PS	PS	PS	PS	PS	PS	PS	PS	PS	PS	PS	N	0	0	0	1
Crawford, Jack	P	DT	DT	P	DT	DT	P	P	P	P	P	P	P	P	P	P	16	4	0	0
Cyprien, Johnathan					S	IR	IR	IR	IR	IR	IR	IR	IR	IR	IR	IR	1	1	0	0
Davison, Tyeler	DT	Р	Р	DT	Р	P	DT	DT	DT	DT	DT	DT	DT	DT	DT	DT	16	12	0	0
Etling, Danny	PS	PS	PS	PS	PS	PS	PS	X	PS	PS	PS	PS	PS	PS	PS	PS	0	0	1	0
Freeman, Devonta	RB	RB	RB	RB	RB	RB	RB	RB	RB	N	N	RB	RB	RB	RB	RB	14	14	0	2
Gage, Russell	P	Р	Р	Р	Р	Р	Р	Р	Р	Р	WR	Р	WR	Р	WR	WR	16	4	0	0
Gono, Matt	N	Ν	Ν	N	X	N	N	Р	N	N	N	N	P	Р	Р	Р	5	0	1	10
Graham, Jaeden	P	Р	Р	Р	Р	Р	Р	Р	Р	Р	Р	Р	Р	Р	Р	Р	16	0	0	0
Gray, Alex	IR	IR	IR	IR	IR	IR	IR	IR	IR	IR	IR	IR	IR	IR	IR	IR	0	0	0	0
Gray, Devin	Active	^	^	^	-	^	^	PS	PS	PS	PS	PS	PS	PS	PS	PS	0	0	0	0
Hageman, Ra'Shede	R/SUS	R/SUS	IR	IR	IR	IR	IR	IR	IR	IR	IR	IR	IR	IR	IR	IR	0	0	0	0
Hardy, Justin	Р	Р	Р	Р	Р	Р	Р	Р	Р	Р	WR	Р	Р	Р	Р	Р	16	1	0	0
Harlow, Sean	Active	PS	PS	PS	PS	PS	PS	PS	Х	Р	Active	PS	PS	PS	N	N	1	0	1	2
Harris, Josh	Р	Р	Р	Р	Р	Р	Р	Р	Р	Р	Р	Р	Р	Р	Р	Р	16	0	0	0
Hill, Brian	N	N	N	Р	Р	N	Р	P	Р	RB	RB	Р	Р	Р	Р	Р	12	2	0	4
Hooper, Austin	TE	Р	TE	TE	TE	TE	TE	TE	TE	N	N	N	Р	Р	TE	TE	13	10	0	3
Ishmael, Kemal	P	Р	P	Р	P	S	S	P	s	N	N	Р	Р	P	Р	Р	14	3	0	2
Jarrett, Grady	DT	DT	DT	DT	DT	DT	DT	DT	DT	DT	DT	DT	DT	DT	DT	DT	16	16	0	0
Jones, Deion	LB	LB	LB	LB	LB	LB	LB	LB	LB	LB	LB	LB	LB	LB	LB	LB	16	16	0	0
Jones, Julio	WR	WR	WR	WR	WR	WR	WR	WR	WR	WR	WR	N	WR	WR	WR	WR	15	15	0	1
	P	СВ	СВ	СВ	СВ	СВ	СВ	СВ	P	S	S	S	S	S	S	S	16	14	0	0
Kazee, Damontae	^	,	,	,	, cb	,	,	,	P	P	P	P	P	P	P	P	8	0	0	0
Koo, Younghoe	Active	PS		PS	_			^	,	,	P	PS	PS	PS	N	P	2	0	0	1
Larkin, Austin	_		10		10	10	10	10	10	- 10	_			_				-	_	0
Lindstrom, Chris	RG	IR	IR	IR	IR	IR	IR	IR	IR	IR	IR	IR	G	RG	RG	RG	5	5	0	-
Mack, Alex	С	c	С	С	С	C	C		c	С	c	c	c	c	c	С	16	16	0	0
Matthews, Jake	LT	LT	LT	LT	LT	LT	LT	LT	LT	LT	LT	LT	LT	LT	LT	LT	16	16	0	0
McGary, Kaleb	RT	RT	RT	RT	RT	RT	RT	RT	RT	RT	RT	RT	RT	RT	RT	RT	16	16	0	0
McKinley, Takk	DE	DE	DE	DE	DE	DE	DE	DE	DE	DE	P	DE	DE	DE	IR	IR	14	13	0	0
McNeil, Lukayus	Active	^	^	^	PS	PS	PS	PS	PS	PS	PS	PS	PS	PS	PS	PS	0	0	0	0
Means, Steven	Active	IR	IR	IR	IR	IR	IR	IR	IR	IR	IR	IR	IR	IR	IR	IR	0	0	0	0
Meier, Carson	Active	PS	^	PS	PS	_ ^	PS	PS	PS	PS	PS	TE	Active	PS	PS	PS	1	1	0	0
Miller, Jordan	N	N	N	N	Р	P	Р	Р	Р	Р	Р	Р	Р	Р	N	R/SUS	10	0	0	5
Neal, Keanu	S	S	S	IR	IR	IR	IR	IR	IR	IR	IR	IR	IR	IR	IR	IR	3	3	0	0
Neasman, Sharrod	Р	Р	Р	Р	Р	Р	Р	Р	Р	Р	Р	Р	N	Р	Р	Р	15	0	0	1
Oliver, Isaiah	СВ	СВ	СВ	СВ	СВ	СВ	СВ	СВ	СВ	СВ	СВ	СВ	СВ	СВ	СВ	СВ	16	16	0	0
Ollison, Qadree	N	N	N	N	N	N	N	N	Р	Р	Р	Р	Р	Р	Р	Р	8	0	0	8
Oluokun, Foyesade	Р	Р	Р	Р	Р	Р	Р	Р	LB	Р	Р	Р	Р	LB	LB	Р	16	3	0	0
Phillips, Carroll	^	^	^	^	^	^	^	^	^	^	^	^	^	^	PS	PS	0	0	0	0
Poling, Quentin	^	^	^	^	-	^	^	^	^	^	^	^	^	PS	PS	PS	0	0	0	0
Powell, Brandon	Active	PS	PS	PS	PS	PS	PS	PS	N	N	N	N	N	N	N	N	0	0	0	8
Reavis, C.J.	-	^	^	^	^	^	^	^	PS	PS	PS	PS	PS	PS	PS	PS	0	0	0	0
Reynolds, Craig	^	^	•	^	_	^	^	^	-	PS	PS	PS	PS	PS	PS	PS	0	0	0	0
Ridley, Calvin	WR	WR	P	WR	WR	WR	P	P	WR	WR	WR	WR	WR	IR	IR	IR	13	10	0	0
Ryan, Matt	QB	QB	QB	QB	QB	QB	QB	N	QB	QB	QB	QB	QB	QB	QB	QB	15	15	0	1
-	P	P	P	P	P	P	X	P	P	P	P	P	N	N	P	P	13	0	1	2
Sambrailo, Ty	1 (- 1			1 '	_ ^		_ r				1,4	, v			را	Ľ		1 -

PLAYER PARTICIPATION - FINAL

Schaub, Matt	X	X	Χ	Χ	X	P	P	н	X	P	Р	X	Р	X	X	X	6	1	10	0
Schweitzer, Wes	Р	Р	Р	Р	С	Р	Р	С	N	Р	Р	С	С	С	LG	LG	15	7	0	1
Senat, Deadrin	N	N	N	N	N	N	N	N	N	N	N	N	N	Р	N	Р	2	0	0	14
Sheffield, Kendall	Р	Р	Р	Р	Р	СВ	СВ	СВ	СВ	СВ	СВ	СВ	СВ	СВ	СВ	СВ	16	11	0	0
Simms, Matt	Active	IR	IR	IR	IR	IR	IR	IR	IR	IR	IR	IR	IR	IR	IR	IR	0	0	0	0
Smith, Ito	Р	Р	Р	Р	Р	Р	Р	N	IR	7	0	0	1							
Smith, Keith	Р	Р	Р	Р	Р	Р	FB	FB	Р	FB	Р	FB	Р	FB	Р	Р	16	5	0	0
Stocker, Luke	TE	TE	TE	Р	Р	Р	Р	Р	TE	TE	Р	N	TE	TE	TE	Р	15	8	0	1
Taylor, Jamar	Active	^	^	,	^	^	^	^	•	^	^	^	^	Р	Р	Р	3	0	0	0
Thomas, Ahmad	^	^	^	,	PS	PS	PS	^	PS	PS	^	^	PS	N	Р	N	1	0	0	2
Trufant, Desmond	СВ	СВ	СВ	СВ	СВ	N	N	N	N	СВ	СВ	СВ	СВ	IR	IR	IR	9	9	0	4
Tuioti-Mariner, J.	Active	PS	PS	PS	PS	PS	PS	PS	Р	Р	Р	Р	Р	Р	Р	DE	8	1	0	0
Wetzel, John	Active	N	Active	N	Active	Active	N	Active	^	^	^	^	Р	Р	N	N	2	0	0	5
Wilcox, J.J.	Active	IR	IR	IR	IR	IR	IR	IR	IR	IR	IR	IR	IR	IR	IR	IR	0	0	0	0
Wreh-Wilson, Blidi	Р	Р	Р	Р	N	N	Р	Р	Р	Р	Р	Р	Р	Р	Р	СВ	14	1	0	2
Zaccheaus, Olamide	N	N	N	N	N	Р	N	Р	Р	Р	Р	Р	Р	Р	Р	Р	10	0	0	6

CAPS=Starter, P=Player was a substitution, N=On Inactive List, X=Did Not Play (Non-injury), IR=Injured Reserve, R/SUS=Reserve/League Susp., PS=Practice Squad, "=With Other Team

ROSTER/GAME-BY-GAME STARTERS

				2019 REGUL	AR SEASON OFFE	NSE			
				(OFFENSE				
DATE	OPPONENT	WR	G		TE	Т	QB	RB	FB
9/8	at Minnesota	J. Jones/ C. Ridley	J. Carpenter/ C. Lindstrom	A. Mack	A. Hooper/ L. Stocker	J. Matthews/ K. McGary	M. Ryan	D. Freeman	
9/15	Philadelphia	J. Jones/ C. Ridley/ M. Sanu	J. Brown/ J. Carpenter	A. Mack	L. Stocker	J. Matthews/ K. McGary	M. Ryan	D. Freeman	
9/22	at Indianapolis	J. Jones/ M. Sanu	J. Brown/ J. Carpenter	A. Mack	A. Hooper/ L. Stocker	J. Matthews/ K. McGary	M. Ryan	D. Freeman	
9/29	Tennessee	J. Jones/ C. Ridley/ M. Sanu	J. Carpenter/ J. Brown	A. Mack	A. Hooper	J. Matthews/ K. McGary	M. Ryan	D. Freeman	
10/6	at Houston	M. Sanu/ C. Ridley/ J. Jones	W. Schweitzer/ J. Carpenter	A. Mack	A. Hooper	K. McGary/ J. Matthews	M. Ryan	D. Freeman	
10/13	at Arizona	M. Sanu/ C. Ridley/ J. Jones	J. Carpenter/ J. Brown	A. Mack	A. Hooper	K. McGary/ J. Matthews	M. Ryan	D. Freeman	
10/20	L.A. Rams	J. Jones/ M. Sanu	J. Carpenter	A. Mack	A. Hooper	J. Matthews/ K. McGary	M. Ryan	D. Freeman	K. Smith
10/27	Seattle	J. Jones	J. Brown/ W. Schweitzer	A. Mack	A. Hooper	J. Matthews/ K. McGary	M. Schaub	D. Freeman	K. Smith
11/10	at New Orleans	J. Jones/ C. Ridley	J. Brown/ J. Carpenter	A. Mack	A. Hooper/ L. Stocker	J. Matthews/ K. McGary	M. Ryan	D. Freeman	
11/17	at Carolina	J. Jones/ C. Ridley	J. Brown/ J. Carpenter	A. Mack	L. Stocker	J. Matthews/ K. McGary	M. Ryan	B. Hill	K. Smith
11/24	Tampa Bay	R. Gage/ J. Hardy/ J. Jones/ C. Ridley	J. Brown/ J. Carpenter	A. Mack		J. Matthews/ K. McGary	M. Ryan	B. Hill	
11/28	New Orleans	C. Blake/ C. Ridley	J. Carpenter/ W. Schweitzer	A. Mack	C. Meier	J. Matthews/ K. McGary	M. Ryan	D. Freeman	K. Smith
12/8	Carolina	R. Gage/ J. Jones/ C. Ridley	W. Schweitzer/ C. Lindstrom	A. Mack	L. Stocker	J. Matthews/ K. McGary	M. Ryan	D. Freeman	
12/15	at San Francisco	C. Blake/ J. Jones	W. Schweitzer	A. Mack	L. Stocker	J. Matthews/ K. McGary	M. Ryan	D. Freeman	K. Smith
12/22	Jacksonville	R. Gage/ J. Jones	C. Lindstrom/ W. Schweitzer	A. Mack	A. Hooper/ L. Stocker	J. Matthews/ K. McGary	M. Ryan	D. Freeman	
12/29	at Tampa Bay	C. Blake/ R. Gage/ J. Jones	C. Lindstrom/ W. Schweitzer	A. Mack	A. Hooper	J. Matthews/ K. McGary	M. Ryan	D. Freeman	

			2019 REGULAR S	EASON DEFENSE		
			DEFE	NSE		
DATE	OPPONENT	DE			СВ	
9/8	at Minnesota	A. Bailey/ T. McKinley	T. Davison/ G. Jarrett	D. Campbell/ D. Jones	I. Oliver/ D. Trufant	R. Allen/ K. Neal
9/15	Philadelphia	T. McKinley	G. Jarrett	D. Campbell/ D. Jones	I. Oliver/ D. Trufant	R. Allen/ D. Kazee/ K. Neal
9/22	at Indianapolis	T. McKinley	G. Jarrett	D. Campbell/ D. Jones	I. Oliver/ D. Trufant	R. Allen/ D. Kazee/ K. Neal
9/29	Tennessee	A. Bailey/ T. McKinley	T. Davison/ G. Jarrett	D. Campbell/ D. Jones	I. Oliver/ D. Trufant	R. Allen/ D. Kazee
10/6	at Houston	T. McKinley	G. Jarrett	D. Jones/ D. Campbell	D. Trufant/ I. Oliver	D. Kazee/ R. Allen/ J. Cyprien
10/13	at Arizona	T. McKinley	G. Jarrett	D. Campbell/ D. Jones	I. Oliver/ K. Sheffield	D. Kazee/ R. Allen/ K. Ishmael
10/20	L.A. Rams	A. Bailey/ T. McKinley	T. Davison/ G. Jarrett	D. Campbell/ D. Jones	I. Oliver/ K. Sheffield	R. Allen/ K. Ishmael/ D. Kazee
10/27	Seattle	A. Bailey/ T. McKinley	T. Davison/ G. Jarrett	D. Jones	I. Oliver/ K. Sheffield	R. Allen/ D. Kazee
11/10	at New Orleans	T. McKinley	T. Davison/ G. Jarrett	D. Campbell/ D. Jones	I. Oliver/ K. Sheffield	R. Allen/ K. Ishmael
11/17	at Carolina	T. McKinley/ V. Beasley Jr.	T. Davison/ G. Jarrett	D. Campbell/ D. Jones	I. Oliver/ K. Sheffield/ D. Trufant	R. Allen/ D. Kazee
11/24	Tampa Bay	A. Bailey	T. Davison/ G. Jarrett	D. Campbell/ D. Jones	I. Oliver/ K. Sheffield/ D. Trufant	R. Allen/ D. Kazee
11/28	New Orleans	T. McKinley	T. Davison/ G. Jarrett	D. Campbell/ D. Jones	I. Oliver/ K. Sheffield/ D. Trufant	R. Allen/ D. Kazee
12/8	Carolina	T. McKinley/ V. Beasley Jr.	T. Davison/ G. Jarrett	D. Campbell/ D. Jones	I. Oliver/ K. Sheffield/ D. Trufant	R. Allen/ D. Kazee
12/15	at San Francisco	T. McKinley	T. Davison/ G. Jarrett	D. Campbell/ D. Jones	I. Oliver/ K. Sheffield	R. Allen/ D. Kazee
12/22	Jacksonville	A. Clayborn	T. Davison/ G. Jarrett	D. Campbell/ D. Jones	I. Oliver/ K. Sheffield	R. Allen/ D. Kazee
12/29	at Tampa Bay		T. Davison/ G. Jarrett/ J. Tuioti-Mariner	D. Campbell/ D. Jones	I. Oliver/ K. Sheffield/ B. Wreh-Wilson	R. Allen/ D. Kazee

Rookies <u>underlined</u>.

TEAM GAME - OFFENSE

FALC	SNC				(AS	OF A	UG 7,	202	0, 7:	33 A	M	EDT)							20	19:	REG	JULA	R SE	ASON
FALCO	NS																							
		FIRS	T DO	NWC	S	OFFE	NSE		NET	PAS:	SIN	G				NET	RUSH	lING		PEN		FUM	BLES	
	OPPONENT	Т	R	Р	PN	АТ	YDS	AVG	Α	С	1	YDS	TD	SK	YDS	АТ		AVG	TD	NO	YD	NO	LST	ТОР
9/8	at Minnesota	27	5	16	6	67	345	5.10	46	33	2	272	2	4	32	17	73	4.30	0	9	78	1	1	30:13
9/15	Philadelphia	19	3	15	1	61	367	6.00	43	27	3	310	3	1	10	17	57	3.40	0	10	58	1	0	27:06
9/22	at Indianapolis	25	6	17	2	54	397	7.40	34	29	1	304	3	0	0	20	93	4.70	0	16	128	0	0	28:37
9/29	Tennessee	24	5	17	2	75	422	5.60	53	35	0	364	0	5	33	17	58	3.40	1	7	50	1	1	30:41
10/6	at Houston	22	5	14	3	68	373	5.50	46	32	1	316	3	2	14	20	57	2.90	1	7	63	1	0	29:00
10/13	at Arizona	31	7	20	4	63	444	7.00	36	30	0	341	4	2	15	25	103	4.10	0	8	72	1	0	32:47
10/20	L.A. Rams	14	1	12	1	53	224	4.20	33	22	1	186	1	5	38	15	38	2.50	0	5	48	4	2	22:51
10/27	Seattle	30	4	24	2	71	510	7.20	52	39	1	441	1	2	19	17	69	4.10	1	5	40	2	2	30:47
11/10	at New Orleans	24	9	9	6	70	317	4.50	35	20	1	174	2	1	8	34	143	4.20	0	7	48	0	0	33:46
11/17	at Carolina	20	4	15	1	61	349	5.70	32	22	0	295	1	3	19	26	54	2.10	1	3	20	3	0	31:26
11/24	Tampa Bay	22	5	14	3	80	337	4.20	55	28	1	280	1	6	46	19	57	3.00	1	7	60	2	1	31:38
11/28	New Orleans	27	4	18	5	85	348	4.10	50	35	2	259	2	9	53	26	89	3.40	0	4	18	2	1	35:37
12/8	Carolina	22	9	13	0	67	461	6.90	34	20	0	302	2	1	11	32	159	5.00	2	6	58	0	0	31:44
12/15	at San Francisco	20	3	14	3	61	290	4.80	39	25	0	201	2	2	9	20	89	4.50	1	11	98	1	1	29:12
12/22	Jacksonville	28	8	20	0	73	518	7.10	45	32	2	383	1	1	1	27	135	5.00	2	9	64	1	0	33:07
12/29	at Tampa Bay	28	6	20	2	87	373	4.30	51	30	0	286	1	6	27	30	87	2.90	0	5	53	1	1	36:22
	2019 TOTALS	383	8/1	258	41	1.096	6.075	5.60	684	459	16	4 714	20	EΩ	225	362	1 241	3 72	10	110	956	21	10	

TEAM GAME - DEFENSE

OPPO	NENT			(AS	OF	AUG :	7, 202	20, 7	7:33	Al	M ED	T)						2	2019	: REG	JULA	R SE	ASON
OPPON	IENT																							
		FIRS	T DC	WN		OFF	ENSE		NET	PAS	412	IG				NET	RUSH	IING		PEN		FUME	BLES	
	OPPONENT	Т	R	Р	PN	АТ	YDS	AVG	Α	С	1	YDS	TD	SK	YDS	АТ		AVG	TD	NO	YD	NO		ТОР
9/8	at Minnesota	18	10	4	4	49	269	5.50	10	8	0	97	1	1	1	38	172	4.50	3	11	100	2	0	29:47
9/15	Philadelphia	18	5	11	2	72	286	4.00	48	28	2	237	1	3	18	21	49	2.30	1	7	60	1	1	32:54
9/22	at Indianapolis	29	7	15	7	62	379	6.10	37	28	0	300	2	1	10	24	79	3.30	1	4	39	0	0	31:23
9/29	Tennessee	22	8	10	4	61	365	6.00	27	18	0	227	3	0	0	34	138	4.10	0	5	77	3	0	29:19
10/6	at Houston	31	11	18	2	67	592	8.80	33	28	0	426	5	0	0	34	166	4.90	1	9	89	5	1	31:00
10/13	at Arizona	24	6	16	2	66	442	6.70	37	27	0	340	3	0	0	29	102	3.50	1	8	57	0	0	27:13
10/20	L.A. Rams	23	9	13	1	74	381	5.10	38	23	0	291	2	0	0	36	90	2.50	1	5	24	0	0	37:09
10/27	Seattle	18	9	9	0	55	322	5.90	20	14	0	171	2	2	11	33	151	4.60	1	9	60	0	0	29:13
11/10	at New Orleans	18	4	13	1	63	310	4.90	46	33	0	258	0	6	46	11	52	4.70	0	12	90	0	0	26:14
11/17	at Carolina	17	2	15	0	70	347	5.00	50	31	4	270	0	5	55	15	77	5.10	0	8	68	0	0	28:34
11/24	Tampa Bay	20	7	13	0	62	446	7.20	28	18	2	313	3	0	0	34	133	3.90	1	8	51	0	0	28:22
11/28	New Orleans	14	4	10	0	49	279	5.70	31	18	0	184	1	0	0	18	95	5.30	1	9	121	0	0	24:23
12/8	Carolina	27	8	18	1	68	345	5.10	41	28	2	245	1	5	48	22	100	4.50	1	7	44	3	2	28:16
12/15	at San Francisco	20	8	10	2	62	313	5.00	34	22	0	193	1	1	7	27	120	4.40	1	7	67	4	2	30:48
12/22	Jacksonville	17	5	9	3	59	288	4.90	32	14	0	173	1	3	15	24	115	4.80	0	6	36	1	1	26:53
12/29	at Tampa Bay	14	5	8	1	46	329	7.20	24	13	2	193	2	1	8	21	136	6.50	0	12	97	3	1	23:45
	2019 TOTALS	330	108	192	30	985	5,693	5.82	536	351	12	3,918	28	28	219	421	1.775	4.31	13	127	1.080	22	8	

INDIVIDUAL GXG STATS: PASSING

				201	IO DECLII AD CE	ACON INDI	VIDUAL CAM	F DV CAA4	CTATC					
DACCINI				20	19 REGULAR SE	ASON INDI								
PASSING	<u>i</u>							MATT RYAI						
DATE	OPP.	ATT	CMP 33	YDS 304	CMP% 71.7%	Y/A	Y/C	TD 2	TD% 4.3%	INT 2	INT% 4.3%	LG 23	SK/YD	RATE 85.8
09/08	at Minnesota	46	27	304	62.8%	7.4	9.2	3	7.0%	3	7.0%	23 54t	4/32 1/10	79.6
09/15	Philadelphia	34	29	304	85.3%	8.9	10.5	3	8.8%	1	2.9%	34	0/0	121.1
09/22	at Indianapolis	53	35	304	66.0%	7.5	11.3	0	0.0%	0	0.0%	28	5/33	88.3
09/29 10/06	Tennessee at Houston	46	35	397	69.6%	7.5	10.3	3	6.5%	1	2.2%	28 29t	2/14	102.6
10/06	at Houston at Arizona	36	30	356	83.3%	9.9	11.9	4	11 1%	0	0.0%	30	2/14	144.9
10/13	L.A. Rams	27	16	159	59.3%	5.9	9.9	0	0.0%	1	3.7%	39	5/38	60.6
10/20	Seattle	21	10	139	39.370	3.9	9.9	INACTIVE	0.0%	'	3.770	39	3/30	60.6
11/10	at New Orleans	35	20	182	57.1%	5.2	9.1	2	5.7%	1	2.9%	54	1/8	78.5
11/17	at Carolina	31	21	311	67.7%	10.0	14.8	1	3.2%	0	0.0%	48	3/19	111.1
11/24	Tampa Bav	46	23	271	50.0%	5.9	11.8	0	0.0%	1	2.2%	53	6/46	59.2
11/24	New Orleans	50	35	312	70.0%	6.2	8.9	2	4.0%	2	4.0%	23	9/53	83.1
12/08	Carolina Carolina	34	20	313	58.8%	9.2	15.7	2	5.9%	0	0.0%	93t	1/11	109.1
12/15	at San Francisco	39	25	210	64.1%	5.4	8.4	2	5.1%	0	0.0%	28	2/9	95.0
12/15	lacksonville	45	32	384	71.1%	8.5	12.0	1	2.2%	2	4.4%	32	1/1	85.8
	at Tampa Bay	51	30	313	58.8%	6.1	10.4	1	2.2%	0	0.0%	35t	6/27	83.2
12/29	TOTALS	616	408	4,466	66.2%	7.3	10.4	26	4.2%	14	2.3%	93t	48/316	92.1
	TOTALS	010	408	4,400	00.2%	7.3	10.9	20	4.270	144	2.370	731	46/316	72.1
PASSING	±.							ATT CCHAI	ID					
DATE	ODD	ATT	CNAD	VDs	CNAP9/	V/A	<u>M</u>	ATT SCHAL	<u>JB</u>	INIT	INITO	IC	SK/YD	RATE
09/08	at Minnesota	AII	CIVIP	102	CMP%	Y/A	DIDAY	T PLAY (NON-I	I D%	IIN I	114 1 %	LG	2K/1D	KATE
09/08	Philadelphia							T PLAY (NON-I						
09/13	at Indianapolis							T PLAY (NON-I						
09/22	Tennessee							T PLAY (NON-I						
10/06	at Houston							T PLAY (NON-I						
10/08	at Arizona	0	0	0	0.0%	0.0	0.0	0	0.0%	0	0.0%	-	0/0	0.0
10/13	L.A. Rams	6	- 6	65	100.0%	10.8	10.8	1	16.7%	0	0.0%	19	0/0	151.4
10/27	Seattle	52	39	460	75.0%	8.8	11.8	1	1.9%	1	1.9%	35	2/19	99.8
11/10	at New Orleans			400	75.070	0.0		T PLAY (NON-I			1.570		2/17	77.0
11/17	at Carolina	0	0	0	0.0%	0.0	0.0	0	0.0%	0	0.0%		0/0	0.0
11/24	Tampa Bay	9	5	55	55.6%	6.1	11.0	1	11.1%	0	0.0%	21t	0/0	110.9
11/28	New Orleans							T PLAY (NON-I					-,-	
12/08	Carolina	0	0	0	0.0%	0.0	0.0	0	0.0%	0	0.0%	-	0/0	0.0
12/15	at San Francisco				0.070	0.0		T PLAY (NON-I			0.070			0.0
12/22	Jacksonville							T PLAY (NON-I						
12/29	at Tampa Bay							T PLAY (NON-I						
,	TOTALS	67	50	580	74.6%	8.7	11.6	3	4.5%	1	1.5%	35	2/19	109.0
PASSING	:						K	ENJON BAR	NER					
DATE	OPP.	ATT	CMP	YDS	CMP%	Y/A	Y/C	TD	TD%	INT	INT%	LG	SK/YD	RATE
09/08	at Minnesota	0	0	0	0.0%	0.0	0.0	0	0.0%	0	0.0%		0/0	0.0
09/15	Philadelphia	0	0	0	0.0%	0.0	0.0	0	0.0%	0	0.0%		0/0	0.0
09/22	at Indianapolis	0	0	0	0.0%	0.0	0.0	0	0.0%	0	0.0%		0/0	0.0
09/29	Tennessee							INACTIVE						
10/06	at Houston							INACTIVE						
10/13	at Arizona	0	0	0	0.0%	0.0	0.0	0	0.0%	0	0.0%		0/0	0.0
10/20	L.A. Rams	0	0	0	0.0%	0.0	0.0	0	0.0%	0	0.0%		0/0	0.0
10/27	Seattle	0	0	0	0.0%	0.0	0.0	0	0.0%	0	0.0%		0/0	0.0
11/10 11/17	at New Orleans at Carolina	0	0	0	0.0%	3.0	3.0	0	0.0%	0	0.0%	3	0/0	79.2
11/24	at Carolina Tampa Bav	0	0	0	0.0%	0.0	0.0	0	0.0%	0	0.0%		0/0	0.0
11/28	New Orleans	0	0	0	0.0%	0.0	0.0	0	0.0%	0	0.0%	-	0/0	0.0
12/08	Carolina	0	0	0	0.0%	0.0	0.0	0	0.0%	0	0.0%		0/0	0.0
H		-												

0.0

0.0

0.0

0/0

0

100.0%

0 0 0 0.0% 0.0 0.0 0 0.0% 0 0.0%

12/15

12/22

12/29

at San Francisco

Jacksonville

at Tampa Bay

0

0

0

INDIVIDUAL GXG STATS: PASSING

PASSING	<u>3:</u>					MATT SIMMS				
DATE	OPP.									
09/08	at Minnesota					DID NOT PLAY				
09/15	Philadelphia					INJURED RESERVE				
09/22	at Indianapolis					INJURED RESERVE				
09/29	Tennessee					INJURED RESERVE				
10/06	at Houston					INJURED RESERVE				
10/13	at Arizona					INJURED RESERVE				
10/20	L.A. Rams					INJURED RESERVE				
10/27	Seattle					INJURED RESERVE				
11/10	at New Orleans					INJURED RESERVE				
11/17	at Carolina					INJURED RESERVE				
11/24	Tampa Bay					INJURED RESERVE				
11/28	New Orleans					INJURED RESERVE				
12/08	Carolina					INJURED RESERVE				
12/15	at San Francisco					INJURED RESERVE				
12/22	Jacksonville			, and the second		INJURED RESERVE				
12/29	at Tampa Bay					INJURED RESERVE				
	TOTALS		0.0%	0.0	0.0		0.0%	0.0%	0/0	0.0

PASSING	<u>i:</u>							KURT BENKERT	<u> </u>				
	OPP.	ATT											
09/08	at Minnesota							INJURED RESERVE					
09/15	Philadelphia							INJURED RESERVE					
09/22	at Indianapolis							INJURED RESERVE					
09/29	Tennessee							INJURED RESERVE					
10/06	at Houston							INJURED RESERVE					
10/13	at Arizona							INJURED RESERVE					
10/20	L.A. Rams							INJURED RESERVE					
10/27	Seattle							INJURED RESERVE					
11/10	at New Orleans							INJURED RESERVE					
11/17	at Carolina							INJURED RESERVE					
11/24	Tampa Bay							INJURED RESERVE					
11/28	New Orleans							INJURED RESERVE					
12/08	Carolina							INJURED RESERVE					
12/15	at San Francisco							INJURED RESERVE					
12/22	Jacksonville							INJURED RESERVE					
12/29	at Tampa Bay							INJURED RESERVE					
	TOTALS	0	0	0	0.0%	0.0	0.0	0	0.0%	0	0.0%	 0/0	0.0

PASSING:						DANNY ETLING	i			
		ATT								
09/08	at Minnesota					PRACTICE SQUAD				
09/15	Philadelphia					PRACTICE SQUAD				
09/22	at Indianapolis					PRACTICE SQUAD				
09/29	Tennessee					PRACTICE SQUAD				
10/06	at Houston					PRACTICE SQUAD				
10/13	at Arizona					PRACTICE SQUAD				
10/20	L.A. Rams					PRACTICE SQUAD				
10/27	Seattle				DIE	NOT PLAY (NON-INJ	JRY)			
11/10	at New Orleans					PRACTICE SQUAD				
11/17	at Carolina					PRACTICE SQUAD				
11/24	Tampa Bay					PRACTICE SQUAD				
11/28	New Orleans					PRACTICE SQUAD				
12/08	Carolina					PRACTICE SQUAD				
12/15	at San Francisco					PRACTICE SQUAD				
12/22	Jacksonville					PRACTICE SQUAD				
12/29	at Tampa Bay					PRACTICE SQUAD				
	TOTALS			0.0%			0.0%	0.0%	0/0	

INDIVIDUAL GXG STATS: RECEIVING

					2019 REG	ULAR SEAS	ON INDIVI	DUAL GAN	IE-BY-GAM	E STATS						
RECEIVI	NG:		į	ULIO JONE	<u>s</u>			<u>c</u>	ALVIN RIDL	EY			<u>AL</u>	STIN HOOF	PER	
		NO.					NO.				TD					
09/08	at Minnesota	6	31	5.2	10	1	4	64	16.0	20t	1	9	77	8.6	16	0
09/15	Philadelphia	5	106	21.2	54t	2	8	105	13.1	34t	1	4	34	8.5	14	0
09/22	at Indianapolis	8	128	16.0	34	1	1	6	6.0	6	0	6	66	11.0	20	2
09/29	Tennessee	4	52	13.0	20	0	3	32	10.7	21	0	9	130	14.4	28	0
10/06	at Houston	3	42	14.0	20	0	5	88	17.6	29t	1	6	56	9.3	18	0
10/13	at Arizona	8	108	13.5	22	0	4	48	12.0	23	1	8	117	14.6	30	1
10/20	L.A. Rams	6	93	15.5	39	0	4	30	7.5	14	0	4	46	11.5	19	1
10/27	Seattle	10	152	15.2	25	0	4	70	17.5	30	0	6	65	10.8	35	1
11/10	at New Orleans	3	79	26.3	54	0	3	28	9.3	15	0	4	17	4.3	9	1
11/17	at Carolina	6	91	15.2	48	0	8	143	17.9	36	1			INACTIVE		
11/24	Tampa Bay	5	68	13.6	31	0	6	85	14.2	21t	1			INACTIVE		
11/28	New Orleans			INACTIVE			8	91	11.4	18	0			INACTIVE		
12/08	Carolina	5	66	13.2	38	0	5	76	15.2	18	1	2	32	16.0	18	0
12/15	at San Francisco	13	134	10.3	28	2			INJURED RESERV	E		3	20	6.7	9	0
12/22	Jacksonville	10	166	16.6	32	0			INJURED RESERV	E		7	82	11.7	31	0
12/29	at Tampa Bay	7	78	11.1	29	0			INJURED RESERV	E		7	45	6.4	12	0
TOTALS		99	1,394	14.1	54t		63	866	13.7	36		75	787	10.5	35	

RECEIV	NG:		RI	USSELL GA	<u>GE</u>			DEV	ONTA FREE	MAN			<u>MC</u>	HAMED SA	<u>INU</u>	
		NO.					NO.					NO.				
09/08	at Minnesota	1	13	13.0	13	0	3	12	4.0	7	0	5	57	11.4	23	0
09/15	Philadelphia	0	0	0.0		0	3	42	14.0	28	0	4	16	4.0	7	0
09/22	at Indianapolis	0	0	0.0		0	3	7	2.3	7	0	6	75	12.5	16	0
09/29	Tennessee	0	0	0.0		0	8	72	9.0	22	0	9	91	10.1	28	0
10/06	at Houston	1	12	12.0	12	0	5	40	8.0	9t	1	5	42	8.4	14t	1
10/13	at Arizona	1	6	6.0	6	0	3	30	10.0	12t	2	3	29	9.7	15	0
10/20	L.A. Rams	1	13	13.0	13	0	2	6	3.0	4	0	1	3	3.0	3	0
10/27	Seattle	7	58	8.3	17	0	8	63	7.9	13	0			DID NOT PLAY		
11/10	at New Orleans	4	23	5.8	9	0	3	10	3.3	7	0			Patriots		
11/17	at Carolina	2	32	16.0	18	0			INACTIVE					Patriots		
11/24	Tampa Bay	8	76	9.5	19	0			INACTIVE					Patriots		
11/28	New Orleans	5	52	10.4	14	1	4	13	3.3	7	0			Patriots		
12/08	Carolina	2	17	8.5	14	0	4	10	2.5	11	0			Patriots		
12/15	at San Francisco	5	27	5.4	11	0	2	16	8.0	13	0			Patriots		
12/22	Jacksonville	5	49	9.8	17	0	9	74	8.2	16	1			Patriots		
12/29	at Tampa Bay	7	68	9.7	13	0	2	15	7.5	11	0			Patriots		
TOTALS		49	446	9.1	19	1	59	410	6.9	28	4	33	313	9.5	28	1

RECEIV	NG:		īī	JSTIN HARE	<u>Y</u>			JAE	DEN GRAH	AM			OLAN	IIDE ZACCI	<u>IEAUS</u>	
		NO.					NO.									
09/08	at Minnesota	4	41	10.3	23	0	0	0	0.0		0		-	ON INACTIVE LIS	T	
09/15	Philadelphia	0	0	0.0		0	0	0	0.0		0			INACTIVE		
09/22	at Indianapolis	1	6	6.0	6	0	0	0	0.0		0			INACTIVE		
09/29	Tennessee	0	0	0.0		0	0	0	0.0		0			INACTIVE		
10/06	at Houston	1	5	5.0	5	0	0	0	0.0		0			INACTIVE		
10/13	at Arizona	0	0	0.0		0	1	21	21.0	21	0	0	0	0.0		0
0/20	L.A. Rams	2	19	9.5	15	0	0	0	0.0		0			INACTIVE		
10/27	Seattle	2	23	11.5	15	0	1	11	11.0	11	0	0	0	0.0		0
11/10	at New Orleans	0	0	0.0		0	0	0	0.0		0	0	0	0.0		0
11/17	at Carolina	2	14	7.0	13	0	2	23	11.5	12	0	0	0	0.0		0
1/24	Tampa Bay	0	0	0.0		0	1	53	53.0	53	0	0	0	0.0		0
11/28	New Orleans	3	28	9.3	13	0	4	41	10.3	23	1	0	0	0.0		0
2/08	Carolina	1	19	19.0	19	0	0	0	0.0		0	1	93	93.0	93t	1
12/15	at San Francisco	0	0	0.0		0	0	0	0.0		0	0	0	0.0		0
12/22	Jacksonville	0	0	0.0		0	0	0	0.0		0	0	0	0.0		0
2/29	at Tampa Bay	3	40	13.3	21	0	0	0	0.0		0	2	22	11.0	11	0
TOTALS	;	19	195	10.3	23	0	9	149	16.6	53	1	3	115	38.3	93t	1

INDIVIDUAL GXG STATS: RECEIVING

RECEIVING:		<u>C</u>	IRISTIAN BL	AKE				ITO SMITH					BRIAN HILL		
DATE OPP.	NO.					NO.					NO.				
09/08 at Minnesota			PRACTICE SQUA	D		1	9	9.0	9	0			INACTIVE		
09/15 Philadelphia			PRACTICE SQUA	D		2	13	6.5	8	0			INACTIVE		
09/22 at Indianapolis			PRACTICE SQUA	D		0	0	0.0		0			INACTIVE		
09/29 Tennessee			PRACTICE SQUA	D		2	20	10.0	11	0	0	0	0.0		0
10/06 at Houston			PRACTICE SQUA	D		6	45	7.5	10	0	0	0	0.0		0
10/13 at Arizona			PRACTICE SQUA	D		0	0	0.0		0			INACTIVE		
10/20 L.A. Rams			PRACTICE SQUA	D		0	0	0.0		0	2	14	7.0	12	0
10/27 Seattle	0	0	0.0		0			INACTIVE			0	0	0.0		0
11/10 at New Orleans	2	15	7.5	11	0			INJURED RESERV	E		1	10	10.0	10t	1
11/17 at Carolina	1	3	3.0	3	0			INJURED RESERV	E		1	8	8.0	8	0
11/24 Tampa Bay	2	16	8.0	9	0			INJURED RESERV	E		3	13	4.3	7	0
11/28 New Orleans	6	57	9.5	13	0			INJURED RESERV	E		3	24	8.0	12	0
12/08 Carolina	0	0	0.0		0			INJURED RESERV	E		0	0	0.0		0
12/15 at San Francisco	0	0	0.0		0			INJURED RESERV	E		0	0	0.0		0
12/22 Jacksonville	0	0	0.0		0			INJURED RESERV	E		0	0	0.0		0
12/29 at Tampa Bay	0	0	0.0		0			INJURED RESERV	E		0	0	0.0		0
TOTALS	11	91	8.3	13	0	11	87	7.9	11	0	10	69	6.9	12	1

RECEIV	NG:		<u> </u>	JKE STOCK	ER			<u>r</u>	SAMBRAII	LO			KE	NJON BARN	IER	
		NO.					NO.					NO.				
09/08	at Minnesota	0	0	0.0		0	0	0	0.0		0	0	0	0.0		0
09/15	Philadelphia	1	4	4.0	4	0	0	0	0.0		0	0	0	0.0		0
09/22	at Indianapolis	3	12	4.0	5	0	0	0	0.0		0	1	4	4.0	4	0
09/29	Tennessee	0	0	0.0		0	0	0	0.0		0			INACTIVE		
10/06	at Houston	0	0	0.0		0	0	0	0.0		0			INACTIVE		
10/13	at Arizona	1	0	0.0		0	0	0	0.0		0	0	0	0.0		0
10/20	L.A. Rams	0	0	0.0		0		DID NO	OT PLAY (NON-II	NJURY)		0	0	0.0		0
10/27	Seattle	1	18	18.0	18	0	0	0	0.0		0	0	0	0.0		0
11/10	at New Orleans	0	0	0.0		0	0	0	0.0		0	0	0	0.0		0
11/17	at Carolina	0	0	0.0		0	0	0	0.0		0	0	0	0.0		0
11/24	Tampa Bay	0	0	0.0		0	0	0	0.0		0	2	8	4.0	5	0
11/28	New Orleans			INACTIVE			0	0	0.0		0	2	6	3.0	13	0
12/08	Carolina	0	0	0.0		0			INACTIVE			0	0	0.0		0
12/15	at San Francisco	1	9	9.0	9	0			INACTIVE			1	4	4.0	4	0
12/22	Jacksonville	0	0	0.0		0	0	0	0.0		0	0	0	0.0		0
12/29	at Tampa Bay	1	10	10.0	10	0	1	35	35.0	35t	1	0	0	0.0		0
TOTALS		8	53	6.6	18	0	1	35	35.0	35t	1	6	22	3.7	13	0

RECEIVI	NG:		ķ	EITH SMITI	1			Q.F	DREE OLLIS	<u>on</u>			<u>K</u>	LEB MCGA	<u>RY</u>	
		NO.					NO.					NO.				
09/08	at Minnesota	0	0	0.0		0			ON INACTIVE LIS	т		0	0	0.0		0
09/15	Philadelphia	0	0	0.0		0			INACTIVE			0	0	0.0		0
09/22	at Indianapolis	0	0	0.0		0			INACTIVE			0	0	0.0		0
09/29	Tennessee	0	0	0.0		0			INACTIVE			0	0	0.0		0
10/06	at Houston	0	0	0.0		0			INACTIVE			0	0	0.0		0
10/13	at Arizona	0	0	0.0		0			INACTIVE			1	-3	-3.0	-3	0
10/20	L.A. Rams	0	0	0.0		0			INACTIVE			0	0	0.0		0
10/27	Seattle	0	0	0.0		0			INACTIVE			0	0	0.0		0
11/10	at New Orleans	0	0	0.0		0	0	0	0.0		0	0	0	0.0		0
11/17	at Carolina	0	0	0.0		0	0	0	0.0		0	0	0	0.0		0
11/24	Tampa Bay	0	0	0.0		0	1	7	7.0	7	0	0	0	0.0		0
11/28	New Orleans	0	0	0.0		0	0	0	0.0		0	0	0	0.0		0
12/08	Carolina	0	0	0.0		0	0	0	0.0		0	0	0	0.0		0
12/15	at San Francisco	0	0	0.0		0	0	0	0.0		0	0	0	0.0		0
12/22	Jacksonville	1	13	13.0	13	0	0	0	0.0		0	0	0	0.0		0
12/29	at Tampa Bay	0	0	0.0		0	0	0	0.0		0	0	0	0.0		0
TOTALS		1	13	13.0	13	0	1	7	7.0	7	0	1	-3	-3.0	-3	0

INDIVIDUAL GXG STATS: RUSHING

					2019 REG	ULAR SEAS	ON INDIVI	DUAL GAN	IE-BY-GAME	STATS						
RUSHIN	<u>G:</u>		DEV	ONTA FREE	MAN				BRIAN HILL				!	MATT RYAN	4	
DATE		NO.					NO.									TD
09/08	at Minnesota	8	19	2.4	5	0			INACTIVE			2	24	12.0	12	0
09/15	Philadelphia	11	22	2.0	9	0			INACTIVE			2	3	1.5	4	0
09/22	at Indianapolis	16	88	5.5	28	0			INACTIVE			2	3	1.5	4	0
09/29	Tennessee	12	28	2.3	8	0	0	0	0.0		0	2	18	9.0	12	0
10/06	at Houston	11	30	2.7	21	0	0	0	0.0		0	3	7	2.3	7	1
10/13	at Arizona	19	88	4.6	15	0			INACTIVE			2	7	3.5	6	0
10/20	L.A. Rams	7	19	2.7	9	0	5	11	2.2	5	0	1	2	2.0	2	0
10/27	Seattle	13	39	3.0	12	0	3	29	9.7	23t	1			INACTIVE		
11/10	at New Orleans	10	38	3.8	12	0	20	61	3.1	15	0	2	13	6.5	8	0
11/17	at Carolina			INACTIVE			15	30	2.0	11	0	2	0	0.0	1	0
11/24	Tampa Bay			INACTIVE			9	14	1.6	5	0	1	8	8.0	8	0
11/28	New Orleans	17	51	3.0	6	0	4	13	3.3	8	0	3	21	7.0	9	0
12/08	Carolina	17	84	4.9	13t	1	9	62	6.9	27	1	1	8	8.0	8	0
12/15	at San Francisco	12	39	3.3	11	0	1	16	16.0	16	0	5	27	5.4	9	0
12/22	Jacksonville	13	53	4.1	17t	1	7	66	9.4	18	0	4	6	1.5	9	0
12/29	at Tampa Bay	18	58	3.2	12	0	5	21	4.2	9	0	2	0	0.0	1	0
TOTALS		184	656	3.6	28		78	323	4.1	27		34	147	4.3		

RUSHIN	<u>G:</u>			<u>ІТО ЅМІТН</u>				QA	DREE OLLIS	<u>ON</u>			<u>c</u>	ALVIN RIDL	<u>EY</u>	
		NO.					NO.					NO.				
09/08	at Minnesota	6	31	5.2	16	0			ON INACTIVE LIS	Т		0	0	0.0		0
09/15	Philadelphia	4	32	8.0	28	0			INACTIVE			0	0	0.0		0
09/22	at Indianapolis	1	0	0.0		0			INACTIVE			0	0	0.0		0
09/29	Tennessee	2	11	5.5	10	1			INACTIVE			0	0	0.0		0
10/06	at Houston	5	19	3.8	11	0			INACTIVE			0	0	0.0		0
10/13	at Arizona	3	6	2.0	3	0			INACTIVE			0	0	0.0		0
10/20	L.A. Rams	1	7	7.0	7	0			INACTIVE			0	0	0.0		0
10/27	Seattle			INACTIVE					INACTIVE			0	0	0.0		0
11/10	at New Orleans		1	NJURED RESERV	E		0	0	0.0		0	1	19	19.0	19	0
11/17	at Carolina		1	NJURED RESERV	E		4	11	2.8	3	1	0	0	0.0		0
11/24	Tampa Bay		ı	NJURED RESERV	Ε		8	20	2.5	6	1	1	15	15.0	15	0
11/28	New Orleans		ı	NJURED RESERV	Ε		0	0	0.0		0	0	0	0.0		0
12/08	Carolina		ı	NJURED RESERV	Ε		4	6	1.5	3	0	0	0	0.0		0
12/15	at San Francisco		ı	NJURED RESERV	Ε		1	1	1.0	1t	1			NJURED RESERV	E	
12/22	Jacksonville		ı	NJURED RESERV	E		1	3	3.0	3t	1		1	NJURED RESERV	E	
12/29	at Tampa Bay		1	NJURED RESERV	E		4	9	2.3	5	0		1	NJURED RESERV	E	
TOTALS		22	106	4.8	28	1	22	50	2.3	6	4	2	34	17.0	19	0

	ā															
RUSHIN			KE	NJON BARN	<u>IER</u>			<u>R</u> I	JSSELL GA	<u>SE</u>			ķ	EITH SMITI	<u> </u>	
DATE	OPP.	NO.	YDS	AVG	LG	TD	NO.	YDS	AVG	LG	TD	NO.	YDS	AVG	LG	TD
09/08	at Minnesota	0	0	0.0		0	1	-1	-1.0	-1	0	0	0	0.0		0
09/15	Philadelphia	0	0	0.0		0	0	0	0.0		0	0	0	0.0		0
09/22	at Indianapolis	0	0	0.0		0	0	0	0.0		0	0	0	0.0		0
09/29	Tennessee			INACTIVE			0	0	0.0		0	0	0	0.0		0
10/06	at Houston			INACTIVE			0	0	0.0		0	0	0	0.0		0
10/13	at Arizona	0	0	0.0		0	0	0	0.0		0	1	2	2.0	2	0
10/20	L.A. Rams	0	0	0.0		0	0	0	0.0		0	0	0	0.0		0
10/27	Seattle	1	1	1.0	1	0	0	0	0.0		0	0	0	0.0		0
11/10	at New Orleans	1	12	12.0	12	0	0	0	0.0		0	0	0	0.0		0
11/17	at Carolina	2	15	7.5	9	0	0	0	0.0		0	- 1	3	3.0	3	0
11/24	Tampa Bay	0	0	0.0		0	0	0	0.0		0	0	0	0.0		0
11/28	New Orleans	0	0	0.0		0	0	0	0.0		0	2	4	2.0	3	0
12/08	Carolina	0	0	0.0		0	0	0	0.0		0	0	0	0.0		0
12/15	at San Francisco	0	0	0.0		0	1	6	6.0	6	0	0	0	0.0		0
12/22	Jacksonville	0	0	0.0		0	2	7	3.5	4	0	0	0	0.0		0
12/29	at Tampa Bay	0	0	0.0		0	0	0	0.0		0	1	-1	-1.0	-1	0
TOTALS	;	4	28	7.0	12	0	4	12	3.0	6	0	5	8	1.6	3	0

INDIVIDUAL GXG STATS: RUSHING

RUSHIN	<u>G:</u>		WC	HAMED SA	NU			<u>M</u>	ATT SCHA	UB			į.	IULIO JONE	<u>s</u>	
DATE		NO.					NO.					NO.				
09/08	at Minnesota	0	0	0.0		0		DID NO	OT PLAY (NON-	NJURY)		0	0	0.0		0
09/15	Philadelphia	0	0	0.0		0		DID NO	OT PLAY (NON-I	NJURY)		0	0	0.0		0
09/22	at Indianapolis	1	2	2.0	2	0		DID NO	OT PLAY (NON-I	NJURY)		0	0	0.0		0
09/29	Tennessee	0	0	0.0		0		DID NO	OT PLAY (NON-I	NJURY)		1	1	1.0	1	0
10/06	at Houston	1	1	1.0	1	0		DID NO	OT PLAY (NON-I	NJURY)		0	0	0.0		0
10/13	at Arizona	0	0	0.0		0	0	0	0.0		0	0	0	0.0		0
10/20	L.A. Rams	0	0	0.0		0	1	-1	-1.0	-1	0	0	0	0.0		0
10/27	Seattle			DID NOT PLAY			0	0	0.0		0	0	0	0.0		0
11/10	at New Orleans			Patriots				DID NO	OT PLAY (NON-	NJURY)		0	0	0.0		0
11/17	at Carolina			Patriots			1	-1	-1.0	-1	0	1	-4	-4.0	-4	0
11/24	Tampa Bay			Patriots			0	0	0.0		0	0	0	0.0		0
11/28	New Orleans			Patriots				DID NO	OT PLAY (NON-	NJURY)				INACTIVE		
12/08	Carolina			Patriots			1	-1	-1.0	-1	0	0	0	0.0		0
12/15	at San Francisco			Patriots				DID NO	OT PLAY (NON-	NJURY)		0	0	0.0		0
12/22	Jacksonville			Patriots				DID NO	OT PLAY (NON-	NJURY)		0	0	0.0		0
12/29	at Tampa Bay			Patriots				DID NO	OT PLAY (NON-	NJURY)		0	0	0.0		0
TOTALS		2	3	1.5	2	0	3	-3	-1.0	-1	0	2	-3	-1.5	1	0

INDIVIDUAL GXG STATS: DEFENSIVE

							201	9 RE	GUL/	AR SE	ASO	NIN	DIVI	DUA	L DE	FENS	IVE	GAME-BY	/-GA	MES	TAT	S												
		Г			DE	10V'	IDRE CAI	ирві	ш								DE	ION JON	ES									RIC	ARDO AL	LEN				
																	TFL											TFL						
		S			TFL.		SK SKY				PR	PD	S		TK			SK SKY	INT			PR		S			TFL		SK SKY	INT			PR	
09/08	at Minnesota	6	2	8	0	0	0.0 0.0	0	0	0	0	0	4	0	4	0	0	0.0 0.0	0	0	0	0	0	3	0	3	0	0	0.0 0.0	0	0	0	0	0
09/15	Philadelphia	6	2	8	0	0	0.0 0.0	0	0	0	0	0	6	1	7	1	2	0.0 0.0	0	0	0	1	0	4	0	4	0	0	0.0 0.0	0	0	0	0	1
09/22	at Indianapolis	4	1	5	0	0	0.0 0.0	0	0	0	0	0	7	2	9	2	8	0.0 0.0	0	0	0	0	1	5	2	7	0	0	0.0 0.0	0	0	0	0	0
09/29	Tennessee	7	10	17	2	4	0.0 0.0	0	0	2	0	0	3	5	8	0	0	0.0 0.0	0	0	0	0	0	2	5	7	1	3	0.0 0.0	0	0	0	0	0
10/06	at Houston	8	2	10	1	15	0.0 0.0	0	0	0	0	0	6	5	11	0	0	0.0 0.0	0	0	0	0	0	5	3	8	0	0	0.0 0.0	0	0	0	0	0
10/13	at Arizona	8	1	9	0	0	0.0 0.0	0	0	0	0	0	5	1	6	1	2	0.0 0.0	0	0	0	0	0	2	3	5	0	0	0.0 0.0	0	0	0	0	0
10/20	L.A. Rams	3	3	6	0	0	0.0 0.0	0	0	0	0	0	8	3	11	3	4	0.0 0.0	0	0	0	0	0	4	0	4	0	0	0.0 0.0	0	0	0	0	1
10/27	Seattle	2	5	7	0	0	0.0 0.0	0	0	0	0	0	2	2	4	0	0	0.0 0.0	0	0	0	0	0	4	1	5	1	1	0.0 0.0	0	0	0	0	0
11/10	at New Orleans	4	2	6	1	9	1.0 9.0	0	0	0	1	0	2	3	5	0	0	0.0 0.0	0	0	0	0	0	3	2	5	0	0	0.0 0.0	0	0	0	0	0
11/17	at Carolina	5	7	12	0	0	0.0 0.0	1	0	0	0	1	4	4	8	0	0	0.0 0.0	0	0	0	0	0	4	2	6	0	0	0.0 0.0	1	0	0	0	3
11/24	Tampa Bay	2	6	8	0	0	0.0 0.0	1	0	0	0	1	5	4	9	1	3	0.0 0.0	0	0	0	1	0	3	6	9	1	2	0.0 0.0	0	0	0	0	1
11/28	New Orleans	1	2	3	0	0	0.0 0.0	0	0	0	0	1	7	2	9	0	0	0.0 0.0	0	0	0	1	1	3	2	5	0	0	0.0 0.0	0	0	0	0	0
12/08	Carolina	6	1	7	1	9	1.0 9.0	0	0	0	1	2	2	2	4	0	0	0.0 0.0	0	0	0	0	1	5	1	6	1	1	0.0 0.0	0	0	0	0	0
12/15	at San Francisco	7	4	11	0	0	0.0 0.0	0	1	1	0	0	3	6	9	0	0	0.0 0.0	0	0	0	1	0	1	1	2	0	0	0.0 0.0	0	0	0	0	0
12/22	Jacksonville	4	5	9	0	0	0.0 0.0	0	0	0	0	0	2	1	3	0	0	0.0 0.0	0	0	0	0	1	2	3	5	0	0	0.0 0.0	0	0	0	0	0
12/29	at Tampa Bay	2	1	3	1	1	0.0 0.0	0	0	0	0	0	2	1	3	0	0	0.0 0.0	1	1	0	0	1	3	0	3	0	0	0.0 0.0	1	0	0	0	2
TOTALS		75	54	129	6	38	2.0 18.0	2	1	3	2	5	68	42	110	8	19	0.0 0.0	ī	1	0	4	5	53	31	84	4	7	0.0 0.0	2	0	0	0	8

																																_	
						<u>IS</u>	AIAH OLIV	/ER								_ !	DAM	ONTAE K	AZE	E								GR/	DY JARF	ETT			
DATE		s			TFL		SK SKY	INT			PR		S			TFL		SK SKY	INT			PR					TFL		SK SKY	INT		FF	PR PD
09/08	at Minnesota	1	0	1	0	0	0.0 0.0	0	0	0	0	0	1	0	1	0	0	0.0 0.0	0	0	0	0	0	3	2	5	1	4	1.0 1.0	0	0	1	1 0
09/15	Philadelphia	3	2	5	0	0	0.0 0.0	0	0	0	0	2	3	3	6	0	0	0.0 0.0	0	0	0	0	0	3	2	5	1	8	1.0 8.0	0	0	0	2 0
09/22	at Indianapolis	6	1	7	0	0	0.0 0.0	0	0	0	0	2	4	2	6	0	0	0.0 0.0	0	0	0	0	0	2	0	2	2	5	0.0 0.0	0	0	0	0 0
09/29	Tennessee	2	0	2	0	0	0.0 0.0	0	0	0	0	0	1	0	1	0	0	0.0 0.0	0	0	0	0	0	1	6	7	0	0	0.0 0.0	0	0	0	1 0
10/06	at Houston	4	2	6	0	0	0.0 0.0	0	0	1	0	0	0	2	2	0	0	0.0 0.0	0	0	0	0	0	5	2	7	1	1	0.0 0.0	0	0	1	0 0
10/13	at Arizona	6	0	6	0	0	0.0 0.0	0	0	0	0	0	2	2	4	0	0	0.0 0.0	0	0	0	0	0	2	4	6	0	0	0.0 0.0	0	0	0	0 0
10/20	L.A. Rams	2	2	4	0	0	0.0 0.0	0	0	0	0	0	6	2	8	2	1	0.0 0.0	0	0	0	0	0	3	1	4	0	0	0.0 0.0	0	0	0	1 0
10/27	Seattle	1	0	1	0	0	0.0 0.0	0	0	0	0	2	5	0	5	0	0	0.0 0.0	0	0	0	0	0	3	5	8	1	9	1.0 9.0	0	0	0	2 0
11/10	at New Orleans	6	0	6	0	0	0.0 0.0	0	0	0	1	0	2	3	5	0	0	0.0 0.0	0	0	0	0	0	2	1	3	2	14	2.5 17.0	0	0	0	5 0
11/17	at Carolina	2	1	3	0	0	0.0 0.0	0	0	0	0	2	3	0	3	0	0	0.0 0.0	1	0	0	0	1	0	0	0	0	0	0.0 0.0	0	0	0	1 0
11/24	Tampa Bay	1	1	2	0	0	0.0 0.0	0	0	0	0	0	2	7	9	0	0	0.0 0.0	0	0	0	0	0	0	2	2	0	0	0.0 0.0	0	0	0	0 0
11/28	New Orleans	1	0	1	0	0	0.0 0.0	0	0	0	0	0	3	1	4	0	0	0.0 0.0	0	0	0	0	0	5	1	6	0	0	0.0 0.0	0	0	0	0 0
12/08	Carolina	3	0	3	0	0	0.0 0.0	0	0	0	0	0	1	1	2	0	0	0.0 0.0	2	0	0	0	2	4	0	4	1	1	0.0 0.0	0	0	0	0 0
12/15	at San Francisco	7	2	9	0	0	0.0 0.0	0	0	0	0	0	4	3	7	0	0	0.0 0.0	0	0	0	0	0	2	4	6	1	6	0.0 0.0	0	0	0	0 0
12/22	Jacksonville	2	1	3	0	0	0.0 0.0	0	0	0	0	2	1	0	1	0	0	0.0 0.0	0	0	0	0	0	2	1	3	1	6	1.0 6.0	0	0	0	2 0
12/29	at Tampa Bay	2	0	2	0	0	0.0 0.0	0	0	0	0	1	4	1	5	0	0	0.0 0.0	0	0	0	0	0	1	0	1	1	8	1.0 8.0	0	0	0	1 0
TOTALS		49	12	61	0	0	0.0 0.0	0	0	1	1	11	42	27	69	2	1	0.0 0.0	3	0	0	0	3	38	31	69	12	62	7.5 49.0	0	0	2	16 0

		L	_		<u>. E</u>	OYES	ADE OLU	OKL	IN		_	_	_			<u>k</u>	END	ALL SHEF	FIEL	₽	_	_	_	_			_	VIC	BEASLEY	JR.			
DATE		S			TFL		SK SKY	INT			PR		s			TFL		SK SKY	INT		FF			s			TFL		SK SKY	INT			
09/08	at Minnesota	3	1	4	0	0	0.0 0.0	0	0	0	0	0	0	0	0	0	0	0.0 0.0	0	0	0	0	0	2	1	3	0	0	0.0 0.0	0	0	0	0 0
09/15	Philadelphia	2	0	2	1	2	0.0 0.0	0	0	0	0	0	1	0	1	0	0	0.0 0.0	0	0	0	0	0	1	0	1	1	4	1.0 4.0	0	0	0	3 0
09/22	at Indianapolis	0	1	1	0	0	0.0 0.0	0	0	0	0	0	0	0	0	0	0	0.0 0.0	0	0	0	0	0	2	1	3	0	0	0.5 5.0	0	0	0	2 0
09/29	Tennessee	0	0	0	0	0	0.0 0.0	0	0	0	0	0	1	0	1	0	0	0.0 0.0	0	0	0	0	0	1	3	4	1	2	0.0 0.0	0	0	0	0 0
10/06	at Houston	0	0	0	0	0	0.0 0.0	0	0	0	0	0	4	0	4	0	0	0.0 0.0	0	0	0	0	0	0	0	0	0	0	0.0 0.0	0	0	0	0 0
10/13	at Arizona	1	-1	2	0	0	0.0 0.0	0	0	0	0	0	2	2	4	0	0	0.0 0.0	0	0	0	0	0	1	0	1	0	0	0.0 0.0	0	0	0	0 1
10/20	L.A. Rams	0	-1	1	0	0	0.0 0.0	0	0	0	0	0	2	2	4	0	0	0.0 0.0	0	0	0	0	0	2	0	2	0	0	0.0 0.0	0	0	0	0 0
10/27	Seattle	1	0	1	0	0	0.0 0.0	0	0	0	0	0	5	0	5	0	0	0.0 0.0	0	0	0	0	0	3	2	5	0	0	0.0 0.0	0	0	0	0 0
11/10	at New Orleans	7	1	8	0	0	0.0 0.0	0	0	0	0	0	4	1	5	0	0	0.0 0.0	0	0	0	0	1	3	1	4	1	7	1.5 10.0	0	0	0	2 0
11/17	at Carolina	1	6	7	0	0	0.0 0.0	0	0	0	0	0	0	4	4	0	0	0.0 0.0	0	0	0	0	0	2	0	2	1	13	1.0 13.0	0	0	0	1 1
11/24	Tampa Bay	1	4	5	0	0	0.0 0.0	0	0	0	0	0	3	1	4	0	0	0.0 0.0	0	0	0	0	0	1	0	1	0	0	0.0 0.0	0	0	0	0 0
11/28	New Orleans	3	0	3	0	0	0.0 0.0	0	0	0	0	0	1	2	3	0	0	0.0 0.0	0	0	0	0	1	0	2	2	0	0	0.0 0.0	0	0	0	0 0
12/08	Carolina	6	4	10	0	0	0.0 0.0	0	0	0	0	0	4	1	5	0	0	0.0 0.0	0	0	0	0	1	4	0	4	1	1	2.0 23.0	0	0	2	2 0
12/15	at San Francisco	1	2	3	0	0	0.0 0.0	0	0	0	0	0	1	0	1	0	0	0.0 0.0	0	0	0	0	0	3	2	5	1	7	1.0 7.0	0	0	0	1 0
12/22	Jacksonville	3	3	6	0	0	0.0 0.0	0	0	0	0	0	1	0	1	0	0	0.0 0.0	0	0	0	0	0	2	0	2	1	7	1.0 7.0	0	0	0	1 0
12/29	at Tampa Bay	3	0	3	1	1	0.0 0.0	0	0	1	0	0	1	0	1	0	0	0.0 0.0	0	0	0	0	0	1	2	3	1	3	0.0 0.0	0	0	0	0 0
TOTALS		32	24	56	2	3	0.0 0.0	0	0	1	0	0	30	13	43	0	0	0.0 0.0	0	0	0	0	3	28	14	42	8	44	8.0 69.0	0	0	2	12 2

INDIVIDUAL GXG STATS: DEFENSIVE

						TYE	LER DAV	ON									KEN	AL ISHM	IAEL								9	LIDI	WREH-W	ILSC	<u>N</u>			
DATE	OPP.	s	А	TK	TFL	TFLY	SK SKY	INT	FR	FF	PR	PD	s	А	TK	TFL	TFLY	SK SKY	INT	FR	FF	PR	PD	s	А	TK	TFL	TFLY	SK SKY	INT	FR	FF	PR I	PD
09/08	at Minnesota	3	3	6	1	2	0.0 0.0	0	0	0	0	0	0	0	0	0	0	0.0 0.0	0	0	0	0	0	0	0	0	0	0	0.0 0.0	0	0	0	0	0
09/15	Philadelphia	2	1	3	0	0	0.0 0.0	0	0	0	0	0	0	0	0	0	0	0.0 0.0	0	0	0	0	0	1	0	1	0	0	0.0 0.0	0	0	0	0	0
09/22	at Indianapolis	2	0	2	0	0	0.0 0.0	0	0	0	0	0	6	0	6	1	2	0.0 0.0	0	0	0	0	0	0	0	0	0	0	0.0 0.0	0	0	0	0	0
09/29	Tennessee	2	5	7	0	0	0.0 0.0	0	0	0	0	0	1	9	10	0	0	0.0 0.0	0	0	0	0	0	0	0	0	0	0	0.0 0.0	0	0	0	0	0
10/06	at Houston	2	4	6	0	0	0.0 0.0	0	0	0	0	0	2	4	6	0	0	0.0 0.0	0	0	0	0	0						INACTIVE					Т
10/13	at Arizona	2	0	2	0	0	0.0 0.0	0	0	0	0	0	5	1	6	0	0	0.0 0.0	0	0	0	0	0						INACTIVE					
10/20	L.A. Rams	2	3	5	1	3	0.0 0.0	0	0	0	0	0	6	1	7	1	2	0.0 0.0	0	0	0	0	0	8	0	8	0	0	0.0 0.0	0	0	0	0	0
10/27	Seattle	3	1	4	1	2	1.0 2.0	0	0	0	1	0	0	0	0	0	0	0.0 0.0	0	0	0	0	0	1	1	2	0	0	0.0 0.0	0	0	0	0	0
11/10	at New Orleans	1	0	1	0	0	0.0 0.0	0	0	0	0	0	1	0	1	0	0	0.0 0.0	0	0	0	0	0	3	1	4	0	0	0.0 0.0	0	0	0	0	0
11/17	at Carolina	1	3	4	1	0	0.0 0.0	0	0	0	0	0				•		INACTIVE						0	0	0	0	0	0.0 0.0	0	0	0	0	0
11/24	Tampa Bay	0	3	3	0	0	0.0 0.0	0	0	0	0	0						INACTIVE						0	0	0	0	0	0.0 0.0	0	0	0	0	0
11/28	New Orleans	0	1	1	0	0	0.0 0.0	0	0	0	0	0	0	0	0	0	0	0.0 0.0	0	0	0	0	0	0	0	0	0	0	0.0 0.0	0	0	0	0	0
12/08	Carolina	1	0	1	0	0	0.0 0.0	0	1	0	1	0	1	3	4	0	0	0.0 0.0	0	0	0	0	0	1	1	2	0	0	0.0 0.0	0	0	0	0	0
12/15	at San Francisco	2	1	3	0	0	0.0 0.0	0	0	0	0	0	1	0	1	0	0	0.0 0.0	0	0	1	0	0	2	0	2	0	0	0.0 0.0	0	0	0	0	4
12/22	Jacksonville	2	3	5	0	0	0.0 0.0	0	0	0	0	0	0	0	0	0	0	0.0 0.0	0	0	0	0	0	2	1	3	0	0	0.0 0.0	0	0	0	0	2
12/29	at Tampa Bay	1	1	2	0	0	0.0 0.0	0	0	0	0	0	0	0	0	0	0	0.0 0.0	0	0	0	0	0	2	0	2	0	0	0.0 0.0	0	0	0	0	1
TOTALS		26	29	55	4	7	1.0 2.0	0	1	0	2	0	23	18	41	2	4	0.0 0.0	0	0	1	0	0	20	4	24	0	0	0.0 0.0	0	0	0	0	7

						TAK	K MCKI	NLEY									AL	LEN BA	LEY									DESN	IOND TRU	JFAN	NT.			
								П											Т															
		s			TFL		SK SKY	IN			PR		S			TFL		SK SK	Y IN			PR		S			TFL		SK SKY	INT			PR	
09/08	at Minnesota	2	1	3	1	2	0.0 0.0	0	0	0	0	0	4	1	5	1	1	0.0 0.0	0 0	0	0	0	0	0	0	0	0	0	0.0 0.0	0	0	0	0	0
09/15	Philadelphia	2	0	2	1	1	0.0 0.0	0	0	0	2	0	1	0	1	0	0	0.0 0.0	0 0	0	0	0	0	0	0	0	0	0	0.0 0.0	2	0	0	0	3
09/22	at Indianapolis	0	1	1	0	0	0.5 5.0	0	0	0	1	0	1	1	2	0	0	0.0 0.0	0 0	0	0	1	0	1	0	1	0	0	0.0 0.0	0	0	0	0	0
09/29	Tennessee	2	1	3	1	1	0.0 0.0	0	0	0	1	0	1	1	2	1	1	0.0 0.0	0 0	0	0	0	0	0	1	1	0	0	0.0 0.0	0	0	0	0	0
10/06	at Houston	2	0	2	1	3	0.0 0.0	0	0	0	1	0	1	3	4	0	0	0.0 0.0	0	0	0	0	0	3	0	3	0	0	0.0 0.0	0	0	0	0	1
10/13	at Arizona	2	1	3	0	0	0.0 0.0	0	0	0	0	0	1	0	1	0	0	0.0 0.0	0	0	0	0	0				_		INACTIVE					
10/20	L.A. Rams	1	0	1	0	0	0.0 0.0	0	0	0	2	0	1	0	1	0	0	0.0 0.0	0	0	0	0	0						INACTIVE					
10/27	Seattle	1	2	3	0	0	0.0 0.0	0	0	0	1	0	0	2	2	0	0	0.0 0.0	0	0	0	0	0						INACTIVE					
11/10	at New Orleans	2	0	2	0	0	0.0 0.0	0	0	0	1	0	0	0	0	0	0	0.0 0.0	0 0	0	0	0	0						INACTIVE					
11/17	at Carolina	1	1	2	1	9	1.0 9.0	0	0	0	2	0	1	1	2	1	11	1.0 11.0	0 0	0	0	1	0	6	1	7	1	1	0.0 0.0	1	0	0	0	1
11/24	Tampa Bay	0	0	0	0	0	0.0 0.0	0	0	0	0	0	1	2	3	0	0	0.0 0.0	0 0	0	0	0	0	0	3	3	0	0	0.0 0.0	1	0	0	0	2
11/28	New Orleans	0	1	1	0	0	0.0 0.0	0	0	0	0	0	0	0	0	0	0	0.0 0.0	0 0	0	0	0	0	2	0	2	0	0	0.0 0.0	0	0	0	0	0
12/08	Carolina	3	2	5	2	16	2.0 16.0	0	0	0	2	0	1	0	1	1	12	0.0 0.0	0 0	0	0	0	0	1	0	1	0	0	0.0 0.0	0	0	0	0	0
12/15	at San Francisco	0	1	1	0	0	0.0 0.0	0	0	0	0	0				_		INACTIVE									_	D	NJURED RESER	VE				
12/22	Jacksonville															0	0	0.0 0.0	0 0	0	0	0	0					D	NJURED RESER	VE				
12/29	at Tampa Bay					IN.	JURED RESEA	RVE					0	1	1	0	0	0.0 0.0	0 0	0	0	0	0					D	NJURED RESER	!VE				
TOTALS		18	11	29	7	32	3.5 30.0	0 0	0	0	13	0	14	12	26	4	25	1.0 11.0	0 0	0	0	2	0	13	5	18	1	1	0.0 0.0	4	0	0	0	7

						ADRI	AN C	LAYE	ORN									<u>K</u>	ANU NE	<u>AL</u>								JAC	ОВ	TUIOTI-	MA	RINER			
DATE	OPP.	s	A	TK	TFI	. TFLY	SK	SKY	INT	FR	FF	PR	PD	s	A	TK	TFL	TFL Y	SK SKY	INT	FR	FF	PR	PD	s	A	TK	TFL	TFL Y	SK SK	Y	NT FR	: FF	PR	PD
09/08	at Minnesota	0	1	1	0	0	0.0	0.0	0	0	0	0	0	1	0	1	0	0	0.0 0.0	0	0	0	1	0				_		DID NOT PL	AY				
09/15	Philadelphia	1	0	1	1	6	1.0	6.0	0	0	0	2	0	8	1	9	0	0	0.0 0.0	0	0	0	0	0					PF	RACTICE SQ	UAD				
09/22	at Indianapolis	1	0	1	0	0	0.0	0.0	0	0	0	1	0	2	2	4	0	0	0.0 0.0	0	0	0	0	0					PF	RACTICE SQ	UAD			Т	
09/29	Tennessee	1	1	2	0	0	0.0	0.0	0	0	1	0	0					IN	JURED RESER	VE									PF	RACTICE SQ	UAD				
10/06	at Houston	3	0	3	0	0	0.0	0.0	0	0	1	0	0					IN	JURED RESER	VE									PF	RACTICE SQ	UAD				
10/13	at Arizona	0	1	1	0	0	0.0	0.0	0	0	0	0	0			Т		IN	JURED RESER	VE									PF	RACTICE SQ	UAD			П	
10/20	L.A. Rams	1	0	1	0	0	0.0	0.0	0	0	0	0	0					IN	JURED RESER	VE									PF	RACTICE SQ	UAD				
10/27	Seattle	1	1	2	0	0	0.0	0.0	0	0	0	0	0			Т		IN	JURED RESER	VE									PF	RACTICE SQ	UAD			Т	
11/10	at New Orleans	1	0	1	1	10	1.0	10.0	0	0	0	1	0					IN	JURED RESER	VE					0	0	0	0	0	0.0 0.0	0	0 0	0	0	0
11/17	at Carolina	2	1	3	2	22	2.0	22.0	0	0	0	3	0			П		IN	JURED RESER	VE					1	0	1	0	0	0.0 0.0	0	0 0	0	1	0
11/24	Tampa Bay	0	0	0	0	0	0.0	0.0	0	0	0	0	0					IN	JURED RESER	VE					2	1	3	0	0	0.0 0.0	0	0 0	0	0	0
11/28	New Orleans	0	1	1	0	0	0.0	0.0	0	0	0	0	0					IN	JURED RESER	VE					0	0	0	0	0	0.0 0.0	0	0 0	0	0	0
12/08	Carolina	0	0	0	0	0	0.0	0.0	0	0	0	0	0			Т		IN	JURED RESER	VE					0	0	0	0	0	0.0 0.0	0	0 0	0	0	0
12/15	at San Francisco	0	0	0	0	0	0.0	0.0	0	0	0	0	0					IN	JURED RESER	VE					1	3	4	0	0	0.0 0.0	0	0 0	0	0	0
12/22	Jacksonville	1	0	1	0	0	0.0	0.0	0	0	0	0	0			Т		IN	JURED RESER	VE					1	2	3	0	0	0.0 0.0	0	0 0	0	0	0
12/29	at Tampa Bay					О	N INACT	TIVE LIS	57									IN	JURED RESER	VE					3	0	3	1	1	0.0 0.0	0	0 0	1	0	0
TOTALS		12	6	18	4	38	4.0	38.0	0	0	2	7	0	11	3	14	0	0	0.0 0.0	0	0	0	1	0	8	6	14	1	1	0.0 0.0	0	0 0	1	1	0

INDIVIDUAL GXG STATS: DEFENSIVE

						JACI	CRAWF	ORD									JAN	MAL CAR	TER									JOR	DAN MI	LLE	2			
DATE					TFL		SK SKY	INT			PR	PD			TK			SK SKY	INT				PD			ΤK	TFL		SK SK	IN			PR	PD
09/08	at Minnesota	1	3	4	0	0	0.0 0.0	0	0	0	0	0					PR	ACTICE SQU	AD.									01	INACTIVE	LIST				
09/15	Philadelphia	0	1	1	0	0	0.0 0.0	0	0	0	0	0					PR	ACTICE SQU	4D										INACTIVE					
09/22	at Indianapolis	1	0	1	0	0	0.0 0.0	0	0	0	0	0					PR	ACTICE SQU	4D										INACTIVE					
09/29	Tennessee	0	1	1	0	0	0.0 0.0	0	0	0	1	0				DI	D NO	PLAY (NON-	INJUR	Y)									INACTIVE					
10/06	at Houston	0	1	1	0	0	0.0 0.0	0	0	0	0	0	0	0	0	0	0	0.0 0.0	0	0	0	0	0	0	0	0	0	0	0.0 0.0	0	0	0	0	0
10/13	at Arizona	1	0	1	0	0	0.0 0.0	0	0	0	0	0	0	0	0	0	0	0.0 0.0	0	0	0	0	0	0	0	0	0	0	0.0 0.0	0	0	0	0	0
10/20	L.A. Rams	0	4	4	0	0	0.0 0.0	0	0	0	0	0	3	0	3	0	0	0.0 0.0	0	0	0	0	1	1	0	1	0	0	0.0 0.0	0	0	0	0	0
10/27	Seattle	1	0	1	0	0	0.0 0.0	0	0	0	0	0	0	0	0	0	0	0.0 0.0	0	0	0	0	0	0	0	0	0	0	0.0 0.0	0	0	0	0	0
11/10	at New Orleans	0	0	0	0	0	0.0 0.0	0	0	0	0	1						INACTIVE						1	0	1	0	0	0.0 0.0	0	0	0	0	0
11/17	at Carolina	0	3	3	0	0	0.0 0.0	0	0	0	2	0	0	1	1	0	0	0.0 0.0	0	0	0	0	0	0	0	0	0	0	0.0 0.0	0	0	0	0	0
11/24	Tampa Bay	2	0	2	1	1	0.0 0.0	0	0	0	0	1	0	1	1	0	0	0.0 0.0	0	0	0	0	0	0	0	0	0	0	0.0 0.0	0	0	0	0	0
11/28	New Orleans	0	2	2	0	0	0.0 0.0	0	0	0	0	1	0	0	0	0	0	0.0 0.0	0	0	0	0	0	0	0	0	0	0	0.0 0.0	0	0	0	0	0
12/08	Carolina	0	1	1	0	0	0.0 0.0	0	0	0	1	0	1	1	2	0	0	0.0 0.0	0	0	0	0	0	1	1	2	0	0	0.0 0.0	0	0	0	0	0
12/15	at San Francisco	0	0	0	0	0	0.0 0.0	0	0	0	0	0	0	0	0	0	0	0.0 0.0	0	0	0	0	0	0	0	0	0	0	0.0 0.0	0	0	0	0	0
12/22	Jacksonville	0	1	1	0	0	0.5 1.0	0	0	0	1	0	1	0	1	0	0	0.0 0.0	0	0	0	0	0						INACTIVE					
12/29	at Tampa Bay	0	1	1	0	0	0.0 0.0	0	0	0	0	0	0	1	1	0	0	0.0 0.0	0	0	0	0	0					RESER	RVE/LEAGU	E SUS	Р.			
TOTALS			18	24			0.5 1.0											0.0 0.0											0.0 0.0	0				0

						JOH	N CON	IINS	KY					JOHNATHAN CYPRIEN D	EADRIN SENAT
DATE	OPP.	S	А	TK	TFL	TFLY	SK S	ΚΥ	INT	FR	FF	PR	PD	S A TK TFLTFLY SK SKY INT FR FF PR PD S A TK TFL Y	FL / SK SKY INT FR FF PR PD
09/08	at Minnesota	0	0	0	0	0	0.0	.0	0	0	0	0	0	NOT ON ROSTER	ON INACTIVE LIST
09/15	Philadelphia	1	0	1	0	0	0.0	.0	0	0	0	0	0	Eagles	INACTIVE
09/22	at Indianapolis	1	0	1	0	0	0.0	.0	0	0	0	0	0	Eagles	INACTIVE
09/29	Tennessee	0	3	3	0	0	0.0	.0	0	0	0	1	0	Eagles	INACTIVE
10/06	at Houston	0	0	0	0	0	0.0	.0	0	0	0	0	0	1 1 2 0 0 0.0 0.0 0 0 0 0	INACTIVE
10/13	at Arizona	0	0	0	0	0	0.0	.0	0	0	0	0	0	INJURED RESERVE	INACTIVE
10/20	L.A. Rams	0	1	1	0	0	0.0	.0	0	0	0	0	1	INJURED RESERVE	INACTIVE
10/27	Seattle	0	0	0	0	0	0.0	.0	0	0	0	0	0	INJURED RESERVE	INACTIVE
11/10	at New Orleans						INACTI	/E						INJURED RESERVE	INACTIVE
11/17	at Carolina						INACTI	/E						INJURED RESERVE	INACTIVE
11/24	Tampa Bay						INACTI	/E						INJURED RESERVE	INACTIVE
11/28	New Orleans						INACTI	/E						INJURED RESERVE	INACTIVE
12/08	Carolina						INACTI	/E						INJURED RESERVE	INACTIVE
12/15	at San Francisco						INACTI	/E						INJURED RESERVE 0 0 0 0	0.0 0.0 0 0 0 1 0
12/22	Jacksonville	0	1	1	0	0	0.5	.0	0	0	0	1	0	INJURED RESERVE	INACTIVE
12/29	at Tampa Bay	1	3	4	0	0	0.0	.0	0	0	0	0	1	INJURED RESERVE 0 0 0 0	0.0 0.0 0 0 0 0 0
TOTALS		3	8	11	0	0	0.5	.0	0	0	0	2	2	1 1 2 0 0 0.0 0.0 0 0 0 0 0 0 0 0	0.0 0.0 0 0 0 1 0

						JAN	MAR TAY	OR				
		S			TFL		SK SKY				PR	
09/08	at Minnesota					-	OID NOT PLAT					
09/15	Philadelphia						Seahawks					
09/22	at Indianapolis						Seahawks					
09/29	Tennessee						Seahawks					
10/06	at Houston						Seahawks					
10/13	at Arizona						Seahawks					
10/20	L.A. Rams						Seahawks					
10/27	Seattle						Seahawks					
11/10	at New Orleans						Seahawks					
11/17	at Carolina						Seahawks					
11/24	Tampa Bay						Seahawks					
11/28	New Orleans											
12/08	Carolina											
12/15	at San Francisco	0	0	0	0	0	0.0 0.0	0	0	0	0	0
12/22	Jacksonville	0	0	0	0	0	0.0 0.0	0	0	0	0	0
12/29	at Tampa Bay	0	1	1	0	0	0.0 0.0	0	0	0	0	0
TOTALS							0.0 0.0					

RECORDS & RESULTS

2020 ATLANTA FALCONS MEDIA GUIDE

REGIII AR TEAM

at N.O. (9/16/73) All Time Records Total Regular Season Games Played: Most Points, One Quarter: 33 vs. T.B., (2nd Qtr) (11/17/91) 832 Regular Season Record: Most Points, Each Quarter: 1st: 21 (Seven Times) Last vs. S.F. (12/18/16) 365-461-6 (53 seasons) 2nd: 33 Home: 213-202-2 Away: 3rd: 152-259-4 4th Playoff Games Played: Most Points, Both Teams, Game 23 (10 home, 11 away, 2 neutral) 90 Playoff Record: 9-13 (6-3 home, 3-8 away, 0-2 neutral) Most Games Won, Season: Most Points, Both Teams, By Quarter 16 (14 regular - 2 playoff) 1st: 13 (11 regular — 2 playoff) 2016 2nd 13 (all regular season) 3rd: 2012 13 (all regular season) 2010 12 (all regular season) 1980 Most Touchdowns, Season 12 (11 regular - 1 playoff) 2004 -2016 63 Best Winning Percentage, Overall Season: -1998 .842 (16-3) 1998 52 -1981 Most Touchdowns, Game Best Win. Per., Reg. Season: .875 (14-2) 1998 8, Two Times Last vs T.B. (9/18/14) L Playoff Berths: Most Touchdowns, Both Teams, Game 14 (1978, '80, '82, '91, '95, '98, '02, '04, '08, '10, '11, '12, '16, '17) 12 Atlanta (5) vs. Pitt. (7) (12/18/66) Most PATs, Season **Division Titles:** 6 1980, '98, '04, '10, '12, '16 56 -2016 Conference Championships: 51 -1998 -1981 51 2 1998 '16 Most PATs, Game Consecutives 8, Two Times Last vs T.B. (9/18/14) Most Consecutive Wins: Most Two-Point Conversions, Season 9 -1998 4 (4 for 4) -2005 -1980 Most FG's, Season Most Consecutive Home Wins: (39 att.) -2017 34 10 (2 in 1997, 8 in 1998) (37 att.) -2016 Most Consecutive Road Wins: 33 (38 att.) -2012 -1980 (40 att.) -1995 33 Attendance Most FG's Made, Game Home Season (10 games) 6 703.423 -1992 -2006 702 261 5 (11 times) 701.556 -2005 Most FG's Made, Both Teams Largest Attendance, Home Game 8 Atlanta (6) at N.O.(2) 73,761 (11/12/17 vs. Dal.) Most FG's Attempted, Game 72.866 (12/7/17 vs. N.O.) vs. Chi, (5 made) (10/12/08) 72.866 (12/31/17 vs. Car.) vs. Ari. (6 made) (10/1/06) Largest Attendance, Away Game Most FG's Attempted, Both Teams 86,436 (12/3/06 at Was., FedEx Field) 10 Atlanta (3) vs. Stl. (7) (12/11/66) Consecutive Sellouts, Home (Regular Season) Most Consecutive Games Scored In (2008-2015) 176 (2004-2015) Large Numbers First Downs Largest Margin of Victory Most First Downs, Season 55 (at N.O., 62-7) (9/16/73) 383 -2019 42 (vs T.B., 56-14) (9/18/14) 379 -2016 41 (at Car., 41-0) (11/24/02)359 -2015 Largest Margin of Losses Most First Downs, Game 59 at LA Rams, 0-59 (12/4/76) 35 vs. N.O.(OT) -1979 **Biggest Comebacks** 33 vs Ari-2010 vs. G.B. (11/27/83) Down 21-0, Won 47-41-OT Most First Downs, Both Teams at NYJ. (10/23/83) Down 21-0, Won 27-21 58, Twice Last ATL (28) vs N.O. (30) (OT) (9/18/14) 18 at Stl. (11/9/80) Down 24-6, Won 33-27 OT Most First Downs, Rushing, Season Longest Game Played 149 -1986 4:23 S.F. (10/6/85) 1/19 -1985 Shortest Game Played Most First Downs, Rushing, Game 2:16 at N.E. (9/24/72) Scoring 19 vs. N.O. (10/24/71) Most First Downs, Passing, Season Most Points, Season: 258 -2019 540 -2016 246 -2012 112 -1000 239 -2016 426 -1981

vs TR (11/17/91) 24 at N.O. (10/19/80) 31 at G.B. (9/13/81) Atlanta (33) vs. Pitt. (57)(12/18/66) Atlanta (47) at G.B. (41)(11/27/83) Atlanta (44) vs. Sea. (41)(12/30/07) 34 Atlanta (13) at LA Rai. (21)(11/30/75) 41 Atlanta (20) at N.O.(21)(9/2/79) 35 Atlanta (14) vs. Pitt. (21)(12/18/66) 43 Atlanta (28) vs. Car (15)(11/23/08) at N.O. (11/13/94) vs. Ari. (10/1/06) at T.B. (12/29/19) (11/13/94) Most First Downs, Passing, Game vs. Sea. (10/27/19) at Car (12/9/12) vs. Det.(11/5/95) Most First Downs, Penalty, Season

24

22

42

41

-2010

-2019

Most First Downs, Penalty, Game

Most Points, Game:

56

51

62 at N.O. (7) (9/16/73)

Most Points, First Half:

35 at S.F. (10/11/09)

Most Points, Second Half:

vs. T.B. (14) (9/18/14)

vs. Car. (23) (10/4/98)

REGULAR TEAM

vs. Ari (9/19/10) Atlanta (31) vs. S.F. (37) (10/6/85) Total Yards Best Completion Percentage, Season Most Net Yards Gained, Season 69.9 -2016 -2016 6,653 6.075 67.5 -2013 <u>-</u>2∩19 6.051 -2014 Most TD Passes, Season Most Yards Gained, Game 38 -2016 -1992 571 vs. Car., (90-R, 481-P)(10/2/16) 33 32 -2012 568 vs. N.O., (123-R, 445-P)(9/7/14) 563 vs. STL, (209-R, 354-P)(11/9/180) Most TD Passes, Game Most Yards Gained, Game, Both Teams 5 at T.B. (12/13/92) 1.092 Atlanta (447) at Pitt. (645)(11/10/02) Most TD Passes, Both Teams, Game 1.061 Atlanta (552) at N.O.(509)(9/2/79) 10 Atlanta (4) vs. S.F. (6) (10/14/90) Most Total Plays, Season Most Passes Had Intercepted, Season 1144 -1981 32 (501 att.) -1987 1097 -2010 (355 att.) -1974 1096 -2019 (600 att.) -1996 30 Rushing Fewest Passes, Intercepted, Season Most Yards Gained, Season 7 (534 att.) -2016 *2,939 -2006 (577 att.) -2010 10 (507 att.) -1983 2.672 -2004 *2 546 Fewest Times Passer Thrown For Loss, Season *NFL leader 17 (434 att.) -2008 Most Yards Gained, Game 23 (577 att.) -2010 vs. Det (9/7/08) 24 (530 att.) -2017 vs. T.B. (9/17/06) Fewest Sacks Per Play, Season 297 vs. LA Rams (10/1/72) 1 per 33.4 plays -2014 Most Yards Gained, Both Teams, Game 1 per 26.9 plays 1 per 25.5 plays -2008 476 Atlanta (169) vs. Was. (307) (11/3/85) Punting Most Rushing Attempts, Season Highest Punting Average, Season 582 -1977 578 46.7 -2016 560 -2008 46.4 -2015 Most Rushing Attempts, Game 45.9 -2012 58 at T.B. (11/27/77) Most Punts, Season 110 -1978 Most Rushing Att. Both Teams, Game Atlanta (43) at Oak. (62) (11/30/75) Most Punts, Game Best Rushing Average, Season vs. Was. (12/10/78) 12 5.5 -2006 **Punt Returns** -2004 Highest Punt Return Average, Season 4.8 -2005 14.3 -2003 Most TD's Rushing, Season 13.6 -2001 13.3 23 -2008 -2014 Most Punt Returns, Season 20 -2004 60 -1976 -2016 Most Punt Returns, Game Most TD's Rushing, Game 8 Three Times Last at Det. (11/12/00) vs. Car.(11/23/08) Most Yards Gained, Season at S.D. (10/21/73) 635 -1974 Passing -2003 613 Most Net Yards Passing, Season 536 -1980 4.714 -2019 Most Yards Gained, Game 4.944 -2016 139 vs. Dal. (11/11/01) 4.553 -2014 Most TD Returns, Season Most Net Yards Passing, Game 2 (1970, 1999) 503 vs. Car. (10/2/16) vs. N.O. (9/7/14) Most TD Returns, Game 448 vs. Sea. (10/27/19) 16 Times Last at Car. (11/17/19) **Kickoff Returns** Most Net Yds Passing, Both Teams, Game 807 Atlanta (365) vs. S.F. (442) (10/14/90) Highest Kickoff Return Average, Season Most Passing Attempts, Season 26.5 -2010 684 -2019 25.2 -1998 659 -2013 632 -2014 Most Kickoff Returns, Season Most Passing Attempts, Game 87 -1996 66 vs. Det. (37 comp.) (12/24/89) Most Yards Gained, Season at Arz. (34 comp.) (10/27/13) 1,890 -2000 at N.O. (40 comp.) (12/26/11) 61 1.825 -1006 Most Passing Att. Both Teams, Game 1.737 -1966 102 Atlanta (45) vs. S.F. (57) (10/6/85) Most Yards Gained, Game Most Passes Completed, Season 257 at Den. (9/10/00) 249 vs Pitt (9/27/93) 445 (659 att.) -2013 237 vs. Sea. (12/30/07) (615 att.) -2012 422 418 (632 att.) -2014 Most TD Returns, Season Most Passes Completed, Game -2000 40 at N.O. (61 att.) (12/26/11) Turnovers vs. Sea. (52 att.) (10/27/19) Most Fumbles Had, Season Most Passes Comp. Both Teams, Game

REGULAR TEAM

Most Fumbles Lost, Season

24 -1974

Most Fumbles Lost, Game

5 Three Times Last vs. N.O. (11/25/79)

Most Turnovers, Season

55 (24 Fum., 31 int.) -1974

Most Takeaways, Season

48 -1977

Biggest Turnover Differential, Season

23 (48 Takeaways, 25 Turnovers) -1977

(44 Takeaways, 24 Turnovers) -1998

Biggest Turnover Deficit, Season

-26 (29 Takeaways, 55 Turnovers) -1974

(27 Takeaways, 49 Turnovers) -1987

QB Sacks Made

Most Sacks, Season

55 -1997

48 -2004 47 -2002

47 -1978

Most Sack Yardage, Season

425 -1978 -1980 396

391 -1977 Most Sacks, Game

10 at N.O. (10/12/97)

Opp. Fumb<u>les</u>

Most Fumbles, Game

7 at Min. (12/21/08)

vs. Phi. (10/5/76)

Penalties

Most Penalties, Season

130 (1,083 yds.) -1978

Most Penalties, Game

17 at S.F. (11/5/78)

Fewest Penalties, Season

55 (415 yds.) (2012)*

*NFL Record

58 (598 yds.) -2010 63 (601 yds.) -1969

63 (659 yds.) -1968

Fewest Penalties, Game

1 18 Times Last at IND. (11/06/11)

Most Yards, Penalties, Game

153 vs. G.B., (16 penalties) (12/26/72)

Time of Possession

Largest Advantage, Game (Atlanta in regulation)

(45:15) Atl. at Oak. (14:45) (11/2/08) Atl. vs. LA Rams (16:39) (11/17/85)

(43:21) Atl. vs. S.F. (17:21) (12/19/82)

Interceptions

Most Interceptions, Season

26 -1980

26 -1977

Most Interceptions, Game 6 at N.O. (9/16/73)

6 vs. LA Rams. (10/1/72)

115 Mick Luckhurst (1981-87) Scoring Jay Feely (2001-04) Most Points Career: Most FG's Made, Season: Matt Bryant (2009-19) 906 Morten Andersen (1995-00, 2006-07) 558 Mick Luckhurst (1981-87) 436 Jay Feely (2001-04) 395 Norm Johnson (1991-94) Most Points, Season: 158 Matt Bryant (2016) 1/13 Matt Bryant (2012) Jay Feely (2002) 138 Matt Bryant (2017) 129 Jason Flam (2008) Most Points, Game: 24 Michael Turner vs. Car. (11/23/08) 24 T.J. Duckett vs. Oak. (12/12/04) 20 Norm Johnson at N.O. (11/13/94) Most Consecutive Games Scoring: 124 Morten Andersen (1995-WK 1, 2000, 2006 W2-W17, 2007 W 2-W 95 Matt Bryant (2009-WK 13, 2015) Most Touchdowns, Career: 63 Roddy White (2005-15) 61 Michael Turner (2008-12) 58 Julio Jones (2011-19) 57 Terance Mathis (1994-2001) 56 Andre Rison (1990-94) 48 Gerald Riggs (1982-88) Most Touchdowns, Season: 17 Michael Turner (2008) 16 Jamal Anderson (1998) 15 Andre Rison (1993) 14 Devonta Freeman (2015) Most Touchdowns, Game: 4 Michael Turner vs. Car. (11/23/08) T.I. Duckett vs. Oak. (12/12/04) Most Consecutive Games, TD Scored: Michael Turner (2009) T.J. Duckett (2003) Terance Mathis (1998) 6 Most Two-Point Conversions, Career: Terance Mathis (1994-2001) 6 Brian Finneran (2000-08) Most Two-Point Conversions, Season: Terance Mathis (1995) 3 Brian Finneran (2005) Terance Mathis (1994) Kicking Most PAT's Made, Career: 386 Matt Bryant (2009-19) 254 Morten Andersen (1995-2000, 2006-07) 213 Mick Luckhurst (1981-87) 1/13 Norm Johnson (1991-94) 142 Jay Feely (2001-04) Most PAT's Attempted, Career: 390 Matt Bryant (2009-19) 256 Morten Andersen (1995-2000, 2006-07) 216 Mick Luckhurst (1981-87) 144 Norm Johnson (1991-94) 144 Jay Feely (2001-04) Most PAT's Made, Season: 56 Matt Bryant (2016) 51 Morten Andersen (1998) 51 Mick Luckhurst (1981) Most PAT's Attempted, Season: 57 Matt Bryant (2016) Morten Andersen (1998) 52 Mick Luckhurst (1981) 51 Most PAT's Made, Game: 8 (Twice) Last, Matt Bryant vs T.B. (9/18/14) Most PAT's Attempted, Game: 8 (Twice) Last, Matt Bryant vs T.B. (9/18/14) Most Consecutive PAT's Made:

33 32	G's Made, Season:
37	Matt Bryant (2012)
	Jay Feely (2002)
31	Morten Andersen (1995)
	G's Made, Game:
6	Norm Johnson at N.O. (11/13/94)
6	Morten Andersen vs. Ari (10/1/06)
296	Gs Attempted, Career:
224	Matt Bryant (2009-19) Morten Andersen(1995-2000, '06-07)
164	Mick Luckhurst (1981–87)
127	Jay Feely (2001-04)
Most F	Gs Attempted, Season
40	Jay Feely -2002
38	Matt Bryant -2012
38	Nick Mike-Mayer -1973
Most F	Gs Attempted, Game
6	Jason Elam vs. Chi. (10/12/08)
6	Norm Johnson at N.O. (11/13/94)
	Consecutive FGs Made
30	Matt Bryant (2010) (16), (2011) (1st 14)
26	Norm Johnson (1992) (5), (1993) (1st 21)
18 18	Todd Peterson -2005 Morten Andersen (1995) (Wks. 1-9)
0.887	G Percentage, Career (Min. 35)
0.887	
0.821	Morten Andersen (184 of 224) (95–2000, 2006-07)
	G Percentage, Season
0.963	
0.935	Jason Elam (29 of 31) -2008
0.931	
Most 5	0-yard FGs, Career
38	Matt Bryant (2009-2019)
15	Morten Andersen (1995-2000, 2006-'07)
8	Norm Johnson (1991-94)
8	Mick Luckhurst (1981–87)
	0-yard FGs, Season
8	Morten Andersen -1995
8 7	Matt Bryant -2017 Matt Bryant -2014
3	60-yard FGs, Game Morten Andersen*
3	*(tied for NFL Record, Neil Rackers in '04)
	st Field Goal, Career
Langag	
59 yd:	s Matt Bryant vs.K.C, (12/4/16)
59 yd: 59 yd:	s Matt Bryant vs.K.C, (12/4/16) s Morten Andersen vs. S.F., (12/24/95)
59 yd: 59 yd: 58 yd:	s Matt Bryant vs.K.C, (12/4/16) s Morten Andersen vs. S.F., (12/24/95) s Michael Koenen vs. N.E., (10/9/05)
59 yd: 59 yd: 58 yd: Rush i	s Matt Bryant vs.K.C, (12/4/16) s Morten Andersen vs. S.F., (12/24/95) s Michael Koenen vs. N.E., (10/9/05)
59 yd: 59 yd: 58 yd: Rushi Most Y	s Matt Bryant vs.K.C, (12/4/16) s Morten Andersen vs. S.F., (12/24/95) s Michael Koenen vs. N.E., (10/9/05) 10 Cards Gained, Career
59 yd: 59 yd: 58 yd: Rushi Most Y 6,631	s Matt Bryant vs.K.C, (12/4/16) s Morten Andersen vs. S.F., (12/24/95) s Michael Koenen vs. N.E., (10/9/05) 10 Cards Gained, Career
59 yd: 59 yd: 58 yd: Rushi Most Y 6,631 6,081 5,986	s Matt Bryant vs.K.C (12/4/16) s Morten Andersen vs. S.F., (12/24/95) s Michael Koenen vs. N.E., (10/9/05) 118 (ards Gained, Career Gerald Riggs (1982-88) Michael Turner (2008-12) William Andrews (1979-86)
59 yd: 59 yd: 58 yd: Rushi Most Y 6,631 6,081 5,986 5,981	s Matt Bryant vs.K.C, (12/4/16) Morten Andersen vs. S.F., (12/24/95) Michael Koenen vs. N.E., (10/9/05) 102 Fards Gained, Career Gerald Riggs (1982–88) Michael Turner (2008-12) William Andrews (1979–86) Warrick Dunn (2002–07)
59 yd: 59 yd: 58 yd: Rushi Most Y 6,631 6,081 5,986 5,981 5,336	s Matt Bryant vs.K.C, (12/4/16) s Morten Andersen vs. S.F., (12/24/95) s Michael Koenen vs. N.E., (10/9/05) 11g fards Gained, Career Gerald Riggs (1982–88) Michael Turner (2008-12) William Andrews (1979–86) Warrick Dunn (2002–07) Jamal Anderson (1994–01)
59 yd: 59 yd: 58 yd: Rushi Most Y 6,631 6,081 5,986 5,981 5,336 Most Y	s Matt Bryant vs.K.C., (12/4/16) s Morten Andersen vs. S.F., (12/24/95) s Michael Koenen vs. N.E., (10/9/05) 10g /cards Gained, Career Gerald Riggs (1982–88) Michael Turner (2008-12) William Andrews (1979–86) Warrick Dunn (2002-07) Jamal Anderson (1994-01) /cards Gained, Season
59 yd: 59 yd: 58 yd: Rushi Most Y 6,631 6,081 5,986 5,981 5,336 Most Y 1,846	s Matt Bryant vs.K.C (12/4/16) Morten Andersen vs. S.F., (12/24/95) s Michael Koenen vs. N.E., (10/9/05) 102 Fards Gained, Career Gerald Riggs (1982-88) Michael Turner (2008-12) William Andrews (1979-86) Warrick Dunn (2002-07) Jamal Anderson (1994-01) /ards Gained, Season Jamal Anderson -1998
59 yd: 59 yd: 58 yd: Rushi Most Y 6,631 6,081 5,986 5,981 5,336 Most Y 1,846 1,719	s Matt Bryant vs.K.C (12/4/16) s Morten Andersen vs. S.F., (12/24/95) s Michael Koenen vs. N.E., (10/9/05) 11g fards Gained, Career Gerald Riggs (1982-88) Michael Turner (2008-12) william Andrews (1979-86) Warrick Dunn (2002-07) Jamal Anderson (1994-01) fards Gained, Season Jamal Anderson - 1998 Gerald Riggs - 1985
59 yd: 59 yd: 58 yd: Rushi Most Y 6,631 6,081 5,986 5,981 5,336 Most Y 1,846 1,719 1,699	s Matt Bryant vs.K.C., (12/4/16) s Morten Andersen vs. S.F., (12/24/95) s Michael Koenen vs. N.E., (10/9/05) 11g. 1rds Gained, Career Gerald Riggs (1982–88) Michael Turner (2008-12) William Andrews (1979–86) Warrick Dunn (2002-07) Jamal Anderson (1994-01) 1rds Gained, Season Jamal Anderson 1998 Gerald Riggs -1985 Michael Turner -2008
59 yd: 59 yd: 58 yd: Rushi Most Y 6,631 6,081 5,986 5,981 5,336 Most Y 1,846 1,719 1,699 Most 1	s Matt Bryant vs.K.C (12/4/16) Morten Andersen vs. S.F., (12/24/95) s Michael Koenen vs. N.E., (10/9/05) 102 (ards Gained, Career Gerald Riggs (1982-88) Michael Turner (2008-12) William Andrews (1979-86) Warrick Dunn (2002-07) Jamal Anderson (1994-01) (ards Gained, Season Jamal Anderson -1998 Gerald Riggs -1985 Michael Turner -2008 ,000-yard Seasons
59 yd: 59 yd: 58 yd: Rushi Most Y 6,631 6,081 5,986 5,981 1,846 1,719 1,699 Most Y	s Matt Bryant vs.K.C (12/4/16) s Morten Andersen vs. S.F., (12/24/95) s Michael Koenen vs. N.E., (10/9/05) 109 fards Gained, Career Gerald Riggs (1982-88) Michael Turner (2008-12) William Andrews (1979-86) Warrick Dunn (2002-07) Jamal Anderson (1994-01) /ards Gained, Season Jamal Anderson 1998 Gerald Riggs -1985 Michael Turner -2008 ,000-yard Seasons Jamal Anderson (1996-98, 2000)
59 yd: 59 yd: 58 yd: Rushi Most Y 6,631 6,081 5,986 5,981 5,336 Most Y 1,846 1,719 1,699 Most 1 ,4	s Matt Bryant vs.K.C (12/4/16) Morten Andersen vs. S.F., (12/24/95) S Michael Koenen vs. N.E., (10/9/05) 112 (ards Gained, Career Gerald Riggs (1982-88) Michael Turner (2008-12) Milliam Andrews (1979-86) Warrick Dunn (2002-07) Jamal Anderson (1994-01) (ards Gained, Season Jamal Anderson -1998 Gerald Riggs -1985 Michael Turner -2008 (J000-yard Seasons) Jamal Anderson (1996-98, 2000) William Andrews (1979-81, 1983)
59 yd: 59 yd: 58 yd: Rushi Most Y 6,631 6,081 5,986 5,986 5,986 1,719 1,646 1,719 1,699 Most 1 ,4	s Matt Bryant vs.K.C (12/4/16) Morten Andersen vs. S.F., (12/24/95) Michael Koenen vs. N.E., (10/9/05) 102 Fards Gained, Career Gerald Riggs (1982-88) Michael Turner (2008-12) William Andrews (1979-86) Warrick Dunn (2002-07) Jamal Anderson (1994-01) Fards Gained, Season Jamal Anderson 1998 Gerald Riggs - 1985 Michael Turner -2008 ,000-yard Seasons Jamal Anderson (1996-98, 2000) William Andrews (1979-81, 1983) Warrick Dunn (2004-06)
59 yd: 59 yd: 58 yd: Rushi Most Y 6,631 6,081 5,986 5,981 5,336 Most Y 1,846 1,719 1,699 Most 1 ,4	s Matt Bryant vs.K.C (12/4/16) Morten Andersen vs. S.F., (12/24/95) S Michael Koenen vs. N.E., (10/9/05) 112 (ards Gained, Career Gerald Riggs (1982-88) Michael Turner (2008-12) Milliam Andrews (1979-86) Warrick Dunn (2002-07) Jamal Anderson (1994-01) (ards Gained, Season Jamal Anderson -1998 Gerald Riggs -1985 Michael Turner -2008 (J000-yard Seasons) Jamal Anderson (1996-98, 2000) William Andrews (1979-81, 1983)
59 yd: 59 yd: 58 yd: Rushi Most Y 6,631 5,986 5,981 5,336 Most Y 1,846 1,719 1,699 Most 1 4 4 4 3 3 3	s Matt Bryant vs.K.C, (12/4/16) Morten Andersen vs. S.F., (12/24/95) s Michael Koenen vs. N.E., (10/9/05) 102 Vards Gained, Career Gerald Riggs (1982-88) Michael Turner (2008-12) William Andrews (1979-86) Warrick Dunn (2002-07) Jamal Anderson (1994-01) Vards Gained, Season Jamal Anderson -1998 Gerald Riggs -1985 Michael Turner -2008 JOOO-yard Seasons Jamal Anderson (1996-98, 2000) William Andrews (1979-81, 1983) Warrick Dunn (2004-06) Gerald Riggs (1984-86) Michael Turner (2008, 10-11)
59 yd: 59 yd: 58 yd: Most Y 6,631 5,986 5,981 5,336 Most Y 1,846 1,719 1,699 Most 1 ,4 4 4 3 3 3	s Matt Bryant vs.K.C (12/4/16) s Morten Andersen vs. S.F., (12/24/95) s Michael Koenen vs. N.E., (10/9/05) 112 /ards Gained, Career Gerald Riggs (1982-88) Michael Turner (2008-12) William Andrews (1979-86) Warrick Dunn (2002-07) Jamal Anderson (1994-01) /ards Gained, Season Jamal Anderson (1994-01) /ards Gained, Season Jamal Anderson (1998-01) /ards Gained, Season Jamal Anderson (1998-01) Jamal Anderson (1998-01) William Andrews (1979-81, 1983) Warrick Dunn (2004-06) Gerald Riggs (1984-86)
59 yd: 59 yd: 58 yd: Rushi Most Y 6,631 6,081 5,986 5,981 5,336 Most Y 1,846 1,719 1,699 Most 1 ,4 4 4 3 3 3 Most O 3	s Matt Bryant vs.K.C (12/4/16) Morten Andersen vs. S.F., (12/24/95) s Michael Koenen vs. N.E., (10/9/05) 102 Tards Gained, Career Gerald Riggs (1982-98) Michael Turner (2008-12) William Andrews (1979-86) Warrick Dunn (2002-07) Jamal Anderson (1994-01) /ards Gained, Season Jamal Anderson -1998 Gerald Riggs -1985 Michael Turner -2008 //OO-yard Seasons Jamal Anderson (1996-98, 2000) William Andrews (1979-81, 1983) Warrick Dunn (2004-06) Gerald Riggs (1984-86) Michael Turner (2008, 10-11) Consecutive 1,000-yard Seasons Warrick Dunn (2004-06) Jamal Anderson (1996-98, 2000)
59 yd: 59 yd: 58 yd: Rushi Most Y 6,631 6,081 5,986 5,981 5,336 Most Y 1,846 1,719 1,699 Most 1,4 4 3 3 3 3 Most C 3	s Matt Bryant vs.K.C., (12/4/16) s Morten Andersen vs. S.F., (12/24/95) s Morten Andersen vs. S.F., (10/9/05) 103 (*Ards Gained, Career Gerald Riggs (1982–88) Michael Turner (2008-12) William Andrews (1979–86) Warrick Dunn (2002-07) Jamal Anderson (1994-01) (*Ards Gained, Season Jamal Anderson 1998 Gerald Riggs -1985 Michael Turner -2008 (*Ards Gained, Season) Jamal Anderson (1996–98, 2000) William Andrews (1979–81, 1983) Warrick Dunn (2004–06) Gerald Riggs (1984–86) Michael Turner (2008, 10-11) Consecutive 1,000–yard Seasons Warrick Dunn (2004–06) Jamal Anderson (1996–98) Jamal Anderson (1996–98) Gerald Riggs (1984–86) Jamal Andreson (1996–98) Gerald Riggs (1984–86)
59 yd: 59 yd: 58 yd: 58 yd: 6,631 6,081 5,986 5,981 5,336 Most Y 1,846 1,719 1,699 Most 1,4 4 4 3 3 3 3 3 Most C	s Matt Bryant vs.K.C., (12/4/16) Morten Andersen vs. S.F., (12/24/95) s Michael Koenen vs. N.E., (10/9/05) 11g /ards Gained, Career Gerald Riggs (1982-88) Michael Turner (2008-12) William Andrews (1979-86) Warrick Dunn (2002-07) Jamal Anderson (1994-01) /ards Gained, Season Jamal Anderson (1994-01) /ards Gained, Season Jamal Anderson (1998-09) Michael Turner -2008 //OO-yard Seasons Jamal Anderson (1996-98, 2000) William Andrews (1979-81, 1983) Warrick Dunn (2004-06) Gerald Riggs (1984-86) Michael Turner (2008, 10-11) -onsecutive 1,000-yard Seasons Warrick Dunn (2004-06) Jamal Anderson (1996-98) Gerald Riggs (1984-86) Jamal Anderson (1996-98) Gerald Riggs (1984-86) William Andrews (1979-81)
59 yd. 59 yd. 59 yd. Most Y 6,633 5,986 5,988 6,081 5,986 1,719 4 4 4 3 3 3 Most C 3 3 3 3 Most S Most Y	s Matt Bryant vs.K.C (12/4/16) Morten Andersen vs. S.F., (12/24/95) s Michael Koenen vs. N.E., (10/9/05) 102 Vards Gained, Career Gerald Riggs (1982-88) Michael Turner (2008-12) William Andrews (1979-86) Warrick Dunn (2002-07) Jamal Anderson (1994-01) Vards Gained, Season Jamal Anderson -1998 Gerald Riggs -1985 Michael Turner -2008 JoOO-yard Seasons Jamal Anderson (1996-98, 2000) William Andrews (1979-81, 1983) Warrick Dunn (2004-06) Gerald Riggs (1984-86) Michael Turner (2008, 10-11) Consecutive 1,000-yard Seasons Warrick Dunn (2004-06) Jamal Anderson (1996-98) Gerald Riggs (1984-86) Michael Turner (2008, 10-11) Consecutive 1,000-yard Seasons Warrick Dunn (2004-06) Jamal Anderson (1996-98) Gerald Riggs (1984-86) William Andreson (1996-98) Gerald Riggs (1984-86) William Andreson (1996-98) Gerald Riggs (1984-86) William Andreson (1996-98) Vards Gained, Game
59 yd. 59 yd. 75 yd. Most Y 6.631 5.986 5.981 5.986 5.936 Most Y 4 4 3 3 3 Most C 3 3 3 Most Y 220	s Matt Bryant vs.K.C., (12/4/16) s Morten Andersen vs. S.F., (12/24/95) s Morten Andersen vs. S.F., (10/9/05) 112 (Arads Gained, Career Gerald Riggs (1982–88) Michael Turner (2008–12) William Andrews (1979–86) Warrick Dunn (2002–07) Jamal Anderson (1994–01) (Arads Gained, Season Jamal Anderson (1994–01) (Arads Gained, Season Jamal Anderson (1998–86) Michael Turner -2008 (Anderson (1998–98) Michael Turner -2008 (Anderson (1996–98, 2000) William Andrews (1979–81, 1983) Warrick Dunn (2004–06) Gerald Riggs (1984–86) Michael Turner (2008, 10–11) Consecutive 1,000–yard Seasons Warrick Dunn (2004–06) Jamal Anderson (1996–98) Gerald Riggs (1984–86) William Andrews (1979–81) (Arads Gained, Meme Michael Turner vs. Det. (22 att), (9/7/08)
59 yd. 59 yd. 75 yd. 6,631 6,081 5,988 5,336 Most Y 4 4 4 3 3 3 Most Q 20 208	s Matt Bryant vs.K.C (12/4/16) Morten Andersen vs. S.F., (12/24/95) s Michael Koenen vs. N.E., (10/9/05) 102 **Ards Gained, Career Gerald Riggs (1982-88) Michael Turner (2008-12) William Andrews (1979-86) Warrick Dunn (2002-07) Jamal Anderson (1994-01) **Ards Gained, Season Jamal Anderson -1998 Gerald Riggs -1985 Michael Turner -2008 **JOOO-yard Seasons Jamal Anderson (1996-98, 2000) William Andrews (1979-81, 1983) Warrick Dunn (2004-06) Gerald Riggs (1984-86) Michael Turner (2008, 10-11) **Zonsecutive 1,000-yard Seasons Warrick Dunn (2004-06) Jamal Anderson (1996-98) Gerald Riggs (1984-86) William Andrews (1979-81) **Warrick Dunn (2004-06) Jamal Anderson (1996-98) Gerald Riggs (1984-86) William Andrews (1979-81) **Ards Gained, Game Michael Turner vs. Stl. (25 att), (12/28/08)
59 yd. 6.631 6.081 5.988 5.988 5.336 Most Y 1,846 4 3 3 3 3 3 3 3 3 3 3 3 3 3 3 3 3 3 3	s Matt Bryant vs.K.C (12/4/16) Morten Andersen vs. S.F., (12/24/95) s Michael Koenen vs. N.E., (10/9/05) 102 Fards Gained, Career Gerald Riggs (1982-88) Michael Turner (2008-12) William Andrews (1979-86) Warrick Dunn (2002-07) Jamal Anderson (1994-01) //ards Gained, Season Jamal Anderson -1998 Gerald Riggs -1985 Michael Turner -2008 //OO-yard Seasons Jamal Anderson (1996-98, 2000) William Andrews (1979-81, 1983) Warrick Dunn (2004-06) Gerald Riggs (1984-86) Michael Turner (2008, 10-11) Consecutive 1,000-yard Seasons Warrick Dunn (2004-06) Jamal Anderson (1996-98, 2000) William Andrews (1979-81) Consecutive 1,000-yard Seasons Warrick Dunn (2004-06) Jamal Anderson (1996-98) Gerald Riggs (1984-86) William Andrews (1979-81) //ards Gained, Game Michael Turner vs. Det. (22 att), (17/28/08) Gerald Riggs s 18,0s, (35 att), (17/28/08) Gerald Riggs s 18,0s, (35 att), (17/28/08) Gerald Riggs s 10,0s, (35 att), (17/28/08) Gerald Riggs s 10,0s, (35 att), (17/28/08) Gerald Riggs s 10,0s, (35 att), (17/28/08)
59 yd 59 yd 59 yd 8 yd Most Y 6,631 6,081 5,988 5,386 1,719 Most 1,4 4 4 3 3 3 3 3 3 Most C 20 20 20 Most S 20 20 Most S 20 20 Most S 20 Most S 3 Most S 20 Most S 20	s Matt Bryant vs.K.C., (12/4/16) s Morten Andersen vs. S.F., (12/24/95) s Morten Andersen vs. S.F., (12/24/95) s Michael Koenen vs. N.E., (10/9/05) 112 (Arads Gained, Career Gerald Riggs (1982-88) Michael Turner (2008-12) Milliam Andrews (1979-86) Warrick Dunn (2002-07) Jamal Anderson (1994-01) (Arads Gained, Season Jamal Anderson 1998 Gerald Riggs -1985 Michael Turner -2008 (2000-247 Seasons Jamal Anderson (1996-98, 2000) William Andrews (1979-81, 1983) Warrick Dunn (2004-06) Gerald Riggs (1984-86) Michael Turner (2008, 10-11) Consecutive 1,000-yard Seasons Warrick Dunn (2004-06) Jamal Anderson (1996-98) Gerald Riggs (1984-86) William Andrews (1979-81) (Arads Gained, Game Michael Turner vs. Det. (22 att), (9/7/08) Michael Turner vs. Stl. (25 att), (12/28/08) Gerald Riggs at N.O. (35 att), (9/2/84) (Bushing Attempts, Career
59 yd 59 yd 59 yd 70 yd	s Matt Bryant vs.K.C (12/4/16) Morten Andersen vs. S.F (12/24/95) s Michael Koenen vs. N.E., (10/9/05) 102 **Ards Gained, Career **Gerald Riggs (1982-88) Michael Turner (2008-12) **William Andrews (1979-86) Warrick Dunn (2002-07) Jamal Anderson (1994-01) **(Ards Gained, Season Jamal Anderson -1998 Gerald Riggs -1985 Michael Turner -2008 **JOOD-yard Seasons Jamal Anderson (1996-98, 2000) **William Andrews (1979-81) **William Andrews (1979-81, 1983) Warrick Dunn (2004-06) Gerald Riggs (1984-86) Michael Turner (2008, 10-11) **Donsecutive 1,000-yard Seasons Warrick Dunn (2004-06) Jamal Anderson (1996-98) Gerald Riggs (1984-86) **William Andrews (1979-81) **(Ards Gained, Game Michael Turner vs. Stt. (25 att), (12/28/08) Gerald Riggs at No. (35 att), (19/2/84) **Usuhing Attempts, Career Gerald Riggs (1982-88)
59 yd 59 yd 59 yd 8 yd Most Y 6,631 6,081 5,988 5,386 1,719 Most 1,4 4 4 3 3 3 3 3 3 Most C 20 20 20 Most S 20 20 Most S 20 20 Most S 20 Most S 3 Most S 20 Most S 20	s Matt Bryant vs.K.C., (12/4/16) s Morten Andersen vs. S.F., (12/24/95) s Morten Andersen vs. S.F., (12/24/95) s Michael Koenen vs. N.E., (10/9/05) 112 (Arads Gained, Career Gerald Riggs (1982-88) Michael Turner (2008-12) Milliam Andrews (1979-86) Warrick Dunn (2002-07) Jamal Anderson (1994-01) (Arads Gained, Season Jamal Anderson 1998 Gerald Riggs -1985 Michael Turner -2008 (2000-247 Seasons Jamal Anderson (1996-98, 2000) William Andrews (1979-81, 1983) Warrick Dunn (2004-06) Gerald Riggs (1984-86) Michael Turner (2008, 10-11) Consecutive 1,000-yard Seasons Warrick Dunn (2004-06) Jamal Anderson (1996-98) Gerald Riggs (1984-86) William Andrews (1979-81) (Arads Gained, Game Michael Turner vs. Det. (22 att), (9/7/08) Michael Turner vs. Stl. (25 att), (12/28/08) Gerald Riggs at N.O. (35 att), (9/2/84) (Bushing Attempts, Career

257

139 134

259

Matt Bryant (2009 W13-2016 W10) Morten Anderson (1998 W4-2000, '06-07)

Morten Andersen (1995-2000, 2006-07)

Norm Johnson (1991-94)

Mick Luckhurst (1983-87)

Matt Bryant (2009-19)

Most FG's Made, Career:

	NLUULAN	INDIVIDUAL
1,329 1,315	Jamal Anderson (1994-01) William Andrews (1979-1986)	Most Passes Attempted, Game
	Ishing Attempts, Season	66 Chris Miller vs. Det. (37 comp.), (12/24/89) 61 Matt Ryan vs. NE (34 comp.), (9-29-13)
410	Jamal Anderson -1998	56 Steve Bartkowski vs. Oak. (34 comp.), (9/19/82)
397	Gerald Riggs -1985	Most Passes Completed, Career
376	Michael Turner -2008	4,460 Matt Ryan (2008-19)
	ishing Attempts, Game	1,871 Steve Bartkowski (1975-85)
41	Gerald Riggs vs. LA Rm. (123 yds), (11/17/85)	1,129 Chris Miller (1987–93)
39 37	Gerald Riggs at N.O.(158 yds), (12/22/85) Erric Pegram at Cin. (180 yds), (12/26/93)	Most Passes Completed, Season
	0-Yard Games, Career	439 Matt Ryan -2013 422 Matt Ryan -2012
27	Michael Turner (2008-12)	415 Matt Ryan -2014
25	Gerald Riggs (1982–88)	Most Passes Completed, Game
22	William Andrews (1979–86)	39 Matt Schaub vs. Sea., (10/27/19)
	0-Yard Games, Season	37 Matt Ryan at SF., (12/23/13)
12 9	Jamal Anderson -1998	37 Matt Ryan vs. T.B., (11/1/15) 37 Chris Miller vs. Det., (12/24/89)
8	Gerald Riggs -1985 Michael Turner -2008	
	D's Rushing, Career	Highest Completion Percentage, Career (600 att.) 65.4 Matt Ryan (2008-19)
60	Michael Turner (2008-12)	60.5 Jeff George (1994-96)
48	Gerald Riggs (1982-88)	59.8 Bobby Hebert (1993-96)
34	Jamal Anderson (1994–2001)	Highest Completion Percentage, Season
	Os Rushing, Season	0.699 Matt Ryan -2016
17	Michael Turner -2008	0.694 Matt Ryan -2018
14 13	Jamal Anderson -1998 Gerald Riggs -1984	0.686 Matt Ryan -2012 0.681 Wade Wilson -1992
	O's Rushing, Game	Highest Completion Percentage, Game (Minimum 20 Att.)
	Michael Turner vs. Car. (11/23/08)	0.875 Matt Ryan vs. T.B.(56-14),(9/18/14)
	T.J. Duckett vs. Oak., (12/12/04)	0.857 Matt Ryan vs. G.B (24-28),(11/28/10)
	onsecutive Games, Rushing TD	0.857 Steve Bartkowski vs. Det. (24-28), (9/9/84)
	Michael Turner -2009	0.826 Steve Bartkowski at Pitt. (19–23),(10/28/84)
	F.J. Duckett -2003	0.826 Steve Bartkowsk at S.F. (19-23), (9/25/83)
	Michael Turner -2012	Best QB Rating, Career 94.6 Matt Ryan (2008-19)
	Average Gain, Career (750 carries)	87.4 Chris Chandler (1997–2001)
4.6 4.3	William Andrews (1979–86) Michael Turner (2008-12)	85.6 Jeff George (1994-96)
4.2	Warrick Dunn (2002-07)	Best QB Rating, Season (Minimum 100 Att.)
4.2	Gerald Riggs (1982-88)	117.1 Matt Ryan -2016
Highest	Average Gain, Season (Min. 150 Carries)	110.2 Wade Wilson -1992
5.1	Warrick Dunn -2005	108.1 Matt Ryan -2018 106.7 Bob Berry -1969
4.9	Michael Turner -2009	Most TD Passes, Career
4.9 Uiahaat	William Andrews -1980	321 Matt Ryan (2008-19)
17.3	Average Gain, Game (Min. 10 Carries) Michael Vick at Min. (10-173), (12/1/02)	154 Steve Bartkowski (1975-85)
13.8	Michael Vick vs. N.O.(12-166), (11/26/06)	87 Chris Chandler (1997–2001)
10.4	Warrick Dunn vs. NYG (14-146), (10/15/06)	87 Chris Miller (1987-93)
Passin		Most TD Passes, Season
Most Ya	ards Gained Passing, Career	38 Matt Ryan -2016 35 Matt Ryan -2018
51,186	Matt Ryan (2008-19)	32 Matt Ryan -2012
23,470 14,066	Steve Bartkowski (1975-85) Chris Miller (1987-93)	31 Steve Bartkowski -1980
		Most TD Passes, Game
4,944	ross Yards Passing, Season Matt Ryan -2016	5 Matt Ryan vs. N.O. (9/23/18)
4,719	Matt Ryan -2012	5 Wade Wilson vs. T.B. (12/13/92)
4,694	Matt Ryan -2014	Most Consecutive Games, TD Pass
	00-Yard Games, Career	30 Matt Ryan (2015-17) 27 Chris Chandler (1997-99)
64	Matt Ryan (2008-19)	22 Matt Ryan (2011-12)
12 8	Steve Bartkowski (1975-85) Chris Miller (1987-93)	Most Consecutive Passes Without Int.
	00-Yard Games, Season	213 Matt Ryan -2018
	Matt Ryan - 2019	197 Steve Kartkowski -1982-83 185 Matt Ryan -2010
	Matt Ryan - 2018	185 Chris Miller -1989
7	Matt Ryan -2013	Most Consecutive Games Without Int.
	Matt Ryan -2012	6 Michael Vick - 2002 5 Matt Ryan - 2018
	Matt Ryan -2014 Matt Ryan -2011	5 Steve Bartkowski -1983
	ross Yards Passing, Game	Lowest Interception Pct., Career
503	Matt Ryan vs. Car (48-33), (10/2/16)	2.2 Matt Ryan (2008-19)
460	Matt Schaub vs. Sea. (39-52), (10/27/19)	2.7 Jeff George (1994-96)
448	Matt Ryan vs. N.O. (37-34), (9/7/14)	3 Michael Vick (2001-06)
431 421	Chris Chandler vs. Buf. (28–40), (12/23/01) Matt Pyon vs. NE. (23–30), (9/39/13)	Lowest Interception Pct., Season (Minimum 150 Att.) 1.2 Matt Ryan (7-608) -2018
	Matt Ryan vs. NE. (23-30), (9/29/13)	1.2 Matt Ryan (7-608) -2018 1.3 Matt Ryan (7-534) -2016
6,817	sses Attempted, Career Matt Ryan (2008-19)	1.2 Steve Bartkowski (5-432) -1983
3,330	Matt Ryan (2008-19) Steve Bartkowski (1975-85)	1.6 Matt Ryan (9-571) -2010
2,089	Chris Miller (1987-93)	Receiving
	sses Attempted, Season	Most Passes Caught, Career
651	Matt Ryan -2013	808 Roddy White (2005-15)
	14 !! D 2014	797 Julio Jones (2011–19)
628 616	Matt Ryan -2014 Matt Ryan -2019	573 Terance Mathis (1994-2001) 423 Andre Rison (1990-94)

Most Passes Caught, Season

136	Julio Jones -2015
115	Roddy White -2010
113	Julio Jones -2018

Terance Mathis -1994

Most 50+ Catch Seasons

Julio Jones (2011-19) Terance Mathis (1994-2001) Roddy White (2007-14) Andre Rison (1990-94) 8

Most Passes Caught, Game

William Andrews vs. Pitt. (124 yds), (11/15/81) Andre Rison at Det. (193 yds), (9/4/94) 13 Six Times: Last, Julio Jones at S.F. (134 yds), (12/15/19)

Most Yards Gained Receiving, Career I.-I:- I---- (2011 10)

12,123	Julio Jones (2011-19)
10,863	Roddy White (2005-15)
7,349	Terance Mathis (1994-200
6,267	Alfred Jenkins (1975-83)

Most Yards Gained Receiving, Season

1,871	Julio Jones -2015
1,677	Julio Jones -2018
1,593	Julio Jones -2014
1,444	Julio Jones -2017
1.409	Julio Jones -2016

Most Yards Gained Receiving, Game

300 Julio Jones vs. Car (12 rec), (10/2/16) 259 Julio Jones at G.B. (11 rec), (12/8/14) 210 Roddy White at S.F. (8 rec), (10/11/09) 201 Roddy White vs. Cin. (11 rec), (10/24/10)

Most 100-Yard Games, Career

	00 W ID C
16	Alfred Jenkins (1975-83)
39	Roddy White (2005-15)
55	Julio Jones (2011-19)

Most 100-Yard Receiving Games, Season

10	Julio Jones -2018
9	Julio Jones -2015
7	Julio Jones -2014
7	Julio Jones -2016
7	Roddy White -2012
7	Roddy White -2008

Most TD Receptions, Career

63 Roddy White (2005-15) 57 Julio Jones (2011-19) 57 Terance Mathis (1994-2001) 56 Andre Rison (1990-94)

Most TD Receptions, Season

15 Andre Rison -1993 13 Alfred lenkins -1981 12 Andre Rison -1991

Most TD Receptions, Game

3 Five Times: Last vs. Stl (Terance Mathis) (11/19/95)

Highest Per Catch Average, Season (minimum 20 catches) 22.5 Ken Burrow (33) -1971

Michael Haynes (50) -1991 22.4 21.3 Brian Finneran (23) -2001

Kickoff Returns

Most Return Yards, Career

5,489 Allen Rossum (2002-06) Eric Weems (2007-16) 3.388 Deion Sanders (1989-93)

Most Return Yards, Season

1.491 Darrick Vaughn -2001 Jerious Norwood -2007 1,311 Jerious Norwood -2008

Most Return Yards, Game

249 Tony Smith vs. Pitt., (9/27/93) Allen Rossum vs. Pitt., (10/22/06) Darrick Vaughn at Stl., (1/6/02) 198 198

Clarence Verdin vs. N.O., (12/11/94) Highest Average Return, Career (Min. 75)

Darrick Vaughn (2000-01) 25.7 25.5 Jerious Norwood (2006-09) 25.3 Eric Weems (2007-16)

Highest Average Return, Season (Min. 25)

Darrick Vaughn -2000 27.7 Eric Weems -2010 Sylvester Stamps -1987 27.5

Most Returns, Career

250 Allen Rossum (2002-06) 1/17 Deion Sanders (1989-93)

```
Eric Weems (2006-16)
```

Most Returns, Season

62 Allen Rossum -2003 Darrick Vaughn -2001 Allen Rossum -2004

Longest Kickoff Returns

102t Eric Weems at T.B., (12/5/10) 1001 Darrick Vaughn at Den., (9/10/00) 100t Deion Sanders at S.F., (10/13/91) Dennis Pearson at Stl., (12/17/78)

Most Touchdowns, Kickoff Returns, Career

Darrick Vaughn (2000-01) Deion Sanders (1989-93) Byron Hanspard (1997-99)

Punt Returns

Most Return Yards, Career

1723 Allen Rossum (2002-06) 1309 Eric Weems (2007-16) Billy Johnson (1982-87) 1 251 Most Return Yards, Season

545

Allen Rossum -2003 Rilly Johnson -1983 489 457 Allen Rossum -2004

Most Return Yards, Game

Darrien Gordon vs. Dal. (11/11/01) 139 116 Billy Johnson at NY J (10/23/83) 108 Al Dodd vs. Chi. (10/13/74)

Highest Return Average, Career (Min. 75)

Allen Rossum (2002-05) 11.2 10.9 Fric Weems (2007-16) 10.1 Billy Johnson (1982-87

Highest Return Average, Season (Min. 20)

14.1 Darrien Gordon -2001 Allen Rossum -2003

Highest Return Average, Game (Min. 3)

46.3 Darrien Gordon vs. Dal., (11/11/01) 31 Harry Douglas vs. Car., (11/23/08) 31 Billy Johnson vs. LA Raid., (11/21/82)

Most Returns, Career

154 Allen Rossum (2002-06) Billy Johnson (1982-87) 124 109 Rolland Lawrence (1973-80)

Most Returns, Season 54 Rolland Lawrence -1976

Todd Kinchen -1997 51 Rolland Lawrence -1977

Most Returns, Game

Tim Dwight at Det. (11/12/00) Rolland Lawrence at S.F., (10/9/77)

Most Touchdowns, Punt Returns, Career Allen Rossum (2002-06) 2

Tim Dwight (1998-2000)

2 Deion Sanders (1989-93)

Longest Punt Returns

Deion Sanders vs. Cin., (10/28/90) Tom McCauley vs. N.O., (10/25/70) 75t Allen Rossum at K.C., (10/24/04)

John Mallory vs. Min., (12/20/70

Combined Returns

Combined Return Yards, Career 7 212

Allen Rossum (2002-06) Fric Weems (2007-16) Deion Sanders (1989-93) 4.177

Most Combined Return Yards, Season 1.836

Allen Rossum -2003 1.707 Allen Rossum -2004 1,491 Darrick Vaughn -2001 Most Combined Returns, Career

404 Allen Rossum (2002-06)

267 Fric Weems (2006-16) 240 Deion Sanders (1989-93)

Most Combined Returns, Season

101 Allen Rossum -2003 95 Allen Rosum -2004

Combined Net Yards (Rushing, Receiving, KO & Punt Returns)

Most Combined Yards, Career

Roddy White (2005-15)

		1
8,704	William Andrews (1979-86)	520 Deion Sanders (1989–93)
8,345	Gerald Riggs (1982–88)	442 Ray Buchanan (1997-03) 439 Ken Reaves (1966-73)
	mbined Yards, Season	
2,207 2,176	Jerious Norwood -2007 William Andrews -1983	Most Interception Return Yards, Season 221 Tom Pridemore -1981
2,176	Jamal Anderson -1998	177 DeAngelo Hall -2005
	mbined Yards, Game	164 Ray Brown -1974
300	Julio Jones (0/300) vs. Car, (10/2/16)	Most Interception Return Yards, Game
296	Eric Metcalf (0/97/176/23) vs. Phi., (9/22/96)	101 Tom Pridemore vs. S.F. (1 INT), (9/20/81)
270	Jerious Norwood (56/22/192/0) vs. Stl., (12/28/08)	Most Interceptions For TD's, Career
unting		4 Deion Jones (2016-19)
	Punting Average, Career (Min. 100)	3 Kevin Mathis (2002-04)
45.7	Matt Bosher (2011-19)	3 Deion Sanders (1989–93)
42.6	Rick Donnelly (1985–88)	Most Interceptions For TD's, Season
42	Michael Koenen (2005-10)	2 Five Times Last by Deion Jones -2016
lighest l	Punting Average, Season (Min. 35)	Most Interceptions For TD's, Game
47.5	Matt Bosher -2012	 Kenny Johnson vs. G.B. (26 and 31), (11/27/83)
47.2	Matt Bosher -2015	Fumble Recoveries
46.8	Matt Bosher -2016	Most Recoveries, Career
	Punting Average, Game (Min. 4)	14 Greg Brezina (12 yds) (1968-79)
66.6	Scott Fulhage vs. S.F., (10/14/90)	13 Tom Pridemore (50 yds) (1978-85)
52.1	Rick Donnelly at Phi., (11/10/85)	13 Rolland Lawrence (20 yds) (1973-80)
50	Matt Bosher at Min., (9/28/14)	13 Tommy Nobis (6 yds) (1966-76)
	Net Punting Average, Season	Most Recoveries, Season
41.6	Matt Bosher -2016	5 Four Times, Last by Jeff Yeates (O yards) -1979
41.1 40.8	Matt Bosher -2013 Matt Bosher -2014	Most Recoveries, Game
	nts, Career	2 Seven Times, Last by Jonathan Babineaux vs. Mia., (9/13/09)
873		Most Yards, Fumble Recoveries, Career
469	John James (1972–81) Dan Stryzinski (1995–2000)	155 Jessie Tuggle (10 recoveries) (1987-97)
440	Michael Koenen (2005-10)	113 Bob Glazebrook (4) (1978–83)
	nts, Season	111 Joel Williams (8) (1979–89)
109	John James -1978	Most Yards, Fumble Recoveries, Season
105	John James -1977	91 Bob Glazebrook (2) -1982
101	John James -1976	86 DeAngelo Hall (2) -2005
Most Pu	nts, Game	75 Oliver Barnett (1) -1991
12 J	John James vs. Was., (12/10/78)	Most TD's, Fumble Recoveries, Career
11 F	Rick Donnelly at Phi., (10/30/88)	5 Jessie Tuggle (10 recoveries) (1987-98)
Most Pui	nts Inside 20, Season	Most TD's, Fumble Recoveries, Season
30	Michael Koenen -2007	2 Kenny Johnson -1981
	Michael Koenen -2010	Most TD's Fumble Recoveries, Game
	John James -1976	1 53 Times
Longest		Last by Thomas DeCoud vs. TB., 30 yds, (10/20/13)
	Harold Alexander at Chi., (10/3/93)	Safeties, Career
	John James vs. Oak., (11/30/75)	2 Three Times, Last by Brian Jordan (1989–91)
	John James vs. N.O., (9/16/73)	Sacks
	r Catches Forced, Season	Most Sacks, Career
	Dan Stryzinski -1997 Dan Stryzinski -1999	94.5 (757 yds) Claude Humphrey (1968-78)
5.	Chris Mohr (2003)	68.5 (463 yds) John Abraham (2006-12)
	ptions	58.5 (321.5 yds) Chuck Smith (1992-99)
	•	Most Sacks, Season
	sses Intercepted, Career Rolland Lawrence (1973-81)	16.5 John Abraham -2008
	Ray Brown (1971–77)	16 Joel Williams -1980 15.5 Vic Beasley Jr2016
	Ray Buchanan (1997–2003)	
	Scott Case (1984-94)	Most Sacks, Game
Most Pas	sses Intercepted, Season	6 Adrian Clayborn vs. Dal., (11/12/17) 5 Chuck Smith at N.O., (10/12/97)
	Scott Case -1988	5 Claude Humphrey (Twice)
9 1	Rolland Lawrence -1975	4 Claude Humphrey at N.O., (12/19/71)
	Ray Brown -1974	Most Sack Yards, Career
Most Pas	sses Intercepted, Game	757 Claude Humphrey (1968-78)
	3 Times Last time by, Robert Alfordvs. Car., (10/2/16)	463 John Abraham (2006-12)
	nsecutive Games Pass Int.	395 John Zook (1969-75)
	J.J. Johnson (Weeks 2-5, 1994 Season)	Most Sack Yards, Season
	en Reaves (3 games-1970, 1-1971)	137.5 Joel Williams -1980
4 K		
	erception Return Yards, Career	127.5 Claude Humphrey -1976 109.5 John Abraham -2008

CAREER SERVICE & STREAKS

	123 Bob Whitfield (Wk 1, '93–Wk 11, '00)
	112
MOST SEASONS PLAYED:	100 Steve Bartkowski (Wk 8, '77–Wk 10, '84)
18	
14	MOST PRO BOWL APPEARANCES:
14 Jessie Tuggle (1987–00)	7Julio Jones (2012, 14, 15, 16, 17, 18, 19)
12 Bob Whitfield (1992–03)	6Claude Humphrey (1970, 71, 72, 73, 74, 77)
12 Bobby Butler (1981–92)	6
12 Jonathan Babineaux (2005-16)	5Tommy Nobis (1966, 67, 68, 70, 72)
12	5
11	5 Mike Kenn (1980, 81, 82, 83, 84)
11	5 Keith Brooking (2001, 02, 03, 04, 05)
11	4 Roddy White (2008, 09, 10, 11)
11	4 Alge Crumpler (2003, 04, 05, 06)
, Noble (1886-78)	4 Elbert Shelley (1992, 93, 94, 95)
MOST GAMES PLAYED:	4Matt Ryan (2010, 12, 14, 16)
251	MOST CONSECUTIVE PRO BOWL APPEARANCES:
246	6Julio Jones (2014-19)
209	5Keith Brooking (2001–05)
185 Jonathan Babineaux (2005-16)	5 Claude Humphrey (1970–74)
189Matt Ryan (2008-19)	5Mike Kenn (1980–84)
178 Bob Whitfield (1992–03)	4
169 Bobby Butler (1981–92)	4
162	4
161 Keith Brooking (1998–08)	4
155	4William Andrews (1980–83)
155	4Jeff Van Note (1979–82)
131 Greg Brezilia (1900–79)	4
MOST GAMES STARTED:	
251Mike Kenn	
225	
189	MOST CONSECUTIVE GAMES, SCORING:
189 Matt Ryan	124 Morten Andersen(1995 Wk 1–2000
167 Bob Whitfield	2006 Wk 2-2006, Wk 17, 2007 Wk 2-2007 Wk 17)
145Keith Brooking	95 Matt Bryant (2009–Wk 13, 2015)
133Jonathan Babineaux	
133Tommy Nobis	MOST CONSECUTIVE GAMES SCORING TO:
133Roddy White	7 Michael Turner, all rushing (2009)
127	7T.J. Duckett, all rushing (2003) 6Terance Mathis, all receiving (1998)
125 Julio Jones	5Devonta Freeman, 9 rush, 1 rec. (2015)
MOST CONSECUTIVE GAMES PLAYED:	5Eric Metcalf, 4 receiving, 1 return (1995)
155Jeff Van Note (1976–86)	5Michael Turner, all rushing (2012)
147	4Austin Hooper, all receiving (2019)
144Todd McClure (2001-10)	4 Roddy White, all receiving (2011)
130 Keith Brooking (2001–Wk 16–08)	4Roddy White, all receiving (2009)
129 Bob Whitfield (1992–Wk 11, '00)	4 Michael Turner, all rushing (2008)
112 Ken Reaves (1966–73)	4T.J. Duckett, all rushing (2005)
112 Patrick Kerney (1999–05)	4
MOST CONSECUTIVE GAMES STARTED:	4
147	4Jim Mitchell, 3 rec., 1 fumble (1975)
144	4
14410dd McClure (2001-10)	

128......Keith Brooking (2000–08)

CAREER SERVICE & STREAKS

MOST CONSECUTIVE GAMES WITH RECEPTION

MOST CONSECUTIVE GAMES WITH TD PASS: 30......Matt Ryan (Wk. 14, '15-Wk. 11, '17)

20......Matt Ryan (Wk. 13, '13-Wk. 16, '14) 118 Julio Jones (2011-19) 18 Matt Rvan (Wk. 16 '15) 103..... Alfred Jenkins (1975-1983) 15 Matt Ryan (2011) 80......Tony Gonzalez (2009-13) 15 Matt Ryan (2010) 74...... Alge Crumpler (2001–2007) 62...... Wallace Francis (1977-1981) MOST CONSECUTIVE GAMES WITH TD CATCH: 6...... Terance Mathis (1998) MOST CONSECUTIVE 100-YARD GAMES 4......Austin Hooper (2019) 6...... Julio Jones (2018, Oct. 14 10-144, Oct. 22 9-104, Nov. 4 7-121, Nov. 11 7-107, Nov. 18 6-118, Nov. 22 11-147) 4......Bert Emanuel (1997) 4...... Terance Mathis (1994, Nov. 13 10-125, 4...... Andre Rison (1993) Nov. 20 8-168, Nov. 27 10-124, Dec. 4 7-128) 4...... Andre Rison (1991) Oct. 7 10-154, Oct. 14 9-172, Oct. 21 5-161) MOST CONSECUTIVE PATS 222..... Matt Bryant (2009-14) MOST CONSECUTIVE PASSES WITHOUT INT 153...... Morten Anderson (1998 WK 4-2000, 2006-07) 213...... Matt Ryan (2018) 139 Norm Johnson (1991–94) MOST CONSECUTIVE GAMES FG MADE 14 Jay Feely (2001) MOST CONSECUTIVE GAMES WITH TO PASS 30......Matt Ryan (2015-2017) 11......Norm Johnson (1993) 22......Matt Rvan (2010-2012) 22...... Chris Chandler (1997-99) MOST CONSECUTIVE FIELD GOALS 20......Matt Ryan (2013-2014) 27...... Matt Bryant (2010-11) 14 Steve Bartkowski (1980-81) 18 Morten Andersen (1995) MOST CONSECUTIVE GAMES PASS INT 6......Matt Ryan (Wks 5-10, 2009) MOST CONSECUTIVE 100-YARD GAMES 6..... Jamal Anderson (1998) 4..... Jamal Anderson (1998) 4...... Gerald Riggs (1985) 3......Devonta Freeman (2015) 3..... Michael Turner (2009) 3...... Gerald Riggs (1986) 3......William Andrews (1983) MOST CONSECUTIVE 1.000-YARD SEASONS 3...... Warrick Dunn (2004-06)

ALL-TIME LIST

(10/19/69) Jim Weatherford for 74 yards at S.F.
(12/21/69)Claude Humphrey for 24 yards vs. Min.
(10/25/70) Randy Marshall rec. in end zone vs. N.O.
(12/6/70)John Mallory for 17 yards at S.F.
(10/17/71)John Mallory for 54 yards vs. LA Rams
*(10/28/71) Jim Mitchell for 55 yards at Min.
(12/5/71)Tom Hayes for 60 yards vs. Oak
(9/17/72) John Zook for 26 yards at Chi.
(10/5/75)
(11/13/77)Ralph Ortega for 14 yards vs. Det.
(10/29/79)
(10/5/80) Buddy Curry for 30 yards vs. Det.
(10/5/80) Joel Williams for 42 yards vs. Det.
(12/14/80)
(10/6/81) Kenny Johnson for 35 yards vs. N.O.
(10/13/81)Joel Williams for 57 yards at G.B.
(10/5/81)Kenny Johnson for 20 yards at Phi.
(11/29/81)Alfred Jackson rec. in end zone at Hou
(9/12/82) Bob Glazebrook for 91 yards at NYG
(1/9/83)** Doug Rogers rec. in end zone at Min.
(10/30/83)John Rade for 16 yards vs. N.E.
(11/20/83)
(10/20/85)Mike Gann for 42 yards vs. N.O.
(10/21/86)
(10/26/86)James Britt for 65 yards at LA Rams
(12/6/87)
(10/30/88)Mike Gann for 36 yards at Phi.
(12/11/88)Jessie Tuggle for two yards at LA Rams
(10/17/89) Bobby Butler for 29 yards vs. Dal.
(10/9/90) Jessie Tuggle for 65 yards vs. Hou
(10/22/91) Jessie Tuggle for 18 yards vs. LA Raiders
(9/29/91) Ken Tippins for 23 yards vs. N.O.
(11/17/91) Oliver Barnett for 75 yards vs. T.B.
(12/1/91) Joe Fishback for 16 yards vs. G.B.
(12/3/92) Jessie Tuggle for 69 yards vs. N.O.
(9/27/93)Vinnie Clark for 46 yards vs. Pitt.
(11/13/94)Eric Jack for 27 yards at N.O.
(10/4/97) William White for 18 yards vs. Car.
(10/11/97) Antonio Edwards for two yards at NYG
(11/8/98)
(11/15/98) Jessie Tuggle for one yard vs. S.F.
(11/3/02) Patrick Kerney for four yards vs. Bal.
(10/26/04)Brady Smith for zero yards vs. Stl.
(10/16/05) DeAngelo Hall for 66 yards at N.O.
(10/24/05)Chauncey Davis for 24 yards vs. NYJ
(10/7/07) DeAngelo Hall for 56 yards at Ten.
(12/21/08)* Justin Blalock rec. in end zone at Min.
(11/2/09) Kroy Biermann for four yards at N.O.
(12/27/09) Lawrence Sidbury for 11 yards vs. Buf.
(12/19/10) Jonathan Babineaux in endzone at Sea.
(12/15/11) Corey Peters for 13 yards vs. Jax
(11/18/12) Jonathan Babineaux for 15 yards vs. Az
(10/20/13) Thomas Decoud for 30 yards vs. TB
(12/21/14)Osi Umenyiora for 86 yards at N.O.

(10/4/15)	Desmond Trufant for 24 yards vs. Hou
(10/4/15)	Nate Stupar for 84 yards vs. Hou
(10/23/16)	Adrian Clayborn for 5 yards vs. S.D.
(12/11/16)	Vic Beasley Jr. 21 yards vs. L.A.
(9/17/17)	Desmond Trufant 15 yards vs. G.B.
(11/20/17)	Adrian Clayborn 10 yards vs. Sea.
(12/2/18)	Vic Beasley 74 yards vs. Bal.

^{*} Ball was fumbled by teammate and picked up and run back for a touchdown.
**1982 Playoffs

(12/4/66) Bobby Riggle for 62 yards at N	
(10/17/67) Lee Calland for 77 yards at E	
(10/29/67) Tommy Nobis for 41 yards vs. N	lin.
(10/20/68) Ken Reaves for 90 yards at LA Rai	ns
(12/15/68) Jimmy Burson for 73 yards vs. 5	3.F.
(10/31/71)	Cle.
(10/1/72)Tommy Nobis for 29 yards vs. LA Rai	ns
(9/16/73) Tom Hayes for 65 yards at N	I.O.
(12/9/73) Tom Hayes for 38 yards vs.	Stl.
(10/6/74)	ΥG
(11/23/75)Ray Brown for 41 yards vs. D	en.
(11/30/75) Rolland Lawrence for 87 yards at O	ak.
(11/13/77) Robert Pennywell for 20 yards vs. E	et.
(11/20/77)Rick Byas for 72 yards at N	I.O.
(9/2/79) James Mayberry for six yards at N	I.O.
(12/16/79)Robert Pennywell for 39 yards vs. S	S.F.
(9/13/81)Fulton Kuykendall for 20 yards at G	à.B.
(9/20/81) Tom Pridemore for 101 yards vs	S.F.
(11/23/81)Buddy Curry for 35 yards vs. N	۱in.
(1/9/83)*Bob Glazebrook for 35 yards vs. N	۱in.
(11/27/83) Kenny Johnson (2) for 26 & 31 yds vs G	à.B.
(9/23/84) Jeff Jackson for 35 yards vs. H	ou.
(9/22/85)John Rade for 38 yards vs. D	en.
(9/21/86) Bobby Butler for 33 yards at [)al.
(11/16/86) Joel Williams for 14 yards vs. 0	Chi.
(9/18/88) Robert Moore for 47 yards at 3	S.F.
(9/9/90)Deion Sanders for 82 yards vs. H	ou.
(12/23/90)Scott Case for 36 yards vs. LA Rai	ms
(12/30/90)Deion Sanders for 61 yards vs. [)al.
(12/15/91)Deion Sanders for 55 yards vs. S	ea.
(9/11/94) Darnell Walker for 44 yards vs. L	.A.
(11/5/95)Alton Montgomery for 71 yards vs. E	et.
(11/26/95)Jessie Tuggle for 27 yards at A	Arz.
(10/18/98) Eugene Robinson for 25 yards vs. N	I.O.
(12/27/98) Ronnie Bradford for 11 yards vs. N	∕lia.
(12/5/99) Ray Buchanan 52 yards vs. N	I.O.
(9/3/00) Ashley Ambrose for 36 yards vs. S	3.F.
(10/1/00) Tim Dwight for 70 yards at F	hi.
(11/24/02)Keion Carpenter for 41 yards at C	Car.
(11/16/03)Tod McBride for 15 yards at N	I.O.
(12/7/03) Kevin Mathis for 32 yards in OT vs. 0	Car.
(12/20/03) Juran Bolden for 41 yards at	Г.В.

[^] Ball was fumbled by teammate in end zone and recovered for a touchdown.

ALL-TIME LIST

(10/3/04) Kevin Mathis for 35 yards at Car.
(10/31/04) Kevin Mathis for 66 yards at Den.
(12/12/04)Rod Coleman for 39 yards vs. Oak.
(1/2/05) DeAngelo Hall for 48 yards at Sea.
(9/21/08)
(11/9/08)
(11/8/09)Tye Hill 62 yards vs. Was.
(10/10/10)
(12/27/10)Chauncey Davis 26 yards vs. N.O.
(09/11/11) Kroy Beirmann 50 yards at Chi.
(01/01/12) Curtis Lofton 26 yards vs. T.B.
(10/14/12) Asante Samuel 79 yards vs. OAK
(9/15/13) Osi Umenyiora for 68 yards vs. STL
(12/8/13) Sean Weatherspoon for 71 yards at GB
(9/18/14) Kemal Ishmael for 23 yards vs T.B.
(10/11/15)
(9/26/16) Deion Jones for 90 yards vs. N.O.
(10/2/16)Robert Alford for 30 yards vs. Car
(12/11/16) Deion Jones for 33 yards at L.A.
(2/5/17) Robert Alford for 82 yards vs. N.E.^
(12/16/18)Deion Jones for 41 yards vs. Ari.
(12/30/19) Deion Jones for 27 yards at T.B.

* 1982 NFC Playoffs | ^ Super Bowl LI

(10/2/94) Terance Mathis at LA Rar	ns
(10/27/94) Terance Mathis vs. F	hi.
(12/18/94)	ì.B.
(10/1/95) Terance Mathis vs. N	I.E.
(11/5/95) Terance Mathis vs. D	et.
(9/17/99) Terance Mathis at N	l.O.
(9/22/96)Terance Mathis vs. F	hi.
(11/29/98) Jamal Anderson at	Stl.
(10/15/00) Jamal Anderson at	Stl.
(10/14/01)Shawn Jefferson vs. \$	S.F.
(9/18/05)	ea.
(10/9/05)	I.E.
(11/13/05)Brian Finneran vs. G	ì.B.
(1/1/06)Brian Finneran vs. C	ar.
(12/7/08) Michael Jenkins at N	l.O.
(10/24/10)	
(11/17/13)	
(11/9/14)Harry Douglas at	
(9/27/15) Levine Toilolo at D	al.
(9/11/16) Mohamed Sanu vs. 7	г.В.
(9/18/16) Matt Ryan at O	
(9/23/18) Austin Hooper vs. N	
(9/23/18)	l.O.
(10/6/19) Austin Hooper at H	
(10/27/19) Calvin Ridley vs. S	ea.

(12/7/69)	Ron Acks rec. in the end	zone vs. N.O.
(10/3/71)	Tom Hayes for 20	yards at Det.

(10/10/71)	Tom Hayes for 25 yards vs. Stl.
(9/3/78)	Tom Moriarty rec. in end zone vs. Hou.
(10/21/79)	Rolland Lawrence for 41 yards at S.F.
(10/5/80)	Frank Reed for 16 yards vs. Det.
(10/14/90)	Bobby Butler for 62 yards vs. S.F.
(1/4/03)	Artie Ulmer for 1 yd at G.B. in NFC W.C.

(10/12/95)	Kevin Ross for 83 yards at Stl.
(10/16/05)	Demorrio Williams for 59 yards at N.O.

(9/17/67) Ron Smith for 99 yards at Bal.
(11/16/69) Mal Snider for 48 yards vs. Chi.
(12/17/78)Dennis Pearson for 100 yards at Stl.
(10/20/85)Cliff Austin for 94 yards vs. N.O.
(12/20/87) Sylvester Stamps for 97 yards vs. S.F.
(12/30/90)Keith Jones for 76 yards vs. Dal.
(10/13/91)Deion Sanders for 100 yards vs. S.F.
(10/13/92) Deion Sanders for 99 yards at Was.
(11/21/92) Deion Sanders for 73 yards at Buf.
(9/27/93)Tony Smith for 97 yards vs. Pitt.
(11/30/97) Byron Hanspard for 93 yards at Sea.
(12/7/97)Byron Hanspard for 99 yards at S.D.
(10/4/98) Tim Dwight for 93 yards vs. Car.
(9/10/00) Darrick Vaughn for 100 yards at Den.
(10/15/00) Darrick Vaughn for 96 yards at Stl.
(12/17/00) Darrick Vaughn for 88 yards at N.O.
(1/6/02) Darrick Vaughn for 96 yards at Stl.
(12/15/02) Allen Rossum for 91 yards vs. Sea.
(12/5/10) Eric Weems for 102 yards at T.B.
(1/15/11)* Eric Weems for 102 yards vs. G.B.

* 2010 Divisional Round Playoff Game

(10/25/70)
(9/29/74) Gerald Tinker for 72 yards vs. N.O. (10/23/83) Billy Johnson for 71 yards at NYJ (9/10/89) Deion Sanders for 68 yds. vs. LA Rams (10/28/90) Deion Sanders for 79 yards vs. Cin. (10/12/95) Eric Metcalf for 66 yards at Stl. (12/12/99) Winslow Oliver for 58 yards at S.F.
(10/23/83) Billy Johnson for 71 yards at NYJ (9/10/89) Deion Sanders for 68 yds. vs. LA Rams (10/28/90) Deion Sanders for 79 yards vs. Cin. (10/12/95) Eric Metcalf for 66 yards at Stl. (12/12/99) Winslow Oliver for 58 yards at S.F.
(9/10/89) Deion Sanders for 68 yds. vs. LA Rams (10/28/90) Deion Sanders for 79 yards vs. Cin. (10/12/95) Eric Metcalf for 66 yards at Stl. (12/12/99) Winslow Oliver for 58 yards at S.F.
(10/28/90) Deion Sanders for 79 yards vs. Cin. (10/12/95) Eric Metcalf for 66 yards at Stl. (12/12/99) Winslow Oliver for 58 yards at S.F.
(10/12/95) Eric Metcalf for 66 yards at Stl. (12/12/99) Winslow Oliver for 58 yards at S.F
(12/12/99) Winslow Oliver for 58 yards at S.F
(1/3/00)
(10/1/00) Tim Dwight for 70 yards at Phi.
(11/23/03)Allen Rossum for 59 yards vs. Tenn.
(10/24/04)Allen Rossum for 75 yards at K.C.
(11/23/08)Harry Douglas for 61 yards vs. Car.
(1/2/11) Eric Weems for 55 yards vs. Car.
(9/18/14)Devin Hester for 62 yards vs T.B.
(11/17/19) Kenjon Barner for 78 yards at Car.

	14
220 Michael Turner vs. Det., 22 att (9/7/08)	10
208 Michael Turner vs. Stl., 25 att (12/28/08)	1:
202 Gerald Riggs vs. N.O., 35 att (9/2/84)	13
197 Gerald Riggs vs. K.C., 26 att (12/8/85)	
192 Erric Pegram vs. S.F., 27 att (9/19/93)	10
188Jamal Anderson at Stl., 31 att (11/29/98)	12
180 Erric Pegram at Cin., 37 att (12/26/93)	12
178	12
173 Michael Vick at Min., 10 att (12/1/02)	12
172	12
172 Jamal Anderson vs. Stl., 22 att (11/1/98)	12
172 Gerald Riggs vs. Mia., 33 att (11/30/88)	12
167 William Andrews vs. N.O., 30 att (9/2/79)	12
166Michael Turner vs. Was., 18 att (11/8/09)	12
166Michael Vick vs. N.O., 12 att (11/26/06)	12
162	12
162Jamal Anderson vs. Stl., 20 att (11/2/97)	12
162Steve Broussard vs. Was., 26 att (1/2/9/)	12
161 William Andrews vs. Mia., 21 att (12/10/83)	12
	12
161	12
158	12
158	12
155	12
155Mike Rozier vs. Dal., 21 att (12/30/90)	12
153	12
152	12
152 Michael Turner vs. T.B., 32 att (12/14/08)	12
152	12
151 Michael Turner at N.O., 20 att (11/2/09)	12
150 William Andrews vs. Phi., 25 att (10/2/83)	12
150William Andrews vs. Det., 32 att (9/18/83)	12
148	12
148 Jamal Anderson at N.O., 27 att (12/13/98)	12
147 Jason Snelling at T.B., 25 att (1/3/10)	12
147 Jamal Anderson at Det., 30 att (12/20/98)	12
146 Warrick Dunn vs. NYG, 14 att (10/15/06)	11
145 Tevin Coleman vs. Arz., 11 att (12/16/18)	11
145Lynn Cain vs. LA Rams 35 att (10/7/84)	11
142 Warrick Dunn at N.O., 23 att (10/27/02)	11
141 Devonta Freeman at Dal, 30 att (9/27/15)	11
141 Michael Vick vs. Car., 14 att (12/7/03)	11
141 Gerald Riggs vs. LA Rams, 35 att (10/12/86)	11
140 Michael Turner at Cle., 19 att (10/10/10)	11
139 Devonta Freeman vs. S.F., 20 att (12/18/16)	11
139	11
139	11
139 Gerald Riggs vs. Sea., 23 att (10/13/85)	11
136Gerald Riggs vs. S.F., 28 att (9/30/84)	11
136Gerald Riggs vs. Ind., 30 att (12/7/86)	11
135Dave Hampton vs. Stl., 23 att (9/21/75)	11
134Warrick Dunn vs. T.B., 21 att (9/17/06)	11
134 Warrick Dunn vs. Car., 28 att (12/18/04)	11
134 Gerald Riggs vs. Was., 27 att (11/5/84)	
133	11
132Warrick Dunn at Car., 29 att (9/10/06)	11
	11

132 Warrick Dunn at Sea., 25 att (1/2/04)
132 Warrick Dunn vs. Det., 30 att (12/22/02)
132 Jamal Anderson vs. N.O., 25 att (10/18/98)
131 Michael Turner at Stl., 28 att (11/21/10)
131 Gerald Riggs vs. Det., 31 att (9/8/85)
131 William Andrews vs. S.D., 21 att (12/2/79)
129
129
129
129 William Andrews vs. G.B., 20 att (11/27/83)
129
129
128 Erric Pegram at LA Rams, 27 att (11/14/93)
127
127 Gerald Riggs vs. Was., 22 att (11/3/85)
127
127 Jim Butler vs. S.F., 17 att (10/4/70)
126 Devonta Freeman vs. L.A., 22 att (12/18/17)
126
126
125
125
124
123 Jamal Anderson at S.F., 13 att (9/27/98)
123
123
123 Lynn Cain vs. Min., 24 att (9/7/80)
123
122Jamal Anderson vs. Ind., 30 att (12/6/98)
122 Michael Turner at Det., 27 att (10/23/11)
121 Michael Turner vs. Cin., 23 att (10/24/10)
121
121 William Andrews vs. Phi., 24 att (9/10/79)
120 Michael Turner at S.D., 31 att (11/30/08)
120 Craig Heyward vs. NYJ, 19 att (9/24/95)
120 Gerald Riggs vs. Was., 23 att (9/20/87)
120
119 Jamal Anderson at Det., 25 att (11/12/00)
119 William Andrews vs. Rams, 21 att (11/21/82)
119 William Andrews vs. Rams, 21 att (10/11/81)
119
117 Michael Turner vs. Car., 24 att (11/23/08)
117
117 Jamal Anderson vs. Car., 31 att (10/4/98)
117 Craig Heyward vs. Stl., 20 att (11/19/95)
117 Junior Coffey vs. Cle., 17 att (10/30/66)
116 Devonta Freeman at Ten., 25 att (10/25/15)
115 Brian Hill at Car., 8 att (12/23/18)
115 Michael Vick at Den., 12 att (10/31/04)
115 William Andrews vs. Stl., 20 att (11/9/80)
115
115 Gerald Riggs vs. S.F., 19 att (9/18/88)
115 John Settle vs. Sea., 21 att (10/2/88)
115 Mike Rozier vs. T.B., 23 att (12/2/90)
114 Michael Turner vs. Phi., 21 att (9/18/11)
114 Michael Turner at N.O., 30 att (9/26/10)
114
114

113 Gerald Riggs vs. Hou., 21 att (10/25/87)	
112 Michael Turner at Car., 28 att (12/12/10)	
112 Gerald Riggs vs. Cin., 23 att (11/15/87)	
112	
111 Michael Turner at Car., 9 att (11/15/09)	
111	
111 William Andrews vs. Was., 24 att (11/30/80)	
111 Gerald Riggs vs. Stl., 29 att (9/14/86)	
110 Michael Turner vs. G.B., 23 att (11/28/10)	
110 Jamal Anderson vs. NYG, 29 att (10/11/98)	
110	
109Michael Vick vs. Stl., 12 att (9/19/04)	
109 Jamal Anderson vs. Car., 22 att (11/3/96)	
109Gerald Riggs vs. Dal., 25 att (9/21/86)	
108Jamal Anderson at Car., 14 att (9/1/96)	
108 William Andrews vs. S.F., 24 att (12/19/82)	
108 Gerald Riggs vs. Stl., 29 att (9/14/86)	
107	
107 Michael Turner vs. T.B., 24 att (11/7/10)	
107	
107 Jamal Anderson vs. K.C., 28 att (12/24/00)	
107 Sonny Collins vs. S.F., 31 att (11/14/76)	
106 Devonta Freeman vs. Det., 21 att (9/24/17)	
106 Jerious Norwood vs. Arz., 6 att (10/1/06)	
106 Dave Hampton vs. Den., 26 att (11/23/75)	
105 Michael Turner vs. Car., 28 att (9/20/09)	
105William Andrews vs. S.F., 18 att (12/4/80)	
104Michael Turner vs. K.C., 23 att (9/21/08)	
104Jamal Anderson at N.E., 32 att (11/8/98)	
104Michael Vick at NYG, 15 att (11/21/04)	
104Bubba Bean vs. Rams, 17 att (11/19/79)	
104 Cliff Austin vs. N.O., 27 att (9/7/86)	
104Steve Broussard vs. S.F., 10 att (10/13/91)	
104Dave Hampton vs. N.O., 19 att (9/16/73)	
103 Michael Turner vs. Car., 13 att (9/30/12)	
103 Warrick Dunn vs. Oak., 25 att (12/12/04)	
103Jamal Anderson vs. Mia., 18 att (12/27/98)	
103 Jamal Anderson at Det., 16 att (10/6/96)	
103 Art Malone vs. Rams, 18 att (10/1/72)	
102 Michael Turner vs. Dal., 20 att (11/4/12)	
102Byron Hanspard vs Arz., 26 att (12/26/99)	
102 Craig Heyward at N.O., 25 att (9/17/95)	
102 Lynn Cain vs. Det., 21 att (10/5/80)	
102John Settle vs. N.O., 10 att (9/11/88)	
102 Mike Rozier vs. Rams, 21 att (12/23/90)	
101 Michael Vick vs. Arz., 11 att (10/1/06)	
101	
101 William Andrews vs. Phi., 18 att (12/7/80)	
101 William Andrews vs. Hou., 25 att (11/19/81)	
101 Dave Hampton vs. N.O., 25 att (10/5/75)	
101	
101	
100	
100 Michael Turner vs. Ten., 21 att (11/20/11)	
100 Michael Turner at Chi., 10 att (9/11/11)	
100 Warrick Dunn at N.O., 22 att (10/16/05)	
100 T. J. Duckett at Car., 14 att (9/28/030	

100	. Jamal Anderson vs. S.F., 31 att (11/15/98)
100	Sonny Collins vs. Sea., 17 att (11/7/76)
100	William Andrews vs. S.F., 21 att (9/28/80)
100	Warrick Dunn vs. S.F., 27 att (11/4/07)

000 11' 1 0 40 (40 (00 (40)
300 Julio Jones vs. Car., 12 rec (10/02/16)
259
253Julio Jones at T.B., 12 rec (11/26/17)
210Roddy White at S.F., 8 rec (10/11/09)
201 Roddy White vs. Cin., 11 rec (10/24/10)
198Terance Mathis at N.O., 6 rec (12/13/98)
193 Andre Rison at Det., 14 rec (9/4/94)
193
190 Michael Haynes vs. Was., 6 rec (12/17/89)
190 Ken Burrow vs. Det., 6 rec (10/3/71)
190 Ken Burrow vs. N.O., 8 rec (12/19/71)
189Julio Jones vs Ari., 10 rec (11/30/14)
187 Michael Haynes vs. N.O., 6 rec (11/24/91)
184 Terance Mathis vs. Rams, 10 rec (11/19/95)
182Julio Jones vs. STL 11 rec (9/15/13)
182 Quentin McCord vs. Det., 7 rec (12/22/02)
182 Michael Haynes vs. N.O., 7 rec (9/12/93)
179 Alfred Jenkins vs. N.O., 5 rec (11/1/81)
178 Julio Jones vs. Car, 9 rec (12/27/15)
177
174 Julio Jones vs. S.D., 9 rec (20/23/16)
173 Julio Jones vs. Cin., 9 rec (9/30/18)
173 Bert Emanuel vs. Rams, 9 rec (12/15/96)
172 Andre Rison vs. S.F., 9 rec (10/14/90)
169Julio Jones at Phi. 10 rec (9/6/18)
169
169 Stacey Bailey vs. Dal., 4 rec (9/25/88)
168
166Julio Jones vs. Jax., 10 rec (12/22/19)
166Terance Mathis at Pitt., 12 rec (10/25/99)
164
164Roddy White at N.O., 10 rec (12/7/08)
164Ken Burrow vs. S.F., 5 rec (10/28/73)
163 Terance Mathis at Den., 8 rec (11/20/94)
162Julio Jones vs. T.B., 12 rec (11/1/15)
162
161
161 Julio Jones vs T.B., 9 rec (9/18/14)
160 Julio Jones vs. Ind., 9 rec (11/22/15)
159 Stacey Bailey vs. Was., 9 rec (12/4/83)
158 Stacey Bailey vs. Rams, 7 rec (10/7/84)
155 Eric Metcalf at N.O., 11 rec (9/17/95)
154Andre Rison vs. N.O., 10 rec (10/7/90)
153 Roddy White at Det., 8 rec (12/22/12)
153 Billy Johnson vs. N.O., 11 rec (10/20/85)
153 Wallace Francis vs. NYG, 7 rec (10/1/78)
152 Julio Jones vs. Sea. 10 rec (10/27/19)
152 Alfred Jenkins vs. Was., 7 rec (9/25/77)
149 Julio Jones at N.O. 7 rec (12/24/17)
149

149 Tony Gonzalez vs. NE 12 rec (9/29/13)	127 Julio Jones at Sea., 11 rec (10/2/11)
148 Shawn Jefferson vs. S.F., 7 rec (9/3/00)	127 Roddy White vs. Car., 7 rec (9/23/07)
148 Wallace Francis vs. S.F., 4 rec (12/14/80)	126 Shawn Collins vs. G.B., 5 rec (10/1/89)
148Michael Haynes vs. Dal., 5 rec (12/22/91)	125
147 Julio Jones at N.O. 11 rec (11/22/18)	124 Terance Mathis vs. Phi., 10 rec (11/27/94)
147 Julio Jones at T.B. 6 rec (11/25/12)	124 Andre Rison vs. G.B., 8 rec (12/1/91)
147	123 Roddy White vs. Arz., 8 rec (11/18/12)
147 Alfred Jenkins vs. S.F., 7 rec (12/14/75)	123 Julio Jones at Phi, 5 rec (10/28/12)
147 Roddy White vs. Ten., 7 rec (11/20/11)	123 Tony Gonzalez at Wsh., 13 rec (10/7/12)
146 Calvin Ridley vs. N.O. 7 rec (9/23/18)	123 Terance Mathis at Car., 4 rec (9/1/96)
146Roddy White at Stl., 10 rec (12/2/07)	123 Terance Mathis vs. K.C., 13 rec (9/18/94)
146 Floyd Dixon vs. Phi., 8 rec (10/5/86)	123
144 Julio Jones vs. TB, 10 rec (10/14/18)	123
144 Alex Hawkins vs. Phi., 9 rec (9/18/66)	122Tony Gonzalez at N.O. 11 rec (11/11/12)
143 Roddy White at Buf., 10 rec (12/1/13)	122 Eric Metcalf at Cin., 9 rec (11/24/96)
143 Jim Mitchell vs. LA Rams, 4 rec (9/26/71)	122 Alfred Jenkins vs. Rams, 7 rec (11/5/72)
141 Julio Jones vs. Phi., 9 rec (9/14/15)	121 Julio Jones at Wsh., 7 rec (11/4/18)
141Roddy White at SF, 12 rec (12/23/13)	121
141 Roddy White at Arz., 12 rec (12/23/07)	121 Bert Emanuel at T.B., 9 rec (10/22/95)
140	120
140	120 Wes Chesson vs. Rams, 7 rec (11/5/72)
140 Stacey Bailey vs. Phi., 8 rec (12/16/84)	120 Paul Flatley vs. Phi., 4 rec (12/14/69)
139 Julio Jones at Sea, 7 rec (10/16/16)	120 Roddy White vs. Min., 10 rec (11/27/11)
139 Roddy White vs. Buf., 8 rec (12/27/09)	119 Julio Jones at T.B., 8 rec (11/9/14)
138Julio Jones at TB., 9 rec (12/30/18)	119 Roddy White vs. K.C., 5 rec (9/21/08)
138 Roddy White vs. Bal., 12 rec (11/11/10)	119
138 Wallace Francis vs. Den., 8 rec (9/16/79)	118 Julio Jones vs. Dal. 6 rec (11/18/18)
137 Julio Jones at S.F., 10 rec (11/8/15)	118 Julio Jones at Car, 6 rec (11/5/17)
136 Bert Emanuel vs. Arz., 4 rec (12/24/94)	118 Julio Jones at Jax, 9 rec (12/20/15)
136 Billy Johnson vs. Raid., 6 rec (12/1/85)	118Roddy White vs. Dal. 7 rec (11/4/12)
136	118
136	118
135Julio Jones at Phi, 135 rec (11/13/16)	117 Austin Hooper at Ari. 8 rec (10/13/19)
135 Julio Jones at NYG, 13 rec (9/20/15)	117 Roddy White at Car., 9 rec (12/9/12)
135Roddy White vs. Jax., 10 rec (12/15/11)	117
134 Julio Jones at S.F., 13 rec (12/15/19)	117 Terance Mathis at N.E., 8 rec (11/8/98)
134 Harry Douglas at TB, 6 rec. (11/17/13)	117 Junior Miller vs. N.E., 8 rec (9/14/80
134	116
133	116 Julio Jones vs N.O., 7 rec (9/7/14)
132 Tevin Coleman at Den., 4 rec (10/09/16)	116 Tony Martin vs. N.O., 7 rec (10/18/98)
132	116 Bert Emanuel vs. Min., 9 rec (9/8/96)
132	116
131	115 Julio Jones at Mia, 9 rec (9/22/13)
131	115
131	115
131 Alfred Jenkins vs. N.O., 7 rec (9/2/79)	114 Roddy White at N.O., 7 rec (11/11/12)
130 Austin Hooper vs. Ten. 9 rec (9/29/19)	114 Brian Finneran at Min., 5 rec (12/1/02)
130 Terance Mathis at S.F., 7 rec (9/27/98)	113 Julio Jones vs. K.C., 7 rec (12/4/16)
129 Julio Jones vs. Dal., 5 rec (11/4/12)	113 Roddy White at Phi., 8 rec (10/21/08)
129	113 Alfred Jackson vs. S.F., 4 rec (11/22/78)
129	113 Michael Haynes vs. T.B., 5 rec (12/13/92)
128Julio Jones at Ind. 8 rec (9/22/19)	113 Paul Flatley vs. Rams, 6 rec (9/28/69)
128 Julio Jones at N.O., 8 rec (12/26/11)	112 Roddy White at S.D., 6 rec (11/30/08)
128 Terance Mathis at S.F., 7 rec (12/4/94)	112 Roddy White vs. Chi., 9 rec (10/12/08)
128 George Thomas vs. Min., 7 rec (9/8/91)	112
128Andre Rison vs. S.F., 11 rec (9/23/90)	112 Michael Haynes vs. Rams, 6 rec (12/8/91)
127	111
127 11160 (12/20/11)	

111 Julio Jones vs. T.B., 8 rec (11/03/16)
111Roddy White at Pitt., 13 rec (9/12/10)
111 Jim Mitchell vs. N.O., 7 rec (9/16/73)
110 Tony Gonzalez at N.O., 8 rec (9/26/10)
110 Roddy White at N.O., 8 rec (10/21/07)
110 Billy Johnson vs. Den., 7 rec (9/22/85)
110
110 Lynn Cain vs. Oak., 6 rec (10/24/79)
110
110 Michael Haynes vs. Rams, 4 rec (10/27/91)
109 Shawn Jefferson at Oak., 7 rec (11/26/00)
109Tony Martin at N.O., 8 rec (12/13/98)
109 Bert Emanuel at Rams, 4 rec (11/10/96)
109 Stacey Bailey vs. N.O., 7 rec (10/9/83)
109Milton Barney vs. Rams, 6 rec (10/18/87)
109Alfred Jackson vs. Pitt., 5 rec (11/15/81)
109 Jim Mitchell vs. Rams, 7 rec (12/1/74)
108Julio Jones at Ari. 8 rec (10/13/19)
108Julio Jones vs. GB 5 rec (9/17/17)
108Julio Jones vs. NE 6 rec (9/29/13)
108Julio Jones at K.C. 6 rec (9/9/12)
108 Roddy White at N.O., 4 rec (11/2/09)
108Roddy White vs. T.B., 4 rec (11/20/05)
108 Maurice Smith at Arz., 2 rec (9/30/01)
108Bert Emanuel vs. Stl., 6 rec (11/2/97)
108 Wallace Francis vs. Rams, 10 rec (12/9/79)
108Arthur Cox vs. NYJ, 4 rec (11/9/86)
107Julio Jones at Cle., 7 rec (11/11/18)
107
107Terance Mathis at Car., 8 rec (10/26/97)
107
107
107
106
106 Julio Jones at G.B., 8 rec (12/9/18)
106 Julio Jones at Oak., 5 rec (9/18/16)
106 Andre Rison vs. Det., 6 rec (9/5/93)
106 Stacey Bailey vs. Phi., 7 rec (10/2/83)
106 Stacey Bailey vs. Rams, 6 rec (10/16/83)
106William Andrews vs. Den., 3 rec (12/5/82)
106 Alfred Jenkins vs. Oak., 4 rec (11/30/75)
106 Alfred Jenkins vs. Den., 6 rec (11/23/75)
106John Settle vs. S.D., 10 rec (11/13/88)
106 Eric Metcalf at T.B., 4 rec (10/22/95)
105 Calvin Ridley vs. Phi. 8 rec (9/15/19)
105Julio Jones at N.Y.G., 11 rec (10/5/14)
105Tony Martin vs. Mia., 3 rec (12/27/98)
105 Floyd Dixon vs. Was., 5 rec (9/20/87)
105
105Harmon Wages vs. N.O., 3 rec (12/7/69)
105 Michael Haynes vs. Was., 2 rec (11/10/91)
105
104Julio Jones vs NYG, 9 rec (12/21/92)
104
104
104
104 Roddy White vs. Phi., 9 rec (12/6/09)
104Roddy White vs. Ind., 6 rec (11/22/07)

104 Roddy White vs. Dal., 3 rec (12/16/06)
104Alge Crumpler vs. Det., 4 rec (11/24/05)
104Brian Finneran at Car., 5 rec (11/24/02)
104 Bert Emanuel at N.O., 6 rec (9/17/95)
104 Bert Emanuel vs. Det., 7 rec (11/5/95)
104Billy Johnson vs. S.F., 6 rec (11/20/83)
103 L. Hankerson vs. Hou., 6 rec (10/4/15)
103 Jacob Tamme vs. T.B., 10 rec (11/1/15)
103 Brian Finneran vs. N.E., 5 rec (10/9/05)
103
102 Roddy White vs. Den., 8 rec (9/17/12)
102 Roddy White vs. Den., 5 rec (11/16/08)
102 Tim Dwight at Car., 5 rec (11/28/99)
102 Terance Mathis at Car., 8 rec (12/17/95)
102 Stacey Bailey vs. Min., 4 rec (9/16/84)
102
102 Alfred Jenkins vs. Hou., 5 rec (11/28/76)
102 Alfred Jenkins vs. Stl., 5 rec (12/17/78)
101 Roddy White at Cle., 5 rec (10/10/10)
101 Terance Mathis at Dal., 5 rec (10/20/96)
101
101 Alfred Jenkins vs. G.B., 6 rec (12/12/76)
101
101 Michael Haynes vs. Dal., 5 rec (12/21/92)
100Roddy White at Bal., 9 rec (10/19/14)
100
100 Trevor Gaylor vs. N.O., 3 rec (11/17/02)
100
100Bert Emanuel at Buf., 6 rec (11/12/95)
100 Andre Rison vs. Cle., 6 rec (12/16/90)
100 Andre Rison vs. Mia., 7 rec (10/11/92)

503Matt Ryan vs. Car., 28-of-37 (10/02/16)
460 Matt Schaub vs. Sea., 39-of-52 (10/27/19)
448
431 Chris Chandler vs. Buf., 28-of-40 (12/23/01)
421 Matt Ryan vs. NE, 34-of-54 (9/29/13)
419 Matt Ryan vs. Cin, 29-of-39 (9/20/18)
416 Steve Bartkowski vs. Pitt., 33-of-50 (11/15/81)
411 Matt Ryan at N.O., 34-of-52 (11/11/12)
397 Matt Ryan vs. Ten., 35-of-53 (9/29/19)
397 Matt Ryan vs. T.B., 37-of-45 (11/1/15)
396 Matt Ryan Oak., 23-of-34 (9/18/16)
386 Jeff George at N.O., 27-of-39 (9/17/95)
384 Matt Ryan vs. Jax., 32-of-45 (12/22/19)
379 Matt Ryan vs. NYG, 31-of-39 (10/22/18)
378 Matt Ryan at T.B., 31-of-44 (12/30/18)
378Steve Bartkowski vs. Stl., 31-of-47 (11/9/80)
377 Matt Ryan at N.O., 35-of-47 (11/22/18)
375 Matt Ryan vs. NE, 24-of-39 (12/8/14)
375 Steve Bartkowski vs. Raid., 36-of-54 (9/19/82)
374 Matt Ryan vs. N.O., 26-of-35 (9/23/18)
374Matt Ryan vs. Stl, 33-of-43 (9/15/13)
374Wade Wilson vs. Rams, 31-of-47 (12/27/92)
373 Matt Ryan at N.O., 34-of-52 (12/26/11)
371 Steve Bartkowski vs. Hou., 18-of-25 (11/29/81)

369 Matt Ryan at Car., 25-of-40 (9/30/12)
366 Steve Bartkowski vs. Det. 24-of-34 (9/18/83)
366 Chris Miller vs. N.O., 23-of-44 (10/7/90)
364 Jeff George vs. Phi., 26-of-46 (11/27/94)
363 Matt Ryan at NYG, 30-of-46 (9/20/15)
363 Bobby Hebert vs. Rams, 28-of-49 (12/15/96)
362 Jeff George vs. Det., 31–of–40 (11/5/95)
361Matt Ryan vs. NE, 30-of-41 (11/30/14)
361 J. Harrington vs. Car., 31-of-44 (9/23/07)
356 Matt Ryan at Ari., 30-of-36 (10/13/19)
355 Matt Ryan vs. T.B., 31-of-41 (10/14/18)
353 Matt Ryan at T.B., 26-of-32 (11/25/12)
352 Doug Johnson vs. Min., 28-of-40 (10/5/03)
352Chris Chandler at G.B., 29-of-50 (11/18/01)
352 Jeff George vs. Rams, 20-of-34 (11/19/95)
351Matt Ryan vs. N.O., 29-of-52 (11/13/11)
351 Chris Miller vs. Chi., 30-of-48 (9/27/92)
350
350Dave Archer vs. NYJ, 21-of-36 (11/9/86)
348 Matt Ryan at SF, 37-of-48 (12/23/13)
345
345 Chris Chandler at N.O., 19-of-28 (12/13/98)
344 Matt Ryan T.B., 25-of-34 (11/03/16)
342 Matt Ryan at Car., 34-of-49 (12/9/12)
342 Matt Ryan vs. Dal., 24-of34 (11/4/12)
340
340 Chris Miller vs. Rams, 28-of-39 (10/8/89)
337 Michael Vick vs. Det., 20-of-38 (12/22/02)
337 Chris Miller vs. S.F., 25-of-41 (9/23/90)
335 Matt Ryan vs. Sea., 27-of-42 (10/16/16)
335 Erik Kramer vs. Rams, 27–of–46 (10/18/87)
334
334
332 Steve Bartkowski vs. Mia., 18-of-36 (9/21/80)
331
330
330
330
329
328 Jeff George at N.O., 29-of-49 (11/13/94)
326
325
324
322
321
320 Matt Ryan vs. Phi., 27-of-43 (9/15/19)
320Matt Ryan at Car., 22-of-38 (12/11/11) 319Matt Ryan vs. NYJ, 36-of-45 (10/7/13)
319Matt Ryan at Chi., 31-of-47 (9/11/11)
317
317
317
316
316
316
315

315Chris Chandler at Car., 24-of-42 (11/28/99)
315 Chris Redman at Arz., 28-of-42 (12/23/07)
315Bobby Hebert vs. Dal., 24-of-32 (11/21/93)
313
313Matt Ryan vs. Car., 20-of-34 (12/8/19)
313Matt Ryan at Car., 24-of-38 (11/5/17)
313 Steve Bartkowski vs. NYJ, 25-of-36 (10/23/83)
312Matt Ryan vs. N.O., 35-of-50 (11/28/19)
312Steve Bartkowski vs. N.O., 22-of-38 (9/2/79)
311 Matt Ryan at Buf, 28-of-47 (12/1/13)
311 Steve Bartkowski vs. NYG, 24-of-28 (10/25/81)
310Matt Ryan vs. NE, 26-of-37 (12/14/14)
310Jeff George at Car., 29-of-53 (12/17/95)
310Chris Miller vs. Was., 17-of-35 (12/17/89)
309 Bob Berry vs. Det., 13-of-23 (10/3/71)
306Matt Ryan vs. Car., 23-of-30 (12/27/15)
306 Michael Vick vs. T.B., 21-of-38 (11/20/05)
306 Chris Chandler vs. S.F., 19-of-37 (1/3/00)
305 Steve Bartkowski vs. S.F., 19-of-37 (12/14/75)
304 Matt Ryan at Ind., 29-of-34 (9/22/19)
304
304
304 Bobby Hebert at Cin., 23-of-40 (11/24/96)
304 Matt Ryan at S.F., 30-of-45 (11/8/15)
303 Chris Redman vs. N.O., 23-of-34 (12/13/09
303 Mike Moroski vs. G.B., 22-of-35 (11/27/83)
302 Bob Berry vs. G.B., 28-of-44 (9/27/70)
301Matt Ryan at Arz, 34 of 61 (10/27/13)
301 Matt Ryan vs. Arz., 28-of-46 (11/18/12)
301Matt Ryan vs. Chi., 22-of-30 (10/12/08)
301Bob Berry vs. Rams, 15-of-22 (9/26/71)
301Steve Bartkowski vs. S.F., 28-of-39 (11/20/83)
300 Chris Miller vs. Min., 27–of–41 (9/8/91)

75Harold Alexander vs. Chi. (10/3/93)
75John James vs. Oak. (11/30/75)
72John James vs. N.O. (9/16/73)
71
70 Michael Koenen at Car. (11/15/09)
70Billy Lothridge vs. Cle. (10/27/68)
69Matt Bosher at NYG (9/20/15)
68 Matt Bosher at Den. (10/9/16)
68Rick Donnelly vs. Was. (11/3/85)
68 Rick Donnelly vs. Phi. (10/5/86)
67 Michael Koenen at Sea. (9/18/05)
67 John James vs. N.O. (10/31/76)
66Matt Bosher vs. L.A. (12/11/16)
66Matt Bosher vs. N.O. (9/7/14)
65 Michael Koenen at Cin. (10/29/06)
65Rick Donnelly vs. Chi. (11/16/86)
65 Scott Fulhage vs. N.E. (10/15/89)

90tWarrick Dunn vs. NYG (10/15/06)
81t Michael Turner vs. T.B. (1/1/12)
78t Jerious Norwood vs. Arz. (10/1/06)
75 Devonta Freeman vs. N.O. (1/1/17)
77 Byron Hanspard vs. Oak. (9/14/97)
70Michael Turner vs. Stl. (12/28/08)
69t Jerious Norwood at Was. (12/3/06)
69t Warrick Dunn vs. N.O. (10/19/03)
67t Jerious Norwood vs. NYG (10/15/07)
67 Mike Rozier vs. Dal. (12/30/90)
66t
66t
65 Warrick Dunn vs. NYJ (10/24/05)
65 Ernie Wheelwright vs. Rams (9/11/66)
62John Settle vs. N.O. (9/11/88)
61Michael Turner vs. Phi (9/18/11)
60tJim Butler vs. Det. (12/8/68)
60t Bubba Bean vs. T.B. (11/4/79)
60Warrick Dunn vs. Arz. (9/26/04)
59Warrick Dunn at Buf. (9/25/05)
59t Warrick Dunn at Pitt. (11/10/02)
58tMichael Turner vs. Was. (11/8/09)
58Michael Vick vs. Arz. (9/26/04)
58 Maurice Smith vs. N.E. (11/4/01)
57Byron Hanspard vs. Den. (9/28/97)
57 Gerald Riggs vs. N.O. (9/2/84)
56Warrick Dunn at N.O. (10/27/02)
56 Dave Hampton vs. Rams (10/1/72)
55 Tevin Coleman at Car. (12/24/16)
55Steven Jackson vs. Ari. (11/30/14)
55 Michael Turner at Cle. (10/10/10)
55T.J. Duckett vs. Min. (10/5/03)
55t Haskel Stanback vs. Det. (9/23/79)
54 Warrick Dunn at N.O. (11/16/03)
53 Michael Turner at Chi. (9/11/11)
53Bob Christian at Car. (11/25/01)
53 Byron Hanspard vs. Phi. (12/14/97)
51 Michael Vick vs. N.O. (11/26/06)
50 Steven Jackson at NO (9/8/13)
50 Michael Turner at Det (10/23/11)
50Gerald Riggs vs. K.C. (12/8/85)
50t Steve Broussard vs. Cin. (10/28/90)

98t Bobby Hebert to Michael Haynes
vs. N.O. (10/12/93
94t Chris Chandler to Jamal Anderson vs. Car (9/23/01)
93t Matt Ryan to Olamide Zaccheaus vs. Car (12/8/19)
90t Matt Ryan to Roddy White at S.F. (10/11/09)
89tChris Miller to Michael Haynes vs. Was (9/13/92)
88tMatt Ryan to Austin Hooper at Chi. (9/10/17)

88t Bob Berry to Harmon Wages vs N.O. (12/7/69)
86tDoug Johnson to Warrick Dunn vs. Ten. (11/23/03)
86tSteve Bartkowski to William Andrews
vs. Den. (12/5/82)
85tJeff George to Bert Emanuel vs. Arz. (12/24/94)
84Bob Berry to Ken Burrow vs. N.O. (12/19/71)
82t Randy Johnson to Ray Ogden vs. S.F. (12/10/67)
81t Matt Ryan to Julio Jones vs. Stl (9/15/13)
81 Jeff George to Terance Mathis at S.F. (12/4/94)
81tSteve Bartkowski to Wallace Francis
vs. S.F. (12/14/80)
80tMatt Ryan to Harry Douglas at TB (11/17/13)
80t Matt Ryan to Julio Jones at T.B. (11/25/12)
80t Matt Ryan to Julio Jones at Ind (11/6/11)
80tChris Miller to Michael Haynes vs. N.O. (11/24/91)
79t Matt Ryan to Julio Jones at G.B. (12/8/14)
79t Chris Chandler to Maurice Smith at Arz. (9/30/01)
78t Chris Chandler to Terance Mathis vs. S.F. (11/15/98)
75t Matt Ryan to Taylor Gabriel at Phi. (11/13/16)
76t Steve Bartkowski to Floyd Hodge vs. S.F. (9/25/83)
75t Matt Ryan to Calvin Ridley vs. N.O. (9/23/18)
75t Matt Ryan to Calvin Ridley at Car. (12/23/18)
75t Matt Ryan to Julio Jones vs. Car. (10/2/16)
75t Matt Ryan to Julio Jones at Car. (12/11/11)
75t Tom Moore to Tommy McDonald vs. Bal. (11/12/67)
75t Chris Miller to Andre Rison vs. S.F. (10/14/90)
75t Billy Joe Tolliver to Michael Haynes
vs. Was. (11/10/91)
,

59 Matt Bryant vs. K.C. (12/4/16)
59 Morten Andersen vs. S.F. (12/24/95)
58
57Matt Bryant at T.B. (12/18/17)
56Giorgio Tavecchio vs. NYG (10/22/18)
56Matt Bryant vs. Car. (12/31/17)
55 Matt Bryant vs. Cin. (9/30/18)
55 Matt Bryant vs. N.O. (11/29/12)
55Matt Bryant vs. Oak. (10/14/12)
55Jay Feely, at Arz. (9/30/01)
55 Morten Andersen at N.O. (10/12/97)
55 Morten Andersen vs. N.O. (12/10/95)
54Matt Bryant vs. Chi. (10/12/14)
54 Shayne Graham vs. Car. (12/27/15)
54 Morten Andersen at Dal. (10/20/96)
54Morten Andersen vs. N.E. (10/1/95)
54 Norm Johnson vs. Det. (9/5/93)
54 Norm Johnson vs. NYJ (9/6/92)
54 Norm Johnson vs. N.E. (11/29/92)
54Paul McFadden vs. Buf. (11/5/89)
53 Matt Bryant vs. Dal. (11/18/18)
53Matt Bryant vs. GB. (9/17/17)
53Matt Bryant at Car. (11/5/17)
53 Matt Bryant vs. Car. (10/2/16)
53Matt Bryant vs. Cle. (11/23/14)

53 Matt Bryant vs. Sea (11/10/13)
53 Matt Bryant at Wsh. (10/7/12)
53 Morten Andersen at NYJ (10/25/98)
53 Greg Davis vs. Phi. (11/18/90)
54 Shayne Graham at T.B. (12/6/15)
52 Matt Bryant at Phi. (9/6/18)
52 Matt Bryant vs. N.O. (12/7/17)
52Matt Bryant vs. Chi. (10/12/14)
52 Matt Bryant vs. N.O. (9/7/14)
52 Matt Bryant at Mia (9/22/13)
52Jay Feely, at G.B. (9/8/02)
52Jay Feely, vs. Buf. (12/23/01)
52 Morten Andersen vs. S.F. (12/24/95)
52Norm Johnson vs. Mia. (10/11/92)
52Greg Davis vs. G.B. (11/6/88)
52 Mick Luckhurst vs. Sea. (10/13/85)
52 Mick Luckhurst vs. Rams (10/7/84)
52 Nick Mike-Mayer vs. S.F. (10/28/73)
51 Matt Bryant at Car. (12/24/16)
51 Matt Bryant vs. N.O. (9/7/14)
51 Matt Bryant vs. Wsh (12/15/13)
51
51
50 Matt Bryant vs. Dal. (11/12/17)
50 Matt Bryant vs. Mia. (10/15/17)
50 Matt Bryant vs. S.F. (12/18/16)
50 Matt Bryant vs. at T.B. (11/3/16)
50 Matt Bryant at N.O. (12/21/14)
50 Matt Bryant at G.B. (12/8/14)
50Matt Bryant at Sea (10/2/11)
50Younghoe Koo vs. Car. (12/8/19)

61t	Deion Sanders vs. Dal. (12/30/90)
60	Ray Buchanan vs. T.B. (11/5/00)
60	Deion Sanders at T.B. (12/24/05)

79t Deion Sanders vs. Cin. (10/28/90)
78t
77t
75t
75t John Mallory vs. Min. (12/20/70)
74Darrien Gordon vs. Dal. (11/11/01)
73 Eric Weems at Oak. (9/18/16)
72 Allen Rossum vs. Phi. (11/2/03)
72t
71t
71 Billy Johnson vs. LA Rams (11/21/82)
70t
70t
68t Deion Sanders vs. LA Rams (9/10/89)
67Darrien Gordon at Ind. (12/16/01)
66t Eric Metcalf at Stl (10/12/95)
62t Devin Hester vs. T.B. (9/18/14)
61t
60Dennis Pearson vs. Det. (9/23/79)
68Lew Barnes vs. Phi. (10/30/88)
59t Allen Rossum vs. Ten. (11/23/03)
58t
57 Ray Brown vs. Phi. (11/11/73)
57 Al Dodd vs. Chi. (10/13/74)
56 Kenny Johnson vs. Chi. (9/23/80)
55t Eric Weems vs. Car (1/2/11)
51
, , , , , , , , , , , , , , , , , , , ,

101t
95tChevis Jackson vs. N.O. (11/9/08)
90t Deion Jones at N.O. (9/26/16)
90tKen Reaves vs. LA Rams (10/20/68)
87t Rolland Lawrence vs. Oak. (11/30/75)
85Aaron Beasley at S.F. (9/12/04)
82t Deion Sanders vs. Hou. (9/9/90)
81t Rolland Lawrence vs. S.D. (10/21/73)
79t
77t Lee Calland vs. Bal. (9/17/67)
74 Vinnie Clark vs. T.B. (10/9/94)
73t Jimmy Burson vs. S.F. (12/15/68)
72t Rick Byas vs. N.O. (11/20/77)
71tSean Weatherspoon (12/8/13)
71t Alton Montgomery vs. Car. (9/3/95)
68tOsi Umenyiora vs. Stl (9/15/13)
66t Kevin Mathis at Den. (10/31/04)
65 DeAngelo Hall at T.B. (12/24/05)
65tTom Hayes vs. N.O. (9/16/73)
62t
62t Rob Rigale vs. Min. (12/4/66)

54t John Mallory vs. LA Rams (10/17	/71)
50t	/75)

^{*} Ball was fumbled by teammate and run in for a TD.

93t	Byron Hanspard at Sea. (11/30/97)
92	Jerious Norwood vs. Stl. (12/28/08)

^{* 2010} Divisional Playoff Game

102t Eric Weems vs. G.B. (1/15/11)
102t Eric Weems at T.B. (12/5/10)
100t
100t Deion Sanders vs. S.F. (10/13/91)
100t Dennis Pearson vs. Stl. (12/17/78)
99t
99t Deion Sanders vs. Was. (9/13/92)
99t
97t Tony Smith vs. Pitt. (9/27/93)
97t
96t Darrick Vaughn at Stl. (1/6/02)
96t Darrick Vaughn at Stl. (10/15/00)
94t Cliff Austin vs. N.O. (10/20/85)
93tTim Dwight vs. Car. (10/4/98)

91t Allen Rossum vs. Sea (12/15/02)
88t Darrick Vaughn at N.O. (12/17/00)
85 Jerious Norwood vs. Chi. (10/12/08)
82 Jim Butler vs. G.B. (11/22/71)
80Ron Smith vs. Chi. (11/27/66)
76t Keith Jones vs. Dal. (12/30/90)
76 Jerious Norwood at Ten. (10/7/07)
74
73t
72Deion Sanders vs. N.O. (10/29/89)
66Devin Hester vs Car (12/28/14)
62 Eric Weems vs. Chi. (10/18/09)
61 Adam Jennings vs. Sea. (12/30/07)

CAREER IDD & 300 YARD GAMES

Michael Turner
Gerald Riggs25
William Andrews2
Jamal Anderson
Warrick Dunn
Devonta Freeman8
Michael Vick8
Dave Hampton7
Erric Pegram4
Steve Broussard3
Lynn Cain
Craig Heyward3
Mike Rozier3
John Settle
Jason Snelling2
Jerious Norwood2
Jim Butler2
Sonny Collins
Haskel Stanback
Cliff Austin
Bubba Bean
Junior Coffey1
T.J. Duckett
Byron Hanspard1
Art Malone1
Maurice Smith
Woody Thompson
Steven Jackson

Matt Ryan64
Steve Bartkowski12
Chris Miller
Jeff George6
Chris Chandler4
Bobby Hebert4
Bob Berry3
Wade Wilson3
Chris Redman
Michael Vick2
Dave Archer
Joey Harrington
Doug Johnson
Erik Kramer1
Mike Moroski

ulio Jones	 	 		 									 			 .!	55
Roddy White.	 	 		 		 							 				39
Alfred Jenkins	 	 		 		 							 				16

Andre Rison15
Terance Mathis14
Bert Emanuel
Michael Haynes
Stacey Bailey
Harry Douglas
Tony Martin
Billy Johnson
Tony Gonzalez
Wallace Francis
Alge Crumpler
Austin Hooper
Calvin Ridley
Charlie Brown
Paul Flatley
Shawn Jefferson
Eric Metcalf
Ken Burrow
Brian Finneran
Jim Mitchell
William Andrews
Floyd Dixon
Tim Dwight
Aldrick Robinson
Tevin Coleman
Leonard Hankerson
Jacob Tamme
Milton Barney
Lynn Cain
Wes Chesson
Shawn Collins
Arthur Cox
Warrick Dunn
Paul Gipson.
Alex Hawkins
Drew Hill
Aubrey Matthews
Quentin McCord
Junior Miller
Peerless Price.
Mike Pritchard
Laurent Robinson
Billy Ryckman
John Settle
Maurice Smith
George Thomas

YEARLY LEADERS

YEAR	PLAYER	TD	XPM	XPA	FGM	FGA	TP
1966	LOU KIROUAC	0	19	24	9	18	46
1967 1968	WADE TRAYNHAM BOB ETTER	0 0	22 17	22 19	7 11	18 21	43 50
1969	BOB ETTER	0	33	33	15	30	78 5.0
1970 1971	KENNY VINYARD BILL BELL	0	23 29	26 33	9	25 21	50 68
1972	BILL BELL	0	31	31	16	30	79
1973 1974	NICK MIKE-MAYER NICK MIKE-MAYER	0	34 12	34 12	26 9	38 16	112 39
1975 1976	NICK MIKE-MAYER NICK MIKE-MAYER	0	30 20	33 20	4 10	10 21	42 50
1977	HASKEL STANBACK	6	0	0	0	0	36
1978 1979	TIM MAZZETTI	0	18	18	13	16 25	57 70
1980	TIM MAZZETTI	0	46	49	19	27	103
1981 1982	MICK LUCKHURST MICK LUCKHURST	0	51 21	51 22	21 10	33 14	114 51
1983 1984	MICK LUCKHURST MICK LUCKHURST	0	43 31	45 31	17 20	22 27	94 91
1985	MICK LUCKHURST	0	29	29	24	31	101
1986 1987	MICK LUCKHURST	0	21 17	21 17	14 9	24 13	63 44
1988	GREG DAVIS	0	25	27	19	30	82
1989 1990	PAUL MCFADDEN GREG DAVIS	0	18 40	18 40	15 22	20 33	63 106
1991	NORM JOHNSON	0	38	39	19	23	95
1992	NORM JOHNSON	0	39	39 34	18 26	22	93
1994	NORM JOHNSON	0	32	32	21	25	95
1995 1996	MORTEN ANDERSEN MORTEN ANDERSEN	0	29 31	30 31	31 22	37 29	122 97
1997	MORTEN ANDERSEN	0	35	35	23	27	104
1998 1999	MORTEN ANDERSEN	0	51 34	52 34	23 15	28 21	120 7 9
2000	MORTEN ANDERSEN	0	23	23	25	31	98
2001	JAY FEELY JAY FEELY	0	28 42	28 43	29 32	37 40	115 138
2003	JAY FEELY	0	32	33	19	27	89
2004	JAY FEELY TODD PETERSON	0	40 35	40 35	18 23	23	94
2006	MORTEN ANDERSEN	0	27	27	20	23	87
2007	MORTEN ANDERSON JASON ELAM	0	24 42	24 42	25 29	28 31	99 129
2009 2010	JASON ELAM MATT BRYANT	0	32 44	33 44	12 28	19 31	68 128
2011	MATT BRYANT	0	45	45	27	29	126
2012	MATT BRYANT	0	44 39	44 39	33 24	38 27	143 111
2014	MATT BRYANT	0	40	40	29	32	127
2015 2016	DEVONTA FREEMAN MATT BRYANT	14 0	0 56	0 57	34	0 37	84 158
2017	MATT BRYANT	0	35	35	34	39	137
2018	MATT BRYANT YOUNGHOE KOO	0	33	35 16	20	21 26	93 84

YEARLY LEADERS

YEAR	PLAYER	ATT	COMP	PCT	YDS	TD	INT
1966	RANDY JOHNSON	295	129	43.7	1,795	12	21
1967 1968	RANDY JOHNSON BOB BERRY	288 153	142 81	49.3 52.9	1,620 1,433	10 7	21 13
1969	BOB BERRY	169	71	57.3	1,087	10	2
1970 1971	BOB BERRY	269 226	156 136	58.0 60.2	1,806 2.005	16 11	13 16
1972	BOB BERRY	277	154	55.6	2,158	13	12
1973 1974	BOB LEE BOB LEE	230 172	120 78	52.2 45.3	1,786 852	10 3	8 14
1975 1976	STEVE BARTKOWSKI STEVE BARTKOWSKI	255 120	115 57	45.1 47.5	1,662 677	13 2	15 9
1977	SCOTT HUNTER	151	70	46.4	898	2	3
1978 1979	STEVE BARTKOWSKI	369 379	187 203	50.7 53.6	2,489	10	18 20
1980	STEVE BARTKOWSKI	463	257	55.5	3,544	31	16
1981 1982	STEVE BARTKOWSKI STEVE BARTKOWSKI	533 262	297 166	55.7 63.4	3,830 1,905	30 8	23 11
1983 1984	STEVE BARTKOWSKI STEVE BARTKOWSKI	432 269	274 181	63.4 67.3	3,167 2,158	22 11	5 10
1985	DAVE ARCHER	312	161	51.6	1,992	7	17
1986 1987	DAVE ARCHER	294 260	150 136	51.0 52.3	2,007 1,728	10	9 14
1988	CHRIS MILLER	351	184	52.4	2,133	11	12
1989 1990	CHRIS MILLER CHRIS MILLER	526 388	280 222	53.2 57.2	3,459 2,735	16 17	10 14
1991	CHRIS MILLER	413	220	53.3	3,103	26	18
1992	CHRIS MILLER	253	152	60.1	1,739	15	6
1993 1994	BOBBY HEBERT JEFF GEORGE	430 524	263 322	61.2 61.5	2,978 3,734	24 23	17 18
1995	JEFF GEORGE	557	336 294	60.3	4,143	24 22	11 25
1996 1997	BOBBY HEBERT CHRIS CHANDLER	488 342	202	60.2 59.1	3,152 2,692	20	7
1998	CHRIS CHANDLER	327	190	58.1	3,154	25	12
2000	CHRIS CHANDLER CHRIS CHANDLER	307	174 192	56.7 58.0	2,339 2,236	16 10	12
2001 2002	CHRIS CHANDLER MICHAEL VICK	365 421	223 231	61.1 54.9	2,847 2,936	16 16	14 8
2003	DOUG JOHNSON	243	136	56.0	1,655	8	12
2004	MICHAEL VICK	321 387	181	56.4 55.3	2,313 2,412	14 15	12
2006	MICHAEL VICK MICHAEL VICK	387	214 204	55.3 52.6	2,412 2,474	20	13 13
2007 2008	JOEY HARRINGTON MATT RYAN	348 434	215 265	61.8 61.1	2,215 3,440	7 16	8 11
2009	MATT RYAN	451	263	58.3	2,916	22	14
2010 2011	MATT RYAN MATT RYAN	571 566	357 347	62.5 61.3	3,705 4,177	28 29	9
2012 2013	MATT RYAN MATT RYAN	615 651	422 439	68.6 67.4	4,719 4,515	32 26	14 17
2014	MATT RYAN	628	415	66.1	4,515 4,694	28	14
2015 2016	MATT RYAN MATT RYAN	614 534	407 373	66.3 69.9	4,591 4,944	21 38	16 7
2017	MATT RYAN	529	342	64.7	4,095	20	12
2018	MATT RYAN	608	422	69.4	4,924	35	7

YEAR	PLAYER	NO	YDS	AVG	LG	TD
1966 1967	JUNIOR COFFEY	199 180	722 722	3.6 4.0	37 20T	4
1968	JIM BUTLER	94	365	3.9	60T	2
1969	JIM BUTLER	163	655	4.0	39	3
1970	JIM BUTLER	166	636	3.8	33	0
1971	JIM BUTLER DAVE HAMPTON	186	594	3.2	19	2
1972		230	995	4.3	56T	6
1973	DAVE HAMPTON DAVE HAMPTON	263	997	3.8	25	3
1974		127	464	3.7	34	2
1975	DAVE HAMPTON	250	1,002	4.0	22	5
1976	BUBBA BEAN	124	428	3.5	30	2
1977	HASKEL STANBACK	247	873	3.4	35	6
1978	BUBBA BEAN	193	707	3.7	25	3
1979	WILLIAM ANDREWS	239	1,023	4.3	23	2
1980	WILLIAM ANDREWS	265	1,308	4.9	33	4
1981		289	1,301	4.5	29	10
1982	WILLIAM ANDREWS	139	573	4.1	19T	5
1983	WILLIAM ANDREWS	331	1,567	4.7	27	7
1984	GERALD RIGGS	353	1,486	4.2	57	13
1985	GERALD RIGGS	297	1,719	4.3	50	10
1986	GERALD RIGGS	343	1,327	3.9	31	9
1987	GERALD RIGGS	203	875	4.3	44	2
1988	JOHN SETTLE	232	1,024	4.4	62	7
1989	JOHN SETTLE	179	689	3.8	20	3
1990	MIKE ROZIER	153	675	4.4	67	4
1991	STEVE BROUSSARD STEVE BROUSSARD	99	449	4.5	36	4
1992		84	363	4.3	27	1
1993 1994	ERRIC PEGRAM CRAIG HEYWARD	292 183	1,185 779	4.1 4.3	29 17	3 7
1995	CRAIG HEYWARD	236	1,083	4.6	31	6
1996	JAMAL ANDERSON	232	1,055	4.5	32T	5
1997	JAMAL ANDERSON	290	1,002	3.5	39	7
1998	JAMAL ANDERSON KEN OXENDINE	410	1,846	4.5	48	14
1999		141	452	3.2	20	1
2000	JAMAL ANDERSON	282	1,024	3.6	42	6
2001	MAURICE SMITH WARRICK DUNN	237 230	760 927	3.2 4.0	58 59	5 7
2003	T.J. DUCKETT	197	779	4.0	55	11
2004	WARRICK DUNN	265	1,106	4.2	60	9
2005	WARRICK DUNN	280	1,416	5.1	65	3
2006	WARRICK DUNN	286	1,140	4.0	90T	4
2007	WARRICK DUNN	227	720	3.2	38	4
2008	MICHAEL TURNER	376 178	1,699 871	4.5 4.9	70 58T	17 10
2010	MICHAEL TURNER	334	1,371	4.1	55	12
2011	MICHAEL TURNER	301	1,340	4.5	81T	11
2012	MICHAEL TURNER	222	800	3.6	43	10
2013	STEVEN JACKSON	157	543	3.5	50	6
2014	STEVEN JACKSON	190	707	3.7	55	6
2015	DEVONTA FREEMAN	265	1,056	4.0	39	11
2016	DEVONTA FREEMAN DEVONTA FREEMAN	227	1,079	4.8	75	11
2017		196	865	4.4	44	7
2018	TEVIN COLEMAN	167 184	800	4.8 3.6	65 28	4

YEAR	PLAYER	NO	YDS	AVG	LG	TD
1966	ALEX HAWKINS	44	661	15.0	42	2
1967 1968	JERRY SIMMONS	28	436 479	13.2 17.1	75 61	0
1969	PAUL FLATLEY	45	834	18.5	71	6
1970 1971	JIM MITCHELL ART MALONE	34	650 380	14.8	51 46	6
	KEN BURROW	33	741	22.5	84	6
1972 1973	ART MALONE JIM MITCHELL	50 32	585 420	11.7 13.1	57 50	0
1974	KEN BURROW KEN BURROW	31 34	567 545	18.3 16.0	57 48	7 1
1975	ALFRED JENKINS	38	767	20.2	68	6
1976 1977	ALFRED JENKINS ALFRED JENKINS	41 39	710 677	17.3 17.4	34 73	6 4
1978	WALLACE FRANCIS	45	695	15.4	54	3
	BILLY RYCKMAN	45	679	15.1	59	2
1979 1980	WALLACE FRANCIS ALFRED JENKINS	74 57	1,013 1.025	13.7 18.0	42 57	8
1981	WILLIAM ANDREWS	81	736	9.1	70	2
1982	ALFRED JENKINS WILLIAM ANDREWS	70 42	1,358 503	19.4 12.0	67 86T	13 2
1983	BILLY JOHNSON STACEY BAILEY	<mark>64</mark> 55	709 881	11.1 16.0	47T 53	4 6
1984	STACEY BAILEY	67	1,138	17.0	61	6
1985	BILLY JOHNSON	62	830	13.4	62T	5
1986 1987	CHARLIE BROWN FLOYD DIXON	63 36	918 600	14.6 16.7	42 51T	4 5
1988	JOHN SETTLE	68	570	8.4	27	1
1989 1990	SHAWN COLLINS ANDRE RISON	58 82	862 1.208	14.9 14.7	47 7 5T	3 10
1991	ANDRE RISON	81	976	12.0	39T	12
1992	ANDRE RISON	93	1,121	12.1	71T	11
1993 1994	ANDRE RISON TERANCE MATHIS	86	1,242 1.342	14.4	53T	15 11
1995	ERIC METCALF	104	1,189	11.4	62T	8
1996 1997	BERT EMANUEL BERT EMANUEL	75 65	921 991	12.3 15.2	53 56	6 9
1998	TONY MARTIN	66	1,181	17.9	62	6
1999	TERANCE MATHIS TERANCE MATHIS	64 81	1,136 1.016	17.8 12.5	78T 52	11 6
2000	SHAWN JEFFERSON	60	822	13.7	49	2
2001	TERANCE MATHIS	51	564	11.1	34	2
2002	BRIAN FINNERAN PEERLESS PRICE	56 64	838 838	15.0 13.1	47 49	6
2004	ALGE CRUMPLER	48	774	16.1	49T	6
2005 2006	ALGE CRUMPLER ALGE CRUMPLER	<mark>65</mark> 56	877 780	13.5 13.9	48 46	58 8
2007	RODDY WHITE	83	1,202	14.5	69T	6
2008	RODDY WHITE	88	1,382	15.7	70T	7

YEAR	PLAYER	NO	YDS	AVG	LG	TD
2009						11
2010	RODDY WHITE	115	1,389	12.1	46	10
2011						8
2012	TONY GONZALEZ	93	930	10.0	25	8
						7
2013	HARRY DOUGLAS	85	1,067	12.6	80	2
2014	JULIO JONES	104	1,593	15.3	79	6
2015	JULIO JONES	136	1,871	13.8	82T	8
2016	JULIO JONES	83	1,409	17.0	75	6
2017	JULIO JONES	88	1,444	16.4	53	3
2018	JULIO JONES	113	1,677	14.8	58	8
2019	JULIO JONES	99	1,394	14.1	54T	6



YEAR	PLAYER	NO	YDS	AVG	LG	TD
1966 1967	RON SMITH	11 20	80 92	7.3 4.6	23	0
1968	JIM BURSON	11	56	5.1	17	0
1969 1970	JOHN MALLORY JOHN MALLORY	13 17	42 203	3.2 11.9	15 75T	0 1
1971 1972	WILLIE BELTON WILLIE BELTON	30 17	163 110	5.4 6.5	32 34	0
1973 1974	RAY BROWN AL DODD	40 27	360 344	9.0 12.7	57 57	0
1975 1976	MACK HERRON ROLLAND LAWRENCE	10 54	94 376	9. 4 7.0	24 24	0
1977	ROLLAND LAWRENCE	51	352	6.9	37	0
1978 1979	BILLY RYCKMAN DENNIS PEARSON	28 12	227 115	9.6	38 60	0
1980	KENNY JOHNSON	23	281	12.2	56 38	0
1981 1982	SCOTT WOERNER BILLY JOHNSON	33 24	278 273	8.4 11.4	38 71	0
1983 1984	BILLY JOHNSON BILLY JOHNSON	46 15	489 152	10.6 10.1	71T 37	0
1985	ANTHONY ALLEN	21	141	6.7	19	0
1986 1987	FLOYD DIXON BILLY JOHNSON	26 21	151 168	5.8 8.0	16 45	0
1988	LEW BARNES	34 28	307 307	9.0 11.0	68 68T	0
1990	DEION SANDERS	29	250	8.6	79T	1
1991 1992	DEION SANDERS TONY SMITH	21 16	170 155	8.1 9.7	23 45	0
1993	TONY SMITH	32	255	8.0	51	0
1994 1995	CLARENCE VERDIN ERIC METCALF	23 39	113 383	4.9 9.8	29 66T	0
1996 1997	ERIC METCALF	27 52	296 446	11.0 8.6	39 38	0
1998	TIM DWIGHT	31	263	8.5	23	0
1999 2000	TIM DWIGHT TIM DWIGHT	20 33	220 309	11.0 9.4	70T 70T	1 1
2001	DARRIEN GORDON ALLEN ROSSUM	31 24	437 288	14.1 12.0	74 36	0
2003	ALLEN ROSSUM	39	545	14.0	72	1
2004	ALLEN ROSSUM ALLEN ROSSUM	37 17	457 145	12.4 8.5	75T 29	0
2006	ALLEN ROSSUM ADAM JENNINGS	37 30	288 186	7.8 6.2	41	0
2008	HARRY DOUGLAS	19	226	11.9	61T	1
2009 2010	ERIC WEEMS ERIC WEEMS	27 18	270 230	10.0 12.8	28 55T	0 1
2011 2012	ERIC WEEMS DOMINIQUE FRANKS	32 21	315 163	9.8 7.8	42 28	0
2013 2014	ROBERT MCCLAIN DEVIN HESTER	19 18	193 240	10.2 13.3	25 68	0 1
2015	ERIC WEEMS	19	221	11.6	41	0
2016	ERIC WEEMS ANDRE ROBERTS	24 27	273 201	11.4 7.4	73 27	0
2018	JUSTIN HARDY	20 35	147 267	7.4 7.6	18 78T	0

YEAR	PLAYER	NO	YDS	AVG	LG	TD
1966	RON SMITH	43	1,013	23.6	80	0
1967 1968	JIM BUTLER	39 37	976 799	25.0 21.6	42	0
1969 1970	CHARLIE BRYANT JIM BUTLER	21 14	407 284	19.4 20.3	39 29	0
1970	WILLIE BELTON	28	706	25.2	58	0
1972 1973	DAVE HAMPTON	25 20	535 432	21.0 21.6	52 30	0
1974	GERALD TINKER	29	704	24.3	59	0
1975 1976	GERALD TINKER ROLLAND LAWRENCE	13 21	307 521	23.6 24.8	33 36	0
1977	KARL FARMER	23	466	20.3	30	0
1978 1979	DENNIS PEARSON DENNIS PEARSON	25 30	662 577	26.7 19.2	100T	1 0
1980	REGGIE SMITH	25	512	20.5	35	0
1981 1982	REGGIE SMITH REGGIE BROWN	47 24	1,143 466	24.3 19.4	52 33	0
1983 1984	KENANY JOHNSON SYLVESTER STAMPS	11 19	224 452	20.4 23.8	28 50	0
1985	CLIFF AUSTIN	39	838	23.6	94T	1
1986	SYLVESTER STAMPS	24 24	514 660	21.4	35 97T	0
1988	EVAN COOPER	16	331	20.7	28	0
1989 1990	DEION SANDERS DEION SANDERS	35 39	725 851	20.7 21.8	72 50	0
1991	DEION SANDERS	26	576	22.2	100T	1
1992 1993	DEION SANDERS TONY SMITH	40 38	1,067 948	26.7 24.9	99T 97T	2
1994 1995	CLARENCE VERDIN ROFIL PRESTON	44 30	1,026 627	23.3	69 44	0
1996	ERIC METCALF	49	1,034	21.1	55	0
1997 1998	BYRON HANSPARD TIM DWIGHT	40 36	987 973	24.7 27.0	99T 93T	2 1
1999	TIM DWIGHT	44	944	21.5	40	0
2000	DARRICK VAUGHN DARRICK VAUGHN	39 6 1	1,082 1,491	27.7 24.4	100T 96T	3 1
2002	ALLEN ROSSUM	53	1,164	22.0	91T	1
2003	ALLEN ROSSUM ALLEN ROSSUM	62 58	1,291 1,250	20.8 21.6	52 49	0
2005 2006	ALLEN ROSSUM ALLEN ROSSUM	31 46	702 1,082	22.6 23.5	47 51	0
2006	JERIOUS NORWOOD	52	1,082	25.3	76	0
2008	JERIOUS NORWOOD	51 48	1,311 1,214	25.7 25.3	92	0
2010	ERIC WEEMS	40	1,100	27.5	102T	1
2011 2012	ERIC WEEMS JACQUIZZ RODGERS	24 23	563 592	23.5 25.7	37 77	0
2013	JACQUIZZ RODGERS	25	575	23.0	34	0
2014 2015	DEVIN HESTER ERIC WEEMS	45 15	1,128 403	25.1 26.9	66 50	0
2016	ERIC WEEMS	17	391	23.0	42	0
2017 2018	ANDRE ROBERTS MARVIN HALL	38 26	860 616	22.6	61 53	0
2019	KENJON BARNER	17	406	23.9	47	0

YEAR	PLAYER	TACKLES
`1966	TOMMY NOBIS (173 SOLO)	296
1967	TOMMY NOBIS (41 SOLO)	67
1968	TOMMY NOBIS (39 SOLO)	69
1969	GREG BREZINA (22 SOLO)	38
1970	TOMMY NOBIS (48 SOLO)	94
1971	DON HANSEN (43 SOLO)	95
1972	GREG BREZINA (80 SOLO)	130
1973	GREG BREZINA (89 SOLO)	135
1974	TOMMY NOBIS (121 SOLO)	183
1975	TOMMY NOBIS (91 SOLO)	115
1976	TOMMY NOBIS (100 SOLO)	134
1977	GREG BREZINA (67 SOLO)	90
1978	FULTON KUYKENDALL (98 SOLO)	284
1979	ROBERT PENNYWELL (77 SOLO)	109
1980	BUDDY CURRY (80 SOLO)	145
1981	BUDDY CURRY (107 SOLO)	135
1982	BUDDY CURRY (38 SOLO)	61
1983	BUDDY CURRY (127 SOLO)	229
1984	RICK BRYAN (78 SOLO)	125
1985	BUDDY CURRY (82 SOLO)	137
1986	BUDDY CURRY (84 SOLO)	157
1987	JOHN RADE (55 SOLO)	123
1988	JOHN RADE (67 SOLO)	137
1989	JESSIE TUGGLE (112 SOLO)	183
1990	JESSIE TUGGLE (99 SOLO)	201
1991	JESSIE TUGGLE (106 SOLO)	207
1992	JESSIE TUGGLE (90 SOLO)	193
1993	JESSIE TUGGLE (120 SOLO)	185
1994	JESSIE TUGGLE (111 SOLO)	195
1995	JESSIE TUGGLE (126 SOLO)	180
1996	JESSIE TUGGLE (108 SOLO)	184
1997		123
1998	CORNELIUS BENNETT (80 SOLO)	121
1999		122
2000	MARTY CARTER (86 SOLO)	131
2001		167
2002	KEITH BROOKING (100 SOLO)	212
2003	KEITH BROOKING (130 SOLO)	207
2004	KEITH BROOKING (71 SOLO)	144
2005	KEITH BROOKING (88 SOLO)	148
2006	KEITH BROOKING (88 SOLO)	165
2007	KEITH BROOKING (82 SOLO)	127
2008	KEITH BROOKING (80 SOLO)	133
2009	CURTIS LOFTON (118 SOLO)	160
2010	CURTIS LOFTON (101 SOLO)	142
2011	CURTIS LOFTON (95 SOLO)	159
2012	STEPHEN NICHOLAS (85 SOLO)	116
2013	PAUL WORRILOW (92 SOLO)	137
2014	PAUL WORRILOW (84 SOLO)	142
2015	PAUL WORRILOW (67 SOLO)	95
2016	DEION JONES (75 SOLO)	106
2017	DEION JONES (91 SOLO)	138
2018	DE'VONDRE CAMPBELL (63 SOLO)	94
2019	DE'VONDRE CAMPBELL (75 SOLO)	129

YEAR	PLAYER	TACKLES
1966	SAM WILLIAMS	7.5
1967	RALPH HECK/JIM NORTON	4.5
1968	CLAUDE HUMPHREY	11.5
1969	CLAUDE HUMPHREY	9.5
1970	CLAUDE HUMPHREY/JOHN ZOOK	9.0
1971	CLAUDE HUMPHREY	12.0
1972	JOHN ZOOK	6.5
1973	CLAUDE HUMPHREY	10.0
1974	CLAUDE HUMPHREY	12.5
1975	JOHN ZOOK	10.0
1976	CLAUDE HUMPHREY	15.0
1977 1978	JEFF MERROW/CLAUDE HUMPHREY GREG BREZINA	10.0 9.0
1979	DON SMITH	9.0
1980	JOEL WILLIAMS	16.0
1981	AL RICHARDSON	10.0
1982	DON SMITH	3.5
1983	MIKE PITTS	7.0
1984	DON SMITH	6.5
1985	RICK BRYAN	7.5
1986	RICK BRYAN	7.0
1987		4.0
1988	AUNDRAY BRUCE	6.0
1989	MARCUS COTTON	9.0
1990	TIM GREEN	6.0
1991	TIM GREEN	5.0
1992	DARION CONNER	7.0
1993	PIERCE HOLT	6.5
1994 1995	CHUCK SMITH CHRIS DOLEMAN	11.0 9.0
1996	CLAY MATTHEWS	6.5
1997	CHUCK SMITH	12.0
1998	LESTER ARCHAMBEAU	10.0
1999	CHUCK SMITH	10.0
2000	TRAVIS HALL/BRADY SMITH	4.5
2001	PATRICK KERNEY	12.0
2002	PATRICK KERNEY	10.5
2003	ELLIS JOHNSON	8.0
2004	PATRICK KERNEY	13.0
2005	ROD COLEMAN	10.5
2006	ROD COLEMAN	6.0
2007	JOHN ABRAHAM	10.0
2008	JOHN ABRAHAM IONATHAN BABINFALIX	16.5 6.0
2010	JOHN ABRAHAM	13.0
2011	JOHN ABRAHAM	9.5
2012	JOHN ABRAHAM	10.0
2013	OSI UMENYIORA	7.5
2014	KROY BIERMANN	4.5
2015	VIC BEASLEY JR.	4.0
2016	VIC BEASLEY JR.	15.5
2017	ADRIAN CLAYBORN	9.5
2018	TAKKARIST MCKINLEY	7.0
2019	VIC BEASLEY JR.	8.0

YEAR	PLAYER	RUSH	REC	PT RET	KO RET	INT RET	TOTAL
1966	RON SMITH	0	0	80	1,013	0	1,093
1967 1968	RON SMITH JIM BUTLER	42 365	227 127	92 0	976 799	0	1,337 1,291
1969	JIM BUTLER	655	297	0	405	0	1,357
1970	JIM BUTLER	636	151	0	284	0	1,071
1971	WILLIE BELTON	237	22	163	706	0	1,128
1972 1973	DAVE HAMPTON DAVE HAMPTON	995 997	244	0	535 258	0	1,774 1.528
1974	GERALD TINKER	5	12	195	704	0	916
1975	DAVE HAMPTON	1,002	195 0	0	0 521	0	1,197
1976 1977	ROLLAND LAWRENCE HASKEL STANBACK	0 873	261	372 0	521 0	0	893 1.134
1978	BUBBA BEAN	707	209	0	0	0	916
1979	WILLIAM ANDREWS	1,023	309	0	0	0	1,332
1980 1981	WILLIAM ANDREWS	1,308 1,301	456 736	0	0	0	1,764 2,037
1982	WILLIAM ANDREWS	573	503	0	0	0	1,076
1983	WILLIAM ANDREWS	1,567	609	0	0	0	2,176
1984 1985	GERALD RIGGS	1,486 1,719	277 267	0	0	0	1,763 1,986
1986	GERALD RIGGS	1,327	136	0	0	0	1,463
1987	GERALD RIGGS	875	199	0	0	0	1,074
1988 1989	JOHN SETTLE DEION SANDERS	1,024	570 8	307	0 725	0	1,594 1,076
1990	DEION SANDERS	0	0	250	851	153	1,076
1991	MICHAEL HAYNES	0	1,122	0	0	0	1,122
1992	DEION SANDERS	4	45	41	1,067	0	1,149
1993	TERANCE MATHIS	1,185 0	1,342	0	63 0	0	1,342
1995	ERIC METCALF	133	1,189	383	278	0	1,983
1996	ERIC METCALF	8	599	296	1,034	0	1,937
1997 1998	BYRON HANSPARD JAMAL ANDERSON	335 1,846	53 319	0	987	0	1,375 2,165
1999	TIM DWIGHT	28	669	220	944	0	1,861
2000	JAMAL ANDERSON	1,024	382	0	0	0	1,406
2001	DARRICK VAUGHN ALLEN ROSSUM	0	0	0 288	1,491 1,164	0	1,491 1,452
2003	ALLEN ROSSUM	0	0	545	1,291	0	1,836
2004	ALLEN ROSSUM	0	0	457	1,250	0	1,707
2005	WARRICK DUNN WARRICK DUNN	1,416 1,140	220 170	0	0	0	1,636 1,310
2007	JERIOUS NORWOOD	613	277	0	1,317	0	2,207
2008	JERIOUS NORWOOD	489	338	0	1,311	0	2,138
2009	ERIC WEEMS MICHAEL TURNER	53 1,371	50 85	270 0	1,214 0	0	1,587 1,456
2010	MICHAEL TURNER	1,340	168	0	0	0	1,450
2012	JACQUIZZ RODGERS	362	402	0	592	0	1,356
2013	JACQUIZZ RODGERS	332	341	0.40	575	0	1,248
2014	DEVIN HESTER	36	504 1.871	240	1,128	0	1,908 1,871
2016	DEVONTA FREEMAN	1,079	462	0	0	0	1,541
2017	JULIO JONES	15	1,444	0	0	0	1,459
2018	JULIO JONES	12	1,677	0	0	0	1,689

OFFENSIVE & DEFENSIVE RANKINGS

YEAR	TOTAL	RUSH	PASS
2019	379.7 (5)	85.1 (30)	294.6 (3)
2019	389.1 (6)	98.3 (27)	294.6 (3)
			249.4 (8)
2017	364.8 (8)	115.4 (13) 120.5 (5)	295.3 (3)
	415.8 (2)		
2015	374.1 (7)	100.4 (19)	273.7 (6)
2014	378.2 (8)	93.6 (24)	284.6 (5)
2013	343.1 (14)	77.9 (32)	265.2 (7)
2012	369.1 (8)	87.3 (29)	281.8 (6)
2011	376.6 (10)	114.6 (17)	262.0 (8)
2010	341.1 (16)	118.2 (12)	222.9 (15)
2009	340.4 (16)	117.3 (15)	223.2 (14)
2008	361.2 (6)	152.7 (2)	208.5 (14)
2007	301.0 (23)	95.0 (26)	206.0 (18)
2006	331.9 (12)	183.7 (1)	148.2 (32)
2005	326.6 (12)	159.1 (1)	167.4 (27)
2004	317.8 (20)	167.0 (1)	150.8 (30)
2003	272.3 (29)	121.8 (14)	150.5 (31)
2002	345.9 (14)	148.0 (4)	197.9 (23)
2001	316.9 (15)	110.8 (16)	206.1 (17)
2000	249.6 (30)	75.9 (28)	173.8 (24)
1999	283.9 (27)	74.8 (30)	209.1 (17)
1998	342.9 (7)	131.3 (6)	211.6 (11)
1997	294.8 (23)	102.7 (19)	192.1 (22)
1996	319.8 (17)	91.3 (27)	228.4 (9)
1995	348.7 (10)	87.1 (27)	261.6 (6)
1994	335.1 (7)	78.1 (28)	257.0 (5)
1993	319.4 (11)	99.4 (23)	220.0 (6)
1992	306.4 (10)	79.4 (27)	227.1 (4)
1991	319.6 (8)	104.0 (16)	215.6 (6)
1990	315.9 (10)	99.6 (21)	216.3 (6)
1989	291.8 (24)	72.2 (28)	219.6 (9)
1988	286.4 (25)	126.0 (14)	160.4 (25)
1987	271.1 (28)	86.5 (28)	184.5 (22)
1986	319.1 (17)	157.8 (3)	161.4 (25)
1985	310.0 (20)	154.1 (3)	155.9 (27)
1984	315.3 (19)	124.6 (15)	190.6 (20)
1983	351.8 (8)	139.0 (11)	212.8 (11)
1982	329.2 (9)	131.2 (9)	198.0 (18)
1981	354.0 (7)	122.8 (18)	231.2 (5)
1980	353.1 (3)	150.3 (5)	202.8 (9)
1979	308.1 (17)	137.5 (16)	170.6 (15)
1978	253.9 (26)	103.8 (27)	150.1 (16)
1977	231.9 (25)	135.0 (17)	96.9 (27)
1976	221.6 (27)	120.6 (25)	101.0 (28)
1975	275.8 (20)	128.1 (19)	147.6 (19)
1974	200.0 (26)	106.6 (21)	93.4 (26)
1973	288.4 (15)	145.5 (10)	142.9 (12)
1972	286.5 (16)	149.4 (9)	137.1 (20)
1971	282.8 (15)	121.6 (16)	161.1 (11)
1970	245.1 (23)	114.3 (15)	130.8 (23)

YEAR	TOTAL	RUSH	PASS
2019	355.8 (20)	110.9 (15)	244.9 (11)
2018			259.6 (27)
2017	318.4 (9)	104.1 (9)	214.3 (12)
2016			266.7 (28)
2015	347.6 (16)	105.0 (14)	242.6 (18)
2014			284.6 (5)
2013	343.1 (14)	77.9 (32)	265.2 (7)
2012		87.3 (29)	281.8 (6)
2011	376.6 (10)	114.6 (17)	262.0 (8)
2010		118.2 (12)	222.9 (15)
2009	340.4 (16)	117.3 (15)	223.2 (14)
2008	361.2 (6)	152.7 (2)	208.5 (14)
2007	301.0 (23)	95.0 (26)	206.0 (18)
2006	331.9 (12)	183.7 (1)	148.2 (32)
2005	326.6 (12)	159.1 (1)	167.4 (27)
2004	317.8 (20)	167.0 (1)	150.8 (30)
2003	272.3 (29)	121.8 (14)	150.5 (31)
2002	345.9 (14)	148.0 (4)	197.9 (23)
2001	316.9 (15)	110.8 (16)	206.1 (17)
2000	249.6 (30)	75.9 (28)	173.8 (24)
1999	283.9 (27)	74.8 (30)	209.1 (17)
1998	342.9 (7)	131.3 (6)	211.6 (11)
1997	294.8 (23)	102.7 (19)	192.1 (22)
1996	319.8 (17)	91.3 (27)	228.4 (9)
1995	348.7 (10)	87.1 (27)	261.6 (6)
1994	335.1 (7)	78.1 (28)	257.0 (5)
1993	319.4 (11)	99.4 (23)	220.0 (6)
1992	306.4 (10)	79.4 (27)	227.1 (4)
1991	319.6 (8)	104.0 (16)	215.6 (6)
1990	315.9 (10)	99.6 (21)	216.3 (6)
1989	291.8 (24)	72.2 (28)	219.6 (9)
1988	286.4 (25)	126.0 (14)	160.4 (25)
1987	271.1 (28)	86.5 (28)	184.5 (22)
1986	319.1 (17)	157.8 (3)	161.4 (25)
1985	310.0 (20)	154.1 (3)	155.9 (27)
1984	315.3 (19)	124.6 (15)	190.6 (20)
1983 1982	351.8 (8) 329.2 (9)	139.0 (11) 131.2 (9)	212.8 (11) 198.0 (18)
1981	354.0 (7)	122.8 (18)	231.2 (5)
1980	353.1 (3)	150.3 (5)	202.8 (9)
1979	308.1 (17)	137.5 (16)	170.6 (15)
1978	253.9 (26)	103.8 (27)	150.1 (16)
1977	231.9 (25)	135.0 (17)	96.9 (27)
1976	221.6 (27)	120.6 (25)	101.0 (28)
1975	275.8 (20)	128.1 (19)	147.6 (19)
1974	200.0 (26)	106.6 (21)	93.4 (26)
1973	288.4 (15)	145.5 (10)	142.9 (12)
1972	286.5 (16)	149.4 (9)	137.1 (20)
1971	282.8 (15)	121.6 (16)	161.1 (11)
1970	245.1 (23)	114.3 (15)	130.8 (23)

ALL-TIME STARTING QUARTERBACKS

1966	Randy Johnson		Billy Joe Tolliver1-1
	Dennis Claridge0-3	1992	Chris Miller
1967	Randy Johnson 1-10-1		Billy Joe Tolliver2-3
	Steve Sloan		Wade Wilson
	Terry Nofsinger	1993	Bobby Hebert 5-9
1968	Randy Johnson		Chris Miller
	Bob Berry		Billy Joe Tolliver1-0
1969	Bob Berry	1994	Jeff George
	Randy Johnson 2-3	1995	Jeff George9-7
	Bruce Lemmerman0-2	1996	Bobby Hebert
1970	Bob Berry	1000	Jeff George
1070	Randy Johnson1-1	1997	Chris Chandler7-7
1971	Bob Berry4-6-1	1007	Billy Joe Tolliver0-1
1071	Dick Shiner		Tony Graziani
1972	Bob Berry	1998	Chris Chandler13-1
1973	Bob Lee	1000	Steve DeBerg0-1
1373	Dick Shiner		Tony Graziani1-0
1974	Bob Lee	1999	Chris Chandler
1374	Pat Sullivan	1999	Tony Graziani
	Kim McQuilken		Danny Kanell
1975	Steve Bartkowski	2000	Chris Chandler
1373	Kim McQuilken 0-2	2000	Doug Johnson 0-2
	Pat Sullivan0-1		Danny Kanell
1976	Steve Bartkowski	2001	Chris Chandler
1970	Kim McQuilken1-2	2001	Michael Vick1-1
	Scott Hunter2-4	2002	Michael Vick
1977	Scott Hunter	2002	Doug Johnson1-0
1977	Steve Bartkowski	2002	•
1070	Steve Bartkowski	2003	Doug Johnson 1-7 Kurt Kittner 1-3
1978			
4070	June Jones		Michael Vick
1979	Steve Bartkowski	2004	Michael Vick
4000	June Jones	0005	Matt Schaub
1980	Steve Bartkowski12-4	2005	Michael Vick8-7
1981	Steve Bartkowski		Matt Schaub
1982	Steve Bartkowski	2006	Michael Vick7-9
1983	Steve Bartkowski	2007	Joey Harrington3-7
	Mike Moroski		Chris Redman1-3
1984	Steve Bartkowski		Byron Leftwich
	Mike Moroski	2008	Matt Ryan
1985	Steve Bartkowski	2009	Matt Ryan
	Dave Archer		Chris Redman
1986	Dave Archer	2010	Matt Ryan
	Turk Schonert	2011	Matt Ryan
1987	Dave Archer0-1	2012	Matt Ryan
	Scott Campbell2-7	2013	Matt Ryan
	Erik Kramer1-2	2014	Matt Ryan
	Chris Miller	2015	Matt Ryan
1988	Chris Miller5-8	2016	Matt Ryan
	Steve Dils	2017	Matt Ryan
1989	Chris Miller	2018	Matt Ryan
	Hugh Millen	2019	Matt Ryan
1990	Chris Miller3-9		Matt Schaub0-1
	Scott Campbell		
	Hugh Millen 2-0		
1991	Chris Miller 9-5		

[1-4] Philadelphia at Atlanta (20,072)	New York Jets at Atlanta (37,806) 3-9 Atlanta at Cincinnati (55,804) .44-14
Atlanta at St. Louis (34,303)	[2-3] Atlanta vs. Baltimore (57,122)
[2-2-1] Atlanta at NY Giants (Ithaca - 20,000)	Atlanta vs. Cincinnati (55,863)
Cleveland at Atlanta (52,240)	[4-2] Atlanta at Philadelphia (15,379)
(1-4) Atlanta vs. Washington (Tampa - 42,180)	Atlanta at Denver (43,253)
NO at Atlanta (49,832)	[3-3] Atlanta at Washington (18,444)
[2-4] Philadelphia vs. Atlanta (Portland - 21,625)	Atlanta vs. Baltimore (Lincoln, Neb - 43,097)
Atlanta at New Orleans (69,898)	[3-3]
[4-1] NY Jets vs. Atlanta (Winston-Salem - 19,700)	Atlanta vs. Washington (38,808) 10-17 Atlanta vs. Cleveland (Stillwater, Okla - 24,227) 7-31 Atlanta at Tampa Bay (Jacksonville, Fla 11,342) 3-17 Atlanta vs. New England (23,495) 17-28 Atlanta vs. Baltimore (24,986) 21-7 Atlanta at Green Bay (Milw - 54,989) 26-7
Atlanta at Miami (50,259)	[3-3]
[3-2] Atlanta at Kansas City (37,403)	Atlanta at St. Louis (24,667) .3-0 Atlanta vs. N.Y. Jets (28,954) .2-17 Atlanta vs. Denver (21,239) .2-10 Atlantavs. Tampa Bay (Orlando - 31,123) .30-21 Atlanta at Kansas City (22,748) .24-16 Atlanta at New England (41,346) .10-29
	(2-2)
[1-4] Atlanta at San Diego (41,404)	Atlanta at NY Jets (31,480) 20-17 Atlanta at Pittsburgh (46,444) 7-13 Atlanta vs. Philadelphia (51,306) 7-24 Atlanta at Washington (29,487) 10-7

[0-4] Atlanta vs. New England (53,228). 14-37 Atlanta at St. Louis (39,705) 17-42 Atlanta vs. Washington (52,478) .6-16 Atlanta at Green Bay (55,416). 35-45	Atlanta vs. Cleveland (33,637)
[1-3] Atlanta at Seattle (59,555)	Atlanta vs. Buffalo (31,166)
Atlanta at San Diego (47,184)	[2-2] Atlanta at New England (32,949)
[2-3] Atlanta vs. Cleveland (Canton, Ohio - 23,921)	Atlanta vs. Tampa Bay (18,141)
Atlanta at Minnesota (42,908)	[1-3] 17-23 Atlanta at Philadelphia (40,145) 17-23 Atlanta at Tampa Bay (28,330) 0-27 Atlanta vs. New England (21,118) 7-23
[2-2]	Atlanta at Buffalo (Jacksonville- 41,813)
Atlanta vs. Minnesota (49,831)	14.73
Atlanta vs. Philadelphia (51,175)	[4-0] Atlanta at Washington (Chapel Hill, N.C 52,036) 31-27 Atlanta vs. Cincinnati (43,472)
[2-2]	Atlanta at Green Bay (Milwaukee 51,069) 17-14 Atlanta at New England (24,106) 45-14
Atlanta vs. Washington (46,052) 13-10 Atlanta at Denver (73,199) 10-21 Atlanta at Tampa Bay (57,237) 6-17 Atlanta vs. Baltimore (37,420) 10-7	[2-2] Atlanta vs. L.A. Rams (Jacksonville 66,531)
[1-3]	Atlanta at Dallas (53,689) OT
Atlanta at Minnesota (51,693). .6-37 Atlanta at New Orleans (58,502). .21-31 Atlanta vs. Tampa Bay (29,610) .52-21 Atlanta vs. Denver (30,988). .13-24	[1-3] Atlanta at Cleveland (59,566)
[2-2]	Atlanta vs. Buffalo (62,565)
Atlanta vs. Washington (30,574) 14-17 Atlanta at Tampa Bay (34,040) 23-17 Atlanta at Green Bay (Milw - 49,703) 24-28 Atlanta vs. Miami (32,768) 19-17	[1-3] Atlanta vs. Miami (51,798)
(2-2)	Atlanta at Philadelphia (54,425)20-37 Atlanta at Buffalo (51,232)
Atlanta vs. NY Giants (25,445)31-24	

Atlanta at Tampa Bay (28,797)......20-17

[3-2]	[3-1]
Atlanta at S.D (23,185)	Atlanta vs. Pittsburgh (44,275)
Atlanta at Denver (72,231)	Atlanta at Washington (67,211)
Atlanta vs. Buffalo (46,595)27-7	Atlanta vs. Tampa Bay (44,162)36-7
Atlanta at Cleveland (51,602)	
Atlanta vs. Philadelphia (40,780)	[4-0]
	Atlanta vs. Jacksonville (43,264)
[2-2]	Atlanta vs. NY Giants (67,204)
Atlanta at Philadelphia (43,678)17-25	Atlanta at Dallas (62,942)
Atlanta vs. Miami (42,579)	Atlanta at Cincinnati (40,530)
Atlanta vs. Cleveland (41,813)19-10 Atlanta at Buffalo (41,765)14-20	
	[0-4]
	Atlanta vs. Green Bay (68,818)21-27
[2-2]	Atlanta vs. Baltimore (68,237)
Atlanta at Seattle (30,284)	Atlanta at Miami (59,093)
Atlanta vs. Oakland (30,553)	Atlanta at Clevelanu (09,016)
Atlanta vs. Arizona (29,306)	
	[2-2]
(1-3)	Atlanta at Baltimore (69,299)
Atlanta at Detroit (40,425)	Atlanta vs. Minnesota (70,623)27-24 Atlanta vs. Cincinnati (70,331)
Atlanta vs. Tampa Bay (34,219)	Atlanta at Washington (72,892)
Atlanta vs. Washington (37,984)31-35	
Atlanta at Jacksonville (67,743)	[4.2]
	(4-1)
[2-2]	Atlanta at Indianapolis (Tokyo, Japan, 45,203)
Atlanta vs. Detroit (47,653)	Atlanta vs. Tennessee (69,327)
Atlanta vs. Baltimore (44,843)	Atlanta at Jacksonville (60,596)
Atlanta at Tennessee (65,729) 3-17 Atlanta at Cincinnati (39,651) 28-16	Atlanta at Miami (71,616)20-17
Attanta at Ontolinian (00,001)	
	[2-2]
[2-2]	Atlanta vs. New England (69,283)26-23
Atlanta vs. Detroit (47,653)	Atlanta at Green Bay (69,845)
Atlanta vs. Baltimore (44,843)	Atlanta at Tennessee (69,143)
Atlanta at Cincinnati (39,651)28-16	(* 3,3 - 3,1
[4-1]	(3-1)
(4-1) Atlanta at Indianapolis (47,985)	Atlanta at NY Jets (75,767)
Atlanta at Indianapolis (47,985)	Atlanta vs. Cincinnati (65,525)24-19
(American Bowl, Tokyo Japan)	Atlanta vs. Baltimore (71,377)13-10
Atlanta vs. Cincinnati (38,346)	
Atlanta vs. San Diego (38,384)	

[2-2]	[2-2]
Atlanta at Jacksonville (63,194)	Atlanta vs. Miami (68,540)16-10
Atlanta vs. Indianapolis (59,693)	Atlanta at Houston (71,644)
Atlanta vs. Tennessee (47,318)	Atlanta vs Tennessee (68,957)17-24
Atlanta at Baltimore (70,149)10-9	Atlanta at Jacksonville (59,031)
[2-2]	[2-2]
Atlanta at Detroit (34,785)26-27	Atlanta vs. Tennessee (67,326)31-24
Atlanta at St. Louis (46,958)	Atlanta at NY Jets (78,160)
Atlanta vs. San Diego (66,718)27-24	Atlanta at Miami (60,661)9-13
Atlanta vs. Baltimore (66,610)3-20	Atlanta vs. Baltimore (67,393)20-19
(6.0)	(0.2)
[2-2]	[3-1]
Atlanta vs. Kansas City (65,726)	Atlanta vs. Washington (65.340)
Atlanta vs. New England (66,783)10-28	Atlanta at Cleveland (58,327)24-13
Atlanta at Miami (59,144)	Atlanta at Miami (Orlando) (45,974)
Atlanta at Jacksonville (61,802)	Atlanta vs. Jacksonville (67,385)
[0-4]	[0-4]
[0-4]	[0-4] Atlanta at Miami (64 271) 20 23
Atlanta vs. Miami (67,038)	Atlanta at Miami (64,271)
Atlanta vs. Miami (67,038)	Atlanta at Miami (64,271)
Atlanta vs. Miami (67,038)	Atlanta at Miami (64,271)
Atlanta vs. Miami (67,038) .23-28 Atlanta at Jacksonville (60,815) .13-15 Atlanta at Pittsburgh (56,754) .16-34	Atlanta at Miami (64,271) 20-23 Atlanta at Pittsburgh (48,809) 13-17 Atlanta vs. Arizona (70,237) 14-24
Atlanta vs. Miami (67,038) .23-28 Atlanta at Jacksonville (60,815) .13-15 Atlanta at Pittsburgh (56,754) .16-34	Atlanta at Miami (64,271) 20-23 Atlanta at Pittsburgh (48,809) 13-17 Atlanta vs. Arizona (70,237) 14-24
Atlanta vs. Miami (67,038) .23-28 Atlanta at Jacksonville (60,815) .13-15 Atlanta at Pittsburgh (56,754) .16-34	Atlanta at Miami (64,271) 20-23 Atlanta at Pittsburgh (48,809) 13-17 Atlanta vs. Arizona (70,237) 14-24
Atlanta vs. Miami (67,038)	Atlanta at Miami (64,271). 20-23 Atlanta at Pittsburgh (48,809) 13-17 Atlanta vs. Arizona (70,237) 14-24 Atlanta vs. Jacksonville (69,472) 7-13
Atlanta vs. Miami (67,038)	Atlanta at Miami (64,271)
Atlanta vs. Miami (67,038)	Atlanta at Miami (64,271)
Atlanta vs. Miami (67,038)	Atlanta at Miami (64,271)
Atlanta vs. Miami (67,038)	Atlanta at Miami (64,271)
Atlanta vs. Miami (67,038)	Atlanta at Miami (64,271)
Atlanta vs. Miami (67,038)	Atlanta at Miami (64,271)
Atlanta vs. Miami (67,038)	Atlanta at Miami (64,271)
Atlanta vs. Miami (67,038). 23-28 Atlanta at Jacksonville (60,815) 13-15 Atlanta at Pittsburgh (56,754) 16-34 Atlanta vs. Baltimore (67,216) 7-21 [1-3] Atlanta vs. Baltimore (68,449) 17-31 Atlanta vs. Cincinnati (68,541) 19-24 Atlanta at Miami (41,550). 23-6 Atlanta at Jacksonville (62,362) 14-24 [0-4] Atlanta vs. Cincinnati (69,076) 10-34 Atlanta at Baltimore (70,527) 23-27	Atlanta at Miami (64,271)
Atlanta vs. Miami (67,038). 23-28 Atlanta at Jacksonville (60,815) 13-15 Atlanta at Pittsburgh (56,754) 16-34 Atlanta vs. Baltimore (67,216) 7-21 [1-3] Atlanta vs. Baltimore (68,449) 17-31 Atlanta vs. Cincinnati (68,541) 19-24 Atlanta at Miami (41,550). 23-6 Atlanta at Jacksonville (62,362) 14-24 [0-4] Atlanta vs. Cincinnati (69,076) 10-34 Atlanta at Baltimore (70,527) 23-27 Atlanta at Baltimore (70,527) 23-27 Atlanta at Tennessee (69,143) 16-27	Atlanta at Miami (64,271)
Atlanta vs. Miami (67,038). 23-28 Atlanta at Jacksonville (60,815) 13-15 Atlanta at Pittsburgh (56,754) 16-34 Atlanta vs. Baltimore (67,216) 7-21 [1-3] Atlanta vs. Baltimore (68,449) 17-31 Atlanta vs. Cincinnati (68,541) 19-24 Atlanta at Miami (41,550). 23-6 Atlanta at Jacksonville (62,362) 14-24 [0-4] Atlanta vs. Cincinnati (69,076) 10-34 Atlanta at Baltimore (70,527) 23-27	Atlanta at Miami (64,271)

Cardinals Lead, 16-15; Cardinals lead postseason, 1-0
REGULAR SEASON POINTS: Cardinals 669, Falcons 735
Postseason Points: Cardinals 30, Falcons 24

1000	E-1
1966	Falcons
1968	Cardinals17-12 (StL)
1971	Cardinals26-9 (A)
1973	Cardinals32-10 (A)
1975	Cardinals23-20 (StL)
1978	Cardinals 42-21 (StL)
1980	Falcons
1981	Falcons
1982	Cardinals23-20 (A)
1986	Falcons
1987	Cardinals34-21 (A)
1989	Cardinals 34-20 (Phx)
1990	Cardinals24-13 (A)
1991	Cardinals16-10 (Phx)
1992	Falcons
1993	Cardinals 27-10 (A)
1994	Falcons
1995	Cardinals
1997	Cardinals29-26 (Phx)
1999	Falcons
2001	Falcons
2004	Falcons6-3 (A)
2006	Falcons
2007	Cardinals30-27 (Arz) (OT)
2008 *	Cardinals30-24 (Arz)
2010	Falcons
2012	Falcons
2013	Cardinals 27-13 (Arz)
2014	Falcons
2016	Falcons
2018	Falcons
2019	Cardinals

Baltimore lead series, 4-2 TOTAL POINTS: Ravens 110, Falcons 76

1999	Ravens19-13 (A)(OT)
2002	Falcons
2006	Ravens24-10 (B)
2010	Falcons
2014	Ravens29-7 (B)
2018	Ravens26-16 (A)

Falcons lead series, 7-5
REGULAR SEASON POINTS: Bills 243, Falcons 267

1973	Bills
1977	Bills3-0 (B)
1980	Falcons
1983	Falcons 31-14 (A)
1989	Falcons30-28 (A)
1992	Bills
1995	Bills23-17 (B)
2001	Falcons
2005	Falcons
2009	Falcons
2013	Falcons
2017	Bills23-17 (A)

Falcons lead series, 32-18

REGULAR SEASON POINTS: Falcons 1,097, Panthers 966

1995	Falcons
	Panthers
1996	Panthers
	Falcons 20-17 (A)
1997	Panthers
	Panthers
1998	Falcons
	Falcons
1999	Falcons27-20 (A)
	Panthers
2000	Falcons
	Falcons
2001	Falcons24-16 (A)
	Falcons
2002	Falcons
	Falcons
2003	Panthers
	Falcons
2004	Falcons
	Falcons
2005	Panthers
	Panthers
2006	Falcons
	Panthers
2007	Panthers
	Falcons20-13 (C)
2008	Panthers
	Falcons45-28 (A)
2009	Falcons28-20 (A)
	Panthers
2010	Falcons
	Falcons 31-10 (A)
2011	Falcons

	Falcons
2012	Falcons30-28 (A)
	Panthers
2013	Panthers
	Panthers
2014	Falcons
	Panthers
2015	Panthers
	Falcons
2016	Falcons
	Falcons
2017	Panthers
	Falcons
2018	Falcons
	Falcons24-10 (C)
2019	Falcons29-3 (C)
	Falcons

Bengals lead series, 9-5 REGULAR SEASON POINTS: Bengals 347, Falcons 312

1971	Falcons
1975	Bengals
1978	Bengals
1981	Bengals
1984	Bengals
1987	Bengals
1990	Falcons
1993	Bengals
1996	Bengals
2002	Falcons30-3 (A)
2006	Falcons
2010	Falcons39-32 (A)
2014	Bengals
2018	Bengals

Bears lead series, 14-13 REGULAR SEASON POINTS: Bears 515, Falcons 470

1966	Bears
1967	Bears
1968	Falcons
1969	Falcons
1970	Bears
1972	Falcons
1973	Falcons46-6 (A)
1974	Falcons
1976	Falcons
1977	Falcons
1978	Bears
1980	Falcons
1983	Falcons
1985	Bears36-0 (C)
1986	Bears
1990	Bears30-24 (C)
1992	Bears
1993	Bears6-0 (C)
1998	Falcons
2001	Bears
2002	Bears
2005	Bears
2008	Falcons22-20 (A)
2009	Falcons
2011	Bears
2014	Bears
2017	Falcons

Browns lead series, 11-3 REGULAR SEASON POINTS: Browns 358, Falcons 231

1966	Browns
1968	Browns30-7 (C)
1971	Falcons
1976	Browns20-17 (A)
1978	Browns24-16 (A)
1981	Browns28-17 (C)
1984	Browns23-7 (A)
1987	Browns38-3 (C)
1990	Browns13-10 (C)
1993	Falcons
2002	Browns24-16 (C)
2006	Browns17-13 (A)
2010	Falcons
2014	Browns26-24 (A)
2018	Browns28-16 (C)

Cowboys lead series, 15-11; Cowboys lead postseason, 2-0 REGULAR SEASON POINTS: Cowboys 619, Falcons 515 Postseason Points: Cowboys 57, Falcons 47

1966	Cowboys
1967	Cowboys
1969	Cowboys24-17 (A)
1970	Cowboys13-0 (D)
1974	Cowboys24-0 (A)
1976	Falcons
1978 *	Cowboys27-20 (D)
1980 *	Cowboys30-27 (A)
1985	Cowboys24-10 (D)

Falcons
Falcons
Cowboys26-20 (D)
Falcons
Falcons
Cowboys31-27 (D)
Cowboys
Falcons
Cowboys28-13 (A)
Cowboys32-28 (D)
Cowboys24-7 (D)
Falcons
Falcons
Cowboys
Cowboys
Falcons
Falcons
Falcons
Cowboys22-19 (A)

Broncos lead series, 8-6; Broncos lead postseason, 1-0 REGULAR SEASON POINTS: Broncos 350, Atlanta 294 Postseason Points: Broncos 34, Atlanta 19

1970	Broncos24-10 (D)
1972	Falcons23-20 (A)
1975	Falcons
1979	Broncos20-17 (A) (OT)
1982	Falcons
1985	Broncos44-28 (A)
	1988
	Broncos30-14 (D)
1994	Broncos32-28 (D)
1997	Broncos29-21 (A)
1998 *	Broncos34-19 (Mia)
2000	Broncos42-14 (D)
2004	Falcons
2008	Broncos24-20 (A)
2012	Falcons
2016	Falcons
* Super Bow	XXXIII

Lions lead series 24-13

REGULAR SEASON POINTS: Lions 829, Falcons 774

1966	Lions28-10 (D)
1967	Lions24-3 (D)
1968	Lions24-7 (A)
1969	Lions
1971	Lions41-38 (D)
1972	Lions26-23 (A)

1973	Lions31-6 (D)
1975	Lions17-14 (A)
1976	Lions24-10 (D)
1977	Falcons
1978	Falcons
1979	Lions24-23 (D)
1980	Falcons43-28 (A)
1983	Falcons
1984	Lions27-24 (A) (OT)
1985	Lions28-27 (A)
1986	Falcons20-6 (D)
1987	Lions30-13 (A)
1988	Lions
1989	Lions31-24 (A)
1990	Lions
1993	Lions30-13 (D)
1994	Lions31-28 (D) (OT)
1995	Falcons
1996	Lions
1997	Lions28-17 (D)
1998	Falcons
2000	Lions13-10 (D)
2002	Falcons
2004	Lions17-10 (A)
2005	Falcons
2006	Lions30-14 (D)
2008	Falcons
2011	Falcons
2012	Falcons
2014	Lions 22-21 (London)
2017	Falcons

Green Bay leads series, 16-14; Postseason series tied, 2-2 REGULAR SEASON POINTS: Packers 749, Falcons 640 Postseason Points: Packers 113, Falcons 112

1966	Packers
1967	Packers
1968	Packers
1969	Packers
1970	Packers
1971	Falcons
1972	Falcons10-9 (Mil)
1974	Falcons10-3 (A)
1975	Packers
1976	Packers24-20 (A)
1979	Falcons
1981	Falcons
1982	Packers
1983	Falcons
1988	Falcons20-0 (A)
1989	Packers
1991	Falcons
1992	Falcons

1994	Packers
1995 *	Packers
2001	Falcons
2002	Packers
2002 *	Falcons27-7 (GB)
2005	Packers
2008	Falcons
2010	Falcons
	Packers ^
2011	Packers
2013	Packers
2014	Packers
2016	Falcons
2016	Falcons **44-21 (A)
2017	Falcons34-23 (A)
2017	Packers
* NFC Wild	Card ^ NFC Divisional Round ** NFC Championship

Houston leads series, 3-2

2003	Texans
2007	Falcons26-16 (A)
2011	Texans
2015	Falcons
2019	Texans

REGULAR SEASON POINTS: Falcons 129, Texans 124

Colts lead series, 15-2 REGULAR SEASON POINTS: Colts 459, Falcons 275

1966	Colts
1967	Colts
	Colts49-7 (A)
1968	Colts
	Colts44-0 (B)
1969	Colts
	Colts13-6 (B)
1974	Colts17-7 (A)
1986	Colts28-23 (A)
1989	Colts13-9 (I)
1998	Falcons
2001	Colts41-27 (I)
2003	Colts38-7 (I)
2007	Colts
2011	Falcons
2015	Colts24-21 (A)
2019	Colts27-24 (I)

* Franchise in Baltimore prior to 1984.

Atlanta Leads series, 4-3 REGULAR SEASON POINTS: Falcons 140, Jaguars 116

1996	Jaguars19-17 (J)
1999	Jaguars30-7 (A)
2003	Falcons
2007	Jaguars13-7 (J)
2011	Falcons
2015	Falcons
2019	Falcons

Chiefs lead series, 6-3 REGULAR SEASON POINTS: Chiefs 235, Falcons 182

1972	Chiefs17-14 (A)
1985	Chiefs
1991	Chiefs14-3 (KC)
1994	Chiefs30-10 (A)
2000	Falcons
2004	Chiefs
2008	Falcons
2012	Falcons
2016	Chiefs29-28 (A)

Falcons lead series, 8-2

REGULAR SEASON Points: Falcons 213, Chargers 130

1973	Falcons41-0 (SD)
1979	Falcons
1988	Chargers
1991	Falcons
1994	Falcons
1997	Falcons
2000	Falcons
2008	Falcons
2012	Falcons27-3 (SD)
2016	Chargers

Rams lead series, 48-28-2; Falcons lead postseason, 2-0 REGULAR SEASON POINTS: Rams 1,847, Falcons 1,331 Postseason Points: Falcons 73, Rams 30

1966 Rams	
-----------	--

1967	Rams
	Rams
1968	Rams
	Rams
1969	Rams
	Rams
1970	Tie10-10 (LA)
	Rams17-7 (A)
1971	Tie
	Rams24-16 (A)
1972	Falcons
	Rams20-7 (LA)
1973	Rams
	Falcons
1974	Rams21-0 (LA)
	Rams
1975	Rams22-7 (LA)
	Rams
1976	Rams
	Rams
1977	Falcons
	Rams23-7 (LA)
1978	Rams10-0 (LA)
	Falcons
1979	Rams
	Rams
1980	Falcons
	Rams
1981	Rams
	Rams
1982	Falcons
1983	Rams
	Rams
1984	Falcons
	Rams
1985	Rams
	Falcons
1986	Falcons
	Rams
1987	Falcons
	Rams
1988	Rams
	Rams22-7 (LA)
1989	Rams
	Rams26-14 (LA)
1990	Rams
	Falcons
1991	Falcons
	Falcons
1992	Falcons
	Rams
1993	Falcons30-24 (A)
	Falcons13-0 (LA)
1994	Falcons
	Falcons8-5 (LA)
1995	Rams

	Falcons
1996	Rams
	Rams34-27 (A)
1997	Falcons
	Falcons
1998	Falcons
	Falcons
1999	Rams
	Rams
2000	Rams
	Rams45-29 (StL)
2001	Rams
	Rams
2003	Rams
2004	Falcons
2005 ^	Falcons
2007	Rams
2008	Falcons
2010	Falcons
2013	Falcons
2016	Falcons
2017 *	Falcons
2019	Rams
-Rams in LA	prior to 1995: in STL prior to 2016

-Rams in LA prior to 1995; in STL prior to 2016

Dolphins lead series, 8-4 REGULAR SEASON POINTS: Dolphins 250, Falcons 223

1970	Dolphins
1974	Dolphins
1980	Dolphins
1983	Dolphins
1986	Falcons
1992	Dolphins
1995	Dolphins
1998	Falcons
2001	Dolphins
2005	Falcons
2009	Falcons
2013	Dolphins

Vikings lead series, 19-10; Postseason tied, 1-1 REGULAR SEASON Points: Vikings 685, Falcons 473 Postseason Points: Vikings 57, Falcons 54

1966	Falcons20-13 (M)
1967	Falcons21-20 (A)
1968	Vikings47-7 (M)
1969	Falcons 10-3 (A)
1970	Vikings 37-7 (A)

^{*} NFC Wildcard | ^ NFC Divisional Playoff

1971	Vikings24-7 (M)
1973	Falcons
1974	Vikings23-10 (M)
1975	Vikings
1977	Vikings14-7 (A)
1980	Vikings24-23 (M)
1981	Falcons
1982 *	Vikings
1984	Vikings
1985	Falcons
1987	Vikings24-13(M)
1989	Vikings43-17 (M)
1991	Vikings20-19 (A)
1996	Vikings23-17 (A)
1998 **	Falcons
1999	Vikings17-14 (A)
2002	Falcons 30-24 (M) (OT)
2003	Vikings39-26 (A)
2005	Falcons
2007	Vikings
2008	Falcons24-17 (M)
2011	Falcons
2014	Vikings41-28 (M)
2015	Vikings20-10 (A)
2017	Vikings14-9 (A)
2019	Vikings28-12 (M)
	**

^{*} NFC Playoffs | ** NFC Championship

PATRIOTS leads series, 8-6; PATRIOTS lead postseason, 1-0 REGULAR SEASON Points: Falcons 307, Patriots 272 Postseason Points: Patriots 34, Falcons 28

1972	Patriots
1977	Patriots
1980	Falcons
1983	Falcons
1986	Patriots
1989	Falcons
1992	Falcons
1995	Falcons
1998	Falcons
2001	Patriots
2005	Patriots
2009	Patriots
2013	Patriots
2016 *	Patriots
2017	Patriots

^{*} Super Bowl LI

Falcons lead series, 52-49; Falcons lead postseason, 1-0 REGULAR SEASON Points: Falcons 2,244, Saints 2,134 Postseason Points: Falcons 27, Saints 20

1967	Saints
1969	Falcons
1970	Falcons 14-3 (NO)
	Falcons
1971	Falcons
	Falcons24-20 (NO)
1972	Falcons
	Falcons
1973	Falcons 62-7 (NO)
	Falcons 14-10 (A)
1974	Saints14-13 (NO)
	Saints13-3 (A)
1975	Falcons , 14-7 (A)
	Saints
1976	Saints30-0 (NO)
	Falcons23-20 (A)
1977	Saints21-20 (NO)
	Falcons
1978	Falcons 20-17 (NO)
	Falcons
1979	Falcons
	Saints
1980	Falcons
	Falcons
1981	Falcons
	Falcons
1982	Falcons
	Saints35-6 (NO)
1983	Saints
	Saints
1984	Falcons
	Saints17-13 (A)
1985	Falcons
	Falcons 16-10 (NO)
1986	Falcons
	Saints14-9 (A)
1987	Saints
1988	Saints
4000	Saints
1989	Saints
1000	Saints
1990	Falcons
1991	Saints
1991	Saints
	Falcons
1992	Falcons *
1992	Saints
1993	Saints
1333	Falcons
1994	Saints
1554	Saints
1995	Falcons
1000	Falcons
1996	Falcons
	Falcons
1997	Falcons

	Falcons
1998	Falcons
1000	Falcons
1999	Falcons
1000	Falcons
2000	Saints
2000	Saints
2001	Falcons
2001	Saints
2002	Falcons
2002	Falcons
2003	Saints
2003	Saints
2004	Falcons
2004	. ,
2005	Saints
2005	Falcons
0000	Falcons
2006	Saints
0007	Saints
2007	Saints
0000	Saints
2008	Falcons
2009	Saints
2009	Saints
2010	Falcons
2010	Saints
2011	Saints
2011	Saints
2012	Saints
2012	Falcons
2013	Saints
2013	Saints
2014	Falcons
2014	Falcons
2015	Saints
2013	Saints
2016	Falcons
2010	Falcons
2017	Falcons
2017	Saints
2018	Saints
2010	Saints
2019	Falcons
2019	Saints
* NFC Wild	

^{*} NFC Wild Card

Falcons lead, 13-11; Giants lead postseason, 1-0 REGULAR SEASON Points: Falcons, 432, Giants 413 Postseason Points: Giants 24, Falcons 2

1966	Falcons27-16 (NY)
1968	Falcons
1971	Giants 21-17 (A)

1974	Falcons14-7 (New Haven)
1977	Falcons
1978	Falcons23-20 (A)
1979	Giants24-3 (NY)
1981	Giants27-24 (A) (OT)
1982	Falcons16-14 (NY)
1983	Giants
1984	Giants19-7 (A)
1988	Giants23-16 (A)
1998	Falcons
2000	Giants13-6 (A)
2002	Falcons
2003	Falcons27-7 (NY)
2004	Falcons14-10 (NY)
2006	Giants
2007	Giants
2009	Giants34-31 OT (NY)
2011 ^	Giants24-2 (NY)
2012	Falcons34-0 (A)
2014	Giants30-20 (NY)
2015	Falcons 24-20 (NY)
2018	Falcons23-20 (A)
A NEC Wilde	eard Playoff Game

^ NFC Wildcard Playoff Game

Falcons lead series, 7-5 REGULAR SEASON Points: Jets 229, Falcons 209

1973	Falcons
1980	Jets
1983	Falcons
1986	Jets
1989	Jets
1992	Falcons
1995	Falcons
1998	Jets
2005	Falcons
2009	Falcons
2013	Jets
2017	Falcons

Series Tied, 7-7

REGULAR SEASON Points: Raiders 360, Falcons 327

1971	Falcons
1975	Raiders37-34 (O) (OT)
1979	Raiders50-19 (O)
1982	Raiders38-14 (A)
1985	Raiders34-24 (A)
1988	Falcons12-6 (LA)
1991	Falcons
1994	Raiders30-17 (LA)
1997	Raiders36-31 (A)

2000	Raiders41-14 (O)
2004	Falcons
2008	Falcons24-0 (O)
2012	Falcons
2016	Falcons
	* Franchise in LA from 1983-1994

[&]quot; Franchise in LA from 1983-

Eagles lead series, 17-14-1; Eagles lead postseason, 3-1 REGULAR SEASON Points: Eagles 690, Falcons 598 Postseason Points: Eagles 75, Falcons 40

1966	Eagles
1967	Eagles
1969	Falcons
1970	Tie
1973	Falcons
1976	Eagles
1978 *	Falcons
1979	Falcons
1980	Falcons
1981	Eagles
1983	Eagles
1984	Falcons
1985	Eagles
1986	Eagles
1988	Falcons
1990	Eagles
1994	Falcons
1996	Eagles
1997	Falcons
1998	Falcons
2000	Eagles
2002#	Eagles20-6 (P)
2003	Eagles
2005 ^	Eagles
2005	Falcons
2006	Eagles
2008	Eagles
2009	Eagles
2010	Eagles
2011	Falcons
2012	Falcons
2015	Falcons
2016	Eagles
2016 #	Eagles
2018	Eagles
2019	Falcons

Steelers lead series, 14-2-1

REGULAR SEASON Points: Steelers 520, Falcons 320

* NFC Wild Card | # NFC Divisional Playoff | ^ NFC Championship Game

1966	Steelers
1968	Steelers
1970	Falcons
1974	Steelers
1978	Steelers
1981	Steelers
1984	Steelers
1987	Steelers
1990	Steelers
1993	Steelers
1996	Steelers
1999	Steelers
2002	Tie
2006	Falcons
2010	Steelers
2014	Steelers
2018	Steelers

49ers lead series, 46-31-1; Postseason series tied, 1-1 REGULAR SEASON POINTS: 49ers 1,856, Falcons 1,387

1966	49ers44-7 (A)
1967	49ers38-7 (SF)
	49ers34-28 (A)
1968	49ers28-13 (SF)
	49ers14-12 (A)
1969	Falcons
	Falcons
1970	Falcons
	49ers24-20 (SF)
1971	Falcons
	49ers24-3 (SF)
1972	49ers49-14 (A)
	49ers20-0 (SF)
1973	49ers13-9 (A)
	Falcons
1974	49ers16-10 (A)
	49ers27-0 (SF)
1975	Falcons
	Falcons
1976	49ers15-0 (SF)
	Falcons
1977	Falcons
	49ers10-3 (A)
1978	Falcons
	Falcons
1979	49ers20-15 (SF)
	Falcons
1980	Falcons20-17 (SF)
	Falcons
1981	Falcons
	49ers17-14 (SF)
1982	Falcons
1983	49ers24-20 (SF)
	Falcons28-24 (A)

^{*} Franchise in Oakland from 1995-2019

1984	49ers14-5 (SF)
	49ers
1985	49ers35-16 (SF)
1006	49ers
1986	Tie
1987	49ers
1007	49ers
1988	Falcons
	49ers13-3 (A)
1989	49ers45-3 (SF)
	49ers23-10 (A)
1990	49ers19-13 (SF)
	49ers
1991	Falcons
4000	Falcons
1992	49ers
1993	49ers
1993	Falcons
1994	49ers
.00 .	49ers
1995	49ers41-10 (SF)
	Falcons
1996	49ers39-17 (SF)
	49ers34-10 (A)
1997	49ers34-7 (SF)
	49ers35-28 (A)
1998	49ers31-20 (SF)
	Falcons
1999	Falcons *
1999	Falcons
2000	Falcons
2000	49ers
2001	49ers
	49ers
2004	Falcons
2007	Falcons
2009	Falcons45-10 (SF)
2010	Falcons
2012 **	49ers
2013	49ers
2015	49ers
2016 2019	Falcons
	ional Playoffs ** 2012 NFC Championship
INFC DIVIS	ional Flayons 2012 NFC Championship

Seahawks lead series, 11-6; Falcons Lead postseason, 2-0 REGULAR SEASON Points: Seahawks 465, Falcons 411 Postseason Points: Falcons 66, Seahawks 48

1976	Seahawks
1979	Seahawks
1985	Seahawks
1988	Seahawks

1991	Falcons
1997	Falcons
2000	Seahawks
2002	Seahawks
2004	Seahawks
2005	Seahawks
2007	Falcons
2010	Falcons 34-18 (S)
2011	Falcons30-28 (S)
2012 *	Falcons30-28 (A)
2013	Seahawks
2016	Seahawks
2016 *	Atlanta
2017	Atlanta
1992	Redskins
1993	Redskins
1994	Falcons
2003	Redskins
2006	Falcons
2009	Falcons
2012	Falcons
2013	Falcons27-26 (A)
2015	Falcons
2018	Falcons
NFC Division	anal Playoffs

Falcons lead series, 28-25 REGULAR SEASON Points: Bucs 1,170, Falcons 1,145

1977	Falcons17-0 (TB)
1978	Bucs14-9 (TB)
1979	Falcons
1981	Bucs
1984	Bucs
1986	Falcons 23-20 (TB) (OT)
1987	Bucs
1988	Falcons
1990	Bucs
1991	Falcons
1992	Falcons35-7 (TB)
1993	Bucs
1994	Falcons
1995	Falcons
1997	Bucs
1999	Bucs
2000	Bucs
2002	Bucs20-6 (A)
	Bucs
2003	Bucs
	Falcons
2004	Falcons
	Bucs
2005	Bucs
	Bucs
2006	Falcons
	Falcons

0007	D	1007	Ti-
2007	Bucs	1967	Tie20-20 (A)
	Bucs	1969	Redskins
2008	Bucs24-9 (TB)	1972	Redskins
	Falcons	1975	Redskins
2009	Falcons	1977	Redskins
	Falcons	1978	Falcons
2010	Falcons	1979	Redskins
	Falcons	1980	Falcons10-6 (A)
2011	Bucs16-13 (TB)	1983	Redskins
	Falcons	1984	Redskins
2012	Falcons	1985	Redskins
	Bucs24-17 (A)	1987	Falcons
2013	Falcons	1989	Redskins
	Bucs41-28 (TB)	1991	Redskins
2014	Falcons	1991 *	Redskins
	Falcons	1992	Redskins
2015	Buccaneers23-20 (A)	1993	Redskins
	Buccaneers23-19 (TB)	1994	Falcons
2016	Buccaneers31-24 (A)	2003	Redskins
	Falcons	2006	Falcons
2017	Falcons	2009	Falcons
	Falcons	2012	Falcons
2018	Falcons	2013	Falcons
	Falcons	2015	Falcons
2019	Buccaneers35-22 (A)	2018	Falcons
	Falcons	* NFC Divi	sional Playoffs

Titans Lead, 8-7 REGULAR SEASON Points: Falcons 341, Titans 317

1972	Falcons
1976	Oilers
1978	Falcons
1981	Falcons
1984	Falcons
1987	Oilers
1990	Falcons 47-27 (A)
1993	Oilers
1996	Oilers
1999	Titans
2003	Titans
2007	Titans
2011	Falcons 23-17 (A)
2015	Falcons
2019	Titans24-10 (A)

^{*} Franchise in Houston prior to 1997 and known as Houston Oilers;

Team name from 1997-98 was Tennessee Oilers; in 1999 team was renamed Tennessee Titans.

Redskins lead series, 14-10-1; Redskins lead postseason,1-0 REGULAR SEASON Points: Redskins 598, Falcons 479

COACH: NORB HECKER				
9/11	LA	14-19	L	54,418
9/18				
9/25	@DET	10-28	L	47,615
10/2				
10/9	@WAS	20-33	L	50,116
10/16		7-44		
10/23	@GB MIL	3-56	L	48,623
10/30				
11/13	BAL	7-19	L	58,850
11/20				
11/27	@CHI	6-23	L	44,777
12/4	@MIN	20-13	W	37,117
12/11	STL	16-10	W	57,169
12/18	PIT	33-57	L	56,229
	RECORD: 3-11	(7TH IN EAST I	CONFERE	NCE)

COACH: NORB HECKER					
9/17	@BAL	31-38	L	56,715	
9/24		7-38			
10/1	@GB MIL	0-23	L	49,467	
10/8		7-38			
10/15	WAS	20-20	Т	56,538	
10/22	@DET				
10/29	MIN	21-20	W	52,859	
11/5		7-37			
11/12	BAL	7-49	L	58,850	
11/19	LA				
11/20	@NO	24-27	L	83,437	
12/3	@LA				
12/10	SF	28-34	L	51,798	
12/17				54,107	
	RECORD: 6-8 (3RD IN COASTAL)				

	COACH: BROCKLIN (2-9); HECKER (0-3)					
9/14	@MIN	7-47	L	45,563		
9/22						
9/29	@SF	13-28	L	27,471		
10/6						
10/13	NYG	24-21	W	49,962		
10/20						
10/27	@CLE	7-30	L	67,723		
11/3						
11/10	LA	10-17	L	53,979		
11/17						
11/24	@STL	12-17	L	43,246		
12/1						
12/8	DET	7-24	L	49,437		
12/15						
	BECORD: 2	-12 [4TH IN C	CIATZAN			

	COACH: N	NORM VAN BR	OCKLIN	
9/21	SF	24-12	W	45,940
9/28	@LA	7-17	L	58,031
10/5	BAL	14-21	L	57,806
10/12	DAL	17-24	L	54,833
10/19	@SF	21-7	W	28,684
10/26	@GB	10-28	L	50,861
11/2	LA	6-38	L	58,850
11/9				53,242
11/16	CHI	48-31	W	53,722
11/23	@WAS	20-27	L	50,345
11/30	@BAL	6-13	L	60,238
12/7	NO	45-17	W	51,021
12/14	@PHI	27-3	W	60,658
12/21	MIN	10-3	W	52,872
	RECORD: 6	-8 (3RD IN C	OASTAL)	

	COACH: NORM VAN BROCKLIN					
9/20	@NO	14-3	W	77,042		
9/27				56,263		
10/4	SF	21-20	W	58,850		
10/11				53,611		
10/18	@DEN	10-24	L	50,705		
10/25				58,850		
11/1	CHI	14-23	L	58,850		
11/8			T	67,232		
11/15	@PHI	13-13	T	55,425		
11/22				58,850		
11/30	MIA	7-20	L	54,036		
12/6				41,387		
12/13	PIT	27-16	W	54,162		
12/20	MIN	7-37	L	57,992		
	RECORD: 4-8	3-2 (3RD IN 1	NFC WES	τì		

	COACH: NORM VAN BROCKLIN				
9/19	SF	20-17	W	56,990	
9/26			Т	57,895	
10/3	@DET	38-41	L	54,418	
10/10				58,850	
10/17	LA	16-24	L	58,850	
10/24				58,850	
10/31	@CLE	31-14	W	76,825	
11/7				59,604	
11/14	NYG	17-21	L	58,850	
11/22				58,850	
11/28	@MIN	7-24	L	49,784	
12/5				58,850	
12/12	@SF	3-24	L	44,582	
12/19				75,954	
	RECORD: 7-0	6-1 (3RD IN N	FC WES	r)	

COACH: NORM VAN BROCKLIN					
9/17	@CHI	37-21	W	55,701	
9/24					
10/1	LA	31-3	W	58,850	
10/8	DET			58,850	
10/15	@NO	21-14	W	66,294	
10/22					
10/29	SF	14-49	L	58,850	
11/5	@LA	7-20		75,081	
11/12	NO	36-20	W	58,850	
11/20					
11/26	DEN	23-20	W	58,850	
12/3					
12/10	@SF	0-20	L	61,214	
12/17	KC	14-17		58,850	
	RECORD: 7-	7 (2ND IN NI	C WEST]		

	COACH: NORM VAN BROCKLIN					
9/16	@NO	62-7	W	66,428		
9/23	@LA					
10/1	@DET	6-31	L	45,519		
10/7						
10/14	CHI	46-6	W	58,850		
10/21				41,527		
10/28	@SF	17-3	W	56,825		
11/4	LA					
11/11	@PHI	44-27	W	63,114		
11/19	MIN					
11/25	@NYJ	28-20	W	61,327		
12/2		6-17				
12/9	STL	10-32	L	58,850		
12/16	NO					
	RECORD: 9-	5 (2ND IN NI	FC WEST)		

	COACH: NORM VAN BROCKLIN				
9/15	DAL	0-24	L	57,322	
9/22	SF	10-16	L	47,686	
9/29	@NO	13-14	L	62,273	
10/6	@NYG	14-7	W	50,415	
10/13	CHI	13-10	W	47,835	
10/20	NO	3-13	L	47,127	
10/28	@PIT	17-24	L	48,094	
11/3	@MIA	7-42	L	64,399	
11/10	@LA	0-21	L	70,056	
11/17	BAL	7-17	L	41,278	
11/24	@SF	0-27	L	45,435	
12/1	LA	7-30	L	18,648	
12/7	@MIN	10-23	L	47,105	
12/15					
	RECORD: 3-	-11 (2ND IN NI	FC WEST	1	

COACH: MARION CAMPBELL				
9/21	@STL	20-23	L	42,172
				45,218
10/5	NO	14-7	W	29,444
				44,043
10/19	@LA	7-22	L	64,843
				45,811
11/2	@NO	7-23	L	49,342
				43,751
11/16	LA	7-16	L	44,595
				28,686
11/30	@OAK	34-37(OT)	L	50,860
				52,809
12/14	SF	31-9	W	38,501
12/21	@GB	13-22	L	56,267
	RECORD: 4	1-10 (4TH IN NE	C WEST)

COACH: MARION CAMPBELL					
9/12	LA	14-30	L	53,607	
9/19				50,840	
9/26	@CHI	10-0	W	41,029	
10/3				45,535	
10/10	@NO	0-30	L	51,521	
10/17				33,364	
10/23	@SF	0-15	L	50,240	
10/31				34,127	
11/7	@SEA	13-30	L	57,985	
11/14				20,058	
11/21	DAL	17-10	W	54,992	
11/28				25,838	
12/4	@LA	0-59	L	57,366	
12/12				23,436	
	RECORD: 4-	10 (4TH IN N	C WEST)	

COACH: LEEMAN BENNETT					
9/18	LA	17-6	W	55,956	
9/25				55,031	
10/2	NYG	17-3	W	46,374	
10/9				38,009	
10/16	@BUF	0-3	L	27,348	
10/23				49,407	
10/30	MIN	7-14	L	59,257	
11/6				46,577	
11/13	DET	17-6	W	47,451	
11/20				43,135	
11/27	@TB	17-0	W	43,592	
12/4				57,911	
12/11	@LA	7-23	L	52,574	
12/18		35-7		36,895	
	RECORD: 7	'-7 (2ND IN N	FC WEST)		

COACH: LEEMAN BENNETT					
9/3	HOU	20-14	W	57,328	
9/10				46,201	
9/17	CLE	16-24	L	56,648	
9/24				58,072	
10/1	NYG	23-20	W	47,765	
10/8				48,202	
10/15	DET	14-0	W	51,172	
10/22				34,133	
10/30	LA	15-7	W	57,250	
11/5	SF	21-10	W	55,468	
11/12	@NO	20-17	W	70,323	
11/19				46,022	
11/26	NO	20-17	W	55,121	
12/3				25,601	
	RECORD: 9	-7 (2ND IN N	FC WEST)	
	ı	POSTSEASON			
	NFC V	VILD CARD GAI	ME		
12/24		14-13	W	49,447	
	NFC V	VILD CARD GAI	ME		
12/31				60,338	

	COACH	H: LEEMAN BENN	ETT	
9/2	@NO	40-34(OT)	W	70,940
9/10	@PHI	14-10	W	55,935
9/16	DEN	17-20(OT)	L	57,677
9/23	@DET	23-24	L	56,249
9/30	WAS	7-16	L	56,819
10/7	GB	25-7	W	56,184
10/14	@OAK	19-50	L	52,900
10/21				33,952
10/29	SEA	28-31	L	52,566
11/4	TB			55,150
11/11	@NYG	3-24	L	60,860
11/19				54,097
11/25	NO	6-37	L	42,815
12/2				50,198
	RECORD: 6	-10 (3RD IN NFC	WEST)	

9/7 @MIN 23-24 L 44 773 9/14 @NE 37-21 W 48.321 9/21 MIA 17-20 L 54,479 9/28 @SF 20-17 W 56,518 10/5 DET 43-28 W 57,652 10/12 NYI 7-14 L 67,458 10/19 @NO 41-14 W 62,651 10/26 LA 13-10 W 57,401 11/2 @BUF 30-14 W 57,959 11/9 @STL 33-27(0T) W 48,662 11/16 NO 31-13 W 53,871 11/23 CHI 28-17 W 49,164 11/30 WAS 10-6 W 55,665 12/7 @PHI 20-17 W 70,205 12/14 SF 35-10 W 55,767 12/21 @LA 17-20(OT) L 62,469 RECORD: 12-4 (1ST IN NFC WEST) POSTSEASON NFC WILD CARD GAME 1/4 DAL 27-30 L 60,022	COACH: LEEMAN BENNETT						
9/21 MIA 17-20 L 54,479 9/28 @SF 20-17 W 56,518 10/5 DET 43-28 W 57,652 10/12 NYI 7-14 L 57,458 10/19 @NO 41-14 W 62,651 10/26 LA 13-10 W 57,401 11/2 @BUF 30-14 W 57,959 11/9 @STL 33-27(0T) W 48,662 11/16 NO 31-13 W 53,871 11/23 CHI 28-17 W 49,164 11/30 WAS 10-6 W 55,665 12/7 @PHI 20-17 W 70,205 12/14 SF 35-10 W 55,767 12/21 @LA 17-20(0T) L 52,469 RECORD: 12-4 [IST IN NFC WEST] POSTSEASON	9/7	@MIN	23-24	L	44 773		
9/28	9/14				48,321		
10/5 DET 43-28 W 57,652 10/12 NYI 7-14 L 57,458 10/19 @NO 41-14 W 62,651 10/26 LA 13-10 W 57,401 11/2 @BUF 30-14 W 57,959 11/9 @STL 33-27(OT) W 48,662 11/16 NO 31-13 W 53,871 11/23 CHI 28-17 W 48,164 11/30 WAS 10-6 W 55,665 12/7 @PHI 20-17 W 70,205 12/14 SF 35-10 W 55,767 12/21 @LA 17-20(OT) L 52,469 RECORD: 12-4 [IST IN NFC WEST] POSTSEASON NFC WILD CARD GAME	9/21	MIA	17-20	L	54,479		
10/12 NYJ 7-14 L 57,468 10/19 @NO 41-14 W 62,651 10/26 LA 13-10 W 67,401 11/2 @BUF 30-14 W 57,959 11/9 @STL 33-27(OT) W 48,662 11/16 NO 31-13 W 53,871 11/23 CHI 28-17 W 49,164 11/30 WAS 10-6 W 55,665 12/7 @PHI 20-17 W 70,205 12/14 SF 35-10 W 55,767 12/21 @LA 17-20(OT) L 62,469 RECORD: 12-4 (1ST IN NFC WEST) POSTSEASON NFC WILD CARD GAME	9/28				56,518		
10/19 @NO 41-14 W 62,651 10/26 LA 13-10 W 57,401 11/2 @BUF 30-14 W 57,959 11/9 @STL 33-27(OT) W 48,662 11/16 NO 31-13 W 53,871 11/23 CHI 28-17 W 49,164 11/30 WAS 10-6 W 55,665 12/7 @PHI 20-17 W 70,205 12/14 SF 35-10 W 55,767 12/21 @LA 17-20(OT) L 62,469 RECORD: 12-4 [1ST IN NFC WEST] POSTSEASON NFC WILD CARD GAME	10/5	DET	43-28	W	57,652		
10/26 LA 13-10 W 57,401 11/2 @BUF 30-14 W 57,959 11/9 @STL 33-27(OT) W 48,662 11/16 NO 31-13 W 53,871 11/23 CHI 28-17 W 49,164 11/30 WAS 10-6 W 55,665 12/7 @PHI 20-17 W 70,205 12/14 SF 35-10 W 55,767 12/21 @LA 17-20(OT) L 52,469 RECORD: 12-4 (1ST IN NFC WEST) POSTSEASON NFC WILD CARD GAME	10/12				57,458		
11/2 @BUF 30-14 W 57,959 11/9 @STL 33-27(OT) W 48,662 11/16 NO 31-13 W 53,871 11/23 CHI 28-17 W 49,164 11/30 WAS 10-6 W 55,665 12/7 @PHI 20-17 W 70,205 12/14 SF 35-10 W 55,767 12/21 @LA 17-20(OT) L 52,469 RECORD: 12-4 [1ST IN NFC WEST] POSTSEASON NFC WILD CARD GAME	10/19	@NO	41-14	W	62,651		
11/9	10/26				57,401		
11/16 NO 31-13 W 53,871 11/23 CHI 28-17 W 49,164 11/30 WAS 10-6 W 55,665 12/7 @PHI 20-17 W 70,205 12/14 SF 35-10 W 55,767 12/21 @LA 17-20(OT) L 62,469 RECORD: 12-4 [IST IN NFC WEST] POSTSEASON NFC WILD CARD GAME	11/2	@BUF	30-14	W	57,959		
11/23 CHI 28-17 W 49,164 11/30 WAS 10-6 W 55,665 12/7 @PHI 20-17 W 70,205 12/14 SF 35-10 W 55,767 12/21 @LA 17-20(OT) L 62,469 RECORD: 12-4 [IST IN NFC WEST] POSTSEASON NFC WILD CARD GAME	11/9				48,662		
11/30 WAS 10-6 W 55,665 12/7 @PHI 20-17 W 70,205 12/14 SF 35-10 W 55,767 12/21 @LA 17-20(01) L 62,469 RECORD: 12-4 (IST IN NFC WEST) POSTSEASON NFC WILD CARD GAME	11/16	NO	31-13	W	53,871		
12/7 @PHI 20-17 W 70.205 12/14 SF 35-10 W 55,767 12/21 @LA 17-20(01) L 52,469 RECORD: 12-4 (IST IN NFC WEST) POSTSEASON NFC WILD CARD GAME	11/23				49,164		
12/14 SF 35-10 W 55,767 12/21 @LA 17-20(O1) L 52,489 RECORD: 12-4 (IST IN NFC WEST) POSTSEASON NFC WILD CARD GAME	11/30	WAS	10-6	W	55,665		
12/21 (ØLA 17-20(OT) L 62.469 RECORD: 12-4 (1ST IN NFC WEST) POSTSEASON NFC WILD CARD GAME	12/7				70,205		
RECORD: 12-4 (1ST IN NFC WEST) POSTSEASON NFC WILD CARD GAME	12/14	SF	35-10	W	55,767		
POSTSEASON NFC WILD CARD GAME	12/21				62,469		
NFC WILD CARD GAME		RECORD: 13	2-4 (1ST IN NF0	C WEST)			
		POSTSEASON					
1/4 DAL 27-30 L 60,022		NFC \	WILD CARD GAM	E			
	1/4				60,022		

COACH: LEEMAN BENNETT					
9/6	NO	27-0	W	57,406	
9/13				55,382	
9/20	SF	34-17	W	56,653	
9/27				78,283	
10/5	@PHI	13-16	L	71,488	
10/11				57,841	
10/18	STL	41-20	W	51,428	
10/25				48,410	
11/1	@NO	41-10	W	63,637	
11/8				59,127	
11/15	PIT	20-34	L	57,485	
11/23				54,086	
11/29	@HOU	31-27	W	40,201	
12/6				69,221	
12/14	@LA	16-21	L	57,054	
12/20				35,972	
	RECORD: 7	-9 (2ND IN NF	C WEST)	

	COACH: DAN HENNING					
9/4	@CHI	20-17	W	60,165		
9/11	NYG			52,850		
9/18	@DET	30-14	W	54,622		
9/25				57,814		
10/2	PHI	24-28	L	50,621		
10/9				51,654		
10/16	@LA	21-27	L	50,404		
10/23				46,878		
10/30	NE	24-13	W	47,546		
11/6				67,062		
11/14	LA	13-36	L	31,203		
11/20				32,782		
11/27	GB	47-41(OT)	W	35,688		
12/4				52,074		
12/10	@MIA	24-31	L	56,725		
12/18				31,01		
	RECORD: 7	7-9 (4TH IN NFC	WEST)			

	004		10	
	GUA	CH: DAN HENNIN	NG	
9/2	@NO	36-28	W	66,652
9/9				
9/16	@MIN	20-27	L	53,955
9/23	HOU	42-10	W	45,248
9/30	@SF	5-14	L	57,990
10/7	@LA	30-28	W	47,832
10/14	NYG	7-19	L	50,268
10/22	LA	10-24	L	52,861
10/28	@PIT	10-35	L	55,971
11/5	@WAS	14-27	L	51,301
11/11	NO	13-17	L	40,590
11/18	CLE	7-23	L	28,280
11/25	@CIN	14-35	L	44,678
12/2	SF	7-35	L	29,644
12/9	@TB	6-23	L	33,808
12/16	PHI	26-10	W	15,582
	RECORD: 4	-12 (4TH IN NF	C WEST)	

COACH: DAN HENNING				
9/8	DET	27-28	L	37,785
9/15				58,923
9/22	DEN	28-44	L	37,903
9/29				
10/6	SF	17-38	L	44,740
10/13				
10/20	NO	31-24	W	44,784
10/27				
11/3	WAS	10-44	L	42,209
11/10				
11/17	LA	30-14	W	29,960
11/24				
12/1	LA RAID.	24-34	L	20,585
12/8				
12/15	MIN	14-13	W	14,167
12/22				
	RECORD: 4-	12 (4TH IN NF	C WEST)	

COACH: DAN HENNING					
9/7	@NO	31-10	W	67,950	
				46,463	
9/21	@DAL	37-35	W	62,880	
				38,950	
10/5	PHI	0-16	L	57,104	
				51,662	
10/19	SF	10-10(OT)	Т	55,306	
				56,993	
11/2	@NE	17-25	L	60,597	
				53,476	
11/16	CHI	10-13	L	55,520	
				58,747	
11/30	@MIA	20-14	W	53,762	
				30,397	
12/14	NO	9-14	L	39,994	
	@DET			35,255	
	RECORD: 7-	8-1 (3RD IN NF	C WEST		

	COACH: MARION CAMPBELL				
9/13	@TB	10-48	L	51,250	
9/20	WAS	21-20	W	50,882	
9/27	@NO	(CANCELLED BY STRIKE)	L	37,903	
10/4	PIT	12-28	L	16,667	
10/11	SF	17-25	L	8,684	
10/18	LA	24-20	W	15,813	
10/25	@HOU	33-37	L	29,062	
11/1	NO	0-38	L	42,196	
11/8	@CLE	3-38	L	71,135	
11/15	CIN	10-16	L	25,758	
11/22	@MIN	13-24	L	53,866	
11/29	STL	21-34	L	15,909	
12/6	@DAL	21-10	W	40,103	
12/13	@LA	0-33	L	43,310	
12/20	@SF	7-35	L	54,698	
12/27	DET	13-30	L	13,906	
	RECOR): 3-12 (4TH IN NFC)	WEST)		

	COACH: MARION CAMPBELL					
9/4	@DET	17-31	L	31,075		
9/11	NO					
9/18	@SF	34-17	W	60,168		
10/2	SEA	20-31	L	28,619		
10/16	@DEN	14-30	L	75,287		
	NYG					
10/30	@PHI	27-24	W	60,091		
11/13	SD	7-10	L	26,329		
				40,967		
11/27	TB	17-10	W	14,020		
12/11	@LA	7-22	L	42,828		
	RECORD: 5-1	I1 (4TH IN NF	C WEST)			

COACH: MARION CAMPBELL				
9/10	LA	21-31	L	38,708
9/17				
9/24	@IND	9-13	L	57,816
10/1				
10/8	@LA	14-26	L	52,182
10/15	NE			
10/22	@PHO	20-34	L	33,894
10/29				
11/5	BUF	30-28	W	45,267
11/12				
11/19	NO	17-26	L	53,173
11/26		7-27		
12/3	SF	10-23	L	43,128
12/10	@MIN	17-43	L	58,116
12/17	WASH	30-31	L	37,501
V	DET	24-31	L	7,792
	RECORD: 3-	13 (4TH IN NFC	WEST)	

COACH: JERRY GLANVILLE					
9/9	HOU	47-27	W	56,222	
	@DET			48,961	
9/23	@SF	13-19	L	62,858	
10/7	NO			57,401	
10/14	SF	35-45	L	57,921	
				54,761	
10/28	CIN	38-17	W	53,214	
	@PIT			57,09	
11/11	@CHI	24-30	L	62,855	
				53,755	
11/25	@NO	7-10	L	68,629	
				42,839	
12/9	PHO	13-24	L	36,222	
				46,536	
12/23	LA	20-13	W	30,021	
		26-7		50,097	
	RECORD: 5	-11 (4TH IN NF	C WEST)		

	0040	L IEDDY OLAN		
	UUAUH	I: JERRY GLAN	IVILLE	
9/1	@KC	3-14	L	74,246
9/8				50,936
9/15	@SD	13-10	W	44,804
9/22				53,615
9/29	NO	6-27	L	56,556
10/13				57,343
10/20	@PHO	10-16	L	24,124
10/27	LA	31-14	W	50,187
11/3	SF	17-14	W	51,259
11/10	@WAS	17-56	L	52,641
11/17	TB	43-7	W	41,274
11/24	@NO	23-20(OT)	W	68,591
12/1	GB	35-31	W	43,270
12/8	@LA	31-14	W	35,315
12/15	SEA	26-13	W	55,834
12/22	@DAL	27-31	L	60,962
	RECORD: 10	1-6 (5TH IN N	IFC WEST)
		2007054004		
		POSTSEASON		,
	NFC V	VILD CARD GA	ME	
12/29	@NO	27-20	W	68,794
	NFC V	VILD CARD GA	ME	

	CUVCH	: JERRY GLAN	/ILLE	
9/6	NYJ	20-17	W	65,585
9/13	@WAS	17-24	L	54,343
9/20	NO	7-10	L	67,328
9/27	@CHI	31-41	L	63,528
10/4	GB	24-10	W	63,769
10/11	@MIA	17-21	L	68,633
10/18	@SF	17-56	L	63,302
11/1	LA	30-28	W	62,168
11/9	SF	3-41	L	67,404
11/15	PHO	20-17	W	58,477
11/22	@BUF	14-41	L	80,004
12/3	@NO	14-22	L	68,591
12/13	@TB	35-7	W	39,056
12/21	DAL	17-41	L	67,036
	RECORD: 6-	10 (3RD IN NI	C WEST)	

COACH: JERRY GLANVILLE					
9/5	@DET	13-30	L	56,216	
9/12				64,287	
9/19	@SF	30-37	L	63,032	
9/27				65,477	
10/3	@CHI	0-6	L	57,441	
10/14				45,231	
10/24	@NO	26-15	W	69,043	
10/31				50,647	
11/14	@LA	13-0	W	37,073	
11/21				67,337	
11/28	CLE	17-14	W	54,510	
12/05				58,186	
12/11	SF	27-24	W	64,688	
12/19	@WAS	17-30	L	50,192	
12/26	@CIN	17-21	L	27,014	
1/2				44,360	
	RECORD: 6-	10 (3RD IN NF	C WEST)		

COACH: JUNE JONES					
9/4	@DET	28-31(OT)	L	60,740	
9/11	LA	31-13	W	55,378	
9/18	KC	10-30	L	67,357	
9/25	@WAS	27-20	W	53,238	
10/2	@LA	8-5	W	34,599	
10/9	ТВ	34-13	W	52,633	
10/16	SF	3-42	L	67,298	
10/23	@LA RAID.	17-30	L	42,192	
11/6	SD	10-9	W	59,217	
11/13	@NO	32-33	L	60,313	
11/20	@DEN	28-32	L	70,594	
11/27	PHI	28-21	W	60,008	
12/4	@SF	14-50	L	60,549	
12/11	NO	20-29	L	61,307	
12/21	@GB MIL	17-21	L	54,885	
12/27				35,311	
	RECORD: 7-	9 (3RD IN NFO	C WEST)		

COACH: JUNE JONES					
9/4	CAR	23-20(OT)	W	58,808	
9/10				63,627	
9/17	@NO	27-24(OT)	W	57,442	
9/24				40,778	
10/1	NE	30-17	W	47,114	
10/12				59,700	
10/22	@TB	24-21	W	66,135	
10/29				70,089	
11/5	DET	34-22	W	49,619	
11/12				62,690	
11/19	STL	31-6	W	46,309	
11/26				35,147	
12/3	@MIA	20-21	L	63,395	
12/10				54,603	
12/17	@CAR	17-21	L	53,833	
12/24				51,785	
	RECORD: 9	1-7 (2ND IN NFC	WEST)		
POSTSEASON					
	NFC '	WILD CARD GAMI	E		
12/31	@GB	20-37	L	60,453	

	COA	CH: JUNE JONE	ES	
9/1	@CAR	6-29	L	69,522
9/8	MIN	17-23	L	42,688
9/22	PHI	18-33	L	40,107
10/6	@DET	24-28	L	58,666
10/13	HOU	13-23	L	35,401
10/20	@DAL	28-32	L	64,091
	PIT			
11/3	CAR	20-17	W	42,726
11/17	NO	17-15	W	43,119
12/2	SF	10-34	L	46,318
12/15	STL	27-34	L	26,519
	RECORD: 3-	13 (4TH IN NF	C WEST)	

COACH: DAN REEVES					
8/31	@DET	17-28	L	61,244	
9/7				51,829	
9/14	OAK	31-36	L	47,922	
9/21				60,404	
9/28	DEN	21-29	L	48,211	
10/12				65,619	
10/19	SF	28-35	L	53,378	
10/26	@CAR			54,675	
11/2	STL	34-31	W	36,583	
11/9				46,018	
11/16	@STL	27-21	W	64,299	
11/23		20-3	W		
11/30	@SEA	24-17	W	52,584	
12/7	@SD			46,317	
12/14	PHI	20-17	W	42,866	
12/21				32,003	
	RECORD: 7	-9 (3RD IN NF	C WEST)		

	COA	CH: DAN REEVE	S	
9/6	@CAR	19-14	W	65,129
9/13				
9/27	@SF	20-31	L	62,296
10/4			W	
10/11	@NYG	34-20	W	71,173
10/18			W	
10/25	@NYJ	3-28	L	71,573
11/1			W	
11/8	@NE	41-10	W	59,790
11/15				
11/22	CHI	20-13	W	60,804
11/29	@STL	21-10		
12/6	IND	28-21	W	61,141
12/13	@NO	27-17		
12/20	@DET	24-17	W	67,143
12/27				
	RECORD: 14	4-2 (1ST IN NF	C WEST)	
	1	POSTSEASON		
	NFC DIVIS	IONAL PLAYOFF	GAME	
1/9	SF	20-18	W	70,262
	NFC CH	AMPIONSHIP GA	ME	
1/17	@MIN	30-27(OT)	W	64,060
	SUF	PER BOWL XXXIII		
1/31				

COACH: DAN REEVES					
9/12	MIN	14-17	L	69,555	
9/20	@DAL	7-24	L	63,663	
9/26	@STL	7-35	L	63,253	
10/3	BAL	13-19(OT)	L	50,712	
10/10	@NO	20-17	W	57,289	
10/17	STL	13-41	L	51,973	
10/25	@PIT	9-13	L	58,141	
10/31	CAR	27-20	W	52,594	
11/7	JAC	7-30	L	68,466	
11/21	@TB	10-19	L	65,158	
11/28	@CAR	28-34	L	55,507	
12/5	NO	35-12	W	62,568	
12/12	@SF	7-26	L	67,465	
12/19	@TEN	17-30	L	66,196	
12/26	ARZ	37-14	W	47,074	
1/3	SF	34-29	W	57,980	
	RECORD: 5	-11 (3RD IN NFI	C WEST)		

COACH: DAN REEVES					
9/3	SF	36-28	W	54,626	
9/10	@DEN	14-42	L	75,466	
9/17	@CAR	15-10	W	73,025	
9/24	STL	20-41	L	58,761	
10/1	@PHI	10-38	L	65,424	
10/8	NYG	6-13	L	50,947	
10/15	@STL	29-45	L	66,019	
10/22	NO	19-21	L	56,508	
10/29	CAR	13-12	W	46,178	
11/5	ТВ	14-27	L	70,097	
11/12	@DET	10-13	L	74,309	
11/19	@SF	6-16	L	67,447	
11/26	@OAK	14-41	L	55,175	
12/3	SEA	10-30	L	44,680	
12/17	@NO	7-23	L	64,900	
12/24	KC	29-13	W	41,017	
	RECORD: 4-	12 (5TH IN NF	C WEST)		

COACH: DAN REEVES					
9/9	@SF	13-16(OT)	L	65,989	
9/23				49,312	
9/30	@ARZ	34-14	W	28,878	
10/7			L	47,640	
10/14	SF	31-37(OT)	L	65,424	
10/21	@NO	20-13	W	70,020	
11/4	NE	10-24	L	45,572	
11/11	DAL	20-13	W	70,452	
11/18	@GB	23-20	W	59,849	
11/25	@CAR	10-7	W	72,234	
12/2	STL	6-35	L	60,787	
12/9	NO	10-28	L	68,826	
12/16	@IND	27-41	L	55,603	
12/23	BUF	33-30	W	43,320	
12/30	@MIA	14-21	L	73,619	
1/6				66,033	
	RECORD:	7-9 (5TH IN NFC	WEST)		
		POSTSEASON			
NFC WILD CARD GAME					
1/4	AT GB	27-7	W	65,358	
	NFC DIVIS	SIONAL PLAYOFF (GAME		
1/11				66,452	

COACH: DAN REEVES					
9/8	@GB	34-37(OT)	L	63,127	
9/15				68,081	
9/22	CIN	30-3	W	68,129	
		6-20	L	68,936	
10/13	@NYG	17-10	W	78,728	
			W	68,056	
10/27	@NO	37-35	W	67,883	
11/3				68,532	
11/10	@PIT	34-34(OT)	Т	62,779	
		24-17	W	70,382	
11/24	@CAR	41-0	W	72,533	
				63,947	
12/8	@TB	10-34	L	65,648	
		24-30(OT)	L	69,551	
12/22	DET	36-15	W	69,307	
12/29				73,528	
	RECORD: 9-	6-1 (2ND IN NFO	SOUTH)	

COACH: REEVES (3-10); PHILIPS (2-1)					
9/7	@DAL	27-13	W	64,104	
9/14				70,241	
9/21	TB	10-31	L	70,871	
9/28				72,765	
10/5	MIN	26-39	L	70,427	
10/13				66,075	
10/19	NO	17-45	L	70,837	
11/2				70,064	
11/9	@NYG	27-7	W	78,813	
11/16	@NO	20-23(OT)	L	68,432	
11/23	TEN	31-38	L	70,891	
11/30				70,388	
12/7	CAR	20-14(OT)	W	70,079	
12/14	@IND	7-38	L	57,103	
12/21	@TB	30-28	W	65,572	
12/28				70,266	
	RECORD: 5	-11 (4TH IN NFC	SOUTH)		

	CO	ACH: JIM MORA	ı	
9/12	@SF	21-19	W	65,584
9/19	STL	34-17	W	70,882
9/26	ARZ	6-3	W	70,534
10/3	@CAR	27-10	W	73,461
10/10	DET	10-17	L	70,434
10/17				70,187
10/24	@KC	10-56	L	78,260
10/31	@DEN	41-28	W	75,083
11/14	TB	24-14	W	70,810
11/21	@NYG	14-10	W	78,793
11/28	NO	24-21	W	70,521
12/5	@TB	0-27	L	65,556
12/12	OAK	35-10	W	70,616
12/18	CAR	34-31(OT)	W	70,845
12/26	@NO	13-26	L	64,900
1/2				
	RECORD: 11	-5 (1ST IN NFC	SOUTH)	
		POSTSEASON		
	NFC DIVIS	IONAL PLAYOFF (GAME	
1/15	STL	47-17	W	70,709
	NFC CH	AMPIONSHIP GA	ME	
1/23				

COACH: JIM MORA					
9/12	PHI	14-10	W	70,806	
9/18				66,030	
9/25	@BUF	24-21	W	72,032	
10/2				69,552	
10/9	NE	28-31	L	71,079	
10/16				65,562	
10/24	NYJ	27-14	W	70,995	
11/6				72,187	
11/13	GB	25-33	L	71,001	
11/20				70,794	
11/24	@DET	27-7	W	62,390	
12/4				73,661	
12/12	NO	36-17	W	70,083	
12/18				62,170	
12/25	@TB	24-27(OT)	L	65,482	
1/1				70,796	
	RECORD: 8	-8 (3RD IN NFC	SOUTH)		

COACH: JIM MORA					
9/10	@CAR	20-6	W	73,522	
9/17				70,828	
9/25	@NO	3-23	L	70,003	
10/1				68,981	
10/15	NYG	14-27	L	70,840	
10/22				71,151	
10/29	@CIN	29-27	W	65,978	
11/5	@DET			60,987	
11/12	CLE	13-17	L	70,793	
11/19				70,790	
11/26	NO	13-31	L	70,933	
12/3				86,436	
12/10	@TB	17-6	W	65,691	
12/16				71,102	
12/24	CAR	3-10	L	68,834	
12/31				69,341	
	RECORD: 7-	9 (3RD IN NFC	: SOUTH)		

COACH: PETRINO (3-10); THOMAS (1-2)					
9/9	@MIN	3-24	L	62,815	
9/16					
9/23	CAR	20-27	L	68,175	
9/30					
10/7	@TEN	10-13	L	69,143	
10/15					
10/21	@NO	16-22	L	69,994	
11/4					
11/11	@CAR	20-13	W	73,340	
11/18					
11/22	IND	13-31	L	69,845	
12/2					
12/10	NO	14-34	L	69,553	
12/16					
12/23	@ARZ	27-30(OT)	L	64,159	
12/30					
	RECORD: 4	-12 (4TH IN NFC	SOUTH))	

	COACH: MIKE SMITH				
9/7	DET	34-21	W	62,310	
9/14				63,611	
9/21	KC	38-14	W	62,434	
9/28				72,688	
10/5	@GB	27-24	W	70,610	
10/12				64,096	
10/26	@PHI	14-27	L	69,144	
11/2				61,196	
11/9	NO	34-20	W	64,826	
11/16				64,358	
11/23	CAR	45-28	W	64,841	
11/30				67,200	
12/7	@NO	25-29	L	70,011	
12/14	ТВ	13-10(OT)		65,045	
12/21	@MIN	24-17	W	62,889	
12/28	STL			64,617	
	RECORD: 11-	5 (2ND IN NFO	C SOUTH)	1	
	-	POSTSEASON			
	NFC V	VILD CARD GAM	E		
1/3	@ARZ	24-30	L	62,848	

COACH: MIKE SMITH				
9/13	MIA	19-7	W	67,606
9/20	CAR	28-20	W	67,313
9/27	@NE	10-26	L	68,756
10/11	@SF	45-10	W	69,732
10/18	CHI	21-14	W	68,082
10/25	@DAL	21-37	L	81,521
11/2	@NO	27-35	L	70,088
11/8				
11/15	@CAR	19-28	L	73,239
11/22				
11/29	TB	20-17	W	67,029
12/6				
12/13	NO	23-26	L	68,930
12/20	@NYJ	10-7	W	76,866
12/27	BUF	31-3	W	68,887
1/3	@TB	20-10	W	62,578
	RECORD: 9	-7 (2ND IN NFC	SOUTH)	

	CO	ACH: MIKE SMITI	Н		
9/12	@PIT	9-15(OT)	L	63,609	
9/19	ARZ	41-7	W	66,824	
9/26	@NO	27-24(OT)	W	70,051	
10/3	SF	16-14	W	66,874	
10/10	@CLE	20-10	W	65,290	
10/24	CIN	39-32	W	67,665	
11/7					
11/11	BAL	26-21	W	68,474	
11/21					
11/28	GB	20-17	W	68,204	
12/12	@CAR	31-10	W	71,235	
12/19	@SEA	34-18	W	67,101	
12/27	NO	14-17	L	70,144	
1/2					
	RECORD: 1	3-3 (1ST IN NFC	SOUTH)		
POSTSEASON					
	NFC DIVIS	SIONAL PLAYOFF (SAME		
1/15	GB	21-48	L	69,210	

COACH: MIKE SMITH				
9/11	@CHI	12-30	L	62,115
9/18				69,608
9/25	@TB	13-16	L	46,995
10/2				66,266
10/9	GB	14-25	L	69,576
10/16	CAR	31-17	W	69,047
10/23	@DET	23-16	W	63,625
11/6	@IND	31-7	W	65,218
11/13	NO	23-26	L	70,359
11/20	TEN	23-17	W	68,164
11/27	MIN	24-14	W	68,115
12/4	@HOU	10-17	L	71,545
12/11	@CAR	31-23	W	72,680
12/15	JAX	41-14	W	68,856
12/26	@NO	16-45	L	70,086
1/1				68,167
	RECORD: 10	-6 (2ND IN NFI	C SOUTH)
	- 1	POSTSEASON		
	NFC V	VILD CARD GAM	E	
1/8				79,909

	COA	CH: MIKE SMIT	Ή	
9/9	@KC	40-24	W	71,180
9/17				70,427
9/23	@SD	27-3	W	61,297
9/30				69,594
10/7	@WSH	24-17	W	75,337
10/14				69,383
10/28	@PHI	30-17	W	69,144
11/4				70,840
11/11	@NO	27-31	L	73,126
11/18	ARZ			69,630
11/25	@TB	24-23	W	54,400
11/29	NO			70,514
12/9	@CAR	20-30	L	73,292
12/16				70,741
12/22	@DET	31-18	W	63,849
12/30				69,644
	RECORD: 13	-3 (1ST IN NFC	: SOUTH)	
	F	POSTSEASON		
	NFC DIVISI	IONAL PLAYOFF	GAME	
1/13	SEA	30-28	W	70,366
	NFC CH.	AMPIONSHIP GA	ME	
1/20				70,863

COACH: MIKE SMITH					
9/8	@NO	17-23	L	72,348	
9/22	@MIA	23-27	L	70,660	
10/7	NYJ	28-30	L	70,246	
10/27	@ARZ	13-27	L	60,671	
11/10	SEA	10-33	L	70,309	
11/17	@TB	28-41	L	55,360	
11/21	NO	13-17	L	70,422	
12/1	@BUF	34-31	W	38,969	
12/8	@GB	21-22	L	77,550	
12/15	WSH	27-26	W	70,069	
12/23	@SF	24-34	L	69,732	
	RECORD: 4-	12 (3RD IN NF	C SOUTH))	

COACH: MIKE SMITH					
9/8	NO	37-34	W	70,706	
9/15				58,574	
9/22	TB	56-14	W	70,318	
9/29				52,173	
10/7	@NYG	20-30	L	80,307	
10/20				70,712	
10/27	@BAL	7-29	L	71,184	
11/3				83,532	
11/10	@TB	27-17	W	57,751	
11/17				73,314	
11/21	CLE	24-26	L	70,046	
12/1				69,557	
12/8	@GB	37-43	L	77,512	
12/15	PIT	20-27	L	71,161	
12/23	@NO	30-14	W	73,164	
12/29				71,015	
	RECORD: 6-	10 (2ND IN NF	C SOUTH)	

COACH: DAN QUINN					
9/14	PHI	26-24	W	70,516	
9/20				77,678	
9/27	@DAL	39-28	W	90,345	
10/4				69,904	
10/11	WAS	25-19	W	70,178	
10/15				73,018	
10/25	@TEN	10-7	W	63,329	
11/1				70,524	
11/8	@SF	16-17	L	70,799	
11/22				70,433	
11/29	MIN	10-20	L	70,610	
12/6				58,221	
12/13	@CAR	0-38	L	74,420	
12/20	@JAX	23-17	W	64,016	
12/27	CAR	20-13	W	70,981	
1/3	NO	17-20	L	69,699	
	RECORD: 8-	8 (2ND IN NFO	SOUTH)		

	COA	ACH: DAN QUINN	N	
9/11	TB	31-24	L	69,382
9/18				54,081
9/26	@NO	45-32	W	73,003
10/2				70,508
10/9	@DEN	23-16	W	76,802
10/16				69,071
10/23	SD	33-30	L	69,832
10/30				70,165
11/3	@TB	43-28	W	57,797
11/13				69,596
11/27	ARI	38-19	W	69,233
12/4				69,879
12/11	@LA	42-14	W	82,495
12/18				70,164
12/24	@CAR	33-16	W	73,549
1/1				70,835
	RECORD: 11	-5 (1ST IN NFC	SOUTH)	
	į	POSTSEASON		
	NFC DIVIS	IONAL PLAYOFF (GAME	
1/14	SEA	36-20	W	71,155
	NFC CH	AMPIONSHIP GA	ME	
1/22	GB	44-21	W	71,127
	SI	JPER BOWL LI		
1/31	VS NE	34-28 (OT)	L	70,807

COACH: DAN QUINN						
9/10	@CHI	23-17	W	61,857		
9/17	GB	34-23	W	70,826		
9/24	@DET	30-26	W	63,240		
10/1				71,273		
10/15	MIA	20-17	L	70,593		
10/22				65,878		
10/29	@NYJ	25-20	W	77,652		
11/5				73,761		
11/12	DAL	27-7	W	57,797		
11/20	@SEA	34-31	W	69,026		
11/26	TB	34-20	W	71,036		
12/3				71,185		
12/7	NO	20-17	W	72,866		
12/18				62,382		
12/24	@NO	23-13	L	73,188		
12/31				74,141		
RECORD: 10-6 (3RD IN NFC SOUTH)						

COACH: DAN QUINN						
9/10	@CHI	23-17	W	61,857		
9/17	GB	34-23	W	70,826		
9/24	@DET	30-26	W	63,240		
10/1				71,273		
10/15	MIA	20-17	L	70,593		
10/22				65,878		
10/29	@NYJ	25-20	W	77,652		
11/5				73,761		
11/12	DAL	27-7	W	57,797		
11/20	@SEA	34-31	W	69,026		
11/26	TB	34-20	W	71,036		
12/3				71,185		
12/7	NO	20-17	W	72,866		
12/18				62,382		
12/24	@NO	23-13	L	73,188		
12/31				74,141		
RECORD: 10-6 (3RD IN NFC SOUTH)						

TEAM HISTORY

2020 ATLANTA FALCONS MEDIA GUIDE



"He was a pioneer and a quiet leader. He was a person of great integrity and had a lot of respect from me and my predecessor, Pete Rozelle, and from all of the other owners. He was such a high quality person. He was a person on whose work you could rely on. In the 1960s he was a pioneer in bringing the NFL to Georgia, and particularly in the Southeast." - Former NFL Commissioner Paul Tagliabue

Team owner and founder Rankin M. Smith passed away from heart complications just hours before the Falcons October 26, 1997 game at Carolina. Some of the largest footprints on professional, college and high school sports in Atlanta belong to Smith, who founded the Atlanta Falcons in 1966.

Over three decades ago in the early 1960s, Smith began planting the seeds that saw professional sports finally blossom in Atlanta.

Smith was part of a group that formed "Major Sports, Inc.," with goals of pro sports franchises for Atlanta. That group helped get Atlanta Stadium built by 1965. Major Sports, Inc., later became the Stadium Authority that operated Atlanta-Fulton County Stadium.

Smith paid the highest price in NFL history at the time in 1965 for an NEL franchise. Former commissioner Pete Bozelle and Smith made the deal in about five minutes and the Atlanta Falcons brought the largest and most popular sport to the city of Atlanta.

Smith worked with the city, county and state to build one of the largest facilities for conventions, trade shows and other major events in the world. The spectacular Georgia Dome opened its doors in 1992, giving the Falcons one of the best fan-friendly stadiums in America. Having the Georgia Dome helped bring the Olympic games to Atlanta in 1992.

He was the catalyst and driving force in bringing the most prestigious of all sporting events, the Super Bowl, to Atlanta in 1994. The week-long fanfare and the most-watched TV sport in the world, added a huge economic value to the city and tons of free publicity to lure other events, conventions and meetings to the city. He lobbied hard to bring back the game to Atlanta in 2000.

The date June 30, 1965, will always be remembered as both a termination and a commencement in the history of Atlanta sports. For on that day the end came to the many and disparate struggles to place a professional football team in the Southeast's key metropolis. At the same time the Atlanta Falcons were born and began a storied tenure in the National Football League.

All that had gone before - the successes (an \$18 million stadium to play in) and the near-misses (aborted attempts to place

other franchises in the city) — was set aside for the immediate business of fielding a team in little over a year's time.

Prime mover in this task was Rankin Smith, a young insurance executive who had controlling ownership of the Falcons.

Virtually unknown to the general public before that June day, Smith immediately endeared himself to aficionados of the sport by asking a choice rhetor-ical question at a press conference following his acquisition of the franchise: "Doesn't every adult male in America want to own his own football team?" Not every adult male American has the wherewithal to swing such a deal, but it was comforting to hear that a man is capable of dreams like those of any other guy.

The day's proceedings threw the city into a happy delirium unequaled in the history of football. By the time Smith got back to his insurance office 24 hours later, there had been over 1,000 phone calls for tickets. He had to push his way through stacks of mail. By August, when a contest was completed which resulted in the nickname Falcons, a few of the avid fans even had come to blows in defense of what they believed their adopted team should be called. Several persons suggested the name "Falcons" in a contest, but a school teacher from nearby Griffin, Miss Julia Elliott, was selected winner because of her reasons: "the falcon is proud and dignified, with great courage and fight. It never drops prey. It is deadly and has a great sporting tradition."

By the middle of December, Smith had signed the most coveted college football player in the nation, Texas linebacker Tommy Nobis. By Christmas Eve, when the Falcons cut off a brief 54-day ticket sale requiring almost no promotion, an NFL record had been established for season tickets sold by a new club (45,000).

And in January, Smith surprised the entire athletic fraternity by naming a head coach who never had been mentioned in the perpetual stream of journalistic speculation about the job. But Green Bay Packer assistant Norb Hecker assumed his new post with vigor and immediately embraced the gigantic job of sifting — along with Director of Player Personnel Gene Cronin — a huge list of NFL players made available to the Atlanta expansion team by other teams in the league.

Finally, three men were chosen from each club and these 42 formed the nucleus of the roster Hecker had to work with when he took the team to summer training camp in Black Mountain, North Carolina in early July. Added to this group were the drafted rookies, scores of free agents and a few miscellaneous players obtained in trades. In all, Hecker and

his staff were faced with evaluating over 130 men from July to September.

Then, on August 27, in Columbia, South Carolina, the Falcons recorded their first victory, defeating the San Francisco 49ers, 24–17, in a preseason game.

Once the stadium, Atlanta-Fulton County Stadium, was built, Atlantans felt the time was ripe to start pursuing professional football. One independent group which had been active in NFL preseason promotions in Atlanta applied for franchises in both the AFL and the NFL, acting entirely on its own with no guarantee of stadium rights. Another group reported it had deposited earnest money for a team in the AFL.

With everyone running in different directions, some local businessmen worked out a deal and were awarded an AFL franchise on June 7, 1965, contingent upon acquiring exclusive stadium rights from city officials. NFL Commissioner Pete Rozelle, who had been moving deliberately in Atlanta matters, headed on the next plane down to Atlanta to protect his league's claim on the city of Atlanta. He forced the city to make a choice between the two leagues. Of course, on that memorable June 30. Rankin Smith and the NFL were the choice.

The huge void which had been the Southeast without an NFL team was beginning to close. Fans were looking now toward Atlanta. The Falcons expect to be filling that void for a long time.

A new chapter in the history of the Atlanta Falcons began on December 6, 2001. On that day, Arthur M. Blank, the co-founder and retired co-chairman of Atlanta-based Home Depot, reached a prelim-inary agreement with the Falcons' Taylor Smith to purchase the team. In a special meeting prior to Super Bowl XXXVI in New Orleans on February 2, 2002, NFL owners voted unanimously to approve the purchase.

Rankin M. Smith was awarded, by the National Football League, a franchise for the city of Atlanta for \$8.5 million. At the time there were 14 NFL franchises in existence, eight AFL clubs. Officially, Atlanta became the 23rd professional football club in existence, the 15th in the NFL prior to the merger An average of 56,526 people filled Atlanta Stadium to watch the Falcons finish their inaugural season at 3–11. The Falcons claimed their first victory on November 20, defeating the New York Giants, 27–16, at storied Yankee Stadium. Head Coach Norb Hecker's team, at the time, became the only expansion team in history not to finish in last place. The Falcons finished in seventh place in a field of eight teams in the NFL's Eastern Conference. The Falcons' first pick in the draft, LB Tommy Nobis, was voted to the Pro Bowl and named Rookie of the Year.

A disappointing second year saw the Falcons finish the season at 1–12–1. While the broad picture looked bleak, there were cameos of excellence that led to a promising future. LB Tommy Nobis was named to his second Pro Bowl and RB Junior Coffey ended the year with 722 yards to finish as the eighth leading rusher in the league and the Falcons' Most Valuable Player.

Norm Van Brocklin was named to replace Norb Hecker as head coach after three games in the season. The 2–12 Falcons won twice after Brocklin's arrival and finished short by a touchdown or less in three other games. DE Claude Humphrey, the Falcons first-round draft choice, was voted NFL Defensive Rookie of the Year for his play at left end. Billy Lothridge, despite having to start at safety, won his second consecutive NFL punting championship. LB Tommy Nobis was also named to his third-straight Pro Bowl.

The Falcons doubled their best victory total ending the season at 6–8. Atlanta started the season with its first victory in a season opener, a 24–12 decision, vs. San Francisco at Fulton-County Stadium. Backup QB Randy Johnson was named NFL Offensive Player of the Week for his four-touchdown effort in the Falcons' 48–31 victory over the Chicago Bears on November16. RB Harmon Wages scored three touchdowns vs. New Orleans on December 7, as he threw, caught and ran for a touchdown in a 45–17 win. The club would finish the season in its highest place yet in the Coastal Division at third. Seven Falcons were named to the Pro Bowl: RB Jim Butler, QB Bob Berry, LB Greg Brezina, K Bob Etter, T George Kunz, TE Jim Mitchell and DB Ken Reaves.

The Falcons completed their fifth season at 4-8-2, but were not far away from having their first winning season as four times Atlanta led deep in the fourth quarter (vs. San Francisco, Green Bay, Los Angeles and Philadelphia) only to lose or be tied in the final moments. Quarterback Bob Berry had the franchise's first 300-yard passing game vs. the Packers on September 27 and RB Jim Butler set a new club record in rushing with 127 yards on 17 carries in the home opener vs. the 49ers on October 4. Over 30 million viewers saw the Falcons face the Dolphins in Atlanta's first game nationally on Monday Night Football with Miami prevailing, 20–7. Defensive end Claude Humphrey, T George Kunz and LB Tommy Nobis represented the Falcons at the Pro Bowl.

For the first time in team history, ticket prices are raised. Most seats increase in price from \$6 to \$7.50. Head coach Norm Van Brocklin was elected to the Pro Football Hall of Fame. Furman University in Greenville, South Carolina, becomes the third home of the Falcons' training camp. The Falcon uniform is also changed as the team switches to red jerseys. On November 22, Atlanta wins its first nationally- televised game with a 28–21 victory over Green Bay at home on Monday Night Football. The Falcons post their first winning season in history at 7–6–1, after WR Ken Burrow pulls in a winning touchdown pass from QB Bob Berry with 40 seconds remaining in a 24–20 victory over New Orleans on December 19 in the regular-season finale, but still do not qualify for the postseason. DE Claude Humphrey is named to his second-straight Pro Bowl.

Draft rights for Heisman Trophy winner Pat Sullivan of Auburn are obtained as the Falcons make four deals involving six veterans. RB Dave Hampton scores two touchdowns and rushes for a club record of 161 yards as the Falcons stop Los Angeles, 31–3, on October 1 for the team's first victory ever, in 11 games, over the Rams. Fellow RB Art Malone rushes for 103 yards, marking the first time in Atlanta's seven-year history that two backs

Smashing 35 team records, the Falcons defeat New Orleans in the season opener, 62–7. In one of the most dramatic comebacks in the club's history, Atlanta rebounds to defeat the previously unbeaten Minnesota Vikings, 20–14, before a capacity crowd and national-television audience at Atlanta Stadium. The Falcons finish the season at 9–5 for their most wins and best record ever, but lose out for the playoffs by just one game. Rookie kicking specialist Nick Mike-Mayer, DE Claude Humphrey, DE John Zook and T George Kunz were named to the National Football Conference Pro Bowl team on December 18.

Norm Van Brocklin is fired as head coach-general manager after eight games into the season on November 5. Marion Campbell, the Falcons' defensive coordinator since 1969, is named head coach the following day. A record low of 40,202 "no shows" is recorded at Atlanta Stadium as Los Angeles de-

feats the Falcons, 30–7, in sub-freezing weather on December 1. Rookie QB Kim McQuilken, making his second start of the year, leads the Falcons to a season-closing 10–3 victory over Green Bay to finish the team's record for the year at 3–11. DE Claude Humphrey and C Jeff Van Note are selected to represent Atlanta at the Pro Bowl.

The Falcons trade veteran T George Kunz and a draft choice to Baltimore for the No. 1 pick in the 1975 NFL draft. Atlanta also got the Colts' sixth round choice. QB Steve Bartkowski of California, a consensus All-America, is selected by the Falcons as the No. 1 draft choice on January 28. On February 26, Pat Peppler, instrumental in the construction of two Super Bowl championships at Green Bay (1967 and 1968) and Miami (1973 and 1974), is named the Falcons' new general manager. RB Dave Hampton finally cracked the elusive 1,000-yard Club, by gaining 61 yards in the final game of the season against the Green Bay Packers. Those yards pushed his total to 1,002, making him the first back in Falcons history to gain 1,000 or more yards rushing. Atlanta ended the season at 4–10. The Falcons had two players selected to the Pro Bowl following the season: C Jeff Van Note and P John James.

After the club's fourth loss in five starts, Marion Campbell is fired as head coach. Chairman of the Board Rankin M. Smith Sr. names Pat Peppler interim head coach on October 11. Atlanta exploded for 17 points in the fourth quarter to upset playoff-bound Dallas, 17–10, on Nov. 21, before 54,992 fans at Atlanta-Fulton County Stadium. Under Peppler, the Falcons finish the season 4–10. P John James is selected to his second straight Pro Bowl.

The Falcons begin a complete revamping of the front office. On February 1, former Washington Redskin and Dallas Cowboy QB Eddie LeBaron is named General Manager and Rankin M. Smith, Jr. is named President of the team. Leeman Bennett, an assistant coach with the Los Angeles Rams for four years, is named the Falcons' head coach on February 3. During the season, the Falcons defense established a modern-day NFL record of 129 points allowed in a 14-game season, as the club finishes 7-7. The defense gains the popular nickname "The Gritz Blitz". P John James, DE Claude Humphrey and DB Rolland Lawrence are named to the Pro Bowl.

On March 30, the Falcons announce plans for a new yearround training site and team headquarters to be constructed in Suwanee, Georgia. The team unveiled new uniforms, which featured silver-gray pants on August 19. The Falcons record their first ever shutout in Atlanta-Fulton County Stadium on October 15, with a 14–0 defeat of Detroit. K Tim Mazzetti kicks five field goals to give Atlanta a 15–7 Monday Night victory over the Los Angeles Rams on October 30. On December 16, the Falcons clinch their first ever playoff berth when Chicago defeats Washington as the Falcons close out the season with a 9-7 record. QB Steve Bartowski throws two touchdown passes in the final eight minutes to spark a 14-13 Atlanta win vs. Philadelphia in the NFC Wild card Playoff Game on December 24 for the Falcons first-ever playoff victory. The Falcons lose the next week in the Divisional Playoff Game 27-20 at Dallas after squandering a 20-13 halftime lead.

Rookie RB William Andrews establishes a new club single game rushing record with a 167-yard performance at New Orleans on September 2, in his NFL debut. On September 16, QB Steve Bartkowski sets a new franchise record for single game passing with 326 yards on 20 of 29 passing against Denver. Running back Lynn Cain becomes the first Falcon player to ever score three touchdowns in a single game as he catches two and rushes for another against Oakland on October 14. In a 31–21 victory over San Francisco on December 16, records were broken for the season by Andrews with 1,023 yards rushing, WR Wallace Francis with 74 catches for 1,013 yards and by Bartkowski with 2,502 passing yards (203–379). The Falcons finish the year at 6–10 and C Jeff Van Note is selected to play in the Pro Bowl.

The Falcons go on a nine-game winning streak, starting with a 41–14 rout of New Orleans, to finish with a 12–4 record to capture the team's first-ever NFC Western Division title. The Falcons nine straight wins and 12 wins on the season are both club bests. In a battle of 12–4 teams in Atlanta, the Falcons build a 27–17 lead over Dallas in the NFC Divisional Playoff game, but are defeated by the Cowboys 30–27 in front of the largest crowd in stadium history (60,022). The year features club records in passing from QB Steve Bartkowski (3,544 yards and 31 TDs), rushing by RB William Andrews (1,308 yards) and receiving by WR Alfred Jenkins (1,025 yards) plus LB Al Richardson got a takeaway in nine consecutive game as the team garnered a total of 42 takeaways. A record six Falcons are selected to play in the Pro Bowl: Andrews, Bartkowski, Jenkins, C Jeff Van Note, T Mike Kenn and TE Junior Miller.

Trailing Green Bay 17–0 after three quarters on the road, the Falcons erupt for an NFL record tying 31 fourth quarter points in a 31–17 win. The team finishes the year at 7–9 and has a club–record seven members selected to the Pro Bowl: T Mike Kenn, QB Steve Bartkowski, C Jeff Van Note, WR Alfred Jenkins, RB William Andrews, TE Junior Miller and G R.C. Thielemann. The team will look back on seven losses of five points or less as to why they finished with the 7–9 record. The defeats were by 1,2,2,3,3,3 and 5 points.

Season ticket sales are halted after reaching a club record 55,144 as Atlanta finishes the strike-shortened season at 5–4. For the third time in five seasons, the Falcons go to the play-offs with a playoff- clinching 17–7 victory on national-television at San Francisco on December 19. In the opening round of the playoffs at Minnesota, the Falcons special teams score touchdowns on a blocked punt and a fake field goal to help build a 21–13 lead in the second half. But the Vikings rally for 14 points in the 4th quarter to win 30–24. T Mike Kenn, G R.C. Thielemann, C Jeff Van Note and RB William Andrews are selected to the Pro Bowl.

The Falcons end the year with a 7–9 record as new head coach Dan Henning takes over the team. DE Kenny Johnson became only the 12th player in NFL history to score two touchdowns in the same game on interception returns as Atlanta defeats Green Bay 41–34 in overtime. Running back William Andrews sets a new club record with 331 rushing attempts for 1,567 yards. QB Steve Bartkowski has his third 3,000-yard season and set a team mark with a 63.4% completion rate and just a 1.1% interception rate (5 interceptions in 432 passing attempts), while C Jeff Van Note starts his 200th game as a Falcon on December 18.

RB Gerald Riggs takes over for the Falcons' all time leading rusher William Andrews who is out for the season after knee surgery. On opening day at New Orleans, Riggs sets a new club record with 35 attempts for 202 yards in a 36–28 win. This begins the first of three consecutive 1,000-yard seasons for Riggs who carries 483 times over 18 games without fumbling. The Falcons finish the year at 4–12.

PR Billy "White Shoes" Johnson became the NFL's all-time leading punt returner as he gains 58 yards in the season opener versus Detroit on September 8. On the final game of the season, RB Gerald Riggs runs for 158 yards, his 9th 100-yard game of the year, in a 16–10 win at New Orleans to finish the season with 1,719 yards and leads the NFC in rushing, while being named to the Pro Bowl. The team ends their second straight season at 4–12.Eddie LeBaron, Vice President and CEO, is dismissed, while former Falcon head coach Marion Campbell is hired as defensive coordinator.

The Falcons soared to four straight wins by beating New Orleans, St. Louis, Dallas and Tampa Bay for the best-ever start in club history. On December 14, Atlanta Fulton-County Stadium played host to C Jeff Van Note day as the 18-year veteran center was honored after 246 games. With all his family present, Van Note was presented gifts including a vintage 1957 Chevy (symbolic of his jersey #57 and being a classic). K Mick Luckhurst extended his club record to 117 consecutive PATs, as the team lost seven of their last nine contests to end the year at 7–8–1. G Bill Fralic and RB Gerald Riggs were selected to represent the Falcons at the Pro Bowl.

For the second time in his career, Marion Campbell is named head coach of the team. After being defeated 48-10 at Tampa Bay in the season opener the Falcons rebound claiming victory over the eventual World Champion Washington Redskins 21-20 in front of over 50,000 fans at Fulton-County Stadium on September 20. Also on that day, PR Billy "White Shoes" Johnson added another milestone to his brilliant career by becoming the NFL's all-time leading punt returner by recording his 259th lifetime return. On September 22, the NFL Players Association walk off the job for the second time in five years, but only one game is cancelled. The League's owners decide to continue with replacement players. RB Gerald Riggs becomes the club's all-time leading rusher with 5,987 vards, surpassing William Andrews on December 6. P Rick Donnelly and WR Sylvester Stamps claim a pair of NFL individual titles as they finish the season with the league's punting title with a 44.03 average and a league-best 27.5 kickoff return average, respectively. The Falcons end the year with a 3-12 record, while G Bill Fralic and Riggs are named to the Pro Bowl.

An improving Falcons defense was among the best in the NFL during the second half of the season as Atlanta finishes the '88 campaign at 5–11. Atlanta's "baby boomers" (average age of 25) allowed only six touchdowns over the final seven games CB Scott Case laid claim to a spot in the Pro Bowl by being named NFC Defensive Player of the Month for November. Case picked off 10 passes on the season to finish atop the league charts and set a Falcons record for interceptions in a season. Running back John Settle put his name in the league record book by becoming the first free agent in NFL history since the 1970 merger to gain 1,000 yards in a season with 1,024 yards. G Bill Fralic joined Case and Settle in the Pro Bowl following the season.

CB Deion "Prime Time" Sanders, who after a lengthy holdout, reports to camp and takes part in practice on Friday and a Saturday walk-through before the season opener versus the Los Angeles Rams. In the first quarter, Sanders returns a punt 68 yards for a touchdown. After hitting a home run for the New York Yankees earlier in the week, it makes him the only modern day athlete to hit a homerun and score a touchdown in the same week. G Bill Fralic goes to a fourth consecutive Pro Bowl, the only guard in the NFL to do so, and is named to the 2nd team of the All-NFL team of the 80's. Rookie WR Shawl Collins leads all NFL rookies and sets a club rookie mark with 58 catches, while Sanders gains post-season recognition by

leading all rookie defensive backs with five interceptions and gaining over 1,000 yards in return yardage. Head coach Marion Campbell announces his resignation after 12 games (3–9); leaving assistant head coach Jim Hanifan to take over for the final four games. The team ends the season with a 3–13 mark.

Former Falcons defensive coordinator and Houston Oilers head coach Jerry Glanville accepts the offer to become the Falcons 9th head coach in franchise history. The team announces plans for their 25th Anniversary season that includes going back to the original black jerseys of 1966. In addition, black helmets are unveiled along with the anniversary logo patches for the uniforms. With the number one pick in the draft, Atlanta trades with Indianapolis for six-time Pro Bowl lineman T Chris Hinton, all-rookie WR Andre Rison and the following year's #1 pick. The Falcons close their first-ever undefeated preseason at 4-0 with a 45-14 win over New England. On September 9, Houston comes to town to face Atlanta and their former coach, but the Falcons prevail scoring three defensive touchdowns en route to a 47-27 victory. The Falcons led the NFL with a 3.3 per carry rush defense as the team moved up in over 20 statistical categories from the previous season to finish the year at 5-11. LB Jessie Tuggle led the NFL in tackles with 201 and Rison sets a club mark with 82 pass receptions on his way to a Pro Bowl berth.

The Falcons proved to be one of the most exciting and entertaining teams of the NFL in '91, winning six straight games down the stretch and eight of their last 11 contests, to earn a playoff berth at 10–6. Atlanta had the second most wins in club history with 11 and captured their first road playoff victory at New Orleans. The Falcons also made team history by sweeping through their NFC West road trips by defeating the Saints, Rams, and 49ers, giving San Francisco their only home loss on the season. A sellout crowd witnessed the Falcons final home game of the 1991 season, as well as Atlanta's final game in Fulton-County Stadium. The Falcons defeated Seattle, 26–13, to run their home win streak to five straight. CBs Deion Sanders and Tim McKyer both co-led the NFC in interceptions with six apiece. Sanders was joined at the Pro Bowl by teammates WR Andre Rison, QB Chris Miller and T Chris Hinton.

On August 23, a sold-out crowd and a national TV audience saw the Falcons win the first-ever football game in the new Georgia Dome, 20–10, over the Philadelphia Eagles. In the regular season opener in the Dome, Atlanta scored on their first four possessions en route to a 20–17 win over the New York Jets before another sellout crowd. The Falcons led the NFL with a club record 33-touchdown passes and became the only team to have 30 or more touchdowns in both '91 and '92. The 336 pass completions were a club season best as were the 194 passing first downs. WR Andre Rison set a club record

with 93 receptions and became the first player in NFL history to have 300 catches in their first four years in the league. The Rison-WR Michael Haynes tandem netted 21 touchdowns to lead the NFL for the second straight year (23 in '91). The team finished the season with a 6–10 record as Rison, DB Deion Sanders, LB Jessie Tuggle and special teams standout Elbert Shelley were named to the Pro Bowl.

Led by Pro Bowlers WR Andre Rison, QB Bobby Hebert, S Elbert Shelley and PK Norm Johnson, Atlanta's offense scored over 300 points for the fourth consecutive season. Rison scored a club record 15 TDs and set a new standard for the most receptions in his first five seasons with 394. Hebert finished third in the NFL with a career-high 24 touchdown passes and had the NFL's longest play of the year, a 98-yard strike to WR Michael Haynes. Johnson nearly had a perfect season, connecting on 26-of-27 field goals (.963), while stretching his consecutive FG streak to 26 in-a-row, the second best mark in NFL history. Pro Bowler CB Deion Sanders continued to be an impact player, picking off seven passes while shutting down the league's top receivers. Third-year RB Erric Pegram made a name for himself, rushing for 1,185 yards, the fourth highest total in '93 as the team ended the year for a second straight season at 6-10.

June Jones was named the Falcons' 10th head coach on January 24 replacing Jerry Glanville who resigned following the 1993 season. The '94 season was trademarked by the way the team started and ended each game. The Falcons came out ready to play in the first quarters, rolling up a combined 93–61 advantage in those first 15 minutes of play. Atlanta also had the lead in 14 of the 16 games they played in and led 12 of those 16 games, heading into the fourth quarter only to finish the year with a 7–9 record. In 11 of the 16 games, the Falcons had the lead at the two-minute warning only to falter in the end. Wide receiver Terance Mathis closes out a brilliant season with a club record 111 receptions, the fourth highest total of all-time. His 1,342 receiving yards ranks second on the Atlanta's all-time charts. For his efforts, he is voted to the '95 Pro Bowl along with teammates LB Jessie Tuggle and S Elbert Shelley.

In what would be Atlanta's first playoff season since 1991, the Falcons ended the regular season with a 9-7 mark, while establishing some club and league records along the way. K Morten Andersen, who was signed as a free agent from New Orleans before training camp, sets an NFL- mark with three field goals from beyond 50 yards in one game. Shots from 55, 55 and 51 capped a 19-14 victory over Andersen's former Saints teammates to give Atlanta their first sweep of New Orleans since 1985. Needing a win to make the playoffs, the Falcons pull off the improbable, defeating the defending World Champion 49ers, 28-27, in front of a frenzied crowd at

the Georgia Dome on Christmas Eve. Quarteback Bobby Hebert connects with WR Terance Mathis on two touchdowns, including the game-winner, as Mathis makes an incredible run to the end zone with 1:45 remaining. Atlanta establishes ran NFL record by having four players each gain 1,000 yards, including WRs Eric Metcalf (1,189), Terance Mathis (1,039), Bert Emanuel (1,039) and RB Craig Heyward (1,083). Quarterback Jeff George, meanwhile, became only the 18th quarterback in league history to have over 4,000 yards passing in a season by finishing with 4,143 yards. LB Jessie Tuggle, S Elbert Shelley, DE Chris Doleman, Andersen and Hayward were named to the Pro Bowl.

Only one season after earning a wild-card berth, Atlanta tied a club-mark for most losses and finished with the third-poorest winning percentage (.188) in team history with a 3–13 mark. A 31–15 victory over the Saints on December 8 snapped a 10-game road losing streak and provided the team with its first NFC West win outside the Georgia Dome since an overtime win in New Orleans on September 17, 1995. In a lone bright spot, RB Jamal Anderson became the seventh Falcons player in club history to rush for over 1,000 yards in a season, gaining 1,055 on the year. With Anderson's accomplishment, the Falcons were the only NFL team to have three different players in the past four years to gain 1,000 yards. On December 23, head coach June Jones was dismissed from the team.

On January 3, Dan Reeves is named the 11th head coach in franchise history as he comes to Atlanta as Executive Vice President of Football Operations/Head Coach. After a difficult 1-7 start, the Falcons went 6-2 in their final eight games to finish 7-9, marking one of the best second-half comebacks in NFL history. QB Chris Chandler came on strong and ranked second in the NFL in QB rating (95.1) on his way to his first Pro Bowl appearance, joining teammate LB Jessie Tuggle. The real story of the season, however, was the tremendous play of the defensive line, which established a club record 55 sacks to rank 2nd in the NFL, DE Chuck Smith (12.0 sacks) and DT Travis Hall (10.5 sacks) led the charge. Team owner and founder Rankin M. Smith passed away on October 26 from heart complications just hours before the Falcons were to play a nationally televised game at Carolina. The 72-year old was remembered at a Tuesday memorial service as a quiet, behindthe-scenes "pioneer" who helped bring professional sports, and other major contributions, to his beloved city of Atlanta.

The Falcons, who jumped from a 7-9 finish in 1997 to a franchise record 14-2 in 1998, specialized in quick turnovers. In one of the more heart felt stories of the year, head coach Dan Reeves underwent quadruple bypass surgery and a mere five weeks later coached his team to a 30-27 overtime victory against Minnesota to capture the NFC Championship that

matched the Falcons against the Denver Broncos in Super Bowl XXXIII in Miami. The team accomplished many firsts in 1998 with the first-ever 8-0 home mark, best overall record at 14-2, most points in a season with 442 that included a best 53 touchdowns and a league-high 44 takeaways. Atlanta was paced by RB Jamal Anderson, who set a team record with 1,846 yards rushing, including an NFL high 12 100-yard games. The Falcons dubbed themselves the "Dirty Birds" and Anderson created a touchdown dance to fit the name. The dance. which even consisted of flapping arms to act like wings, was introduced when TE O.J. Santiago celebrated his two-touchdown effort following a 41-10 victory at New England in early November. The fever it generated captivated a national audience as well as brought the Falcons to the front of the Atlanta sports scene. Dan Reeves joining Anderson on stage for a rendition of the "Dirty Bird" following the NFC Championship trophy presentation was a lasting highlight of the team's journey to the Super Bowl. Reeves, who was named NFL Coach of the Year, guided his Falcons to just the second NFC West title in the 33-year history of the franchise. QB Chris Chandler, CB Ray Buchanan, S Eugene Robinson, LB Jessie Tuggle and T Bob Whitfield joined Anderson in representing the Falcons in the Pro Bowl.

The Atlanta Falcons entered the 1999 season with the hopes of defending their 1998 NFC Champ-ionship crown and becoming the first NFL team ever to reach the Super Bowl in its own stadium. The Georgia Dome was the site of Super Bowl XXXIV. Unfortunately the setbacks of an 0-4 start led the Falcons to a disappointing 5-11 finish. In Week 2 against the Dallas Cowboys in a Monday Night Football matchup at Texas Stadium, RB Jamal Anderson was lost for the season with a knee injury. The Falcons did reach some milestones through the season. WR Ternace Mathis became the club's all-time leader in receptions with a 12-catch, 166-yard performance in a Monday Night Football game at Pittsburgh. LB Jessie Tuggle had his 12th-straight 100-tackle season after finishing with a team-leading 122 total tackles.

After a 2–1 start that included victories over two key NFC West opponents, the Falcons season took a turn for the worse with a 4–12 final record. The Falcons suffered several key injuries including a season-ending foot injury to LB Keith Brooking after five games and LB Jessie Tuggle in the eighth game of the season. RB Jamal Anderson returned to action following a 1999 season-ending knee injury, starting all 16 games and finishing with his fourth 1,000-yard season with 1,024 yards. K Morten Andersen began the season with a five-field goal game vs. San Francisco and then ended the year with five field goals in the season-finale vs. Kansas City. In the process he became the Falcons all-time leader in both field goals and points. Wide receiver Ternace Mathis became the Club's all-time leader in receiving yards to pass WR Alfred Jenkins in that category. Rookie CB Darrick Vaughn, the Falcons seventh

round draft choice, led the NFL with a 27.7 average and three kickoff returns for a touchdown. That average and the three touchdowns are both Falcons single-season high marks.

The 2001 Atlanta Falcons entered Week 15 with a matchup at Miami with a 7-7 record and still alive in the NFC playoff race. Three controversial calls by the officials and two goal line stands by the Dolphins defense ended the Falcons postseason hopes with a 21-14 defeat. The next week the Falcons traveled to St. Louis and lost 31-13 to finish the year with a disappointing 7-9 record. Even with two overtime losses to San Francisco when the Falcons squandered fourth quarter leads, Atlanta jumped to a 6-4 record before winning just one of their remaining six games. Included in the wins was a big 23-20 victory over the Green Bay Packers at Lambeau Field, highlighted by a 352-passing effort by QB Chris Chandler. Long after memories of the disappointing 2001 season end, the year will be remembered for the nucleus of young players that emerged and will hopefully lead the Falcons to a successful future. Among the group of young players that stood out were Pro Bowl LB Keith Brooking, who had 10 or more tackles in 11 of the team's 16 games, and first-round draft pick QB Michael Vick. Vick had the normal growing pains of any rookie quarterback, but in the Miami game Vick, who played following an elbow injury to Chandler, showed flashes of his potential, completing 11 of 20 passes for 214 yards with a touchdown and gaining 63 yards rushing on five carries. Among his highlights were a 52-yard pass to WR Brian Finneran and a 23-yard scramble for a first down on a 4th and 15 play. A renewed Chandler led the team to a 6-4 record in games where he started and finished, and DE Patrick Kerney had a breakout year with a team-leading 12.0 sacks. The day before the draft, the Falcons obtained the first pick in a trade with San Diego and used the pick on Vick, who is expected to be the guarterback of the future. In another historical move, team President Taylor Smith agreed to sell the team to local businessman Arthur Blank, who was approved by the NFL owners the day before the Super Bowl. A week before the final preseason game the end of an era came upon the Falcons when LB Jessie Tuggle retired following 14 seasons in Atlanta. The example he set helped his replacement Brooking, who was moved from the weakside linebacker spot to the middle. spring to the top of the middle linebacker lists in the NFL with a career-high 167 tackles.

The Atlanta Falcons began the Arthur Blank era with a 9–6–1 record and a berth in the playoffs as a Wild Card participant. Blank helped resurrect the excitement in the Georgia Dome with added value to the fans with increased tailgating, parking and entertainment. The fans responded with every game being sold out. After beginning the year with a 1–3 record, head coach Dan Reeves and QB Michael Vick led the Falcons to an NFL-best eight-game unbeaten streak (7–0–1). The Falcons set records and showcased numerous highlights during

that stretch. In a game at Pittsburgh, the Falcons rallied from a 34-17 deficit with just over eight minutes to play to tie the game at 34-34. The Falcons also shutout Carolina two times with a 30-0 victory at the Dome and a 41-0 win in Charlotte. The Falcons finished the season with a team-record 23 rushing touchdowns and a franchise-best eight games with 30 or more points. After finishing 30th in rushing in 1999, 28th in 2000 and 16th in 2001, the Falcons improved to 4th in the NFL in 2002. On the defensive side of the ball, new defensive coordinator Wade Phillips made a switch to a 3-4 defensive alignment that helped the team finish third in interceptions with 24, second in takeaways with 39 and fourth in sacks with 47. In his first season as a starter, Vick earned a Pro Bowl berth to become just the sixth guarterback to be voted to the Pro Bowl in his first year as a starter. Vick rushed for 173 yards in an overtime win at Minnesota, the highest single-game rushing total for an NFL quarterback ever. Vick also had the longest run ever by a Falcons guarterback with a 46-yard gamewinning touchdown in overtime against the Vikings, LB Keith Brooking earned his second consecutive Pro Bowl berth after setting a career-high with 212 total tackles. In the postseason, the Falcons became the first team ever to defeat the Green Bay Packers in the postseason at Lambeau Field with a 27-7 win to advance to the second round of the NFC playoffs. The Falcons season came to an end the next week with a 20-6 loss against the Philadelphia Eagles at Veterans Stadium in an NFC Divisional playoff game.

One season removed from a playoff berth and a historical win over Green Bay in the playoffs, the 2003 Falcons fell to 5-11. Injuries and a lack of consistency punctuated the Falcons 2003 season. QB Michael Vick, who played a large role in the Falcons' push for the playoffs in 2002, suffered a broken right leg in the second preseason game against Baltimore and did not return until the 11th game of the regular season in a relief appearance at Houston. Strong first half efforts would give way to second half heartbreak as the Falcons went 2-6 in the eight games which they led at the half. The Falcons defeated the Dallas Cowboys in the regular season opener, 27-13, before losing their next seven contests. They did not win again until the ninth game of the season when they went on the road and defeated the New York Giants 27-7. The victory gave Falcons head coach Dan Reeves the 200th win of his career. One year after setting the NFL single-game record for most yards rushing by a quarterback, Vick went out and rushed for a 141 vards in his first start of the season against the Panthers. His rushing performance marked the third-highest single game rushing total by a quarterback in NFL history. Three days after the victory against the Panthers, Reeves, who coached the Falcons for seven seasons, was released from his contract on December 10. Defensive coordinator Wade Phillips took over as interim coach for the final three games. In the days leading up to the Buccaneers game in Week 16, Rich McKay, who for the previous eight seasons was general manager of the Buccaneers, was named president and general manager of

the Falcons on December 15. Less than two weeks after the conclusion of the season, Jim Mora was named head coach on January 9, 2004. LB Keith Brooking and TE Alge Crumpler were named to the Pro Bowl, with Crumpler earning a starting nod on the NFC squad.

First year Head Coach Jim Mora's fiery, motivating style of coaching becomes contagious and resonates with his team as the Falcons match the best start ever in team history at 4-0 on their way to a 6-2 halfway record. The aggressive approach on both offense and defense pays off and masks the potential growing pains of new offensive and defensive systems being implemented. The birds clinch just their third division title in team history in high fashion in a 35-10 rout of the Oakland Raiders in Week 14 as RB T.J. Duckett establishes a new team record with four rushing touchdowns. The club finishes the regular season with an 11-5 record, a first round playoff bye, and sets numerous milestones, including leading the NFL in rushing for the first time ever with a team record 2,672 yards and a club-best a 5.1 per carry average, as well as a Leaguehigh 48 sacks, which also is the first time that feat has been accomplished. The Falcons defense soars 18 spots from the last in the League in 2003 to 14th in total defense and scoring defense under new architect Ed Donatell. Atlanta blasts St. Louis 47-17 in the Divisional Playoff game at the Georgia Dome in one of the most dominant rushing performances in postseason history, racking up 327 yards rushing, the fourthhighest total ever. The Falcons' dream of a Super Bowl trip is ended the following week in a 27-10 defeat at Philadelphia in the NFC Championship Game, the second NFC Title appearance in team history. Mora garners votes for NFL Coach of the Year and becomes just the 11th head coach in NFL history to capture a Division title in his first season. QB Michael Vick, TE Alge Crumpler, LB Keith Brooking, DE Patrick Kerney and returner Allen Rossum go to the Pro Bowl, the most Falcons players since 1998 Super Bowl season.

The Falcons soar to a 6-2 first half record despite numerous injuries on defense that force rookies into the starting lineup and a shuffling of linebacker positions after five games. Atlanta records a perfect 3-0 mark on Monday Night Football (and 4-1 record in nationally-televised games). The growing pains catch up to the Falcons in the second half of the season though and the team finishes 8-8. Atlanta's offense again leads the NFL in rushing yards with 2,546 yards and average at 4.8. RB Warrick Dunn enjoys a career year with a careerhigh 1,416 rushing yards en route to earning his Pro Bowl since 2000. TE Alge Crumpler leads the team in receptions with a career-best 65 catches for a career-high 877 receiving yards. QB Michael Vick passes for 2,412 yards with 15 touchdowns and rushes for 597 yards and six scores. LB Keith Brooking leads the club again in tackles with 150 as he moves over to MLB after a season-ending Achilles injury to Edgerton Hartwell in Week 5 forces a chain reaction of wholesale changes

in the linebacker department. Rookies such as LB Michael Boley and DL Jonathon Babineuax, Chauncey Davis and Darrell Shropshire are pressed into major duty due to injuries. DT Rod Coleman leads all interior linemen with 10.5 sacks. Dunn, Crumpler, Vick, Brooking, Coleman and CB DeAngelo Hall are voted to the Pro Bowl by their peers and are the most Pro Bowlers since the 1998 Super Bowl season.

Similiar to the second half of 2005, the Falcons start out 5-2 in first half of play only to limp to 2-7 down the stretch. Head Coach Jim Mora is dismissed from his contract after three vears following the 7-9 season. The Falcons lead the NFL in rushing again for the third straight year with a franchise record 2,939 yards, which is the ninth-highest total in NFL history. Michael Vick becomes the first quarterback in League history to rush for over 1,000 vards with 1,039. With RB Warrick Dunn's 1,140 rushing yards, Vick and Dunn become only the fourth set of backfield teammates to both eclipse the century mark in the same season in NFL history. Vick also adds a career-high 20 touchdown passes. TE Alge Crumpler is named to his fourth straight Pro Bowl as he leads the team in receiving and adds a career-high eight touchdowns. CB DeAngelo Hall also is voted to the Pro Bowl but first year as a starter. K Morten Andersen becomes the NFL's all-time leading scorer and all-time leader in career field goals.

The Falcons placed a franchise record 16 players on injured reserve which included seven starters over the course of the season. Atlanta also witnessed its starting quarterback be suspended by the NFL prior to the start of the year while its Head Coach Bobby Petrino left the team following Week 14. With a 4-12 record, the Falcons did see some positive results however. Wide receiver Roddy White became the Falcons first 1,000-yard receiver since 1999 and running back Warrick Dunn became the 22nd player in league history to amass 10,000 career rushing yards. Kicker Morten Andersen and quarterback Chris Redman each received NFC Player of the Week accolades.

In just one season, the Atlanta Falcons rebounded from four wins in 2007 to an 11-5 regular season record and the team's first playoff berth since 2004. The '08 campaign was a year of firsts as first year Head Coach Mike Smith and first year quarterback Matt Ryan became the first rookie head coach and quarterback duo to compete in a playoff contest since 1945 when the Cleveland Rams accomplished the feat. In Smith's stellar first season, he also became only the fourth Head Coach in franchise history to record 11 or more victories in a single year en route to Associated Press Coach of the Year honors. The distinction marked only the second occasion a Falcons coach earned the award in franchise history. The Falcons witnessed an entire team effort in the turnaround as an organization with a fresh look that took the NFL by storm,

winning five of their last six games on the way to a second place finish in the NFC South Division, Atlanta garnerned two Pro Bowl selections in running back Michael Turner and wide receiver Roddy White who also made their first visits to the league's all-star game. Quarterback Matt Ryan earned Associated Press Offensive Rookie of the Year honors and was named NFC Rookie of the Month (October), a first in both categories in team history. The Falcons also finished the regular season with five NFC Player of the Week accolades. Turner earned the honor on three occasions, while Rvan was named NFC Offensive Player of the Week after his performance against the Oakland Raiders in Week 9 and wide receiver Harry Douglas was named NFC Special Teams Player of the Week after returning a punt 61 yards against Carolina in Week 12. In his first season with the Falcons, Turner was tied for second in the final NFL MVP voting as he finished second in the league in rushing (1,699 yards) while topping the 1,000-yard plateau for the first time in his career. Turner also posted 17 rushing touchdowns, which set a new franchise record. White also logged a career year as he set a new franchise record with 1,382 receiving yards in a single-season while becoming the first wide receiver in team history to post back-to-back 1,200-yard campaigns. Defensively, John Abraham set a new team record and a personal best with 16.5 sacks, topping the old record of 16.0 held by Joel Williams, which was set in 1980. At the conclusion of the year, Coach Smith (Coach of the Year), Matt Ryan (Rookie of the Year) and General Manager Thomas Dimitroff (Executive of the Year) all earned honors from Sporting News Magazine, becoming the first trio in the publication's 132-year history to sweep the awards.

The Falcons concluded the 2009 campaign with a 9-7 record and back to back winning seasons for the first time in the franchise's 44-year history, which includes an 11-5 record in 2008. Atlanta ended the season with three consecutive victories and a series sweep over NFC South Division rival Tampa Bay. After two seasons, Falcons Head Coach Mike Smith compiled a coaching record of 20-12 (.625), which is the second-best winning percentage for an Atlanta head coach in their first two seasons with the team. He sits behind Dan Reeves who totaled a 21-11 mark

(.656) from 1997-98. As a starter, quarterback Matt Ryan finished the 2009 campaign with a 6-0 home record and after two seasons is 13-1 starting under center. The 2009 season featured many team and individual accomplishments, but none as impressive as wide receiver Roddy White who finished the season with 85 receptions for 1,153 yards and a career-high 11 touchdowns. He became only the second receiver in franchise history to register three consecutive 1,000-yard receiving seasons. Tight end Tony Gonzalez, who led all tight ends in NFL history at seasons end in receptions (999), yards (11,807) and touchdowns (82), became the 21st player in NFL history to surpass 11,000 career receiving yards. Among other accomplishments, Gonzalez set the Falcons single-season re-

ception record for tight ends with 83. Defensively, Jonathan Babineaux led the team with a career-high six sacks. Corner-back Brent Grimes finished the year with a team-leading six interceptions and safety Thomas DeCoud was named NFC Defensive Player of the Week (6) for his performance against the Chicago Bears.

The Atlanta Falcons finished the 2010 regular season with a 13-3 record, marking the team's second highest win total in franchise history. The Falcons also claimed the NFC South title and earned the top seed as well as home field advantage in the NFC Playoffs, Combined with an 11-5 record in 2008 and a 9-7 record in 2009, Atlanta has now posted three consecutive winning seasons for the first time in club history and has earned two playoff berths in the last three seasons. In 2010, the Falcons sent a franchise record and NFL-best nine players to the Pro Bowl with DE John Abraham, TE Tony Gonzalez, FB Ovie Mughelli, QB Matt Ryan, RB Michael Turner, WR/ST Eric Weems, and WR Roddy White all voted in, while T Tyson Clabo and CB Brent Grimes were added as alternates at the end of the season. The Birds went 7-1 at the Georgia Dome this season, which was tied for the second-best home record in a single-season in franchise history. This is the fifth time in club history that the team has posted a 7-1 home record, including twice under Head Coach Mike Smith, Only the 1998 team posted a better record, going 8-0 at home. Additionally, Atlanta posted a 5-1 record against NFC South opponents. Since 2008, the Falcons are 11-7 against division foes. Ryan had a breakout season in his third year under center, throwing for a career-high 3,705 yards, 28 touchdown passes and a 91.0 passer rating. Meanwhile, White set new franchise records with 115 catches and 1,389 receiving yards. White also posted his fourth straight 1,000-yard season and earned All-Pro honors. For the second time since 2008, the Falcons had a 3,000-yard passer, 1,000-yard receiver, and a 1,000-yard rusher, as Turner led the NFC with 1,371 yards and a team-high 12 touchdowns on the ground. Gonzalez continued his climb in the NFL record books, becoming the first tight end in League history to record 1,000 career receptions and his 1,069 catches ranks sixth all-time and second among all active players. His six touchdown catches in 2010 tied him with WR Don Maynard for 10th on the NFL's all-time touchdown receptions list with 88 career TDs and his 12,463 receiving yards are 15th all-time. Defensively, Abraham regained his 2008 form posting 13.0 sacks and two forced fumbles, while Grimes and S William Moore shared the team lead with five interceptions each and Grimes posted a franchise record 23 passes defensed, LB Curtis Lofton led the team in tackles for the second consecutive season with 142 total tackles (101 solo). Atlanta captured the NFC South title for the second time since the NFL's realignment in 2002 and it was the fourth time in team history that the Falcons won their division (1980, 1998, 2004, 2010).

The Atlanta Falcons concluded the 2011 season with a 10-6 record, marking the first time in franchise history that the team has recorded back-to-back seasons with at least 10 wins and third time in the last four seasons. The Falcons captured the fifth seed in the NFC, notching consecutive playoff berths for the first time in franchise history.

The Falcons also clinched a playoff berth for the third time in the last four seasons. Under Head Coach Mike Smith, the Falcons are the only NFC team to post winning records in each of the last four seasons (2008-11).

Smith has posted a four-year record of 43-21, which is not only the best four-year mark in team history, but ranks among the best records in NFL history for first-time head coaches. Smith is tied with Bill Cowher (Pittsburgh – '92-95), Mike Martz (St. Louis – '00-03), Mike Sherman (Green Bay – '00-03), and Mike Tomlin (Pittsburgh – '07-10) for the fourth-best four-year record among first-time head coaches.

The Birds wrapped up the 2011 campaign in record setting fashion, as QB Matt Ryan, RB Michael Turner and WR Roddy White all established new franchise bests. Ryan broke the franchise record for passing yards in a single season after eclipsing QB Jeff George's club record of 4,143 yards set in 1995. Ryan finished the 2011 season with 4,177 passing yards, 29 touchdown passes and a 92.9 quarterback rating, all career highs. White became the Falcons all-time leading receiver with 7,364 career receiving yards, breaking Terance Mathis' franchise record of 7,349 yards set between 1994 and 2001. The seventh year receiver out of UAB also finished the season with 100 receptions and became the first player in team history to record multiple 100-catch seasons. Turner also got in on the action, breaking Gerald Riggs' franchise record of 48 rushing touchdowns set between 1982 and 1988. "The Burner" led the NFC in rushing yards with 1,340 yards and added 11 touchdowns on the season.

In addition, TE Tony Gonzalez continued his ascension in the NFL record books, becoming the NFL's second all-time leading receiver with his 1,149 career receptions and climbed to 11th in League annals with his 13,338 career receiving yards and was named to his 12th Pro Bowl.

Defensively, the Falcons enjoyed a breakout season from LB Sean Weatherspoon, who finished the season with a careerhigh 127 tackles (86 solo) and four sacks. LB Curtis Lofton led the team in tackles for the third consecutive year with 167 tackles (101 solo) and added two interceptions. DE John Abraham continued to wreak havoc on opposing quarterbacks, notching 9.5 sacks and four forced fumbles.

The Atlanta Falcons finished the 2012 season with a 14-4 overall record and hosted the NFC Championship Game for

the first time in franchise history. In five seasons under Head Coach Mike Smith, the Falcons have posted five consecutive winning seasons and earned four trips to the playoffs. Under Smith, the Falcons have posted a 56-24 record and their 56 wins are the second most in the NFL during that time and Atlanta's .700 winning percentage is the second-best mark in the NFL over the last five seasons trailing only the New England Patriots (60-20, .750).

Smith earned NFL Coach of the Year honors from the Sporting News for the third time in the last five seasons after guiding the Falcons to an NFC best 13-3 record in 2012. He also set a franchise record for most career coaching wins (56).

QB Matt Ryan enjoyed his best season, setting single-season franchise records for passing yards (4,719), pass attempts (615), completions (422), touchdown passes (32) and 300-yard games (7) en route to his second career Pro Bowl selection. In 2012, additionally, Ryan's 56 career wins are the most by any quarterback in his first five seasons in NFL history.

TE Tony Gonzalez continued to show that he is one of the premier tight ends in the NFL, catching 93 passes for 930 yards with eight touchdowns in 2012. Gonzalez was selected to the Pro Bowl for the 13th time in his career last season. He currently ranks second in NFL history with 1,242 career receptions and his 103 career touchdown catches are the sixth most in League annals.

WR Roddy White became just the fifth player in NFL history to post three straight seasons with 90-or-more receptions and 1,200-or-more yards with his 92 catch, 1,351 yard out put in 2012.

WR Julio Jones joined White to create one of the NFL's best receiving tandems as the duo became the first set of Falcons teammate to post 1,000 receiving yards each since 1998. Jones finished 2012 with 79 catches for 1,198 yards and 10 touchdowns.

The Falcons boasted five Pro Bowlers in 2012, including Ryan, Gonzalez, Jones, S Thomas DeCoud and S William Moore. The duo of DeCoud and Moore combined for 11 takeaways, including 10 INTs & one fumble recovery, which resulted in 33 points during the 2012 season.

The Atlanta Falcons finished the 2013 season with a 4-12 overall record, marking the club's first losing season since 2007. Despite their struggles in 2013, the Falcons have compiled a 60-36 regular season record (.625) which is tied for the sixth best record in the NFL over the last six seasons.

TE Tony Gonzalez closed out his career with another strong season, catching 83 passes for 859 yards, and a team-leading eight touchdowns to earn his 14th career Pro Bowl selection.

He exits the game as one of its all-time greats ranking second on the NFL's all-time receptions list (1,325), fifth in League history in receiving yards (15,127), and sixth in touchdown catches (111). Gonzalez owns nearly every NFL record at the tight end position including, receptions, receiving yards, touchdowns, 100-yard games, Pro Bowl appearances, and 1,000-yard seasons (four). In five seasons with the Falcons, Gonzalez caught 409 passes for 4,187 yards with 35 touchdowns while earning four straight Pro Bowl nods from 2010-13.

QB Matt Ryan continued to rewrite the Falcons record books in his sixth NFL season, topping his own franchise records for attempts (651) and completions (439) while breaking QB Steve Bartkowski's record for career passing yards with 23,472. In 2013, Ryan threw for 4,515 yards with 26 touchdowns and 71 interceptions. He is the first quarterback in club history to throw for 4,000 yards in three straight seasons and his 674 completion percentage ranked fourth in the NFL last season.

WR Harry Douglas had a breakout season in 2013, stepping into a key role after injuries to Julio Jones and Roddy White. Douglas recorded his first 1,000-yard season, shattering his career-highs with 85 receptions, 1,067 yards, and two touchdowns.

Defensively, the Falcons were paced by S William Moore who emerged as a team leader in his fifth season. Moore tallied 127 total tackles (83 solo) with eight passes defensed, three interceptions, three forced fumbles, two fumble recoveries, and three tackles for loss. The Falcons also saw two rookies blossom into key starters as CB Desmond Trufant set a franchise rookie record with 17 passes defensed and LB Paul Worrilow led the team with 137 total tackles (92 solo).

The Atlanta Falcons finished the 2014 season with a 6-10 overall record, which gave the club its first back-to-back losing seasons since the 2006 and 2007 seasons. Head Coach Mike Smith was released from his contract after six years with the team following the end of the season.

The Falcons finished eighth in total offense with 378.2 yards per game, and QB Matt Ryan helped lead the team to the fifth best passing attack in the League with 284.6 passing yards per game. Ryan also had another career year, throwing for 4,000+ yards (4,694) for the fourth straight season, and he also broke the franchise record for most career touchdown passes (181) when he threw 28 touchdowns this season. Ryan was also selected to his third career Pro Bowl.

WR Roddy White broke the franchise record for most touchdown passes with 62 and he also became the franchise's alltime leader in touchdowns. White finished the season with 80 receptions, 921 receiving yards and seven touchdowns.

WR Julio Jones returned from a foot injury that sidelined him

the previous season and recorded career numbers. Jones led the team in receptions and yards with 104 catches and 1,593 receiving yards, which also ranked him third in the NFL in both categories. Jones' 1,593 receiving yards also broke White's previous franchise single season receiving mark, and helped earn him his second Pro Bowl selection. Jones had a record breaking performance against the Green Bay Packers on Monday Night Football when he tallied 259 receiving yards on 11 catches, which was a franchise record for receiving yards in a game.

LB Paul Worrilow lead the team in tackles for the second straight season with 142 total tackles (84 solo). CB Desmond Trufant continued to improve in his second year in the League tallying 61 total tackles (53 solo), three interceptions and 16 pass deflections. S Kemal Ishmael jumped onto the scene in his first year seeing heavy playing time, after S William Moore went down with an injury that placed him on injured reserve. Ishmael recorded 94 total tackles (67 solo), four interceptions – which led the team – and six pass deflections and one forced fumble.

Dan Quinn became the 16th head coach in Atlanta Falcons history, taking over the club after serving as the Seattle Seahawks defensive coordinator for the last two seasons (2013-14). Quinn was the first rookie head coach in Falcons history to start 5-0. He was also the first head coach in NFL history to start 5-0 after his team trailed in the fourth quarter of four of its first five games.

In Quinn's first season as head coach, the Atlanta Falcons finished with an 8-8 record, including wins in two of their last three games. QB Matt Ryan finished the season 407-of-614 for 4,591 yards with 21 touchdowns, 16 interceptions, and an 89.0 passer rating. He finished the season ranking in the top five in several categories, including completions (third), attempts (fifth), and passing yards (fifth). Ryan also threw for 4,000 yards for the fifth straight year, becoming one of four quarterbacks to throw for 4,000 yards in each of the last five seasons.

WR Julio Jones had a historic season as he passed Antonio Brown's 2014 mark on the single season receptions list (129). His 136 receptions, tied him for second on the NFL's single-season receptions list. Jones became one of three players in NFL history to have more than 130+ catches in a single season. He is also one of two players in NFL history to record 130+ catches and 1,800+ receiving yards in the same season, joining Brown who finished the year with 136 catches and 1,834 yards.

Additionall, Jones also passed Jerry Rice for second all-time on the single-season receiving yardage list (1,848). Jones is now one of three players all-time to record 1,800+ receiving yards in a single season, and he became one of five Falcons

players to record 1,800+ yards from scrimmage in a single season (1,871).

Second year running back, Devonta Freeman burst onto the scene early on during 2015. After only rushing for 248 yards all last season, Freeman more than tripled that amount and rushed for 1,056 yards, which was the seventh-best mark in the League. In Week 15 against the Jaguars, Freeman became the sixth running back in franchise history to score 10-or-more rushing touchdowns in a single season. His 11 rushing touchdowns was tied for the lead in the NFL this season. Freeman also had 68 rushing first downs, which was the second highest amongst running backs.

LB Paul Worrilow lead the team in tackles for the third striaght season with 95 total tackles (67 solo). S Ricardo Allen jumped onto the scene during his first year as a starter. Allen recorded 68 total tackles, which was third on the team. He also lead the team in interceptions this season with three. CB Desmond Trufant was only targeted 56 times this season, which was an NFL low among cornerbacks who played at least 75-percent of their team's defensive snaps. Trufant also only gave up 32 receptions, which was the third lowest total among cornerbacks who played at least 75-percent of their team's defensive snaps.

In Dan Quinn's second season at the helm, he led the Falcons to their second Super Bowl appearance in franchise history. The team went 11-5 during the regular season and won the NFC South title for the first time since 2012.

QB Matt Ryan also became the first Falcon to win the MVP award after a stellar career and franchise setting season. Ryan had career and franchise highs in the regular season in passing yards (4,944), passing touchdowns (38), completion percentage (69.9), and passer rating (117.1). This season, Ryan also became the first person to pass for 200+ yards in 50 consecutive games, his streak currently stands at 55 games.

WR Julio Jones continued to build off his historic 2015 season by putting up 1,409 receiving yards – second in the league – in only 14 games. Jones also passed the 100-yard mark seven times this season, knocking his career 100-yard game total to 35 – four off the franchise record.

In Week 4, Jones put up 300 yards receiving against the Carolina Panthers, which is the fourth most receiving yards recorded in a game in the Super Bowl era. In Week 10, Jones played his 75th career game and recorded his 475th career reception, which became the most in NFL history in a player's first 75 games. A few weeks later, the former Alabama standout passed former Falcons receiver Terance Mathis and moved to second on the franchise's all-time receiving yards list on the first play of the game in Week 13.

The Falcons defense saw the emergence of several young

stars, including OLB Vic Beasley Jr, S Keanu Neal and LB Deion Jones. The 2015 first round pick found his niche as he led all players with 15.5 sacks, and finished second on the franchise's single-season sack list, one away from former Falcon John Abraham. Beasley Jr. also lead the league in forced fumbles – six. His six forced fumbles on the season were tied for the most in franchise history.

Neal, the team's first round pick in 2016, made an imediate impact for the defense, as he forced five fumbles and was second on the team in total tackles. Jones, the second round pick out of LSU, led the team and all rookies in total tackles. He also recorded three interceptions, which led the team.

The team also got quality play from rookies LB De'Vondre Campbell and TE Austin Hooper.

In the team's third season under Dan Quinn, the Falcons finished 10-6, while making a trip to the divisional round of the playoffs. The Falcons were the only NFC team who made the playoffs in 2016 to be back in the playoffs this season. This was also the first time since 2011-12 that the team has recorded back-to-back 10+ win seasons (third time in franchise history posting back-to-back 10+ win seasons).

This season the Falcons saw a major improvement from the defensive side of the ball. In one year, the defense allowed 52.8 fewer yards per game ('16 - 371.2; '17 - 318.4) and gave up 166 fewer offensive points. The team only allowed 49 plays of 20+ yards the entire season, which was fifth in the NFL this season.

This team also produced four Pro Bowlers this season: WR Julio Jones, C Alex Mack, LB Deion Jones (first Pro Bowl), and S Keanu Neal (first Pro Bowl). This season, the defense also made a huge leap in improvement by only allowing 52.8 fewer yards per game ('16 - 371.2; '17 - 318.4) and giving up 166 fewer offensive points.

Jones recorded his third career game with 250+ receiving yards, which is the most in NFL history. No other player in league history has more than one 250+ yard receiving game. He finished the season with 88 receptions for 1,444 yards and three touchdowns. He became only the second receiver in NFL history to have four straight seasons with 80+ receptions and 1,400+ yards - Marvin Harrison is the other receiver.

Quarterback Matt Ryan kept up his stellar play in 2017 as well. In 2017, he became the fastest player to 40,000 passing yards - 151 games. He also extended his 200+ yards passing game streak to 64 games, which is a new NFL record. Also, for the seventh straight season, Ryan threw for 4,000 passing yards, which is tied for the third longest streak in NFL history.

LB Deion Jones showed growth from his first to second season in the league. The second year linebacker earned his first Pro Bowl selection after leading the team with 138 total tackles and three interceptions.

The Atlanta Falcons finished their 2018 campaign with a 7-9 record. Although the Falcons had a rocky season, the team finished second in the NFC South and swept the season series between the Carolina Panthers and Tampa Bay Buccaneers. The Falcons also had four players selected to go to the Pro Bowl, Alex Mack, Julio Jones, Austin Hooper and Jake Matthews

Head Coach Dan Quinn took it upon himself to try and right the ship after an unsuccessful season for the franchise. Quinn hired Dirk Koetter, who will take over play calling for the offense and Ben Kotwica, who will oversee special teams. Along with those changes, Quinn will also take over the defensive play calling responsibilities in 2019.

Although the offense struggled at times, the Falcons still finished in the top 10 in total yards (6th), passing yards (4th), and third down conversion percentage (4th). QB Matt Ryan remained as one of the positive constants for the team throughout 2018. Ryan finished the season with 4,924 passing yards, 35 touchdowns, and a 1081 passer rating, all of which were the second-best in his career. The 11-year veteran also surpassed Carson Palmer for 12th-most touchdown passes in NFL history (295).

Jones added another impressive season to his resume after the Alabama native led the league in receiving yards with 1,677 - second highest of his career - while also hauling in 113 receptions and eight touchdowns. Jones recorded 10 100-receiving yard games this season, breaking his previous franchise record of nine games (2015).

The Falcons defense only allowed 46 completions on passes that went 20+ yards, tying them for the ninth-lowest total among defenses in the NFL. The defense's 19 sacks on third down were also tied for the 10th most in the NFL.

During this season, we saw the emergence of S Damontae Kazee, who tied for the league lead in interceptions with seven. LB De'Vondre Campbell also stepped up when his name was called. Campbell led the team in tackles this season and continued to prove why he is one of the most underrated linebackers in the NFL. DT Grady Jarrett continued to grow into one of the premier defensive lineman in the league after posting six sacks on the season.

The Atlanta Falcons finished the 2019 campaign with a 7-9 record. Although the Falcons started off 1-7, the team turned it around after the bye going 6-2 and finishing second in the NFC South. The Falcons also had three players selected to go to the Pro Bowl in Julio Jones, Grady Jarrett and Austin Hooper.

Jones and Jarrett were also named second-team All-Pros by the Associated Press.

The Falcons closed out the season with four consecutive wins and played a league-high seven opponents that qualified for the postseason. They were also one of two teams (Baltimore) that defeated three divisional champions in the regular season.

The offense finished in the top five in total yards (5th), passing yards (3rd) and fourth down conversion percentage (4th). QB Matt Ryan finished the season with 4,466 yards, including 11 300-yard games, a new franchise record and tied for the third-most games in a single season in NFL history. In Week 14, the 12-year pro surpassed 50,000 career passing yards, becoming the 10th NFL player to achieve the feat.

Jones continues to play at an elite level, totaling 99 receptions for 1,394 yards and six touchdowns. This marked the nine-year pro's sixth-consecutive season with at least 80 receptions and 1,300 yards, the longest-active streak and only NFL player to do so. In Week 16, Jones surpassed 12,000 career receiving yards, becoming the fastest player to do so by accomplishing the feat in 125 games. Hall of Famer Jerry Rice previously held the record doing it in 142 career games.

Although the defense struggled at times, the Falcons showed vast improvement when Raheem Morris switched to the defensive side of the ball in Week 10. In the first eight games, the defense had the fewest takeaways in the NFL (4), but finished tied for the second-most in the NFL (16) over the final eight games.

Some notable players on the defensive side include Jarrett who finished the season with career-highs 7.5 sacks and 69 tackles. According to Next Gen Stats, the Clemson alum had the most run stuffs (tackles made on run plays resulting in no gain or loss) in the NFL in 2019. LB Deion Jones also had a great year after coming back from an injury in 2018. The four-year vet finished with 110 tackles, marking his third season of 100+ tackles, four QB hits, five passes defensed and a pick-six on the final play of 2019.

Atlanta's defense also finished the second half of the season with the best third-down percentage (25.8) in the NFL and the eighth-best scoring defense (18.6 ppg).

Black Jersey's with white numbers and red trim at home with a white Falcon crest on the sleeves. The away jersey was white with black numbers trimmed in red and a black Falcon crest on the sleeves. The Falcons had white pants with a red strip bordered by two black stripes for both home and away games. The helmet was red with a black Falcon crest logo trimmed in white, and there was a black strip trimmed in white down the middle of the helmet.



In 1968, the Falcons removed the Falcon crest logo from the sleeves and replaced it with red and white stripes. Also, a red-



black-red stripe combination was added to the sleeves.

In 1971, the Falcons switched to red jerseys for the first time and wore them all the way up to the 1989 season. The only other significant change to this uniform was the addition of silver-gray pants in 1978. Also in 1984, the Falcons switched to a black face mask. The home jersey was red with white numbers and black trim with white-black-white sleeve stripes. The away jersey was white with red numbers and black trim

with red and black stripes on the sleeves. In 1979 the Falcon crest logo was added to the sleeves.



In 1990, the Falcons once again wore black jerseys as they did in their inaugural years. The 1990 season marked Atlanta's 25th anniversary season in the NFL, and the team wore a commemorative patch on their left shoulder. In addition, the Falcons switched to a black helmet with a black face mask and a white Falcon crest logo. From 1990–2002, the home jersey was black with white numbers trimmed in red with a black Falcon crest logo trimmed in red on the sleeves. The away jersey was white with red numbers trimmed in black with a black Falcon crest logo trimmed in red on the sleeves. The pants were Falcon silver with a black stripe down the middle trimmed in white and red.

The year 2003 continued to bring about many new changes for the Atlanta Falcons. Perhaps the biggest changes came with the introduction of the team's new logo and uniforms unveiled over the course of a two-month period.

On March 19, 2003, before a large gathering of media and the entire Falcons organization, the Falcons presented their new logo.

"The new Atlanta Falcons logo is fresh, strong and dynamic, and yet appreciates the tradition and history of this franchise," said Falcons Owner & CEO Arthur Blank. "The new logo depicts a more powerful, aggressive Falcon - one of fast movement. It is also representative of the evolution and direction of our team."

The logo was designed in conjunction with NFL Properties after a lengthy research process, which included conducting focus groups and polls with many fans. In addition, Fal-

cons players, coaches and staff had the opportunity to give their thoughts.

The home uniforms consisted of black jerseys and white pants, while the road attire featured white jerseys and white pants. The team also introduced modified versions of the uniforms, which included wearing black jerseys with black pants at home and white jerseys with black pants on the road.

The jerseys and pants included red piping down the side, which expand at the knee for a fast, streamlined look. They also have "Falcons" stitched at the neckline in a newly developed font and include a number font that was designed specifically for the Falcons, consisting of a drop shadow for more depth. The black jerseys contained white numbers with red trim, while the white jerseys contained red numbers with black trim. The new Falcons logo appeared on the sleeve of both jerseys on a red background. The helmet remained black, however it also featured a metallic flack compared to the previous flat black-colored helmet.

In 2004, the Falcons announced they would wear red jerseys at home and use the black jerseys as their alternate third jersey. Declared the team's alternate third jersey in 2003, red jerseys were worn twice in 2003, against the Tennessee Titans on November 23 and again in the Falcons nationally-televised 20–14 overtime win against the Carolina Panthers on December 7.



The Falcons unveiled throwback uniforms in a Week 2 meeting against the Carolina Panthers to honor the inaugural 1966 team as part of "Alumni Weekend." Atlanta again donned the retro uniforms in a Week 12 meeting against the Tampa Bay Buccaneers at the Georgia Dome. Atlanta won both games with the throwback uniforms.



The team took the field in a blended 1966 replica uniform against the San Diego Chargers and San Francisco 49ers, as they paid homage to the athletes and teams that paved the way before them. As a special tribute, Falcons players throughout history were recognized in honor of the team's annual Alumni Game.

The Falcons throwback design aesthetic stayed true to 1966 with exception of the helmet. The original uniform featured a red helmet with a similar bold stripe pattern down the center to match the pants and socks. This year, due to NFL helmet safety rules, the team punctuated the throwback uniform with



their current black helmet. It showcased the original Falcon crest used by the team from 1966 to 2003 - the same black on black design worn in the team's 1998 Super Bowl appearance.

First introduced in 2016, the NFL Color Rush program, in partnership with Nike, was started as a way to give NFL teams the opportunity to honor each franchise and engage spirited

fans and cities while adding yet another reason to watch on Thursday nights.

Featuring a full-color head-to-toe look, each club's Color Rush uniform takes inspiration from both its current and historic uniform colors and designs, combined with progressive innovation that will set the tone for the future of the game and light up Thursday Night Football, the fastest growing NFL primetime night.



The Falcons selected a bold all-red head-to-toe uniform aesthetic, however due to a color conflict in their Thursday Night matchup against Tampa Bay on November 3, 2016 Atlanta wore their white uniform as the away team.

One hundred percent of the NFL's proceeds from the sale of Color Rush jerseys will go directly to the NFL Foundation to fund health, safety and wellness programs for youth around the country. The NFL Foundation is the league's non-profit organization, representing all 32 clubs, and funds grants to support athletes, youth football and the communities that support the game. The first \$500,000 raised from this initiative was earmarked to replace youth and high school football equipment and fields lost in last month's devastating floods in Louisiana.

The Atlanta Falcons will usher in the 2020 season with new uniforms as part of a comprehensive redesign for the first time in 17 years. The entire new array of uniform options includes elements of the Falcons' past while updating the brand to match the modern progression of Atlanta.

The new official Falcons home look will feature black jerseys and black pants with the away look going white on white. The uniform closet will now offer up to eight different color combinations, including the current throwback version paying homage to the 1966 team and a new "Rise Up" alternate uniform. The collection includes four jerseys (black home, white away, gradient alternate and the '66 throwbacks), four pants (black, white, red and throwbacks) and one helmet (satin black).



Using nearly two decades of fan research collected from focus groups, online and through different social media platforms, as well as input by current and former Falcons players, the overwhelming plea was consistent: 1) Own red, but bring on the black, 2) reflect the modern progression of the city, and 3) keep it simple and stay true to our roots.

Throughout continued conversations with fans and players, it was clear that the designs needed to reflect elements of the past and the present, the pride of Atlanta as well as the state-of-the-art design of Mercedes-Benz Stadium.



Conversations started inside the organization back in 2016 with the official process kicking off in January 2018. The Falcons embedded their internal design team together with the NFL and Nike to determine how best to bring the uniform and identity to life, and the result is clean, simple and intentional.

"We took a fan-first approach in gathering feedback and design input and have modernized the look of our team and our brand" said Falcons President, Rich McKay. "Black has been a part of our organization since we took the field in 1966 so we've stayed true to our roots and have given our fans and players what they've been asking for over many years."

"This process has been a true reflection of Arthur Blank's core values -- listening and responding to our fans" said Morgan Shaw Parker, the Falcons chief marketing officer. "The city has evolved, our stadium has evolved and we knew it was time to do the same with our brand."

Like the city of Atlanta, black evokes strength, power, grit ... and a little bit of swagger. Black jerseys have been a part of Falcons history since they first took the field in 1966, during the original Dirty Bird era in the late 1990's, from 2003-08 and more recently as alternates or throwbacks, amplified by per-

sonalities like Deion Sanders, Jerry Glanville and Michael Vick to Matt Ryan and Julio Jones.

The color red reflects a shared sense of community in Atlanta as most of the major sports teams and many iconic homegrown brands share the color. Several signature elements across the new uniforms are highlighted in red including the familiar Falcons bird logo, the new ATL mark across the chest and the new stripe or "stoop", down the side of the uniform. Red is also featured as a primary jersey color in the new gradient "Rise Up" alternate uniform.

Silver and gray have also been a part of the Falcons color palate for decades but will now play a more prominent role, incorporated into the helmet decal and the new silver facemask.

Atlanta is known as much for diversity and culture as it is for innovation and creativity. From music and design to business and technology, the city of Atlanta influences everything. The Falcons have a proud tradition of bringing people together from all walks of life, so the new ATL mark is placed proudly and prominently across the chest of the new uniforms as a reflection of a city constantly on the rise. A three-letter combination recognized around the world; it is only fitting the Falcons represent the ATL on a global stage.

The Falcons helmet has evolved from a traditional glossy look to a more modern all-black satin finish. The Falcon bird logo is nearly 30 percent larger than before with a chrome outline to compliment the new face mask.

The "Rise Up" alternate uniform pays homage to our next generation of Falcons fans. The gradient pattern rising from black to red offers a fresh representation of a city constantly on the rise through a visual pattern made from the eye in the Falcon logo.



The familiar, identifiable Atlanta Falcons wordmark has been tightened and sharpened for ease of use, while the new numbers boast a more modern typeface, a drop shadow and sharp terminals to match the angles of the current wordmark and primary Falcon bird logo.

The Atlanta Falcons primary logo was updated in 2003 and remains the same in 2020. It was derived from the original team logo dating back to the club's debut in 1966. We've stayed true to our roots by keeping our colors and the Falcon bird intact – making it even more prominent than ever before but delivering a more modern design that reflects our team, our fans and this great city.

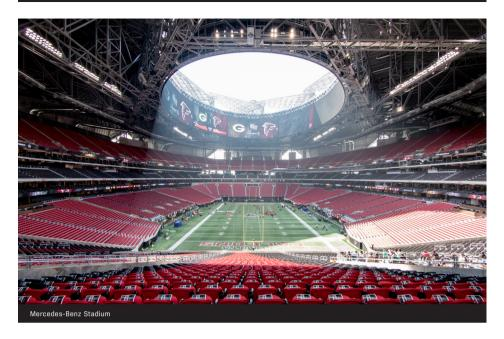
The stripe or "stoop" down the side of the uniform is a graphic extension taken directly from the wing on the Falcon logo, and the gradient pattern in the "Rise Up" Alternate uniform pattern is taken directly from the eye of the bird.

The 1966 throwback uniform has become an icon to both players and fans alike, and one that will remain a staple in the Falcons closet. The throwback decal adorns the helmet and the iconic red and black stripe pattern has been a consistent staple through several historical uniform designs.





STADIUM HISTORY



(2017-PRESENT)

Falcons Home Record (5-3)

The Georgia World Congress Center Authority and Atlanta Falcons completed an agreement for a new retractable roof stadium to be built on the Georgia World Congress Center campus. Scheduled to open during the summer of 2017, the Merceds-Benz Stadium will serve as the home of the Atlanta Falcons in addition to Atlanta United, as well as conventions, and entertainment events, such as the College Football National Championship in 2018, Super Bowl LIII in 2019, and the NCAA Men's Final Four in 2020.

The Authority and Falcons have created a long-term solution for the region, state and Falcons by agreeing to a new stadium on the Georgia World Congress Center campus. The new facility will allow the Falcons to provide a league-competitive game day experience for fans and ensure the city and state are able to retain major events currently held at the Georgia Dome as well as attract new marquee events to the region.

The Falcons opened up Mercedes-Benz stadium against the Green Bay Packers on September 17, 2017. During that game, Atlanta jumped out on the Packers early and held onto a lead late, as they gained their first win in Mercedes-Benz Stadium, 34-23.

f1992-2016)

Falcons Home Record (116-83-0)

In 1992, the Atlanta Falcons and the state of Georgia unveiled to the rest of the world the latest crown jewel in an ever-shining southern skyline with the opening of the Georgia Dome.

The Georgia Dome is the culmination of efforts which began in earnest in June of 1984 as business, civic and governmental leaders gathered to discuss a new stadium in Atlanta. The project continued to gain steam in January of 1988 as a "consensus" of leaders agreed on using a hotel/motel tax increase to finance the local portion of construction.

In January of 1989, Rankin Smith and then-governor Joe Frank Harris signed a "memorandum of under-standing" for the Falcons to play in the Dome under a 20-year lease.

The project came to fruition in the spring of 1989 when the state, the Atlanta City Council, and Fulton County Commission approved the construction of the \$210 million Dome. Groundbreaking ceremonies took place on November 22, 1989, with construction getting underway on March 27, 1990.

As soon as the project was passed, the Dome became a major 'player' in the sporting community.Rankin Smith was determined to introduce the south's latest showpiece to the football world and he succeeded. With the determined backing of the Smith family, the Georgia Dome played host to the most sig-

STADIUM HISTORY

nificant sporting events in the world as global attention was focused on Atlanta for Super Bowl XXVIII played on January 31, 1994 between the Dallas Cowboys and the Buffalo Bills. The Georgia Dome hosted its second Super Bowl on January 30, 2000 between the St. Louis Rams and the Tennessee Titans.

The Falcons played their last regualr season game in the Georgia Dome against the New Orleans Saints on January 1, 2017. The team clinched the NFC South on a 38-32 victory, as they locked up the number two seed in the playoffs with the victory. The Falcons' regular season record in the Georgia Dome was 116-83.

The Falcons officially closed the Georgia Dome with a 44-21 victory over the Green Bay Packers in the NFC Championship game to send the franchise to it's second Super Bowl in team history.

(1966 - 91)

Falcons Record (85-106-2)

Twenty-six years of NFL football in Atlanta-Fulton County Stadium came to an end on December 15, 1991 when the Falcons met the Seattle Seahawks for their final game in their very first home.

Atlanta-Fulton County Stadium was built in 51 weeks and gave the city the foundation to support big-league baseball and pro football. Less than a year after construction, the stadium was primped for a cameo appearance by the baseball Braves, who were still playing in Milwaukee at the time, on April 9, 1965. On August 14 of that same year, the Minnesota Vikings defeated the Pittsburgh Steelers in the first football game ever played at the stadium. Some local people deemed the Stadium "The Miracle on Capital Avenue."



RING OF HONOR



he Atlanta Falcons organization doesn't officially retire jersey numbers, but considers certain player's jerseys worthy of being honored. Currently, the Falcons do not use any of the jersey numbers honored below. The Falcons Ring of Honor which is featured in the rafters of the Georgia Dome honors individual players and not jerseys.

[1966-76]

The first–ever player drafted by the Atlanta Falcons for the inaugural 1966 season, Nobis quickly became the first–ever Falcons player to be voted to the Pro Bowl after being selected as a rookie. The stellar middle linebacker was named the NFL Rookie of the Year for his efforts. "Mr. Falcon" led the team in tackles in nine of his 11 seasons, while earning five trips to the Pro Bowl. In a poll conducted in 1970 by ABC to pick the best athlete of the decade of the 1960s, running back O.J. Simpson was number one and Tommy Nobis was number two in the entire country. He had an astronomical 294 total combined tackles as a rookie, still the team's club record. Nobis also intercepted 11 passes during his pro career, returning two for touchdowns. His uniform #60 has been worn by only him during the team's existence. He retired in 1976.

(1968-74, 76-78)

Humphrey is currently the team's all-time sack leader with 94.5. He was selected as the 1968 Defensive Rookie of the Year and earned six Pro Bowl honors throughout his career, tying Jeff Van Note for the most in team history. Humphrey's five consecutive Pro Bowl nods from 1970-74 is also tied with current Falcons linebacker Keith Brooking and fellow inductee Mike Kenn for the most consecutive Pro Bowl appearances in team history. Humphrey was also voted the Falcons Player of the Year in 1976 after leading the team with 15.0 sacks, the second-highest total in a season in Falcons annals. In 127 career games, the Tennessee State alum recovered 11 fumbles, which

ranks sixth in team history and also returned one fumble recovery for his only touchdown against the Minnesota Vikings on December 21, 1969.

[1969-86]

Holds Falcons team marks for most seasons played (18) and most consecutive games played (155). He is second in the team record books with 246 games played and 225 games started. Van Note originally came to the Falcons as a line-backer from Kentucky, but was moved to center by head coach Norm Van Brocklin and eventually earned the starting job at center in 1970. He earned the first of his six Pro Bowl berths in 1974. Van Note is tied with Claude Humphrey for most Pro Bowl appearances by a Falcons player with six. He retired in 1986.

(1975-85)

The No. 1 overall draft pick in 1975, he was named the NFL's Rookie of the Year after throwing for 1,662 yards and 15 touch-downs. He set every team record in passing, which included 23,468 career yards and 154 touch-down passes in 123 games. He produced three seasons of 3,000 yards or more passing, 12 games of more than 300 yards passing and two seasons of 30 or more touchdown passes. Bartkowski collected over 50 victories as a starting quarterback for the Falcons and guided the team to their first playoff victory in franchise history over the Philadelphia Eagles in 1978.

(1978-94)

Kenn was the 13th overall selection in the 1978 NFL Draft by Atlanta and spent his entire 17-year career in a Falcons uniform. He started every game he played in, setting a franchise record for the most career games played and the most career starts with 251. Kenn only missed nine games during his At-

RING OF HONOR

lanta tenure after beginning his career with 90 consecutive starts. The Michigan alum participated in six playoff games and was a member of an offensive line that allowed the lowest sack total (25) in a single season (1982) in team history. The Falcons amassed 30,455 total rushing yards and 188 rushing touchdowns during Kenn's career with the team.

[1979-86]

A third-round pick, Andrews was among the NFL's elite runners when a shocking knee injury prematurely ended his career. He became just the second running back in NFL history to have two 2,000-yard (combined yards) seasons (the only other player prior to Williams was O.J. Simpson). When he had his first 2,000-yard year, he joined just four other backs who had done so (Jim Brown, Walter Payton, Wilbert Montgomery and Simpson). In his first five seasons in the NFL (1979-83). Andrews outgained every other back in the entire NFL. The bullish Andrews had 8,382 total yards in those five years (an average of 1,677 per year) to lead all NFL runners. Andrews set 19 Falcons club records that began in his very first NFL game in 1979 when he ran for 167 yards in a game at New Orleans where he totaled 189 vards. He was selected to the Pro Bowl in 1980, 1981, 1982 and 1983 and made the NFL All-Rookie team in 1979. He retired in 1987.

[1982 - 88]

Riggs was selected by the Falcons as the ninth overall pick in the 1982 NFL Draft out of Arizona State. He was a three-time Pro Bowler in his seven seasons in Atlanta and finished his Falcons career as the franchise's all-time rushing leader with 6,631 rushing yards. Riggs tallied 48 career touchdowns, which puts him second in team history in terms of rushing touchdowns and fifth in overall touchdowns. Riggs' name litters the Falcons record books as he was one of the most prolific rushers of his time.

[1987-2000]

Jessie came to the Falcons as an undrafted free agent in 1987 and retired in August of 2001 as one of the all-time greatest players in franchise history. Nicknamed, "The Hammer", for his bone-jarring tackles, Tuggle is the club's all-time leader in total tackles with 2,065 and enjoyed 12 straight 100-tackle seasons. He led the team in tackles in a season 10 times and amassed 20 or more tackles in a single-game on four occasions with a personal-best of 24 stops. His 14 seasons played, 189 career starts and 209 total games played are third-most ever in Falcons history. Tuggle's five Pro Bowl appearances (1992, 1995, 1995, 1997, 1998) stand tied for the third-most ever by a Falcons player. The Falcons honored #58 with "Jessie Tuggle Day" during halftime of the Falcons game vs. the Detroit Lions on December 22, 2002.

[1989-1993]

Sanders was a three-time Pro Bowl starter during his Falcons career after being selected as the fifth overall player in the 1989 draft out of Florida State. Considered one of the best pure cornerbacks ever to lace up a pair of cleats, Sanders also doubled as a dangerous return man. He was recently tabbed the 34th best player in the history of the League by a new NFL Films-produced series, The Top 100: NFL's Greatest Players.

[2002-07]

In 2002, Dunn was signed by the Atlanta Falcons where he spent the next six years of his career. Dunn posted 5,981 rushing yards - fourth on the franchise's all-time list - in 90 games for the Birds. Dunn was also a dynamic receiver out of the backfield, his 204 receptions are second on the franchise's alltime list among running backs and his 1,635 receiving yards ranks third on that list. In 2005, Dunn was selected to his third career Pro Bowl - first with the Falcons - after posting his second consecutive 1,000-yard rushing season (1,416 yards) and catching 29 passes for 220 yards and tallying four total touchdowns. In 2006, Dunn had his third consecutive 1,000-yard rushing season (1,140) with the team and joined his teammate QB Michael Vick, who also had 1,000 yards rushing (1,039) that year as well. They became the fourth duo in NFL history to rush for 1,000 yards - only two other pairs of teammates have done it since 2006. It also marked the first time in NFL history that a quarterback and running back from the same team each rushed for over 1,000 yards.

(2005-15)

Selected with the 27th overall pick in the first round of the 2005 NFL Draft, White spent his entire 11-year career in Atlanta. The dynamic playmaker was one of the top receivers in the NFL during his era earning four straight trips to the Pro Bowl from 2008 to 2011. He set club records for receptions, receiving yards, receiving touchdowns, overall touchdowns, and 100-yard receiving games. White had a breakout season in 2007, catching 83 passes and notching 1,202 receiving yards. The next season he would team up with QB Matt Ryan to usher in one of the most successful runs in franchise history. White rattled off six straight seasons with more than 80 receptions and 1,000 yards as he helped lead Atlanta to the playoffs four times. During his All-Pro campaign in 2010, he set franchise records with 115 receptions and 1,389 yards. White finished his career with 808 receptions and was the 42nd player in NFL history to eclipse 10,000 receiving yards.

	Barnett, Doug (C) Azusa Pacific
Abraham, John (DE), South Carolina 2006-12	Barnett, Oliver (DT), Kentucky1990–92
	Bartkowski, Steve (QB), California 1975-85
Absher, Dick (LB), Maryland	Bartu, Joplo (LB), Texas State
Acks, Ron (LB), Illinois	Bates, Patrick (S), Texas A&M
Adams, Bob (TE), Pacific	Batiste, D'Anthony (OL), LouisLafayette 2007
Adams, Brent (T), UT at C'nooga 1975–78	Bayne, Chris (S), Fresno State
Adams, Scott (G/T), Georgia1997	Bean, Bubba (RB), Texas A&M
Adams, Phillip (CB), SC St. University2015	Beadles, Zane (T), Utah
Adkins, Spencer (LB), Miami (Fla.)	Beasley, Aaron (CB), West Virginia2004
Agee, Mel (DL), Illinois1992–95	Beasley Jr., Vic (DE), Clemson
Akers, Jeremy (T), Notre Dame	Bebout, Nick (T), Wyoming
Alex, Keith (G), Texas A&M1993	Beck, Jordan (LB), Cal Poly
Alexander, Harold (P), Appalachian St1993–94	Beckman, Brad (TE), Nebraska–Omaha
Alford, Robert (CB), Southeast Louisiana 2013-2018	Bell, Bill (PK), Kansas
Allen, Anthony (WR), Washington1985–86	Bell, Kerwin (QB), Florida
Allen, Demetrius (WR), Virginia1996	Belton, Willie (RB), Maryland St
Allen, Grady (LB), Texas A&M	
Allen, Ricardo (CB), Perdue2014-19	Benish, Dan (DT), Clemson
Allen, Ryan (P), LA Tech2019	Benkert, Kurt (QB), Virgina
Alexander, P.J (G), Syracuse	Bennett, Cornelius (LB), Alabama
Ambrose, Ashley (CB), Miss. Valley St	Bennett, Michael (DE), Ohio State
Andersen, Morten (K), Mich. St	Benson, Cliff (TE), Purdue
Anderson, Anthony (RB), Temple1980	Benson, Duane (LB), Hamline
Anderson, Courtney (TE), San Jose State 2007	Benson, Thomas (LB), Oklahoma
Anderson, Darren (CB), Toledo1998	Bentley, Scott (K), Florida State1997
Anderson, Dunstan (DL), Tulsa	Bethel, Justin (CB), Presbyterian2018
Anderson, Jamaal (DE), Arkansas2007-10	Bergeron, Troy (WR), No college2009
Anderson, Jamal (RB), Utah	Berry, Bob (QB), Oregon
Anderson, Taz (TE), Georgia Tech	Beverly, Eric (TE), Miami (Ohio)2004–06
Anderson, Tim (DT), Ohio State	Bibla, Martin (G), Miami2002–04
Andrews, William (RB), Auburn	Biermann, Kroy (DE), Montana 2008-15
Archambeau, Lester (DE), Stanford	Bingham, Guy (C/G), Montana
Archer, Dave (QB), Iowa St	Birden, J.J. (WR), Oregon
Arenas, Javier (CB), Alabama	Bishop, Brandon (S)N.C. St.,
Asamoah, Jon (G), Illinois2014	Bishop, Greg (G), Pacific
Atkins, Corey (LB), South Carolina	Blake, Christian (WR), Northern Illinois 2018-19
Auer, Joe (RB), Georgia Tech	Blakley, Dwayne (TE), Missouri2004-07
Austin, Cliff (RB), Clemson	Blalock, Justin (OG), Texas
Austin, Cilli (ND), Cienison1904-00	Bleick, Tom (S), Georgia Tech
	Bolden, Juran (CB), Mississippi Delta 96-98, 02-03
	Boley, Michael (LB), Southern Miss2005-08
Babineaux, Jonathan (DT), Iowa 2005-16	Booker, Marty (WR), Louisiana-Monroe2009
Badanjek, Rick (RB), Maryland	Booker, Michael (CB), Nebraska 1997–99
Bailey, Allen (DE), Miami (Fla.)2019	Bordano, Chris (LB), SMU2000
Bailey, Jim (DT), Kansas 1976–78	Bosher, Matt (P), Miami (Fla.)
Bailey, Larry (DT), Pacific	Bosley, Bruce (G), W Virginia1969
Bailey, Stacey (WR), San Jose St1982–90	Bowick, Tony (NT), UT/Chattanooga1989
Baker, Eugene (WR), Kent1999-00	Bowling, Andy (LB), Virginia Tech1967
Baker, Sam (OT), USC	Boyd, Sean (S), North Carolina
Baker, Sean (S) Ball State2013-2014	Bradford, Allen (LB), Southern California
Baker, Tony (RB), East Carolina1986	Bradford, Ronnie (CB/S), Colorado
Baldwin, Robert (RB), Duke	Bramlet, Casey (QB), Wyoming
Banks, Chris (G), Kansas	Bramlett, John (LB), Memphis St
Barnes, Gary (WR), Clemson	Brandon, David (LB), Memphis State
Barner, Kenjon (RB), Oregon2019	Breitenstein, Bob (G/T), Tulsa
Barnes, Lew (WR,KR), Oregon	
Daines, Ecvv (vvii,Kii), Oregoti	Brett, Walt (G), Montana1976

Brewer, Sean (TE), San Jose State	Carrington, Paul (DE), Central Fla2006
Brezina, Greg (LB), Houston1968–69, 71–79	Carter, Bruce (LB), North Carolina
Britt, James (DB), LSU	Carter, Jamal (S), Miami (Fla.)
Brock, Eric (S), Auburn2008-09	Carter, Marty (S), MIdd. Tenn. St
Brooking, Keith (LB), Georgia Tech	Carty, Johndale (S), Utah State
Brooks, Ethan (DT/OL), Williams College1996	Case, Scott (DB), Oklahoma1984–94
Brooks, Jonathan (LB), Clemson1980	Cash, Antoine (LB), SMU2005
Broussard, Steve (RB), Washington St1990-93	Cash, Chris (CB), USC
Brown, Aaron (LB), Ohio State	Cash, Rick (DE), NE Missouri1968
Brown, Charlie (WR), SC State	Casillas, Tony (DT), Oklahoma1986–90
Brown, Clay (TE), Brigham Young1982	Cason, Wendell (DB), Oregon
Brown, Corey (WR), Tulsa2001	Cavness, Grady (CB), Texas-El Paso1970
Brown, Greg (DE), Kansas State1987–88	Cawley, Mike (QB), James Madison
Brown, Jamon (OL), Louisville	Cerne, Joe (C), Northwestern1968
Brown, Omar (S), North Carolina	Chaffey, Pat (RB), Oregon St199
Brown, Ray (S), W Texas State1971–78	Chambers, Kirk (OL), Stanford
Brown, Reggie (RB), Oregon	Chandler, Chris (QB), Washington
Brown, Shannon (DT), Alabama	Chapman, Mike (G), Texas1984
Brown, Tyrone (WR), Toledo1995–96	Chiaverini, Dale (WR), Colorado
Bruce, Aundray (LB), Auburn	Childs, Henry (TE), Kansas St1974
Bruggeman, Rob (OL), Iowa2011	Chesson, Wes (WR), Duke
Brunskill, Daniel (OL), San Diego State2018	Chester, Chris (G), Oklahoma2015-16
Brunson, Mike (WR/RB), Arizona St1970	Christian, Bob (FB), Northwestern
Bryan, Rick (DT), Oklahoma1984–92	Claridge, Dennis (QB), Nebraska1966
Bryant, Charles (RB), Allen1969	Claridge, Travis (G/T), USC2000-03
Bryant, Matt (K), Baylor	Clark, Bret (S), Nebraska1986–88
Bryant, Romby (WR), Tulsa1969	Clark, Vinnie (CB), Ohio St1993–94
Bryant, Warren (T), Kentucky	Claxton, Ben (G), Mississippi
Buchanan, Ray (CB), Louisville 1997–03	Claybo, Tyson (G), Wake Forest 2006-12
Buckley, Marcus (LB), Texas A&M	Clayborn, Adrian (DE), Iowa 2015-17, 19
Burke, Vern (WR), Oregon St	Clayton, Stan (T/G), Penn State
Burley, Gary (DT), Pittsburgh1984	Cobb, DeAndra (RB), Michigan State 2005
Burrough, John (DT), Wyoming1995–98	Coffey, Junior (RB), Washington1966–67,69
Burrow, Ken (WR), San Diego St	Coffman, Chase (TE), Missouri
Burson, Jimmy (CB/S), Auburn	Cogdill, Gail (WR), Washington St
Bush, Devin (S), Florida State1995–98	Coia, Angelo (WR), USC1966
Bush, Rafael (S), South Carolina St2010	Coleman, Derrick (FB), UCLA201
Butler, Bobby (CB), FSU1981–92	Coleman, Erik (S), Washington State2008-09
Butler, Jim (RB), Edward Waters	Coleman, Lincoln (RB), Baylor1996
Byas, Rick (DB), Wayne St	Coleman, Rod (DT), East Carolina2004–0
	Coleman, Tevin (RB), Indiana2015-18
	Collins, Calvin (G/C), Texas A&M
Cohrol Brian (LP) Colorado 1070	Collins, Jalen (CB), LSU2015-16
Cabral, Brian (LB), Colorado	Collins, Shawn (WR), N Arizona
Cahill, Dave (DT), Northern Arizona	Collins, Sonny (RB), Kentucky1976
Caln, Lynn (RB), USC	Cominsky, John (DE), Charleston (W. Va.)2019
Calhoun, Taveze (CB), Miss. State	Compton, Tom (T), South Dakota2016
Calland, Lee (CB), Louisville	Condo, John (LS), Maryland2018
Calloway, Chris (WR), Michigan	Condren, Glen (DT), Oklahoma1969-72
Camp, Reggie (DE), California	Cone, Kevin (WR), Georgia Tech
Campbell, De'Vondre (LB), Minnesota	Conner, Darion (LB), Jackson State
Campbell, Scott (QB), Purdue	Cook, Ed (G), Notre Dame
Campbell, Sonny (RB), North Arizona	Cooper, Chris (S), Stony Brook2019
Carimi, Gabe (OL), Wisconsin	Cooper, Evan (DB), Michigan1988–89
Carpenter, James (OL), Alabama	Cope, Jim (LB), Ohio
Carpenter, Keion (S), Virginia Tech2002-03, 05	Cordill, Olie (WR), Memphis St1968

Correal, Chuck (C), Penn St. 1979–80 Costello, Joe (LB), Central Connecticut. 1986–88 Cotrell, Ted (LB), Delaware Valley. 1969–70 Cotton, James (LB), Ohio State 2003 Cotton, Marcus (LB), USC. 1988–89 Cousin, Terry (CB), South Carolina 2000 Cox, Arthur (TE), Tex Southern 1983–87 Cox, Mike (FB), Georgia Tech. 2011-12 Crawford, Jack (DT), Penn St. 2017-19 Crocker, Chris (S), Marshall 2006-07 Crocker, Chris (S), Marshall 2006-07 Crocker, Henri (LB), Florida State 1987-01 Croudip, David (DB), San Diego State 1985–88 Crowe, Larry (DB), Tex Southern 1975 Crumpler, Alge (TE), North Carolina 2001-07 Curran, Willie (WR), UCLA 1982–84 Curry, Buddy (LB), North Carolina 1980–87 Cyprien, Johnathan (CB), FIU. 2019	Downs, Gary (RB), N.C. State. 1997-00 Draft, Chris (LB), Stanford. 2000-04 Dronett, Shane (DT), Texas. 1996-02 Duckett, T.J. (RB), Michigan St. 2002-05 Duflour, Dan (C/G), Michigan. 2006 Dufour, Dan (C/G), UCLA. 1983-84 Duich, Steve (G), San Diego St. 1968 Dukes, Jamie (G), Florida State 1986-93 Dunaway, Dave (WR), Duke 1968 Dunbar, LaTarence (WR), TCU. 2003 Duncan, Jamie (LB), Vanderbilt 2004 Dunn, Perry Lee (RB), Mississippi 1966-68 Dunn, Warrick (RB), Florida St. 2002-07 Durant, Chris (OL), William & Mary 2018 Durant, Justin (LB) Hampton 2015 Dwight, Tim (WR), Iowa 1998-00
Dabney, Carlton (DT), Morgan St. .1968 Dahl, Harvey (OG), Nevado-Reno .2007-10 Daluiso, Brad (K), UCLA .1991 Dantzler, Woodrow (RB), Clemson .2003 Davis, Antone (T) Tennessee .1996-97 Davis, Brad (RB), LSU .1975 Davis, Chauncey (DE), FSU .2005-10 Davis, Dominique (QB), East Carolina .2012-13 Davis, Drew (WR), Oregon .2012-14 Davis, Nathan (DT), Indiana .1997 Davis, Greg (K), Citadel .1987-90 Davis, Mitch (LB), Georgia .1994 Davis, Paul (LB), North Carolina .1981-82 Davis, Ron (DB), Tennessee .1995 Davis, Ron (DB), Tennessee .1995 Davison, Tyeler (DT), Fresno State .2019 Daykin, Tony (LB), Georgia Tech .1979-81 DeBerg, Steve (QB), San Jose St .1998 DeCoud, Thomas (S), California .2008-13 Dent, Akeem (LB), Georgia .2011-13 Denton, Tim (CB), Sam Houston St .1996-97 Detmer, Ty (QB), BYU .2004-05 Dickerson, Eric (RB), SMU .1993 Dils, Steve (QB), Stanford .1988	East, Ron (DT), Montana St. 1976 Eastering, Ray (S), Richmond .1972–79 Eatman, Irv, (T), UCLA. .1994 Eaton, Tracey (S), Portland St. .1991–93 Eber, Rick (WR), Tulsa .1968 Edwards, Antonio (DE), Valdosta St. .1998 Edwards, Antuan (S), Clemson .2005 Edwards, Brad (S), South Carolina .1994–96 Edwards, Ray (DE), Purdue .2011 Edwards, Terrence (WR), Georgia .2003 Elam, Jason (K), Hawaii .2008-09 Eley, Monroe (RB), Arizona St. .1975–78 Ellis, Clarence (CB), Notre Dame .1972–74 Elliott, Jamin (WR), Delaware. .2006 Emanuel, Bert (WR), Rice .1994–97 Emery, Larry (RB), Wisconsin .1987 Enderle, Dick (G), Minnesota .1969–71 English, R.J. (WR), Pittsburgh .2002 Epps, Tory (NT), Memphis State .1990–92 Esposito, Mike (RB), Boston College .1976–79 Etling, Danny (QB), LSU .2019 Etter, Bob (K), Georgia .1987 Ewing, Bradie (FB), Wisconsin .2012-13
DiMarco, Patrick (FB), South Carolina. 2013-2016 Dimry, Charles (DB), UNLV 1988-90 Dinkins, Howard (LB), Florida St. 1992-93 Dixon, Corey (WR), Nebraska 1994 Dixon, Floyd (WR), Stephen F. Austin 1986-91 Dixon, Rich (LB), California. 1983 Dodd, Al (WR), NW Louisiana St. 1973-74 Doleman, Chris (DE), Pittsburgh. 1994-95 Donaldson, Jeff (S), Colorado. 1991-93 Donnelly, Rick (P), Wyoming 1985-88 Donohoe, Mike (TE), U-of-SF. 1968, 1970-71 Douglas, Harry (WR), Louisville. 2008-14 Douglas, Jamil (G), Arizona St. 2017	Farmer, Karl (WR), Pittsburgh .1976–77 Farris, Jimmy (WR), Montana .2002–04 Faumuina, Wilson (DT), San Jose St .1977–81 Favre, Brett (QB), So Miss .1991 Feely, Jay (K), Michigan .2001–04 Ferguson, Jim (C), USC .1969 Fields, Edgar (DT), Texas A&M .1977–80 Fields, Scott (LB), Southern California .1996 Finneran, Brian (WR), Villanova .2000–10 Fishback, Joe (S), Carson–Newman .1991–92 Fitzgerald, Mike (CB/S), lowa State .1967 Flatley, Paul (WR), Northwestern .1968–69

Flemons, Ronald (DE), Texas A&M2001–02	Glazebrook, Bob (DB), Fresno St1978–83
Flowers, Kenny (RB), Clemson1987, 1989	Glymph, Junior (DE), Carson–Newman2004–05
Ford, Darryl (LB), New Mexico St	Godfrey, Charles (S), Iowa2014-15
Forney, Kynan (G), Hawaii	Goff, Willard (DT), W Texas St1985
Fortin, Roman (C), San Diego State 1992–97	Goldberg, Bill (NT), Georgia1992–94
Fortner, Larry (WB), Miami-Ohio	Goldson, Dashon (S), Washington
Foster, Renardo (OL), Louisville	Gono, Matt (OL), Wesley2018-19
Fountaine, Jamal (LB), Washington	Gonzalez, Tony (TE), California 2009-13
Foxworth, Domonique (CB), Maryland 2008	Goodman, Malliciah (DE), Clemson2013-16
Fragil, Reid (T) Ohio State,2014	Goodwin, C.J. (CB), California (PA)2016-17
Fralic, Bill (G/T), Pittsburgh	Goodwin, Doug (RB), Maryland St
Francis, Wallace (WR), Arkansas AM&N	Gordon, Darrien (CB/PR), Stanford
Franklin, George (RB), Texas A&I1978	Gordon, Dwayne (LB), New Hampshire 1993–94
Franks, Dominique (CB), Oklahoma2010-13	Gordon, Tim (S), Tulsa
Fraser, Simon (DE), Ohio State	Gotshalk, Len (T), Humboldt St1972–76
Freeman, Devonta (RB), Florida State	Grace, Jermaine (LB), Miami
Freeman, Mike (CB/S), Fresno St 1968-70	Gradkowski, Geno (C), Deleware2015
Freeney, Dwight (DE), Syracuse	Graf, Kevin (T), USC2016
Fritsch, Ted (C), St. Norbert	Graham, Jaeden (TE), Yale
Frye, David (LB), Purdue1983–85	Graham, Shayne (K), Virginia Tech2015
Fudge, Jamaal (S), Clemson2008-09	Gray, Alex (TE), Barnard Castle School2018-19
Fulhage, Scott (P), Kansas St1989–91	Gray, Devin (WR) Cincinnati2018-19
Fuller, Randy (CB), Tennessee St1998	Graziani, Tony (QB), Oregon
Fusco, Brandon (OL), Slippery Rock	Green, Harold (RB), South Carolina) 1997–98
	Green, Lamont (LB), Florida State1999
	Green, Tim (LB), Syracuse
Gabriel, Taylor (WR), Abilene Christian2016-17	Greene, Tiger (DB), Western Carolina1985
Gage, Russell (WR), LSU	Griffith, Justin (FB), Mississippi State2003-06
Gagliano, Bob (QB), Utah St	Grimes, Brent (CB), Shippensburg2007-12
Gaison, Blane (S), Hawaii	Grimm, Dan (G/C), Colorado1966–68
Gaither, Omar (LB), Tennessee	Gunn, Harland (G), Miami2012-14
Gallagher, Frank (G), N Carolina	
Gallarda, Tommy (TE), Boise State	
Gandy, Wayne (T), Auburn	Hageman, Ra'Shede (DE), Minnesota2014-16, 19
Gann, Mike (DE), Notre Dame1985–93	Haji-Sheikh, Ali (K), Michigan
Gardner, Derrick (CB), California	Hall, Corey (S), Appalachian State
Gardner, Moe (NT), Illinois	Hall, Cory (S), Fresno State2003–04
Garland, Ben (G), Air Force	Hall, DeAngelo (CB), Virginia Tech
Garza, Roberto (C/G), Tex. A&M Kings	Hall, Marvin (WR), Washington
Gaylor, Trevor (WR), Miami (Ohio)	Hall, Travis (DT), BYU1995–03
Geathers, James (DT), Wichita St	Hallen, Bob (G/T), Kent State
George, Jeff, (QB), Illinois	Halverson, Dena (LB), Washington
George, Ron (LB), Stanford1993–96	Hamilton, Conrad (CB), East. New Mexico
Gia Garcia, Jim (DE), Purdue	Hamilton, Ruffin (LB), Tulane
George, Steve (DT), Houston	Hampton, Dave (RB), Wyoming
Geredine, Thomas (WR), NE Missouri St1973–74	Hankerson, Leonard (WR), Miami2015
German, Jammi (WR), Miami1998–00	Hansen, Don (LB), Illinois
Germany, Willie (S), Morgan St	Hanspard, Byron (RB), Texas Tech
Giacomarro, Ralph (P), Penn State1983–85	Hardy, Justin (WR), Eastern Carolina2015-19
Gibson, Damon (WR/KR), Iowa	Harlow, Sean, (G), Oregon St
Gilbert, Lewis (TE), Florida	Harmon, Tom (G), Gus, Adolphus
Gilbert, Tony (LB), Georgia2008-09	Harper, John (LB), So Illinois
Gilliam, John (WR), South Carolina St	Harper, Roger (S), Ohio St
Gipson, Paul (RB), Houston	Harris, Antoine (S), Louisville
Glass, Glenn (WR), Tennessee	Harris, Bill (RB), Colorado
, , ,	. , , ,

Harris, Bryce (T), Fresno State .2015 Harris, Josh (LS), Auburn. .2012-19 Harris, Leonard (WR), Texas Tech. .1994 Harris, Ronnie (WR), Oregon .1998-99 Harris, Roy (DT), Florida .1984-85 Harrington, Joey (QB), Oregon .2007 Harrison, Dennis (DE), Vanderbilt .1986-87 Hart, Leo (QB), Duke .1971 Hartsock, Ben (TE), Ohio State .2008 Hartwell, Edgerton (LB), Western Illinois .2005-06 Hauschka, Steve (K), North Carolina St. .2009 Hawk, A.J. (LB), Ohio State .2016 Hawkins, Alex (WR), South Carolina .1966-67 Hawley, Joe (C), UNLV .2010-14 Haworth, Steve (DB), Oklahoma .1983-84	Howard, Ed (WR), Rice
Havig, Dennis (G), Colorado. .1972–75 Hayden, Kelvin (CB), Illinois. .2011 Hayes, Mercury, (WR), Michigan. .1997 Hayes, Tom (CB), San Diego St. .1971–75 Haynes, Michael (WR), N Arizona .1988–93, '97 Haynes, Verron (FB), Georgia .2009	Irons, David (CB), Auburn 2007-08 Irvin, Bruce (DE), West Virginia 2018 Ishmael, Kemal (S) Central Florida 2013-19
Heard, Ronnie (S), Mississippi. 2005 Heath, Rodney (CB), Minnesota 2002 Hebert, Bobby (QB), NW Louisiana 1993–96 Heck, Ralph (LB), Colorado 1966–68 Heimuli, Ricky (DT), Oregon 2014 Heller, Ron (TE), Oregon St. 1989 Herman, Chuck (G), Arkansas 1980 Herndon, Steve (G), Georgia 2004 Herron, Mack (RB), Kansas St. 1975 Hester, Devin (WR), Miami 2014–15 Hester, Jessie (WR), FSU. 1988 Hettema, Dave (T), New Mexico 1970 Heyward, Craig (RB), Pittsburgh 1994–96 Higdon, Alex (TE), Ohio State 1988 Hill, Brian (RB), Wyoming 2017-19 Hill, Drew (WR), Georgia Tech 1992–93 Hill, Kahlil (WR), Iowa 2002 Hill, Tye (CB), Clemson 2009 Hilton, Roy (DE), Jackson St. 1975	Jack, Eric (CB), New Mexico. 1994–95 Jackson, Alfred (WR), Texas 1978–84 Jackson, Chevis (CB), LSU 2008–05 Jackson, Ernie (CB), Duke 1978 Jackson, Grady (DT), Knoxville. 2006–05 Jackson, Jeff (LB), Auburn 1984–85 Jackson, Larron (G), Missouri 1975–76 Jackson, Lawrence (G), Presbyerian 1987–86 Jackson, Marlion (RB), Saginaw Valley St 2006 Jackson, Robert (LB), Texas A&M 1982 Jackson, Steven (RB), Oregon St 2013–14 Jackson, Tommy (DL), Auburn 2006 Jackson, Tyoka (DL), Penn State 1994 Jackson, Willie (WR), Florida 2007 James, John (P), Florida 2009 James, Robert (LB), Arizona State 2009–12 Jamison, Brandon (LB), West Georgia 2006 Jarrett, Grady (DT), Clemson 2015–18
Hinson, Billy (G), Florida .1986 Hinton, Chris (T), Northwestern .1990-93 Hodge, Floyd (WR), Utah .1982-84 Hollecek, John (LB), Illinois .2002 Holly, Bob (QB), Princeton .1984-85 Holmes, Lamar (T), Southern Miss .2012-14 Holmes, Rudy (DE), Drake .1974 Holt, Pierce (DL), Angelo St. .1993-95 Hope, Chris (S), Florida St .2012 Hooper, Austin (TE), Stanford .2016-19 Hoover, Houston (T), Jackson State .1988-92 Horn, Joe (WR), Itawamba (JC) .2007 House, Raymond (DE), Arkansas .2003 Houston, Chris (CB), Arkansas .2007-09 Houston, Harrison (WR), Florida .1994	Jarvis, Ray (WR), Norfolk St. 1971–72 Jasper, Ed (DT), Texas A&M 1999–03 Jefferson, Jason (DT), Wisconsin. 2008 Jefferson, Shawn (WR), Central Florida .2000–02 Jenke, Noel (LB), Minnesota .1972 Jenkins, Alfred (WR), Morris Brown .1975–83 Jenkins, Michael (WR), Ohio State .2004–10 Jennings, Adam (WR), Fresno State .2006–06 Jerry, Peria (DT), Mississippi .2009–13 Jervey, Travis (RB), The Citadel .2001–03 Johnson, Billy (WR), Widener .1966 Johnson, Darius (WR), SMU .2013 Johnson, Derrick (CB), Washington .2006 Johnson, D.J. (CB), Kentucky .1994–96

Johnson, Doug (QB), Florida .2000-03 Johnson, Ellis (DL), Florida .2002-03 Johnson, Eric (LB), Nebraska .2004 Johnson, Gartrell (RB), Colorado St. .2010 Johnson, Kenny (DB), Mississippi St. .1980-86 Johnson, Mike (OL), Alabama .2010-14 Johnson, Norm (K) UCLA .1991-94 Johnson, Randy (QB), Texas A&I .1966-70 Johnson, Rudy (RB), Nebraska .1966 Johnson, Thomas (DT), Middle Tenn. St. .2009	Koo, Younghoe (K), Georgia Southern 2015 Kozlowski, Brian (TE), Connecticut 1997–03 Kramer, Erik (QB), N Carolina St. 198 Kraynak, Rich (LB), Pittsburgh 198 Krepfle, Keith (TE), Iowa St. 198 Kuechenberg, Rudy (LB), Indiana 197 Kunz, George (T), Notre Dame 1969–7 Kupp, Jake (G), Washington 196 Kuykendall, Fulton (LB), UCLA 1975–8
Johnson, Tracy (RB), Clemson	Lake, Antwan (DE), West Virginia
Kadela, Dave (T), Virginia Tech	Lee, Bob (QB), Pacific .1973–74 Lee, Danzell (TE), Lamar .1988 Lee, Dwight (RB), Michigan St .1968 Lee, Ron (OL), Baylor .1983
Kay, Rick (LB), Colorado 1977 Kazee, Damontae (S), San Diego St. 2017-19 Kelly, Jeff (LB), Kansas State 1999-02 Kelly, Reggie (TE), Miss. State 1999-02, 2011	Lee, Saeed (CB), Alabama State. 2013 Leftwich, Byron (QB), Marshall 200 Lehr, Matt (G), Virginia Tech. 2005–06 Lelie, Ashley (WR), Hawaii 2006
Kelly, Todd (DE), Tennessee 1996 Kendrick, Vince (RB), Florida 1974–75	Lemmerman, Bruce (QB), San Fern. Val
Kenn, Mike (T), Michigan 1978–94 Kennedy, Lincoln (G/T), Washington 1993–95 Kerney, Patrick (DE), Virginia 1999–06	Lens, Greg (DT), Trinity Texas 1970–7 Levenick, Dave (LB), Wisconsin 1983–8 Levitre, Andy (G), Oregon State 2015-18
Keyes, Josh (LB), Boston College 2016 Kiewel, Jeff (G), Arizona 1985–87	Lewis, John (WR), Oklahoma St
Kinchen, Todd (WR), Louisiana State	Lewis, Trey (NT), Washburn .2007-10 Linden, Errol (T), Houston .1966-66 Lindetton, Chris (C), Roston College .2007-10
King, Akeem (CB), San Jose St. 2015-16 King, Austin (C), Northwestern 2004-06 Kirouac, Lou (G/K), Boston College. 1966-67	Lindstrom, Chris (G), Boston College
Kittner, Kurt (QB), Illinois	Logan, Ernie (DE), East Carolina
Knight, Leander (CB), Montclair St. .1988 Knutson, Matt (OL), North Dakota .2003 Koenen, Michael (P), W. Washington .2005–10	Long, Bob (WR), Wichita State .1968 Long, Jake (T), Michigan .2018 Lothridge, Billy (P/S), Georgia Tech .1966-7
Koeper, Rich (T), Oregon State .1966 Komlo, Jeff (QB), Delaware .1982 Konz, Peter (C/G), Wisconsin .2012-14	Loveall, Calvin (CB), Idaho

Luckhurst, Mick (K), California1981–87	McCrary, Fred (FB), Mississippi St2004–06
Lyles, Robert (LB), TCU1990–91	McCrary, Greg (TE), Clark1975–77
Lyons, Mitch (TE), Michigan State 1993–96	McDaniels, Pellom (DE), Oregon State 1999–00
	McDermott, Gary (RB), Tulsa1969
	McDonald, Tommy (WR), Oklahoma
M 1 1 1 (OD) N 11 1	McFadden, Leon (CB), San Diego St
Mabin, Jordan (CB), Northwestern2014	McFadden, Paul (K), Youngstown State1989
Mabra, Ron (DB), Howard1975–76	McGary, Kaleb (T), Washington2019
Mack, Alex (C), California	McGee, Molly (RB), Rhode Island1974
Mack, Red (WR), Notre Dame1966	McGill, Lenny (CB), Arizona State
Magee, Terrence (RB), LSU	
Mahelona, Jesse (DT), Tennessee	McGrew, Reggie (DT), Florida
Malancon, Rydell (LB), Louisiana State1984	McInnis, Hugh (TE), So Mississippi1966
Mallard, Josh (DE), Georgia	McIntyre, Corey (FB), West Virginia
Mallory, John (S), West Virginia1967	McIntyre, Secedrick (RB), Auburn1977
Malone, Art (RB), Arizona State1970–74	McKinley, Takk (DE), UCLA2017-19
Mankins, Jim (RB), Florida State	McKinnely, Phil (T), UCLA
Manley, PhillipKeith (G), Toledo2012	McKissic, J.D. (WR), Arkansas St2016
	McKyer, Tim (CB), Tex-Arlington1991-92, '96
Manning, Rosie (T), NE Oklahoma1972–75	McMillon, Steve (CB) Wyoming1989
Maponga, Stansly (DE), TCU2013-14	McNeil, Lukayus (OL), Louisville2019
Marchlewski, Frank (C), Minnesota1966–68	McQuilken, Kim (QB), Lehigh
Marshall, Randy (DE), Linfield	Means, Steven (DE), Buffalo
Marshall, Rich (DT), Stephen F Austin1966	Meier, Carson (TE), Oklahoma
Marshall, Whit (LB), Georgia	Meier, Kerry (WR), Kansas
Martin, Billy (TE), Georgia Tech1966-67	Merrow, Jeff (DE), West Virginia
Martin, Charles (NT), Livingston1988	· · · · · · · · · · · · · · · · · · ·
Martin, Tony (WR), Mesa1998, 2001	Metcalf, Eric (WR/RB), Texas
Martino, Freddie (WR), North Greenville	Meyers, Eddie (RB), Navy
Marx, Greg (DT), Notre Dame	Mialik, Larry (TE), Wisconsin
Massaquoi, Jonathan (DE), Troy 2012-14	Miano, Rich (S), Hawaii
Mathis, Kevin (CB), Texas A&M-Comm02-04, 06	Middleton, Ron (TE), Auburn
Mathis, Terance (WR), New Mexico1994-01	Mike–Mayer, Nick (K), Temple1973–77
Matlock, John (C), Miami1970-71	Mikeska, Russ (TE), Texas A&M
Matthews, Al (TE), Vanderbilt	Millen, Hugh (QB), Washington1988–90
Matthews, Aubrey (WR), Delta State1986–88	Miller, Brandon (DE), Georgia
Matthews, Clay (LB), Southern Cal1994–96	Miller, Brett (T), Iowa
Matthews, Cliff (DE), South Carolina 2011-14,16	Miller, Chris (QB), Oregon
Matthews, Henry (RB), Michigan St1973	Miller, Jim (QB), Michigan State1997
Matthews, Jake (T), Texas A&M2014-19	Miller, Jim (G) Iowa
Maurer, Andy (G), Oregon	Miller, Jordan (CB), Washington
Maxie, Brett (S), Texas Southern1994	Miller, Junior (TE), Nebraska1980–83
Mayberry, James (RB), Colorado1979–81	Miller, Kyle (TE), Mount Union2014
Mazzetti, Tim (K), Pennsylvania	Miller, Nate (OL), Louisiana State 1995–97
Mbu, Joey (DT), Houston2015	Milling, James (WR), Maryland
McBride, Tod (CB), UCLA	Mills, Shawn (WR), Southern Miss2001
McBurrows, Gerald (S), Kansas	Milloy, Lawyer (S), Washington2006-08
McCadam, Kevin (S), Virginia Tech2002–05	Milner, Martrez (TE), Georgia 2007-08
McCarthy, Brendan (RB), Boston Col	Mims, David (WR), Baylor1993–94
McCartney, Ron (LB), Tennessee	Mitchell, Barry (DE), Idaho
McCauley, Tom (S/WR), Wisconsin1969–71	Mitchell, Brian (CB), BYU1991–92
McClain, Dewey (LB), E Central Univ	Mitchell, Charles (S), MIssissippi St2012
McClain, Terrell (DE), South Florida2018	Mitchell, Ken (LB), UNLV1973-74
McClain, Robert (CB), Connecticut	Mitchell, Jim (TE), Prairie View
McClure, Todd (C), LSU	Mitchell, Leonard (T), Houston
McCord, Quentin (WR), Kentucky	Mitchell, Roland (CB), Texas Tech
McCown, Luke (QB), Louisiana Tech	Moeaki, Tony (TE), Iowa2015
	Mohr, Chris (P), Alabama2001–04

Monroe, Rod (TE), Cincinnati1998–99	
Montgomery, Alton (S), Houston	Pahukoa, Jeff (G/T), Washington1995–96
Montgomery, Marv (T), USC1978	Palmer, Dick (LB), Kentucky
Moore, Michael (G), Troy State	Palmer, Michael (TE), Clemson
Moore, Robert (S), Northwestern St1986–89	Pascoe, Bear (TE), Fresno St
Moore, Ron (DT), Northwest. Okla. St2001	
Moore, Tom (RB), Vanderbilt1967	Pasztor, Austin (T), Virginia
Moore, William (S), Missouri 2009-15	Paterra, Greg (RB), Slippery Rock
Moorehead, Kindal (DT), Alabama2008	Pathon, Jerome (WR), Washington2005
Morgan, Dwayne (OL), Clemson	Patton, Ricky (RB), Jackson St
Moriarty, Tom (S), Bowling Green	Paulk, Jeff (FB), Arizona St1999
Moroski, Mike (QB), Cal-Davis	Paulsen, Logan (TE), UCLA
Morris, Larry (LB), Georgia Tech1966	Pearson, Dennis (WR), San Diego St 1978–79
Morton, Christian (CB), Illinois2004–05	Peelle, Justin (TE), Oregon
Motta, Zeke (S), Notre Dame2013	Pellegrini, Joe (C), Harvard
Mraz, Mark (DE), Utah State	Pegram, Erric (RB), N Tex St
Mughelli, Ovie (FB), Wake Forest	Pennington, Terrance (OT), New Mexico 2007
	Pennywell, Robert (LB), Grambling 1977–80
Musser, Neal (LB), NC State	Peprah, Charlie (S), Alabama2009
	Perkins, Joshua (TE), Washington2016
	Perko, Mike (DT), Utah St
Nagle, Browning (QB), Louisville1995–96	Person, Mike (G), Montana St2015-16
Neal, Keanu (S), Florida2016-19	Peters, Corey (DT), Kentucky2010-14
Neal, Ryan (S), Southern Illinois	Peterson, Mike (LB), Florida
Neal, Louis (WR), Prairie View1973-74	Peterson, Todd (K), Georgia
Neasman, Sharrod (S), Florida Atlantic2016-19	Phillips, Anthony (CB), Tex. A&M Kingsv1994–96
Neil, Dallas (TE), Montana2000, 02	Phillips, Caroll (LB), Illinois
Newman, Keith (LB), North Carolina	Phillips, Jason (WR) Houston
Newton, Cam (S), Furman2005–06	Phillips, Ray (LB), North Carolina St
Nicholas, Stephen (LB), South Florida2007-13	Philyaw, Mareno (WR), Troy State
Nissley, Adam (TE), UCF	Pickens, Bruce (CB), Nebraska
Nobis, Tommy (LB), Texas	
Nofsinger, Terry (QB), Utah	Pilgrim, Evan (G/C), BYU
Norton, Jim (DT/DE), Washington	Pillers, Lawrence (DT), Alcorn State
Norwood, Jerious (RB), Mississippi	Pinner, Artose (RB), Kentucky
	Pittman, Bryan (LS), Washington
Norwood, Ralph (OT), LSU1989	Pitts, Mike (DE), Alabama1983–86
	Pleasant, Anthony (DE), Tennessee St
	Pleasant, Reggie (DB), Clemson1985
Odomes, Nate (CB), Wisconsin1996	Plummer, Tony (S), Pacific
Ogden, Ray (TE), Alabama	Poage, Ray (TE), Texas1971
Ogden, Ray (TE), Alabama	Poe, Dontari (DT), Memphis
Ojinnaka, Quinn (T), Syracuse2006-09	Poling, Quentin (LB), Ohio2019
Olatoye, Ayodeji (CB), North Caroina A&T 2016-17	Pollard, Marcus (TE), Bradley2008
Ollison, Qadree (RB), Pittsburgh2019	Polumbus, Tyler (T), Colorado2015
Oliver, Isaiah (CB), Colorado2018-19	Poole, Brian (CB), Florida
Oliver, Winslow (RB), New Mexico1999-00	Portilla, Jose (T), Arizona1998–99
Oluokun, Foyesade (LB), Yale2018-19	Powell, Brandon (WR), Florida2019
Omiyale, Frank (T), Tennessee Tech	Powell, Carlton (DT), Virginia Tech2011
OʻNeal, Matt (C), Oklahoma	Prater, Matt (K), Central Florida
Ortega, Ralph (LB), Florida	Preston, Roell (WR), Mississippi 1995–96
Ortiz, Ricky (FB), Oregon State	Price, Peerless (WR), Tennessee2003-04
Oswald, Paul (G), Kansas	Pridemore, Tom (S), West Virginia 1978–85
	Primus, James (RB), UCLA1988–89
Overstreet, Will (LB), Tennessee	Pringle, Mike (RB), Cal State–Fullerton1990
Owens, Chris (CB) San Jose State	Pritchard, Mike (WR), Colorado1992–93
Owens, Dan (DT), Southern California	Pritchett, Billy Ray (RB), W. Texas St1976–77
Oxendine, Ken (RB), Virginia Tech 1998–99	, ,

Pritchett, Stanley (FB), South Carolina 2004	Roberts, Andre (WR), Citadel2017
Pritchett, Wes (LB), Notre Dame1991	Roberts, Gary (G), Purdue1970
Profit, Joe (RB), NE Louisiana1971-73	Roberts, George (P), Virginia Tech1982
Provence, Andrew (DT), S Carolina	Roberts, Guy (LB), Maryland
Pruitt, Etric (S), Southern Miss	Robertson, Jamal (RB), Ohio Northern
Trutt, Earlo (o), oddirom wildo TTTTTTTTTTTTTTTTTTTTTTTTTTTTTTTTTTTT	Robertson, Travian (DT), South Carolina
	Robinson, Aldrick (WR), Southern Methodist
Quarterman, Kurt (OL), Louisville	Robinson, Bo (RB), W Texas St
	Robinson, Dunta (CB), South Carolina
	Robinson, Eugene (S), Colgate
	Robinson, Laurent (WR), Illinois State 2007-08
	Robison, Tommy (G), Texas A&M
Rackley, Derek (TE), Minnesota2000-05	Robinson, Travaris (S), Auburn
Rade, John (LB), Boise St1983–92	Robinson, Trevor (C), Notre Dame2016
Rader, Jason (TE), Marshall2008-09	Rodgers, Jacquizz (RB), Oregon St 2011-14
Radloff, Wayne (C), Georgia1986–89	Rogers, Doug (DE), Stanford
Rassas, Nick (S), Notre Dame	Rogers, Joe (WR), Texas Southern
Ray, Eddie (RB), LSU	
Ray, Terry (S), Oklahoma	Rogers, Sam (LB), Colorado2002–03
	Romberg, Brett (C), Miami (Fla.)
Reaves, Ken (CB), Norfolk St	Roques, Burnell (WR), Claremont1996
Reavis, C.J. (S), Marshall	Ross, Derek (CB), Ohio State
Rector, Ron (RB), Northwestern 1966–67	Ross, Kevin (CB), Temple
Redding, Reggie (T), Cal St. Ful1991	Rossum, Allen (PR/KR/CB), Notre Dame2002-06
Redman, Chris (QB), Louisville	Rozier, Mike (RB), Nebraska1990-91
Redmon, Anthony (G), Auburn	Rubin, Ahtyba (Iowa State), DT2017
Redmond, Rudy (CB), Pacific1969–71	Rubke, Karl (DT), USC
Reed, Brooks, (LB/DE), Arizona2015-18	Ruether, Mike (C), Texas
Reed, Frank (DB), Washington 1976-80	Rushing, Marion (LB), So Illinois1966–68
Reed, Oscar (RB), Colorado State1975	Russ, Carl (LB), Michigan
Reedy, Bernard (WR), Toledo2014	Russell, Twan (LB), Miami
Reese, Ike (LB), Michigan State2005-06	
Reid, Michael (LB), Wisconsin	Ryan, Matt (QB), Boston College
	Ryckman, Billy (WR), Louisiana Tech1977–79
Reese, Guy (DT), SMU	Ryczek, Paul (C), Virginia1974–79
Renfree, Sean (QB), Duke	
Renfroe, Gilbert (QB), Tenn St	
Replogle, Adam (G), Indiana2013-14	Sabatino, Bill (DT), Colorado
Reynolds, Craig (RB), Kutztown2019	Sadowski, Troy (TE), Georgia
Reynolds, Garrett (OT), North Carolina 2009-13	Saffer, Michael (OL), UCLA
Reynolds, LaRoy (LB), Virginia2016-17	
Richards, Bobby (DE), LSU1966-67	Salaam, Ephraim (T), San Diego St
Richards, Dave (G), UCLA1994-96	Sambrailo, Ty (T), Colorado St
Richards, Jordan (S), Stanford2018	Samuel, Asante (CB), UCF
Richardson, Al (LB), Georgia Tech	Sandeman, Bill (T), Pacific
Richardson, Jerry (CB/S), W Texas St	Sanders, Bob (LB), N Texas St
Richardson, Wally (QB), Penn St	Sanders, Deion (CB), Florida St
Riddick, Louis (S), Pittsburgh1992, '96	Sanders, Eric (T), Nevada-Reno
Ridlehuber, Preston (RB), Georgia	Sanders, James (S), Fresno State
	Sanders, Lewis (CB), Maryland 2007
Ridley, Calvin (WR), Alabama2018-2019	Sanders, Ricky (WR), SW Texas St 1994–95
Ridley, Stevan (RB), LSU2016	Santiago, O.J. (TE), Kent State
Riggle, Bob (S), Penn State	Sanu, Mohamed (WR), Rutgers2016-19
Riggs, Gerald (RB), Arizona St	Saubert, Eric (TE), Drake
Riley, Duke (LB), LSU	Sauer, Craig (LB), Minnesota
Riley, Karon (LB), Minnesota	Saxton, Brian (TE), Boston College
Rison, Andre (WR), Mich St1990–94	
Ritcher, Jim (G), North Carolina St1994–95	Scales, Charlie (RB), Indiana
Rivers, Ron (RB), Fresno State2000	Schmidt, Roy (G/T), Long Beach St1969

Schaub, Matt (QB), Virginia. 2004–06, 16-19 Schillinger, Shann (S), Montana 2010-12 Schneck, Mike (LS), Wisconsin 2007-09 Schofield, O'Brien (LB), Wisconsin 2015 Schonert, Turk (QB), Stanford 1986 Schraeder, Ryan (T), Valdosta St. 2013-18 Schreiber, Adam (C/G), Texas 1997-99 Schulters, Lance (S), Hofstra 2006 Schweitzer, Wes (G), San Jose St. 2016-19 Scott, Bryan (S), Penn State 2003-05 Scott, Dave (T), Kansas 1976-82 Scott, Freddie (WR), Penn State 1996 Scott, Jonathan (T), Texas 2014	Smith, Maurice (RB), North Car. A&T 2000-02 Smith, Mike (WR), Grambling .1980 Smith, Ralph (TE), Mississippi .1965 Smith, Reggie (WR), NC Central .1980-8 Smith, Ron (CB/WR), Wisconsin .1966-6 Smith, Royce (G), Georgia .1974-76 Smith, Tony (RB), Southern Miss .1992-94 Smith, Vinson (LB), E Carolina .1988 Snelling, Jason (RB), Virginia .2007-13 Snider, Malcolm (G), Stanford .1969-7 Snyder, Todd (WR), Ohio U .1970-72 Sobocinski, Phil (C), Wisconsin .1968 Soliai, Paul (DT) Utah .2014-18
Scott, Johathan (1), Texas	Solomon, Jesse (LB), Florida St
Seay, Virgil (WR), Troy St	Southward, Dezmen (S), Wisconsin2014-15
Senat, Deadrin (DT), South Florida2018-19	Spencer, Darryl (WR), Miami-Fla
Settle, John (RB), Appalachian	Spiller, Phil (S), Cal State–LA
Shabazz, Siddeeq (S), New Mexico State2003–04	Spiva, Andy (LB), Tennessee
Shaffer, Kevin (T), Tulsa	Spivey, Mike (CB), Colorado
Sharp, Dan (TE), Texas Christian	Spruill, Marquis (LB), Syracuse
Sharpe, Glenn (CB), Miami (Fla.)	Stamps, Sylvester (WR), Jackson St
Shay, Jerry (DT), Purdue	Stanback, Haskel (RB), Tennessee
Shears, Larry (CB), Lincoln, Mo	Stanciel, Jeff (RB), Miss Valley
Sheffield, Kendall (CB), Ohio State2019	Stanley, Montavious (DT), Louisville
Shelby, Derrick (DE), Utah	Starr, Tyler (LB), South Dakota
Shelley, Elbert (S), Arkansas State	Stecker, Aaron (RB), Western Illinois
Shembo, Prince (LB), Notre Dame	Steinfort, Fred (PK), Boston College1977–78
Sherlag, Bob (WR), Memphis St1966	Stepanovich, Alex (C), Ohio State
Shiner, Dick (QB), Maryland	Stewart, Matt (LB), Vanderbilt
Shivers, Wes (T), Mississippi St	Stewart, Steve (LB), Minnesota1978
Shockley, D.J. (QB), Georgia2006-08	Still, Bryan (WR), Virginia Tech
Shropshire, Darrell (DT), South Carolina2005-06	Stinson, Lemuel (CB), Texas Tech1993
Shuler, Mickey (TE), Penn St2015	Stocker, Luke (TE), Tennessee2019
Sidbury, Lawrence (DE), Richmond 2009-12	Stokes, Barry (T), Eastern Michigan 2005
Sidle, Jimmy (TE/RB), Auburn	Stone, Daren (S), Maine
Sieminski, Chuck (DT), Penn State1966-67	Stone, James (C), Tennessee
Silvestri, Carl (CB-S), Wisconsin	Strahan, Art (DT), Texas Southern1968
Simeta, Mike (DT), Kansas St1983	Strong, Ray (RB), Nevada/Las Vegas 1978-82
Simoneau, Mark (LB), Kansas St	Stupar, Nate (LB), Penn St2014-15
Simmons, Jerry (WR), Bethune-Cookman 1967-69	Stutz, Boone (TE/LS) Texas A&M 2006-07
Simon, Jim (G/T), Miami	Stryzinski, Dan (P), Indiana1995–00
Simms, Matt (QB), Tennessee	Styles, Lorenzo (LB), Ohio State
Sims, Joe (T), Nebraska1991	Suchy, Larry (CB), Mississippi College
Sloan, Steve (QB), Alabama1966-67	Sullivan, Jim (DE), Lincoln, MO
Small, Gerald (CB), San Jose St	Sullivan, Pat (QB), Auburn1972–75
Small, John (DT), Citadel1970–72	Sutter, Eddie (LB), Northwestern199
Smigelsky, Dave (P), Virginia Tech	Svitek, Will (OT), Stanford
Smith, Antone (RB), Florida State2010-14	Swayda, Shawn (DE), Arizona State1998–0
Smith, Brady (DE), Colorado St2000–05	Szczecko, Joe (DT), Northwestern
Smith, Chuck (DE), Tennessee	Szczerba, Andrew (TE), Boise State2013
Smith, Don (DE), Miami	
Smith, Ed (TE), no college	
Smith, Ito (RB), Southern Miss2018-19	Talbert, Don (T), Texas1966-68
Smith, Jacques (LB), Tennesse	Talley, Ben (LB), Tennessee1998
Smith, Jerome (RB), Syracuse	Talley, Darryl (LB), West Virginia
Smith, Keith (FB), San Jose State	Tamme, Jacob (TE), Kentucky2015-16

Tate, Rodney (RB), Texas	Upshaw, Courtney (DT), Alabama2016-17
Taylor, Jamar (CB), Boise State .2019 Taylor, Johnnie (LB), Hawaii .1984–86 Taylor, Malcom (DE), Tennessee St. .1989 Taylor, Terry (CB), Southern Illinois .1995 Taylor, Tony (LB), Georgia .2007 Tavecchio, Giorgio (K), California .2018 Teague, Matthew (DE), Prairie View. .1981 Ten Napel, Garth (LB), Texas A&M .1978 Thaxton, Galand (LB), Wyoming .1989 Therezie, Robenson (S), Auburn .2015-16 Thibodeaux, Keith (CB), N.W. Louisiana .1999 Thielemann, RC (G), Arkansas .1977-84	Van Note, Jeff (C), Kentucky 1969–86 Vaughan, Josh (RB), Richmond .2013 Vaughn, Darrick (CB/Ret), Southwest Tex. 2000–01 Vaughn, Khaleed (DE), Clemson .2004 Veal, Demetrin (DT) .2003 Vellano, Joe (DT), Maryland .2016-17 Verdin, Clarence (KR), SW Louisiana .1994 Vick, Michael (QB), Virginia Tech .2001–06 Vinson, Tony (RB), Towson State .1995 Vinyard, Kenny (K), Texas Tech .1970
Thierry, John (LB), Alcorn St. 2002 Thomas, Ahmad (LB), Oklahoma 2019 Thomas, Ben (DE), Auburn 1989 Thomas, Chuck (G), Oklahoma 1985 Thomas, George (WR), NevLas Vegas 1989-92 Thomas, Rodney (RB), Texas A&M 2001 Thomas, Sean (DB), TCU. 1985 Thompson, Michael (T), Tennessee St 2000-02	Wages, Harmon (RB), Florida. 1968–71,73 Wagoner, Danny (DB), Kansas .1985 Walker, Chuck (DT), Duke. .1972–75 Walker, Cleo (LB), Louisville .1971 Walker, Darnell (CB), Oklahoma .1993–96 Walker, Vance (DT), Georgia Tech .2009-12
Thompson, Woody (RB), Miami. .1975-77 Thornal, Kevin (WR), S. Methodist .1997 Tialavea, D.J. (TE), Utah State. .2015-16 Tilleman, Mike (DT), Montana .1973-76 Tinker, Gerald (WR), Kent State. .1974-75 Tippins, Ken (LB), MTSU .1990-95 Tobeck, Robbie (C), Washington St. .1993-99	Wallace, Anthony (RB), California. .1993 Walls, Darrin (CB), Notre Dame. .2011 Ward, Terron (RB), Oregon St. .2015-17 Warwick, Lonnie (LB), Tenn Tech .1973-74 Washington, Charles (S), Cameron .1992-94 Washington, Joe (RB), Oklahoma .1985 Washington, Joe (RB), Illinois St. .1973
Togiai, Jerry (DL), Kansas St. 2002 Toilolo, Levine (TE), Stanford 2013-17 Tolleson, Tommy (WR), Alabama. 1966 Tolliver, Billy Joe (QB), Texas Tech. 1991-93, '96-97 Toloumu, David (RB), Hawaii 1982 Toone, Tim (WR), Weber State. 2012 Torrence, Leigh (CB), Stanford. 2005	Washington, Ronnie (LB), NE Louisiana St. .1985 Waskiewicz, Jim (C), Wichita St. .1969 Watson, Ryan (DL), Appalchian St. .2002 Weary, Fred (CB), Florida .2002 Weatherford, Jim (S), Tennessee .1969 Weatherspoon, Sean (LB), Missori .2010-14, 16-17 Weatherley, Jim (C), None .1976
Traynham, Wade (K), Frederick .1966–67 Tripp, Jordan (LB), Montana .2017 Trubelood, Jeremy (T), Boston College .2013 Trufant, Desmond (CB), Washington .2013–19 Tuaolo, Esera (DT), Oregon State .1998 Tuggle, Jessie (LB), Valdosta State .1987–00 Tuioti-Mariner, Jacob (DE), UCLA .2018–19	Webster, Jason (CB), Texas A&M. .2004-06 Weems, Eric (WR), Bethune-Cookman. .2007-11;14-16 Weiner, Todd (T), Kansas St. .2002-08 West, Ed (TE), Auburn. .1997 Wetzel, John (OL), Boston College. .2019 Wheeler, Phillip (LB), Georgia Tech .2015-16 Wheelwright, Ernie (RB), So. Illinois. .1966-67
Tupou, Taniela (DT), Washington. 2017 Turnbull, Nick (DS), Florida International 2006 Turner, Jimmy (CB), UCLA. 1986–87 Turner, Michael (RB), Northern Illinois. 2008-12 Tutson, Tom (DB), SC State. 1983 Tuttle, Perry (WR), Clemson 1984 Tyner, Scott (P), Oklahoma State 1994	Whisenhunt, Ken (TE), Georgia Tech. 1985–88 White, Chris (DE), Southern. 2000 White, Dez (WR), Georgia Tech. 2004–05 White, Lyman (LB), LSU. 1981–82 White, Roddy (WR), UAB. 2005–15 White, William (S), Ohio State 1997–98 Whitfield, Bob (OT), Stanford. 1992–03
Tyrrell, Tim (RB), No. Illinois	Whitlow, Bob (C), Arizona .1966 Widell, Dave (G), Boston College .1998 Wilcox, J.J. (S), Georgia Southern .2019 Wile, Matt (P), Michigan .2016 Wiley, Chuck (DE), LSU .2000-01 Wilkerson, Ben (C), LSU .2007-08

Wilkes, Reggie (LB), Georgia Tech
Wilkins, Gary (TE), Georgia Tech1988–91
Wilkins, Marcus (LB), Texas
Williams, Brandon (CB), Michigan 2003
Williams, Brian (CB), North Carolina State 2009-10
Williams, Clay (T), Indiana1996
Williams, Demorrio (LB), Nebraska2004-07
Williams, Elijah (CB), Florida1998–01
Williams, Gene (G/T), Iowa State 1996-99
Williams, Jimmy (CB), Virginia Tech2006-07
Williams, Joel (LB), Wis/LaCrosse 1979-82, 86-89
Williams, Keith (RB), SW Missouri1986
Williams, Nick (WR), Connecticut2015-17
Williams, Richard (RB) Memphis St
Williams, Sam (DE), Michigan State1966-67
Williams, Thomas (DE), Wyoming1994
Williams, Travis (LB), Auburn
Williams, Tyrone (CB), Nebraska2003
Willig, Matt (T/G), Southern California 1996–97
Willis, Mitch (DT), SMU1988
Wilson, Brenard (S), Vanderbilt
Wilson, Jim (C), Georgia1967
Wilson, John Parker (QB), Alabama 2009-10
Wilson, Wade (QB), East Texas St
Wimberly, Marcus (S), Miami1997
Windauer, Bill (DT), Iowa1976
Wingo, Ronnie (RB), Arkansas2014
Winkler, Randy (G), Tarleton St1968
Wire, Coy (LB), Stanford
Woerner, Scott (S), Georgia1981
Wolski, Bill (RB), Notre Dame1966
Wood, Bo (DE), North Carolina1967
Woodberry, Dennis (CB), S. Arkansas
Worrilow, Paul (LB), Delaware
Wreh-Wilson, Blidi, Connecticut
Wright, James (TE), Texas Christian
Wright, John (WR), Illinois1968
Wright, Nate (S), San Diego St1969

RECENT MAJOR TRADES

Traded the 55th and 157th overall picks to the Baltimore Ravens in exchange for Hayden Hurst and the 134th overall pick in the 2020 NFL Draft.

Traded its 2010 second round pick to Kansas City IN EXCHANGE FOR TE Tony Gonzalez.

Traded the 45th and 79th overall picks to the Los Angeles Rams to move back into the first found and select Kaleb McGary at 31st. The Falcons also acquired the 203rd overall pick from the Rams. Traded the 117th and 186th overall picks to the Lions to select Kendall Sheffield with the 111th overall pick. Traded Mohamed Sanu to the New England Patriots in exchange for the 55th overall pick in the 2020 NFL Draft.

Traded WR Laurent Robinson, fifth round (160th overall) and sixth round (196th overall) picks to St. Louis IN EXCHANGE FOR its fifth round (138th overall) and sixth round (176th overall) picks

Traded the 31st, 95th, and 249th overall picks to Seattle to move up five spots to pick DE Takk McKinley at 26th. Traded the 63rd overall pick to the Buffalo Bills in exchange for the 75th, 149th, and 156th picks. With those picks Dimitroff selected Duke Riley, Damontae Kazee, and Brian Hill.

Traded seventh round pick to Denver IN EXCHANGE FOR CB Domonique Foxworth.

Traded the 50th overall pick for the Houston Texans 52nd and 195th overall picks in the 2016 NFL Draft to acquire LB Deion Jones (52nd overall) and G Wes Schweitzer (195th overall).

Traded QB Matt Schaub to Houston IN EXCHANGE FOR undisclosed draft picks from Texans.

Acquired guard Andy Levitre from the Tennessee Titans in exchange for a sixth round draft pick in 2016, and a future conditional draft pick.

Traded first round pick (15th overall) to Denver IN EXCHANGE FOR Broncos' first round pick (29th overall), third round pick (93rd overall) and 2007 seventh round pick. Falcons trade first round pick from Denver to New York Jets for DE John Abraham. Traded fourth round pick to Cleveland IN EXCHANGE FOR S Chris Crocker. Traded unconditional draft choice in 2007 and S Bryan Scott to New Orleans IN EXCHANGE FOR T Wayne Gandy.

Traded LB Akeem Dent to the Houston Texans IN EXCHANGE FOR QB T.J. Yates.

Traded second round pick (38th overall), third round pick (69th overall) and fourth round pick (125th overall) in 2004 to Indianapolis IN EXCHANGE FOR Indianapolis' first round pick (29th overall) and third round pick (90th overall) in 2004.

Traded its 2013 first round selection (30th overall), third round selection (92nd overall) and sixth round selection (198th overall) IN EXCHANGE FOR the St. Louis Rams 2013 first round pick (22nd overall) and a future seventh round pick. The Falcons selected CB Desmond Trufant from Washington

Traded sixth round pick (174th overall) to Miami IN EX-CHANGE FOR Miami's sixth round pick (186th overall) and seventh round pick (219th overall) in 2004.

Traded its 2012 seventh round selection (229th overall), IN EX-CHANGE FOR Philadelphia Eagles CB Asante Samuel. Traded T Michael Thompson to Seattle IN EXCHANGE FOR a conditional draft pick in 2004.

Traded its 2011 first round selection (27th overall), second round pick (59th overall), fourth round selection (124th overall) and 2012 first and fourth round picks IN EXCHANGE FOR the Cleveland Browns 2011 first round pick (sixth overall). The Falcons selected WR Julio Jones from Alabama.

Traded first-round pick (23rd overall) in 2003 to Buffalo IN EXCHANGE FOR WR Peerless Price.

Traded LB Mark Simoneau to Philadelphia IN EXCHANGE FOR Philadelphia's sixth-round pick (202nd overall, DB Waine Bacon) in 2003.

RECENT MAJOR TRADES

Traded conditional draft pick in 2004 to San Diego IN EXCHANGE FOR WR Trevor Gaylor.

Traded S Roger Harper to Dallas IN EXCHANGE FOR Dallas' fourth- (127th overall, CB Juran Bolden) and fifth-round (164th overall, DE Gary Bandy) picks.

Traded first-round pick (17th overall) to Oakland IN EX-CHANGE FOR Oakland's first-round (18th overall, RB T.J. Duckett) and fifth-round (158th overall, OB Kurt Kittner) picks.

Traded fifth-round pick in 1996 to Baltimore IN EXCHANGE FOR G Gene Williams

Traded third-round pick in 2003 to Houston IN EXCHANGE FOR Houston's fourth-round pick (116th overall, OL Martin Bibla) in 2002.

Traded first-round pick (10th overall) to Cleveland IN EX-CHANGE FOR WR Eric Metcalf and Cleveland first-round pick (26th overall, S Devin Bush).

Traded first- (fifth overall) and third-round picks in 2001, second-round pick in 2002 and WR Tim Dwight to San Diego IN EXCHANGE FOR San Diego's first round pick in 2001 (No. 1 overall, QB Michael Vick).

Traded first and third-round picks in 1994, and first-round pick in 1995 to Indianapolis IN EXCHANGE FOR QB Jeff George.

Traded seventh-round pick in 2001 to Tampa Bay IN EXCHANGE FOR QB Eric Zeier.

Traded second-round pick in 1994 and first-round pick in 1995 to Minnesota IN IN EXCHANGE FOR DE Chris Doleman and second-round pick (WR Bert Emmanuel).

Traded TE O.J. Santiago to Dallas IN EXCHANGE FOR Dallas' fourth-round pick in 2001 (102nd overall, LB Matt Stewart).

Traded WR Mike Pritchard and seventh-round pick to Denver IN EXCHANGE FOR Denver's first-round pick in 1995 (traded for Chris Doleman) and its third-round pick in 1994 (Alai Kalanuvalu).

Traded first-round pick in 2000 to Baltimore IN EXCHANGE FOR Baltimore's second-round pick in 1999 (42nd overall, TE Reggie Kelly).

Traded WR James Milling to Green Bay IN EXCHANGE FOR DE Lester Archambeau.

Traded first- (third overall) and third-round (63rd overall) picks in 1997 to Seattle IN EXCHANGE FOR Seattle's first- (11th overall, CB Michael Booker), second (41st overall, RB Byron Hanspard), third- (70th overall, TE O.J. Santiago) and fourth-round (100th overall, LB Henri Crockett) picks.

Traded DT Tony Casillas to Dallas IN EXCHANGE FOR Dallas' second- (DE Chuck Smith) and eighth-round (TE Reggie Dwight) picks.

Traded fifth-round pick (140th overall) in 1997, which was obtained from Oakland for Lincoln Kennedy, to Washington IN EXCHANGE FOR Washington's sixth- (180th overall, C Calvin Collins) and seventh-round (222nd overall, S Chris Bayne) picks.

Traded QB Brett Favre to Green Bay IN EXCHANGE FOR Green Bay's first-round pick in 1992 (17th overall, RB Tony Smith).

Traded fourth- (98th overall) and sixth-round (165th overall) picks to Houston IN EXCHANGE FOR QB Chris Chandler.

Traded third-round pick to Miami IN EXCHANGE FOR CB $\operatorname{\mathsf{Tim}}\nolimits$ McKyer.

Traded first- and fourth-round picks to Indianapolis IN EX-CHANGE FOR WR Andre Rison, T Chris Hinton, and India-

RECENT MAJOR TRADES

napolis' first- (WR Mike Pritchard) and fifth-round (T Reggie Redding) picks in 1991.

Traded second-, fourth- and 10th-round picks to Cincinnati IN EXCHANGE FOR Cincinnati's first-round pick (27th overall, WR Shawn Collins).

Traded RB Gerald Riggs to Washington IN EXCHANGE FOR Washington's first-round pick (20th overall, RB Steve Broussard) in 1990 and its second-round pick (T Ralph Norwood) in 1989.

Traded second-round pick (33rd overall) in 1985 and second-round pick (30th overall) in 1986 to Washington IN EXCHANGE FOR Washington's first-round pick (17th overall, T Bill Fralic) in 1986 and its second-round pick (45th overall) in 1985.

Traded first- and third-round picks in 1985 to Minnesota IN EXCHANGE FOR Minnesota's first-round pick (second overall, T Bill Fralic) in 1985.

Traded T George Kunz and first-round pick (third overall) in 1975 to Baltimore IN EXCHANGE FOR Baltimore's first- (Steve Bartkowski) and sixth-round (Fulton Kuykendall) picks in 1975.

Traded first-round pick (17th overall) and QB Bob Berry to Minnesota IN EXCHANGE FOR QB Bob Lee and LB Lonnie Warwick.

Traded first-round pick to Houston IN EXCHANGE FOR DT Mike Tilleman.

Traded LB Malcolm Snider to Green Bay IN EXCHANGE FOR RB Dave Hampton.

Traded first-round pick (third overall) to San Francisco IN EXCHANGE FOR WR Bernie Casey, T Jim Wilson and DE Jim Norton.

ALL-PRO PLAYERS

Tony Casillas, DT (AP, 2nd team) Bill Fralic, G (AP, 2nd team) Tommy Nobis, LB (AP, 1st team) Claude Humphrey, DE (NEA, 1st team) Andre Rison, WR (AP, 1st team) Claude Humphrey, DE (AP, Pro Football Weekly, Football Mike Kenn, T (AP, 1st team) Andre Rison, WR (AP, 2nd team) News, NEA, Football Digest, PFWA, 1st teams) Deion Sanders, CB (AP, 2nd team) Jessie Tuggle, LB (SI) Claude Humphrey, DE (AP, Pro Football Weekly, PFWA, Foot-Deion Sanders, CB (AP. 1st team, returner, AP, 2nd team, CB) ball News, Computer Kickoff, 1st teams) Nick Mick-Mayer, K Andre Rison, WR (AP, 2nd team) (Pro Football 1972 Weekly, 1st team) Mike Tilleman, DT (National Star News Service, 1st team) Deion Sanders, CB (AP, 1st team, CB) Chris Hinton, T (AP 1st team) Andre Rison, WR (AP, 2nd team) Norm Johnson, K Claude Humphrey, DE (NEA, 1st team) Rolland Lawrence, DB (AP. 2nd team) (AP, PFWA, 1st teams) Terance Mathis, WR (AP, 2nd team) Mike Kenn, OT (AP, PFWA, NEA, 1st teams) Morten Andersen, K (AP, 1st team) Alfred Jenkins, WR (AP, PFWA, 1st teams) Jamal Anderson, RB (AP, 1st team; Pro Football Weekly, 1st R.C. Thielemann, OG (AP, CPFNW, 1st team) Mike Kenn, OT team), Jessie Tuggle, LB (AP, 2nd team), Ray Buchanan, CB (CPFNW, 1st team; AP, NEA, 2nd team) William Andrews, RB (AP, 2nd team) (AP, 2nd team) Jeff Van Note, C (AP, 2nd team), Joel Williams, LB (AP, 2nd team) Darrick Vaughn, CB/KR (AP, 2nd team; College & Pro Football Weekly, 2nd team) William Andrews, RB (NEA, TSN, Football Digest 1st teams; CPFNW, 2nd team) Billy Johnson, PR (Pro Football Weekly, TSN, CPFNW, PFWA, Football Digest 1st teams; AP 2nd team) Keith Brooking, LB (College & Pro Football Weekly, 1st team; Mike Kenn, T (Pro Football Weekly, 1st team; AP, CPFNW, Football Digest, 1st team: AP, 2nd team) 2nd teams) Keith Brooking, LB (College & Pro Football Weekly, 2nd team; Bill Fralic, G (AP, NEA, Pro Football Weekly, Sporting Football Digest, 1st team; AP, 2nd team) Alge Crumpler, TE News, 1st team) (Football Digest, 2nd team), Patrick Kerney (College & Pro Football Weekly, Football Digest, Associated Press, 2nd team) Bill Fralic, G (AP, NEA, PFWA, Sporting News, 1st team) Sylvester Stamps, KR (Sporting News) Rod Coleman, DT (Pro Football Weekly, 1st team; PFWA, 1st team; AP, 2nd team) Bill Fralic, G (Coll. & Pro FB Newsweekly, 1st team; AP, 2nd team) Scott Case, CB (AP, 2nd team) Michael Turner, RB (AP, 1st team; PFWA, 1st team; Sport-John Settle, RB (Sports Illustrated) ing News, 1st team) John Abraham, DE (PFWA, 1st team; AP, 2nd team)

ALL-PRO PLAYERS

Michael Turner, RB (AP, 1st team; PFWA, 1st team; Sporting News, 1st team) John Abraham, DE (PFWA, 1st team; AP, 2nd team)

team; Yahoo! Shutdown Corner's NFL All-Pro) Devonta Freeman, RB (AP, 2nd team), Patrick Dimarco, FB (AP, 2nd team; PFF 1st team), Ryan Schraeder, RT (PFF 1st team)

John Abraham, DE (AP, 1st team; Sporting News,1st team), Roddy White, WR (AP 1st team; Sporting News, 1st team; PFW/PFWA All-NFL team, NFL Alumni wide receiver of the year), Michael Turner, RB (AP, 2nd team), Ovie Mughelli, FB Matt Ryan, QB (AP, 1st team, AP MVP), Vic Beasley Jr., LB (AP, 1st team), Julio Jones, WR (AP, 1st team)

(AP, 2nd team), Eric Weems, ST (PFW/PFWA All-NFL team)

Alex Mack, C (AP, 2nd team, Sporting News - 1st team)

Tony Gonzalez, TE (AP, 1st team)

Julio Jones, WR (AP, 2nd team, PFWA - 1st team)

Julio Jones, WR (AP, 1st team; Sporting News, All-Pro; PFF 1st

Julio Jones, WR (AP, 2nd team, PFWA - 1st team) Grady Jarrett, DT (AP, 2nd team)

PRO BOWL SELECTIONS

	John James, P(3)	
Tommy Nobis, LB (1)	Claude Humphrey, DE (6) Rolland Lawrence, DB (1)	Bill Fralic, G
Tommy Nobis, LB(2)	No Selections	
Tommy Nobis, LB (3)	Jeff Van Note, C (3)	Bill Fralic, G(4) (All NFL Team of 80's) Bill Fralic (2nd team)
Jim Butler, RB (1) Bob Berry, QB (1) Greg Brezina, LB (1) Bob Etter, K (1) George Kunz, OT (1) Jim Mitchell, TE (1) Ken Reaves, DB (1)	Mike Kenn, OT (1) Steve Bartkowski, QB (1) Jeff Van Note, C (4) Alfred Jenkins, WR (1) William Andrews, RB (1) Junior Miller, TE (1)	Andre Rison, WR
Claude Humphrey, DE	Mike Kenn, OT (2) Steve Bartkowski, QB. (2) Jeff Van Note, C (5) Alfred Jenkins, WR (2) William Andrews, RB (2) Junior Miller, TE (2) R.C. Thielemann, OG (1)	Andre Rison, WR
George Kunz, OT (3) Tommy Nobis, LB (5) Jim Mitchell, TE (2) Claude Humphrey, DE (3)	Mike Kenn, OT	Andre Rison, WR
John Zook, DE	William Andrews, RB (4) Billy Johnson, PR (1) Mike Kenn, T (4) R.C. Thielemann, OG (3)	Jessie Tuggle, LB
Jeff Van Note, C (1) Claude Humphrey, DE (5) George Kunz (5)	Mike Kenn, T	Jessie Tuggle, LB (3) Elbert Shelley, ST (4) Morten Andersen, K (7) Chris Doleman, DE (7) Craig Heyward, RB (1)
Jeff Van Note, C	Bill Fralic, G(1) Gerald Riggs, RB(2)	No Selections
John James, P (2)	Bill Fralic, G	LB Jessie Tuggle

PRO BOWL SELECTIONS

LB Jessie Tuggle (5) S Eugene Robinson (3) CB Ray Buchanan (1) RB Jamal Anderson (1) QB Chris Chandler (2)	QB Michael Vick (3) TE Alge Crumpler (4) CB DeAngelo Hall (2)	QB Matt Ryan(3) WR Julio Jones(2) KR/PR Devin Hester(4)
OT Bob Whitfield(1)	CB DEAligelo Hall(2)	
No Selections	RB Michael Turner(1) WR Roddy White(1)	WR Julio Jones (3) RB Devonta Freeman (1) CB Desmond Trufant (1) FB Patrick DiMarco (1)
No Selections	WR Roddy White(2)	
LB Keith Brooking (1)	DE John Abraham	WR Julio Jones
LB Keith Brooking (2) QB Michael Vick (1)	TE Tony Gonzalez	K Matt Bryant(1) C Alex Mack(4)
LB Keith Brooking (3) TE Alge Crumpler (1)	RB Michael Turner	WR Julio Jones (5) C Alex Mack (5) LB Deion Jones (1) S Keanu Neal (1)
LB Keith Brooking	TE Tony Gonzalez (12) WR Roddy White	WR Julio Jones
QB Michael Vick(2)	S Thomas DeCoud	T Jake Matthews (1)
LB Keith Brooking	S William Moore (1) QB Matt Ryan (2)	WR Julio Jones (7) TE Austin Hooper (2) DT Grady Jarrett (1)
CB DeAngelo Hall(1)	TE Tony Gonzalez(14)	

NFC PLAYERS OF THE WEEK

	OFFENSIVE	DEFENSIVE	SPECIAL TEAMS
1984	RB GERALD RIGGS (WEEK 1) WR ALFRED JACKSON (WEEK 14)		_
1985			
1986	QB DAVID ARCHER (WEEK 3) RB GERALD RIGGS (WEEK 6)		
1988			
1990	QB CHRIS MILLER (WEEK 5)	S SCOTT CASE (WEEK 16)	
1991			
1992	S SCOTT CASE (WEEK 11)		
1993			LB DARION CONNER (WEEK 7)
1994	WR ANDRE RISON (WEEK 2)	S KEVIN ROSS (WEEK 10)	
1995			K MORTEN ANDERSEN (WEEK 3) K MORTEN ANDERSEN (WEEK 15) K MORTEN ANDERSEN (WEEK 17)
1996	RB JAMAL ANDERSON (WEEK 10)		
1997		DE CHUCK SMITH (WEEK 7) DT TRAVIS HALL (WEEK 14)	KR BYRON HANSPARD (WEEK 15)
1998	QB CHRIS CHANDLER (WEEK 6) RB JAMAL ANDERSON (WEEK 9)	DE CHUCK SMITH (WEEK 10) CB RAY BUCHANAN (WEEK 11)	KR TIM DWIGHT (WEEK 5)
2000			PR TIM DWIGHT (WEEK 17)
2001	RB JAMAL ANDERSON (WEEK 2)	LB KEITH BROOKING (WEEK 6)	K MORTEN ANDERSEN (WEEK 1)
2002	QB MICHAEL VICK (WEEK 13)	DE PATRICK KERNEY (WEEK 9) LB KEITH BROOKING (WEEK 11) DE BRADY SMITH (WEEK 12)	K JAY FEELY (WEEK 7)
2003	RB WARRICK DUNN (WEEK 10)		
2004	QB MICHAEL VICK (WEEK 2) QB MICHAEL VICK (WEEK 8) TE ALGE CRUMPLER (WEEK 12)		KR ALLEN ROSSUM (NFC DIVISIONAL PLAYOFFS)
2005		DT ROD COLEMAN (WEEK 3)	

NFC PLAYERS OF THE WEEK

	OFFENSIVE	DEFENSIVE	SPECIAL TEAMS
2006	TE ALGE CRUMPLER (WEEK 7) QB MICHAEL VICK (WEEK 8)	DE JOHN ABRAHAM (WEEK 1) S LAWYER MILLOY (WEEK 13)	K MORTEN ANDERSEN (WEEK 4)
2007			K MORTEN ANDERSEN (WEEK 10)
2008	RB MICHAEL TURNER (WEEK 1) RB MICHAEL TURNER (WEEK 3) QB MATT RYAN (WEEK 9) RB MICHAEL TURNER (WEEK 17)		WR HARRY DOUGLAS (WEEK 12)
2009			
2010	RB JASON SNELLING (WEEK 2) WR RODDY WHITE (WEEK 7)	CB BRENT GRIMES (WEEK 15)	K MATT BRYANT (WEEK 4) K MATT BRYANT (WEEK 12) WR ERIC WEEMS (WEEK 13)
2011	QB MATT RYAN (WEEK 14) WR RODDY WHITE (WEEK 7)	DE JOHN ABRAHAM (WEEK 15) LB CURTIS LOFTON (WEEK 17)	
2012	QB MATT RYAN (WEEK 16)	S WILLIAM MOORE (WEEK 13)	
2013	QB MATT RYAN (WEEK 7)		
2014	QB MATT RYAN (WEEK 1) QB MATT RYAN (WEEK 3)		K MATT BRYANT (WEEK 1) WR DEVIN HESTER (WEEK 3) P MATT BOSHER (WEEK 16)
2015			
2016	WR JULIO JONES (WEEK 4) QB MATT RYAN (WEEK 9) RB DEVONTA FREEMAN (WEEK 15) QB MATT RYAN (WEEK 17)	OLB VIC BEASLEY JR. (WEEK 14)	K MATT BRYANT (WEEK 16)
2017	WR JULIO JONES (WEEK 12)	CB DESMOND TRUFANT (WEEK 2) DE ADRIAN CLAYBORN (WEEK 10) LB DEION JONES (WEEK 14)	K MATT BRYANT (WEEK 17)
2018		DT GRADY JARRETT. (WEEK 15)	K GIORGIO TAVECCHIO (WEEK 7)
2019			K YOUNGHOE KOO (WEEK 10) RB KENJON BARNER (WEEK 11) K YOUNGHOE KOO (WEEK 14)

NFC PLAYERS OF THE MONTH

	OFFENSIVE	DEFENSIVE	SPECIAL TEAMS	
1986	QB DAVID ARCHER (SEPT.)			
1988		CB SCOTT CASE (NOV.)		
1990	WR ANDRE RISON (OCT.)			
1991		LB JESSIE TUGGLE (DEC.)		
1993		CB DEION SANDERS (NOV.)		
1995			K MORTEN ANDERSEN (SEPT.) K MORTEN ANDERSEN (DEC.)	
1997			KR BYRON HANSPARD (DEC.)	
1998	RB JAMAL ANDERSON (NOV.) QB CHRIS CHANDLER (DEC.)			
2002				JAY FEELY (OCT.)
2004		DE PATRICK KERNEY (SEPT.)		
2005		DT ROD COLEMAN (OCT.)		
2008	QB MATT RYAN (OCT.)			
2010	WR RODDY WHITE (OCT.) QB MATT RYAN (NOV.)		KR ERIC WEEMS (DEC.)	
2011	WR JULIO JONES (R) DEC/JAN)			
2012				
2012	QB MATT RYAN (SEPT.)			
2012	QB MATT RYAN (SEPT.) WR JULIO JONES (SEPT.) RB DEVONTA FREEMAN (OCT.)			

	Younghoe Koo 2019	Christian Blake2019
Fred Steinfort	Tommy McDonald 1967 Kenny Vinyard	Steve Sloan .1966–67 Terry Nofsinger .1967 June Jones .1977–79 Jeff Komlo .1982
Clarence Verdin	Matt Schaub 2004–06 Chris Redman 2007-11 Matt Schaub 2016-19	Turk Schonert 1986 Erik Kramer 1987 Bob Gagliano 1993 Wally Richardson 1999 Ty Detmer 2004–05
Bob Etter	Larry Fortner	Eric Weems2007-11,14-16 Justin Hardy2017-19
Scott Bentley	Ryan Allen	Gail Cogdill 1969-70 Mike Moroski 1979-84 Jim Miller 1997 Eugene Baker 1999 Kuth Kithana 1903-02
Tim Mazzetti	Leo Hart	Kurt Kittner 2002–03 Kevin Cone 2012-13 Nick Williams 2015-17 Devin Gray 2018 Brandon Powell 2019
Jay Feely 2001–04 Byron Leftwich 2007 John Parker Wilson 2009-11 Dominique Davis 2012-13 Giorgio Tavecchio 2018	Randy Johnson .1966-70 Dick Shiner .1971-73 Kim McQuilken .1974-77 Kerwin Bell .1988 Billy Joe Tolliver .1996-97 Doug Johnson .2000-03 Troy Bergeron .2009 Julio Jones .2011-19	Scott Hunter 1976–78 Reggie Smith 1980–81 David Archer 1984–87 Justin Hardy 2015-16 Christian Blake 2018
Harmon Wages	Nick Mike–Mayer 1973–77 George Roberts 1982 Chris Miller 1987–92 Chris Chandler 1997–01 Michael Jenkins 2004–10	Bob Berry .1968-72 Scott Fulhage .1989-92 Steve DeBerg .1998 Kevin Youngblood .2006 Tim Toone .2012 Devin Hester .2014-15
John James 1972–81 Ali Haji-Sheikh 1986 Steve Hauschka 2009 Shayne Graham 2015 Matt Wile 2016	Kevin Cone 2011 Luke McCown 2012 Sean Renfree 2013-15 Mohamed Sanu 2016-19	Marvin Hall
Kurt Benkert 2018-19 Wade Trayman 1966-67 Pat Sullivan 1972-75 Hugh Millen 1988-90 Perry Klein 1994-95 Browning Nagle 1996 Town Consider 1900 1000 20000	Billy Joe Tolliver 1991 93 Browning Nagle 1995 Tony Graziani 1997-98 Danny Kanell 1999-2000 Chris Mohr 2001-04 Joey Harrington 2007 Darius Johnson 2013	Mike Luckhurst 1981–87 Wade Wilson 1992 Jamin Elliott 2006-07 Freddie Martino 2014 Taylor Gabriel 2016-17 Calvin Ridley 2018-19
Tony Graziani 1999–20000 Michael Vick 2001–06	T.J. Yates	Mike Brunson1970

Bob Lee 1973–74	Dezmen Southward 2015	Ito Smith 2018-19
Corey Dixon 1994	Keanu Neal 2016-19	
Shawn Mills 2001		
Laurent Robinson 2007-08		Dille Lethelder 1000 71
Drew Davis 2012-14	1 ((0)	Billy Lothridge 1966–71
Aldrick Robinson 2016	Jeff Stanciel 1969	Mike Esposito1976–79
7.10.101.100.1100.111111111111111111111	Joe Profit 1971–73	James Britt1983–87
	Bobby Butler1981–92	Louis Riddick 1992
	Ronnie Bradford 1997–01	Anthony Phillips1994–96
Bob Riggle1966-67	Kevin Mathis2004, 2006	Darren Anderson1998
Tom McCauley 1969–71	Chris Houston2007-09	Winslow Oliver2000
Vince Kendrick1974-75	Dunta Robinson 2010-12	Brandon Williams2003
Earl Jones 1980-83	Robert Alford 2013-18	Sideeg Shabazz2004
Wendell Cason1986-87	Brian Hill 2019	Omare Lowe 2005–07
Evan Cooper1988		Erik Coleman
Brad Edwards 1994		Kelvin Hayden 2011
Michael Booker 1997–99		Charles Mitchell2012
Rodney Thomas2001	Jimmy Sidle1966	Saeed Lee
Allen Rossum2002-06	Nate Wright1969	Josh Wilson
Brent Grimes	Haskel Stanback 1974–79	Tevin Coleman
	David Toloumu1982	
Dwight Lowery2014	Joe Washington 1985	Isaiah Oliver 2019
Philip Adams	Larry Emery 1987	
Sharrod Neasman 2016-17	Mike Pringle 1990	
Isaiah Oliver	Brian Mitchell1992–93	Red Mack
Kendall Sheffield 2019	Terry Taylor 1995	Nick Rassas 1966-68
	Patrick Bates1996	Tom Hayes 1971–75
	Byron Hanspard1997–99	Tom Pridemore1978–85
Tom Moore 1967	Terry Cousin2000	Calvin Loveall1988
Lynn Cain	Conrad Hamilton2001	Vinnie Clark
•		
Jimmy Turner	Fred Weary2002	Brad Edwards1995–96
Deion Sanders 1989–93	Bryan Scott2003-05	Omar Brown1998–99
Eric Metcalf1995–96	Jimmy Williams2006-07	Cory Hall 2003–04
Elijah Williams 1998-00	Domonique Foxworth2008	Chris Cash2005
Darrien Gordon 2001	Tye Hill2009	Jason Webster2006
Juran Bolden 2002-03	Domonique Franks 2010-11, '13	Thomas Brown
DeAngelo Hall 2004-07	Chris Hope 2012	Jamaal Fudge
Christopher Owens2009-12	Devonta Freeman 2014-19	Gartrell Johnson2010
Desmond Trufant 2013-19		Robert McClain 2012-14
		Robenson Therezie 2015-16
	Alex Hawkins	Damontae Kazee2017-19
1000.00		
Lee Calland 1966–68	Mike Fitzgerald 1967	
John Mallory	Rick Eber1968	D 0 1 1007.00
Rolland Lawrence1973-80	Art Malone1970–74	Ray Ogden1967–68
Richard Williams1983	Larry Crowe1975	Mike Freeman1968–70
Sean Thomas 1985	Ray Strong1978-82	Willie Belton 1971–72
Dennis Woodberry 1986	Scott Case1984-94	Frank Reed
Brenard Wilson 1987	Devin Bush	Bret Clark 1968–88
Charles Dimry 1988-90	Marty Carter1999-01	Pat Chaffey 1991
Tim McKyer1991–92, '96	Elijah Williams 2001	Tony Smith1992–93
Alton Montgomery1993–95	Rodney Heath2002	Ron Davis
Lenny McGill 1997	Travaris Robinson2003	Lenny McGill1996
Gerald McBurrows 1999–03	Kevin McCadam 2002-04	Harold Green
Leigh Torrence2005	Chris Crocker	Ken Oxendine1999
Chevis Jackson 2008-09	Von Hutchins2008	Corey Hall
Jacquizz Rodgers 2011	William Moore2009-15	Warrick Dunn 2002–07
Asante Samuel 2012-13	Brian Hill	Thomas DeCoud
Zeke Motta	Terrence Magee	Javier Arenas
2010 10000	Terretion Wagee	34101 / 1011431 2014

Akeem King. 2015 Terron Ward. 2016-17 Justin Bethel 2018 Jordan Miller 2019	Willie Germany	Bradie Ewing 2012-13 Jerome Smith 2014 Brian Poole 2016-18 Chris Cooper 2019
Ron Rector .1966-67 Clarence Ellis .1972-74 Ron Mabra .1975-76 Joe Fishback .1992 Eric Dickerson .1993 Louis Riddick .1996 Randy Fuller .1998 Keion Carpenter .2002-04 Chris Cash .2006 Lewis Sanders .2007 Jamaal Fudge .2008 Brian Williams .2009-10	Rudy Johnson 1966 Preston Ridlehuber 1966 Charles Bryant 1969 Grady Cavness 1970 Ray Eastering 1972–79 Tim Tyrell 1984–86 Tracey Eaton 1991–93 Jamal Anderson 1994–01 Tod McBride 2003 Jerious Norwood 2006-10 Jacquizz Rodgers 2011-14 Jalen Collins 2015-16 Brian Hill 2018	Tony Plummer 1971–73 Reggie Pleasant 1985 Keith Williams 1986 Mike Pritchard 1991–93 William White 1997–98 Johndale Carty 1999–02 Jason Wright 2004 Antone Smith 2010-14 Leon McFadden 2017 Jamal Carter 2019
Darrin Walls 2011 Dominique Franks 2012 Sean Baker 2013-14 C.J. Goodwin 2016-17 Jordan Richards 2018 JJ Wilcox 2019	Johnathan Cyprien 2019 Larry Morris 1966 Jim Mankins 1967 Jim Butler 1968-71 Henry Matthews 1973 Ricky Patton 1978	Ken Reaves 1966–73 Rudy Holmes 1974 Bob Glazebrook 1978–83 Danny Wagoner 1985 Eric Bergeson 1990 Brian Mitchell 1991 Derrick Moore 1992 Kevin Ross 1994–95
Ernie Wheelwright .1966–67 Doug Goodwin .1968 Larry Shears .1971 Joe Washington .1973 Oscar Reed .1975 Ernie Jackson .1978 Scott Woerner .1981 Steve Haworth .1983–84	Anthony Anderson	Travis Jervey 2001–03 Jason Webster .2004–05 Lawyer Milloy .2006–08 Verron Haynes .2009 James Sanders .2011 Kemal Ishmael .2013–19
David Croudip 1985–88 Mike Rozier .1990–91 Terry Ray .1992 Lemuel Stinson .1993 Derrick Gardner .1999 Henry Jones .2002 Woody Dantzler .2003 Christian Morton .2004–05 Lance Schulters .2006 David Irons .2007-08 Aaron Stecker .2009	Winslow Oliver	Perry Lee Dunn 1966-68 Bill Bell 1971-72 Kenny Johnson 1980-86 Elbert Shelley 1987-96 Darrick Vaughn 2000-01 Tyrone Williams .2003 Aaron Beasley .2004 Derrick Johnson .2006 Glenn Sharpe .2008 Ricardo Allen 2014-19
Josh Vaughan 2013 Charles Godfrey 2014-15 Ayodeji Olatoye 2016-17 Ricky Ortiz 2018 Qadree Ollison 2019 Charlie Scales 1966 Bill Harris 1968 Dwight Lee 1968	Ray Brown 1971–78 Blane Gaison 1981–84 Robert Moore 1986–88 Steve Broussard 1990/92 David Mims 1993 Craig Heyward 1994–96 Ray Buchanan 1997–03 DeAndra Cobb 2005 Marlion Jackson 2006 Ovie Mughelli 2007-11	Joe Auer

Dashon Goldosn 2016 Taveze Calhoun 2018 Kenjon Barner 2019	Mike Herron 1975 John Gillam 1976 Gerald Riggs 1982–88 Jeff Donaldson 1991–93 Devin Bush 1995 Sean Boyd 1996	Larry Suchy
Billy Ray Pritchett 1976–77 James Mayberry 1979–81 Cliff Austin 1984–86 Roland Mitchell 1990 Bruce Pickens 1991–92 Eric Jack 1994 Siddeeq Shabazz 2003	Etric Pruitt .2004 Antuan Edwards .2005 Jamal Robertson .2006 Eric Brock .2008-09 Mike Cox .2011-12 Patrick DiMarco .2013-16	Charles Washington 1992–94 Stanley Pritchett 2004 Mike Schneck 2007-09 Jon Condo 2018
Cam Newton 2005-06 Daren Stone 2007 Shann Schillinger 2010-12 Steven Jackson 2013-14	Duke Riley	Rudy Redmond 1969–71 Brad Davis 1975 Mike Spivey 1982 Rick Badanjek 1987–88 Roger Harper 1993–95
Ron Smith1966–67 Paul Gibson1969–70 Ron Lamb1972 Bob Jones1975–76 George Franklin1978 Eddio Moures1983	Dave Hampton	Chris Bayne .1997–98 Chris Hudson .2001 Kevin McCadam .2002–05 Boone Stutz .2006 Gavin Tarquinio .2006 Josh Harris .2012–19
Eddie Meyers 1982 Brian Jordan 1989–91 Anthony Wallace 1993 Jeff Paulk 1999 Nick Turnbull 2006 Butchie Wallace 2006 Brandon Bishop 2014 Derrick Coleman 2017 Ryan Neal 2018 Keith Smith 2019	Jeremy Langford 2018 Jamar Taylor 2019 Bill Wolski 1966 Jerry Simmons 1967–69 Eddie Ray 1972–74 Bubba Bean 1976–80 Rodney Tate 1984 John Settle 1987–90	Angelo Coia 1966 Tom Bleick 1967 Olie Cordill 1968 Woody Thompson 1975–77 Gerald Small 1984 JRay Phillips 1986 Kenny Flowers 1987 Darryl Ford 1993 Marcus Wimberly 1997 Derek Rackley 2000–05
Brendon McCarthy 1968 Al Dodds 1973–74 Sonny Collins 1976 Secedrick McIntyre 1977 Virgil Seay 1984 Tony Baker 1986	Steve Broussard .1993 D.J. Johnson .1994–95 Bob Christian .1997–02 Fred McCrary .2004–06 Jason Snelling .2007-13 Vic Beasley Jr .2015-19	Glenn Glass1966 Floyd Hudlow1967–68 Jimmy Burson1968 Al Lavan1969–70 Al Matthews1983–85
Tim Gordon .1987–90 Erric Pegram .1991–92 Brett Maxie .1994 Eugene Robinson .1998–99 George Layne .2001 Kevin Dudley .2006	Carl Silvestri 1966 Dave Dunaway 1968 John Wright 1968 Gary McDermott 1969 Sonny Campbell 1970–71	James Primus 1988-89 Brian Saxton 1997 Dallas Neil .2000
Antoine Harris	Tom Moriarty 1970-71 Tom Moriarty 1977-79 Ken Whisenhunt 1985-88 Darnell Walker 1993-96 Gary Downs 1997-00 T.J. Duckett 2002-05 Robert James 2009 Jacques Smith 2014	Jerry Jones .1966 Greg Brezina .1968-69, 1971-79 Buddy Curry .1980-87 Ron George .1993-96 Eddie Sutter .1997 Lamont Green .1999 Corey Atkins .2000
Phil Spiller	Deion Jones	Artie Ulmer 2001–04 Edgerton Hartwell 2005–06

Frank Marchlewski 1966–68 Phil Sobocinski 1968 John Matlock 1970–71 Paul Ryczek 1974–79 Neal Musser 1981–83 Thomas Benson 1984–85	Eric Johnson 2004 John Abraham 2006-12 Paul Worrilow 2013-16 Bruce Carter 2018 Austin Larkin 2019
Doug Barnett 1987 Dwayne Gordon 1993–94 Jamal Fountaine 1997 Mark Simoneau 2000–02 Keith Newman 2003 John Leake 2005–06 Tony Taylor 2007 Mike Peterson 2009-12 Omar Gaither 2013 Prince Shembo 2014 Allen Bradford 2015 LaRoy Reynolds 2016-17 Jermaine Grace 2018	Joe Cerne. 1968 Dennis Havig 1972–75 Guy Roberts 1976 Ron McCartney 1977–79 Al Richardson 1980–85 Joe Costello 1996–88 Darion Conner 1990–93 Chris Doleman 1994–95 Keith Brooking 1998–08 Brooks Reed 2015 Sean Weatherspoon 2010-14,16 Jermaine Grace 2017 Steven Means 2018-19
Bob Sanders	Bill Jobko
Ruffin Hamliton .1997–99 Chris Draft .2000–04 Antoine Cash .2005 Artie Ulmer .2005 Brandon Jamison .2006 Stephen Nicholas .2007-13	Don Hansen 1969-75 Jim Weatherley 1976 Rick Kay 1977 Steve Stewart 1978 David Frye 1983-85 Jessie Tuggle 1987-00
Tyler Starr 2014 Nathan Stupar 2015 O'Brien Schofield 2016 A.J. Hawk 2016 Malliciah Goodman 2016 Foyesade Oluokun 2018-19	Jim Ferguson
Ralph Heck 1966–68 Roy Schmidt 1969 Jim Miller 1971–72 Ralph Ortega; 1975–78 Tony Daykin 1979–81 Dave Levenick 1983–84 Wayne Radloff 1986–88 Mike Ruether 1990–93 Nate Miller 1995–97 Whit Marshall 1999 Chris Bordano 2000 Antony Jordan 2000–01 John Thierry 2002	Noel Jenke 1972 Lonnie Warwick 1973–74 Carl Russ 1975 Robert Pennywell 1977–80 Paul Davis 1981–82 John Rade 1983–91 Lorenzo Styles 1995–96 Ben Talley 1998 John Holecek 2002 Sam Rogers 2003 Jamie Duncan 2004 Michael Boley 2005–98 Spencer Adkins 2009–11 Joplo Bartu 2013-15 De'Vondre Campbell 2016-19
	Phil Sobocinski 1968 John Matlock 1970–71 Paul Ryczek 1974–79 Neal Musser 1981–83 Thomas Benson 1984–85 Doug Barnett 1987 Dwayne Gordon 1993–94 Jamal Fountaine 1997 Mark Simoneau 2000–02 Keith Newman 2003 John Leake 2005–06 Tony Taylor 2007 Mike Peterson 2009-12 Omar Gaither 2013 Prince Shembo 2014 Allen Bradford 2015 LaRoy Reynolds 2016–17 Jermaine Grace 2018 Bob Sanders 1967 Grady Allen 1969–72 Fulton Kuykendall 1975–84 Joel Williams 1979–82, 1986–89 Robert Lyles 1990–91 Jesse Solomon 1992–93 Ruffin Hamliton 1997–99 Chris Draft 2000–04 Antoine Cash 2005 Srandon Jamison <

Tommy Nobis	Jack Kupp 1967 Steve Duich 1968 Bob Breitenstein 1969-70 Lynn Gotshalk 1972-76 Don Smith 1979-84 Lawrence Pillars 1985 Guy Bingham 1989-91 Roman Fortin 1993-97 Greg Bishop 1999 Matt O'Neal .2000 Kynan Forney .2001-07 Jeremy Trueblood .2013 Chris Chester .2015-16 Brandon Fusco .2018	R.C. Thielemann. 1977–84 Dennis Harrison 1986–87 John Hunter. 1990 Mel Agee 1992–95 Calvin Collins 1997–00 Wayne Gandy 2008 PhillipKeith Manley 2012 Gabe Carimi 2014 Mike Person 2015–16 Austin Pasztor 2019 Mike Lewis 1971–79
Gary Roberts 1970 John Bramlett .1971 Brent Adams 1975–78 Robert Jackson 1982 Brett Miller 1983–88 Keith Alex 1993 Dave Richards 1994–95 Todd McClure 1999–12 James Stone 2014-15	Jim Simon 1966–68 John Small .1970–72 Ted Fritsch .1973–75 Warren Bryant .1978–83 Chuck Thomas .1985 Billy Hinson .1986 Joe Sims .1991 Lincoln Kennedy .1993–94 Michael Thompson .2000–02	Dan Benish 1983–86 Houston Hoover 1988–92 Thomas Williams 1994 Gene Williams 1995–99 Ben Claxton 2005-06 Alex Stepanovich .2008 Harland Gunn 2012-14 Zane Beadles .2018
Jim Wilson 1967 Bo Wood 1967 Dick Enderle 1969–71 Nick Bebout 1973–75 Gregg Kindle 1976 Mike Zele 1979–83 Jeff Kiewel 1985–87 Evan Pilgram 1999–2000 Roberto Garza 2001–04 Justin Blalock 2007-14 Ben Garland 2015-18	Michael Saffer	Rich Marshall .1966 Bob Hughes .1967–69 Kenny Vineyard .1970 Ron Lee .1983 Mike Chapman .1984 Willard Goff .1985 Reggie Redding .1991 Bob Whitfield .1992–03 Frank Omiyale .2005–06 D'Anthony Batiste .2007 Jake Matthews .2014-19
Tom Harmon	Mark Mraz 1987 Paul Oswald 1988 Moe Gardner 1991–96 Adam Schreiber 1997–98 Wes Shivers 2000 Michael Moore 2003–04 David Patterson 2007 Ben Wilkerson 2007 Rob Bruggeman 2011 Adam Replogle 2013–14 Andy Levitre 2015–18	Joe Szczecko 1966-68 John Zook 1969-75 Steve George 1976 Marv Montgomery 1978 Mike Perko 1982 Dan Dufour 1983-84 Glen Howe 1985-86 Chris Hinton 1990 Bill Goldberg 1992-94 Scott Adams 1997 Travis Claridge 2000-03 Darrell Shropshire 2005-06
Pat McCoy. 2007-08 Jonathan Scott 2014 Sean Harlow 2017-19 Lou Kirouac 1966-67	Bobby Richards .1966-67 Dave Hettema .1970 Frank Gallagher .1973 Larry Bailey .1974 Larron Jackson .1975-76	Kurt Quarterman .2007 Kroy Biermann .2008-15 Wes Schweitzer .2017-19 Don Talbert .1966-68

Greg Lens 1970–71 Jim Bailey 1976–78 Matthew Teague 1981 Andrew Provence 1983–87 Oliver Barnett 1990–92 Mike Zandofsky 1994–96 Matt Knutson 2003 Wayne Gandy 2006–07 Sam Baker 2008–14 Bryce Harris 2015	George Kunz 1969–74 Jeff Merrow 1975–83 Roy Harris 1984–85 Tony Casillas 1986–90 Chris Hinton 1991–93 Irv Eatman 1994 Lincoln Kennedy 1995 Shane Dronett 1997–2002 Rod Coleman 2004–07 Simon Fraser 2008 Garrett Reynolds 2009–13 Jon Asamoah 2014	Carlton Dabney 1968 Cleo Walker 1971 Chuck Walker 1971–75 Jeff Yeates 1976–84 Bill Fralic 1985–91 Dave Widell 1998 Henry Taylor 2000 Ronald Flemons 2001 Ryan Watson 2002 Barry Stokes 2005
Errol Linden 1966–68 Randy Winkler 1968 David Cahill 1969 Phil McKinnely 1976–80	Jake Long. 2015 Jamil Douglas 2017 John Wetzel 2019	Renardo Foster2007 Mike Johnson2010-14 Ahtyba Rubin2017
Mike Simeta 1983 Gary Burley 1984 Leonard Mitchell 1987–88 Mitch Willis 1988 John Washington 1992 Ernie Logan 1993 Dunstan Anderson 1994 Ethan Brooks 1996 Dave Kadela 2001 Dwayne Morgan 2003 Steve Herndon 2004 Harvey Dahl 2007-10 Kirk Chambers 2011 Ryan Schraeder 2013-18 Matt Gono 2019	Guy Reese 1966 Jim Gia Garcia 1968 Mike Gann. 1985–93 Antone Davis 1997 Jose Portilla 1998–99 Chris Banks 2000–01 Kevin Shaffer 2002–05 Quinn Ojinnaka 2006-09 Lamar Holmes 2012-14 Tyler Polumbus 2015 Tom Compton 2016 Kaleb McGary 2019	Gary Barnes 1966-67 Bob Jones 1969 Todd Snyder 1970-72 Louis Neal 1973-74 Karl Farmer 1976-77 Bob Long 1980 Junior Miller 1980-83 Mike Landrum 1984 Andre Rison 1990-94 Tyrone Brown 1995-96 Tony Martin 1998 Chris Calloway 1999 Eugene Baker 2000 Willie Jackson 2002
Karl Rubke	Chuck Sieminski .1966-67 Bruce Bosley .1969 Rosie Manning .1972-75 Ron East .1976 Edgar Fields .1977-80 Doug Rodgers .1982 Rick Bryan .1984-92 Matt Willig .1997	Terrence Edwards .2003 Eric Beverly .2004–06 Courtney Anderson .2007 Marty Booker .2009 Kerry Meier .2010–12 Levine Toilolo .2013–18 Luke Stocker .2019
Mike Pitts	Pellom McDaniels 1999-00 Ronald Flemons 2002 Tyson Clabo 2006-12 Sean Locklear 2013 Ra'Shede Hageman 2014-16 Matt Gono 2018 James Carpenter 2019	Ralph Smith 1969 Wes Chesson 1971-73 Gerald Tinker 1974-75 Bob Adams 1976 Dennis Pearson 1978-79 Billy Johnson 1982-87 Michael Haynes 1988-93 Terance Mathis 1994-01
Terren Jones 2013-14 Reid Fragel 2014 Joey Mbu 2015 Ty Sambrailo 2017-19	Rich Koeper .1966 Jerry Shay .1968–69 Greg Marx .1973 Roy Hilton .1975 Bill Windauer .1976 Mike Kenn .1978–94	Trevor Gaylor .2002 Peerless Price .2003–04 Adam Jennings .2006 Marcus Pollard .2008 Michael Palmer .2010-12 Tony Moeaki .2015 Austin Hooper .2016-19
Ed Cook1966-67		

Bob Sherlag 1966 Bob Lee 1969 Ken Burrow 1971-75 Billy Ryckman 1977-79 Stacey Bailey 1982-90 Jason Phillips 1991-93 Leonard Harris 1994 Michael Haynes 1997 Ronnie Harris 1998-99 Mareno Philyaw 2000 Darrin Chiaverini 2002	Lew Barnes .1988 Shawn Collins .1989–90 Drew Hill .1992–93 David Mims .1994 Roell Preston .1995–96 Brian Kozlowski .1997–03 Dwayne Blakley .2004–08 Jason Rader .2008-09 Andrew Szczerba .2013 Kyle Miller .2014 Leonard Hankerson .2015 Eric Saubert .2017-18	Keith Krepfle. 1982 Arthur Cox 1983–87 Alex Higdon 1988 Troy Sadowski 1990 Harper Le Bel 1992–96 O.J. Santiago 1997–99 Quentin McCord 2002–03 John Lewis. 2003 Martrez Milner 2007-08 Tony Gonzalez 2009-13
LaTarence Dunbar .2003 Jerome Pathon .2005 Joe Zelenka .2009-11 Mickey Shuler .2015 Joshua Perkins .2016 Logan Paulsen .2018	Tommy Tolleson	Hugh McInnis .1966 Rich Cas .1968 Randy Marshall .1970–71 Wallace Francis .1975–81 Willie Curran .1982–84 Charlie Brown .1985–87 Jessie Hester .1988 89 George Thomas .1990–91
Tom Hutchinson .1966 Larry Mialik .1972–74 James Wright .1978–79 Floyd Hodge .1982–84 Aubrey Matthews .1986–88 Tony Jones .1992 Ricky Sanders .1994–95 Tim Dwight .1998–00 Alge Crumpler .2001–07	Mitch Lyons 1993–96 Ed Smith 1997–98 Bryan Still 1999 Brian Finneran 2000–10 Chase Coffman 2012-13 Bear Pascoe 2014 D.J. Tialavea 2016	J.J. Birden .1995–96 Todd Kinchen .1997–98 Reggie Kelly .1999–02 Sean Brewer .2003 Dez White .2004–05 Ben Hartsock .2008 Keith Zinger .2009 Reggie Kelly .2011 Bernard Reedy .2014
Harry Douglas	Claude Humphrey . 68-74, 76-78 Russ Mikeska . 1979-83 Cliff Benson . 1984-85 Ron Middleton . 1986-87 Danzell Lee . 1988-89	Alex Gray
Vern Burke. 1966 Mike Donohoe 1968, 1970–71 Thomas Geredine 1973–74 Alfred Jenkins 1975–83 Sylvester Stamps 1984–88 Joey Jones 1986 James Milling 1988, 1990 Darryl Spencer 1994	Gary Wilkins 1989–90 James Milling .1992 Bert Emanuel .1994–97 Jammi German 1998–00 Kahlil Hill .2002 Damon Gibson .2002 Jimmy Farris 2002–04 Romby Bryant .2005	Will Overstreet .2002–03 Grady Jackson .2006–08 Lawrence Sidbury .2009–12 Stansly Maponga .2013–14 Derrick Shelby .2016–18 Ra'Shede Hageman .2019
Freddie Scott	Ashley Lelie	Aaron Brown .1986–87 John Burrough .1995–98 Ben Huff .1999 Brady Smith .2000–05 Paul Carrington .2006 Corey Peters .2010–14 Courtney Upshaw .2016–17
Billy Martin 1966–67 Paul Flatley 1968–69 Ray Poage 1971 Alfred Jackson 1978–84 Anthony Allen 1985–86	Sam Williams .1966-67 Glen Condren .1969-72 Henry Childs .1974 Greg McCrary .1975-77 Lewis Gilbert .1978-79 Clay Brown .1982	Jacob Tuioti-Mariner

Lester Archambeau .1993-99 Reggie McGrew .2002 Terrence Robinson .2003 Karon Riley .2004 Chauncey Davis .2005-10 Travian Robertson .2012-13 Ricky Heimuli .2014 Justin Zimmer .2018 Michael Bennett .2019
Aundray Bruce 1988-91 Dan Owens 1996-97 Shawn Swayda 1998-01 Sam Rogers 2002 Raymond House 2003 Junior Glymph 2004-05 Tim Anderson 2009-10 Ray Edwards 2011 Malliciah Goodman 2013-15 Dwight Freeney 2016 Taniela Tupou 2017 Allen Bailey 2019
Charles Martin 1988 Henri Crockett 1997-01 James Cotton 2003 Chad Lavalais 2004-05 Josh Mallard 2006 Kindal Moorehead 2008 Peria Jerry 2009-13

Jonathan Massaquoi 2014 Tyson Jackson 2015-16 Joe Vellano 2017 Deadrin Senat 2018-19
Michael Reid
Johnnie Taylor
Jumpy Geathers

Trey Lewis
Greg Brown. 1987–88 Travis Hall 1995–04 Ike Reese 2005–06 Jamaal Anderson 2007-10 Cliff Matthews 2011-14,16 Takk McKinley 2017-19
Tim Green 1986-93 Darryl Talley 1995 Nathan Davis 1997 Chuck Wiley 2000-02 Demetrin Veal 2003 Khaleed Vaughn 2004 Tommy Jackson 2006 Derrick Jones 2007 Jason Jefferson 2008 Vance Walker 2009-12 Tyson Jackson 2014 Terrell McClain 2018 Adrian Clayborn 2015-17, 19

		3.	Choice traded to Chicago
1.	Tommy Nobis, LB (1) Texas	4.	Choice traded to St. Louis
1.	· · · · · · · · · · · · · · · · · · ·	5.	Choice traded to Washington
_	Randy Johnson, QB (15) Texas A&I	6.	Jim Hagle, RBSo. Methodist
2.	Nick Rassas, SNotre Dame		Joe Wynns, CB-S S. Carolina State
	Jerry Jones, T Bowling Green		(from Pittsburgh)
3.	Mike Dennis, RB Mississippi		Rick Eber, WR Tulsa (from Bal.)
	Phil Sheridan, TE Notre Dame	7.	Choice traded to Minnesota
4.	Ken Reaves, CBNorfolk State	7. 8.	
	Bill Asbury, RBKent State		Ray Jeffords, TE
5.	Bill Wolski, RB Notre Dame	9.	Henry Holland, C
	Martin Kahn, T	10.	Mike Tomasini, DT Colorado State
6.	Charlie Casey, WR Florida	11.	Greg Brezina, LBHouston
7.	Bill Johnson, RBSuwanee	12.	A.J. Vaughan, RBWayne State
8.	Bill Goss, LBTulane	13.	Bill Harris, RBColorado
9.	Bob Sanders, C	14.	Joe Polk, RB Livingstone, N.C.
		15.	Don Bean, WRHouston
10.	Mike Bender, GArkansas	16.	Roy Hall, TSan Jose State
11.	Steve Sloan, QB Alabama	17.	Jim Schmidt, CB-S San Francisco
12.	Ken Hollister, T		
13.	Bob Collins, T South Carolina		
14.	Steve Ecker, PShippensburg St.		
15.	Tommy Tolleson, WR Alabama	1.	George Kunz, T (2)Notre Dame
16.	Jim Vining, G Rice	2.	Paul Gipson, RBHouston
17.	Lurley Archambeau, C Toledo	3.	Malcolm Snider, G Stanford
18.	Doug Korver, C State Col. of Iowa		Jon Sandstrom, GOregon State
19.	Walt Mainer, CB-S Xavier		(from N.Y. Giants through Los Angeles)
20.	Bob Riggle, S Penn. State	4.	Jim Mitchell, TE Prairie View
			Dicky Lyons, RBKentucky
			(from Balt)
		5.	Choice traded to Minnesota
1.	Choice traded to San Francisco	٥.	Tony Pleviak, DT
2.	Leo Carroll, DE (31) San Diego State		(from Dallas through Baltimore)
3.	Jimmy Jordan, RB Florida	0	-
4.	Choice traded to Cleveland	6.	Choice traded to Los Angeles
5.	Bill Delaney, TE Amer. Internat'l.		Wally Oyler, CB-SLouisville
	Randy Matson, DE TX. A&M (from S.F)		(from Det.)
6.	Choice traded to Baltimore	7.	Dick Enderle, GMinnesota
0.	Gene Snipes, WRElizabeth City		Ted Cottrell, LB Delaw. Valley
	(from Los Angeles)		(from Det)
	Martine Bercher, CB-S Arkansa	8.	Jim Callahan, WRTemple
		9.	Choice traded to Baltimore
_	(from Baltimore)	10.	Jeff Stanciel, RBMiss. Valley
7.	Corey Colehour, QBNorth Dakota	11.	Jeff Van Note, CKentucky
8.	Choice traded to Washington	12.	Denver Samples, DE Texas-El Paso
9.	Bob Moten, WRBishop, Tex.	13.	Harry Carpenter, GTennessee State
10.	Dick Schafroth, Tlowa	14.	Billy Hunt, CB-S
11.	John Walker, LBJackson State	15.	Jim Weatherford, STennessee
12.	Bill Gentry, LBNorth Carolina St.	16.	Ed Hughes, RBTexas Southern
13.	Sandor Szabo, K	17.	•
14.	Tom Bryan, RBAuburn		Paul Williams, WR
15.	Al Nicholas, RB Sacramento State	15.	Oscar Jenkins, CBVirginia Union
16.	Larry Chester, CB-SAllen	16.	Larry Butler, LB Stanford
17.	Bill Buckner, QB Delta State	17.	Bill Holland, RB So. California
1	Claude Humphrey, DE (3)Tenn. St.	1.	John Small, LB (12)Citadel
1. 2.	Carlton Dabney, DTMorgan State	2.	Art Malone, RBArizona State
۷.	,	3.	Andy Maurer, G Oregon
	John Wright, WR		Todd Synder, WROhio
	(from Green Bay through Los Angeles)		(from NYG)
			•

4.	Paul Reed, TJohnson C. Smith		Roosevelt Manning, DTN.E. Okla.
	(from PHI)	3.	Les Goodman, RBYankton, S.D.
	Choice traded to St. Louis	4.	Andy Howard, DTGrambling
5.	Bruce Van Ness, RBRutgers	5.	Bill Taylor, RB Mich. (from Buff)
	(from Philadelphia through N.Y. Giants)		Ralph Cindrich, LB Pittsburgh
	Ken Mendenhall, COklahoma	6.	Mike Perfetti, P-SMinnesota
6.	Mack Herron, RB Kansas State		(from New England through N.Y. Giants)
0.	Jade Butcher, WRIndiana	6.	Fred Riley, WRIdaho
	(from Wash)	0.	(choice reacquired from New Orleans)
	Randy Marshall, DE Linfield (from LA)	7.	Lance Moon, RBWisconsin
7.		7. 8.	
7.	Choice traded to Los Angeles		Hank Brandon, RBSouthern U.
	Gary Orcutt, WR S. Cal. (from NYG)	9.	Ray Easterling, SRichmond
8.	Larry Brewer, TE	10.	Choice traded to St. Louis
	Louisiana Tech	11.	Jack Phillips, WRGrambling
	(from NYG)	12.	Larry Mialik, TEWisconsin
	Seth Miller, SArizona State	13.	Henry Sovio, TE Hawaii
9.	Roy Robinson, CB-S Montana	14.	Tom Chandler, LB
10.	Jim Hatcher, CB-SKansas	15.	Oscar Jenkins, CBVirginia Union
11.	Mike Brunson, WR-RBArizona State	16.	Larry Butler, LB Stanford
12.	Lonnie Holton, RB	17.	Bill Holland, RB So. California
13.	Rick Stepanek, DTlowa		
14.	Chuck Wald, WRNo. Dakota State		
15.	Keith Mauney, CB-S Princeton	1.	Choice traded to Houston
16.	Steve Parnell, WR Massachusetts		
17.	Bill Bell, KKansas	2.	Greg Marx, DT (39)Notre Dame
		3.	Choice traded to San Diego through Oakland
		4.	Thomas Geredine, WR N.E. Mo. State
		5.	Choice traded to Washington
1.	Joe Profit, RB (7)	6.	Nick Bebout, T Wyoming
2.	Ken Burrow, WR San Diego State	7.	George Campbell, CB lowa St.
3.	Leo Hart, QBDuke	8.	Tom Reed, G
4.	Mike Potchad, DT Pittsburg State	9.	Russ Ingram, C Tex. Tech
5.	Ray Jarvis, WRNorfolk State	10.	Nick Mike-Mayer, K Temple
6.	Tom Hayes, CB San Diego State	11.	Byron Buelow, DBLaCrosse, Wis.
	Ray Brown, S West Texas St.	12.	Mike Samples, DTDrake
	(from NYG)	13.	Chris Stecher, T Claremont-Mud.
7.	Wes Chesson, WRDuke		14 John Madeya,
8.	Dennis Havig, GColorado		QBLouisville
9.	Alvin Griffin, WRTuskegee	15.	Tom Gage, DBLamar Tech
10.	Faddie Tillman, DEBoise State	16.	Rufus Ferguson, RB Wisconsin
11.	Larry Shears, CB-S Lincoln, Mo.	17.	Jim Hodge, WRArkansas
12.	Ronny Lowe, WR Fort Valley State		
13.	Dan Crooks, CB-SWisconsin		
14.	Deryl Comer, TE		
15.	Wallace Clark, RBAuburn	1.	Traded choice and quarterback Bob Berry
16.	Lindsey James, RB/TESan Diego St.		to Minnesota for veterans Bob Lee, a
17.	Willie Martin, RBJohnson C. Smith		quarterback, and linebacker Lonnie Warwick.
17.	vviille ividi tiil, neJonnson C. Smith	2.	Gerald Tinker, WR (44) Kent State
		3.	Kim McQuilken, QB Lehigh
			Maurice Spencer, DBN. Carolin Cen.
1.	Clarence Ellis, S (15)Notre Dame	4.	Vince Kendrick, RBFlorida
2.	Pat Sullivan, QBAuburn	5.	Henry Childs, TEKansas State
	(from Philadelphia through Detroit)		Monroe Eley, RB Ariz. State
	Steve Okoniewski, T Montana	6.	Doyle Orange, RBSouthern Miss.
	(from Det.)	7.	James Coode, TMichigan
	•		3.

8.	Choice to Green Bay through New Orleans	4.	Allan Leavitt, KS Georgia
9.	Larry Bailey, DT Pacific	5.	Shelton Diggs, WRSo. California
10.	Paul Ryczek, C Virginia	6.	Keith Jenkins, DBCincinnati
11.	Eddie Wilson, WRAlbany State	7.	No selection
12.	Vic Koegel, LBOhio State	8.	Walter Packer, WRMississippi State
13.	Ralph Powell, RB Nebraska	9.	John Maxwell, T Boston College
14.	John Givens, GVillanova		Robert Speer, DE Arkansas State
15.	Willie Jones, WRlowa State	10.	Billy Ryckman, WR Louisiana Tech
16.	Sylvester McGee, RB	11.	Dave Farmer, RBSouthern Cal.
17.	Al Davis, G/T	12.	Don Parrish, DEPittsburgh
17.	Al Davis, dy I	12.	bon i aman, be ittsburgn
1.	Steve Bartkowski, QB (1)California	1.	Mike Kenn, T (13) Michigan
2.	Ralph Ortega, LBFlorida	2.	Steve Stewart, LBMinnesota
3.	Woody Thompson, RBMiami	3.	Stan Waldemore, G Nebraska
4.	John Nessel, GPenn. State	4.	Brian Cabral, LBColorado
5.	Greg McCrary, TEClark	5.	Dennis Pearson, WRSan Diego St.
6.	Fulton Kuykendall, LB UCLA	6.	Rodney Parker, WRTennessee St.
	Doug Payton, GColorado	7.	Alfred Jackson, WRTexas
7.	Mike Esposito, RB Boston College		James Wright, TE Texas Christian
8.	Brent Adams, T U. Tenn/C'nooga	8.	David Adkins, LB Ohio St.
9.	Brad Davis, RBLSU	0.	David Williams, DBTennMartin
10.	Marshall Mills, WR West Virginia	9.	Tom Pridemore, DB West Virginia
11.	Jeff Merrow, DT	10.	Ricky Patton, RBJackson St.
12.	Alonza Pickett, TTexas Southern	10.	Ray Strong, RB
		11	
13.	Cart Russ, LBMichigan	11.	Milton "Scooter" Reed, DBBaylor
14.	Steve Robinson, DTTuskegee	12.	Daria Butler, LB Oklahoma St.
15.	Jimmy Robinson, WRGeorgia Tech		
16.	Steve Knutson, G Southern Cal.		
17.	Mitch Anderson, QBNorthwestern	1.	Don Smith, DE (17)Miami
		2.	Pat Howell, GSouthern Cal.
		3.	James Mayberry, RBColorado
1.	Bubba Bean, RB (9)Texas A&M	٥.	William Andrews, RBAuburn
2.	Sonny Collins, RBKentucky	4.	Lynn Cain, RBSouthern Cal.
3.	Dave Scott, TKansas	4.	Charles Johnson, DB
		-	· ·
4.	Walt Brett, DE	5.	Mike Zele, DTKent State
5.	Traded to Minnesota	6.	Mike Moroski, QB
6.	Stan Varner, DTBrigham Young	7.	Roger Westlund, T Washington
7.	Karl Farmer, WRPittsburgh	8.	Keith Miller, LB NE Oklahoma
8.	Frank Reed, DB	9.	Dave Parkin, DB Utah State
9.	Phil McKinnely, T UCLA	10.	Bruce Beekley, LB Oregon
10.	No Selection	11.	Bill Leer, C Colorado St.
11.	Chuck Brislin, TMississippi State	12.	Stuart Walker, LB
12.	Pat Bolton, K Montana State		
13.	Mike Williams, T Florida		
14.	Mark Husfloen, DEWashington St.		
15.	Ron Olson, DB	1.	Junior Miller, TE (7) Nebraska
16.	Pat Curto, LBOhio State	2.	Buddy Curry, LB North Carolina
17.	Tony Green, DB	3.	Earl Jones, CB Norfolk State
17.	iony dicen, bb lexas lecti	4.	Jim Laughlin, LB Ohio State
			I.M. Hipp, RB Nebraska
		5.	Brad Vassar, LB Pacific
1.	Warren Byrant, T (6)Kentucky		Kenny Johnson, DBMississippi State
	Wilson Faumuina, DT (20) San Jose State	6.	Mike Davis, DBColorado
2.	R.C. Thielemann, G-C Arkansas	7.	Mike Smith, WRGrambling
3.	Edgar Fields, DT-DETexas A&M	8.	Al Richardson, LBGeorgia Tech

9.	Glen Keller, C West Texas State		Dan Ralph, DT Oregon
10.	Walt Bellamy, DB V.M.I.	7.	Kirk Dodge, LB Nev. Las Vegas
11.	Mike Babb, DBOklahoma	8.	Jeff Jackson, LBAuburn
12.	Quinn Jones, RBTulsa	9.	Glenn Howe, TSouthern Miss.
	<u></u>	10.	Derrick Franklin, DBFresno State
		11.	Tommy Norman, WRJackson State
		12.	Don Holmes, WRColorado
1.	Bobby Butler, CB (25) Florida State	12.	Don Holmes, WRColorado
2.	Lyman White, LBLouisiana State		
3.	Scott Woerner, DB		
4.	John Scully, CNotre Dame	1.	Joey Jones, WR (9) Alabama Birm.
5.	Eric Sanders, TNevada-Reno	2.	Mike McInnis, DTArk-Pine Bluff
6.	Harry Stanback, DT North Carolina	3.	Dennis Woodberry, DB Southern Arkans.
7.	Matthew Teague, DE Prairie View	٥.	Definis Woodberry, DB
8.	Cliff Toney, DC		
	**		
9.	Calvin Fance, RBRice	1.	Bill Fralic, T (2)Pittsburgh
10.	Robert Murphy, S Ohio State	2.	Mike Gann, DENotre Dame
11.	Keith Chappelle, WR lowa	3.	Choice traded to Minnesota
12.	Mark McCants, STemple	4.	Emile Harry, WR Stanford
		5.	Choice traded to St. Louis
		6.	Reggie Pleasant, CB
	Constal Disease DD (0)		
1.	Gerald Riggs, RB (9)Arizona State	7.	Choice traded to Cincinnati
2.	Doug Rogers, DE Stanford	8.	Ashley Lee, S Virginia Tech
3.	Stacey Bailey, WRSan Jose State		Ronnie Washington, LB N.E. Louisiana
4.	Reggie Brown, RB Oregon	9.	Micah Moon, LB North Carolina
5.	Von Mansfield, DBWisconsin	10.	Brent Martin, C Stanford
6.	Mike Kelley, QBGeorgia Tech	11.	John Ayres, CB Illinois
7.	David Toloumu, RBHawaii	12.	Ken Whisenhunt, TE Georgia Tech
8.	Ricky Eberhart, DBMorris Brown		
9.	Mike Horan, P Cal StLong Bch.		
10.	Curtis Stowers, LB Mississippi State		
11.	Jeff Keller, WRWashington St.	1a.	Tony Casillas, NT (2)Oklahoma
12.	Dave Levenick, LBWisconsin	1b.	Tim Green, LB (17) Syracuse
12.	Dave Levellick, Eb	2.	Traded to Washington in '85 for LB in '86
		3.	Traded earlier for QB Turk Schonert
		4.	Traded to L.A Raiders for Bret Clark, S Nebraska
1.	Mike Pitts, DE (16) Alabama	5.	Traded to Philadelphia for LB Joel Williams
2.	James Britt, DBLSU	6a.	Floyd Dixon, WR Stephen F. Aust.
3.	Andrew Provence, DT South Carolina		6bKeith Williams,
4.	John Harper, LBSouthern Illinois		RNMissouri
5.	Brett Miller, Tlowa	7.	Traded earlier to Phil. for LB Reggie Wilkes
6.	Anthony Allen, WR	8.	Kevin Hudgens, DT
7.	Jeff Turk, DBBoise State	9.	Kevin Starks, TEMinnesota
8.	John Rade, LBBoise State	10.	Tony Baker, RBEast Carolina
9.	Traded to Baltimore	11.	Chris Hegg, QB Missouri
10.	Ralph Giacomarro, P Penn State	12.	Steve Griffin, WRPurdue
11.	John Salley, DB Wyoming		
12.	Allama Matthews, TEVanderbilt		
			Oloria Millari OR (10)
		1.	Chris Miller, QB (12) Oregon
		2.	Kenny Flowers, RBClemson
1.	Rick Bryan, DT (9)Oklahoma	3.	Choice traded to Green Bay
2.	Scott Case, S Oklahoma	4.	Ralph Van Dyke, T Southern Illinois
	Thomas Benson, LBOklahoma	5.	Mark Mraz, DE Utah State
3.	Rodney McSwain, DB Clemson	6.	Paul Kiser, GWake Forest
4.	Rydell Malancon, LBLSU	7.	Michael Reid, LBWisconsin
5.	Cliff Benson, TEPurdue	8.	Curtis Taliaferro, LB Virginia Tech
6.	Ben Bennett, QBDuke	9.	Terrence Anthony, CBlowa State
0.	Son Somioti, Quinting	٥.	

10.	Jerry Reese, TE Illinois	6.	Erric Pegram, RB
11.	Elbert Shelley, S Arkansas State	7a.	Brian Mitchell, DBBYU
12.	Larry Emery, RBWisconsin	7b.	Mark Tucker, CUSC
	zany zmery, na rrrrrrrrrrrrrrrrrrrrrrrrrrrrrrr	8.	Randy Austin, TEUCLA
		9.	Ernie Logan, DE East Carolina
1.	Aundray Bruce, LB (1)	10a.	Walter Sutton, WR S.W. Minnesota
2.	Marcus Cotton, LB Southern Cal.	10b.	Pete Lucas, T Stevens Pt., Wis
3.	Alex Higdon, TEOhio State	11.	Joe Sims, NT Nebraska
4.	Choice traded to Philadelphia	12.	Bob Christain, RB Northwestern
5.	·		
	Charles Dimry, DB		
6a.	George Thomas, WRNevLas Vegas		
6b.	Houston Hoover, GJackson State	1a.	Bob Whitfield, OT (8th) Stanford
7.	Michael Haynes, WR N. Arizona	1b.	Tony Smith, RBSo. Mississippi
8.	Phillip Brown, LB Alabama	2.	Chuck Smith, DETennessee
9.	James Primus, RBUCLA	3.	Howard Dinkins, LBFlorida State
10.	Stan Clayton, T Penn State	4.	Frankie Smith, CBBaylor
11.	James Milling, WRMaryland	5.	Choice traded to San Diego
12.	Carter Wiley, S	6.	Terry Ray, SOklahoma
12.	Carter Wiley, 3 Virginia Tech		3.
		7.	Tim Paulk, LBFlorida
		8a.	Derrick Moore, RBN.E. St. Oklahom.
1a.	Deion Sanders, CB (5)Florida State	8b.	Reggie Dwight, TE Troy State
1b.	Shawn Collins, WR (27) Northern Arizona	9.	Keith Alex, T-GTexas A&M
		10.	Darryl Hardy, LB
2.	Ralph Norwood, T Louisiana State	11.	Robin Jones, DE
3.	Keith Jones, RBIllinois		,
4.	Choice traded to Cincinnati		
5.	Choice traded to LA Raiders		
6.	Troy Sadowski, TE Georgia	1.	Lincoln Kennedy, G-T (9th) Washington
7.	Undra Johnson, RBWest Virginia	2.	Roger Harper, SOhio State
8.	Paul Singer, QB	3.	Harold Alexander, P Appalachian St.
9.	Chris Dunn, LB	4.	Choice traded to Green Bay
10.	Choice traded to Cincinnati	5.	Ron George, LB Stanford
11.		6.	-
	Greg Paterra, RB		Mitch Lyon, TE Michigan State
12.	Tony Bowick, NTU. Tenn./Chatt.	7.	Darnell Walker, CBOklahoma
		8.	Shannon Baker, WRFlorida State
1.	Steve Broussard, RB (20) Washington St.		
2.	Darion Conner, LBJackson State	1.	Traded No. 1 Pick (7th overall), No. 3 Pick
3.	Oliver Barnett, DL	1.	(83rd overall), and a conditional 1996 Pick
			*
4.	Reggie Redding, T Cal StFullerton		(#2) to Indianapolis for QB Jeff George.
5.	Mike Pringle, RB Cal StFullerton	2.	Bert Emanuel, WR Rice
6.	Tory Epps, NT Memphis State	За.	Anthony Phillips, CB Texas A&I
7.	Darrell Jordon, LB Northern Arizona	3b.	Alai Kalaniuvalu, GOregon State
8.	Donnie Salum, LB Arizona	4a.	Perry Klein, QB
9.	Chris Ellison, SHouston	4b.	Mitch Davis, LBGeorgia
10.	Shawn McCarthy, S Purdue	5.	Harrison Houston, WRFlorida
		6.	Traded Pick to LA Raiders for RB Eric Dickerson
		7.	Jamal Anderson, FB
		7.	Jamai Anderson, FBUtan
1a.	Bruce Pickens, CB (3) Nebraska		
1b.	Mike Pritchard, WR (13)Colorado		
2.	Brett Favre, QBSouthern Miss.	1.	Trade No. 1 Picks with Cleveland (10 for 26) to
3.	Choice traded to Miami		acquire Eric Metcalf
3. 4.	Moe Gardner, NT Illinois	1	Devin Bush, S (26th)Florida State
		1.	
5.	James Goode, LBOklahoma	2.	Ron Davis, CBTennessee

0	Large Other LD		To ded to Deltinous in 100 for according to deltin
3. 4.	Lorenzo Styles, LBOhio State Traded to Dallas to move up 5 places in Rd 2	1.	Traded to Baltimore in '99 for second round pick in '99 (for TE Reggie Kelly)
5.	Roell Preston, WR Mississippi	2.	Travis Claridge, OT USC
6.	Travis Hall, DE	3.	Mark Simoneau, LB Kansas State
7.	John Burrough, DT	4.	Michael Thompson, OTTennessee St.
	g,	5.	Anthony Midget, CB Virginia Tech
		6.	Mareno Philyaw, WR Troy State
		7.	Darrick Vaughn, CBSouthwest Texas
1.	Traded to Indianapolis in '94 (for Jeff George)	7.	Darrick Vaugilli, CD
2.	Traded to Oakland for S Patrick Bates		
3.	Shannon Brown, DTAlabama		
4a.	Richard Huntley, RBWinston-Salem	1.	Michael Vick, QB (1st) Virginia Tech
4b.	Juran Bolden, CB Mississippi St.	2.	Alge Crumpler, TENorth Carolina
5.	Traded to Cleveland in '95 for Gene Williams	4.	Roberto Garza, C Tex. A&M, Kings.
5.	Gary Bandy, DEBaylor	4.	Matt Stewart, LBVanderbilt
6.	Craig Sauer, LBMinnesota	5.	Vinny Sutherland, WR Purdue
7.	Ethan Brooks, T Williams (MA)	6.	Randy Garner, DEArkansas
	(,	7.	Corey Hall, S Appalachian St.
		7.	Kynan Forney, T Hawaii
		7.	Ronald Flemons, DETexas A&M
1.	Michael Booker, CB (11th) Nebraska	7.	Quentin McCord, WRKentucky
2a.	Nathan Davis, DT	7.	Quentin McCord, WTI
2b.	Byron Hanspard, RB Texas Tech		
3.	O.J. Santiago, TEKent State		
4.	Henri Crockett, LBFlorida State	1.	T.J. Duckett, RB (18th) Michigan State
5.	Marcus Wimberly, SMiami	3.	Will Overstreet, DETennessee
6.	Calvin Collins, C Texas A&M	4.	Martin Bibla, G
7a.	Tony Graziani, QB Oregon	5a.	Kevin McCadam, S Virginia Tech
7b.	Chris Bayne, SFresno State	5b.	Kurt Kittner, QB Illinois
	Also acquired Chis Chandler from Oilers	6.	Kahlil Hill, WR lowa
	for 4th and 6th-round draft picks	7a.	Michael Coleman, WRWidener
	To Tarana car round draft plone	7b.	Kevin Shaffer, TTulsa
		, 2,	Novin Grand, Francisco
1.	Keith Brooking, LB (12th) Georgia Tech		
2.	Bob Hallen, C/GKent State	1.	Traded to Buffalo in '03 (Peerless Price)
3.	Jammi German, WR	2.	Bryan Scott, CB Penn State
4a.	Omar Brown, SNorth Carolina	4.	Justin Griffith, FBMississippi State
4b.	Tim Dwight, WR/KRlowa	5.	Jon Olinger, WRCincinnati
6.	Elijah Williams, CBFlorida	6a.	LaTarence Dunbar, WR TCU
7a.	Ephraim Salaam, T San Diego State	6b.	Waine Bacon, SS Alabama
7a. 7b.	Ken Oxendine, RB	7.	Demetrin Veal, DE
7b. 7c.	Henry Slay, DT	7.	Demetriii vedi, DEleriilessee
701	riciny diay, Britishing		
		1a.	DeAngelo Hall, CB (8th) Virginia Tech
1.	Patrick Kerney, DE (30th) Virginia	1b.	Michael Jenkins, WR (29th) Ohio State
2.	Reggie Kelly, TEMississippi State	3.	Matt Schaub, QBVirginia
3.	Jeff Paulk, FB	4.	Demorrio Williams, LB Nebraska
4.	Johndale Carty, SS	5.	Chad Lavalais. DTLSU
	Eugene Baker, WR Kent	6.	Etric Pruitt, SSouthern Miss
5.	Jeff Kelly, LBKansas State	6. 7.	
6a.		7.	Quincy Wilson, RB West Virginia
6b.	Eric Thigpen, FS		
7a.	Todd McClure, CLSU		
7b.	Rondel Menendez, WR Eastern Kentucky	1.	Roddy White, WR (27th)UAB
		2.	Jonathan Babineaux, DTlowa
		3.	Jordan Beck, LB
			•

4.	Chauncey Davis, DEFlorida State		*from Dallas
5.	Michael Boley, LBSouthern Miss		
5.	Frank Omiyale, TTennessee Tech		
6.	DeAndra Cobb, RB Michigan State		
7.	Darrell Shropshire, DT South Carolina	1.	Sean Weatherspoon, LB (19th) Missouri
7.	Darreit Stillopstille, DT Soutit Calolilla	3a.	Corey Peters, DTKentucky
		3b.	Mike Johnson, OLAlabama
		4.	Joe Hawley, CUNLV
2.	Jimmy Williams, CB (37th) Virginia Tech	5a.	Dominique Franks, CBOklahoma
3.	Jerious Norwood, RBMississippi State	5b.	Kerry Meier, WRKansas
5.	Quinn Ojinnaka, TSyracuse	6.	Shann Schillinger, S
6.		0.	Sharin Schillinger, S Workana
	Adam Jennings, WRFresno State		
7.	D.J. Shockley, QB Georgia		
		1.	Julio Jones, WR (6th) Alabama *from Cleveland
1.	Jamaal Anderson, DE (8th)Arkansas	3.	Akeem Dent, LB
2.	Justin Blalock, OLTexas	5.	Jacquizz Rodgers, RB Oregon Stat
		5.	
4.	Chris Houston, CB Arkansas		*from St. Louis
4.	Laurent Robinson, WR Illinois State	6.	Matt Bosher, P Miami (Fla.)
5.	Stephen Nicholas, LBSouth Florida	7a.	Andrew Jackson, OL Fresno State
6.	Martrez Milner, TE Georgia		*from Detroit
7.	Trey Lewis, S	7b.	Cliff Matthews, DE South Carolina
7.	David Irons, CB		*from New England
7.	Doug Datish, OL Ohio State		•
7.	Daren Stone, SMaine		
7.	Jason Snelling, RB		
/-	Jason Shelling, ND	2.	Peter Konz, G/CWisconsin
		3.	Lamar Holmes, TSouthern Miss
		5a.	Bradie Ewing, FBWisconsin
1.	Matt Ryan, QB (3rd)Boston College	5b.	Jonathan Massaquoi, DETroy
1.	Sam Baker, OTUSC		*from Baltimore
	*from Washington	6.	Charles Mitchell, SMississippi State
2.	Curtis Lofton, LBOklahoma	7.	Travian Robertson, DT South Carolina
3.	Chevis Jackson, CBLSU	/-	mavian modertson, D1 South Carolina
3.			
3.	Harry Douglas, WRLouisville		
	*from Washington	1.	Desmond Trufant, CB Washington
3.	Thomas DeCoud, S	2.	Robert Alford, CBSoutheastern LA
5.	Robert James, LBArizona State	4a.	Mallichaiah Goodman Clemson
5.	Kroy Biermann, LBMontana	4b.	Levine Toilolo, TE Stanford
	*from Washington	5	Stansly Maponga, DETCU
6.	Thomas Brown, RBGeorgia		
7.	Wilrey Fontenot, CB Arizona	7a.	Kemal Ishmael, S UCF
7.	Keith Zinger, TELSU	7b.	Zeke Motta, SNotre Dame
	*from Pittsburgh	7c.	Sean Renfree, QBDuke
	nom r ttabargn		
1.	Peria Jerry, DT (24th) Mississippi	1.	Jake Matthews, TTexas A&M
		2.	Ra'Shede Hageman, DE Minnesota
2.	William Moore, S Missouri	3.	Dezmen Southward, SWisconsin
3.	Christopher Owens, CBSan Jose State	4a.	Devonta Freeman, RBFlorida State
4.	Lawrence Sidbury, DERichmond	4b.	Prince Shembo, LBNotre Dame
5.	William Middleton, CB Furman	5a.	Ricardo Allen, CB
	*from St. Louis	5b.	Marquis Spruill, LBSyracuse
5.	Garrett Reynolds, OTNorth Carolina	7a.	Yawin Smallwood, LBConnecticut
	*from Dallas		
6.	Spencer Adkins, LB Miami (Fla.)	7b.	Tyler Starr, LBSouth Dakota
	*from St. Louis		
7.	Vance Walker, DT Georgia Tech		

1. 2. 3. 4. 5. 7a. 7b.	Vic Beasley, OLB
1. 2. 3. 4. 6. 7.	Keanu Neal, S
1. 3. 4. 5a. 5b. 5c.	Takkarist McKinley, DE UCLA Duke Riley, LB LSU Sean Harlow, G Oregon St. Damontae Kazee, DB San Diego St. Brian Hill, RB Wyoming Eric Saubert, TE Drake
1. 2. 3. 4. 6a. 6b.	Calvin Ridley, WR Alabama Isaiah Oliver, CB Colorado Deadrin Senat, DT South Florida Ito Smith, RB Southern Miss. Russell Gage, WR LSU Foyesade Oluokun, LB Yale

1a.	Chris Lindstrom, G Boston College
1b.	Kaleb McGary, T Washington
4a.	Kendall Sheffield, CBOhio State
4b.	John Cominsky, DL Charleston (W. Va.)
5a.	Qadree Ollison, RBPittsburgh
5b.	Jordan Miller, CB Washington
6	Marcus Green, RB Louisiana-Monroe
1.	AJ Terrell, CB Clemson
2.	Marlon Davidson, DLAuburn
3.	Matt Hennessy, C/GTemple
4a.	Mykal Walker, LBFresno State
4b.	Jaylinn Hawkins, S
7.	Sterling Hofrichter, P Syracuse