

# JACKSONVILLE JAGUARS MEDIA GUIDE





BYE WEEK: W7 | HOME: BLACK | AWAY: TEAL | ALL GAMES ET



































# **TABLE OF CONTENTS**





INIKUDUCITUN
Staff Directory
COVID-194
Social Justice
Jaguars in the Community7
Jaguars UK9
Sports Complex10
The ROAR and Jaxson de Ville12
BIOGRAPHIES
Shad Khan
Mark Lamping14
Dave Caldwell
Front Office
Doug Marrone19
Coaching Staff
Player Personnel34
Football Operations38
Medical Staff42
Front Office44
Veteran Players48
First-Year Players124
Draft Class
Rookie Free Agents
2019 IN REVIEW
25th Season
Statistics142
Game Summaries
HISTORY
Pride of the Jaguars
All-Time Honors
Draft History
Trade History
Free Agency History177
All-Time Alphabetical Roster
All-Time Coaching Roster
Starting Quarterback Records
All-Time Numerical Roster

Year-by-Year Results	189
Preseason Results	
Series Results	
Statistics (1995-2019)	
Playoff Game Summaries	
Attendance and Weather Records	
Prime-Time Games	231
Overtime Games	232
RECORD BOOK	
Yearly Leaders	233
Team Records	
ndividual December	

 Single Season Records
 254

 Single-Game Records
 257

 Rookie Records
 260

 Opponent Records
 263

Jacksonville Jaguars, LCC 1 TIAA Bank Field Drive, Jacksonville, FL 32202 (904) 633-6000 - (904) 633-2000 (TICKETS) - @Jaguars www.Jaugars.com

2020 NFL Schedule .....

The Jacksonville Jaguars Media Guide was written by
Dan Edwards, Tad Dickman, Amanda Holt, Alex Brooks and David Wolf.
Photography by Rick Wilson.
Media guide design by Alex Brooks, Chris Burdett and David Wolf.
Cover design by Chris Burdett.

Copyright 2020, Jacksonville Jaguars, LLC



# **STAFF DIRECTORY**



	EXEC	UTIVE	
Owner			Shad Khan
General Manager			David Caldwell
Executive Assistant to the Owner and	d President		Alisa Abbott
Assistant to the General Manager an	nd Administrator of Football Op	perations	Dana DesJarlais
		NS LEADERSHIP TEAM	
	ervice and Chief Content Office	er	
Senior Vice President and Chief Lega	al Officer		Megha Parekh
Senior Vice President of Loguers For	rai titel Stilps	oct	Deter Desire
Senior Vice President of Eacility One	rations and Programming	ICL	Larry Wilson
Senior Vice President of International	al Development		Hussain Nagi
Senior vice i resident of international		CHING	
ead Coach		Quarterbacks Coach	Ben McA
pecial Teams Coordinator		Offensive Assistant	
fensive Coordinator		Offensive Research	
rength and Conditioning Coordinator	Tom Myslinski	Defensive Line Coach	
fensive Coordinator		Offensive Quality Control	Denard Robin
nebackers Coach		Running Backs Ćoach	Terry Robis
condary Coach - Safeties		Assistant Strength and Conditioning Coach	Cedric So
sistant Linebackers Coach	Iony Gilbert	Assistant Offensive Line Coach	
rength and Conditioning Associate		Defensive Assistant	
rength and Conditioning Associatesistant Special Teams Coordinator	Jess Langvardt	Secondary Coach - Cornerbacks Offensive Line Coach	
ide Receivers Coach	Keepan McCardell	Director of Team Administration	
ght Ends Coach		Assistant to the Head Football Coach	
grit Erids Goderi		1	Edzabeth Hay
SCOUTING	FRUNI	OFFICE	:NT
		Head Equipment Manager	Jimmy L
rector of Player Personnel	Trent Baalke	Associate Equipment Manager	Geoff DeL
ssistant Director of Player Personnel	Andy Dengler	Associate Equipment Manager	
rector of Pro Personnelsistant Director of Pro Personnel	Do Juan Polk	Associate Equipment Manager	Kyle Stilly
rector of College Scouting	Mark Ellenz	TRAINING AND	MEDICAL
sistant Director of College Scouting	Paul Roell		
ollege Scout	Casey Belongia	Director of Player Health and Performance	Scott Trul
ollege Scout		Director of Performance Nutrition	Mindy Bl
ollege Scout		Athletic Performance Specialist/	
ollege Scout		Assoc. Athletic Trainer and Physical Therapis Associate Athletic Trainer/Physical Therapis	itPeter Draov
ollege Scout		Associate Athletic Trainer Physical Therapis	luctin RI
ollege Scout		Associate Athletic Trainer	
outing Associate	Joseph S. Anile IV	Associate Athletic Trainer	
outing Associate	Kevin Cohn	Performance Nutrition Fueling Station Manage	ger Antonio P
FOOTBALL ADMINISTRATIO		COMMUNICATIONS, PUBLIC RELA	
		, ,	
pecial Assistant to the General Manager rector of Football Administration	Tim Walsh	Director of Public Relations	
rector of Team Security		Manager of Public Relations	
rector of Player Engagement and Youth Football	Marcus Pollard	Public Relations Assistant	David V
ayer Engagement and Youth Football Manager		Director of Broadcasting	
		Executive Producer	Dave DeCar
FOOTBALL TECHNOLOGY		Broadcast Media Coordinator	
		Broadcast Media Coordinator	
ecutive Vice President of Football Administration and	d TechnologyTony Khan	Digital Reporter and Host	
nior Director of Football Technology and Facilities		Senior Writer	John Oeh
rector of Football Systems		Senior CorrespondentSenior Reporter and Editor	Brian Sex
anager of Football Technologyotball Database Analyst	7ach Reistline	Manager of Radio	J.P. SNaal
deo Assistant	Henderson McPherson	inanager or Nauro	
deo Assistant	lan Mutch III	PEOPLE DEVELOPMENT AN	ND ADMINSTRATION
adium Projects and Player Development Coordinator	Kyle Buerkett	Vice President of People Development and A	dministration Jessica Jo
FOOTBALL LOGISTICS		Manager of People Development	Victoria C
		People Development Assistant	Kim Glo
rector of Football Operations		Receptionist	Nina Kers
anager of Team Travel		Receptionist	Brenda Mall
anager of Football Operationsotball Operations		LEGAL	
otbatt operations coordinator	DI Idil Nefisil		
		General Counsel	Cassie Sadov



Associate General Counsel......Lauren Strackbine

# **STAFF DIRECTORY**



TECHNOLOGY		FAN EXPERIENCE	
Vice President of Tachnology	Mika Wahh	Director of Ean Eynariance	Carab Mathic
Vice President of Technology	Incon Doop	Director of Fan ExperienceFan Experience Coordinator	Kolcov Holmanare
Production and Network Systems ManagerIT/AV Support Technician	Prod Coull	Fan Experience Coordinator	
Database and Applications Development Manager	Shannon Gray	Fan Experience and Sales Coordinator	Nicole D'Errice
Network and Systems Administrator	Michael Potte	I all Experience and Sales Cool dillator	NICOLE D'LITICO
Lead Technical Support Analyst		CORPORATE PARTNERSHIPS	
Technical Support Analyst	Steven Henner	CONFORATE PARTNERSHIPS	
Principal Software Architect	lustin VonHagen	Vice President of Corporate Partnerships	Mike DeMartino
Network and Security Administrator		Senior Partnerships Director, Corporate Partnerships	Matt Rickoff
Network and Security Administrator	Sonathan braashaw	Director, Corporate Partnerships	
FINANCE		Director, Corporate Partnerships	Charlie Templetor
IMANOL		Director, Corporate Partnerships	T I Stroit
Vice President of Finance	Mark Sirota	Senior Account Executive, Corporate Partnerships	Ion Reaves
Director of Corporate Accounting		Account Executive, Corporate Partnerships	lake Milano
Senior Accountant		Account Executive, our porate i ai thei ships	Jake Mitane
Director of Payroll and Benefit Plans	Cary Johns	PARTNER RELATIONS	
Payroll and Benefits Plans Coordinator	Terri Loveday	TARTITE RELATIONS	
Director, Tax and Treasury Management	Matt Stunski	Vice President of Partnership Activations	Anne Boccuzz
Financial Planning and Analysis Coordinator	Amit Patel	Senior Account Manager, Partnership Activations	Lauren Raker
Accounts Payable Coordinator	Ashley Lewis	Senior Account Manager, Partnership Activations	Megan Relongia
Staff Accountant		Account Manager, Partnership Activations	
Staff Accountant	Stictby Effection	Account Coordinator, Partnership Activations	Rri Guzinek
ANALYTICS		Account Coordinator, Partnership Activations	Krieten Williams
			KI ISCEII VVICIAIIIS
Vice President of Decision Science	Arri Landsman-Roos	FACILITIES	
Senior Manager of CRM Analytics	Jeft Miranda	Coming Discourant For 1991 Co. 19	5 5
Senior CRM Analyst	Ronald Gilbert	Senior Director of Facility Operations	Ryan Prep
Manager of Strategic Research & Development		Director of Private Event Sales	Kırsten İnmar
Business Operations Analyst	Bennet Kim	Senior Manager of Private Events and Sales	
Advanced Analytics Developer	Victor Li	Senior Event Manager	Jackie Scibell
Data Analyst	Sam Burgess	Facilities Project Manager	Lori_Windisch
		Facilities Maintenance Technician	Iim Boyle
INTERNATIONAL DEVELOPMENT		Director of Facilities Security	Bobby Lyle
		Manager of Office Logistics	Kevin Lanahar
Senior Marketing Executive		Office Logistics Clerk	
Grassroots and Marketing Manager		Booking and Event Coordinator	Stephanie Vermilya
Senior American Football Coach	Andy Scott		
DEVELOPMENTAL PROJECTS		TICKET SALES, SERVICE AND OPERATION	INS
DEVELOPMENTAL PROJECTS		Vice President of Sales and Service	Chris Gargan
Director of Developmental Projects	William Tutwilor	Senior Director of Ticket Sales and Service	Coan Floor
Director of Developmental Projects	viittiaiii Tutwitei	Director of Ticket Sales	Prandon Late
MARKETING		Senior Account Manager, Ticket Sales	
MARKETING		Senior Account Manager, Ticket Sales	Daniel Quintanilla
Director of Integrated Brand Marketing	loch Margulies	Account Manager, Ticket Sales	Plake Aaror
Senior Marketing Manager, Concerts and Events	Stophania Lynn	Account Manager, Ticket Sales	Colin Paumaartna
Manager of Marketing Operations	Adrianna Cartagona	Account Manager, Ticket Sales	Thurman Morrie
Social Media Manager	Darpoll Prady	Account Manager, Premium Sales	Nicola Grogory
Database Marketing Manager		Director of Group and Inside Sales	Nicola Gregory
Digital Marketing Manager	Cayanna Wood	Senior Manager of Inside Sales	Chave Dubrou
		Senior Manager of Inside Sales	Snawn Dubrow
Marketing Coordinator		Account Manager, Group SalesAccount Manager, Group Sales	Emily Lommon
Social Media Specialist	EIIIILY MYSUIISKI	Manager of Champions Club and Stadium Tours	Ellilly Lellilloi
DECICN		Director of Ticket Operations	Jen Fingland
DESIGN		Director of ficket Operations	IIII BISNKO
Discretes of Decad Decision and Occasion	I-b- 0:-	Senior Manager of Ticket Operations	JIM SCOTI
Director of Brand Design and Creative		Ticket Operations Specialist	Bryan Kuptei
Senior Graphic Designer		Manager of Concert Ticketing	DIJOM UBUTPUOF
Graphic Designer	inikki Summers	Manager of Ticket Operations	Bret Guice
IACC CINEMA		Director of Premium Sales and Entertainment	
JAGS CINEMA		Manager of Premium Member Experience	
Draduation Manager	Carles C	Director of Member Experience and Retention	
Production Manager	Carlos Caceres Jr.	Member Experience Specialist	Aaron Appleberry
Photography Director	Everett Sullivan	Member Experience Specialist	Drew Herrick
Video Production Coordinator	Blake Stuart	Member Experience Specialist	
Lead Entertainment and Events Designer		Member Experience Specialist	
VFX Artist		Member Experience Specialist	Andrea Petersor
Video Production Coordinator	Thomas Flynn	Member Experience Specialist	
BRANDED ENTERTAINMENT		Member Experience Specialist	Iravis Iracer
		JAGUARS FOUNDATION	
Director of Branded EntertainmentC	Christy Stechman Zynda		
Branded Entertainment Coordinator		Director of Community Partnerships	
Grassroots Marketing Coordinator	Jack Wilson	Director of Programs	
		Program Manager	Michael Carnahar
EVENTS AND ENTERTAINMENT		Communications and Events Manager	Kristina Heath
		Manager of Nonprofit Partnerships and Executive Assistant.	Lisa Sahi-Kiral
Director of Events and Entertainment		Manager of Community Relations	Adriel Rocha
Events and Entertainment Coordinator			
Events and Entertainment Coordinator			
Events and Entertainment Coordinator	Kimberly Ramos		



### COVID-19



Jacksonville Jaguars Owner **Shad Khan** and the Jaguars Foundation worked together with players, coaches and partners to respond to the worldwide COVID-19 crisis in a variety of ways:

- Owner **Shad Khan** committed \$1 million to local organizations including the Florida First Coast Relief Fund at the United Way of Northeast Florida, Feeding Northeast Florida, Clara White Mission and the American Red Cross.
- Head Coach **Doug Marrone** and General Manager **David Caldwell** contributed \$8,000 each to the 2020 NFL Draft-A-Thon, joining thousands of NFL fans across the nation. Jacksonville received more than \$100,000 from the worldwide fundraiser to support local efforts via the United Way of Northeast Florida.
- The Jaguars distributed 55,000 masks to citizens, nonprofit shelters, feeding programs and the Duval County Public Schools.
- Jaguars legend Tony Boselli, who himself recovered from COVID-19, participated in a team-produced public service announcement urging the public to wear masks.
- Alongside Daily's, the Jaguars distributed \$30,000 in gift cards to health care workers, first responders, educators, veterans and more.
- RB Leonard Fournette contributed to Second Harvest Food Bank in his hometown of New Orleans, providing more than 7,000 meals.
- OL **Tyler Shatley** gifted \$10,000, matched by the Jaguars Foundation for a total of \$20,000 to help provide 1,500 prepared meals delivered daily to seniors in partnership with Florida Blue and Feeding Northeast Florida to support restaurants providing meals for first responders and healthcare workers.
- CB Tre Herndon and his girlfriend, Treyleanna Robinson, gifted more than 10,000 meals to via Feeding Northeast Florida.
- WR Chris Conley, alongside his goldendoodle, Waffles, put his video game skills to good use by taking part in a Twitch Stream-Aid online Fortnite tournament, raising \$9,300 for the World Health Organization.
- K Josh Lambo partnered with Pet Paradise and other organizations, to cover a portion of the adoption fees and six months of dog food for any dogs adopted from Jacksonville Beach shelter Furever Urs.
- LB Leon Jacobs, whose mother has worked as a nurse for more than 20 years, helped provide an all-day food truck to employees at LA+USC Medical Center.
- Jaguars players along with the Jaguars Foundation partnered with Academy Sports to donate more than 650 balls, frisbees, jump ropes
  and other pieces of athletic equipment to local nonprofits to distribute to area children and encourage exercise even while attending school
  virtually from home.



Head Coach **Doug Marrone** salutes healthcare workers from his home office during the 2020 NFL Draft.



Employees at the Youth Crisis Center in Jacksonville wear masks they received as part of the Jaguars' donation of 50,000 masks to area nonprofits.



Jaguars employees and the Florida Highway Patrol practice social distancing. Parking lots of TIAA Bank Field were used as a testing site beginning in April.



Employees of Florida Blue and Feeding Northeast Florida work together to package meals for area seniors.



# **BLACK LIVES MATTER**



Following widespread outrage over the death of George Floyd while in police custody in Minneapolis, and joining in a nationwide push for racial equality, Jaguars ownership, players, coaches and front office staff began taking steps to create positive change on the First Coast.

On June 3, Owner **Shad Khan** penned a personal op-ed, sharing his own experience with discrimination as a Muslim-American and announcing his commitment to work alongside the team to level the playing field for all to have equal access to the American dream.

Jaguars players took action June 5, as they led an organization-wide march to raise awareness for racial injustice against the Black community. More than 250 members of the Jaguars organization, including players, coaches, front office staff and their families, started at TIAA Bank Field at 9:04 a.m. and proceeded to the Jacksonville Sheriff's Office while wearing Black Lives Matter t-shirts.

WR **Chris Conley** addressed the crowd and called attention to markers of racism still present in Jacksonville. "We cannot allow comfortability with revisionist history to disarm our minds and weaken our convictions," said Conley. "A Confederate monument sits a couple of blocks from here, praising the south's dark past."

Three days later, a Confederate monument was removed from a downtown Jacksonville park. He challenged those in attendance and those watching from home to continue the fight.

"This is only the beginning here in Jacksonville. Let's make sure that we maintain this momentum so this is not a moment and this is a movement."



WR Chris Conley at the Jacksonville Sheriff's Office headquarters on Friday, June 5 alongside JSO Officer and former TE Ernest Wilford.

Two days after the march, more than 71 Jaguars players and coaches added their name to a letter from the Players Coalition in support of proposed congressional legislation designed to end unqualified immunity for government officials, including police. The supporters of the bill hope to restore public trust by providing ordinary citizens recourse for legal action when they feel their constitutional rights have been violated.

The following week, RB **Leonard Fournette** added his voice to the Black Lives Matter movement as he led a protest march through downtown Jacksonville on June 9 alongside Jacksonville Mayor **Lenny Curry** and Jacksonville Sheriff **Mike Williams**. He was joined by a dozen teammates and close to 1,000 First Coast residents. The protest began at City Hall where earlier that morning the statue of a Confederate soldier that had stood sentry over the heart of downtown for more than a century had been removed from its pedestal.

"This is bigger than me. This is bigger than football," said Fournette. "So we're going to continue praying, coming together, doing what we have to do to have a better generation for our kids. Black lives matter. Let's keep fighting y'all."

As a team, Jaguars players are working on several plans this season to educate and engage the community on a variety of important topics including voting and legislative reform, youth education through arts and sports, financial stimulus and advancement and police and community relations.





RB **Leonard Fournette** leads a protest march through downtown Jacksonville on June 9 (left). Fournette is joined by more than a dozen teammates, including S **Ronnie Harrison** and WR **Keelan Cole** (right).



# **SOCIAL JUSTICE**



### RACISM, IN ALL ITS FORMS, WILL KILL. IT KILLS PEOPLE, IT KILLS COMMUNITIES, IT KILLS DREAMS, IT KILLS HOPE.

By Shad Khan - Wednesday, June 3, 2020

The events of the past 10 days have been alarming and disheartening. Alarming because we know the history of systemic inequity that brought us to this point, not only with the recent killing of George Floyd and other African Americans in our country, but also the disproportionate impact the coronavirus has wreaked in communities of color. Disheartening because this familiar sequence of killing, followed by protest and civic unrest, followed by inactivity and silence, occurs ever more frequently in our nation.

The video capturing the final moments of George Floyd's life offers the latest horrific evidence of injustice that is all too prevalent in the U.S. No families in this country should have to go to bed at night worrying about whether their children are going to encounter the wrong police officer in the wrong moment. No families should have to worry about their child losing their life just because of the color of their skin. Yet, they do. That should never happen in what should be, and I still believe is, the greatest nation on the planet.

I came to the United States from Pakistan in 1967 with \$500 in my pocket and faith in the American Dream. Opportunities to learn and succeed were abundant, and more than 50 years later I am forever grateful and proud to be a citizen of the United States. Nonetheless, while I pursued my goals as a student and later in the workforce, being a Muslim-American made me a frequent target of prejudice, discrimination and hatred. I won't claim to know what it means to be a young African American today, but I can speak honestly and painfully to my own experiences as a person of color for the past 53 years in this country. Even recently, I have had people spew racist language in my presence when talking about other people of color -- apparently ignorant of my ethnicity. Change for all people of color in the United States is long overdue, and it must happen now.

I know change is possible, and here's one reason why: While I am often described as "self-made," the truth is I benefitted tremendously from hundreds of good and generous people early on, from all walks of life, who supported me unconditionally and contributed mightily to my realization of the American Dream. My classmates, professors, fraternity brothers, colleagues, friends and family all helped to shape the person I am today. Opportunity and some help along the way allow us all to do great things.

I also know what impact economic opportunity can have on marginalized families. The most rewarding professional accomplishment of my life has been the recent opening of my company's automotive plants in the underserved areas of Chicago and Detroit. People in those areas only needed an opportunity – and hope – to break the relentless cycle of poverty and oppression. It is inspiring and why I am also committed, with the Jaguars, to investing in developments we envision for downtown Jacksonville, where new jobs will result in immediate and sustainable livelihoods.

My overarching goal, or mission, is to do my part to level the playing field so everyone has the same access and opportunity to achieve the American Dream, without fear or compromise. As a member of the NFL family, I recognize I have a unique opportunity to address inequity wherever it is present, expand opportunity for all who seek it, and seek justice for all who deserve it. I take that responsibility seriously.

In Jacksonville, I frequently meet with Jaguars players to better understand their experiences and concerns. I can only imagine their range of emotions today in the wake of all that has unfolded in 2020. I know they are hurting, yet also committed to doing good in Jacksonville and the communities where they were raised and will always consider home. Mindful of this, I will listen to the players in the days ahead with an exceptionally keen ear so we can work with them to make the transition from conversation to actionable plans in the name of lasting change. And I will do the same with employees and associates throughout my various businesses, where the interests and concerns on this matter are no less vital.

Racial discrimination has no place in our society. That's been said. But, what's been done? We must have the answer today, and we will work with players, staff and more to arrive at a timely response. Because this moment, while agonizingly similar in many ways, is unlike any other in our history for underserved people and communities in the United States. We cannot attack the virus of racism with indifference or periodic attention. We cannot expect an easy cure or give up when the quest becomes inconvenient or uncomfortable.

Most of all, we cannot fail our children – children who deserve to know they have the same opportunity to earn a living, have a family and live safely -- no matter the color of their skin.

Racism, in all its forms, will kill. It kills people, it kills communities, it kills dreams, it kills hope.

For many Americans, now is the moment. Never has that been clearer. I don't want to waste this moment.





# **JAGUARS IN THE COMMUNITY**



Under the leadership of Owner **Shad Khan** and his family, the Jaguars Foundation continues to be a national leader in professional sports philanthropy. Alongside Florida Blue, the official Jaguars Community Partner, the Foundation works closely with partners and donors to support local issues and programs that are important to the area's progress and well-being. The Foundation's core areas of focus include support for military, both active duty and veterans, health and fitness, youth football, education and women's health.

For 25 seasons, the Jaguars Foundation has committed itself to helping individuals achieve goals of all types - becoming a U.S. citizen (pictured below), graduating from college, owning a home, beating a cancer diagnosis or even scoring a touchdown. In 2019, as part of a \$1.5 million investment in the community, the Foundation helped put full-time athletic trainers in all Duval County high schools, partnered to build homes for 34 local families and shipped more than 1,000 care packages to deployed service members. In 2020 during the evolving COVID-19 crisis, the



Khan family and team joined others on the First Coast in the collective effort to restore the community's health and prosperity, through financial support of \$1 million dollars for area nonprofits, gifts cards for local health care workers and the distribution of 55,000 masks across Jacksonville.



### PROJECT 17

On Tuesday, Sept. 10, the Jaguars Foundation, Wolfson Children's Hospital, Brooks Rehabilitation, Duval County Public Schools, Jacksonville University, Florida Blue and other partners announced the final schools to join Project 17. Originally launched in July 2015, the program set a goal to place full-time, certified athletic trainers at all 17 high schools in the Duval County Public School (DCPS) system by 2020 and succeeded by crossing the goal line a full year ahead of schedule.

WR **Dede Westbrook** showed his support in celebrating the completion of the initiative by attending Project 17's news conference and engaging with all 17 athletic trainers and select student-athletes from Atlantic Coast High School. After suffering a near-fatal high school sports injury his senior year, Westbrook personally attested to the significance of their work.

"If it wasn't for the trainers, you all, there's no telling how long I would have sat out on the field and not known what was going on," said Westbrook. "I admire you all, and I appreciate you all for coming to our field and helping us out."



WR **Dede Westbrook** showcased his ankle taping skills during a gathering of Project 17 athletic trainers in 2019.

### **HUDDLE FOR 100**

In commemoration of the NFL's 100th anniversary, the league issued a challenge to its fans – inspire one million people to volunteer 100 minutes of their time to make a meaningful contribution to each team's local community. Jaguars fans responded with gusto, volunteering more than 5.7 million minutes throughout the 2019 season.

The Jaguars' official Club Huddle was One Team. One Home., a partnership with TIAA Bank that was first introduced in 2018 as a joint five-year, \$2 million pledge to help build or repair 100 homes in Northeast Florida. The Jaguars 2019 rookie class tackled the first volunteer shift of the year in June, building the frame for a new house at the HabiJax warehouse. After that, hundreds of One Team. One Home. shifts were filled across various Habitat for Humanity affiliates including Jacksonville, St. Augustine, Clay County, Putnam County, Volusia Country, Nassau County and the Jacksonville Beaches. Since the start of the program in 2018, One Team. One Home. volunteers and funding have helped make home ownership possible for 34 families across Northeast Florida.



Jaguars players and volunteers celebrate work on a HabiJax home in 2019.



# **JAGUARS IN THE COMMUNITY**



### SALUTE TO SERVICE

The Jaguars continue to celebrate the region's active duty military and veterans year-round. In November more than 200 volunteers joined the entire Jaguars roster to pack 1,000 care packages to be sent to deployed servicemen and women during the holidays. The Jaguars partnered with local nonprofit St. Michael's Soldiers to fill the boxes with needed and requested items including toiletries, snacks and personal items. The entire team also wrote more than 1,000 personalized thank you cards to send inside the care packages.

The Jaguars also hosted their annual Salute to Service game on Dec. 1 against the Buccaneers. The Jaguars, alongside generous corporate and individual donors, partnered with the Greater Jacksonville Area USO to provide complimentary tickets to more than 6,000 active duty, retired and reservist military personnel. The team once again hosted a special on-field mass enlistment ceremony during halftime at TIAA Bank Field, a tradition that dates back nearly a decade. More than 200 recruits enlisted in all five branches of the U.S. military by taking the oath of enlistment in front of more than 50,000 fans.

Since 2013, the Jaguars have also provided \$1.5 million to help fund the Veterans Resource and Reintegration Center at City Hall, a point of entry for veterans and transitioning military to get assistance on benefits, employment, housing and other services. In addition, the Jaguars have given more than \$300,000 in grants to nonprofit organizations during that span. In 2019, the Jaguars presented \$58,000 in grants to various military focused organizations such as Five Star Veterans Center, Northeast Florida Women Veterans and Yoga 4 Change.







The Jaguars annually celebrate Salute to Service week during the month of November. In 2019, S Ronnie Harrison penned a holiday card to a deployed service member. WR Chris Conley joined a live broadcast of Jaguars All Access aboard the USS Paul Ignatius at Naval Station Mayport. More than 200 recruits enlisted in all five branches of the U.S. military during an oath of enlistment ceremony of the Jaguars game against the Buccaneers.

#### WALTER PAYTON MAN OF THE YEAR

Former Jaguars DL **Calais Campbell** was recognized at the conclusion of the 2019 season by the NFL for his lifetime of leadership and giving-back to the community. On February 1, 2020, Campbell was named the 2019 Walter Payton NFL Man of the Year. The award is considered one of the league's most prestigious honors and recognizes the NFL player that best demonstrates outstanding community service and excellence on the field.

"Calais Campbell's impact extends far beyond the field, into communities throughout Phoenix, Jacksonville and beyond," said NFL Commissioner **Roger Goodell**. "During his 12 seasons in the league, he has been a tremendous role model for the youth he serves through his CRC Foundation and is incredibly deserving of the league's most prestigious honor."

During his time with the Jaguars, Campbell embraced the Northeast Florida community with enthusiasm. He hosted two editions of Christmas with Calais, a holiday shopping spree for local kids who have completed extra lessons in financial literacy. In June 2019, he welcomed 250 kids at the Calais Campbell JaxPAL Youth Football and STEM Camp. Campbell made bi-weekly visits to Northwestern Middle School as part of his CRC Book Club, fostering a reading-friendly community at an underperforming school in downtown Jacksonville. The Pro Bowl defensive lineman made multiple appearances around Northeast Florida, speaking to students at schools to offer them encouragement and a chance to talk about social justice.

Campbell sought to elevate his charitable giving and introduced a new initiative for the 2019 NFL season. Campbell's Season of Giving pledged a specific dollar amount to a different local charity each month during the season based on

several on-field metrics. In 2019, Campbell contributed \$20,000 each to Feeding Northeast Florida (September), the Clara White Mission (October), Wounded Warrior Project (November) and The United Way of Northeast Florida (December). Prior to the return to his hometown when the Jaguars faced the Broncos on Sept. 29, Campbell donated an additional \$5,000 each to several Denver-based charities.





# **JAGUARS UK**



On Aug. 21, 2012, the Jaguars made history by becoming the first NFL team to commit to playing four home games at Wembley Stadium. Owner **Shad Khan**, along with NFL Commissioner **Roger Goodell**, announced that the Jaguars would play one game each season in the United Kingdom from 2013-16.

The Jaguars' footprint in London continues to grow, as the team has registered over 90,000 fans in the U.K. and are the third most popular NFL team in merchandise sales. Below is a look at programs the Jaguars have brought to the UK in an effort to lead the growth of American football:

### JAG TAG

In 2015, the Jaguars launched JagTag, a simplified version of touch American football, tailored to a UK audience, to help encourage more people to play and understand the game. JagTag is now played in a range of schools across London, Newcastle, Manchester and Portsmouth with more than 14,000 children now engaged in the program each year. Thanks to the first-ever Sport England Grant for an American sports program, further geographical expansion throughout the U.K. is planned for 2019, making the game even more accessible to kids across the country. For the first time in 2018, kids involved in the JagTag program became eligible for the LGT Vestra US Gridlron Grant, a co-funded scholarship initiative provided by the Jaguars and Partner LGT Vestra US, offering two deserving recipients a full university scholarship in the UK each year.

### REWARD ROWS

In 2016, the Jaguars launched the first Reward Rows program to provide 180 children taking part in the JagTag program the chance to attend the Jaguars game at Wembley for free. In 2018, thanks to the Jaguars Founding Partner LGT Vestra US, the Jaguars increased the number of participants to 560 to reward them for their involvement in JagTag, good behavior and involvement in the community. 2019 saw the program return for its fourth year, expanding up to all of the newly acquired schools taking part in JagTag and continuing to provide kids playing football throughout the UK with a reason to work hard and to better themselves. The Jaguars welcomed 563 youth to their 2019 game at Wembley Stadium as part of the Jaguars Reward Rows program. The youth traveled from all over the UK including as far as Glasgow, Scotland and were seated in rows 1 – 10 in each corner of the stadium.

### JAGUARS ACADEMY

The fourth Jaguars Academy took place in 2019, with over 100 amateur British and European American football players and coaches attending the three-day residential camp at Brunell University in London. The academy is aimed at players age 18 and above, as well as amateur coaches, and this year's program featured Jaguars alumni **Tony** 



**Boselli** and **Mark Brunell**, as well as other NFL legends and coaches. Scouts from 3Step were also in attendance on the lookout for UK talent. The academy aims to help improve the skill, tactics and overall knowledge of the sport with an attempt to help raise the standard of the amateur game in the U.K. as well as provide a pathway for U.K. players to further their football experience at a U.S. college.





# THE SPORTS COMPLEX



### TIAA BANK FIELD

Since their inaugural season in 1995, the Jacksonville Jaguars have played their home games in downtown Jacksonville, Fla., at what is now known as TIAA Bank Field. In its life span, the stadium has been in an almost-perpetual state of evolution through innovation, brought on by the vision and leadership of the team's owner, **Shad Khan**. Since January of 2012, Khan and the City of Jacksonville together have spent more than \$170 million improving the fan experience at TIAA Bank Field and constructing Daily's Place. It now boasts some of the most unique stadium assets in the country.

### THE BANK

In June 2018, the Jaguars home stadium became known as TIAA Bank Field when EverBank became part of TIAA's retail financial services business. The Jaguars and TIAA Bank began a relationship in 2010, which was extended in 2012 to run through 2025. Fans in Duval County have affectionately nicknamed the stadium "The Bank", and on key defensive possessions, the video boards will encourage the crowd to "Lock Down The Bank!"



### **LARGER THAN LIFE**

TIAA Bank Field is the proud home of two of the world's largest instadium video boards, which made their debuts in 2014. Each 362 feet wide and 60 feet high, the two massive end zone displays are wider than the length of a football field and turned on their sides would be taller than the Statue of Liberty. The video boards feature 13mm HD pixel spacing and are capable of showing any combination of live action, instant replays, vivid graphics, colorful animations, up-to-theminute statistics, scoring information and sponsor advertisements. The wide-angle viewing capability provides fans with a clear view of the displays from any seat in the stadium.

### A NEW WAY TO "TAIL"GATE

The big cats welcomed some new furry friends cheering them on from TIAA Bank Field in 2018 with the introduction of Pet Paradise Park, the NFL's first in-stadium dog park. Located on the south Sky Patio, the park welcomed approximately 300 preselected dogs throughout the past two seasons, including those of a few Jaguars players. The park regularly hosts fan sweepstakes winners, Pet Paradise customers and special guests from the Jacksonville Humane Society. Pet Paradise Park features a large artificial turf play area, a bone-shaped swimming pool and a veterinarian on call at all times.



### **JUST KEEP SWIMMING**

Perhaps no feature at TIAA Bank Field is more well-known than the two Axalta Spas located on the top deck in the north end zone. Constructed in 2014, the two swim spas are still one-of-a-kind around the NFL and allow locals and visitors alike to cool off in the hot Florida sun. Guests can lounge in shaded cabanas in between dips in the pool and enjoy full concierge service. They can also join the party in the center of the north deck at TIAA Bank Field.



### **READY TO ROCK**

In 2019, TIAA Bank Field was one of only 13 venues in the U.S. to play host to **The Rolling Stones'** hugely successful NO FILTER Tour. It was the first time The Stones had visited Jacksonville in nearly 30 years, but the second large stadium tour to visit in less than a year. In 2018, TIAA Bank Field also welcomed home-town favorites **Lynyrd Skynyrd** and guests **Kid Rock** and **Jason Aldean** to a sold-out Labor Day concert to kick off the season. During its 25-year lifespan, TIAA Bank Field has served as the home for Super Bowl XXXIX, every TaxSlayer Gator Bowl and the annual Florida-Georgia college football rivalry.







# It's time for a plan

Accomplishing a goal, big or small, starts with a plan. From high-yield banking to home lending and beyond, TIAA Bank offers solutions that can help you secure your future and tackle your dreams.

Put your plan into motion at TIAABank.com/jags







# THE SPORTS COMPLEX

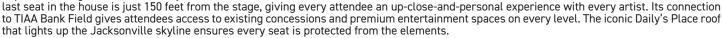


### DAILY'S PLACE

Capitalizing on the ever-expanding intersection of sports and entertainment, Owner **Shad Khan** partnered with the City of Jacksonville to open Daily's Place in May 2017. Representing a portion of a \$90 million shared investment in TIAA Bank Field, the state-of-the-art facility includes a 5,500-seat amphitheater and the Dream Finders Home Flex Field, the team's indoor practice facility.

Daily's Place, the first-ever amphitheater connected to an NFL stadium, has hosted nearly 448,000 music fans at nearly 100 shows to date, including performances by **Kenny Chesney, Sting, Bob Seger, Post Malone, Zac Brown Band** (pictured right), **Blink-182** and **Mary J. Blige.** Daily's Place has also welcomed an additional 180,000 guests for non-musical events in the amphitheater and flex field, such as festivites prior to and during Florida-Georgia, TaxSlayer Gator Bowl and Jaguars games.

Inspired by Radio City Music Hall, the unique, three-tiered, vertical design of the amphitheater at Daily's Place offers unparalleled sight lines from every seat in the venue. The



Due to the impact of COVID-19 on the music industry, Bold Events and Daily's Place sought to elevate local musicians struggling with the closing of many live music venues, festivals, private events, restaurants and bars. In May, Daily's Place introduced a new weekly online concert series, "Session 904 with **Josh Lambo**," as a way to showcase up-and-coming local musicians. Session 904 streams weekly on Daily's Place Facebook page. In addition to providing a platform for the best and brightest of local musicians, it simultaneously supported them through the solicitation of donations on their behalf.

"I love football, I love sports, I love competing, but music is my passion," said Session 904 host and Jaguars K **Josh Lambo**, "With the pandemic, the live shows, events and concerts have been canceled. We still need to be able to support our local talent and musicians."



### **JAGUARS PRACTICE FACILITIES**

The Jaguars practice and play at TIAA Bank Field. The team has an indoor practice facility and three outdoor practice fields, which allows them to host training camp, youth football camps and several other events at The Bank.

### DREAM FINDERS HOMES FLEX FIELD

On the south side of the amphitheater, just steps away from the Jaguars locker room, is the 94,000-square foot Dream Finders Homes Flex Field at Daily's Place. The facility opened in July 2017 and has become an integral part of the Jaguars' ongoing training regimen, especially during the summer months that often bring an afternoon thunderstorm. The flex field features a regulation size football field with more than 20 feet of auxiliary space around the artificial playing surface. At its highest point along the 50-yard-line, the roof rises nearly 80 feet. Flanked on the north and south side by massive airplane hangar doors, the facility can be used independently or opened up to the amphitheater. When the doors are closed to the flex field, the space is fully climate-controlled.



### DREAM FINDERS HOMES PRACTICE COMPLEX

On the northwest corner of TIAA Bank Field sits the Dream Finders Homes Practice Complex, the Jaguars' primary practice site. It features three full-size outdoor fields and is used for Jaguars practices, OTAs, training camp as well as a variety of community and youth initiatives. In 2019, a Cool Zone was added to the practice complex. The 3,450-square-foot building is divided into three sections, the first of which offers an air-conditioned area for players to cool down during practice and an area for athletic training staff to attend to any players needing treatment. The second section provides additional storage for equipment. The third section of the building is a covered overhang for exercise bikes and strength and conditioning equipment. Outdoor speakers and a sound system were installed to play music at practice.





# THE ROAR AND JAXSON DE VILLE



### THE ROAR



**THE ROAR**, the Jacksonville Jaguars cheerleaders, are an integral part of the Jaguars entertainment package during all home games. Under the direction of **Christy Stechman Zynda**, these NFL cheerleaders captivate fans with their high-energy dance routines. When not on the playing field, they serve as goodwill ambassadors for the Jaguars and the NFL by participating in community, corporate and charitable events throughout Jacksonville and the surrounding areas. Members of THE ROAR have been featured in the Sports Illustrated Swimsuit Edition and in Maxim, and they have been featured in hundreds of television, radio, print and online interviews. All of this is in addition to the hours of rehearsal preparing for game performances and THE Jr. ROAR Cheerleader program and halftime show.

THE ROAR has traveled nationally and internationally to represent the Jaguars and the NFL. They have performed at Walt Disney World, Universal Orlando, Atlantis, Beaches Negril, Senior Bowl and at many events during Super Bowl week in several host cities. THE ROAR has entertained at NFL events in Mexico City and London. Our leading ladies also spend time entertaining our United States troops. Over the years, THE ROAR has visited many of the bases in the continental United States and the Walter Reed National Military Medical Center, along with bases in Greenland, Honduras, Curacao, Egypt, Bahrain, Afghanistan, Kuwait, Puerto Rico and the Andros Island.

THE ROSTER			
NAME	OCCUPATION	HOMETOWN	YEAR
Abby	Student	Jacksonvillle	2
Alexandria	Business Analyst	Jacksonville	5
Alyvia	Makeup Artist	Chicago	2
Ashley	Billing Administrator	Norfolk, Va.	2
Belinda	Paralegal	Cocoa Beach, Fla.	4
Brittany	Nanny/Business Owner	Brunswick, Ga.	2
Dominick	Resource Teacher	Chesapeake, Va.	4
Eden	Student	Green Cove Springs, Fla.	2
Erin	Teacher	Jacksonville	2
Hailee	Dance Instructor	Jacksonville	2
Kayla	Senior Authorization Coordinator	Jacksonville	3
Kaylee	Marketing Specialist	Jacksonville	4
Keiko	Dance and Yoga Instructor	Yokohama, Japan	3
Kinsey	Recreation Specialist and Dance Instructor	Jacksonville	5
Lauren	Lawyer	Long Island, N.Y.	2
Lisa	Assistant Fashion Buyer	Jacksonville	2
Marisa	Military, Welfare Recreation Assistant	Chicago	2
Meredith	Business Assistant	Bonifay, Fla.	4
Nijah	Registered Nurse	Jacksonville	5
Rachel	Legal Assistant	Fort Lauderdale, Fla.	5
Sandy	Model	Portland, Maine	3
Sara	Clinical Sales Representative	Jacksonville	3
Taylor	Esthetician	Jacksonville	2

### **JAXSON DE VILLE**

NFL EXPERIENCE: 25th season
HEIGHT: 8.5 paws (about 7 feet)

WEIGHT: 403 pounds (not a whisker more)

BIRTH DATE: November 30, 1993

**HOW ACQUIRED:** Was a stray cat found by Wayne Weaver during the construction of TIAA Bank Field and has never left, despite being asked multiple times.

FIRST APPEARANCE: August 18, 1996, Jaguars vs. 49ers preseason game

**COLLEGE:** Denied admission due to size, but got his MBA from an online college, which he uses quite often when he wants to sound important.

**SEASON:** Has never seen action in an NFL-sanctioned game ... Has played in several halftime games against some very good Pop Warner teams (9- and 10-year olds) and has done quite well ... The league still refuses to make bigger helmets so he can play ... Due to that, he remains a starter at his All-Pro position, "Left Out!"

**STATS:** In 2019, completed his 24th straight season as "The Self-Proclaimed GREATEST MASCOT TO EVER LIVE!" ... does any other stat matter?









# **OWNER SHAD KHAN**





SHAD KHAN OWNER JOINED JAGUARS: 2012

**Shad Khan**, described in a Forbes magazine cover story in 2012 as the "New Face of the American Dream," and recently by the same magazine as one of the world's greatest living business minds, saw his goal of owning an NFL team become reality on Dec. 14, 2011, in a unanimous 32-0 vote by NFL owners in support of his purchase of the franchise.

After closing on the purchase of the Jaguars on Jan. 4, 2012, Khan has been an active owner on NFL matters, a fan-friendly owner for the Jaguars and a tireless supporter for the continued advancement of the Jacksonville community, particularly its downtown.

Khan's passion for the National Football League also took root long before his entry into the league. His dream of one day owning an NFL team began while watching games with his fraternity brothers in the basement of the Beta Theta Pi house as a student at the University of Illinois. Through the success of his own business, Flex-N-Gate, his dream came true 40 years later.

A longtime leader and visionary in the automotive parts industry, Khan was familiar with Jacksonville long before purchasing the team. Jacksonville's port at one time was the United States' largest for automobile shipments, and Khan's fledgling Flex-N-Gate business brought him to Jacksonville's Blount Island terminal to install his patented bumpers on the import vehicles, all part of his company's formative steps toward becoming a global power in the hypercompetitive automotive parts industry.

Flex-N-Gate is currently ranked by Automotive News as the seventh largest original equipment supplier in North America, the 45th largest supplier in Europe and the 31st largest supplier in the world. Flex-N-Gate employs more than 23,000 people at 67 manufacturing facilities and nine product development and engineering facilities throughout the United States, Canada, China, Mexico, Argentina, Brazil, Germany, France and Spain. Flex-N-Gate's major product lines include complete bumper assemblies, mechanical assemblies, exterior plastic trim, stamped body-in-white and chassis assemblies, forward and signal lighting and plastic tailgate assemblies, and complex welded structural assemblies for the light vehicle market.

In March 2017, Flex-N-Gate Group further expanded its European presence by acquiring seven former Plastic Omnium businesses in Europe – four in France, one in Spain and two in Germany – thereby boosting the company's ability to serve European OEM customers with capabilities and technologies that will enhance Flex-N-Gate's existing international OEM relationships.

Today, Flex-N-Gate has a global footprint reaching from Canada to Argentina and from the United States into Europe and Asia. The company's clients include all of the major automotive manufacturers in North America, Japan and Europe. In 2007, Khan received the Minority Business Leadership Award from the National Minority Supplier Development Council and has continued to earn honors throughout the world for his example as a successful minority business owner, which extends to the NFL, as, in 2011, he became the first team owner of minority ethnicity in league history.

Khan chairs two important NFL committees – the Legalized Sports Betting Committee, to which he was appointed chairman in 2018, as well as the influential Business Ventures Committee, which he has led since 2016. Khan also sits on the NFL Network Committee, the Finance Committee and the Health and Safety Committee, and his vision for international growth, both for his Jaguars and the NFL, has been celebrated throughout sports and business circles as being the only team owner who made a long-term commitment to annually play in the important London and UK market. His initial four-year agreement to play one home game in each season from 2013 to 2016 was extended through the 2020 season, with all games scheduled for Wembley Stadium, the national stadium of England.

In 2013, Khan complemented his sports club portfolio with his purchase of Fulham Football Club, established in 1879 as the oldest professional club in London. Fulham's famed home ground, Craven Cottage, is currently undergoing a spectacular renovation with the introduction of Fulham Pier – a one-of-a-kind , mixed-use destination that will also serve as the club's new spectator stand on the banks of the River Thames.

In September 2016, Khan purchased full ownership of Four Seasons Hotel Toronto, regarded universally as one of the premier destinations in the luxury hotel segment anywhere in the world. The property, located in the fashionable Yorkville neighborhood, continues to be managed by Four Seasons Hotels and Resorts and deepens Khan's roots in Canada, where Flex-N-Gate operates 11 plants in Ontario.

In 2019, Khan and his son Tony launched All Elite Wrestling, a new wrestling league featuring world-class talent that is giving fans a new wrestling experience for the first time in 20 years. AEW Dynamite premiered last fall on TNT as Wednesday's No. 1 wrestling show and became TNT's biggest premiere in five years, reaching in six months more than 44 million people across all platforms with more than 100,000 live event tickets sold. It was also announced last fall that Khan would be the lead investor in the Black News Channel, which made its debut earlier this year and is available in more than 50 million households nationwide.

Khan and his wife, Ann, are philanthropic leaders both in Jacksonville as well as in Illinois, where they met as students while attending the University of Illinois. Since 2012, the Khans have focused their charitable giving in the Jacksonville community through the Jaguars Foundation. Through the Foundation, they provided more than \$1.4 million in grants in 2012, \$1.6 million in 2013, \$1.7 million in 2014, \$2.1 million in 2015, \$2.5 million in 2016, \$3.1 million in 2017 and \$1.7 million in 2018. These grants support children's and family programs, the NFL/Jaguars Play 60 youth fitness and youth football programs, military and veterans, women's health issues, neighborhood revitalization and other NFL and team-related initiatives.

Significant grant support has been provided for key initiatives. The Khan family's strong commitment to our military and veterans includes a \$1.5 million partnership with the City of Jacksonville's Veterans Resource and Reintegration Center at City Hall, now in its sixth year of operation. A major contribution was made to the Baptist Health Foundation resulting in a \$2.3 million endowment to help bring the nationally-renowned MD Anderson Cancer Center to the Baptist Health downtown campus in Jacksonville. Khan and the Jaguars Foundation also responded to the devastation wrought in northeast Florida by Hurricane Irma in 2017 with a gift of \$1 million to the United Way of Northeast Florida's First Coast Relief Fund and donated 5,000 tickets to the Jaguars' home opener to first responders and local residents impacted by the hurricane. And, most recently, Khan personally donated \$1 million to Jacksonville-area efforts dedicated to COVID-19 relief and response.

In 2018, Khan, an immigrant himself, joined 65 North Florida residents originally from 38 different countries to take their final step in saying the "Oath of Allegiance" in front of 65,000 fans to officially become Naturalized U.S. Citizens at halftime of the Jaguars' home game against Washington on December 16. It marked the first-ever U.S. citizenship ceremony held during an NFL game, a tradition Khan now continues each year. The previous year, in celebration of the Jaguars' AFC Wild Card matchup against the Buffalo Bills on Jan. 7, 2018, Khan and the Jaguars Foundation donated 500 tickets to refugees and immigrants from around the world who have settled in the Jacksonville area, while an additional 500 tickets were given to families from Puerto Rico in Florida who had been displaced by the destruction from Hurricane Maria.

Khan shares his passion for the American dream with his family, and he and his wife Ann have passed on their commitment to work and service to their two grown children, Tony and Shanna. Tony is the Jaguars' senior vice president for football administration and technology.



# PRESIDENT MARK LAMPING





MARK LAMPING PRESIDENT JOINED JAGUARS: 2012

**Mark Lamping** was named president of the Jacksonville Jaguars on Feb. 13, 2012. Now in his 27th year as an executive in professional sports, Lamping became the Jaguars' first president since the end of the 1996 season.

Lamping's career highlights include 13 years as a marketing executive with Anheuser-Busch, 14 seasons as president of Major League Baseball's St. Louis Cardinals and four years as CEO of New Meadowlands Stadium Company where he oversaw the construction and operation of MetLife Stadium, home to the New York Giants and New York Jets of the NFL. The Giants' 2012 Super Bowl victory enabled Lamping to become one of the few sports executives to have received both a Super Bowl ring and World Series Championship ring. Lamping earned his World Series ring as president of the St. Louis Cardinals following their 2006 championship season.

As president of the Jaguars, Lamping oversees all team business operations in addition to managing other **Shad Khan**-driven initiatives such as Bold Events and the proposed Lot J master mixed-use development for property adjacent to TIAA Bank Field. In 2013, Lamping was named as a non-executive board member of Fulham Football Club in London, Khan's Sky Bet Championship club, and he is involved with the expansion of the Riverside Stand at the team's stadium, Craven Cottage.

The Jaguars under Lamping's direction have completed a number of major fan-friendly enhancements to TIAA Bank Field including the installation of the world's largest video boards in 2014, the complete renovations of the Stadium Club sections, the construction of the 5,500-seat Daily's Place amphitheater which opened in 2017 and numerous other amenities that have helped to transform the stadium into a national destination for top sports and entertainment events alike. Lamping also serves on the NFL Stadium Security and Fan Behavior Committee.

Lamping previously served as president and CEO of the New Meadowlands Stadium Company, LLC beginning in 2008. The New Meadowlands Stadium Company was the joint venture formed between the New York Giants and the New York Jets to develop the \$1.6 billion stadium in East Rutherford, N.J. Lamping was responsible for managing the construction, sales, marketing and operation of MetLife Stadium, which opened in April 2010. In addition to numerous awards, in both 2010 and 2011, Billboard magazine named MetLife Stadium as the highest grossing stadium in North America. Lamping also helped lead the successful bid to host the 2014 Super Bowl, which was the first Super Bowl played in an open-air stadium in a cold weather city.

Lamping was the president of the St. Louis Cardinals for 14 years, from Sept. 1, 1994 until March 31, 2008. In addition to the club's 1996, 2000, 2001, 2002 and 2005 Central Division titles and 2004 National League Championship, the Cardinals earned their 10th World Championship in 2006. In 1999 and again 2003, the Cardinals were honored by United Sports Fans of America as Major League Baseball's Fan Friendly Team for their superior efforts to make a day at the ballpark more affordable and enjoyable. In addition to managing the club's business and facility operations, Lamping led the Cardinals' new ballpark initiative, and on April 10, 2006, the Cardinals officially dedicated the new privately financed ballpark, Busch Stadium. The perfect ending to the inaugural season at new Busch Stadium was the Cardinals winning their 10th World Championship.

From 1989 to 1994, Lamping served as Anheuser-Busch's group director of sports marketing. In that position, he managed all domestic and international sports marketing activities for Anheuser-Busch's beer brands, including sponsorship agreements with the Olympics, FIFA World Cup and all major professional sports, including Major League Baseball, the National Football League, the National Hockey League and the National Basketball Association. Lamping also oversaw Bud Sports Productions, Anheuser-Busch's TV and radio sports production company.

Lamping joined Anheuser-Busch in 1981 in the company's Corporate Planning Executive Development Program. He then served in a variety of positions including district sales manager in Southern Illinois and Central Iowa, senior brand manager for new products and director of sales operations before being named group director of sports marketing in 1989.

Lamping currently serves on the boards of directors of the American Cancer Society CEOs Against Cancer, Jacksonville Chapter of the American Heart Association, Jacksonville Civic Council, JAX Chamber, JAXUSA Policy Council, Ronald McDonald House Charities of Jacksonville, Inc., and Special Olympics Florida Advisory Council. In 2015, Lamping was honored as Community Champion by the North Florida Chapter of the Multiple Sclerosis Society and received Community Connections' Florence N. Davis Award for Community Achievement. In addition, in 2017 Lamping was inducted into the First Coast Business Hall of Fame and received the Living and Giving Award from the Juvenile Diabetes Research Foundation.

While in St. Louis, Lamping was involved in a variety of charitable organizations, including boards of directors, Habitat for Humanity and St. Louis Cardinals Community Fund; chairperson of the Make-A-Wish Foundation Golf Classic in 1997, 1998, and 1999; chairman of the St. Louis Archdiocese Catholic Charities 2000 and 2001 Christmas Appeal and he also served as a chairperson for Pope John Paul's 1999 visit to St. Louis.

In 1998, Lamping was also honored in St. Louis as Man of the Year by the local chapter of Sudden Infant Death Syndrome Resources and received the James O'Flynn Award from St. Patrick's Center in recognition of his work to help the homeless in the St. Louis area. In addition, Lamping was the recipient of the Catholic Youth Council 2000 Community Achievement Award and the 2001 Marianist Youth Medal. Big Brothers and Big Sisters of St. Louis honored Lamping with its 2001 Legacy Award. In 2006, Lamping was presented the Gateway Leadership Award from the International Leadership Network. Lamping has been inducted into the Vianney High School Hall of Fame and was named 2000 Alumnus of the Year for outstanding achievement by Rockhurst University.

A St. Louis native, Lamping holds a Bachelor of Science degree in accounting from Rockhurst University in Kansas City and a master's degree in business administration from Saint Louis University. Mark and his wife Cheryl have three children; Brian, Lauren, and Timothy, and six grandchildren.



President Mark Lamping and former Jaguars S Rashean Mathis celebrate the renovation of Englewood High School's locker room. The Jaguars completed a more than \$100,000 renovation to Englewood's locker room in September 2019 at Mathis' alma mater in celebration of the Jaguars' historic 25th season.



# GENERAL MANAGER DAVE CALDWELL





DAVE CALDWELL GENERAL MANAGER JOINED JAGUARS: 2013

Dave Caldwell is in his eighth year as the general manager of the Jaguars after being named to the post on Jan. 8, 2013. A veteran of more than 20 years in the NFL, Caldwell spent five seasons (2008-12) with the Atlanta Falcons before joining the Jaguars. Previously with the Carolina Panthers and Indianapolis Colts, Caldwell was with teams that went to the playoffs in 13 of his first 17 NFL seasons in Carolina, Indianapolis and Atlanta. Caldwell has drafted six Pro bowl players during his tenure with the Jaguars, including DE Josh Allen and WR DJ Chark Jr., in addition to signing three more players that earned Pro Bowl bids during their tenure in Jacksonville (DL Calais Campbell, DT Malik Jackson, CB A.J. Bouye). He has had more drafted players make the Pro Bowl in his time with the team (2013-20) than any other general manager during their tenure.

During the 2020 NFL Draft, Caldwell selected multiple players in the first round for the first time during his tenure as the general manager, drafting CB CJ Henderson with the ninth overall pick and DE/OLB K'Lavon Chaisson with the 20th overall pick. In 2020 free agency, the team added two former Pro Bowlers in LB Joe Schobert (Cleveland) and TE Tyler Eifert (Cincinnati).

In 2019, the team's first-round draft selection, DE **Josh Allen**, became the first rookie in franchise history to earn a Pro Bowl bid and earned first-team All-Rookie honors after breaking the team's rookie sack record (10.5). Jacksonville's sixth-round pick QB **Gardner Minshew II** broke franchise rookie records for single season passing yards (3,271) and single season passing TDs (21). Allen, Minshew and second-round pick OL **Jawaan Taylor** all made the Pro Football Focus All-Rookie Team.

In 2017, Caldwell acquired a free agency class highlighted by the additions of Campbell from Arizona, Bouye from Houston and S Barry Church from Dallas. In the 2017 NFL Draft, Caldwell selected seven players, including first-round RB Leonard Fournette with the fourth overall pick and OL Cam Robinson in the second round (34th overall).

In the 2016 NFL Draft, Caldwell chose seven players (six defensive), including first-round selection CB **Jalen Ramsey** with the fifth overall pick, LB **Myles Jack** in the second round (36th overall) and DE **Yannick Ngakoue** in the third round (69th overall). On Jan. 17, 2017, the Pro Football Writers of America announced that both Ramsey and Ngakoue were named to their All-Rookie Team for their 2016 performances.

Caldwell's 2015 draft class, highlighted by third-overall pick DE **Dante Fowler Jr.**,, combined to appear in 62 games with 27 starts in 2015. Second-round RB **T.J. Yeldon** started all 12 games in which he appeared and third-round OL **A.J. Cann** started 13 of 14 games in 2015.

In the first round of the 2014 draft, Caldwell drafted QB **Blake Bortles** with the third overall selection and WRs **Allen Robinson** and **Marqise Lee** in the second round. The three players started a combined 144 games in Jacksonville.

Caldwell reshaped the roster in his first season with the Jaguars with 68 different players appearing on the active roster during the 2013 regular season, the third-most in the NFL, and 31 players finishing the season with the club that were not on the roster the previous season. Caldwell and his staff made 151 transactions from the preseason to the conclusion of the 2013 regular season during their opening campaign.

Caldwell served the 2012 season as the Falcons' director of player personnel where he was responsible for both college and pro scouting efforts under Falcons General Manager **Thomas Dimitroff**. Caldwell spent his first four seasons with the Falcons as the director of college scouting, overseeing Atlanta's college area and regional scouts.

In Caldwell's five seasons in Atlanta, the Falcons advanced to the postseason four times and were the only NFC team to post five consecutive winning seasons. The Falcons had a 56-24 regular season record in Caldwell's tenure. Several of the players responsible for the Falcons' success were drafted during Caldwell's time including WR Harry Douglas (3rd round, 2008), DE Kroy Biermann (5th round, 2008), LB Sean Weatherspoon (1st round, 2010), WR Julio Jones (1st round, 2011) and RB Jacquizz Rogers (5th round, 2011)


Prior to joining the Falcons, Caldwell spent 10 seasons (1998-2007) with the Indianapolis Colts under General Manager **Bill Polian**, helping to build a roster that claimed a victory in Super Bowl XLI and consisted of multiple Pro Bowl players drafted by the club. Caldwell was the western regional scout in his final two seasons with the Colts where he covered major college football conferences, including the Pac-10, Big 10 and Big 12. He joined the Colts in 1998 as an area scout and remained in that role for seven seasons, covering the Midwest and West Coast regions.

In 1996, Caldwell broke into the NFL as a scouting assistant with the Carolina Panthers, where he spent two seasons. He served as the liaison between the college scouting director and multiple area scouts while focusing on draft preparations.

In September 2016, Caldwell and his wife, Joelle, chaired the 18th Annual Toast to the Animals, an event to raise money for the Jacksonville Humane Society that attracted more than 500 influential residents of the First Coast, including philanthropists, business leaders and professionals. Caldwell has served on the Board for the Jacksonville Humane Society for three consecutive years.

Caldwell graduated with a bachelor's degree in finance/business administration in 1996 from John Carroll University where he was a two-year letterman at outside linebacker and played from 1992-96. A native of Buffalo, N.Y., he and his wife have one son, David Michael II.

CALDWELL'S CAREER			
Year	Team	Position	
2013-	Jacksonville Jaguars	General Manager	
2012	Atlanta Falcons	Director of Player Personnel	
2008-11	Atlanta Falcons	Director of College Scouting	
1998-2007	Indianapolis Colts	Area Scout	
1996-97	Carolina Panthers	Scouting Assistant	
		•	





# FRONT OFFICE





JULIAN DUNCAN CHIEF MARKETING OFFICER JOINED JAGUARS: 2018

**Julian Duncan** joined the Jaguars in 2018 as chief marketing officer. He is responsible for leading the strategic and creative development of all marketing, branding, digital, experiential, and promotional strategies and tactical execution platforms for the Jaguars and Bold Events.

Duncan has more than a decade of brand management and marketing experience with two globally recognized sports brands, Nike and Under Armour. Throughout his journey in the sports apparel industry, Duncan crafted marketing strategies and drove execution at the global, geography and territory levels elevating performance and lifestyle products across a myriad of sport categories, in partnership with global sport and cultural icons including LeBron James, Stephen Curry, Serena Williams and Dwayne "The Rock" Johnson.

His path to the Jaguars organization also included stops in Dusseldorf, Germany and Regina, Saskatchewan where he played football in NFL Europe and the Canadian Football League, respectively.

Duncan has a specific passion for increasing minority participation in the marketing field and currently pursues this via his role on the advisory board of the Marcus Graham Project, whose mission is to identify, expose, mentor and train ethnically diverse women and men in various aspects of marketing and brand management.

Duncan is a native of Houston, and a proud alum and former student-athlete from Rice University, where he earned a dual degree in Sport Management and English, and an MBA from the prestigious Jones Graduate School of Management.

He currently resides in St Johns, Fla. with his wife, Antoinette, and their, children Sydney and Alexander.



DAN EDWARDS SENIOR VICE PRESIDENT OF COMMUNICATIONS JOINED JAGUARS: 1994

**Dan Edwards** is the Jaguars senior vice president of communications. He is responsible for the Jaguars' communications division which includes public relations, digital media content and broadcasting. One of six current Jaguars staff members who have been with the franchise since its first year in 1994, Edwards is in his 27th year with the Jaguars and his 37th season in the NFL.

Edwards joined the Jaguars as executive director of communications in May 1994 with ten seasons of NFL experience with the Pittsburgh Steelers, the Miami Dolphins and the league office. He was promoted to vice president in 2003, when the Jaguars' community relations and internet content departments were added to his responsibilities and to senior vice president in 2010.

Edwards began his NFL career as a public relations intern in the NFL office in New York after receiving a scholarship from NFL Charities. He spent the 1984 football season working in publicity for the Miami Dolphins, who played in Super Bowl XIX that year, before joining the Steelers.

During Edwards' nine years with the Steelers, the last seven as public relations director, the team's public relations staff received the Pete Rozelle Award from the Pro Football Writers of America. Edwards has worked with the NFL staff at 27 of the 54 Super Bowls played, and one Pro Bowl.

Prior to entering the NFL, Edwards worked in professional baseball as an administrative assistant with the Eugene (Ore.) Emeralds, a Class-A affiliate of the Cincinnati Reds at that time. He played football and baseball for Montgomery College (Md.) before transferring to the University of Oregon.

Edwards received his undergraduate degree in business administration with a major in management from the University of Oregon, and a master's degree in sports administration/facility management from Ohio University. In 2004, he attended the NFL-Stanford Program for Managers at Stanford University and for ten years he served as an adjunct professor in sport communication at the University of North Florida.

Edwards has served on the board of directors of Big Brothers Big Sisters of Northeast Florida and on the University of North Florida Sport Management Advisory Board. A member of the Leadership Jacksonville class of 2009, he and his late wife Tricia have four children: sons Christian and Preston and daughters Danielle and Victoria. Christian works for the Indianapolis Colts and Preston works for the Carolina Panthers.

KELLY
FLANAGAN
SENIOR VICE PRESIDENT AND
CHIEF FINANCIAL OFFICER
JOINED JAGUARS: 2012



Kelly Flanagan, a Jacksonville native, was named the Jaguars' senior vice president and chief financial officer in August 2014 after joining the organization in 2012. Ms. Flanagan is responsible for developing Jaguars-related entities, financial and business planning and development strategies, including business analytics, corporate accounting, and financial reporting and analysis for the Jaguars. Her responsibilities include working closely with the leadership of London-based Fulham Football Club.

Flanagan has extensive experience in sports. Prior to joining the Jaguars, she was a member, along with President **Mark Lamping**, of the executive team at the New Meadowlands Stadium, later MetLife Stadium, home to the New York Giants and New York Jets. Flanagan was involved during the construction and commissioning of the new stadium, ultimately being named controller and lead stadium finance representative to the venue's primary tenants and owners, the Giants and Jets.

Flanagan began her career as a member of the Entertainment & Media Practice of PricewaterhouseCoopers in New York City, where she consulted for both public and private sports and entertainment clients and obtained her C.P.A. license. She has been named a "Game Changer" by Sports Business Journal.

A graduate of Episcopal School of Jacksonville where she currently serves as a member of its Board of Trustees, Flanagan holds an M.S. in sports management from Columbia University and a bachelor's degree in accounting as well as an M.B.A. from the Ervin K. Haub School of Business at Saint Joseph's University in Philadelphia.

CHAD JOHNSON SENIOR VICE PRESIDENT OF SALES AND SERVICE AND CHIEF CONTENT OFFICER JOINED JAGUARS: 2012



Chad Johnson serves as the Jaguars' chief content officer, responsible for bringing together all company-wide content assets including Jaguars and non-Jaguars events, booking and production of shows and creative. His role was expanded in 2018 when he was named chief content officer, adding to his title of senior vice president of sales and service. Johnson continues overseeing sales and revenues in all ticketing areas – including suites, premium seating, season tickets, and group and single game tickets – as well as the team's ticket service and operations departments and the fan experience group.



### FRONT OFFICE



Johnson joined the Jaguars as vice president of sales in May 2012 and was promoted to senior vice president of sales and service in February 2013. His responsibilities grew in 2017 with the addition of Daily's Place, the amphitheater and adjacent flex field that host a variety of concerts and events each year. Daily's Place provides a popular venue for a full year-round schedule, and Johnson's team is charged with all sales, programming and operations for those events. He also works closely with the sales team at Fulham Football Club.

Prior to joining the Jaguars, Johnson worked for the Miami Marlins as senior director, new ballpark sales. During his time with the Marlins, he was responsible for the sales of premium seating, luxury suites and season tickets, and group ticket packages for the Marlins' new ballpark which opened in 2012. Prior to joining the Marlins, Johnson served as senior vice president, sales and marketing for Sunrise Sports & Entertainment and the Florida Panthers Hockey Club. In that role he oversaw all ticket sales and service operations for all the entities associated with Sunrise Sports & Entertainment and the Florida Panthers, including suite sales and premium seating, as well as the club's marketing and broadcasting efforts.

Johnson joined Sunrise Sports & Entertainment in October 2003 as vice president of sales & service, before being promoted in April 2005. Prior to joining Sunrise Sports & Entertainment, Johnson spent five years with the Tampa Bay Lightning as director of sales.

Johnson, who is originally from Chicago, graduated from Augustana College in Rock Island, Ill. Johnson and his wife, MaryBeth, live in Atlantic Beach with daughters Victoria, Cate and Samantha.



SCOTT MASSEY SENIOR VICE PRESIDENT OF CORPORATE PARTNERSHIPS JOINED JAGUARS: 2012

Scott Massey, now in his ninth season with the Jaguars, is responsible for leading the organization's sponsorship sales teams in Jacksonville and London. Both sponsorship teams are tasked with securing new corporate partners, as well as ensuring existing partners receive significant value for their investment with the Jaguars and Jaguars U.K. In 2018, Massey's role expanded to include oversight over Fulham Football Club's sponsorship team in London. Fulham FC is London's oldest football club.

Massey is also responsible for the sponsorship sales efforts for Daily's Place, a 6,000-seat amphitheater in Jacksonville which opened in 2017 and is uniquely connected to TIAA Bank Field. Massey's team negotiated the naming rights agreement with Daily's as well as Founding Partner sponsorships for the new venue.

Prior to the Jaguars, Massey spent nine years at the PGA TOUR as vice president of business development/title sponsor relations. Before moving into the title sponsor capacity, he managed several of the PGA TOUR's largest official marketing partnerships. Prior to joining the PGA TOUR, Massey previously held sales roles with several sports-related companies including International Management Group (IMG), golfweb.com and Quokka Sports.

Massey grew up in Boulder, Colo. and is a graduate of the University of Colorado where he earned his bachelor's degree in finance. He and his wife, Nancy, have two sons, Hanks and Davis.

### HUSSAIN NAQI SENIOR VICE PRESIDENT OF INTERNATIONAL DEVELOPMENT JOINED JAGUARS: 2013



**Hussain Naqi**, based in London, is in his fifth seasons as the Jaguars' senior vice president of international development. He oversees the Jaguars' brand development and sponsorship sales efforts in the United Kingdom and is also responsible for driving synergies between the Jacksonville Jaguars and Fulham Football Club, which share common ownership under **Shad Khan**.

Among the U.K.-based initiatives Naqi oversees are Union Jax, Jaguars Academy, Jaguars Coaching Academy, Jaguars Se7ens Cup, JagTag, Gridiron Grants, Reward Rows and University Scholarship.

Before moving to London, Naqi served in Jacksonville as senior vice president of fan engagement, responsible for oversight of the Jaguars game day operations, in-stadium operations and non-NFL event business. The Jaguars unveiled the two largest video boards in the world in 2014, and Naqi was responsible for the programming, activation and content development of those as well as the spa pools on the north deck when these new game day elements were added, which resulted in a No. 1 overall fan experience ranking in the NFL as voted upon by season ticket members in the league's Voice of the Fan.

Naqi arrived in Jacksonville in 2013 following four years with the New Meadowlands Stadium Company in East Rutherford, N.J., where he served as vice president of business planning and general counsel at MetLife Stadium, the home of the New York Jets and New York Giants.

After beginning his career in the sports industry in 1997 with the law firm of Covington and Burling in Washington, D.C., Naqi served a four-year stint with the National Football League, working in the league's Management Council. After leaving the NFL in 2002, Naqi was named assistant director of enforcement for the NCAA.

Naqi attended Cornell University, earning his bachelor's degree in industrial and labor relations in 1997. In 2003, he returned to school to complete a joint Juris Doctor and Master of Business Administration degree at Northwestern University. While at Northwestern's Kellogg School of Management, he developed a continuing education program for current and former NFL players to equip them with basic business skills during and after their playing careers. Upon graduation, Naqi joined the Executive Development Program with Major League Baseball and the New York Mets, serving two years in that capacity. He is a member of the New York State Bar.

# MEGHA PAREKH SENIOR VICE PRESIDENT AND CHIEF LEGAL OFFICER JOINED JAGUARS: 2013



**Megha Parekh** is the Jaguars' senior vice president and chief legal officer. She is now in her eighth year with the organization. She joined the Jaguars as vice president and general counsel on March 1, 2013 before being promoted to her current position in 2016.

Parekh manages the legal, technology and people development teams at the Jaguars. Her group is responsible for employee training, support and development; technological systems and support for the office and certain systems in the stadium and at the amphitheater; and all legal matters, including transactions, compliance, disputes, risk management, government relations, and insurance. Since joining the Jaguars, Ms. Parekh has worked on **Shad Khan's** acquisition of Fulham Football Club; the public-private funded improvements to TIAA Bank Field, including renovations to the stadium clubs and construction and the 2017 opening of Daily's Place; the extension of TIAA



### FRONT OFFICE



Bank's stadium naming rights; securing Daily's as a naming rights partner for the amphitheater; the selection of new food and beverage and merchandise providers for the facilities; the launch of All Elite Wrestling; and on potential real estate developments around the stadium.

Parekh also serves on the board of the Jaguars Foundation and the Florida Sports Foundation and volunteers with Habitat for Humanity and Crisis Text Line as a crisis counselor.

Prior to joining the Jaguars, Parekh worked in the New York office of the law firm Proskauer, which is an international law firm known for its sports law group. During her time at Proskauer, she worked on public and private acquisitions and financings and securities offerings, including the acquisition of the Jacksonville Jaguars, the Houston Astros and the Cleveland Browns. While at Proskauer, Parekh also worked on a variety of matters including public and private company acquisitions and equity and debt financings.

Parekh was named in December 2012 and 2013 to Forbes Magazine's 30 Under 30 Sports List, which honored the country's top sports athletes and executives under the age of 30 who "represent the entrepreneurial, creative and intellectual best of their generation." More recently, she was selected for Sports Business Journal's 40 Under 40 list in 2018. Parekh has also been named a Woman of Influence (2014) and Ultimate Attorney (2016, 2020) since coming to Jacksonville.

Parekh joined Proskauer in 2009 after graduating magna cum laude from Harvard College and Harvard Law School. While in school, she was a sportswriter for The Harvard Crimson and served as an intern for baseball's Boston Red Sox.



PETER
RACINE
SENIOR VICE PRESIDENT OF
JAGUARS FOUNDATION AND
COMMUNITY IMPACT
JOINED JAGUARS: 2000

**Peter Racine,** the senior vice president of Jaguars Foundation and Community Impact, oversees grant making, community outreach and other charitable initiatives on behalf of the Khan family and the team. The Foundation's mission is to support the community primarily through six major program areas: 1) children, youth and families; 2) military and veterans; 3) women's health and well-being; 4) youth football; 5) the NFL Play 60 youth fitness and nutrition initiative; and 6) community and neighborhood revitalization.

After beginning his nonprofit career as a college volunteer at the Covenant House homeless and runaway youth shelter in New York City, Racine went on to help begin Covenant House shelters in Houston and Toronto. From 1987 to 1992, he and his spouse, Kelly, established Covenant House's programs for street children in Honduras, where he served as executive director. Racine was featured on Dateline NBC for his work with young glue addicts and in Time Magazine for work on behalf of minors exploited by prostitution rings. Upon returning to the United States, Racine was hired as the first executive director of the Northeast Florida Exchange Club Center for the Prevention of Child Abuse, where he served until joining the Jaguars Foundation in September of 2000.

Racine has been a partner in various national and international initiatives, including the Community Partnership for Protecting Children in partnership with the Edna McConnell Clark Foundation; the Early Childhood Violence Prevention Project in partnership with the U. S. Centers for Disease Control and Prevention, University of Florida and Jacksonville Children's Commission; Outreach to Urban Street Children in partnership with the European Economic Community; the Sports Philanthropy Project in partnership with The Robert Wood Johnson Foundation; the JAX-2025 Community Visioning Initiative; the Local Initiatives Support Corporation (LISC), Jacksonville's EPIC neighborhood revitalization initiative in partnership with The Community Foundation; the Jessie Ball duPont Fund and the City of Jacksonville; and the PROJECT 17 initiative to provide full-time athletic trainers in all 17 Duval County public high schools, in partnership with the NFL, Jacksonville Sports Medicine Program, Duval County Public Schools, Jacksonville University and other local partners.

In 2013 and 2018, Racine was the recipient of a Suncoast Regional EMMY® as executive co-producer of the "Jaguars Teen Talk...Game Plan for Success" television show, which was broadcast on all local independent stations, cable and network affiliates.

Racine received his bachelor's degree at Rutgers University in New Jersey and his M.T.S. at Catholic Theological Union in Chicago. He and his spouse Kelly reside in Jacksonville.

LARRY WILSON VICE PRESIDENT OF FACILITY OPERATIONS AND PROGRAMMING JOINED JAGUARS: 2012



Larry Wilson is the Jaguars' senior vice president of facility operations and programming. His responsibilities include management of food and beverage operations, security, merchandise, private events sales for TIAA Bank Field as well as Daily's Place and capital improvements execution. He is also responsible for supporting efforts to bring additional events each year to TIAA Bank Field and Daily's Place through Bold Events.

Prior to joining the Jaguars, Wilson spent 23 years with SMG, now ASM, the world's leading operator of venues including arenas, stadiums, convention centers and performing arts centers. Wilson began his career with SMG in 1993 at the Palm Springs Convention Center, and he spent time in six cities as general manager.


In 2013, Wilson was promoted to regional vice president based in New Orleans, where he oversaw the operations for 22 facilities in 12 markets.

Wilson grew up in Memphis and graduated from the University of Memphis where he earned his bachelor's degree in sports management. He lives in Jacksonville Beach and has two sons, Trace and Jack.



# **HEAD COACH DOUG MARRONE**





DOUG MARRONE HEAD COACH JOINED JAGUARS: 2015 COLLEGE: SYRACUSE

**Doug Marrone** was named the fifth full-time head coach of the Jaguars on Jan. 9, 2017 after previously serving as the team's interim head coach for the final two games of the 2016 season. Marrone was originally hired as the team's assistant head coach-offense/offensive line coach on Jan. 20, 2015, following a two-year stint as the head coach for the Buffalo Bills (2013-14). Since Marrone became the Jaguars head coach in 2017, Jacksonville ranks fourth in sacks (138.0), is tied for second in defensive TDs (11) and ranks 10th in the NFL in rushing yards (5,693). In three seasons as the head coach of the Jaguars, Marrone has coached six players to nine Pro Bowl selections and five players to six All-Pro selections.

Marrone has compiled a 22-28 overall regular season record as Jacksonville's head coach, as well as a 2-1 record in the postseason. In 2019, the Jaguars posted a 6-10 record, winning two of their final three games. Three players were selected to the Pro Bowl in 2020 under Marrone's watch, including thenrookie DE **Josh Allen**, DL **Calais Campbell** and WR **DJ Chark Jr.** Campbell was named to his third consecutive Pro Bowl, becoming the sixth Jaguar to earn at least three Pro Bowls with the team. Campbell finished the season with 56 tackles, 10 tackles for loss, 6.5 sacks, two forced fumbles and fumble return for a TD. He was named to the Pro Football Writers of America All-AFC team and received the prestigious Walter Payton NFL Man of the Year Award. The 2019 rookie class was highlighted by Allen, who led all rookies with 10.5 sacks and sixth-round QB **Gardner Minshew II**, who set franchise rookie records in passing yards (3,271) and passing TDs (21). Minshew, Allen and second-round pick OL **Jawaan Taylor** were all named to Pro Football Focus' All-Rookie Team. Jacksonville's rookies played a combined 5,008 snaps in 2019, fifth-most in the NFL.

In 2018, the Jaguars finished with a 5-11 record, including a 3-4 mark at TIAA Bank Field. The Jaguars had two players selected to the 2019 Pro Bowl: CB **Jalen Ramsey**, making his second consecutive appearance as a Pro Bowl starter, and Campbell.

In his first full season as the team's head coach, Marrone finished the 2017 regular season with a 10-6 record, which was tied for the league's biggest win/ loss improvement (+7) among first-year head coaches (tied with the Rams' Sean McVay). Marrone led the team to an AFC South division title, which was the team's first division crown since winning the AFC Central in 1999. The Jaguars finished the 2017 season with the top-ranked rushing offense (141.4 yards per game) and the league's best pass defense (169.0 passing yards allowed per game) en route to their first playoff berth in a decade. Under Marrone's tutelage, the Jaguars hosted a playoff game for the first time in 18 years, defeating the Buffalo Bills, 10-3, in the AFC Wild Card. The team advanced to the AFC Championship game for the first time since 1999 after defeating the Pittsburgh Steelers, 45-42, in the AFC Divisional round, ultimately falling to the New England Patriots, 24-20.

Marrone's 2017 squad featured six Pro Bowl selections (CB **A.J. Bouye**, Campbell, DT **Malik Jackson**, DE **Yannick Ngakoue**, Ramsey and LB **Telvin Smith Sr.**), while Bouye (second-team), Campbell (first-team), Ramsey (first-team) and Smith (second-team) were all named to the AP All-Pro teams.

In 2016, Marrone's offensive line allowed 34 sacks, 17 fewer than the previous season (51) and 37 fewer than in 2014 (71). The Jaguars' 34 sacks allowed were the fewest sacks allowed by the team since it yielded 31 in 2007. In 2017, the Jaguars set a franchise record with 24 sacks allowed.

In his first season with the Jaguars in 2015, Marrone helped the offensive line protect QB **Blake Bortles**, who set single-season franchise records with 355 completions, 606 pass attempts, 4,428 yards and 35 TDs. In addition, Marrone's squad blocked for rookie RB **T.J. Yeldon**, who accounted for 740 rushing yards and 279 receiving yards in 2015, becoming the first Jaguars rookie to surpass 1,000 scrimmage yards since **Maurice Jones-Drew** (1,377) in 2006.

Prior to joining the Jaguars, Marrone compiled a 15-17 mark as the head coach of the Bills, including a 9-7 mark in 2014, the team's most wins since 2004. He became only the third coach in Bills history to win 15 games in his first two seasons (Marv Levy, 19; Wade Phillips, 21). The Bills had six Pro Bowl selections during Marrone's two seasons.

The Bills had three different players with 60 receptions in 2014 for the first time in team history (Fred Jackson, 65; Sammy Watkins, 62; Robert Woods, 61), and the club produced six individual 100-yard receiving games. Watkins set team rookie records for receptions and receiving yards (982). The Bills ranked sixth in the NFL in 2014 with a plus-seven turnover differential.

In 2013, Marrone's offensive unit led the AFC and finished second in the NFL in rushing (144.2 avg.), while also leading the league with a 95.5 pct. red zone efficiency mark. Rookie QB **E.J. Manuel** started 10 games and set team rookie records for passing TDs (11) and completions (180).

Prior to joining the Bills, Marrone spent four seasons (2009-12) as the head coach of his alma mater, Syracuse, where he led the program to a 21-17 record in his final three seasons. He guided the Orange to an 8-5 mark in 2010 and 2012, and both seasons culminated with a New Era Pinstripe Bowl championship. The Orange set several school records in 2012, including total yards (5,681), passing yards (3,619) and first downs (300). Marrone earned the American Football Coaches Association (AFCA) Region 1 Coach of the Year honors in 2011 and was a finalist for the Liberty Mutual Coach of the Year Award.

Marrone spent seven seasons in the NFL (2002-08) before becoming a collegiate head coach. From 2006-08, Marrone served as the offensive coordinator for the New Orleans Saints. He directed an offense that led the NFL in total offense (391.5 avg. in 2006; 410.7 avg. in 2008) and passing yards per game (281.4 avg. in 2006; 311.1 in 2008) in two different seasons (2006-08). The Saints' offensive line held their opponents to the fewest sacks allowed in the NFL in 2006 (16) and tied for the fewest sacks in the NFL from 2006-08 with 52 despite leading the NFL with 1,868 passing attempts during that span. QB **Drew Brees** captured the NFL passing title in 2006 (4,418 yards) and 2008 (5,069) and became just the second passer in NFL history to eclipse 5,000 passing yards (**Dan Marino**, 1984).

Prior to Marrone's arrival in New Orleans, the franchise had never had a 4,000-yard passer or registered more than 5,700 yards of offense. Brees eclipsed 4,000 passing yards and the offense posted more than 5,700 yards in each of Marrone's three seasons with the Saints. The Saints established a team record with an NFL-best 6,264 yards of offense in 2006, 5,780 in 2007 (4th in the NFL) and led the NFL again in 2008 with 6,571 yards.

In Marrone's first season as an NFL offensive coordinator in 2006, LT **Jammal Brown** was voted to the All-Pro team and to the Pro Bowl in his first year at the position, while OG **Jahri Evans** was a unanimous All-Rookie selection. The Saints ranked fourth in the NFL in 2007 in total offense and set an NFL record for completions (440) and had franchise bests for passing first downs (222), attempts (652), touchdown passes (28) and completion percentage (67.5). In 2008, the Saints led the NFL in total offense while setting team records for points (463), total yards (6,571), net passing yards (4,977), TDS (57) and first downs (354).







Marrone was the offensive line coach of the New York Jets from 2002-05 and the team made two postseason appearances (2002, 2004) with him on the staff. In 2004, the Jets produced the NFL's third-best rushing offense (149.3 avg.) and RB **Curtis Martin** led the NFL with 1,697 rushing yards.

Before arriving in New York, Marrone served as tight ends/tackles coach at the University of Tennessee in 2001. He spent the 2000 season at the University of Georgia as offensive line coach after spending the previous five seasons (1995-99) at Georgia Tech where he was part of three consecutive bowl appearances. He was director of football operations for the Yellow Jackets in 1995 before coaching the tight ends in 1996 and offensive line from 1997-99.

Marrone began his coaching career in 1992 at Cortland (N.Y.) State as the school's tight ends coach before stints as the offensive line coach at U.S. Coast Guard Academy (1993) and Northeastern University in 1994. A native of the Bronx, Marrone was a sixth-round draft pick of the Los Angeles Raiders in 1986 and played two years in the NFL. He played with the Miami Dolphins in 1987 and with the Saints in 1989. He also had playing stints with Pittsburgh, Dallas and Minnesota before closing his career with the NFL Europe's London Monarchs from 1991-92. Marrone was a three-year letterman at Syracuse. He returned to Syracuse and graduated in 1991 with a degree in liberal arts.

Doug and his wife, Helen, have two daughters, Madeline and Annie, and a son, Mack.

#### MARRONE'S COACHING CAREER Year School/Team **Position** 2017-Jacksonville Jaguars Head Coach 2015-16\* 2013-14 Asst. HC-Off./Off. Line Coach Jacksonville Jaguars **Buffalo Bills** Head Coach 2009-12 Syracuse Head Coach New Orleans Saints 2006-08 Offensive Coordinator 2002-05 New York Jets Offensive Line Coach 2001 Tennessee Tight Ends/Tackles Coach 2000 Georgia Offensive Line Coach 1997-99 Georgia Tech Offensive Line Coach 1996 Georgia Tech Tight Ends Coach 1995 Georgia Tech Director of Football Operations 1994 Northeastern Offensive Line Coach 1993 U.S. Naval Academy Offensive Line Coach SUNY Cortland Tight Ends Coach \* Marrone was interim head coach for last two games in 2016

### **44 77** MARRONE'S MENTIONS

"Coach Doug has done an excellent job with the players. Like I said, nobody is perfect – I think he has learned with communicating with the players and just trying to understand us. It is a different generation of guys, too. He has done a tremendous job with us, and he was very understanding this year. I love Coach Doug."

### - RB Leonard Fournette

"I feel like he has done a great job because we definitely faced adversity throughout OTAs, throughout the season. I feel like Coach Doug is a great listener. He listens to us and how we feel and tries to take that into account."

#### - CB DJ Hayden

"He is a great guy. More so than even just a coach, he is a great individual. He brought this team together. This year, we had a lot of distractions, but this team never wavered. We were always family in here, and he is a big reason for that"

#### - WR DJ Chark Jr.

"I know in my heart, like I said before, I can take this team to better roads and can do a better job. The city deserves that, our sponsors [deserve that], [the] people in the building and obviously especially our fans, they deserve that. This community has embraced our players and our coaches, and I can promise you that we'll do a better job for Jacksonville and the Khan family moving forward."

- HC Doug Marrone

# JOE DECAMILLIS

COORDINATOR
JOINED JAGUARS: 2017



**Joe DeCamillis**, with more than 25 years of NFL coaching experience, is in his sixth season with the Jaguars, including his fourth under Head Coach **Doug Marrone**. The 2020 season is DeCamillis' 32nd in the NFL.

Last season, the 2019 special teams unit was ranked fourth in the NFL in the Dallas Morning News' annual special teams rankings. Dallas Morning News columnist **Rick Gosselin** uses a points system based on 22 categories to rank each of the 32 NFL teams' special teams units at the end of each season. P **Logan Cooke** and K **Josh Lambo** became the first teammates to lead the league in net punting average (min. 10 punts) and field goal percentage (min. 15 attempts), respectively, in the same year since net punting average first began being tracked in 2000. Cooke posted a 44.5-yard net punting average in 2019, tied for the highest mark in the NFL (min. 10 punts) and tied for the fourth-highest since the stat began being tracked in 2000. Lambo was named to the Associated Press All-Pro second team, becoming the first placekicker in franchise history to make an Associated Press All-Pro team. Lambo made a franchise single-season record 33 FGs, and his 97.1 pct. FG rate was the highest among NFL kickers with at least 15 attempts.

In 2018, DeCamillis oversaw the special teams unit that finished first in the NFL in opposing kick return average (17.8) and second in opposing punt return average (5.0). Cooke, who was selected in the seventh round of the 2018 Draft, recorded a franchise-record 37 punts inside the 20, the third-most in the NFL and the most among rookies. His 41.3 net punting average was the highest for a single season in franchise history. In Week 15 against Washington, WR **Dede Westbrook** scored a TD on a 74-yard punt return, marking the third-longest punt return in franchise history. Westbrook finished the season with a 14.0 punt return average, the fifth-best in the NFL among players with at least 10 punt returns.

In 2017, DeCamillis oversaw a midseason kicking change as Lambo, who was acquired by Jacksonville prior to the team's Week 7 matchup at Indianapolis, finished the season 19 of 20 on FGs (95.0 pct.), including 12 of 12 at TIAA Field. Lambo's 95.0 field goal percentage was the best mark in Jaguars single-season history among kickers with at least 10 FG attempts. P **Brad Nortman** landed a career-high 29 punts inside the 20, which was tied for fifth in franchise history. DeCamillis' unit also converted on all three fake punt tries, one of which RB **Corey Grant** rushed 56 yards for a TD against the Los Angeles Chargers in Week 10. The special teams unit found success using three different long snappers due to injury.

DeCamillis spent 2015-16 as the special teams coordinator for the Denver Broncos. In 2016, DeCamillis' unit ranked seventh in the NFL in both opponents' punt return average (6.8) and opponents' kickoff return average (20.2), while finishing 11th in the NFL in kick return average (22.9).

DeCamillis' units have accounted for 31 total kick return scores during his 32 seasons coaching special teams in the NFL.

Before returning to Denver, DeCamillis spent two seasons (2013-14) as Chicago's assistant head coach/special teams, instructing a unit that allowed a league-low 18.3 yards per kick return while generating two TD returns (one PR, one KR) and three takeaways. In 2013, WR **Devin Hester** turned in one of the best seasons of his career under DeCamillis, posting his second-highest kickoff return average (27.6) and fourth-highest punt return average (14.2).

Prior to coaching with the Bears, DeCamillis served as special teams coordinator with Dallas from 2009-12. During that time, the Cowboys tied for the most punt return TDs (six) in the NFL, including a franchise-record three in 2010 by the rookie duo of WR **Dez Bryant** (two) and CB **Bryan McCann** (one).

As Jacksonville's special teams coach from 2007-08, DeCamillis' coverage unit ranked second in the NFL in average opponent field position after kickoffs (25.3-yard line) with 34 opponent returns being downed inside the 20-yard line.

DeCamillis had a 10-year run coaching special teams for the Atlanta Falcons (1997-2006)—the first seven years under Head Coach **Dan Reeves**, whom he worked in his first two NFL coaching roles with the Broncos and New York Giants.





He coached special teams for the Giants from 1993-96, as the club accounted for the fourth-most kick return scores (six) in the NFL during that period. RB **David Meggett** tied for second in the league with three punt return TDs during his final two years with the Giants (1993-94), ranking fourth in the NFL with his 11.3-yard punt return average in that two-year span.

DeCamillis began his NFL career in Denver in 1989 assisting with the club's football administration for two years before serving as a defensive quality control coach from 1991-92 under Reeves.

An all-state quarterback and wrestler at Arvada (Colo.) High School, DeCamillis went on to become an All-America wrestler at the University of Wyoming. DeCamillis, who was born on June 29, 1965, is married to Dana, and the couple has two daughters, Caitlin and Ashley.

DECAMILLI	S' COACHING CAREE	R
Year	School/Team	Position
2017-	Jacksonville Jaguars	Special Teams Coordinator
2015-16	Denver Broncos	Special Teams Coordinator
2013-14	Chicago Bears	Asst. Head Coach/Special Teams
2009-12	Dallas Cowboys	Special Teams Coordinator
2007-08	Jacksonville Jaguars	Special Teams Coordinator
1997-2006	Atlanta Falcons	Special Teams Coordinator
1993-96	New York Giants	Special Teams Coordinator



**Denver Broncos** 

**Denver Broncos** 

**Denver Broncos** 

1991-92

1990

1989

JAY GRUDEN OFFENSIVE COORDINATOR JOINED JAGUARS: 2020

Defensive Quality Control

Administrative Assistant

Assistant to GM & Head Coach

The Jacksonville Jaguars announced the hiring of Offensive Coordinator **Jay Gruden** on Jan. 22, 2020. Gruden is in his first season with the Jaguars, his 17th in the NFL and his 26th overall in coaching. From 2014-19, Gruden served as the head coach of Washington's football team.

Gruden accumulated a 35-49-1 record in his six seasons in Washington, including two consecutive winning seasons in 2015 and 2016. In 2019, Gruden helped QB Case Keenum throw for 970 yards and seven TDs from Weeks 15, including a career-high 380 yards and three TDs in Washington's season opener. In 2018, Gruden's squad won at least seven games for their fourth straight season. Washington started the season 6-3 and was 2-0 against the NFC East prior to losing QB Alex Smith to a season-ending leg injury. Smith was one of four QBs to start a game for Washington that season. Gruden's team won seven games in 2017 and set team records in total net yards (6,545), net passing yards (4,758) and yards per play (6.40) in 2016, ranking in the top three in the NFL in all three categories. Gruden helped lead Washington to an NFC East Championship in 2015 after QB Kirk Cousins set then-single-season team records in passing attempts (543), completions (379), passing yards (4,166) and 300-yard passing games (seven). In his first year as Washington's head coach (2014), Gruden guided the team through a campaign in which three different quarterbacks (Cousins, Robert Griffin III and Colt McCoy) recorded victories as starters.

From 2011-13, Gruden served as the offensive coordinator for the Cincinnati Bengals when the team had three consecutive postseason berths, averaging 10 wins per season. This marked the first time in franchise history that the Bengals had three consecutive trips to the postseason. In his first year in Cincinnati in 2011, the club drafted QB **Andy Dalton** in the second round (35th overall), and as a rookie, Dalton led the team to a 9-7 record, including four fourth quarter comeback victories en route to earning Pro Bowl honors. Dalton became the fifth rookie QB in NFL history to throw for at least 3,000 yards and 20 TDs. In Dalton's first three seasons in the NFL, all under Gruden's tutelage as the offensive coordinator, he accumulated a 30-18 regular season record and threw 80 TD passes, the fifth-most in NFL history through a player's first three seasons. Gruden oversaw an offense in Cincinnati that had seven Pro Bowl selections during his three-year tenure, including three consecutive Pro Bowl appearances by WR **A.J. Green**. In Gruden's three years leading the offense in Cincinnati, the Bengals' offense improved in points-per-game from 18th (2011) to 12th (2012) to sixth (2013).

Prior to joining the Bengals, Gruden served two years with the Florida Tuskers of the United Football League from 2009-10. He assumed the roles of head coach and general manager in 2010 and led the Tuskers to their second consecutive championship game appearance. In 2009, he served as the offensive coordinator as the Tuskers compiled a 6-0 regular season record and earned a UFL championship game berth.

Gruden coached for seven seasons (2002-08) with the Tampa Bay Buccaneers, earning a Super Bowl championship as an offensive assistant in 2002. He worked under his brother, Jon, helping guide the Buccaneers to the team's first championship, a 48-21 victory in Super Bowl XXXVII.

Prior to entering the NFL, Gruden spent five seasons coaching in the AFL – as the head coach of the Orlando Predators (1998-2001) and the offensive coordinator of the Nashville Kats (1997).

Gruden played QB for four seasons at the University of Louisville (1985-88) and played in the AFL from 1990-96, including six seasons with the Tampa Bay Storm. He was named the 1992 AFL Most Valuable Player and was honored with induction into the AFL Hall of Fame in 1999. He and his wife, Sherry, have three sons – J.J., Joey and Jack – and a grandson, Trey. Gruden's older brother, Jon, is the head coach of the Oakland Raiders.

GRUDEN'S	COACHING CAREER	
Year	School/Team	Position
2020	Jacksonville Jaguars	Offensive Coordinator
2014-19	Washington	Head Coach
2011-13	Cincinnati Bengals	Offensive Coordinator
2010	Florida Tuskers	Head Coach/General Manager
2009	Florida Tuskers	Offensive Coordinator
2004-08	Orlando Predators	Head Coach
2002-08	Tampa Bay Buccaneers	Offensive Assistant
1998-01	Orlando Predators	Head Coach
1997	Nashville Kats	Offensive Coordinator

# TOM MYSLINSKI STRENGTH & CONDITIONING COORDINATOR JOINED JAGUARS: 2012



**Tom Myslinski** is entering his ninth season with the Jaguars after being named strength and conditioning coordinator on Jan. 27, 2012. Myslinski played nine seasons as an offensive lineman in the NFL, including as a guard on the Jaguars' 1995 inaugural team, and spent three seasons as strength and conditioning coach for the Cleveland Browns.

Myslinski spent two seasons on the collegiate level, serving as strength and conditioning coach for football at North Carolina in 2011 and Memphis in 2010. He was responsible for planning and designing the interior of a \$3 million, 13,000-square-foot weight room at Memphis. Myslinski was instrumental in maintaining a 92 and 88 percent start rate throughout the last two seasons.

A native of Rome, N.Y., Myslinski previously served three seasons (2007-09) with the Browns as the head strength and conditioning coach. He was the club's assistant strength and conditioning coach in 2004 and also worked for the Browns on a part-time basis in 2003. He spent two seasons (2005-06) as head strength and conditioning coach at Robert Morris.

A fourth-round draft pick of Dallas in 1992, Myslinski played in 60 games with 25 starts including stints with Washington (1992), Buffalo (1993), Chicago (1993-94), Jacksonville (1995), Pittsburgh (1996-97, 2000), Indianapolis (1998) and Dallas (1999).

While playing in the NFL, Myslinski served as a volunteer assistant strength and conditioning coach at the University of Pittsburgh from 1998-2001, working primarily with offensive and defensive linemen. Prior to his stint at Pittsburgh, he spent 1996 as the volunteer strength and conditioning coach at the University of North Florida, where he managed all aspects of physical and mental development with the school's student-athletes. He also has served as a martial arts consultant to numerous collegiate athletic programs.





Myslinski developed and patented the "Tunch Punch Ladder" hand agility pad and has trained under offensive line guru **Tunch Ilkin**, who is the developer of the Tunch Punch system, which is used extensively by offensive line coaches throughout the NFL. He has co-authored and published research on the workload monitoring cycle and the development of strength and power using heavy chains and bands in addition to weights.

Myslinski was the first registered and certified strength and conditioning coach (RSCC) by the National Strength and Conditioning Association (NSCA) in the NFL.

Myslinski earned all-conference honors at the University of Tennessee and earned eight varsity letters including four in football and four in track and field. He started at guard for back-to-back SEC championship teams (1989-90) and was also a member of the Volunteers' 1991 NCAA Champion track and field team. He earned a Bachelor of Science degree in kinesiology in 1992 and was a two-time Academic All-SEC member. He later earned his master's degree from the University of Pittsburgh in exercise physiology. Myslinski and his wife, Amy, have three children: Thomas, Emily and Michael.

### MYSLINSKI'S COACHING CAREER

Year	School/Team	Position
2012-	Jacksonville Jaguars	Strength & Conditioning Coord.
2011	North Carolina	Strength & Conditioning Coach
2010	Memphis	Strength & Conditioning Coach
2007-09	Cleveland Browns	Strength & Conditioning Coach
2005-06	Robert Morris	Strength & Conditioning Coach
2004	Cleveland Browns	Asst. Strength & Conditioning Coach



TODD WASH DEFENSIVE COORDINATOR JOINED JAGUARS: 2013

**Todd Wash** is in his eighth season with the Jaguars and his fifth season as the team's defensive coordinator. Wash originally joined the team as the defensive line coach on Jan. 28, 2013 before being promoted to defensive coordinator entering the 2016 season.

Over the last four seasons (2016-19), with Wash serving as the defensive coordinator, the Jaguars' defense ranks first in net passing yards allowed per game (204.0 net passing yards per game allowed), fifth in total defense (323.7 total net yards allowed per game) and fourth in defensive TDs (12) in the NFL during that span. From 2016-19, Jacksonville's defense has had seven players earn 10 total Pro Bowl nods.

In 2019, DL Calais Campbell was named to his third consecutive Pro Bowl, becoming the sixth Jaguar to earn at least three Pro Bowls with the team. Campbell finished the season with 56 tackles, 10 tackles for loss, 6.5 sacks, two forced fumbles and fumble return for a TD. Campbell was named to the Pro Football Writers of America All-AFC team First-round rookie DE Josh Allen led all rookies in the NFL and broke the rookie franchise record with 10.5 sacks. Allen is one of five NFL players over the last 10 seasons to post at least 10.0 sacks and multiple forced fumbles in their rookie season. Allen was named to his first Pro Bowl, as well as being honored on the PFWA All-Rookie Team and Pro Football Focus All-Rookie Team.

In 2018, Wash guided a defense that proved formidable at all three levels, allowing the NFL's second-fewest passing yards per game (194.6), fourth-fewest points per game (19.8) and the fifth-fewest yards per game (311.4). In home games, the Jaguars allowed 15.1 points per game, the league's fewest mark. The Jaguars' defense recorded the seventh shutout in franchise history in Week 13 versus the Colts and were one of eight teams in 2018 to register a shutout.

In 2017, Wash oversaw one of the premier defenses in the NFL and was named Coordinator of the Year by The Sporting News. Jacksonville's defense finished the season ranked first in yards allowed per play (4.61) and passing yards allowed per game (16.9), second in points allowed per game (16.8) and opponents' red zone TD percentage (39.3 percent) and fourth in opponents' third down percentage (33.6 percent). The unit finished the season with 33 takeaways, which set a franchise record. In addition, the team's 55 sacks were the second-most in franchise history only trailing the 1999 season (57).

The defense was led by six Pro Bowlers on all three levels of the defense with Campbell, DL Malik Jackson, LB Telvin Smith Sr., CB A.J. Bouye and CB Jalen Ramsey. Campbell and Ramsey were also both recognized as members of the AP All-Pro First Team.

The Jaguars defensive line emerged as one of the most productive pass rushing units in 2017 as the team finished with 55 sacks, second in the NFL, and had four players register at least eight sacks (Campbell – 14.5, DE **Yannick Ngakou** – 12.0, Jackson – 8.0 and DE **Dante Fowler Jr.** – 8.0). The team's 55 sacks were the second-most in franchise history trailing the 1999 season (57). The Jaguars had the NFL's best passing defense in the regular season, holding opponents to a 68.5 passer rating and allowing just 169.9 net passing yards per game, both the fewest in the NFL. Bouye led the group with six INTs and 19 passes defensed, while Ramsey recorded four INTs and 17 passes defensed. Barry Church and Tashaun Gipson Sr., recorded four INTs apiece, combined for 15 passes defensed and were third and fifth, respectively, on the team in tackles.

Smith led the team in tackles with 102 (76 solo) and also recorded 12 tackles for loss, 1.0 sack, three INTs (one INT-TD), five passes defensed, one forced fumble and two fumble recoveries, one of which he returned for a score. LB **Myles Jack** finished second on the team in tackles with 90 (66 solo) and played his best football in the playoffs, finishing the 2018 postseason with 19 tackles (16 solo), 1.0 sack, one forced fumble, one fumble recovery, three passes defensed, two tackles for a loss and one INT.

Wash's defense displayed continued improvement throughout the 2016 season. His unit finished the year ranked sixth overall in yards per game allowed, including 215.3 yards passing allowed that was fifth in the NFL. In addition, the Jaguars' front seven limited opponents to 3.82 yards per carry, which was tied for sixth-best in the league. The Jaguars finished particularly strong, tallying the most passes defensed in franchise history during the months of December and January (32), and a franchise-best 13 passes defensed against Tennessee in Week 16. Jacksonville's defense also had 80 tackles for loss, fourth in the NFL, while Smith set a career-high with 14 stops behind the line of scrimmage. On third downs, Wash's troops finished the season with an impressive 37.1 third down percentage, which ranked eighth in the NFL, including a dominant 7.7 (one for 13) percent against Denver in Week 13.

Wash also mentored two record-breaking rookies in Ramsey and Ngakoue. Ngakoue broke the then-single-season Jaguars rookie record when he posted 8.0 sacks. He joined LB **Tamba Hali**, LB **Terrell Suggs**, LB **Julius Peppers** and LB **Charles Haley** as the only rookies in NFL history to post at least 8.0 sacks, four forced fumbles and one INT. Ramsey also posted a standout rookie campaign under Wash, as the shutdown corner led all NFL rookies with 14 passes defensed. Ramsey joined CB **Marcus Peters** as the only rookie CBs over the last eight seasons to register 50 tackles, one pick six and one forced fumble during their inaugural year. Ramsey, who held receivers to 50 or fewer receiving yards in coverage in 10 of 16 games, was tasked with following the opponents' number one wideout on six occasions.

In 2015, the team ranked 15th (106.8) in opponent rushing yards per game, an improvement from 27th (127.1) in 2014. The Jaguars also ranked fifth in opponent rushing average (3.68), up from 12th (4.07) in 2014. In addition, DL Jared Odrick led the team with 5.5 sacks, while DE Andre Branch and DT Roy Miller III had 4.0 sacks apiece. Jacksonville's defense tied for the NFL's fourthmost sack-fumbles (8.0) in 2015.

Wash has also tutored a productive pass rush. The Jaguars ranked sixth in the NFL with 45.0 sacks in 2014, the fourth-most in franchise history and most since 2005. Among the 45.0 sacks, 37.0 were credited to defensive linemen. The Jaguars forced five fumbles in Week 12 at Indianapolis, the most in single-game franchise history. Sixth-year DT Sen'Derrick Marks had the best statistical season of his career, totaling 8.5 sacks, 15 tackles for loss and 16 QB hits. Veteran DE Chris Clemons registered eight sacks and second-year DE Ryan Davis notched a career-high 6.5 sacks. In Wash's first year with the Jaguars in 2013, the club improved its sack total from 20.0 in 2012 to 31.0 and totaled 19.0 sacks in the last seven games.

Prior to arriving in Jacksonville, Wash coached the Seahawks defensive line from 2011-12 and helped the unit rank sixth in the NFL in yards per game (319.2), third in fewest points allowed (17.5), first in opponents' passer rating (73.2) and fifth in takeaways (62) during that span. The Seahawks registered an 11-5 regular season record in 2012, the third-best mark in franchise history, and advanced to the Divisional round of the playoffs. The Seahawks led the NFL by allowing a franchise-record low 15.3 points per game and ranked fourth in total defense (306.2 yards per game).

Wash entered the NFL coaching ranks with the Buccaneers, where he spent four seasons (2007-10), serving the last three as defensive line coach. Prior to joining the Buccaneers, Wash had two stints (2002-03, 2005-06) as an assistant coach at his alma mater, North Dakota State. While with the Bison, Wash coached the defensive line and coordinated the run defense. In between appointments at NDSU, he spent the 2004 season as defensive coordinator/





linebackers coach at Missouri Southern State. Wash began his coaching career at Fort Lewis College in 1996 as defensive coordinator and was promoted to head coach/defensive coordinator for three seasons (1997-99). He worked as defensive coordinator at Nebraska-Kearney from 2000-01.

A two-time All-North Central Conference outside linebacker at North Dakota State, Wash played on two national championship teams with the Bison in 1988 and 1990. A preseason All-American and team captain in 1991, he had a tryout as an undrafted rookie with the Houston Oilers in 1992. He holds two degrees from NDSU, including a bachelor's degree in physical education (1994) and a master's in athletic administration (1996).

Wash, born July 19, 1968, and his wife, Darci, have two daughters, Alyssa and Jenae, and one son, Marcus. Darci was an All-America basketball player at NDSU and played on three national championship teams. She was inducted into the Bison Athletic Hall of Fame in 2012.

WASH'S COACHING CAREER			
Year	School/Team	Position	
2016-	Jacksonville Jaguars	Defensive Coordinator	
2013-15	Jacksonville Jaguars	Def. Line Coach/Run Game Coord.	
2011-12	Seattle Seahawks	Defensive Line Coach	
2008-10	Tampa Bay Buccaneers	Defensive Line Coach	
2007	Tampa Bay Buccaneers	Defensive Quality Control	
2005-06	North Dakota State	Defensive Line Coach	
2004	Missouri Southern State	Defensive Coordinator/LBs	
2002-03	North Dakota State	Defensive Line Coach	
2000-01	Nebraska-Kearney	Defensive Coordinator	
1997-99	Fort Lewis College	Head Coach/Def. Coordinator	
1996	Fort Lewis College	Defensive Line Coach	



MARK COLLINS LINEBACKERS COACH JOINED JAGUARS: 2017

Mark Collins was hired as the team's linebackers coach on Jan. 26, 2017 and is in his fourth season with the club.

In 2019, Collins' unit saw 11 different players appear at linebacker for the Jaguars, led by LB **Leon Jacobs** with 14 appearances and LB **Austin Calitro** with 13 appearances. LB **Myles Jack** started all 11 games in which he played in 2019 prior to finishing the season on the reserve/injured list and led the LB corps with 66 tackles (42 solo). LB **Donald Payne** became the Jaguars full-time starter at LB in Week 13 and posted 58 tackles through the last four weeks of a season, the most in the NFL during that span. Payne was signed as a veteran free agent on Oct. 22, 2019.

Under Collins' guidance, LBs **Telvin Smith Sr.** (134) and Jack (107) each recorded career highs in 2018 in tackles as Smith's tackle tally ranked as the sixth-most in the NFL. Smith finished with two INTs and was one of two players in the NFL to record at least 130 tackles and register a pick six. Jack, who recorded the first TD of his career in Week 1, and Smith were the only LB duo in the NFL to each record at least 100 tackles and a pick six in 2018. Jack was one of three players in the NFL to play 100 percent of his team's defensive snaps, joining Broncos S **Justin Simmons** and Eagles S **Malcolm Jenkins**.

In 2017, Collins' unit produced the team's top two tacklers, as Smith led the team in tackles with 102 (76 solo) and also recorded 12 tackles for a loss, 1.0 sack, three INTs (one INT-TD), five passes defensed, one forced fumble and two fumble recoveries, one of which he returned for a score. Jack finished second on the team in tackles with 90 (66 solo) and played his best football in the playoffs, finishing the postseason with 19 tackles (16 solo), 1.0 sack, one forced fumble, one fumble recovery, three passes defensed, two tackles for a loss and one INT.

Prior to joining the Jaguars, Collins served as the outside linebackers coach with the New York Jets in 2016, and oversaw the development of rookie OLB **Jordan Jenkins** and the progression of fourth-year OLB **Sheldon Richardson**, who won Defensive Rookie of the Year honors in 2013 and earned a Pro Bowl appearance in 2014. In his inaugural season in the NFL, Jenkins totaled 40 tackles (22 solo), including 2.5 sacks, while Richardson led the team with 13 tackles for loss and finished the year with 62 total tackles (38 solo). In his first

year with the Jets in 2015, Collins' crew had four different OLBs register sacks, led by rookie third-round selection **Lorenzo Mauldin** (4.0). Mauldin registered all his sacks after Week 8, finishing with the most by a Jets rookie since 2012. Richardson, in his third season, registered 5.0 sacks, his second consecutive season with at least 5.0 sacks. Veteran OLB **Calvin Pace** added 3.0 sacks, his eighth consecutive season totaling at least 3.0 sacks.

Prior to joining the Jets, Collins spent four seasons with the Atlanta Falcons from 2010-14, serving as a defensive assistant from 2010-13 and working with the outside linebackers in 2014. While serving as the defensive assistant (2010-13), Collins assisted with the defensive line and a run defense that registered a tackle for loss once every 10.2 rushing attempts.

Before entering the NFL coaching ranks, Collins spent 11 seasons at the collegiate level, with stops at Louisiana–Monroe, Georgia, Georgia Southern, Elon and Michigan after getting his start in coaching at his alma mater, East Tennessee State.

In 2009, Collins served as the safeties coach at the University of Louisiana-Monroe after a two-year stint at the University of Georgia. From 2007-08, Collins spent two seasons at the University of Georgia as a graduate assistant. During one season at Georgia, the Bulldogs finished the season as the No. 2-ranked team in the final Associated Press poll.

In 2006, Collins worked at Georgia Southern as the outside linebackers coach and tutored AFCA first-team All-American **John Mohring**, while also working with the special teams units for the Eagles. In 2005, Collins served as a defensive coordinator at Elon University, helping the Phoenix defense finish with the third-best total defense in the Southern Conference. From 2003-04, Collins worked at the University of Michigan and helped the Wolverines win two consecutive Big Ten championships and make back-to-back Rose Bowl appearances. Collins served as the assistant linebackers coach in 2003 and coached the offensive line in 2004.

Following his playing career, Collins spent four seasons at his alma mater, East Tennessee State, serving as the assistant defensive backs coach (1999), outside linebackers coach (2000), defensive line coach/special teams coordinator (2001) and outside linebackers coach/special teams coordinator (2002).

Collins, a native of Sault Ste. Marie, Mich., is a 1998 graduate of East Tennessee State where he earned a bachelor's degree in finance. As a four-year starter at defensive end and outside linebacker, Collins won the John Robert Bell Award, given to the player who displays intensity, loyalty and work ethic, and was the team's captain in 1997. Collins was also a National Football Foundation College Hall of Fame Scholar in 1995-96. Collins and his wife, Tiffany, have one daughter, Kendall.

COLLINS'	COACHING CAREER	
Year	School/Team	Position
2017-	Jacksonville Jaguars	Linebackers Coach
2015-16	New York Jets	Outside Linebackers Coach
2014	Atlanta Falcons	Outside Linebackers Coach
2010-13	Atlanta Falcons	Defensive Assistant
2009	Louisiana-Monroe	Safeties Coach
2007-08	Georgia	Graduate Assistant
2006	Georgia Southern	Linebackers Coach
2005	Elon	Defensive Coordinator
2004	Michigan	Offensive Line Coach
2003	Michigan	Assistant Linebackers Coach
2002	East Tennessee State	OLBs/Special Teams Coordinator
2001	East Tennessee State	DL/Special Teams Coordinator
2000	East Tennessee State	Outside Linebackers Coach
1999	East Tennessee State	Assistant Defensive Backs







JOE DANNA **SAFETIES** JOINED JAGUARS: 2017

TONY GILBERT COACH JOINED JAGUARS: 2020



Joe Danna in entering his second season as the Jaguars' secondary coach safeties after originally joining the team as the assistant secondary coach on Jan. 23, 2017. He is in his 13th season of coaching in the NFL.

Since Danna joined the staff in 2017, the Jaguars have allowed the NFL's fewest passing yards per game (200.2) in that span. In 2019, S Jarrod Wilson did not miss a snap for the Jaguars, seeing action in all 1,049 defensive plays. Wilson was one of five players in the NFL to play 100 percent of their team's defensive snaps in 2019. Wilson started all 16 games at FS for the Jaguars and led the team with 73 tackles (52 solo) in 2019.

Danna found success in 2018 when he assisted with the secondary. The Jaquars limited opponents to 194.6 net passing yards per game, the league's second-lowest mark and fifth-lowest in franchise history. Jacksonville allowed 17 passing TDs, tied for the third-fewest in franchise history and second-fewest in the NFL in 2018. CB Jalen Ramsey led the Jaguars with three INTs, earning his second consecutive Pro Bowl berth. The Jaguars had six players from the secondary record at least one INT, including CB A.J. Bouye, S Barry Church, S Tashaun Gipson Sr., S Ronnie Harrison, CB D.J. Hayden and Ramsey.

In 2017, the Jaguars had the NFL's best passing defense, holding opponents to a 68.5 passer rating, the lowest mark in the NFL, and allowing just 169.9 net passing yards per game, the fewest in the NFL. Bouye led the group with six INTs and 19 passes defensed, while Ramsey recorded four INTs and 17 passes defensed as they both earned their first career Pro Bowl berths. Church and Gipson recorded four INTs apiece, combined for 15 passes defensed and were third and fifth, respectively, on the team in tackles.

While Danna served as the defensive backs coach with the Jets in 2016, CBs Marcus Gilchrist and Marcus Williams tied for the team lead with two INTs apiece. The unit also saw six players finish with at least five passes defensed, including Williams (six), S Calvin Pryor (six), CB Buster Skrine (six), CB Darryl Roberts (six), CB Darrelle Revis (five) and CB Juston Burris (five).

In 2015, Danna joined the New York Jets as the defensive backs coach and helped Williams lead the team in INTs, picking off six passes despite playing in fewer than 27 percent of the defensive snaps.

In 2008, Danna secured his first coaching opportunity in the NFL with the Atlanta Falcons, where he served as a defensive assistant for two seasons (2008-09). Danna then spent the following two seasons (2010-11) with the Miami Dolphins as the assistant defensive backs coach before returning to Atlanta as the defensive backs coach for the 2012-14 seasons.

As a player, Danna was a four-year letterman and two-year starter at wide receiver for Central Michigan. Danna earned several accolades during his time as a player, including Scholar Athlete of the Year, Special Teams Player of the Year, the team's Leadership and Motivation Award and First-Team Mid-American Academic recognition. Danna earned his bachelor's degree in elementary education and social studies with a language arts minor from Central Michigan. The Midland, Mich., native and his wife, Nicole, have two sons, Luke and Zack, and a daughter, Lindsey.

linebackers coach after being h	hired on June 12, 2020.	_
Drien to injuing the January	Cilhant anant tura assessa (2016	10) at Cameral

Prior to joining the Jaguars, Gilbert spent two seasons (2018-19) at Central Florida where he served as the defensive quality control coach. He arrived at Central Florida after serving as a defensive quality control specialist & assistant linebacker coach at North Carolina from 2015-17.

Prior to working at North Carolina, Gilbert served as the defensive coordinator & linebackers coach at John Milledge Academy (Milledgeville, Ga.) from June 2014 - May 2015. Previously, he served as the assistant defensive backs coach & linebacker coach at Georgia Military College from July 2013 - May 2014. Prior to joining the staff at the Georgia Military College, he coached the defensive line & linebackers for six months (Jan. – June) at East Mississippi Community College. Prior to that, Gilbert served as a defensive graduate assistant & assistant linebackers coach at Auburn in 2012 after one season (2011) as the assistant strength and conditioning coach at Georgia.

After an impressive playing career at the University of Georgia where he earned All-SEC Second-Team honors as a senior and started every game at middle linebacker, Gilbert was drafted by the Arizona Cardinals in the sixth round of the 2003 NFL Draft and also played for the Jacksonville Jaguars (2003-07) and the Atlanta Falcons (2008-09).

A native of Macon, Ga., Gilbert and his fiancé, Sonia, have four children: Isaiah, Jacobi, Amir, and Brianna.

GILBERT'S COACHING CAREER		
Year	School/Team	Position
2020	Jacksonville Jaguars	Assistant Linebackers Coach
2018-19	UCF	Defensive Quality Control Coach
2015-17	North Carolina	Defensive Quality Control
		Specialist/Assist. LBs Coach
2014-15	John Milledge Academy	Defensive Coordinator/LBs Coach
2013-14	Georgia Military College	Defensive Line/LBs
2013	East Mississippi Comm	Defensive Line/LBs
2012	Auburn	Defensive Graduate Assistant
		& Assistant Linebackers Coach
2011	Georgia	Assistant Strength & Conditioning

**CONDITIONING ASSOCIATE** JOINED JAGUARS: 2014



Sean Karpf is in his third season as a strength and conditioning associate working under Strength and Conditioning Coordinator Tom Myslinksi. Karpf was promoted to his current role after spending the previous two years as a strength and conditioning intern with the Jaguars.

Karpf first joined the Jaguars organization in 2014 and served in numerous departments, including technology, ticket operations, ticket sales and athletic training, where he worked closely with Director of Player Health and Performance Scott Trulock.

### DANNA'S COACHING CAREER

Year	School/Team	Position
2019-	Jacksonville Jaguars	Secondary Coach - Safeties
2017-18	Jacksonville Jaguars	Assistant Secondary Coach
2015-16	N.Y. Jets	Defensive Backs Coach
2012-14	Atlanta Falcons	Defensive Backs Coach
2010-11	Miami Dolphins	Assistant Defensive Backs Coach
2008-09	Atlanta Falcons	Defensive Assistant
2007	James Madison	Defensive Backs Coach
2006	Georgia Southern	Defensive Backs Coach
2005	Central Michigan	Wide Receivers Coach
2003-04	Central Michigan	Safeties Coach
2002	Central Michigan	Wide Receivers Coach
2001	Georgia	Graduate Assistant





Prior to working with the Jaguars, Karpf served in the United States Army from 2007-13, where he was a sergeant with the 82nd Airborne. He earned a Purple Heart for his service and has been heavily involved with the Wounded Warrior Project, a nonprofit organization that offers programs, services and events for veterans.

Karpf graduated with a degree in kinesiology from Jacksonville University and is currently pursuing his masters at California University of Pennsylvania in performance enhancement and injury prevention. He graduated from Orange Park (Fla.) High School in 2003 and now resides in Jacksonville with his wife, Brandy, and his children, Marissa and Zachary.

KARPF'S	KARPF'S COACHING CAREER			
Year	School/Team	Position		
<u>Year</u> 2018	Jacksonville Jaguars	Strength & Conditioning Assoc.		
2017 2014-15	Jacksonville Jaguars	Strengh & Conditioning Intern		
2014-15	Jacksonville Jaguars	Strength & Conditioning Intern		



JESS LANGVARDT STRENGTH AND CONDITIONING ASSOCIATE JOINED JAGUARS: 2013

Jess Langvardt is in his eighth season on the Jaguars coaching staff as a strength and conditioning associate working under Strength and Conditioning Coordinator Tom Myslinski. Prior to joining the Jaguars, Langvardt spent the 2012 season with Tulane as assistant strength and conditioning coach.

Langvardt previously served as head strength and conditioning coach at his alma mater, Sterling College, in 2012 and spent the 2011 season as an intern with the Indianapolis Colts.

Prior to working with the Colts, Langvardt earned his master's degree from the University of Memphis where he coached from 2009-11. His main responsibilities were assisting with football under three different football strength coaches, including Myslinski, while also working directly with softball and men's and women's golf.

Langvardt was a four-year letterman in football and baseball at Sterling College and earned his bachelor's degree in exercise science, while also getting his teacher's certification. He played three years for the Wichita Wild professional indoor football team. He served as an assistant coach for four seasons (2005-08) at his alma mater following graduation.

Langvardt and his wife, Jessie, reside in Jacksonville with their sons, Ryker and Tyce, and their daughter, Bria.

LANGVARDT'S COACHING CAREER			
Year School/Team		Position	
2013-	Jacksonville Jaguars	Strength & Conditioning Assoc.	
2012	Tulane	Asst. Strength & Conditioning Coach	
2012	Sterling College	Strength & Conditioning Coach	
2009-11	Memphis	Strength & Conditioning Coach	



MIKE MALLORY ASSISTANT SPECIAL TEAMS COORDINATOR JOINED JAGUARS: 2013

**Mike Mallory** enters his eighth season as part of the Jaguars special teams coaching unit in 2020. He has 34 years of coaching experience, including 22 years at the collegiate level.

Last season, P Logan Cooke and K Josh Lambo became the first teammates to lead the league in net punting average (min. 10 punts) and field goal percentage (min. 15 attempts), respectively, in the same year since net punting average first began being tracked in 2000. Cooke posted a 44.5-yard net punting average in 2019, tied for the highest mark in the NFL (min. 10 punts) and tied for the fourth-highest since the stat began being tracked in 2000. Lambo was named to the Associated Press All-Pro Second Team, becoming the first placekicker in franchise history to make an Associated Press All-Pro team. Lambo made a franchise single-season record 33 FGs, and his 97.1 percent FG rate was the highest among NFL kickers with at least 15 attempts.

In 2018, Mallory assisted Special Teams Coordinator **Joe DeCamillis** with the special teams unit that finished first in the NFL in opposing kick return average (17.8) and second in opposing punt return average (5.0). The 2018 special teams unit was ranked seventh in the NFL in the Dallas Morning News' annual special teams rankings. Dallas Morning News columnist **Rick Gosselin** uses a points system based on 22 categories to rank each of the 32 NFL teams' special teams units at the end of each season. Cooke, who was selected in the seventh round of the 2018 draft, recorded a franchise-record 37 punts inside the 20, the third-most in the NFL and the most among rookies. His 41.3 net punting average was the highest for a single season in franchise history. In Week 15 versus Washington, WR **Dede Westbrook** scored a TD on a 74-yard punt return, marking the third-longest punt return in franchise history. Westbrook finished the season with a 14.0 punt return average, the fifth-best in the NFL among players with at least 10 punt returns.

In 2017, Mallory assisted a unit that underwent a midseason kicking change as Lambo was acquired and finished the season 19 of 20 on FGs (95.0 percent), including 12 of 12 at TIAA Bank Field. Lambo's 95.0 field goal percentage was the best mark in Jaguars single-season history among kickers with at least 10 FG attempts.

Mallory's special teams unit led the NFL in 2015 in yards per punt return (11.7), ranked second in opponent net punting average (36.4), sixth in opponent gross punting average (43.9) and 10th in gross punting average (46.3). Mallory's unit also had an impressive season returning punts. Rookie WR **Rashad Greene Sr.**, who returned a punt 73 yards for a TD, returned 18 punts for 301 yards (16.7 average) in 2015. Greene's 73-yard punt return was the fourth-longest in Jaguars history and the first-ever punt return for TD by a Jaguars rookie.

Mallory previously spent five seasons (2008-12) with the New Orleans Saints, four as assistant special teams coach and one as assistant secondary coach. From 2008-10 and in 2012, Mallory worked solely with the Saints' special teams unit. He assisted in the development of K Garrett Hartley and P Thomas Morstead. Morstead and S Chris Reis played an important role in its Super Bowl XLIV victory with the successful execution of "Ambush" at the beginning of the second half with the surprise onside kick.

He had a standout career as a linebacker at Michigan, twice earning All-Big Ten honors and was a two-year captain. He was a finalist for the 1985 Butkus Award, given to the nation's premier linebacker. During his collegiate career, he played in four bowl games and graduated with a bachelor's degree in sports administration.

A native of Bowling Green, Ohio, Mallory is from a distinguished football family. He is the son of **Bill Mallory**, who has served as a head coach at Indiana, Colorado, Northern Illinois and Miami University (Ohio). His brother, Doug, is currently the defensive backs coach for the Atlanta Falcons. His youngest brother, Curt, is currently the secondary/pass game coordinator for the University of Wyoming.

Mallory and his wife, Kim, have a daughter, Kathryn, and a son, William.

Year	School/Team	Position
2017-	Jacksonville Jaguars	Asst. Special Teams Coord.
2013-16	Jacksonville Jaguars	Special Teams Coordinator
2008-12	New Orleans Saints	Asst. Special Teams Coach
2007	Louisville	Secondary Coach
2006	Kansas	Linebackers Coach
2004-05	Illinois	Defensive Coordinator/LBs
2003	Illinois	Linebackers Coach
2001-02	Illinois	Secondary Coach
2000	Maryland	Linebackers Coach
1996-99	Northern Illinois	Defensive Coordinator/DBs
1993-95	Rhode Island	Defensive Coordinator/LBs
1991-92	Eastern Illinois	Linebackers Coach
1988-90	Kent State	Def. Line/LBs Coach
1986-87	Indiana	Graduate Assistant







BEN MCADOO QUARTERBACKS COACH JOINED JAGUARS: 2020

**Ben McAdoo** was hired as the team's quarterbacks coach on Feb. 12, 2020. McAdoo has 17 seasons of coaching experience, including 14 seasons in the NFL. Most recently, McAdoo served as the head coach of the New York Giants from 2016-17 after serving as the team's offensive coordinator from 2014-15.

As head coach of the Giants, he led the team to an 11-5 record in 2016 en route to a playoff berth. He tied **Dan Reeves** for the most victories by a Giants head coach in his first season with the team and became the fourth coach in franchise history to lead the Giants to the playoffs in their first season.

From 2014-15, McAdoo served as the Giants' offensive coordinator and under his command, the unit ranked eighth in total offense (369.6 yards per game) and ninth in points per game (25.0), respectively. New York scored 420 points in 2015, the fifth-highest total in team history, while their 5,952 net yards was the third-most in franchise annals.

Both WR **Odell Beckham Jr.** (2014 and 2015) and QB **Eli Manning** (2015) earned Pro Bowl honors during McAdoo's tenure as offensive coordinator. Manning threw for the third-most TDs (65) in the NFL over that span, while Beckham's 25 receiving TDs were the most in the NFL.

Before joining the Giants, McAdoo spent eight years as an assistant coach with the Green Bay Packers, the first six as the team's tight ends coach and the final two as the quarterbacks coach. During his tenure in Green Bay, the Packers earned six playoff berths, won four NFC North titles and defeated Pittsburgh in Super Bowl XLV.

He mentored the Packers quarterbacks from 2012-13 and helped Green Bay finish sixth in passing yards (266.8 per game) in 2013, despite missing Pro Bowl QB **Aaron Rodgers** for seven games due to a fractured collarbone. Along with Rodgers, three other players started at quarterback – **Matt Flynn, Scott Tolzien** and **Seneca Wallace** – and Green Bay won the NFC North. In Rodgers' seven games played, he completed 66.6 percent of his passes and threw for 17 TDs and a passer rating of 104.9.

In McAdoo's initial season as the Packers' QBs coach, Rodgers completed 371 of 552 attempts for 4,295 yards and 39 TDs against only eight INTs. Rodgers led the league in passer rating (108.0) and earned second-team Associated Press All-Pro honors.

McAdoo coached the Packers' tight ends from 2006-11. In 2011, he helped then -fourth-year TE **Jermichael Finley** return to the field following a season-ending knee injury suffered the previous year. Finley was named a Pro Bowl alternate after playing in all 16 games for the first time and setting new career highs with 767 yards and 8 TDs, while matching his previous career best with 55 catches.

McAdoo entered the NFL in 2004 with the New Orleans Saints as an offensive assistant/quality control coach. He had a brief stint at Stanford University in 2005 prior to joining the San Francisco 49ers as an assistant offensive line/quality control coach.

	СЛП	nnva		alli Ma	CAREER
1.7			иши		LAKFFK
м			-1-1-1		

School/Team	1	Position
Jacksonville	Jaguars	Quarterbacks Coach
New York Gia	ints	Head Coach
New York Gia	ints	Offensive Coordinator
Green Bay Pa	ackers	Quarterbacks Coach
Green Bay Pa		Tight Ends Coach
San Francisc	o 49ers	Offensive Line/Off. Quality Control
New Orleans	Saints	Offensive Quality Control Coordinator
Pittsburgh		Graduate Assistant
Fairfield		Offensive Line and TEs Coach
Michigan Sta	te	Graduate Assistant
Indiana Area I	High School	Assistant Coach
Homer-Center	High School	Assistant Coach
New York Gia Green Bay Pa Green Bay Pa San Francisc New Orleans Pittsburgh Fairfield Michigan Sta Indiana Area I	ints ackers ackers o 49ers Saints te High School	Offensive Coordinator Quarterbacks Coach Tight Ends Coach Offensive Line/Off. Quality Control Offensive Quality Control Coordinate Graduate Assistant Offensive Line and TEs Coach Graduate Assistant Assistant Coach

Prior to working in the NFL, McAdoo spent four years coaching at the collegiate level with stops at Michigan State (2001), Fairfield University (2002), Pittsburgh (2003) and Akron (2004).

He attended Indiana University of Pennsylvania where he earned a degree in health and physical education and later earned a master's degree in kinesiology from Michigan State. McAdoo is married to Toni, a fellow native of Homer City, Pa., and they have a daughter, Larkin, and a son, BJ.

### KEENAN MCCARDELL WIDE RECEIVERS COACH

WIDE RECEIVERS COACH JOINED JAGUARS: 2017



**Keenan McCardell** was hired as the wide receivers coach on Jan. 20, 2017 and is in his fourth season overseeing the group. A two-time Pro Bowl selection and two-time Super Bowl champion, McCardell played six seasons (1996-2001) with the Jaguars totaling 499 receptions, 6,393 yards and 30 TDs, which all rank second in team history to this day.

In 2019, the Jaguars were one of three teams in the NFL to have three WRs with at least 650 receiving yards. WRs **DJ Chark Jr.** (1,008), **Chris Conley** (775) and **Dede Westbrook** (660) became the first trio of wide receivers in franchise history to record at least 600 receiving yards apiece. Chark led the team with 1,008 receiving yards during his sophomore campaign and became the first Jaguars receiver to eclipse the 1,000-yard receiving mark since former WRs **Allen Robinson** and **Allen Hurns** did so in 2015. En route to his first career Pro Bowl nod, Chark recorded 10 receptions of at least 30 yards in 2019, tied for fourth in the NFL. Chark joined former WRs **Allen Robinson** (13 in 2015) and **Jimmy Smith** (12 in 1998) as the only players to make at least 10 catches of 30 or more yards in a single season in franchise history.

After WR Marqise Lee suffered a season-ending knee injury during the 2018 preseason, McCardell called upon his unit's youngest members to fill the void. Westbrook set career highs and led the team with 66 receptions, 717 receiving yards and five TDs. In his second season, Westbrook posted the first 100-yard game of his career on Sept. 30 against the New York Jets and hauled in a career-long 61-yard TD on Sept. 16 against New England. In addition, the former college Biletnikoff Award winner joined Chiefs WR Tyreek Hill as the only two players in the NFL to record at least 500 receiving yards and one punt return TD in 2018. Westbrook was one of three players in franchise history to accomplish the feat in a single season, joining Mike Thomas (2010) and Bobby Shaw (2002). In addition to Westbrook, McCardell helped two other members of the wide receiver group to 400-plus yard seasons, including Donte Moncrief, who posted 100-plus receiving yards on Sept. 30 against the New York Jets and set his career-long with an 80-yard TD reception on Nov. 11 at Indianapolis.

Despite having five receivers placed on injured/reserve during the 2017 season, including Pro Bowl WR Allen Robinson, McCardell's unit helped QB Blake Bortles achieve a career-high completion percentage. Lee led the group with 56 receptions for 702 yards and three TDs. McCardell oversaw the development of two rookies: Keelan Cole and Westbrook. Cole, who went undrafted, registered 42 receptions for a team-high 748 yards, which was third among all rookie receivers in 2017. Cole set the franchise record for receiving yards by an undrafted rookie WR, while his 748 receiving yards ranked eighth in NFL history by an undrafted rookie WR.

Prior to joining Jacksonville's staff, McCardell coached the wide receivers at the University of Maryland from 2014-15.

While at Maryland, McCardell oversaw the development of current Bills WR **Stefon Diggs**, who led Maryland with 62 receptions and ranked fourth in the Big Ten averaging 79.2 yards per game. Diggs also recorded four 100-yard receiving performances to earn second-team all-conference honors from the league's coaches and honorable mention all-conference honors from the media.

Prior to coaching at Maryland, McCardell spent two seasons (2010-11) with Washington's football team. In 2011, Washington's receivers totaled 346 receptions, the second-highest total in franchise history at the time and eclipsed the 4,000-yard plateau for the sixth time in franchise history (4,058). In 2010, McCardell presided over a receiving corps that helped Washington's football team set a then-franchise record for receptions in a season (349). McCardell's unit provided one of the league's most consistent big play threats, as the team led the league with nine completions of at least 50 yards.





As a player, McCardell played in 209 career games with 168 starts, and amassed 883 receptions for 11,373 yards and 63 TDs. His 883 receptions rank 13th in NFL history, while his 11,373 yards is 23rd all time. McCardell played for five NFL franchises in his 17-year career, mostly notably with the Jaguars from 1996-2001.

McCardell ranks second all-time in receptions (499) and receiving yards (6,393) in Jaguars history including a career-best 94 receptions for 1,207 yards during the 2000 season. McCardell earned his first Pro Bowl selection in 1996 after totaling a team-best 85 receptions for 1,129 yards and three TDs. He was voted No. 7 on the Jaguars All-25, a collection of the top 25 non-active players in franchise history, as voted on by members of the local media.

McCardell entered the league in 1991 after being drafted by Washington in the 12th round of the NFL Draft out of the University of Nevada-Las Vegas. He spent his rookie season on Injured Reserve for a club that would win Super Rowl XXVI.

Upon finishing his playing career, McCardell began coaching by completing a Bill Walsh Minority Fellowship with the New York Giants during the team's 2009 training camp under then-Head Coach **Tom Coughlin**. He also coached the West team's wide receivers in the 2010 East-West Shrine Game.

McCardell worked in broadcasting as a studio analyst for Comcast SportsNet for Washington's kickoff show in 2008 and served as a college football analyst for the Mountain West Network in 2009.

McCardell and his wife, Nicole, have four children: daughters Keandra, Nia and Nakeeya', and son Keenan II.

# Year School/Team Position 2017- Jacksonville Jaguars 2014-16 University of Maryland 2010-11 Washington Wide Receivers Coach Wide Receivers Coach Wide Receivers Coach Wide Receivers Coach



RON MIDDLETON TIGHT ENDS COACH JOINED JAGUARS: 2013

A 10-year NFL veteran as a player, **Ron Middleton** is in his eighth season with the Jaguars after being named tight ends coach on Feb. 7, 2013.

In 2019, Middleton's unit was crippled with injuries and saw six different tight ends earn starts during the season, including **Ben Koyack** (six), **James O'Shaughnessy** (five), **Seth DeValve** (three), **Nick O'Leary** (three), **Geoff Swaim** (two) and rookie **Josh Oliver** (one).

In 2018, Middleton helped O'Shaughnessy achieve career-highs in receptions (24) and receiving yards (214), while four other tight ends tallied receptions, including **Niles Paul** and **Austin Seferian-Jenkins**, who were both sidelined with injuries in their first seasons with the team.

Despite having only three tight ends on the active roster throughout the 2017 season, Middleton's group was critical in helping the team lead the league in rushing (141.4 yards per game). TE **Marcedes Lewis**, who was elected captain by his teammates, led the way for the group, scoring five TDs including three in the team's Week 3 win against Baltimore, the most since his Pro Bowl season in 2010. Lewis also recorded his first career TD in the postseason in the second quarter of the AFC Championship game at New England.

In 2016, Middleton's position group saw five different players appear in at least six games, including three players age 24-or-younger (Alex Ellis – 23; Koyack – 23; Neal Sterling – 24). Koyack led the group with 14 games played, while Lewis started all 10 games in which he played. Lewis (calf) and Julius Thomas (back) both finished the season on the team's reserve/injured list.

In 2015, Middleton tutored a veteran group that included the addition of Pro Bowl TE **Julius Thomas**. Thomas finished third on the team in receptions (46), receiving yards (455) and receiving TDs (five) in his first season with the

Jaguars, despite missing the first four games due to a thumb injury.

Middleton was responsible for a tight ends unit in 2014 that was plagued by injuries early in the season to veterans Lewis and **Clay Harbor**. Lewis missed eight games with an ankle injury, and Harbor was inactive the first three weeks with a calf injury. Undrafted rookie **Nic Jacobs** stepped in to the lineup and played in 13 games with four starts. Harbor finished with a career-best 26 receptions for 289 yards while Lewis added two scores.

In Middleton's first season with the Jaguars, three different players made starts at tight end with Lewis (11), Harbor (2) and **Allen Reisner** (2). Lewis led the club with four receiving TDs including a score in three straight games for the first time in his career.

Prior to joining the Jaguars' coaching staff, Middleton spent five years (2008-12) at Duke, serving as associate head coach and special teams coordinator, while also coaching the tight ends. Under Middleton's guidance at Duke, K Ross Martin and P Will Monday received first-team Freshman All-America honors in 2012.

Prior to joining the Blue Devils, Middleton spent one season (2007) on the staff at Alabama where he coached the tight ends and the special teams units.

The Atmore, Ala. native served three seasons (2004-06) as an assistant coach with the Buccaneers under then-Head Coach **Jon Gruden**. Middleton coached the tight ends and assisted with special teams and helped Tampa Bay to the 2005 NFC South Division championship. He was a member of the Buccaneers' training camp coaching staff in 2003 as a part of the NFL's Minority Coaching Fellowship Program and was selected by Gruden in 2006 to attend the NFL's Coaches Career Development Symposium.

Middleton spent five seasons (1999-2003) on the coaching staff at Mississippi where he worked with the tight ends for three seasons and running backs for two campaigns along with serving as the special teams coordinator. The Rebels played in four bowl games during Middleton's tenure.

Middleton began his coaching career at Troy from 1997-98 where he worked with the tight ends, offensive tackles and assisted with special teams. He also spent time in private business, serving as vice president of American Communications.

A four-year letterman at tight end for Auburn from 1982-85, Middleton helped the Tigers to a four-year ledger of 37-12 with four bowl games that produced three victories. In 1983, Auburn posted an 11-1 record, won the SEC title and defeated Michigan, 9-7, in the Sugar Bowl. Middleton earned a degree in pre-law/history from Auburn in 1988 and later received a master's degree in sports and fitness management from Troy in 1998.

Middleton's NFL playing career spanned 10 seasons with five different teams. After signing with Atlanta as an undrafted rookie, he spent two seasons (1986-87) with the Falcons before joining the Washington Football Team for the 1988 campaign. Following one season (1989) with the Browns, Middleton returned to Washington for four seasons that included a win over Buffalo in Super Bowl XXVI. He finished his career with the Los Angeles Rams (1994) and the San Diego Chargers (1995).

 $\operatorname{\mathsf{Middleton}}$  is married (Kalita) with four children: Desman, Ron II, Zaria and Mariah.

	MIDDLETON'S COACHING CAREER			
	Year School/Team		Position	
1	2013-	Jacksonville Jaguars	Tight Ends/Asst. Spec. Teams	
1	2008-12	Duke	Assc. HC/Spec. Teams Coord./TEs	
1	2007	Alabama	TEs/Special Teams Coach	
1	2004-06	Tampa Bay Buccaneers	TEs/Asst. Spec. Teams	
1	2002-03	Mississippi	RBs/Spec. Teams Coord.	
1	1999-2001	Mississippi	Tight Ends Coach	
	1997-1998	Troy	TEs/OT/Asst Spec. Teams	







CHRIS O'HARA OFFENSIVE ASSISTANT JOINED JAGUARS: 2020

**Chris O'Hara** enters his seventh season in the NFL and begins his second stint with the Jaquars in 2020 after joining the team as an offensive assistant.

O'Hara joined the staff after spending the last three seasons working with Jaguars Offensive Coordinator **Jay Gruden** in Washington (2017-19) as an offensive quality control coach.

Prior to joining Jacksonville, O'Hara worked as an offensive coaching associate with the Jaguars from 2014-16. In 2015, the Jaguars' offense accounted for 35 TD passes, shattering the previous team record of 28 set in 2007.

Before entering the NFL ranks, O'Hara spent three seasons coaching on the defensive side of the ball at the University of Miami from 2011-13, including one season as a graduate assistant and two as a student assistant. In his final season with the Hurricanes, O'Hara helped the 'Canes finish third in the ACC with 27 takeaways.

Prior to working at Miami, O'Hara spent two seasons at Temple University, serving as a student assistant with the school's football team.

A native of Swoyersville, Pa., O'Hara graduated from Miami (Fla.) in December 2012 with a degree in sports administration.

O'HARA'S COACHING CAREER				
Year	School/Team	Position		
2020	Jacksonville Jaguars	Offensive Assistant		
2017-19	Washington Football Team	Offensive Quality Control		
2014-16	Jacksonville Jaguars	Offensive Coaching Associate		
2013	Miami (Fla.)	Graduate Assistant		
2011-12	Miami (Fla.)	Student Assistant		
2009-10	Temple	Student Assistant		



ERIC PRICE OFFENSIVE RESEARCH JOINED JAGUARS: 2017

**Eric Price** was hired to oversee offensive research on Jan. 30, 2017 and is entering his fourth season with the team. Price assists Wide Receivers Coach **Keenan McCardell** in addition to his research responsibilities. Prior to joining the Jaguars, Price spent four seasons as the offensive coordinator at Tulane.

In 2019, the Jaguars were one of three teams in the NFL to have three wide receivers with at least 650 receiving yards. WRs DJ Chark Jr. (1,008), Chris Conley (775) and Dede Westbrook (660) became the first trio of wide receivers in franchise history to record at least 600 receiving yards apiece. Chark led the team with 1,008 receiving yards during his sophomore campaign and became the first Jaguars receiver to eclipse the 1,000-yard receiving mark since former WRs Allen Robinson and Allen Hurns did so in 2015. En route to his first career Pro Bowl nod, Chark recorded 10 receptions of at least 30 yards in 2019, tied for fourth in the NFL. Chark joined former WRs Allen Robinson (13 in 2015) and Jimmy Smith (12 in 1998) as the only players to make at least 10 catches of 30 or more yards in a single season in franchise history.

In 2018, Price helped Westbrook set career highs and lead the team with 66 receptions, 717 receiving yards and five TDs. In his second season, Westbrook posted the first 100-yard game of his career on Sept. 30 against the New York Jets and hauled in a career-long 61-yard TD on Sept. 16 against New England. Despite having five receivers placed on injured/reserve during the 2017 season,

including Pro Bowl WR **Allen Robinson**, the Jaguars wide receiving corps helped QB **Blake Bortles** achieve a career-high completion percentage. WR **Marqise Lee** led the group with 56 receptions for 702 yards and three TDs. Price assisted with the development of two rookies, **Keelan Cole** and Westbrook. Cole, who went undrafted in 2017, registered 42 receptions for a team-high 748 yards, which ranked third among all rookie receivers in 2017. Cole set the franchise record for receiving yards by an undrafted rookie WR, while his 748 receiving yards were the eighth-most in NFL history by an undrafted rookie WR.

While at Tulane in 2015, Price orchestrated an offense that saw three quarterbacks take snaps, with the unit totaling 2,415 yards passing and 18 TDs with a running back by committee trio that had each running back rush for over 250 yards and account for nine TDs. In 2014, the Green Wave offense produced two 200-yard rushing performances, while three players combined to surpass the 100-yard rushing plateau on four occasions, including a 215-yard rushing effort by redshirt-freshman RB **Sherman Badie** in his collegiate debut.

Prior to joining the Green Wave, Price spent two years as the offensive coordinator at Memphis, where he also coached the RBs and WRs. In 2010, Price guided WR **Marcus Rucker** to a career-best season when he posted 41 receptions for 704 yards and eight TDs.

In 2008, Price was the wide receivers coach for the Kansas City Chiefs and oversaw the development of WR **Dwayne Bowe**, who had 86 catches for 1,022 yards.

Prior to joining the Chiefs, Price spent four seasons as the offensive coordinator at the University of Texas El-Paso. The Miners thrived under Price in 2006 when the team's offense ranked fifth nationally in passing offense (312.8 ypg), 18th in passing efficiency (149.25), 38th in scoring offense (27.3 ppg) and 39th in total offense (370.4 ypg). QB **Jordan Palmer** threw for a school-record 3,595 yards, helping UTEP establish a school record with 3,754 yards through the air. Palmer finished his UTEP career as the school's passing and total offense record-holder. Price served as the wide receivers coach for his first three seasons (2004-06) with UTEP before transitioning to quarterbacks coach in 2007. Over Price's first three seasons at UTEP, the Miners scored 30-plus points in 22 games.

Price spent the 2003 season as the offensive coordinator at Alabama after spending two seasons (2001-02) as an offensive assistant for the New York Jets. He played a major role in the progression of QB **Chad Pennington**, who led the NFL in passing efficiency during the 2002 season.

Price spent 11 years from 1990-2000 in the collegiate ranks, serving many roles on the offensive side of the ball. His stops included Washington State (1998-2000), Northern Arizona (1996-97), Cal Poly-SLO (1994-95), Miami (Fla.) (1992-93), Hawaii (1991) and Weber State (1990).

A native of Ogden, Utah, Price prepped at Ogden High School where he was a standout receiver. He earned USA Today honorable mention All-America honors after reeling in 77 passes for more than 1,000 yards his senior year. He led the state in receiving en route to being tabbed an all-state, all-league and all-area selection.

Price and his wife, Jody, have a daughter, Emma, and a son, Andrew.

PRICE'S C	PRICE'S COACHING CAREER				
Year	School/Team	Position			
2017-	Jacksonville Jaguars	Offense-Research			
2012-15	Tulane	Offensive Coordinator			
2010-11	Memphis	Offensive Coordinator			
2008	Kansas City Chiefs	Wide Receivers Coach			
2004-07	Texas-El Paso	Offensive Coordinator			
2003	Alabama	Offensive Coordinator			
2001-02	New York Jets	Offensive Assistant			
1998-00	Washington State	Quarterbacks Coach			
1996-97	Northern Arizona	Wide Receivers Coach			
1994-95	Cal Poly San Louis Obispo	Wide Receivers Coach			
1992-93	Miami (Fla.)	Graduate Assistant			
1991	Hawaii	Graduate Assistant			
1990	Weber State	Student Assistant			







### JASON REBROVICH DEFENSIVE LINE COACH

**Jason Rebrovich** is in his second season as the Jaguars' defensive line coach after being promoted following two years as the assistant defensive line coach. Since Rebrovich joined the Jaguars staff in 2017, Jacksonville's 139.0 sacks are tied for the third-most in the NFL.

In 2019, Rebrovich oversaw the development of first-round rookie DE Josh Allen, who led all rookies in the NFL and broke the rookie franchise record with 10.5 sacks. Allen was one of five NFL players over the last 10 seasons to post at least 10.0 sacks and multiple forced fumbles in their rookie season. DL Calais Campbell was named to his third consecutive Pro Bowl, becoming the sixth Jaguar to earn at least three Pro Bowls with the team. Campbell finished the season with 56 tackles, 10 tackles for loss, 6.5 sacks, two forced fumbles and fumble return for a TD. Campbell was named to the Pro Football Writers of America All-AFC team. Also in 2019, DE Yannick Ngakoue registered his fourth consecutive season with at least 8.0 sacks. Ngakoue was the only player in the NFL with at least 8.0 sacks, multiple forced fumbles and a pick six this season.

In 2018, Rebrovich helped Campbell become the first player in Jaguars history to record back-to-back seasons with at least 10.0 sacks. Campbell earned his fourth career Pro Bowl nod and was one of three players in the NFL to record at least 20 tackles for loss and 10.0 sacks. Rebrovich also tutored Ngakoue, who finished second on the team with 9.5 sacks in 2018 and improved his career total to 29.5 sacks, the most sacks by any Jaguars player through 48 career games.

In 2017, the Jaguars defensive line emerged as one of the most productive pass-rushing units in the NFL as the team finished with 55 sacks, the second-most in the league, while four players registered at least 8.0 sacks (Campbell – 14.5; Ngakoue – 12.0; DT Malik Jackson – 8.0; and DE Dante Fowler Jr. – 8.0). The team's 55 sacks ranked second in franchise history, trailing only the 1999 season (57). Campbell was selected to his third Pro Bowl and earned first-team All-Pro honors in addition to setting franchise records for sacks in a single season and sacks in a game (4.0 in Week 1 at Houston). Additionally, Campbell was named AFC Defensive Player of the Year by the NFL 101 Awards, and Jackson and Ngakoue were both selected to their first career Pro Bowls at the season's end.

Prior to arriving in Jacksonville, Rebrovich spent four seasons in Buffalo, serving in various roles on defense. In 2016, the Bills defense finished fourth in the league in sacks per pass play with Rebrovich serving as the Bills defensive line coach. In 2015, Rebrovich oversaw the outside linebackers and helped mentor a defense that was third in the league in opposing quarterback completion percentage at 57.6 percent. Prior to being tasked with overseeing the Bills outside linebackers, Rebrovich was the team's assistant defensive line coach in 2014 and his work with the Bills helped the team finish fourth in the NFL in total defense. The Bills defensive line played a large role in that success, leading the NFL with 54.0 sacks. During his first season with the Bills as a defensive quality control coach in 2013, Rebrovich helped coach a defense that recorded a franchise-record 57.0 sacks.

Prior to Buffalo, Rebrovich spent the 2011 and 2012 seasons at Syracuse as a

REBROVICH'S COACHING CAREER				
Year	School/Team	Position		
2019-	Jacksonville Jaguars	Defensive Line Coach		
2017-18	Jacksonville Jaguars	Assistant Defensive Line Coach		
2016	Buffalo Bills	Defensive Line Coach		
2015	Buffalo Bills	Outside Linebackers Coach		
2014	Buffalo Bills	Assistant Defensive Line Coach		
2013	Buffalo Bills	Defensive Quality Control		
2011-12	Syracuse	Defensive Quality Control		
2008-10	SUNY Cortland	Defensive Coordinator		
2005-07	Ferris State	Defensive Line Coach		
2004	Concord	Defensive Line Coach		
2001-03	SUNY Cortland	Defensive Line Coach		

defensive assistant under Head Coach **Doug Marrone**. From 2008-10, Rebrovich was the defensive coordinator at SUNY Cortland. Rebrovich also worked with the defensive line and served as the head strength and conditioning coach at Ferris State University from 2005-07 and Concord University in 2004. Rebrovich began his coaching career at his alma mater of Cortland as the team's defensive line and strength coach for three seasons (2001-03).

A native of Clarence, N.Y., Rebrovich earned a bachelor's degree in sports management in 2000 from SUNY Cortland. He and his wife, Trisha, have two daughters, Reese and Madison.

### DENARD ROBINSON OFFENSIVE QUALITY CONTROL JOINED JAGUARS: 2020



Former NFL RB **Denard Robinson** is entering his first season as the Jaguars' offensive quality control coach after being hired on June 12, 2020.

After a stint with the Atlanta Legends of the Alliance of American Football, Robinson spent the 2019 season as an offensive analyst/special teams assistant at Jacksonville University.

In 2020, Robinson returns to the Jaguars where he played four seasons (2013-16) and rushed 263 times for 1,058 yards and five TDs. Robinson was originally selected by the Jaguars in the fifth round of the 2013 NFL Draft as an "offensive weapon" after a three-year (2010-12) career playing quarterback at the University of Michigan, which was highlighted by first-team All-American honors following his record-setting sophomore season, where he broke the Division-I FBS record for rushing yards in a single season by a quarterback. That season, Robinson also broke the Big Ten total offense record en route to being named the Big Ten Offensive Player of the Year. Robinson holds the Big Ten record for rushing yards in a single game by a QB and the Michigan record for total offense in a single game and was a first-team All-Big Ten selection in 2010 and 2011.

Robinson is popularly known by the nickname, "Shoelace," for his propensity to play with the laces on his cleats untied, a habit he started when he was 6 years old. He founded "The Shoelace Foundation," which strives to empower underprivileged youth to become productive members of society. Through charity, mentorship, literacy incentives, health and social education, "The Shoelace Foundation" plans to positively impact the lives of children in need.

Denard and his girlfriend, Courtnee, have one son, Denard Xavier Robinson Jr.

ROBINSON'S COACHING CAREER		
<u>Year</u> 2020	School/Team Jacksonville Jaguars	Position Offensive Quality Control

### TERRY ROBISKIE RUNNING BACKS COACH JOINED JAGUARS: 2019



The Jaguars announced the hiring of Running Backs Coach **Terry Robiskie** on Jan. 16, 2019, and he is entering his second season with Jacksonville in 2020. Robiskie, who has coached in the NFL for 38 seasons, joined the Jaguars after serving as the wide receivers coach for the Buffalo Bills during the 2018 season.





Last season, RB **Leonard Fournette** rushed for 1,152 yards in 2019, joining RB **Fred Taylor** as the only players in Jaguars history to register multiple 1,000-yard rushing seasons through their first three years in the NFL. Fournette joined Panthers RB **Christian McCaffrey** as the only two players in the NFL this season to eclipse 1,000 yards rushing while also posting 70-plus receptions. Fournette's 76 receptions in 2019 were the most recorded in a single season by a running back in Jaguars history. Fournette totaled a career-high 1,674 scrimmage yards (1,152 rushing yards and 522 receiving yards), and registered at least 50 scrimmage yards in all 15 games he played. His 111.6 scrimmage yards per game ranked fourth in the NFL and sixth in team history. Fournette was one of four players in the NFL and the only player in the AFC to register at least 50 scrimmage yards in 15 games or more.

In 2018, Robiskie guided WR **Zay Jones** to career-high outputs in receptions (56), receiving yards (652) and receiving TDs (seven).

Robiskie served as the Titans' offensive coordinator in 2016 and 2017. In his first season in Nashville, he guided the league's No. 3 rushing offense (136.7 rushing yards per game), while helping RB **DeMarco Murray** earn Pro Bowl honors and finish third in the league with 1,287 rushing yards. Additionally, the 2016 Titans offense led the NFL in red zone efficiency (72 percent TD rate). Under Robiskie's guidance, RB Derrick Henry totaled 1,418 rushing yards and 11 TDs, including the postseason. Henry produced three 100-yard rushing games, including a 156-yard performance in a victory at Kansas City in the Wild Card round in 2017. QB **Marcus Mariota** also made strides with Robiskie at the helm of the offense, posting a franchise-best eight consecutive games with multiple TD passes. Mariota also recorded the third-highest passer rating in club history. Three offensive players earned Pro Bowl honors in 2016: Murray, LT **Taylor Lewan** and TE **Delanie Walker**.

While serving as the wide receivers coach in Atlanta in 2015, Robiskie helped WR **Julio Jones** set a franchise record for receiving yards in a single season (1,871). Robskie also played a critical role in the development of WR **Roddy White**, who is the Falcons' career leader in receptions (808), receiving yards (10,863) and TDs (63). In 2012, Jones and White had the highest receiving totals among teammates in the NFL, as they combined for 171 receptions for 2,549 yards and 17 TDs. Robiskie helped guide White and Jones to a total of seven Pro Bowls during his eight seasons in Atlanta (2008-15).

Prior to working in Atlanta, Robiskie held several roles around the NFL, including offensive coordinator and interim head coach on two occasions (Miami and Cleveland). Robiskie earned his start in the NFL in 1982 with the then-Los Angeles Raiders, with whom he spent 12 seasons (1982-1993), reaching the playoffs seven times with four division titles and a Super Bowl XVIII title.

A native of Edgard, La., Robiskie was a running back at Louisiana State, earning Southeastern Conference MVP honors as a senior in 1976 after gaining 1,117 yards and scoring 12 TDs. Due to his time in Baton Rouge, he was inducted into the New Orleans Sports Hall of Fame, as well as the Louisiana Sports Hall of Fame. He began his NFL playing career as an eighth-round selection by the Raiders in the 1977 NFL Draft. Robiskie played three seasons (1977-79) in Oakland before finishing his career in Miami from 1980-81.

Robiskie and his wife, Cynthia, have three sons: Brian, Andrew and Kyle. Andrew, who played collegiately at Western Illinois, attended training camp with the Oakland Raiders in 2013, while Brian, who played WR at Ohio State, was originally a second-round selection by Cleveland in 2009 and played five-plus seasons in the NFL, finishing his career playing for his father, Terry, in Atlanta in 2013.

ROBISKIE'S COACHING CAREER		
Year	School/Team	Position
2019-	Jacksonville Jaguars	Running Backs Coach
2018	Buffalo Bills	Wide Receivers Coach
2016-17	Tennessee Titans	Offensive Coordinator
2008-15	Atlanta Falcons	Wide Receivers Coach
2007	Miami Dolphins	Wide Receivers Coach
2005-06	Cleveland Browns	Wide Receivers Coach
2004	Cleveland Browns	Offensive Coordinator
2001-03	Cleveland Browns	Wide Receivers Coach
1999-00	Washington	Passing game coordinator
1994-98	Washington	Wide Receivers Coach
1989-93	Los Angeles Raiders	Offensive Coordinator
1988	Los Angeles Raiders	Tight Ends Coach
1985-1987	Los Angeles Raiders	Assist. RBs Coach
1982-84	Los Angeles Raiders	Special Teams Assistant

CEDRIC SCOTT ASSISTANT STRENGTH AND CONDITIONING COACH JOINED JAGUARS: 2012



**Cedric Scott** is in his ninth season on the Jaguars coaching staff as assistant strength and conditioning coach working under Strength and Conditioning Coordinator **Tom Myslinski**.

Scott worked briefly in 2012 at the University of North Carolina in the strength and conditioning department before joining the Jaguars. He previously served three years (2009-11) at the University of Southern Mississippi on the strength and conditioning staff, serving his last two years as the head strength and conditioning coach for men's basketball. He was a graduate assistant in 2008. Scott was a standout defensive end for Southern Mississippi, where he received his bachelor's degree in exercise physiology and his master's degree in sports administration. He earned All-America honors as a senior defensive end and was named the Conference USA Defensive Player of the Year in 2000. In 2015, Scott was inducted into the University of Southern Mississippi Sports Hall of Fame after a stellar four-year career that resulted in three Conference USA Championships (1996, 1997 and 1999) and career totals of 199 tackles, including 47.0 tackles for loss, and 28.0 sacks.

Scott was a fourth-round draft pick for the New York Giants in 2001 and played several years in the NFL. He also spent time with the Scottish Claymores of the World League in 2004 and was part of the Canadian Football League's 2005 Grey Cup Championship team with the Edmonton Eskimos. That same year, the defensive line broke the team record for the most sacks in franchise history.

A native of Gulfport, Miss., Scott is married to the former Dorian Wallace. The couple has two sons, Cedric "CJ" Scott Jr. and Cameron Anthony.

SCOTT'S COACHING CAREER		
<u>Year</u> 2012-	School/Team Jacksonville Jaguars	Position Asst. Strength & Conditioning Coach
2009-11	Southern Mississippi	Strength & Conditioning Coach

# TONY SPARANO JR.

LINE COACH JOINED JAGUARS: 2017



**Tony Sparano Jr.** joined the Jaguars staff as assistant offensive line coach on Jan. 19, 2017 and is in his fourth season in the role. Sparano assists **George Warhop** in working with the team's offensive line.

In 2019, the Jaguars' offensive line helped RB **Leonard Fournette** accrue a careerhigh 1,674 scrimmage yards (1,152 rushing yards and 522 receiving yards), including 50-plus scrimmage yards in all 15 games he played. Fournette's 111.6 scrimmage yards per game ranked fourth in the NFL last season and ranked sixth in Jacksonville's single-season history. The youngest player on the roster in 2019 was 21-year-old OL **Jawaan Taylor**, who became the first offensive rookie to start in all 16 games for the Jaguars since OL **Maurice Williams** in 2001 and was named to the Pro Football Focus All-Rookie Team and the PFWA All-Rookie Team. Sparano helped the offensive line protect for QB **Gardner Minshew II**, who rewrote the franchise's rookie record book in 2019, throwing for more yards (3,271) and TDs (21) than any first-year signal-caller in Jaguars history.

Sparano aided a unit that was beleaguered with injuries during the 2018 season. Despite using seven different starting lineup combinations and four starting left tackles, Sparano's line paved the way for the Jaguars to rush for 100-plus yards in eight games, including 226 on Nov. 25 at Buffalo.





In 2017, the Jaguars offensive line allowed a franchise single-season low 24 sacks and blocked for a league-leading rushing attack that averaged 141.4 rushing yards per game. The offensive line led the way for rookie RB Leonard Fournette to rush for 1,040 yards and nine TDs on 268 carries as Fournette became only the second rookie RB in Jaguars history, and first since Fred Taylor in 1998, to eclipse 1,000 rushing yards. Overall, the Jaguars finished the year rushing for 2,262 yards and 18 TDs on 527 carries. Aided by the protection of the offensive line, QB Blake Bortles completed a career-high 60.2 percent of his passes and threw for 3,687 yards and 21 TDs.

While serving as the tight ends coach with Buffalo in 2016, Sparano mentored the team's leading receiver, TE **Charles Clay**, as he produced 57 receptions for 552 yards and four TDs, which ranked as the third-best season by a Bills tight end in team history. Sparano helped Clay transition seamlessly in 2015 from Miami to Buffalo as he went on to record 51 receptions for 528 yards and three TDs in his first season with the Bills. In addition to Clay providing the Bills aerial attack with a consistent target, Sparano's tight end group helped pave the way for the Bills to have both the top rushing attack in the NFL in yards (2,432) and yards per carry (4.78) in 2015.

Prior to joining the Bills, Sparano spent three seasons with the New York Jets. In 2014, he served as an offensive assistant and, from 2012-13, he served as an intern, working with the offense specifically in 2013.

Sparano spent the 2011 season with the Miami Dolphins as an offensive quality control coach. Before entering the NFL ranks, Sparano spent one year in the UFL with the Hartford Colonials as their assistant defensive line coach.

Sparano attended the University of Albany where he was a three-year letterman at defensive end. He and his wife, Rebecca, have three kids, Tony Jr., Gabriella and Mia.

### SPARANO JR.'S COACHING CAREER

OF ARANG OR. 6 COACHING CARLER	
School/Team	Position
Jacksonville Jaguars	Asst. Offensive Line Coach
Buffalo Bills	Tight Ends Coach
New York Jets	Offensive Assistant
New York Jets	Intern
Miami Dolphins	Offensive Quality Control Coach
Hartford Colonials	Asst. Defensive Line Coach
	School/Team Jacksonville Jaguars Buffalo Bills New York Jets New York Jets



DWAYNE STUKES DEFENSIVE ASSISTANT JOINED JAGUARS: 2019

**Dwayne Stukes** is entering his second season as the team's defensive assistant after originally being hired to the role on Feb. 20, 2019. Stukes, who assists Defensive Line Coach **Jason Rebrovich**, brings 12 years of NFL coaching experience to the Jaguars.

In 2019, Stukes assisted in the development of first-round rookie DE **Josh Allen**, who led all rookies in the NFL and broke the rookie franchise record with 10.5 sacks. Allen was one of five NFL players over the last 10 seasons to post at least 10.0 sacks and multiple forced fumbles in their rookie season. DL **Calais Campbell** was named to his third consecutive Pro Bowl, becoming the sixth Jaguar to earn at least three Pro Bowls with the team. Campbell finished the season with 56 tackles, 10 tackles for loss, 6.5 sacks, two forced fumbles and fumble return for a TD. Campbell was named to the Pro Football Writers of America All-AFC team. Also in 2019, DE **Yannick Ngakoue** registered his fourth consecutive season with at least 8.0 sacks in 2019. Ngakoue was the only player in the NFL with at least 8.0 sacks, multiple forced fumbles and a pick six this season.

From 2016-17, Stukes served as the assistant special teams coach with the New York Giants. In 2017, K **Aldrick Rosas** connected on 20 of 23 field goals during his rookie season, including four of five from 50-plus yards. In 2016, K **Josh Brown** and K **Robbie Gould** combined to make 21 of 22 field goals, converting 95.5 percent of their FG attempts, the highest single-season mark in franchise history.

Stukes previously served as the assistant special teams coach for the Chicago Bears from 2013-14. In 2013, Stukes worked with KR/WR **Devin Hester**, who posted a kick return average of 27.7 yards per return, the sixth-highest mark in the league.

Stukes spent the 2012 season with the Dallas Cowboys in their minority coaching internship program after serving on Tampa Bay's coaching staff for six seasons (2006-11), the last as the Buccaneers' special teams coordinator. During the 2011 season, Stukes' unit saw K Connor Barth finish third in the NFL in field goal percentage with a career-high 92.9 conversion rate (26 of 28). From 2009-10, Stukes was Tampa Bay's assistant defensive backs coach after serving as special teams quality control coach in 2008. Stukes helped CB Aqib Talib produce a career-high six INTs in 2010, while CB Ronde Barber finished second on the team with three INTs. He joined the team as a coaching assistant in 2006, a position he held for two years. He also served as the assistant defensive backs coach for the Berlin Thunder in 2006.

He spent parts of four seasons in the NFL from 2000-03 as a member of the Buccaneers, the Atlanta Falcons and the Pittsburgh Steelers. Stukes also played for NFL Europe's Berlin Thunder (2001-02) and the Arena Football League's Colorado Crush (2004).

Stukes played collegiately at the University of Virginia and was awarded UVA's Gretchen Savin Macillwaine Football Scholarship, given for outstanding academic achievement.

Stukes and his wife, Lori, have two daughters, Jade and Skylar, and a son, Myka.

STUKES'	COACHING CAREER	
Year	School/Team	Position
2019-	Jacksonville Jaguars	Defensive Assistant
2016-17	New York Giants	Assistant Special Teams
2013-14	Chicago Bears	Assistant Special Teams
2012	Dallas Cowboys	Minority Coaching Internship
2011	Tampa Bay Buccaneers	Special Teams Coordinator
2009-10	Tampa Bay Buccaneers	Assistant DB's Coach
2008	Tampa Bay Buccaneers	Special Teams Quality Control
2006-07	Tampa Bay Buccaneers	Coaching Assistant

TIM
WALTON
SECONDARY COACH CORNERBACKS
JOINED JAGUARS: 2019



**Tim Walton** is in his second season as the Jaguars secondary coach – cornerbacks, his 10th season in the NFL and his 24th year in coaching. He was hired by Jacksonville on Jan. 16, 2019. From 2015-17, Walton served as the secondary/cornerbacks coach with the New York Giants.

In 2019, Walton oversaw the development of CB **Tre Herndon**, who stepped in as the team's starter in Week 4 after the departure of CB **Jalen Ramsey.** Herndon led the team with three INTs last season, which were tied for third among players 23-or-younger and second among undrafted CBs across the league in 2019. Herndon, who also totaled 54 tackles and 13 passes defensed, also posted a multi-INT game against the New York Jets on Oct. 27, 2019. Opposite of Herndon, CB **A.J. Bouye** started 14 games in 2019 and made 50 tackles, eight passes defensed and one INT in 2019.

In 2017, under Walton's guidance, CBs **Janoris Jenkins** and **Ross Cockrell** led the Giants with three INTs apiece. Jenkins, who only played in nine games prior to suffering a season-ending ankle injury, returned two of his INTs for TDs.

In 2016, the Giants received important contributions from several of Walton's CBs, including Jenkins, who was selected to his first Pro Bowl, CB **Dominique Rodgers-Cromartie** and rookie CB **Eli Apple.** Jenkins and Rodgers-Cromartie were both selected to the Associated Press All-Pro Second Team. Jenkins started all 15 regular season games in which he played and finished the season with 49 tackles (44 solo), three INTs, a sack, 18 passes defensed and a forced fumble. Rodgers-Cromartie led the Giants and was tied for second in the NFL with six INTs, and twice had two INTs in a game (at Los Angeles Rams and at Washington). He was the first Giants player with six INTs in a season since S **Antrel Rolle** in 2013.





In 2015, Walton helped Rodgers-Cromartie earn Pro Bowl honors after starting 15 games at cornerback and contributing 58 tackles (52 solo). Rodgers-Cromartie also had a team-high 13 passes defensed and tied CB **Trumaine McBride** for the team lead with three INTs.

Walton was the St. Louis Rams' defensive coordinator in 2013 and oversaw a defense that finished third in the NFL with 53.0 sacks. Walton's unit allowed the ninth-fewest rushing yards per game (102.9) and allowed the third-fewest yards per carry (3.7). Prior to joining the Rams, Walton spent four years as the secondary coach with Detroit. In 2012, he also added the title of third down package coach. Walton helped Detroit finish 10th in the NFL that season in third down defense, as the Lions allowed opponents to convert just 36.5 percent of their third down attempts. In 2011, the Lions led the NFL with seven defensive TDs

Before his time in Detroit, Walton spent 14 seasons at the collegiate level, where he coached 13 players who were eventually drafted into the NFL. Walton's college tenure included two stints as a defensive coordinator. He held the position at Memphis in 2008 and at Miami (Fla.) in 2007. While with the Hurricanes, he coached former Jaguars Pro Bowl DL Calais Campbell. Walton was promoted from secondary coach to defensive coordinator in 2007 and helped propel the defense to a national ranking of 33rd in total defense. In his first three seasons at Miami he coached the defensive backs, and the Miami secondary ranked in the top 10 nationally in pass defense in both 2004 and 2005.

In 2003, Walton coached at LSU, helping the Tigers win the 2003 BCS National Championship and claim the Southeastern Conference title. In 2002, Walton served as the secondary coach at Syracuse after a two-year stint with Memphis (2000-01). He began his coaching career in 1995 at Bowling Green where he served in a variety of roles from 1995-99.

In addition to his collegiate coaching experience, Walton has had three summer internships in the NFL. He spent the summer of 1998 serving as a defensive intern with the Chicago Bears, the summer of 2001 as a defensive intern for the Green Bay Packers and 2004 with the Tampa Bay Buccaneers under current Pittsburgh Steelers Head Coach **Mike Tomlin**.

As a defensive back at Ohio State University, Walton lettered four seasons and served as co-captain for the Big Ten champions in 1993. He earned his bachelor's degree in sociology from OSU in 1994. Walton and his wife, Tracy, have three children, Trei, Timia and Tyler.

WALTON'S COACHING CAREER		
Year	School/Team	Position
2019-	Jacksonville Jaguars	Secondary Coach - Cornerbacks
2015-17	New York Giants	Secondary Coach/Cornerbacks
2013	St. Louis Rams	Defensive Coordinator
2009-12	Detroit Lions	Defensive Backs Coach
2008	Memphis	Defensive Coordinator
2007	Miami	Defensive Coordinator
2004-06	Miami	Defensive Backs Coach
2003	Louisiana State	Defensive Backs Coach
2002	Syracuse	Defensive Backs Coach
2000-01	Memphis	Defensive Backs Coach
1999	Bowling Green	Defensive Backs Coach
1996-1998	Bowling Green	Running Backs Coach
1995	Bowling Green	Graduate Assistant



GEORGE WARHOP OFFENSIVE LINE COACH JOINED JAGUARS: 2019

The Jaguars announced the hiring of Offensive Line Coach **George Warhop** on Jan. 16, 2019, and he is entering his second season with Jacksonville in 2020. Warhop has been an offensive line coach in the NFL since 1996, most recently serving in that capacity with Tampa Bay during the 2018 season.

In 2019, Warhop's offensive line helped RB Leonard Fournette accrue a careerhigh 1,674 scrimmage yards (1,152 rushing yards and 522 receiving yards), including 50-plus scrimmage yards in all 15 games he played. Fournette's 111.6 scrimmage yards per game ranked fourth in the NFL last season and ranked sixth in Jacksonville's single-season history. The youngest player on the roster in 2019 was 21-year-old OL Jawan Taylor, who became the first offensive rookie to start in all 16 games for the Jaguars since OL Maurice Williams in 2001, and was named to the Pro Football Focus All-Rookie Team and the PFWA All-Rookie Team. Warhop's offensive line also helped protect for QB Gardner Minshew II, who rewrote the franchise's rookie record book in 2019, throwing for more yards (3,271) and TDs (21) than any first-year signal-caller in Jaguars history.

In 2018, Warhop instructed a unit that paved the way for a Buccaneer offense that tallied the most yards (6,648), net passing yards (5,125), first downs (388) and points scored in team history. Tampa Bay finished third in the NFL in total yards per game (415.5), while their 5,125 net passing yards ranked fourth in team history. Warhop also served as the Buccaneers run game coordinator from 2016-18, helping RB **Peyton Barber** gain a career-high 871 rushing yards in 2018

In 2017, Buccaneers OL **Donovan Smith** joined OL **Paul Gruber** as the only players in franchise history to start all 48 games through their first three seasons. While in Tampa Bay in 2015, Warhop oversaw an offensive line that cleared the way for 135.1 rushing yards per game, the fifth-most rushing yards in the NFL and the second-most in team history. RB **Doug Martin** (1,402 rushing yards) finished second in the NFL in rushing yards, while OL **Logan Mankins** earned a Pro Bowl nod.

Prior to his time with the Buccaneers, Warhop spent five seasons (2009-13) as the offensive line coach in Cleveland, helping OL **Joe Thomas** earn Pro Bowl and All-Pro honors each season. He also helped OL **Alex Mack** earn an allrookie selection in 2009, as well as Pro Bowl berths in 2010 and 2013.

Warhop spent four seasons with San Francisco from 2005-08, helping the offensive line pave the way for three consecutive 1,000-yard rushing seasons by RB **Frank Gore**, including a franchise-record 1,695 in 2006. Warhop joined the 49ers after two seasons (2003-04) in Dallas, where he helped OL **Flozell Adams** and OL **Larry Allen** earn Pro Bowl berths each year.

Prior to his first job in the NFL as an assistant line coach with the St. Louis Rams from 1996-97, Warhop spent 11 seasons as a collegiate coach at Kansas (1984-86), Vanderbilt (1987-89), New Mexico (1990-91), Southern Methodist (1993) and Boston College (1994-95). Warhop also spent two seasons as a coach for the London Monarchs from 1991-92 in NFL Europe, where he coached then-OL and current Jaguars Head Coach **Doug Marrone**.

A former center at the University of Cincinnati, Warhop got his start in coaching as a student assistant at his alma mater in 1983. He and his wife, Lori, have one son, Jacob, and one daughter, Olivia.

WARHOP'S COACHING CAREER		
Year	School/Team	Position
2019-	Jacksonville Jaguars	Offensive Line Coach
2014-18	Tampa Bay Buccaneers	Offensive Line Coach
2009-13	Cleveland Browns	Offensive Line Coach
2005-08	San Francisco 49ers	Offensive Line Coach
2003-04	Dallas Cowboys	Offensive Line Coach
1998-02	Arizona Cardinals	Offensive Line Coach
1996-97	St. Louis Rams	Assistant Offensive Line Coach
1994-95	Boston College	Offensive Line Coach
1993	Southern Methodist	Offensive Line Coach
1991-92	London Monarchs	Offensive Line Coach
1990	New Mexico	Offensive Line Coach
1987-89	Vanderbilt	Offensive Line Coach
1984-86	Kansas	Offensive Line Coach
1983	Cincinnati	Student Assistant







**TYLER** DIRECTOR OF TEAM **ADMINISTRATION** JOINED JAGUARS: 2013

**ELIZABETH** 

ASSISTANT TO THE HEAD COACH AND ADMINISTRATOR OF COACHING OPERATIONS JOINED JAGUARS: 2014



Tyler Wolf is in his eighth season with the Jaguars and his fourth as the director of team administration. He spent his first four seasons (2013-16) as the assistant to the head coach.

Wolf works directly with Head Coach Doug Marrone in organizing the day-to-day operations of the team. His responsibilities include overseeing player and staff communications with the head coach and managing the football calendar, which includes the offseason program, minicamp, training camp and weekly in-season schedules.

Additionally, Wolf serves as the coaching staff's liaison on all matters relating to the athletic training, strength and conditioning, equipment, video and public relations departments, serving as the point of communication in administering every Jaguars practice and team function.

Wolf spent two seasons (2011-12) on the Tennessee Tech coaching staff, where he served as an administrative assistant for Head Coach  ${\bf Watson\ Brown}$  and the Golden Eagles in 2011. In that role, he served as the point of contact for team logistics, meals and youth camps. In 2012, Wolf was promoted to special teams

A native of Cookeville, Tenn., Wolf had a five-year career at the University of Tennessee where he began as a walk-on in 2006. He played three seasons under Phil Fulmer, one year under Lane Kiffin and his final season under Derek Dooley. Wolf earned a scholarship in 2010 and started on all four special teams units. He was on the roster for bowl games in four of his five seasons – the 2006 and 2007 Outback Bowls, the 2009 Chick Fil-A-Bowl and the 2010 Music City Bowl. Wolf earned his bachelor's degree in 2010 and master's degree in sports management in 2011 from Tennessee and was a four-time Academic All-SEC

He and his wife, Caroline, reside in Ponte Vedra Beach, Fla. and welcomed their first child, Walker, in July 2020.

WOLF'S COACHING CAREER		
Year	School/Team	Position
<u>Year</u> 2013- 2011-12	Jacksonville Jaguars	Director of Team Administration
2011-12	Tennessee Tech	Administrative Assistant

### **JAGUARS 2020 COACHING STAFF**

**Head Coach - Doug Marrone** 

Offensive Staff Offensive Coordinator - Jay Gruden Quarterbacks Coach - Ben McAdoo Wide Receivers Coach - Keenan McCardell Tight Ends Coach - Ron Middleton Offensive Assistant - Chris O'Hara Offensive - Research - Eric Price Offensive Quality Control Coach - Denard Robinson Running Backs Coach - Terry Robiskie Assistant Offensive Line Coach - Tony Sparano Jr.

Offensive Line Coach - George Warhop

<u>Defensive Staff</u> Defensive Coordinator - **Todd Wash** Assistant Linebackers Coach - Mark Collins Secondary Coach - Safeties - Joe Danna Assistant Linebackers Coach - Tony Gilbert Defensive Line Coach - Jason Rebrovich Assistant Linebackers Coach - Mike Rutenberg Defensive Assistant - Dwayne Stukes Secondary Coach - Cornerbacks - Tim Walton

**Special Teams Staff** 

Special Teams Coordinator - Joe DeCamillis
Assistant Special Teams Coordinator - Mike Mallory

<u>Coaching Support Staff</u>
Director of Team Administration - **Tyler Wolf**Assistant to the Head Coach and Administrator of Coaching Operations -ElizaBeth Mayers







TRENT BAALKE DIRECTOR OF PLAYER PERSONNEL JOINED JAGUARS: 2020

**Trent Baalke,** a veteran of 20-plus years in the NFL, was hired as the team's director of player personnel on Feb. 4, 2020.

Prior to arriving in Jacksonville, Baalke spent 12 seasons with the San Francisco 49ers (2005-16), including six seasons as the team's general manager from 2011-16. From 2017-19, Baalke worked for the NFL as a football operations consultant.

In Baalke's six years as general manager with the 49ers, San Francisco totaled a 51-44 record, earning three consecutive NFC Championship game appearances from 2011-13. In 2011, Baalke earned NFL Executive of the Year as selected by Pro Football Weekly and the Pro Football Writers of America after helping transform a 6-10 team into a 13-3 team in his first season as general manager. During Baalke's tenure overseeing all player acquisitions, beginning as the team's vice president of player personnel, the 49ers produced 24 All-Pro selections and 35 Pro Bowl nods.

In Baalke's second year as the general manager (2012), the 49ers won the NFC West title with a 11-4-1 record and earned a trip to Super Bowl XLVII. San Francisco tied with New England for the league's most Pro Bowlers (eight) that season, including RB **Frank Gore**, OL **Joe Staley** and LB **Patrick Willis**.

Baalke initially joined the 49ers as a Western regional scout prior to being promoted to director of player personnel in 2007. He spent four years with Washington where he served as a college scouting coordinator in his final season after he was Washington's national scout from 2001-03. Baalke started his NFL career as a personnel scout with the New York Jets from 1998-2000.

Prior to his NFL career, Baalke worked as a defensive line and strength and conditioning coach at South Dakota State from 1990-95 before working as the athletic director at Shanley High School in Fargo, N.D. in 1996 and 1997. He began his coaching career as a graduate assistant at North Dakota State in 1989 and helped the team finish with a 14-0 record and Division II National Championship in 1990.

The Rosendale, Wis. native earned a bachelor's degree in health and physical education at Bemidji State (Minn.) where he played outside linebacker and was an All-Northern Sun Conference and All-Midwest Region honoree. He and his wife, Beth, have two daughters, Katy and Cassie.



ANDY DENGLER ASSISTANT DIRECTOR OF PLAYER PERSONNEL JOINED JAGUARS: 1998

Andy Dengler is in his 23rd season with the Jaguars and his eighth as assistant director of player personnel after being promoted to the post on May 2, 2013. Dengler spent two seasons as director of college personnel prior to his elevation. Dengler is responsible for scouting the top collegiate players throughout the nation. He joined the Jaguars from the National Football Scouting Combine, where he was an area scout in the Northeast and Mid-Atlantic regions the previous four years.

Previously Dengler served as an assistant head coach, offensive line coach and defensive backfield coach at St. Joseph's College (Ind.) from 1992-95. He also served as the offensive coordinator, interim head coach and offensive line coach at Tiffin University from 1990-92, as well as a graduate assistant at Bowling Green from 1988-90.

Dengler graduated with a degree in history from Heidelberg College, and he received his master's in secondary education from Bowling Green.

CHRIS DRIGGERS DIRECTOR OF PRO PERSONNEL JOINED JAGUARS: 1994



**Chris Driggers** is in his 27th year with the Jaguars and his 23rd year in scouting. He is one of six current staff members who joined the Jaguars in 1994.

Driggers is in his sixth season as the director of pro personnel after spending the previous six seasons as a pro scout. Prior to serving as a pro scout, Driggers spent nine seasons scouting the Southwest region of the country. He began his career with the Jaguars in the football operations department before moving to the role of salary cap administrator, assisting in player contract proposals, salary cap administration and negotiating player contracts. He became a scouting assistant in 1998.

A native of Jacksonville, Driggers graduated from the University of Alabama with a degree in finance. He and his wife have three sons.

DEJUAN POLK ASSISTANT DIRECTOR OF PRO PERSONNEL JOINED JAGUARS: 2016



**DeJuan Polk** was hired by the Jaguars as the team's assistant director of propersonnel on March 1, 2016.

Polk is in his fifth season with the Jaguars after spending the previous 10 seasons with the Atlanta Falcons (2006-15), most recently as the Pro Personnel Coordinator in 2015. Prior to serving as Pro Personnel Coordinator, Polk spent three seasons (2012-14) as the Director of Pro Scouting, where he oversaw all aspects of the pro scouting department, including preparation for free agency, advance scouting of upcoming opponents, management of the waiver wire and the evaluation of all players in the NFL and other professional leagues.

During the 2008 season, Polk served as a college scout for the Falcons, covering the Midwest region and conferences such as the Big Ten and Mid-American Conference. Polk began his tenure with the Falcons in 2006 as a Pro Personnel Assistant, coordinating free agent workouts, maintaining the "short-list" and scouting future opponents.

In 2005, Polk served as the defensive tackles coach at South Carolina State following a four-year career (1999-2003) as a defensive tackle at Clemson University. Polk and his wife, Katrina, have one daughter, Yara, and one son, Wynston.







MARK ELLENZ DIRECTOR OF COLLEGE SCOUTING JOINED JAGUARS: 2013

## JASON DESJARLAIS

JOINED JAGUARS: 2007



Mark Ellenz is in his eighth season with the Jaguars. He was promoted to director of college scouting in January 2016 after joining the team as the Eastern regional scout in 2013. Prior to joining the Jaguars, Ellenz spent 12 seasons with the Indianapolis Colts, including the last seven as an area scout. He joined the Colts in January 2001 and served five seasons as a scouting assistant. Before joining Indianapolis, he was an assistant defensive backs coach at the University of Wisconsin-La Crosse in 2000. He graduated from Wisconsin-La Crosse in 2001 with a master's degree in sports administration. Ellenz also earned a bachelor's degree in business administration from the University of St. Thomas in 1998, where he was a three-year letterman at strong safety. He spent the 1998-99 seasons as an assistant training camp coordinator with the New Orleans Saints. Ellenz and his wife, Sara, have two children, Isabel and Max.

**Jason DesJarlais** is in his 14th season with the Jaguars, and in his second season scouting the Southeast after 10 years scouting the Midwest. He joined the Jaguars as the BLESTO scout for the Southeast area on May 18, 2007. Prior to joining the Jaguars, he was the special teams coordinator/defensive assistant at Yale University. While at Yale, he served as a scouting intern with the Jaguars in 2006.

Prior to coaching at Yale, DesJarlais worked as the special teams/recruiting coordinator and secondary coach at Jacksonville University (2005-06) and



PAUL ROELL ASSISTANT DIRECTOR OF COLLEGE PERSONNEL JOINED JAGUARS: 2013

CASEY BELONGIA

COLLEGE SCOUT
JOINED JAGUARS: 2014

served as the defensive coordinator/recruiting coordinator at the University of San Diego from 2002-05, including a stint in 2003 as the interim head coach. From 2000-02, he worked as a defensive line and strength coach at Bates College. Prior to that, he coached the defensive line unit at both San Diego (1999-2000) and Humboldt State University (1997-99) as well as the University of Montana Western from 1996-97.

DesJarlais attended the University of Montana Western, playing defensive end

DesJarlais attended the University of Montana Western, playing defensive end there from 1992-95 and twice earning All-America honors (1994-95). He was also named Defensive MVP of the 1996 National All-Star Game. On Sept. 26, 2015 he was inducted to the University of Montana Western Hall of Fame and is a member of the 1994 Hall of Fame Football Team. DesJarlais graduated with a bachelor's degree in education, in addition to earning a master's degree in science, with an emphasis in physiology, from Humboldt State University.

A veteran NFL scout of 30 years, **Paul Roell** is in his eighth season as the Jaguars assistant director of college scouting after previously serving as regional scout for the Minnesota Vikings for seven seasons (2006-12). Roell has been a part of six division champion teams in six of the last 13 seasons, including three AFC South titles with the Indianapolis Colts from 2003-05 and one AFC South title with the Jaguars in 2017. He spent 15 seasons (1991-2005) as a member of the Colts staff as an area scout. During his career with the Colts, he helped build a team that became one of the NFL's elite. The Colts advanced to the playoffs under three different head coaches – **Ted Marchibroda**, **Jim Mora** and **Tony Dungy**. The Colts had a span of six playoff appearances in seven seasons and amassed a 48-16 regular season mark from 2002-05.

### JARROD HIGHBERGER COLLEGE SCOUT

JOINED JAGUARS: 2010

**Jarrod Highberger** is in his 11th season overall with the Jaguars and eighth season as a scout after being promoted from scouting assistant to college scout on May 6, 2013. He is responsible for scouting the Southwest.



Highberger joined the Jaguars in December 2010 as an administrative assistant in the player personnel department following a two-year coaching tenure at Robert Morris University in Pittsburgh, Pa., where he served as the quarterbacks coach under Head Coach **Joe Walton**. The Colonials were Northeast Conference champions in 2010.

Casey Belongia is in his seventh season with the Jaguars and his fourth as a college scout. In his current role, he is responsible for scouting the West Coast, covering Arizona, California, Colorado, Hawaii, Idaho, Montana, Nevada, Oregon, Utah, Washington and Wyoming. He served as a scouting assistant for two years (2015-16) after working as an intern in the Jaguars personnel department following the 2014 regular season and through the 2015 NFL Draft. He began his career in Jacksonville as an intern with the Jaguars equipment staff for the 2014 season. Belongia served as an equipment assistant while in high school and college with the Green Bay Packers beginning in 2007 and spent seven seasons assisting the club's equipment staff. He graduated from St. Norbert College (De Pere, Wisconsin) in 2014. Belongia and his wife, Megan, reside in Jacksonville, Fla.

A native of Blairsville, Pa., Highberger earned his bachelor's degree in business administration from Carnegie Mellon University in Pittsburgh, where he was a four-year starter at quarterback for the Tartans under Head Coach **Rich Lackner**. He obtained a master's degree from Robert Morris University in Instructional Leadership during his coaching tenure.

Highberger is married and resides in Pittsburgh.







JARED KIRKSEY COLLEGE SCOUT JOINED JAGUARS: 2013

ANTONIO ROBINSON COLLEGE SCOUT JOINED JAGUARS: 2013



Jared Kirksey is in his 12th season in the NFL and his seventh season with the Jaguars. Kirksey was originally hired by Jacksonville in May, 2013 to serve as the BLESTO Scout for the Jaguars player personnel department and was promoted to college scout prior to the 2014 season. Kirksey serves as the Jaguars primary college scout in the Northeast, covering Connecticut, New Jersey, Maine, Delaware, New Hampshire, Maryland, Massachusetts, New York, Pennsylvania, Rhode Island and Vermont.

Prior to joining the Jaguars, Kirksey spent three seasons (2010-12) with the Tampa Bay Buccaneers and two years with the Houston Texans (2008-09), where he served as the college and pro scouting intern. During his time with the Texans, Kirksey was in charge of evaluating specialists (punters, kickers, long snappers) from all 32 teams around the league, among other duties. Kirksey also worked closely with former Texans General Manager **Rick Smith** and Director of Personnel **Brian Gardner** in evaluating free agents and the status of the organization.

Kirksey played collegiately at the University of Central Florida. He was born on July 29, 1985 in Gainesville, Fla. His father, Larry, previously served as the wide receivers coach for Jaguars and the Texans.



MARTY MILLER COLLEGE SCOUT JOINED JAGUARS: 2002

Marty Miller is in his 19th season with the Jaguars, originally joining the organization on Feb. 21, 2002. He is in his 12th season as the West Coast regional scout. In addition to covering the West Coast, Miller has additional propersonnel responsibilities scouting select free agents on NFL rosters.

Previously, Miller worked the Northeast as a regional scout. In his initial season in Jacksonville, he worked as the team's scouting assistant. In that capacity, he assisted the pro scouting department evaluating players in NFL Europe, the CFL, the Arena League and doing advance scouting of NFL teams and their practice squads. Miller also served as coordinator of football administration for the Los Angeles Xtreme of the XFL, and worked as a part-time staff assistant for the San Diego Chargers and the Kansas City Chiefs. He is the son of **Les Miller**, a longtime NFL personnel director.

Diagnosed with Young Onset of Parkinson's Disease in 2009, Miller hopes to use his platform as a representative of the NFL as a springboard to Parkinson's awareness and education. A graduate of Pacific Christian College, he and his wife, Kerinda, live in Boise, Idaho, with their daughter, Adesa, and son, Gannon.

**Antonio Robinson** was hired by the Jaguars in May 2013 and is in his eighth season in the NFL. He was promoted to college scout in June 2016. He is responsible for scouting the Mid-Atlantic region, covering Kentucky, North Carolina, Ohio, South Carolina, Tennessee and West Virginia. Robinson provides reports on the top players from those states.

Robinson is a Tallahassee, Fla. native who has three years of coaching experience at the high school level. He served as the running backs coach at Leon High School, where he was responsible for conducting drills and helping develop game plans. Robinson graduated from Florida State University in the spring of 2013 with a bachelor's degree in sport management. His brother, Anthony, is the director of college scouting for the Atlanta Falcons.

BRIAN SQUEGLIA COLLEGE SCOUT JOINED JAGUARS: 2017



**Brian Squeglia** is in his second season as a college scout and fourth season with the Jaguars after being hired as a scouting associate prior to the 2017 season. He serves as the Jaguars primary college scout in the Northeast, covering Connecticut, Delaware, the District of Columbia, Maine, Maryland, Massachusetts, New Hampshire, New Jersey, New York, Pennsylvania, Rhode Island, Vermont, Virginia and West Virginia. Squeglia provides reports on the top players from those states.

Before joining the Jaguars, Squeglia served as the assistant director of player personnel at Louisiana State University during the 2016 season. Squeglia spent the 2014 and 2015 seasons working as a football recruiting specialist at Mississippi State University after a two-year stint (2012-13) at Jacksonville University, where he served as the assistant director of football operations and a defensive assistant coach.

Squeglia earned his master's degree in leadership/organizational development in 2014 at Jacksonville University and graduated with a bachelor's degree in sports management from the University of North Florida in 2011. Squeglia is a native of Jacksonville, and he and his wife, Amy, have one daughter, Leila.







JOSEPH ANILE SCOUTING ASSOCIATE JOINED JAGUARS: 2018





Joseph Anile is in his fourth season with the Jacksonville Jaguars. He spent the past two seasons as a scouting associate for the Jaguars after being hired in the summer of 2017 as a scouting assistant. He graduated from Colby College (Waterville, Maine) in 2017 with a bachelor's degree in economics and has significant experience working as an academic research assistant for the school's economics department, where he published his economics honors thesis titled, "Is Zero A Bad Thing? Investigating Spillover Effects of Zero Interest Rates." A multi-sport, award-winning athlete, Anile played quarterback for Colby's football team and defense for its lacrosse team. Anile also played tournament baseball and ice hockey, including a role on the 2012 AAA Tier I U.S. National Championship team. Anile is the nephew of legendary college football coach and longtime NFL personnel director, Dom Anile.

**Kevin Cohn** is entering his second season as a scouting associate after originally joining the Jaguars personnel department as an intern during the 2018 training camp. Cohn attended Michigan State and graduated with a political science degree in May 2018. While attending Michigan State, he served as a student equipment manager for the football team. Cohn is originally from East Longmeadow, Mass. Cohn is the nephew of former Jaguars head coach (1995-2002) and executive vice president of football operations (2017-19), **Tom Coughlin**.



DANA
DESJARLAIS
ASSISTANT TO THE GENERAL
MANAGER & ADMINISTRATOR
OF FOOTBALL OPERATIONS
JOINED JAGUARS: 2005







TONY
KHAN
EXECUTIVE VICE
PRESIDENT OF FOOTBALL
ADMINISTRATION AND
TECHNOLOGY
JOINED JAGUARS: 2012

JOHN IDZIK SPECIAL ASSISTANT TO THE GENERAL MANAGER

**JOINED JAGUARS: 2015** 



**Tony Khan**, a thought-leader in the world of sports analytics and insights, enters his ninth season with the Jaguars, serving as executive vice president of football administration and technology.

Under Khan's guidance, the Jaguars created a Football Technology and Analytics group in 2012. In addition to being a valued asset to the coaching and scouting departments, the analytics team also explores new technology and its applications within all areas of the Jaguars organization, including player development, injury prevention, game analysis and player evaluation.

Khan, who is an owner of Fulham Football Club in London, was named Fulham's Vice Chairman and Director of Football Operations on Feb. 23, 2017. In that role, Khan assumes his responsibilities following a period of advising the football operations at Fulham, particularly in the area of analytics and research. Over the past three years at Fulham, Khan played an integral role in the identification, recruitment and signing of the players while continuing to oversee the club's statistical research department, which he created in 2015 to analyze football player performance and develop proprietary football performance.

In January 2019, Khan shook the world of sports and entertainment with the rollout of All Elite Wrestling, or AEW, billed as a fresh and dynamic product featuring a young and growing roster of male and female talent, all fueled by the mission of building an inclusive community through the power of wrestling. AEW's first event, Double or Nothing on pay-per-view, sold out within minutes and enjoyed a spectacular debut in Las Vegas, helping to build a loyal and passionate following that continues to build rapidly, both nationally and globally. In October 2019, AEW introduced a weekly Wednesday prime time show on TNT, "AEW DYNAMITE," which is Wednesday's No. 1 wrestling show and attracts the youngest wrestling audience on television.

Khan also is the owner and chairman of TruMedia Networks, a Boston-based engineering firm specializing in sports analytics solutions for leagues, franchises and media partners across the sports industry. Khan acquired TruMedia Networks in 2015, and under his ownership, the company has expanded its sports analytics engineering services, with clients including ESPN, the NFL, Zebra and over 60 percent of all Major League Baseball clubs.

In 2018, Khan made a strategic investment into Activist, a new entertainment company that will protect and build all aspects of an artist's career while leveraging their authentic voice and related platform in an effort to effect positive change. Activist, steered by industry leaders Bernie Cahill and Gregg Suess, provides comprehensive management services for its clients including music management, talent and brand management, and film and TV development.

Khan graduated from the College of Business at the University of Illinois in 2007 with a Bachelor of Science degree in finance. Khan graduated from the University of Illinois Laboratory High School in 2001, where his graduating class had the highest ACT average of any class at any school in America. He was also an Illinois State Scholar and a National Merit Semifinalist. The award for dedication to the basketball program at the University of Illinois Laboratory High School is known as the Tony Khan Award.

Khan grew up in Champaign-Urbana, Ill., where he was born on Oct. 10, 1982.

"What has made him a good fit is that he has the judgment now of the quality versus money thing. How to value talent. In soccer, it is a wide open, Wild West kind of environment. What to pay for the players, how to blend the academy kids with the veterans and things like that. I think the talent and the money are the two things you have to get right and he has done a great job with (Fulham CEO) Alistair (Mackintosh) and the rest of the team over there."

- Shad Khan on what has made Tony Khan such a good fit for Fulham

**John Idzik** is in his sixth season with the Jaguars and 28th in the NFL after joining the organization in March 2015. In his role, he works closely with General Manager **David Caldwell** and his staff in pro and college player evaluations, pro advances, salary cap management, contract negotiations and football administration.

Prior to joining the Jaguars, Idzik was the general manager of the New York Jets in 2013 and 2014 where he directed all aspects of football operations, including coaching, player personnel and football administration. Idzik came to the Jets after six seasons with the Seattle Seahawks (2007-12) as the vice president of football administration. In Seattle he evaluated pro and college prospects while also overseeing player contract negotiations, the team's salary cap and most of the other aspects of day-to-day football operations. In addition, he acted as the club's primary liaison to the NFL, representing the club at all league meetings. He served in similar capacities as director of football administration for the Arizona Cardinals from 2004-06, as well as assistant general manager for the Tampa Bay Buccaneers. In his 11 seasons with the Buccaneers, Idzik began as a pro personnel assistant in 1993 and was elevated to director of football administration in 1996 before assuming assistant general manager duties from 2001-03. The Buccaneers won Super Bowl XXXVII following the 2002 season.

During his NFL career, Idzik has been a member of nine NFL playoff teams, five division champions, three conference championship participants and a Super Bowl champion. He has been involved in the resurgence of four franchises to a championship caliber in Tampa (Super Bowl XXXVII champions), Ari-zona (eventual NFC champions), Seattle (eventual Super Bowl XLVIII champions) and Jacksonville (AFC South champions).

His post-playing football career began in 1982 coaching at SUNY Buffalo as a wide receivers assistant. Idzik then spent the 1990 season in Scotland with the Aberdeen Oilers of the British American Football League where he was the offensive coordinator under his father and longtime NFL assistant coach, the late John J. Idzik. He went on to serve as a graduate assistant at Duke University from 1991-92 where he assisted the offensive line and running backs.

Idzik graduated magna cum laude and earned Phi Beta Kappa honors from Dartmouth College in 1982, completing a bachelor's degree in mathematics while also lettering at wide receiver for the Ivy League Champion Big Green. He later earned a master's degree in liberal studies from Duke in 1992. He and his wife, Carol, have two sons, Bryant (an engineer at SpaceX) and Bradley (assistant wide receivers coach for the Seattle Seahawks) and one daughter, Holly (third grade teacher in Orlando, Fla.).

### SKIP RICHARDSON DIRECTOR OF TEAM SECURITY JOINED JAGUARS: 1995



**Skip Richardson** joined the Jaguars on July 21, 1995. He directs every phase of security for the team, as well as handling security matters involving the NFL office. He works closely with local, state and federal law enforcement agencies, and was a member of the NFL security task force that was established after Sept. 11, 2001. Richardson also worked with **Paul Tagliabue's** staff regarding security for Super Bowl XXXIX in Jacksonville.





Richardson was previously a police S.W.A.T. team supervisor for the Jacksonville Sheriff's Office and planned security for all special events held in Jacksonville, such as the annual Florida-Georgia game, Gator Bowl and Jazz Festival. Richardson retired as a supervisor from the Jacksonville Sheriff's Office in 1995. He received a degree in criminology from Florida State University. A native of Jacksonville, Richardson is active in the Police Athletic League,. He is a member of the American Society for Industrial Security, National Association of Chiefs of Police, Stadium Managers Association and the Florida Association of Licensed Investigators.



TIM
WALSH
DIRECTOR OF FOOTBALL
ADMINISTRATION
JOINED JAGUARS: 2007

**Tim Walsh** was named the Jaguars director of football administration in 2007. He is in his 24th year with the Jaguars organization and works closely with EVP General Manager **David Caldwell** and Head Coach **Doug Marrone**.

Walsh's responsibilities include managing the Jaguars salary cap, developing the Jaguars strategic planning, crafting contract proposals and parameters, negotiating player contracts and budgeting and coordinating the Jaguars compliance with the NFL's Collective Bargaining Agreement and NFL Player Personnel rules.

Walsh started his NFL career in 1996 with the NFL Management Council, for which he monitored the league-wide salary cap and analyzed NFL player contracts. Walsh graduated summa cum laude in accountancy from the University of Notre Dame and earned his master's degree in sport management from the University of Richmond. He is a member of the Leadership Jacksonville Class of 2012.



MARCUS POLLARD DIRECTOR OF PLAYER ENGAGEMENT & YOUTH FOOTBALL JOINED JAGUARS: 2013

Marcus Pollard is in his eighth season as director of player engagement and youth football for the Jaguars after being named to the post on March 24, 2013. In his current role, Pollard coordinates all team life skills programming as well as the Jaguars rookie club and NFL Rookie Success Program. In addition, he works closely with players on continuing education, career internships, professional development, employee assistance and financial education. He is also instrumental in the Jaguars' social justice efforts.

Pollard played 14 seasons (1995-2008) in the NFL as a tight end and spent time with Indianapolis, Detroit, Seattle, New England and Atlanta. He earned a roster spot in 1995 with the Colts after a tryout during training camp and played in all but six games for the club over a nine-year span from 1996-2004. He went on to play in 192 games with 131 starts and recorded 349 receptions for 4,280 yards and 40 touchdowns.

A native of Lanett, Ala., Pollard played basketball at Bradley University for two years after transferring from Seward County Community College in Liberal, Kan. He did not play collegiate football.

Following his retirement, Pollard served as an assistant coach at Lanett High School in Alabama from 2008-12. He and his wife, Amani, were cast members of the reality television show The Amazing Race in 2011. The couple has two sons, Myles Ashton and Micah Jayden, and two daughters, Aja Amani and Ayris Mae.

TIM OWENS PLAYER ENGAGEMENT AND YOUTH FOOTBALL MANAGER JOINED JAGUARS: 2019



**Timothy Owens** was hired as the Jaguars Player Engagement and Youth Football Manager in March 2019. Owens works with Director of Player Engagement and Youth Football **Marcus Pollard** to coordinate all team life skills programming as well as the Jaguars rookie club and NFL Rookie Success Program. Additionally, Owens works closely with players on continuing education, career internships, professional development, employee assistance and financial education.

Prior to joining the Jaguars, Owens spent five years with the Naval Academy Football Program, where he assisted Midshipmen in the art of leadership and achieving excellence in their moral, mental and physical development. While at the Naval Academy, he served as a liaison between the football student-athletes, internal/external departments, and agencies related to player development. He also transitions student-athletes into the military way of life with appropriate departments while identifying and monitoring at-risk student-athletes.

As a retired United States Marine, Owens has an extensive military background which includes stints as a Foreign Security Forces Advisor for North Atlantic Treaty Organization (NATO), Supply and Logistician, a Drill Instructor at Marine Corps Recruit Depot Parris Island, S.C., Company Gunnery Sergeant, Leadership Academy Instructor, Combat Conditioning Instructor, Martial Arts Instructor, and combat deployments.

The Greenville, S.C. native earned a bachelor's degree in sports management and master's degree in exercise science from California University of Pennsylvania and resides in Jacksonville with his wife, Erin, and daughter, Elon. Some of Owens' personal military decorations include Meritorious Service Medal, Navy and Marine Corps Commendation Medal, Navy and Marine Corps Achievement Medal, Global War on Terrorism, and the Good Conduct Medal.







HAMZAH AHMAD DIRECTOR OF FOOTBALL OPERATIONS JOINED JAGUARS: 2013

JIMMY LUCK HEAD EQUIPMENT MANAGER JOINED JAGUARS: 2013



**Hamzah Ahmad** is in his fifth season as director of football operations after signing on with the Jaguars as the director of football logistics & facilities in Feb. 2013. He oversees team logistics, which includes home hotel operations, selecting away game hotels and coordinating the team travel for domestic games and London. He is also responsible for the football-specific areas of the facility at TIAA Bank Field.

Prior to joining the Jaguars, Ahmad spent eight seasons with the Atlanta Falcons (2005–12) in various roles, but most recently as the senior event marketing/travel advance coordinator. He began his career as a training camp intern with the Falcons and completed a total of three internships with Atlanta before being hired as a full-time staff member.

Ahmad is originally from Pakistan and moved to Jacksonville with his family when he was 12 years old. He attended Nease High School in Jacksonville and graduated with a bachelor's degree in business administration from the University of Florida in 2004. Ahmad and his wife, Brandi, have two sons, Jayden and Mayson.

Jimmy Luck is in his eighth season as the head equipment manager for the Jaguars after being named to the post on Jan. 28, 2013. In his current role, Luck is responsible for overseeing the distribution, safety and maintenance of player equipment, daily upkeep of the locker room and coordinating travel logistics for all Jaguars-related equipment on road trips. Prior to joining the club, Luck spent nine seasons (2004-12) as assistant equipment manager for the Atlanta Falcons.

Luck's tenure with the Falcons included time with the Georgia Force of the Arena Football League. Prior to joining the Falcons, Luck served as equipment manager in the college ranks for The Citadel in 2003. He began his career in professional football in 2002 when he served as the equipment manager for the AF2's Charleston Swamp Foxes.

A native of Atlanta, Luck spent two seasons (1996-98) as coordinator of baseball operations for the University of Miami (Fla.). He was a sales rep for Rawlings Sporting Goods, covering Tennessee from 1998 to 2000. Luck graduated from Georgia Tech with a degree in management.



J.K. LACOSTE MANAGER OF TEAM TRAVEL

GEOFF DELUCA ASSOCIATE EQUIPMENT MANAGER






BRANDON ROTH
MANAGER OF FOOTBALL OPERATIONS

GEORGE PELICER ASSOCIATE EQUIPMENT MANAGER





BRIAN KENSIL FOOTBALL OPERATIONS COORDINATOR

KYLE STILLWELL ASSOCIATE EQUIPMENT MANAGER









MIKE PERKINS SENIOR DIRECTOR OF FOOTBALL TECHNOLOGIES AND SPECIAL PROJECTS JOINED JAGUARS: 1994

**Mike Perkins** is in his 27th year with the Jaguars. His primary role is overseeing the football technology department for football operations, but he has worn many hats since joining the Jaguars in 1994. The football technology department manages all IT needs for the football side of the organization. Perkins was instrumental in assisting with IT needs for the first virtual NFL Draft in league history in 2020.

After 18 years as the Jaguars' video director, Perkins was promoted in 2012 to his new role as director of football technology and facilities. Perkins' duties included the design and construction of the Jaguars' locker room upgrade at TIAA Bank Field, in addition to the design, planning and implementation of office space and technology for the football facilities.

In 2013, he served as project manager for phase two of the construction, bringing a new training room, rehab room and coaches offices online. He also oversaw the design and construction of the new Jaguars football facilities. Another new initiative under Perkins' direction was the implementation of Microsoft Surfaces for use by all coaches, scouts and players to view practice and game video. His group is also incorporating a new scouting system on the Surfaces to increase efficiency.

Perkins' responsibilities continue to include the shooting, compiling and editing of all game and practice video for coaches' and scouting analysis, cataloging NFL and college game video and producing "cut-ups." He also manages all video equipment and design of the Jaguars' video department, including applying the team's state-of-the art XOS editing system and researching new technologies as they come available.

One of seven current staff members who joined the franchise in 1994, Perkins was hired by the Jaguars on May 12, 1994, after serving as a video coordinator for three years at Syracuse University. Prior to that, he served with the Tampa Bay Buccaneers as an assistant video director from 1987-90. Perkins was born May 24, 1967, in Tuscaloosa, Ala. Perkins and his wife, Jennifer, and sons, Tyler and Barrett, live in Jacksonville.



MIKE STOEBER DIRECTOR OF FOOTBALL SYSTEMS JOINED JAGUARS: 2012

Mike Stoeber enters his ninth season with the Jaguars in 2020. His roles include overseeing the day-to-day management of the team's IT department, including hardware supervision, network administration, database management and integration of video and data for all NFL and college games. He also assists in all forms of data analysis for both the coaching and scouting departments.

Stoeber started in the field of football technology at the University of Florida in 1989. His first job was converting from 16mm film to a computer-based tape editing system for the Gators. While at Florida under Head Coach **Steve Spurrier**, he assisted in making the video department a leader in technology, including being one of the first teams to utilize a digital editing system. In addition to supervising the digital video equipment, he served as game analysis coordinator while overseeing data collections and use for game planning and recruiting. During his time in Gainesville, the Gators won six SEC championships and the 1996 national championship. After 12 years in the video department at UF, Stoeber was promoted to director of football operations. He served as business manager for the football team, assisting all aspects of the team including team travel, budgets, recruiting, football camps and compliance.

In 2005, Stoeber moved into the private sector, working with Sagio Technology and then XOS Technology after they merged. During the next six years, he served as a senior field support representative and director of product marketing. In field support, his role included visiting more than 60 NFL and college coaching staffs and discussing game analysis and statistical analysis. Based on these observations, he wrote the book titled "Football Game Analysis" and presented it twice at the American Football Coaches Association's annual meeting.

Stoeber was born on Aug. 22, 1968 in Davenport, Iowa. Stoeber and his wife, June, and daughter, Elizabeth, live in Middleburg, Fla. The Stoebers are heavily involved in baton twirling, as June owns a baton twirling studio and serves as an instructor for the University of Florida Gatorettes.

CHRIS REIER MANAGER OF FOOTBALL TECHNOLOGY



HENDERSON MCPHERSON VIDEO ASSISTANT



IAN MUTCH VIDEO ASSISTANT



ZACH BEISTLINE FOOTBALL DATABASE ANALYST



Zach Beistline is in his eighth year with the Jaguars and fourth as a football database analyst. Beistline began as a football operations intern in 2012 before being hired as a football statistics analyst in Jan. 2013. In his current role, Beistline works closely with the coaching and scouting departments on research projects by providing statistical analysis.

Beistline graduated from the University of North Carolina in 2012 with a degree in exercise and sport science. Beistline and his wife, Mare't, reside in Jacksonville Beach.



## **MEDICAL STAFF**





SCOTT TRULOCK DIRECTOR OF PLAYER HEALTH AND PERFORMANCE JOINED JAGUARS: 2014

ROBBY HOENSHEL TRAINER/PHYSICAL THERAPIST



Scott Trulock was hired as the Jaguars head athletic trainer on Feb. 10, 2014 and is in his seventh season with the organization. Trulock, who spent the previous seven seasons as the head athletic trainer for the University of North Carolina's football program, joined the Jaguars with 11 years of NFL experience.

Trulock began his career in the NFL as an assistant athletic trainer with the Philadelphia Eagles from 1996-98. Trulock then worked for the San Diego Chargers from 1999-2001 before joining the Tampa Bay Buccaneers as the director of rehabilitation from 2002-03. Trulock won a Super Bowl ring in 2002 when the Buccaneers defeated the Raiders in Super Bowl XXXVII. Trulock also spent three seasons (2004-06) as an assistant athletic trainer with the Denver Broncos. During his tenure in the NFL, Trulock has been a member of the Professional Football Athletic Trainers' Society (PFATS). In PFATS, Trulock currently serves as the AFC representative on the executive board and has also served as the director of research for the research and education foundation. In this role, Trulock was responsible for spearheading the surveillance of injury data to establish trends in injury patterns to NFL players.

medicine from Valdosta State in 1994, and his master's degree from the University of North Carolina at Chapel Hill in 1996. Scott and his wife, Jamie, have two daughters.



JUSTIN

**TRAINER** 

**ASSOCIATE ATHLETIC** 




Trulock, a native of Orlando, earned his undergraduate degree in sports



**PETER RAOVITCH** ATHLETIC PERFORMANCE SPECIALIST/ASSOCIATE ATHLETIC TRAINER AND **PHYSICAL THERAPIST** JOINED JAGUARS: 2019

ROD SCOTT ASSOCIATE ATHLETIC **TRAINER** 



Peter Draovitch was hired as the Jaguars athletic performance specialist/ associate athletic trainer and physical therapist in April 2019. In his current role, Draovitch assists the medical staff as well as the strength and conditioning staff, working closely with Strength and Conditioning Coordinator Tom Myslinski and Director of Player Health and Performance Scott Trulock. He also works closely with injured players and their rehabilitation programs.


Prior to working for the Jaguars, Draovitch spent six seasons (2013-18) with the New York Rangers as an assistant strength and conditioning coach. While with the Rangers, Draovitch worked closely under Strength and Conditioning Coach Reg Grant. In addition, he worked closely with Head Athletic Trainer Jim Ramsay with rehab programs while the Rangers were on the road.

In addition to his work with the Rangers, Draovitch served as a clinical supervisor in the sports rehabilitation department at the Hospital for Special Surgery in New York City. His experience includes working with athletes from the NHL, NFL, NBA, MLB and the PGA Tour.

Draovitch graduated with a bachelor's degree in physical education from Gettysburg College and a master's degree from the University of Delaware in physical education/sports medicine where he was also a graduate assistant football coach. He also earned a master's degree in physical therapy at the University of Miami in 1989 and a doctorate of physical therapy through EIM Institute of Health Professions in 2018. He and his wife, Debra, have one daughter, Victoria Morgan.



**MINDY DIRECTOR OF PERFORMANCE** NUTRITION




Mindy Black was hired as the team's director of performance nutrition on June 15, 2016 and is in her fourth season with the organization. She is responsible for designing the team's meals and personal nutrition plans in order to optimize player performance, recovery and injury prevention.

Black is board-certified in sports dietetics. Her past experience includes serving as a sports nutritionist for the University of Florida Athletic Association and Jacksonville University. She also owned a private practice in Jacksonville, where she worked with many professional and elite athletes of various sports.



## **MEDICAL STAFF**





DR. KEVIN KAPLAN HEAD TEAM PHYSICIAN JOINED JAGUARS: 2009

**Dr. Kevin Kaplan** is in his eighth season as the Jaguars' head team physician after serving as the Jaguars' associate orthopaedic surgeon from 2009-13. He is responsible for all orthopaedic matters dealing with injuries to the musculoskeletal system.

Dr. Kaplan is board certified in orthopaedic surgery with a specialty certification in sports medicine and maintains a private practice at the San Marco location of the Jacksonville Orthopaedic Institute. He completed his orthopaedic residency at the New York University Hospital for Joint Diseases and a fellowship at the Kerlan Jobe Orthopaedic Clinic in Los Angeles. During his fellowship, Dr. Kaplan served as an assistant team physician for the Los Angeles Lakers, Dodgers, Kings and Anaheim Ducks.

He is a member of the NFL Physician Society, the American Academy of Orthopaedic Surgeons, and the American Orthopaedic Society for Sports Medicine. Dr. Kaplan is also a team physician for the Jacksonville Sharks, Jacksonville University and Atlantic Coast High School.



DR. MICHAEL YORIO PHYSICIAN, INTERNAL MEDICINE JOINED JAGUARS: 2014

**Dr. Michael Yorio** is in his seventh season as the team's internal medicine physician. He is responsible for all matters dealing with illnesses and non-orthopaedic injuries.

Dr. Yorio is board-certified in Internal Medicine and Sports Medicine. He sees patients at the San Marco office of Jacksonville Orthopedic Institute. Prior to arriving in Jacksonville, Dr. Yorio served as the director, player medical services for the U.S. Open Tennis Championships in Flushing Meadows, N.Y. He was also team physician for the New York Islanders of the National Hockey League and has served as team physician for the University of Maryland at College Park, Hofstra University and Molloy College.



DR. STEVEN CRENSHAW ASSOCIATE ORTHOPAEDIC SURGEON



DR. NIGEL SPARKS ASSOCIATE ORTHOPAEDIC SURGEON



DR. RICHARD SALKO TEAM DENTIST



DR. FRANCISCO RODRIGUEZ



DR. ANTHONY ISELBORN TEAM CHIROPRACTOR



DR. DAVID ROUSE TEAM CHIROPRACTOR



ANTONIO PEPE
PERFORMANCE NUTRITION FUELING STATION MANAGER







BLAKE AARON Account Manager, Ticket Sales



**ALISA ABBOTT Executive Assistant** to the Owner and President



DAVID ALTMAN Director of Premium Sales and Entertainment



**AARON APPLEBERRY** Member Experience Specialist



**LAUREN BAKER** Senior Account Manager, Partnership Activations



COLIN BAUMGARTNER Account Manager, Ticket Sales



**MEGAN BELONGIA** Senior Account Manager, Partnership Activations



**VICTORIA BETTS** Account Manager, Partnership Activations



TIM BISHKO Director of Ticket Operations



ANNE BOCCUZZI Vice President of Partnership Activations



TIM BOYLE **Facilities** Maintenance Technician



JONATHAN BRADSHAW Network and Security Administrator



Social Media Manager



ALEX BROOKS Manager of Public Relations



KYLE BUERKETT Stadium Projects and Player Development Coordinator



**CHRIS BURDETT** Senior Designer



SAM BURGESS Data Analyst



CARLOS CACERES JR. Production Manager



MICHAEL CARNAHAN Program Manager, Jaguars Foundation



ADRIENNE CARTAGENA Manager of Marketing Operations



JOHN CASCIO Director of Brand Design and Creative



NICK CORTES VFX Artist



VICTORIA CROY Manager of People Development



**JASON DEAN** Production and Network Systems Manager



DAVE DeCANDIS Executive Producer



MICHAEL DeMARTINO Vice President of Corporate Partnerships



NICOLE D'ERRICO Fan Experience and Sales Coordinator



TAD DICKMAN Director of Public Relations



SHAWN DUBROW Senior Manager of Inside Sales



SHELBY ERICKSON Staff Accountant



JEFF FINGLAND Manager of Champions Club and Stadium Tours



**SEAN FLOOD** Senior Director of Ticket Sales and Service



THOMAS FLYNN Video Production Coordinator



**JOE FORTUNATO** Manager of Radio



**CHRIS GARGANI** Vice President of Sales and Service



**MOMIN GHAFFAR** Manager of Strategic Research and Development



RONALD GILBERT Senior CRM Analyst



KIM GLOVER People Development Assistant



**SHANNON GRAY** Database & Applications Development Manager



**NICOLA GREGORY** Account Manager, Premium Sales



**BRET GUICE** Manger of Ticket Operations



**BRI GUZINSKI** Account Coordinator, Partnerships Activations







KRISTINA HEATH Communication and Events Manager, Jaguars Foundation



TONY HENDRICKS Senior Account Manager, Ticket Sales



STEVEN HEPNER Technical Support Analyst



DREW HERRICK Member Experience Specialist



MAX HOCHMAN Broadcast Media Coordinator



MADISON HOLESKO Account Manager, Group Sales



KELSEY HOLMGAARD Fan Experience Coordinator



AMANDA HOLT Director of Communications



JESSICA HOTZELT Member Experience Specialist



KRISTEN INMAN Director of Private Event Sales



CARY JOHNS Director of Payroll and Benefit Plans



ANEISHA JOHNSON Director of Member Experience and Retention



JESSICA JONES Vice President of People Development and Adminstration



**JOHN KALL** Office Logistics Clerk



PATRICK KAVANAGH
Director of
Broadcasting



MELISA KEENAN
Director of Corporate
Accounting



CHRIS KERFORD Events and Entertainment Coordinator



**BENNET KIM**Business Operations
Analyst



BRYAN KUPFER Ticket Operations Specialist



JENNA LADD Events and Entertainment Coordinator



KEVIN LANAHAN Manager of Office Logistics



**ARRI LANDSMAN-ROOS**Vice President of
Decision Science



**EMILY LEMMON** Account Manager, Group Sales



ASHLEY LEWIS Accounts Payable Coordinator



VICTOR LI Advanced Analytics Developer



BRANDON LOTT Director of Ticket Sales



TERRI LOVEDAY
Payroll and Benefit
Plans Coordinator



**BOBBY LYLE**Director of Facilities
Security



STEPHANIE LYNN Senior Marketing Manager, Concerts and Events



MILO MACKEAN Senior Marketing Executive, International Development



BRENDA MALLORY Receptionist



JOSH MARGULIES Director of Integrated Brand Marketing



SARAH MATHIS Director of Fan Experience



CASSIE McBRIDE General Counsel



KATE McCOY Personal Assistant to Shad and Ann Khan



SHANNON McGREGOR Database Marketing Manager



JAKE MILANO Account Executive, Corporate Partnerships



**JEFF MIRANDA** Senior Manager of CRM Analytics



RYAN MOORE Grassroots and Marketing Manager, International Development



JONATHAN MORICI Manager of Concert Ticketing



THURMAN MORRIS Account Manager, Ticket Sales



EMILY MYSLINSKI Social Media Specialist







JOHN OEHSER Senior Writer



MICHELLE PAINTER Manager of Premium Member Experience



AMIT PATEL Financial Planning and Analysis Coordinator



CHRISTY PAVILANDO Member Experience Specialist



ANDREA PETERSON Member Experience Specialist



MICHAEL POTTS
Network and Systems
Administrator



**RYAN PREP** Senior Director of Facility Operations



**DANIEL QUINTANILLA**Senior Account
Manager, Ticket Sales



KIM RAMOS Events and Entertainment Coordinator



JON REAVES Senior Account Executive, Corporate Partnerships



BRENT REBER Broadcast Media Coordinator



RUSSELL RENDON Director of Group and Inside Sales



MATTHEW RICKOFF Senior Partnerships, Director, Corporate Partnerships



ADRIEL ROCHA Manager of Community Relations, Jaguars Foundation



ALEX RUSSELL Member Experience Specialist



LISA SAHI-KIRAL Manager of Nonprofit Parnerships and Executive Assistant, Jaguars Foundation



CODY SCHRANK Marketing Coordinator



JACKIE SCIBELLI Senior Event Manager



ANDY SCOTT Senior American Football Coach, International Development



JIM SCOTT Senior Manager of Ticket Operations



BRAD SCULL IT/AV Support Technician



Senior Correspondent



**J.P. SHADRICK** Senior Reporter and Editor



ALEX SHEPARD
Branded
Entertainment
Coordinator



MARK SIROTA Vice President of Finance



LAUREN STRACKBINE Associate General Counsel



T.J. STREIT Director, Corporate Partnerships



BLAKE STUART Video Production Coordinator



MATT STUPSKI Director, Tax and Treasury Management



**ASHLYN SULLIVAN**Digital Reporter and
Host



**EVERETT SULLIVAN**Photography Director



NIKKI SUMMERS Graphic Designer



CHRIS SUTTON
Director of Community
Partnerships, Jaguars
Foundation



**T-NEISHA TATE**Director of Programs,
Jaguars Foundation



CHARLIE TEMPLETON Director, Corporate Partnerships



NATASHA THOMAS Senior Accountant



JENN TOY Director of Events and Entertainment



TRAVIS TRACER Member Experience Specialist



WILLIAM TUTWILER
Director,
Development
Projects



STEPHANIE VERMILYA Booking and Event Coordinator



JUSTIN VonHAGEN Principal Software Architect



MICHAEL WEBB Vice President of Technology








ERIC WIERENGA Lead Entertainment and Events Designer



KRISTEN WILLLIAMS Account Coordinator, Patnership Activations



MIANNE WILLIAMS Senior Manager of Private Event Sales



JACK WILSON Grassroots Marketing Coordinator



**LORI WINDISCH** Facilities Project Manager



**DAVID WOLF** Public Relations Assistant



**SAVANNA WOOD** Digital Marketing Manager



MATT WOODS Director, Corporate Partnerships



CHRIS YEITER Lead Technical Support Analyst



LINDSEY ZYBRICK Fan Experience Coordinator



CHRISTY STECHMAN ZYNDA Director of Branded Entertainment







### **DAKOTA ALLEN**



**POSITION:** LINEBACKER

HT: 6-1 | WT: 232 | DOB: 11-2-1995

**COLLEGE:** TEXAS TECH

**HOMETOWN:** HUMBLE, TEXAS

ACQ: PRACTICE SQUAD (L.A. RAMS) 2019

**EXP: 2ND YEAR** 



@Dakota\_Allen40



@Dakota\_Allen40

#### **TRANSACTIONS**

Originally drafted by the L.A. Rams in the seventh round (251st overall) of the 2019 NFL Draft ... Waived by the L.A. Rams on 8/31/19 ... Signed by the L.A. Rams to the practice squad on 9/1/19 ... Signed by Oakland from the L.A. Rams practice squad on 9/24/19 ... Waived by Oakland on 10/31/19 ... Signed by the L.A. Rams to the practice squad on 11/4/19 ... Signed by Jacksonville from the L.A. Rams practice squad on 12/10/19

#### PRO (GAMES PLAYED/STARTED - 5/0)

• Spent time with the L.A. Rams practice squad and Oakland's active roster during his rookie season before being signed by Jacksonville on Dec. 10

#### 2019 (w/ OAK - 2/0, w/ LAR - p/s w/ JAX - 3/0)

Appeared in five games during his rookie campaign, playing primarily on special teams, making one tackle ... Spent the preseason with the L.A. Rams before being released and signing with the team's practice squad ... Signed to Oakland's active roster, appearing in two games, before being waived by the Raiders on Oct. 31 ... Signed by Jacksonville from the L.A. Rams practice squad on Dec. 10 prior to Week 15 and played the final three games of the season primarily on special teams

#### COLLEGE (AT TEXAS TECH 2015, 2017-18, EMCC 2016)

- Played in 48 collegiate games at Texas Tech and East Mississippi Community College (36 at Texas Tech, 12 at EMCC), amassing 379 tackles (200 solo) from his time at Texas Tech and EMCC combined
- Added 16 passes defensed, five INTs, 4.5 sacks and recovered four fumbles and forced an additional two fumbles as a collegiate athlete
- Appeared in 11 games as a senior in 2018, finishing with 73 tackles (33 solo), which ranked second on the team
- Elected as a team captain prior to the 2017 season as a junior returning to Texas Tech, proceeding to start all 13 games at WILL linebacker ... Led the team with 102 tackles to go along with four passes defensed, 2.0 sacks, two INTs, a forced fumble and a fumble recovery
- Spent the 2016 season as a standout linebacker for East Mississippi Community College, helping lead the Lions to an 11-1 record, including a perfect 6-0 mark in MACJC play, and tallying a team-leading 117 tackles (64 solo), three tackles for loss and 2.0 sacks
- Ranked second on the team with 87 tackles (45 solo) for the Red Raiders at linebacker and on special teams as a redshirt freshman in 2015

#### PERSONAL

- Attended Summer Creek (Humble, Texas) High School where he logged 112 tackles and three interceptions as a senior
- · Ranked as the nation's No. 23 inside linebacker according to ESPN
- · Father, **Keith Allen**, played collegiate football as a running back at the University of Texas
- · Has an older brother, Anthony
- Was featured on the Netflix documentary series "Last Chance U" while at EMCC in 2016

# REGULAR SEASON STATISTICS YEAR TEAM GP/GS TKL SOLO ASST SACKS FF FR PD ST 2019 OAK/JAX 5/0 0 0 0.0 0 0 0 0 NFL totals: 1 yr. 5/0 0 0 0.0 0 0 0 0

Additional Statistics: One special teams tackle in 2019

201	9 GAME-BY-GA	ME	STATE	TICS					
DATE	OPP	TKL	S0L0	ASST	SACKS	FF	FR	PD	TFL
W/LA									
	at Carolina			rP	ractice squ	ad			
	5 vs. New Orleans Practice squad								
	/22 at Cleveland Practice squad								
W/OA									
09/29	at Indianapolis				Inactive				
10/06	vs. Chicago	0	0	0	0.0	0	0	0	0
	BYE WEEK								
	at Green Bay	0	0	0	0.0	0	0	0	0
	at Houston				Inactive				
	vs. Detroit			1	Not on tear	n			
W/LA									
	at Pittsburgh				ractice squ				
	vs. Chicago				ractice squ				
	vs. Baltimore				ractice squ				
	at Arizona				ractice squ				
	vs. Seattle			Pr	ractice squ	ad			
W/JA									
	at Oakland	0	0	0	0.0	0	0	0	0
	at Atlanta	0	0	0	0.0	0	0	0	0
	vs. Indianapolis	0	0	0	0.0	0	0	0	0
2019 t	otals:	0	0	0	0.0	0	0	0	0





## **JOSH ALLEN**





**POSITION:** DEFENSIVE END

HT: 6-5 | WT: 262 | DOB: 7-13-1997

**COLLEGE:** KENTUCKY

HOMETOWN: MONTCLAIR, NEW JERSEY ACQ: FIRST ROUND (7TH) OF 2019 DRAFT

**EXP: 2ND YEAR** 



@JoshAllen41\_



@41len

#### **TRANSACTIONS**

Originally drafted by Jacksonville in the first round (seventh overall) of the 2019 draft

#### PRO (GAMES PLAYED/STARTED - 16/4, O/O)

- His 10.5 sacks recorded in 2019 led all NFL rookies and were the most by a rookie in franchise history
- One of five NFL players over the last 10 seasons to post at least 10.0 sacks and multiple forced fumbles in their rookie seasons
- · Became the first rookie in Jaguars history to make the Pro Bowl

#### 2019 (w/ JAX - 16/4)

Appeared in all 16 games, making four starts, during his rookie campaign ... Amassed 44 tackles (31 solo), 11 tackles for loss, 10.5 sacks and two forced fumbles ... Finished the year second on the team with 11 tackles for loss

- 9/19 vs. TEN: Started at defensive end, registering four tackles (three solo), 2.0 sacks and one forced fumble
- $\cdot$  10/6 at CAR: Saw action at defensive end, posting five tackles (three solo) and 1.0 sack
- 10/13 vs. N.O.: Notched two tackles and 1.0 sack, becoming the third player in franchise history to post at least 4.0 sacks through six career games, joining DE Yannick Ngakoue and former DT John Henderson
- 10/20 at CIN: Posted two tackles for loss, including 1.0 sack
- 10/27 vs. NYJ: Saw action at DE, amassing 2.0 sacks, one tackle for loss and a forced fumble ... Became the first Jaguars rookie since DE Yannick Ngakoue in 2016 to post at least 1.0 sack in four straight games
- 12/15 at OAK: Saw action at DE and tallied three tackles (two solo), including 1.0 sack, his 10th of the season ... Became the seventh player in franchise history to compile double-digit sacks in a season

#### COLLEGE (AT KENTUCKY, 2015-18)

- Did not miss a game during his four-year career with the Wildcats, playing in all 51 games with 35 starts
- Career totals include 220 tackles, 31.5 sacks, 11 forced fumbles, eight passes defensed and two fumble recoveries
- Named SEC Defensive Player of the Year, earned consensus first-team All-American honors and was honored with the Bronco Nagurski Award, presented to the nation's top defensive player, as a senior in 2018
- Allen's 17.0 sacks in 2018 were the most by an SEC player in a single season since the NCAA started official sack records in 2000, finishing the season ranked second nationally in sacks (17.0), fourth in forced fumbles (five) and sixth in TFL (21.5)
- · Majored in communications

#### PERSONAL

- · He and his wife, Kaitlyn, have two sons, Wesley and Julian
- · Son of Kim Allen and Robert Allen
- Josh's sister, Myisha Hines-Allen, played collegiate basketball at Louisville and is currently a forward for the Washington Mystics, the 2019 WNBA champions
- Uncle, **Gregory Hines**, played college basketball at Hampton and went on to a 12-year pro career
- Attended Monster Jam at TIAA Bank Field in January 2020 and introduced the show to the fans

#### REGULAR SEASON STATISTICS

YEAR	TEAM	GP/GS	TKL	SOL0	<b>ASST</b>	SACKS	FF	FR	PD	TFL
2019	JAX	16/4	44	31	13	10.5	2	0	0	11
NFL to	tals: 1 vr.	16/4	44	31	13	10.5	2	0	0	11

#### Single Game Career Highs

Tackles:

6 (two times; last: 12/1/19 vs. T.B.)

Sacks:

2.0 (two times; last: 10/27/19 vs. NYJ)

Tackles for loss:

2 (two times; last: 10/20/19 at CIN)

201	2019 GAME-BY-GAME STATISTICS											
DATE	OPP	TKL	SOLO	ASST	SACKS	FF	FR	PD	TFL			
09/08	vs. Kansas City	2	1	1	0.0	0	0	0	0			
09/15	at Houston	4	2	2	0.0	0	0	0	1			
09/19	vs. Tennessee	4	3	1	2.0	1	0	0	2			
09/29	at Denver	2	2	0	0.0	0	0	0	0			
10/06	at Carolina	5	3	2	1.0	0	0	0	1			
10/13	vs. New Orleans	2	1	1	1.0	0	0	0	1			
10/20	at Cincinnati	2	2	0	1.0	0	0	0	2			
10/27	vs. N.Y. Jets	2	2	0	2.0	1	0	0	1			
11/03	vs. Houston	2	2	0	0.0	0	0	0	0			
	BYE WEEK											
11/17	at Indianapolis	2	2	0	1.0	0	0	0	1			
	at Tennessee	1	1	0	0.0	0	0	0	0			
12/01	vs. Tampa Bay	6	4	2	1.0	0	0	0	1			
12/08	vs. L.A. Chargers	2	1	1	0.0	0	0	0	0			
12/15	at Oakland	3	2	1	1.0	0	0	0	1			
12/22	at Atlanta	1	1	0	0.0	0	0	0	0			
12/29	vs. Indianapolis	4	2	2	0.5	0	0	0	0_			
2019 t	otals:	44	31	13	10.5	2	0	0	11			

#### NOT JOSHIN' AROUND

DE **Josh Allen** totaled 10.5 sacks in 2019, surpassing DE **Yannick Ngakoue**'s rookie franchise record of 8.0. Allen's 10.5 sacks led the Jaguars and were the most among rookies in the NFL this season.

#### SACKS, ROOKIES, 2019, NFL

RK.	PLAYER	DRAFTED	SACKS
1.	DE Josh Allen (JAX)	1st round (7th overall)	10.5
2.	DE Nick Bosa (S.F.)	1st round (3rd overall)	9.0
3.	DE Maxx Crosby (OAK)	4th round (106th overall)	8.5
4.	DE Brian Burns (CAR)	1st round (16th overall)	6.5
	$\label{eq:def:def:def:DE} \mbox{DE Chase Winovich} \ (\mbox{N.E.})$	3rd round (77th overall)	5.5

#### SACKS, ROOKIES, 2010-19

RK.	PLAYER	SEASON	SACKS
1.	OLB Aldon Smith (S.F.)	2011	14.0
2.	OLB <b>Bradley Chubb</b> (DEN)	2018	12.0
3.	OLB <b>Von Miller</b> (DEN)	2011	11.5
4.	DE Josh Allen (JAX)	2019	10.5
	DF Joey Bosa (LAC)	2016	10.5

#### SACKS, ROOKIES, FRANCHISE HISTORY

RK.	PLAYER	SEASON	SACKS
1.	DE Josh Allen	2019	10.5
2.	DE Yannick Ngakoue	2016	8.0
3.	DE Tony Brackens	1996	7.0
4.	DT John Henderson	2002	6.5

#### **44 77** NOTE THE QUOTE: JOSH ALLEN

""I want to take that next step. I want to affect my team more, I want to play a bigger role for my team and be a leader for my team. I want guys to play for team success. ... I feel like once your team is good, the individual is good. I want to help guys hone into that goal and that mindset and I feel like if we get that, we have the players, we just have to be committed to one goal and that's it."





### RYQUELL ARMSTEAD



**POSITION: RUNNING BACK** 

HT: 5-11 | WT: 220 | DOB: 10-30-1996

COLLEGE: TEMPLE

**HOMETOWN:** MILLVILLE, NEW JERSEY ACQ: FIFTH ROUND (140TH) OF 2019 DRAFT

**EXP: 2ND YEAR** 



@Track\_Chaser



@QTG25

#### TRANSACTIONS

Originally drafted by Jacksonville in the fifth round (140th overall) of the 2019

#### PRO (GAMES PLAYED/STARTED - 16/1)

· Second-year running back tallied 35 rushes for 108 yards (3.1 rush. avg.) and 14 receptions for 144 yards (10.3 rec. avg.) for two TDs in his rookie season

2019 (w/ JAX - 16/1)
Saw action in all 16 games during his rookie year, making one start in the final game of the season ... Totaled 35 rushes for 108 yards (3.1 rush avg.) while

- hauiling in 14 receptions for 144 yards (10.3 rec. avg.) and two TDs 9/8 vs. K.C.: Made his NFL debut, carrying the ball one time for 7 yards
- · 9/29 at DEN: Rushed for 42 yards on eight attempts (5.3 avg.), while hauling
- 11/29 vs. IND: Ran the ball 10 times for 33 yards (3.3 rush avg.) ... Also added
- five receptions for 52 yards (10.4 rec. avg.) and one TD

#### COLLEGE (AT TEMPLE, 2015-18)

- · Played in 47 games for Temple and recorded 2,812 career rushing yards and 34 TDs on 573 attempts
- · Finished third all-time in career rushing TDs and fourth all-time in career rushing yards in school history
- · As a senior in 2018, rushed for 1,098 yards and finished 10th in the nation in rushing TDs (13) and 11th in rushing yards per game (115.8) and earned first team All-American Athletic Conference honors

#### PERSONAL

- · Played running back at Millville (N.J.) High School and rushed for more than
- 2,500 yards, including 1,488 yards and 18 TDs as a senior
- Nickname is "Rock"
- · Has a daughter, Ry-kail, and one son
- Name is pronounced ruh-KWELL



### REGULAR SEASON STATISTICS

			RECEIVING									
YEAR	TEAM	GP/GS	NO	YDS	AVG	LG	TD	NO	YDS	AVG	LG	TD
2019	JAX	16/1	35	108	3.1	16	0	14	144	10.3	31	2
Career totals: 16/1			35	108	3.1	16	0	14	144	10.3	31	2

Single Game Career Highs

Rushing attempts: 10 (12/29/19 vs. IND)

Longest rush: 16 (9/29/19 at DEN)

Receptions:

Rushing yards: 42 (9/29/19 at DEN)

Receiving touchdowns:

1 (two times; last: 12/29/19 vs. IND)

Receiving yards: 5 (two times; last: 12/29/19 vs. IND) 65 (11/3/19 vs. HOU)

Additional Statistics: One special teams tackle in 2019

#### 2019 GAME-BY-GAME STATISTICS

			RUSHING				R	RECEIVING			
DATE	OPP	N0	YDS	AVG	LG	TD	NO	YDS	AVG	LG	TD
09/08	vs. Kansas City	1	7	7.0	7	0	0	0	-	-	0
	at Houston	0	0	-	-	0	0	0	-	-	0
09/19	vs. Tennessee	0	0	-	-	0	0	0	-	-	0
09/29	at Denver	8	42	5.3	16	0	1	7	7.0	7t	1
	at Carolina	1	-1	-1.0	-	0	1	7	7.0	7	0
10/13	vs. New Orleans	1	1	1.0	1	0	0	0	0.0	0	0
10/20	at Cincinnati	3	3	1.0	6	0	0	0	0.0	0	0
	vs. N.Y. Jets	6	7	1.2	6	0	0	0	0.0	0	0
11/03	vs. Houston	0	0	-	-	0	5	65	13.0	31	0
	BYE WEEK										
11/17	at Indianapolis	1	6	6.0	6	0	2	13	6.5	9	0
	at Tennessee	0	0	-	-	0	0	0	-	-	0
	vs. Tampa Bay	0	0	-	-	0	0	0	-	-	0
12/08	vs. L.A. Chargers	s 2	7	3.5	4	0	0	0	-	-	0
12/15	at Oakland	1	1	1.0	1	0	0	0	-	-	0
12/22	at Atlanta	1	2	2.0	2	0	0	0	-	-	0
	vs. Indianapolis	10	33	3.3	9	0	5	52	10.4	24	1
2019 t	otals:	35	108	3.1	16	0	14	144	10.3	31	2

#### THE RYQUELL ARMSTEAD FILE

What fans would be surprised to know about him: I love to play Fortnite. I think it helps me with my hand-eye coordination.

Nickname: I got the nickname "rock" because my coach in college said I run hard like a rock.

On who is most responsible for getting him to this point: My mother because of the sacrifices she made when I was growing up.

On what animal he would be: I would be a lion because they are fierce and not scared of anything.

On what Jaguar he looks up to: Leonard Fournette because I feel like we are similar running backs.

Best advice he ever received: To be myself and stay true to myself and believe in myself. If I don't believe in myself, I can't expect anyone else to.

On what fatherhood has taught him: It has definitely taught me patience. She makes me go harder and grind harder.





### C.J. BOARD



**POSITION: WIDE RECEIVER** 

HT: 6-1 | WT: 181 | DOB: 12-12-1993

**COLLEGE:** CHATTANOOGA

**HOMETOWN:** CLARKSVILLE. TENNESSEE

ACQ: PRACTICE SQUAD (JAX) 2019

**EXP: 2ND YEAR** 



@CJBoard8



@CJBoard

### TRANSACTIONS

Originally signed by Baltimore as an undrafted rookie on 5/5/17 ... Waived by Baltimore on 9/3/17 ... Signed by Tennessee to the team's practice squad on 10/4/17 ... Released by Tennessee on 11/28/17 ... Signed by Cleveland to the team's practice squad on 12/26/17 ... Waived by Cleveland on 8/31/18 ... Signed by Jacksonville to the team's practice squad on 12/10/18 ... Promoted from the practice squad to the 53-man roster by Jacksonville on  $2/4/19 \dots$  Released by Jacksonville on  $11/25/19 \dots$  Signed by Jacksonville to the team's practice squad on  $11/27/19 \dots$  Promoted from the practice squad to the 53-man roster by Jacksonville on 12/12/19

#### PRO (GAMES PLAYED/STARTED - 4/0)

Second-year wide receiver spent time on the practice squads in Baltimore, Tennessee and Cleveland before signing with Jacksonville's practice squad in 2018 and active roster in 2019

2019 (w/ JAX - 4/0)
Spent Weeks 1-12 on the active roster before being released and re-signed to the team's practice squad for Weeks 13-14 ... Was promoted to the active 53man roster on Dec. 12 prior to Week 15 ... Season totals include two receptions for 31 yards (15.5 rec. avg.) in four games played

• 11/3 vs. HOU: Recorded his first career NFL reception for 23 yards

• 12/15 at OAK: Tallied one catch for 8 yards

Signed by Jacksonville to the practice squad on Dec. 10

#### 2018 (w/ CLE - 0/0)

Spent the 2018 preseason with Cleveland, appearing in all four preseason games where he hauled in five receptions for 54 yards

#### 2017 (w/ CLE - 0/0)

Spent the last week of the season on Cleveland's practice squad after being signed by the Browns on Dec. 26

#### 2017 (w/ TEN - 0/0)

Signed by Tennessee to the practice squad on Oct. 4 before being released on

#### 2017 (w/BAL - 0/0)

Entered the league with Baltimore as an undrafted rookie and spent the 2017 preseason with the team before being released on Sept. 3

#### COLLEGE (AT UT-CHATTANOOGA. 2012-15)

- · Attended Chattanooga from 2012-15 and made 47 career starts, totaling 146 catches for 2.032 vards and 10 TDs
- $\cdot$  As a senior in 2018, set career highs with 46 catches, 725 yards and five TDs · Left college ranked sixth all-time in receptions and fifth all-time in receiving
- Caught a pass in 30 straight games, the third longest streak all-time in program history

#### PERSONAL

- · Attended West Creek (Clarksville, Tenn.) High School where he was a threesport standout, also earning all-district in baseball and basketball
- · Was a member of the Tennessean Dream Team and Tennessee All-State 5A squad as a junior with 817 receiving yards and 10 TDs on 48 catches
- · Son of Penni and Calvin Board
- · Won the Jaguars' virtual cooking challenge in the offseason after making buffalo lemon-pepper chicken, grilled potatoes, roasted garlic broccoli and rice

REGI	JLAR SE	ASON ST	ATISTICS				
YEAR	TEAM	GP/GS	RECs	YDS	AVG.	LG	TD
2017	BAL/TEN	1	Pr	ad			
2018	CLE/JAX		Pr	actice squ	ad		
2019	JAX	4/0	2	31	15.5	23	0_
NFL tot	als: 1 yr.	4/0	2	31	15.5	23	0

2019	GAME-BY-GAM	E STAT		CS		
DATE	OPP	RECs	YDS	AVG.	LG	TD
09/08	vs. Kansas City			Inactive		
09/15	at Houston			Did not play		
09/19	vs. Tennessee			Inactive		
09/29	at Denver			Inactive		
10/06	at Carolina			Inactive		
10/13	vs. New Orleans			Inactive		
10/20	at Cincinnati	0	0	-	-	0
10/27	vs. N.Y. Jets			Inactive		
11/03	vs. Houston	1	23	23.0	23	0
	BYE WEEK					
11/17	at Indianapolis			Inactive		
11/24	at Tennessee			Inactive		
12/01	vs. Tampa Bay			Practice squad		
12/08	vs. L.A. Chargers			Practice squad		
12/15	at Oakland	1	8	8.0	8	0
12/22	at Atlanta			Inactive		
<u>12/29</u>	vs. Indianapolis	0	0	-	-	0_
2019 tota	als:	2	31	15.5	23	0







### TAVEN BRYAN



**POSITION: DEFENSIVE LINEMAN** HT: 6-5 | WT: 291 | DOB: 3-11-1996

COLLEGE: FLORIDA

**HOMETOWN:** CASPER. WYOMING

ACQ: FIRST ROUND (29TH) OF THE 2018 DRAFT

**EXP:** 3RD YEAR



@TavenBryan93



@TavenB

#### **TRANSACTIONS**

Originally drafted by Jacksonville in the first round (29th overall) of the 2018

#### PRO (GAMES PLAYED/STARTED - 32/9)

- · Third-year defensive lineman who has played in all 32 games, starting nine, since being drafted 29th overall in 2018
- · Career totals include 53 tackles (31 solo), eight tackles for loss, 3.0 sacks, one forced fumble and one pass defensed

#### 2019 (w/ JAX - 16/8)

Saw action in all 16 games on the season, starting eight and tallied 33 tackles (18 solo), five tackles for loss, 2.0 sacks, one forced fumble and one pass

- · 9/19 vs. TEN: Saw action at defensive tackle, amassing three tackles (two solo) and 1.0 sack, the second of his career
- 10/20 at CIN: Saw action at defensive tackle, posting three tackles (two solo) .. His pressure on QB Andy Dalton led to DE Yannick Ngakoue's pick six
- 12/29 vs. IND: Started at defensive tackle tallying four tackles (three solo), 1.0 sack, one pass defensed and one forced fumble

#### <u>2018 (w/ JAX - 16/1)</u>

Saw action in all 16 games during his rookie campaign, making one start ... Amassed 20 tackles (13 solo), three tackles for loss and 1.0 sack

- · 9/9 at NYG: Assisted on one tackle and saw action on special teams in his NFL debut
- · 11/25 at BUF: Recorded two tackles, including one tackle for loss
- 12/6 at TEN: Made his first career start at defensive tackle and recorded three tackles
- · 12/16 vs. WAS: Recorded three tackles, including one for loss
- · 12/30 at HOU: Recorded 1.0 sack, the first of his career

#### COLLEGE (AT FLORIDA, 2014-17)

- · Appeared in 36 games with 14 starts
- · Named Associated Press All-SEC second team after his junior year
- · Career totals include 67 tackle (31 solo), 10.5 tackles for loss, 5.5 sacks, two forced fumbles and three fumble recoveries

#### PERSONAL

- Father, Brandy, spent four years as a Navy SEAL
- Has one sister, Chelcey
- Walk-up song in Arlington, Texas after being selected was "Hail To The King" by Avenged Sevenfold
- · Youth football team in Wyoming was nicknamed the 'Jaguars'
- Nickname: Wyoming Wildman
  Attended Notrona County (Wyo.) High School and helped lead the team to a 41-6 record in his final three seasons, including back-to-back state titles in 2012 and 2013
- Unanimously selected as the 2013 Conference Defensive Player of the Year

### **REGULAR SEASON STATISTICS**

YEAR	TEAM	GP/GS	TKL	SOLO	ASST	SACKS	FF	FR	PD	TFL
2018	JAX	16/1	20	13	7	1.0	0	0	0	3
2019	JAX	16/8	33	18	15	2.0	1	0	1	5
NFL to	tals: 2 yrs.	32/9	53	31	22	3.0	1	0	1	8

2019 GAME-BY-GAME STATISTICS											
DATE	OPP	TKL	SOLO	ASST	SACKS	FF	FR	PD	TFL		
09/08	vs. Kansas City	0	0	0	0.0	0	0	0	0		
09/15	at Houston	2	0	2	0.0	0	0	0	0		
09/19	vs. Tennessee	3	2	1	1.0	0	0	0	1		
09/29	at Denver	0	0	0	0.0	0	0	0	0		
10/06	at Carolina	0	0	0	0.0	0	0	0	0		
	vs. New Orleans	0	0	0	0.0	0	0	0	0		
10/20	at Cincinnati	3	2	1	0.0	0	0	0	0		
10/27	vs. N.Y. Jets	1	1	0	0.0	0	0	0	0		
11/03	vs. Houston	3	3	0	0.0	0	0	0	0		
	BYE WEEK										
11/17	at Indianapolis	2	2	0	0.0	0	0	0	2		
	at Tennessee	4	1	3	0.0	0	0	0	0		
12/01	vs. Tampa Bay	3	2	1	0.0	0	0	0	1		
	vs. L.A. Chargers	1	1	0	0.0	0	0	0	0		
12/15	at Oakland	3	1	2	0.0	0	0	0	0		
12/22	at Atlanta	4	0	4	0.0	0	0	0	0		
12/29 vs. Indianapolis 4 3 1 1.0 1 0 1								1			
2019 t	otals:	33	18	15	2.0	1	0	1	5		







### A.J. CANN



**POSITION: OFFENSIVE LINEMAN** HT: 6-3 | WT: 315 | DOB: 10-3-1991 **COLLEGE: SOUTH CAROLINA** 

**HOMETOWN: BAMBERG, SOUTH CAROLINA** ACQ: THIRD ROUND (67TH) OF 2015 DRAFT

**EXP:** 6TH YEAR



@AJCann60



@AJCann60

#### **TRANSACTIONS**

Originally drafted by Jacksonville in the third round (67th overall) of the 2015 draft ... Re-signed by Jacksonville on 3/3/19

#### PRO (GAMES PLAYED/STARTED - 77/75,

- · Sixth-year OL has started 75 of 77 career games
- · Highest-drafted player by the Jaguars from South Carolina in franchise history

Started all 16 games in which he appeared at right guard ... Part of an offensive line that helped RB Leonard Fournette gain 1,674 yards from scrimmage, becoming the only Jaguars player since 2011 to post at least 1,500 scrimmage yards in a single season

- · 9/29 at DEN: Started at right guard, helping RB Leonard Fournette total a career-high 225 yards rushing ... Also helped the team gain an average of 7.1 yards per carry for 269 total net rushing yards, the second-most in a single game in franchise history
- 10/6 at CAR: Started at right guard helping RB Leonard Fournette eclipse the 100-yard mark in back-to-back games for the first time since his rookie season in 2017
- · 10/20 at CIN: Started at right guard, paving the way for RB Leonard Fournette's 131 yards rushing

#### 2018 (w/ JAX - 15/15)

Started all 15 games in which he appeared at right guard

#### 2017 (w/ JAX - 15/15, 3/3)

Started 15 games in the regular season and all three postseason contests at RG ... Part of an offensive line that helped the team lead the league in rushing (141.1 yards per game) for the first time in franchise history and allowed a franchise-low 24 sacks

#### 2016 (w/ JAX - 16/16)

Did not miss a snap and was part of a unit that surrendered 34 sacks, its fewest since 2007

#### 2015 (w/JAX - 15/13)

Rookie offensive lineman started 13 games at right guard

#### COLLEGE (AT SOUTH CAROLINA, 2010-15)

- Four-year starter, starting 51 games, the second-most in school history
   Three-time member of the SEC Fall Academic Honor Roll
- · In 2014, named first-team All-America by Sporting News, ESPN.com and CBSSportsline.com
- · In 2013, was voted a permanent team captain as a junior

#### PERSONAL

- Played on both sides of the ball for Head Coach Kevin Crosby at Bamberg-Ehrhardt (S.C.) High School
- Given name is Aaron
- $\cdot$  Has a tattoo on the inside of his right forearm to honor his mother, Catherine, who passed in 2007 from throat cancer
- · He and his wife, Kendal, have one daughter, Kennie Amelia
- · Represented the Humane Society during the NFL's My Cause My Cleats campaign in 2019 ... His cat, Carol, is a rescue cat





### DJ CHARK JR.





**POSITION: WIDE RECEIVER** 

HT: 6-4 | WT: 198 | DOB: 9-23-1996

**COLLEGE:** LSU

**HOMETOWN:** ALEXANDRIA. LOUISIANA

ACQ: SECOND ROUND OF 2018 DRAFT (61ST)

**EXP:** 3RD YEAR



@DJChark82



@DJChark82

#### **TRANSACTIONS**

Originally drafted by Jacksonville in the second round (61st overall) of the 2018

#### PRO (GAMES PLAYED/STARTED - 26/14)

Pro Bowl wide receiver has appeared in 26 career games, hauling in 87 receptions for 1,182 yards (13.6 rec. avg.) and eight TDs

Earned Pro Bowl honors after tallying 73 receptions for a team-leading 1,008 yards (12.4 rec. avg.) and eight TDs ... Became the first Jaguar to eclipse 1,000 yards receiving in a season since WRs Allen Robinson and Allen Hurns in 2015 . Tied for fourth in the NFL with 10 receptions of at least 30 yards this season ... Tied for ninth in the NFL and third in the AFC with eight TD receptions

- · 9/8 vs. K.C.: Made his first career start, hauling in four receptions for a then-career-best 146 yards (36.5 avg.), including a long of 69 and a 35-yard TD ... His 36.5 receiving average was the highest in franchise single game history

  • 9/15 at HOU: Started was targeted a team-high nine times,
- recording seven receptions for 55 yards and one TD
- · 9/19 vs. TEN: Started and caught four passes for 76 yards (19.0 avg.) and one TD ... Became the youngest player in franchise history (22 years old) to post more than 250 receiving yards through Week 3 of the season ...

  Became the second player in franchise history – and the first since WR **Jimmy Smith** in 2008 – to catch a TD pass in each of the first three games of the season
- 10/6 at CAR: Started and earned career-bests in receptions (eight), yards (164) and TDs (two) ... Joined former WR Jimmy Smith (Sept. 10, 2000) as the only players to register at least 160 receiving yards and two-plus receiving TDs in a single game
- 11/17 at IND: Started and amassed eight receptions for 104 yards (13.0 rec. avg.) and two TDs ... Second game of the season with 100-plus receiving yards and multiple TD receptions
- 12/29 vs. IND: Started and brought in four receptions for 34 yards (8.5 rec avg.) ... Joined former WR Allen Robinson as the only players 23-or-younger in team history to post at least 1,000 receiving yards in a single season

Emerged as a contributor on special teams totaling five special teams tackles and averaging 35.4 yards per kickoff return ... Caught 14 passes for 174 yards

- 10/7 at K.C.: Caught passes of 30 and 38 yards, becoming the eighth rookie in franchise history to record multiple 30-yard catches in a single game
- 10/28 vs. PHI: Caught four passes for 41 yards, including a long reception of 19 yards ... Served as the primary kick returner, returning one kickoff for 29
- 11/11 at IND: Saw action at wide receiver and returned three kickoffs for 108 yards (36.0 avg.), including a long return of 47 yards

#### COLLEGE (AT LSU, 2015-17)

- · Appeared in 36 games with 15 starts
- · Career totals include 66 receptions for 1,351 yards (20.5 rec. avg.) and six TDs with a long reception of 80 yards (TD)

  • 2018 Co-MVP of Senior Bowl
- · Named a permanent team captain in his senior season as he led the SEC in punt returns for TDs (two) and was second in the league in punt return average (10.8) while also leading the Tigers in receptions (40), receiving yards (874) and tied for the team lead in receiving TDs (three)
- · Scored a TD three different ways in 2017, becoming only the seventh player in school history to accomplish the feat

#### PERSONAL

- · Son of Shirley and Darrell Chark Sr.
- · Attended Alexandria (La.) High School where he hauled in 48 receptions for 554 yards and three TDs as a senior on the way to earning Louisiana Class 5A All-State Honorable Mention
- $\cdot$  Rushed for 495 yards and five touchdowns and caught 20 passes for 554 yards and six TDs as a junior and was named Honorable Mention All-State for Class
- · Never missed a day of school in 13 years in the Alexandria School System,

finished high school with a 3.9 GPA and claimed all three major senior individual honors: Prom King, Mr. ASH and Most Outstanding Athlete

- · Learned to swim leading up to the 2018 season at the Winston Family YMCA in Jacksonville
- · Proposed to his fiancé, Chantelle, in May 2020 in Amelia Island, Fla.
- · Has two dogs: English bulldog, Bam Bam, and an Australian shepherd, Dundie Tot, in honor of The Office

REGULAR SEASON RECEIVING STATISTICS								
YEAR	TEAM	GP/GS	REC	YDS	AVG.	LG	TD	
2018	JAX	11/0	14	174	12.4	38	0	
2019	JAX	15/14	73	1,008	13.8	69	8	
NFL to	tals: 2 yrs.	26/14	87	1,182	13.6	69	8	

Additional statistics: Two rushes for 20 yards

Single Game Career Highs

Receiving yards: 164 (10/6/19 at CAR) Receptions: 9 (12/8/19 vs. LAC)

Longest reception: 69 (9/8/19 vs. K.C.) Touchdowns:

2 (two times; last: 11/17/19 at IND)

2019	2019 GAME-BY-GAME STATISTICS							
DATE	0PP	REC	YDS	AVG.	LG	TD		
09/08	vs. Kansas City	4	146	36.5	69	1		
09/15	at Houston	7	55	7.9	14	1		
09/19	vs. Tennessee	4	76	19.0	37	1		
09/29	at Denver	4	44	11.0	24	0		
10/06	at Carolina	8	164	20.5	37t	2		
10/13	vs. New Orleans	3	43	14.3	22	0		
10/20	at Cincinnati	3	53	17.7	33	0		
10/27	vs. N.Y. Jets	6	79	13.2	29	1		
11/03	vs. Houston	4	32	8.0	16	0		
	BYE WEEK							
11/17	at Indianapolis	8	104	13.0	34t	2		
11/24	at Tennessee	5	38	7.6	12	0		
12/01	vs. Tampa Bay	2	47	23.5	30	0		
12/08	vs. L.A. Chargers	9	75	8.3	22	0		
12/15	at Oakland			Inactive				
12/22	at Atlanta	2	18	9.0	17	0		
<u>12/29</u>	vs. Indianapolis	4	34	8.5	19	0		
2019 to	tals:	73	1,008	13.8	69	8		

#### 1K RECEIVERS

WR DJ Chark Jr. posted 1,008 receiving yards in 2019, becoming the fifth WR in Jaguars history to total 1,000 receiving yards in a single season.

#### 1,000-YARD RECEIVING SEASONS, **JAGUARS HISTORY**

PLAYER	<b>TOTAL SEASONS</b>	YEARS
WR DJ Chark Jr.	1	2019
WR Allen Hurns	1	2015
WR Allen Robinson	1	2015
WR Jimmy Smith	9	96, 97, 98, 99, 00, 01, 02, 04, 05
WR Keenan McCardell	5	96, 97, 98, 99, 00

### **4 77** NOTE THE QUOTE: WR DJ CHARK JR.

"It's a pretty big accomplishment [to get 1,000 yards]. My teammates really supported me and really wanted me to get it - my family as well, so it feels good to be able to come through ... I think I grew a lot this year. I've still got a long ways to go - I'm not where I want to be yet. This was a good accomplishment, but there's way more out there to go."



2018 GAME-BY-GAME STATISTICS								
DATE	OPP	RECs	YDS	AVG.	LG	TD		
09/09	at N.Y. Giants	0	0	-	-	0		
09/16	vs. New England	1	13	13.0	13	0		
09/23	vs. Tennessee	0	0	-	-	0		
09/30	vs. N.Y. Jets	1	6	6.0	6	0		
10/07	at Kansas City	2	68	34.0	38	0		
10/14	at Dallas	0	0	-	-	0		
10/21	vs. Houston	4	31	7.8	15	0		
10/28	vs. Philadelphia	4	41	10.3	19	0		
	BYE WEEK '							
11/11	at Indianapolis	0	0	-	-	0		
11/18	vs. Pittsburgh	2	15	7.5	10	0		
11/25	at Buffalo			Inactive				
12/02	vs. Indianapolis			Inactive				
12/06	at Tennessee			Inactive				
12/16	vs. Washington			Inactive				
12/23	at Miami			Inactive				
12/30	at Houston	0	0	-	-	0		
2018 tot	tals:	14	174	12.4	38	0		


Additional Statistics: Five special teams tackles

		KICKOFF RETURNS						
DATE	OPP	NO.	YDS	AVG.	LG	TD		
09/09	at N.Y. Giants	0	0	-	-	0		
	vs. New England	0	0	-	-	0		
	vs. Tennessee	0	0	-	-	0		
09/30	vs. N.Y. Jets	0	0	-	-	0		
10/07	at Kansas City	0	0	-	-	0		
	at Dallas	0	0	-	-	0		
10/21	vs. Houston	0	0	-	-	0		
10/28	vs. Philadelphia	1	29	29.0	29	0		
	BYE WEEK							
11/11	at Indianapolis	3	108	36.0	47	0		
11/18	vs. Pittsburgh	0	0	-	-	0		
	at Buffalo			Inactive				
12/02	vs. Indianapolis			Inactive				
12/06	at Tennessee			Inactive				
12/16	vs. Washington			Inactive				
12/23	at Miami			Inactive				
12/30	at Houston	1	40	40.0	40	0		
2018 t	otals:	5	177	35.4	47	0		









### KEELAN COLE



**POSITION: WIDE RECEIVER** 

HT: 6-1 | WT: 194 | DOB: 4-20-1993 **COLLEGE:** KENTUCKY WESLEYAN **HOMETOWN:** LOUISVILLE, KENTUCKY

ACQ: ROOKIE FREE AGENT 2017

**EXP: 4TH YEAR** 



@Air4Cole



@KKeelanCole

#### **TRANSACTIONS**

Originally signed by Jacksonville as an undrafted rookie on 5/10/17

### PRO (GAMES PLAYED/STARTED – 48/18, 3/0)

- Fourth-year undrafted wide receiver has totaled 104 receptions for 1,600 yards (15.4 rec. avg.) and seven TDs
- · His 15.4 receiving yards per catch average is the highest in franchise history among players with at least 100 receptions

#### 2019 (w/ JAX - 16/1)

Appeared in all 16 games and posted 24 receptions for 361 yards (15.0 rec. avg.) and three TDs

- 10/20 at CIN: Saw action at wide receiver, catching the go-ahead 2-yard TD pass in the fourth quarter
- 11/3 vs. HOU: Hauled in five receptions for 80 yards (16.0 rec. avg.) and a long reception of 31 yards
- 12/29 vs. IND: Posted three receptions for 67 yards (22.3 rec.avg.) and one TD ... Also returned three kickoffs for a career-high 110 yards, including a career-long 59-yard return

#### 2018 (w/ JAX - 16/11)

Appeared in all 16 games and recorded 38 receptions for 491 yards and one TD • 9/9 at NYG: Started and recorded three receptions for a team-high 54 yards,

including a long reception of 31 yards
• 9/16 vs. N.E.: Started and recorded team highs in receptions (seven) and receiving yards (116), including a 24-yard TD reception ... Caught a TD in his fourth consecutive home game, a franchise record for consecutive home games with a receiving TD • 10/7 at K.C.: Started and caught four passes for 70 yards (17.5 rec. avg.)

#### 2017 (w/ JAX - 16/6, 3/0)

Cole's 748 receiving yards were the most by an undrafted rookie in franchise history, surpassing WR Allen Hurns' 677 receiving yards in 2014 and second most by a rookie in team history (trailing WR Justin Blackmon's 865 yards in 2012) ... His 748 receiving yards were eighth-most by an undrafted rookie WR in NFL history ... Registered 186 receiving yards in Week 15 versus Houston and 108 receiving yards in Week 16 at San Francisco, becoming the first rookie to post 100-plus receiving yards in consecutive games in franchise history ... His 748 receiving yards were the third most among rookie wide receivers (trailing PIT JuJu Smith-Schuster & LAR Cooper Kupp) ... His 17.8 yards per reception tied (WR Cecil Shorts III, 2012) for highest rate in a single season in franchise

- 12/3 vs. IND: Started and recorded three receptions for 49 yards 16.3 rec. avg.) and his first career TD
- 12/10 vs. SEA: Recorded three receptions and a season- and team-high 99 yards receiving, including a 75-yard TD reception
- 12/17 vs. HOU: Led the team and recorded career highs with seven receptions for 186 yards and one TD, including a game-long 73-yard reception, which set up FB **Tommy Bohanon's** TD in the third quarter ... First 100-yard receiving game of his career
- 12/24 at S.F.: Started and had six receptions for a game-high 108 yards

#### COLLEGE (AT KENTUCKY WESLEYAN, 2013-16)

- · Named to the D2football.com All-American First Team. Associated Press Little All-American First Team and the Don Hansen All-American First Team
- · Led the nation in kickoffs returned for a TD (two) and ranked second in allpurpose yards (198.1 yards per game) as a senior
  • Named Great Midwest Athletic Conference Offensive and Special Teams Player
- of the Year in 2016
- · Led the NCAA in receiving yards (1,577), receiving yards per game (141.5) and receiving TDs (21) as a sophomore in 2014

#### PERSONAL

Coached by Tyrann Scroggins at Central (Ky.) High School, where he was a four-year letterwinner and two-year starter at DB, WR and QB

REGULAR SEASON STATISTICS									
YEAR	TEAM	GP/GS	RECs	YDS	AVG.	LG	TD		
2017	JAX	16/6	42	748	17.8	75t	3		
2018	JAX	16/11	38	491	12.9	35	1		
2019	JAX	16/1	24	361	15.0	55	3		
NFL tot							7		

#### Single Game Career Highs

Receptions:

7 (two times, last: 9/16/18 vs. N.E.)

**Receiving yards:** 186 (12/17/17 vs. HOU)

Longest reception: 75t (12/10/17 vs. SEA) Receiving touchdowns: 1 (seven times, last: 12/29/19 vs. IND)

POS	POSTSEASON STATISTICS								
YEAR	TEAM	GP/GS	REC	YDS	AVG.	LG	TD		
2017	JAX	3/0	3	82	27.3	45	0		
NFL tota	NFL totals: 2 yrs. 3/0 3			82	27.3	45	0		


2019	GAME-BY-GAM	E STAT	ISTICS			2019 GAME-BY-GAME STATISTICS								
DATE	OPP	REC	YDS	AVG.	LG	TD								
09/08	vs. Kansas City	0	0	-	-	0								
09/15	at Houston	0	0	-	-	0								
09/19	vs. Tennessee	0	0	-	-	0								
09/29	at Denver	1	19	19.0	19	0								
10/06	at Carolina	0	0	-	-	0								
10/13	vs. New Orleans	0	0	-	-	0								
10/20	at Cincinnati	1	2	2.0	2t	1								
10/27	vs. N.Y. Jets	2	12	6.0	6t	1								
11/03	vs. Houston	5	80	16.0	31	0								
	BYE WEEK													
11/17	at Indianapolis	4	41	10.3	14	0								
11/24	at Tennessee	2	18	9.0	14	0								
12/01	vs. Tampa Bay	11	11	11.0	11	0								
12/08	vs. L.A. Chargers	1	12	12.0	12	0								
12/15	at Oakland	3	76	25.3	55	0								
12/22	at Atlanta	1	23	23.0	23	0								
12/29	vs. Indianapolis	3	67	22.3	45	1								
2019 tot	als:	24	361	15.0	55	3								

		KICK RETURNS						
DATE	GAME	NO.	YDS	AVG.	LG	TD		
	vs. Kansas City	0	0	-	-	0		
09/15	at Houston	0	0	-	-	0		
09/19	vs. Tennessee	0	0	-	-	0		
	at Denver	0	0	-	-	0		
10/06	at Carolina	0	0	-	-	0		
10/13	vs. New Orleans	0	0	-	-	0		
	vs. N.Y. Jets	0	0	-	-	0		
11/03	vs. Houston	0	0	-	-	0		
	BYE WEEK							
11/17	at Indianapolis	0	0	-	-	0		
11/24	at Tennessee	0	0	-	-	0		
	vs. Tampa Bay	0	0	-	-	0		
	vs. L.A. Chargers	0	0	-	-	0		
12/15	at Oakland	0	0	-	-	0		
12/22	at Atlanta	0	0	-	-	0		
12/29	vs. Indianapolis	3	110	59.0	59	0_		
2019 t	otals:	3	110	59.0	59	0		



2018	2018 GAME-BY-GAME STATISTICS								
DATE	OPP	RECs	YDS	AVG.	LG	TD			
09/09	at N.Y. Giants	3	54	18.0	31	0			
09/16	vs. New England	7	116	16.6	24t	1			
09/23	vs. Tennessee	5	40	8.0	11	0			
09/30	vs. N.Y. Jets	2	15	7.5	9	0			
10/07	at Kansas City	4	70	17.5	32	0			
10/14	at Dallas	4	41	10.3	17	0			
10/21	vs. Houston	2	21	10.5	13	0			
10/28	vs. Philadelphia	2	18	9.0	13	0			
	BYE WEEK								
11/11	at Indianapolis	0	0	-	-	0			
11/18	vs. Pittsburgh	0	0	-	-	0			
11/25	at Buffalo	0	0	-	-	0			
12/02	vs. Indianapolis	2	16	8.0	11	0			
12/06	at Tennessee	3	55	18.3	35	0			
12/16	vs. Washington	0	0	-	-	0			
12/23	at Miami	0	0	-	-	0			
12/30	at Houston	4	45	11.3	19	0			
2018 to	tals:	38	491	12.9	35	1			

2017	2017 GAME-BY-GAME STATISTICS								
DATE	OPP	RECs	YDS	AVG.	LG	TD			
09/10	at Houston	0	0	-	-	0			
09/17	vs. Tennessee	2	13	6.5	11	0			
09/24	vs. Baltimore	1	13	13.0	13	0			
10/01	at New York Jets	1	10	10.0	10	0			
10/08	at Pittsburgh	1	4	4.0	4	0			
10/15	vs. L.A. Rams	1	7	7.0	7	0			
10/22	at Indianapolis	2	64	32.0	52	0			
	BYE WEEK								
11/05	vs. Cincinnati	3	47	15.7	37	0			
11/12	vs. L.A. Chargers	3	61	20.6	36	0			
11/19	at Cleveland	3	24	8.0	11	0			
11/26	at Arizona	2	30	15.0	24	0			
12/03	vs. Indianapolis	3	49	16.3	32	1			
12/10	vs. Seattle	3	99	33.0	75t	1			
12/17	vs. Houston	7	186	26.6	73	1			
12/24	at San Francisco	6	108	18.8	32	0			
12/31	at Tennessee	4	33	8.3	15	<u>0</u>			
2017 tot	als:	42	748	17.8	75t	3			
01/07	vs. Buffalo	0	0	-	-	0			
01/14	at Pittsburgh	1	45	45.0	45	0			
01/21	at New England	2 <b>3</b>	37	18.5	26	0			
Postseas	on totals:	3	82	27.3	45	0			







## CHRIS CONLEY



**POSITION: WIDE RECEIVER** 

HT: 6-3 | WT: 205 | DOB: 10-25-1992

COLLEGE: GEORGIA

**HOMETOWN:** DALLAS, GEORGIA

ACQ: UNRESTRICTED FREE AGENT (K.C.) 2019

**EXP**: 6TH YEAR



@FlightConley



@\_Flight\_

### TRANSACTIONS

Originally drafted by Kansas City in the third round (76th overall) of the 2015 draft ... Signed by Jacksonville on 3/16/19

#### PRO (GAMES PLAYED/STARTED – 69/48. 5/2)

- $\cdot$  Career totals include 151 receptions for 2,013 yards (13.3 rec. avg.) and 11 TDs
- · Played in the postseason in three of his five seasons in the NFL

2019 (w/ JAX - 16/14)
Saw action in 16 games with 14 starts ... Set career-bests for receptions (47), receiving yards (775) and receiving avg. (16.5) and tied a career-high with five

- 9/8 vs. K.C.: Started and recorded a team-high six receptions for a then-career-best 97 yards (16.2 avg.) and one TD
- 10/20 at CIN: Started and caught three passes for 83 yards (27.7 avg), including a 47-yard reception
- · 10/27 vs. NYJ: Started and posted four receptions for a career-best 103
- yards (25.8 rec. avg.), including a career-long 70-yard TD reception

  12/15 at OAK: Started and amassed four receptions for 49 yards (12.3 rec. avg.) and two TDs, including the game-winning 4-yard TD reception with 0:31 left in the game from QB Gardner Minshew II

  12/22 at ATL: Started and brought in two receptions for 56 yards (28.0 rec.
- avg.), including a 42-yard TD reception in the fourth quarter

#### 2018 (w/ K.C. - 16/13, 2/1)

Played in 16 games (13 starts) and registered 32 catches for 334 yards and a career-high five TDs for the NFL's No. 3 passing offense (320.4 passing yards per game)

· 11/19 vs. LAR: Recorded then- career highs in receptions (seven), receiving yards (74) and receiving TDs (two), helping Kansas City score a season-high 51 points

#### 2017 (w/ K.C. - 5/5)

Played in five games and caught 11 passes for 175 yards prior to suffering a torn Achilles and missing the remainder of the season
• 9/17 vs. PHI: Recorded four catches for a season-high 55 yards in a 27-20

victory

#### 2016 (w/ K.C. - 16/11, 1/1)

Registered 44 receptions for 530 yards

- · 10/2 vs. PIT: Caught six passes for 70 yards
- 1/15/17 vs. PIT: Notched two catches for 19 yards in the AFC Divisional round

#### 2015 (w/ K.C. - 16/5, 2/0)

Saw action in all 16 regular season games and caught 17 passes for 199 yards and one TD as a rookie in 2015

- 10/25 vs. PIT: Recorded six catches for 63 yards and one TD
- · 1/16/16 vs. N.E.: Had five catches for 33 yards in the AFC Divisional

#### COLLEGE (AT GEORGIA, 2011-14)

- Appeared in 49 games (23 starts), recording 117 receptions for 1,938 yards (16.6 avg.) and 20 TDs
- Recorded five 100-yard receiving games in his college career and led the Bulldogs in receiving yards in 2013 (651 receiving yards) and 2014 (657)

#### PERSONAL

- · Born in Adana, Turkey on an Air Force base. His father, Charles, had a career in the United States Air Force while his mother, Christina, is a high school teacher
- · Played football at North Paulding (Dallas, Ga.) High School
- Enjoys surfing in his free time and supported Ocean Conservancy with the NFL's "My Cause My Cleats" initiative in 2019
- · Married his wife, Brianna, in May 2019
- · Enjoys science-fiction and made and starred in a 26-minute long "Star Wars" fan film "Retribution"
- · Wrote, directed and acted in a short film called "Quarantime" July 2020
- · Delivered a speech at the Jaguars' team wide march to protest racial inequality and social injustice

REG	REGULAR SEASON STATISTICS							
YEAR	TEAM	GP/GS	REC	YDS	AVG.	LG	TD	
2015	K.C.	16/5	17	199	11.7	44	1	
2016	K.C.	16/11	44	530	12.0	39	0	
2017	K.C.	5/5	11	175	15.9	35	0	
2018	K.C.	16/13	32	334	10.4	27t	5	
2019	JAX	16/14	47	775	16.5	70t	5	
NFL to	tals: 5 yrs.	69/48	151	2,013	13.3	70t	11	

Single Game Career Highs

7 (11/19/18 at LAR)

Receiving yards: 103 (10/27/19 vs. NYJ)

Longest reception: 70t (10/27/19 vs. NYJ)

Receiving touchdowns: 2 (two times; last: 12/15/19 at OAK)

POS	POSTSEASON STATISTICS										
YEAR	TEAM	GP/GS	RECs	YDS	AVG.	LG	TD				
2015	K.C.	2/0	6	42	7.0	16	1				
2016	K.C.	1/1	2	19	9.5	12	0				
2018	K.C.	2/1	0	0	-	-	0				
NFL to	tals: 5 vrs.	5/2	8	61	12.2	16	1				

2019	2019 GAME-BY-GAME STATISTICS										
DATE	0PP	RECs	YDS	AVG.	LG	TD					
09/08	vs. Kansas City	6	97	16.2	21t	1					
09/15	at Houston	4	73	18.3	31	0					
09/19	vs. Tennessee	2	30	15.0	15	0					
09/29	at Denver	1	17	17.0	17	0					
10/06	at Carolina	1	26	26.0	26	0					
10/13	vs. New Orleans	0	0	0.0	0	0					
10/20	at Cincinnati	3	83	27.7	47	0					
10/27	vs. N.Y. Jets	4	103	25.8	70t	1					
11/03	vs. Houston	2	32	16.0	20	0					
	BYE WEEK										
11/17	at Indianapolis	6	58	9.7	24	0					
11/24	at Tennessee	4	49	12.3	16	0					
12/01	vs. Tampa Bay	4	57	14.3	20	0					
12/08	vs. L.A. Chargers	1	7	7.0	7	0					
12/15	at Oakland	4	49	12.3	21	2					
12/22	at Atlanta	2	56	28.0	42t	1					
12/29	vs. Indianapolis	3	38	12.7	17	<u>0</u> <b>5</b>					
2019 tot	als:	47	775	16.5	70t	5					

2018	GAME-BY-GAN	IE STA1	TISTICS			
DATE	0PP	RECs	YDS	AVG.	LG	TD
09/09	at L.A. Chargers	1	15	15.0	15	0
09/16	at Pittsburgh	2	17	8.5	15	1
09/23	vs. San Francisco	2	13	6.5	9	1
10/01	at Denver	4	13	3.3	5	0
10/07	vs. Jacksonville	2	21	10.5	14	0
10/14	at New England	1	19	19.0	19	0
10/21	vs. Cincinnati	1	6	6.0	6	0
10/28	vs. Denver	0	0	-	-	0
11/04	at Cleveland	1	23	23.0	23	0
11/11	vs. Arizona	1	22	22.0	22	0
11/19	at L.A. Rams	7	74	10.6	27t	2
11/26	BYE WEEK					
12/02	at Oakland	3	25	8.3	18	1
12/09	vs. Baltimore	2	13	6.5	7	0
12/13	vs. L.A. Chargers	2	19	9.5	16	0
12/23	at Seattle	3	54	18.0	23	0
12/30	vs. Oakland	0	0	-	-	<u>0</u> <b>5</b>
2018 to	tals:	32	334	10.4	27	5
01/12	vs. Indianapolis	0	0	-	-	0
01/20	vs. New England	0	0	-	-	0
Postsea	son totals:	0	0	0.0	0	0

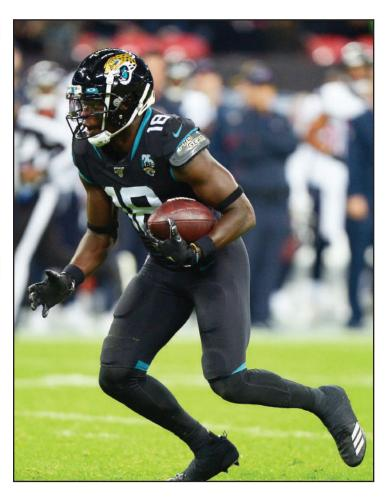


# 

201	7 GAME-BY-GA	ME STA	TISTICS	S		
DATE	0PP	RECs	YDS	AVG.	LG	TD
09/07	at New England	2	43	21.5	25	0
09/17	vs. Pittsburgh	4	55	13.8	35	0
	at LAC	0	0	0.0	0	0
10/02	vs. Washington	2	31	15.5	21	0
	at Houston	3	46	15.3	19	0
	vs. Pittsburgh			Injured reserve		
	at Oakland			Injured reserve		
	vs. Denver			Injured reserve		
	at Dallas			Injured reserve		
	BYE WEEK					
	at New York Giant	S		Injured reserve		
	vs. Buffalo			Injured reserve		
	vs. Baltimore			Injured reserve		
	vs. LAC			Injured reserve		
	at Seattle			Injured reserve		
	vs. Oakland			Injured reserve		
	at Denver			Injured reserve		
2017 to	tals:	11	175	15.9	35	0_

2010	2016 GAME-BY-GAME STATISTICS										
DATE	OPP	RECs	YDS	AVG.	LG	TD					
09/11	vs. San Diego	4	43	10.8	13	0					
09/18	at Houston	2	15	7.5	10	0					
09/25	vs. New York Jets	3	44	14.7	20	0					
10/02	at Pittsburgh	6	70	11.7	17	0					
10/09	BYE WEEK										
10/16	at Oakland	3	26	8.7	13	0					
10/23	vs. New Orleans	2	29	14.5	18	0					
10/30	at Indianapolis	3	59	19.7	33	0					
11/06	vs. Jacksonville	3	28	9.3	12	0					
11/13	at Carolina	1	12	12.0	12	0					
11/20	vs. Tampa Bay	4	28	7.0	9	0					
11/27	at Denver	3	26	8.7	13	0					
12/04	at Atlanta	0	0	0.0	0	0					
12/08	vs. Oakland	2	70	35.0	39	0					
12/18	vs. Tennessee	2	11	5.5	9	0					
12/25	vs. Denver	2	14	7.0	8	0					
01/01	at San Diego	4	55	13.8	17	0 <b>0</b> _					
2016 totals:		44	530	12.0	39	0_					
1/15	vs. Pittsburgh	2 2	19	9.5	0	0					
Postsea	son totals:	2	19	9.5	0	0					

2015	2015 GAME-BY-GAME STATISTICS										
DATE	0PP	RECs	YDS	AVG.	LG	TD					
09/13	at Houston	0	0	0.0	0	0					
09/17	vs. Denver	0	0	0.0	0	0					
09/28	at Green Bay	1	16	16.0	16	0					
10/04	at Cincinnati	0	0	0.0	0	0					
10/11	vs. Chicago	1	6	6.0	6	0					
10/18	at Minnesota	3	16	5.3	8	0					
10/25	vs. Pittsburgh	6	63	10.5	25	1					
11/01	vs. Detroit	1	6	6.0	6	0					
11/08	BYE WEEK										
11/15	at Denver	0	0	0.0	0	0					
11/22	at San Diego	1	17	17.0	17	0					
11/29	vs. Buffalo	0	0	0.0	0	0					
	at Oakland	0	0	0.0	0	0					
	vs. San Diego	0	0	0.0	0	0					
12/20	at Baltimore	0	0	0.0	0	0					
	vs. Cleveland	0	0	0.0	0	0					
01/03	vs. Oakland	2	22	11.0	16	<u>0</u>					
2015 to	tals:	17	199	11.7	44	1					
01/09	at Houston	1	9	9.0	9	1					
01/16	at New England	5	33	6.6	16	0					
Postsea	son totals:	6	42	7.0	16	1					







### LOGAN COOKE



**POSITION: PUNTER** 

HT: 6-5 | WT: 230 | DOB: 7-28-1995 **COLLEGE:** MISSISSIPPI STATE

HOMETOWN: DARBUN, MISSISSIPPI

ACQ: SEVENTH ROUND (247TH) OF 2018 DRAFT **EXP: 3RD YEAR** 

12/15 at Oakland

12/22 at Atlanta

2019 totals:

12/29 vs. Indianapolis



@LoganCooke2



@LoganCooke9

#### TRANSACTIONS

Originally drafted by Jacksonville in the seventh round (147th overall) of the draft

#### PRO (GAMES PLAYED/STARTED - 32)

· Third-year punter who has appeared in 32 games and posted a 42.8 career net punting average, the highest in franchise history, and a 45.8 gross punting average, the second-highest in franchise history

#### 2019 (w/ JAX - 16)

Finished the season with career-highs in gross punting average (46.8) and net punting average (44.5) ... His 44.5 net punting average led all NFL punters (min. 10 punts) ... Completed two passes for 16 yards

- 11/17 at IND: Punted six times for 280 yards (46.7 gross avg.) with three landing inside the 20
- 12/15 at OAK: Punted five times for 248 yards (49.6 gross avg.), including
- two punts inside the 20 and a season-long punt of 66 yards  $\cdot$  12/22 at ATL: Punted five times for 254 yards (50.8 gross avg.), including one downed inside the 20 ... Completed one pass for 7 yards to S Cody Davis on a fake punt that resulted in a first down in the second quarter

Downed 37 punts inside the 20, a franchise record and the third-most in the NFL ... Punted 86 times, placing 43.0 percent of his punts inside the 20, the highest mark by a rookie in frachise history

#### COLLEGE (AT MISSISSIPPI STATE, 2014-17)

- · Appeared in 45 career games serving as the primary punter his last three years and the primary kickoff specialist as a senior and freshman
- Averaged 41.7 yards per punt during his career, which ranked seventh in school history
- · Thirty five of his 150 punts traveled more than 50 yards, and 60 were pinned inside the 20

#### <u>Personal</u>

- Son of Len and Tracey
- Married the former Mary Menger Jones in February 2020
- · Attended Columbia (Miss.) Academy
- All-State punter tallied 24 punts for an average of 44.2 yards in his senior season, while also seeing action at WR and  $\ensuremath{\mathsf{DB}}$
- Avid hunter and fisherman, who also owns an outdoorsman company that specializes in turkey calls
- · Involved with the Catch-A-Dream Foundation, which takes children with lifethreatening illnesses on hunting and fishing adventures of a lifetime

#### REGULAR SEASON STATISTICS

YEAR	TEAM	GP	<b>PUNTS</b>	YARDS	AVG.	TB	NET AVG.	IN 20	LG	BLK
2018	JAX	16	86	3,872	45.0	7	41.3	37	72	0
2019	JAX	16	75	3,507	46.8	2	44.5	25	66	0
NFL to	tals: 2 vrs.	32	161	7.379	45.8	9	42.8	62	72	0

#### Single Game Career Highs

Punts: 9 (two times, last: 12/30/18 at HOU) Punting yards: 449 (12/30/18 at HOU)

Punting gross average: 59.0 (12/29/19 vs. IND) Net punting average: 50.2 (12/16/18 at WAS)

Punts inside the 20:

4 (three times, last: 9/15/19 at HOU)

Additional Statistics: Has completed 3 of 3 passes for 20 yards that all resulted in first downs

#### DATE OPP AVG. TB AVG. vs. Kansas City 09/08 96 48.0 0 48.0 0 48 0 09/15 at Houston 288 0 48.0 47.2 09/19 vs. Tennessee 252 42.0 42.0 09/29 at Denver 273 45.5 43.8 59 0 10/06 at Carolina 193 48.3 45.2 60 10/13 vs. New Orleans 244 48.8 46.4 61 0 10/20 at Cincinnati 38.0 0 253 42.2 53 10/27 vs. N.Y. Jets 153 38.3 38.3 41 0 57 11/03 vs. Houston 3 51.0 0 153 44.3 BYE WEEK 280 50 0 at Indianapolis 46.7 45.2 11/24 at Tennessee 288 48.0 0 44.3 2 61 n 6 12/01 vs. Tampa Bay 183 45.8 41.3 U U 12/08 vs. L.A. Chargers 5 52 231 46.2 0 43.8 0

248

254

3.507

49.6

50.8

59.0

46.8

49.2

49.0

44.5

25

U 46.8 66 U

58 U

66 0

2019 GAME-BY-GAME STATISTICS

2018 CAME-RV-CAME STATISTICS

ZUID DAME DI DAME STATISTICS									
			(	GROSS		NET			
DATE	OPP	<b>PUNTS</b>	YARDS	AVG.	TB	AVG.	IN 20	LG	BLK
09/09	at N.Y. Giants	7	264	37.7	0	37.1	4	47	0
09/16	vs. New Englan	d 3	106	35.3	0	35.3	2	39	0
09/23	vs. Tennessee	6	273	45.5	1	37.8	2	52	0
09/30	vs. N.Y. Jets	4	185	46.3	0	44.5	3	54	0
10/07	at Kansas City	3	108	36.0	0	35.3	2	43	0
10/14	at Dallas	6	248	41.3	1	36.5	2	61	0
10/21	vs. Houston	6	274	45.7	2	39.0	2	55	0
10/28	vs. Philadelphia	2	96	48.0	0	48.0	1	53	0
	BYE WEEK								
11/11	at Indianpolis	3	138	46.0	0	44.0	2	51	0
11/18	vs. Pittsburgh	9	415	46.1	3	38.0	1	57	0
11/25	at Buffalo	6	287	47.8	0	45.7	3	55	0
12/02	vs. Indianapolis	7	329	47.0	0	45.1	2	56	0
12/06	at Tennessee	5	250	50.0	0	47.6	3	56	0
12/16	vs. Washington	5	262	52.4	0	50.2	3	72	0
12/23	at Miami	5	188	37.6	0	35.2	4	45	0
12/30	at Houston	9	449	49.9	0	43.7	1	57	0
2018 to	otals:	86	3,872	45.0	7	41.3	37	72	0

#### SOPHOMORE SPECIALIST

P **Logan Cooke** posted a 44.5 net punting average, tied for the highest in the NFL, in 2019 (min. 10 punts) and the highest mark in franchise history. Cooke's 44.5-yard net punting average is tied for the fourth-highest in the NFL since the stat began being tracked in 2000 (min. 10 punts).

#### HIGHEST NET PUNTING AVERAGE, NFL, 2019 (MIN. 10 PUNTS)

RK.	PLAYER (TEAM)	NET AVG.
1.	P Logan Cooke (JAX)	44.5
	P Bryan Anger (HOU)	44.5
3.	P Tress Way (WAS)	44.1
4.	P Brett Kern (TEN)	43.1
	P Thomas Morstead (N.O.)	43.1





## **JOSHUA DOBBS**



**POSITION: QUARTERBACK** 

**HT**: 6-3 | **WT**: 216 | **DOB**: 1-26-1995

**COLLEGE: TENNESSEE** 

HOMETOWN: ALPHARETTA, GEORGIA
ACQ: TRADE (PITTSBURGH) 2019

**EXP: 3RD YEAR** 



@Josh\_Dobbs1



@JoshDobbs

#### **TRANSACTIONS**

Originally drafted by Pittsburgh in the fourth round (135th overall) of the 2017 NFL Draft ... Traded by Pittsburgh to Jacksonville on 9/9/19

#### PRO (GAMES PLAYED/STARTED - 5/0)

- Third-year quarterback who was traded to Jacksonville from Pittsburgh following Week 1 of the 2019 NFL season
- $\cdot$  Has appeared in five careeer games, completing 6 of 12 passes (50.0 pct.) for 43 yards and one INT

#### 2019 (w/ JAX - 0/0)

Spent the preseason with Pittsburgh before being traded to Jacksonville following Week 1 ... Was active but did not play in eight games ... Was inactive in the team's final seven contests

#### 2018 (w/ PIT - 5/0)

- · Saw action in five games during the regular season
- Completed 6 of 12 passes for 43 yards and one INT while also adding 11 rushing yards on four attempts
- 11/4 at BAL: Entered the game for one play and completed a 22-yard pass for a first down, marking the first pass attempt of his NFL career
   12/9 at OAK: Entered the game to start the second half and completed 4 of 9
- 12/9 at OAK: Entered the game to start the second half and completed 4 of 9 passes for 24 yards with an INT

#### 2017 (w/ PIT - 0/0)

- · Spent the year backing up QB Ben Roethlisberger
- · Active for one game but did not play during the regular season

#### COLLEGE (AT TENNESSEE, 2013-16)

- Started 35 of 37 games played at Tennessee, finishing his career with a 23-12 record (3-0 in bowl games) as a starting QB
- Set school records for career rushing yards by a QB (2,160), career rushing TDs by a quarterback (32), single season rushing yards by a quarterback (831 in 2016) and single season rushing TDs by a quarterback (12 in 2016)
- Ranked fifth in school history in career passing yards (7,138), and his 9,360 yards of total offense (7,138 passing, 2,160 rushing and 62 receiving) ranked third in school annals
- $\cdot$  One of three quarterbacks in SEC history to record 15 passing TDs and 10 rushing scores in multiple seasons
- Named Second-Team All-SEC and earned SEC Offensive Player of the Year honors by Athlon Sports in 2016
- Named TaxSlayer Bowl MVP in 2015

#### PERSONAL

- •Attended Alpharetta (Ga.) High School where he earned First-Team All-County, First-Team All-Region, Second-Team All-Area, First-Team All-Conference, Alpharetta High School Offensive MVP and AHS Scholar Athlete honors in his senior and junior seasons
- The son of Stephanie and Robert Dobbs
- Received a degree in aerospace engineering at Tennessee and completed an externship at NASA's Kenndy Space Center during the 2020 offseason ... Attended the SpaceX launch in Cape Canaveral in May 2020



Dobbs with former astronaut and NASA Administrator Charlie Bolden.

#### REGULAR SEASON PASSING STATISTICS TEAM P/S COMP AVG TD INT SK RTG 2017 0/0 0 0.0 0.0 0.0 PIT 12 50.0 0 24.0 3.6 2019 PIT/JAX 0.0 0.0 0 0.0 NFL totals: 3 yrs. 5/0 50.0

#### Single Game Career Highs

Passing completions:Passing attempts:4 (12/9/18 at OAK)9 (12/9/18 at OAK)

 Passing yards:
 Passer rating:

 24 (12/9/18 at OAK)
 118.8 (11/4/18 at BAL)

#### **REGULAR SEASON RUSHING STATISTICS**

YEAR	IEAM	AII	YUS	AVG	עו
2017	PIT	0	0	0.0	0
2018	PIT	4	11	2.8	0
2019	PIT/JAX	0	0	0.0	0
NFL to	otals: 3 yrs.	4	11	2.8	0

#### Single Game Career Highs

**Rushing attempts:** Rushing yards: 2 (12/9/18 at OAK) 15 (12/9/18 at OAK)

Rushing long: 10 (12/9/18 at OAK)

### 2019 GAME-BY-GAME PASSING STATISTICS

DATE	OPP	P/S	COMP	ATT	PCT	YDS	AVG	TD	INT	SK	RTG
9/08	vs. K.C.				Not o	on team	(PIT)				
9/15	at HOU				Did	not pla	ıy				
	vs. TEN				Did	not pla	ıy				
	at DEN				Did	not pla	ΙÝ				
10/06	at CAR				Did	not pla	ΙÝ				
	vs. N.O.				Did	not pla	ıy				
10/20	at CIN				Did	not pla	ΙÝ				
10/27	vs. NYJ				Did	not pla	ıý				
11/03	vs. HOU				Did	not pla	ıy				
	BYE WEE	K				•	•				
11/17	at IND				- I	nactive					
	at TEN				- 1	nactive					
	vs. T.B.				li li	nactive					
12/08	vs. LAC				lı lı	nactive					
	at OAK				li li	nactive					
12/22	at ATL				lı lı	nactive					
	vs. IND				lı	nactive					
2019 t	otals:	0/0	0	0	0.0	0	0.0	0	0	0	0.0

#### 2018 GAME-BY-GAME PASSING STATISTICS

DATE	0PP	P/S	СОМР	ATT	PCT	YDS	AVG	TD	INT	SK	RTG	
9/09	at CLE				Die	d not p						
9/16	vs. K.C.			Did not play								
9/24	at T.B.			Did not play								
	vs. BAL			Did not play								
	vs. ATL	1/0	0	0	0.0	0	0.0	0	0	0	0	
10/14	at CIN				Die	d not p	lay					
	BYE WEE											
	vs. CLE		0	0	0.0	0	0.0	0	0	0	0	
		1/0	1	1	100.0	22	22.0	0	0	0	118.8	
	vs. CAR	1/0	1	2	50.0	-3	-1.5	0	0	0	56.2	
	at JAX					d not p						
	at DEN					d not p						
	vs. LAC				Die	d not p	lay					
	at OAK	1.0	4	9	44.4	24	2.7	0	1	0	12.0	
	vs. N.E.					d not p						
	at N.O.		Did not play									
	vs. CIN					d not p						
2018 t	otals:	5/0	6	12	50.0	43	3.6	0	1	0	24.0	





### TYLER EIFERT





**POSITION: TIGHT END** 

HT: 6-6 | WT: 255 | DOB: 9-8-1990

**COLLEGE: NOTRE DAME** 

**HOMETOWN:** FORT WAYNE, INDIANA

ACQ: UNRESTRICTED FREE AGENT (CIN) 2020

**EXP:** 8TH YEAR



@TylerEifert



@TylerEifert

#### TRANSACTIONS

Originally drafted by Cincinnati in the first round (21st overall) of the 2013 draft ... Signed by Jacksonville as an unrestricted free agent on 3/30/20

#### PRO (GAMES PLAYED/STARTED - 59/37, 2/1)

- Eighth-year tight end who has appeared in 59 games with 37 starts in addition to two postseason contests
- Spent first eight years in Cincinnati before joining Jacksonville prior to the 2020 season
- Career totals include 185 receptions for 2,152 yards (11.6 avg.) and 24 TDs
- Posted career-high numbers in 2015 when he caught 52 passes for 615 yards and 13 TDs en route to his first career Pro Bowl appearance

#### 2019 (w/ CIN - 16/4)

Played in all 16 games for the first time in his career  $\dots$  Posted 43 receptions for 436 yards and three TDs

 $\cdot$  12/22 at MIA: Caught a 2-point conversion to cut Miami's lead to 8 with 29 seconds remaining and then a 25-yard game-tying TD as time expired that sent the game to 0T

#### 2018 (w/ CIN - 4/2)

Appeared in the first four games of the season, recording 15 catches for 179 yards and one TD before suffering a season-ending ankle injury in Week 4

#### 2017 (w/ CIN - 2/1)

Played in two games before being placed on injured reserve on Oct. 12 with a back injury

#### 2016 (w/ CIN - 8/2)

Missed the preseason and first six games of the season to recover from a back injury incurred in the preceding year's Pro Bowl ... Played in Weeks 7-14 and logged 29 receptions for 394 yards and five TDs

- 10/30 vs. WAS: Posted nine receptions for 102 yards and one TD and converted a pair of third downs
- 11/14 at NYG: Led team with 96 receiving yards, and his three catches included a career-long 71-yard scamper to set up a first quarter TD

#### 2015 (w/ CIN - 13/12, 1/1)

Played in 13 games with 12 starts and started in the team's AFC Wild Card game ... Had 52 receptions for 615 yards and 13 TDs, all career highs, en route to his first career Pro Bowl appearance ... His 13 TDs were the most ever by a Bengals tight end ... Recipient of the team's Ed Block Courage Award, which honors players who "demonstrate commitment to the values of sportsmanship and courage"

- 9/13 at OAK: Led the team with nine catches for 104 yards and two TDs
- $\cdot$  10/11 vs. SEA: Posted eight receptions for 90 yards and two TDs, including a diving, fingertip catch that set up the game-tying FG
- 11/5 vs. CLE: Recorded three receiving TDs, tying a franchise record for TDs in a game by a tight end

#### 2014 (w/ CIN - 1/1)

Started in the team's season opener before suffering an elbow injury and being placed on injured reserve

#### 2013 (w/ CIN - 15/15, 1/0)

Finished rookie season with 39 catches for 445 yards and two TDs

• 10/20 at DET: Scored his first NFL TD on a 32-yard reception

#### COLLEGE (AT NOTRE DAME, 2009–12)

- Played four seasons with the Fighting Irish and started every game as a junior and senior
- His 140 catches were most in school history for a tight end ... Also tallied 1,840 career receiving yards with 11 TDs
   Winner of the 2012 John Mackey Award, given annually to the the nation's top
- Winner of the 2012 John Mackey Award, given annually to the the nation's top college tight end ... Was also voted First-Team All-American by Pro Football Weekly
- · Served as a team captain in 2012

#### PERSONAL

- Attended Bishop Dwenger (Ind.) High School, where he helped lead team to a 14-1 record as a senior, posting 41 catches for 682 yards and 10 TDs and added 97 tackles with four INTs
- · Father (Greg) and brother (Grady) played basketball at Purdue
- · Married to Rachael in 2020 offseason
- Has three dogs: Jameson, Tank and Arya
- Enjoys fishing, golfing and hunting
- Played the stadium course at TPC Sawgrass after signing his contract

REGI	REGULAR SEASON RECEIVING STATISTICS											
YEAR	TEAM	GP/GS	REC	YDS	AVG.	LG	TD					
2013	CIN	15/15	39	445	11.4	61	2					
2014	CIN	1/1	3	37	12.3	20	0					
2015	CIN	13/12	52	615	11.8	31	13					
2016	CIN	8/2	29	394	13.6	71	5					
2017	CIN	2/1	4	46	11.5	22	0					
2018	CIN	4/2	15	179	11.9	29	1					
2019	CIN	16/4	43	436	10.1	27	3					
NFL totals: 7 vrs.		59/37	185	2.152	11.6	71	24					

Single Game Career Highs

Receptions

9 (two times; last: 10/30/16 vs. WAS)

Receiving yards: 104 (9/13/15 at OAK)

. \_ \_

 Longest reception:
 Touchdowns:

 71 (11/14/16 at NYG)
 3 (11/5/15 vs. CLE)

POSTSEASON RECEIVING STATISTICS												
YEAR	TEAM	GP/GS	REC	YDS	AVG.	LG	TD					
2013	CIN	1/0	0	0	-	-	0					
2014	CIN	0/0			Did not play	1						
2015	CIN	1/1	5	58	11.6	18	0					
NFL to	tals: 7 vrs.	2/1	5	58	11.6	18	0					

2019	GAME-BY-GAMI	E STAI		3		
DATE	OPP	REC	YDS	AVG.	LG	TD
09/08	at Seattle	5	27	5.4	7	0
09/15	vs. San Francisco	3	9	3.0	8	1
09/22	at Buffalo	1	18	18.0	18	0
09/30	at Pittsburgh	2	27	13.5	14	0
10/06	vs. Arizona	2	14	7.0	7	0
10/13	at Baltimore	2	13	6.5	7	0
10/20	vs. Jacksonville	1	10	5.0	6	0
10/27	vs. L.A. Rams	6	74	12.3	27	0
	BYE WEEK					
11/10	vs. Baltimore	2	20	10.0	14	1
11/17	at Oakland	3	21	7.0	18	0
11/24	vs. Pittsburgh	1	7	7.0	7	0
12/01	vs. N.Y. Jets	1	12	12.0	12	0
12/08	at Cleveland	4	49	12.3	17	0
12/15	vs. New England	3	44	14.7	24	0
12/22	at Miami	4	57	14.3	25t	1
12/29	vs. Cleveland	2	34	17.0	25	<u>0</u>
2019 tota	als:	43	436	10.1	27	3




# 

2016	2016 GAME-BY-GAME STATISTICS									
DATE	0PP	REC	YDS	AVG.	LG	TD				
09/11	at N.Y. Jets			Inactive						
09/18	at Pittsburgh	Inactive								
09/25	vs. Denver			Inactive						
09/29	vs. Miami			Inactive						
10/09	at Dallas			Inactive						
10/16	at New England			Inactive						
10/23	vs. Cleveland	1	9	9.0	9	0				
10/30	vs. Washington	9	102	11.3	22	1				
	BYE WEEK									
11/14	at N.Y. Giants	3	96	32.0	71	0				
11/20	vs. Buffalo	3	37	12.3	21	0				
11/27	at Baltimore	5	68	13.6	25	1				
12/04	vs. Philadelphia	2	25	12.5	13t	1				
12/11	at Cleveland	5	48	9.6	14t	2				
12/18	vs. Pittsburgh	1	9	9.9	9	0				
12/24	at Houston			Inactive						
<u>01/01</u>	vs. Baltimore	Injured reserve								
2016 tot	als:	29	394	13.6	71	5				

2015	2015 GAME-BY-GAME STATISTICS										
DATE	0PP	REC	YDS	AVG.	LG	TD					
09/13	at Oakland	9	104	11.6	31	2					
09/20	vs. San Diego	4	49	12.3	15	1					
09/27	at Balitmore	0	0	-	-	0					
10/04	vs. Kansas City	3	69	23.0	30	0					
10/11	vs. Seattle	8	90	11.3	25	2					
10/18	at Buffalo	4	30	7.5	15	1					
	BYE WEEK										
11/01	at Pittsburgh	4	39	9.8	23	0					
11/05	vs. Cleveland	5	53	10.6	19t	3					
11/16	vs. Houston	3	26	8.7	14	0					
11/22	at Arizona	3	22	7.3	10t	2					
11/29	vs. St. Louis	3	40	13.3	22t	1					
12/06	at Cleveland			Inactive							
12/13	vs. Pittsburgh	2	42	21.0	24	0					
12/20	at San Francisco			Inactive							
12/28	at Denver			Inactive							
01/03	vs. Baltimore	4	51	12.8	22t	1					
2015 tot	als:	52	615	11.8	31	13					
01/09	vs. Pittsburgh	5	58	11.6	18	<u>0</u>					
Postseason totals:		5	58	11.6	18	0					

2013	GAME-BY-GAM	E STA1	ISTICS	3		
DATE	OPP	REC	YDS	AVG.	LG	TD
09/08	at Chicago	5	47	9.4	17	0
09/16	vs. Pittsburgh	3	66	22.0	61	0
09/22	vs. Green Bay	1	7	7.0	7	0
09/29	at Cleveland	3	39	13.0	29	0
10/06	vs. New England	5	53	10.6	22	0
10/13	at Buffalo	2	13	6.5	10	0
10/20	at Detroit	3	45	15.0	32t	1
10/27	vs. N.Y. Jets	2	23	11.5	16	0
10/31	at Miami	3	14	4.7	5	0
11/10	at Baltimore	3	55	18.3	40	0
11/17	vs. Cleveland	1	15	15.0	15	0
	BYE WEEK					
12/01	at San Diego	1	9	9.0	9	0
12/08	vs. Indianapolis	3	20	6.7	11	0
12/15	at Pittsburgh	3	33	11.0	19	1
12/22	vs. Minnesota	1	6	6.0	6	0
12/29	vs. Baltimore			Inactive		
2013 to	tals:	39	445	11.4	61	2
01/05	vs. San Diego	0	0	-	-	<u>0</u>
Postsea	son totals:	0	0	-	-	0





### LEONARD FOURNETTE



**POSITION: RUNNING BACK** 

HT: 6-0 | WT: 228 | DOB: 1-18-1995

**COLLEGE:** LOUISIANA STATE

**HOMETOWN:** NEW ORLEANS, LOUISIANA ACQ: FIRST ROUND (4TH) OF 2017 DRAFT

**EXP: 4TH YEAR** 



@\_Fournette



@LeonardFournette

#### **TRANSACTIONS**

Originally drafted by Jacksonville in the first round (fourth overall) in the 2017 draft

#### PRO (GAMES PLAYED/STARTED - 36/36, 3/3)

- Career totals include 666 carries for 2,631 yards (4.0 rush avg.), 17 TDs and 134 receptions for 1,009 yards (7.5 rec. avg.) and two TDs
- · Has posted eight career games with 100-plus rushing yards
- · Has posted 17 career games with at least 100 scrimmage yards, the most through 36 career games in franchise history
- · Joins former RB Fred Taylor as the only players in Jaguars history to register multiple 1,000-yard rushing seasons through their first three years in the NFL

#### 2019 (w/ JAX - 15/15)

Appeared and started in 15 games, finishing the year ranked fourth in the AFC and seventh in the NFL with 1,152 rushing yards on 265 carries (4.4 rushing avg.) ... His 76 receptions are the most recorded in a single season by a running back in team history

- · 9/29 at DEN: Started and finished the game with a career-high 225 rushing yards on 29 attempts (7.8 avg.), while also grabbing two receptions for 20 yards ... His 225 rushing yards were the second-most in franchise history (**Fred Taylor**, 234 on Nov. 19, 2000 at PIT) ... His 245 scrimmage yards were the
- third-most in a single game in franchise history
  10/6 at CAR: Rushed 23 times for 108 yards (4.7 avg.) and one TD, also caught four passes for 29 yards ... Posted consecutive games with 100-plus rushing yards for the first time since his rookie season in 2017
- 10/20 at CIN: Rushed 29 times for 131 yards (4.5 rush avg.) and hauled in two receptions for 14 yards (7.0 avg.)
   11/24 at TEN: Rushed for 97 yards on 24 carries (4.0 rush
- avg.) and a season-best two TDs, while hauling in a career-high nine receptions for 62 yards (6.9 avg.)
- · 12/22 at ATL: Started at RB, rushing 15 times for 71 yards (4.7 rush avg.) and and catching three passes for 34 yards (11.3 rec. avg.) ... Joined former WR **Jimmy Smith** (1999) as the only players in franchise history to post at least 1,600 scrimmage yards and 75 receptions in a single season

#### 2018 (w/ JAX - 8/8)

Selected as an offensive captain by his teammates for the 2018 season ... Appeared in eight games and rushed 133 times for 439 yards and five TDs ... Caught 22 passes for 185 yards and one TD

· 11/11 at IND: Totaled 109 scrimmage yards and two TDs on 29 touches in his return from injury

#### 2017 (w/ JAX - 14/14, 3/3)

First player in franchise history to score a scrimmage TD in each of his first six career games ... Joined Patriots RB Robert Edwards (1998) as the only rookies in NFL history to score a TD in each of their team's first six games of the season . Joined Fred Taylor (1,223) as the only rookies to record 1,000 yards rushing in franchise history ... His 1,040 rushing yards were second-most by a rookie in franchise history, and his 268 rushing attempts were a franchise record ... His seven games with 100-plus scrimmage yards are tied for the most in a season by a Jaguars rookie (RB **Fred Taylor** – seven in 1998) ... His nine rushing TDs were the third most in a season by a Jaguars rookie (RB **Fred Taylor** – 14 in 1998 and RB **Maurice Jones-Drew** – 12 in 2006) ... Rushed for four TDs in the postseason, the most in franchise history

- · 9/10 at HOU: Started at running back in his NFL debut ... Rushed 26 times for 100 yards and one TD and tied for the team lead with three receptions for 24 yards ... Became the first player in Jaguars history to rush for at least 100 yards in his debut ... Became the eighth player in NFL history to register at least 100 rushing yards, one-plus rushing TD and three-plus receptions in their NFL debut
- 10/1 at NYJ: Totaled 145 yards from scrimmage with a team-high 86 yards rushing on 24 carries and led the team with 59 yards receiving on four receptions, including his first career TD reception
- 10/8 at PIT: Rushed 28 times for 181 yards and two TDs, including a long TD run of 90 yards, which is the longest regular-season rush in franchise history • 10/15 vs LAR: Rushed 21 times for 130 yards with one TD, including a long TD run of 75 yards ... Also recorded two receptions for eight yards
- 11/19 at CLE: Rushed 28 times for 111 yards and caught two receptions for 7 yards ... Joined RB Fred Taylor as the only rookies in franchise history to

rush for at least 100 yards in four or more games during their rookie season • 12/10 vs. SEA: Rushed 24 times for 101 yards, one TD and caught four passes for 18 yards

• 1/14 at PIT: Rushed 25 times for 109 yards and three TDs and recorded two receptions for 10 yards ... Became the third rookie in the Super Bowl era to have a 100-yard rushing game against the same team in both the regular season and postseason ... Became the third rookie in NFL history to post three rushing TDs in a single postseason game and set the franchsise record for the most TDs in a single postseason game ... Became just the fifth rookie in the previous 10 seasons to rush for at least 100 yards (109) in a postseason game and the first rookie to do so in Jaguars history

#### COLLEGE (AT LSU, 2014-16)

- Set or tied 23 school records during his career (eight single-season, five single-game, seven bowl and three career)
- · Finished career ranked fourth in LSU history with 3,830 rushing yards in only
- · Ranks second in school history in all-purpose yards per game (155.7), third in overall TDs (42), fourth in rushing TDs (40) and all-purpose yards (4,981) and seventh in scoring (252)
- · Holds LSU career records for yards per play (6.2), rushing yards per game (119.7), 200-yard rushing games (five) and consecutive 100-yard rushing
- Fastest player in LSU history to reach 2,000 and 3,000 yards
- · Only player in school history to rush for 1,000 yards in each of his first two seasons

#### PERSONAL

- · Has a daughter, Lyric, and one son, Leonard IV
- · His brother, Lanard, also played running back while at LSU
- · A four-year starting running back at St. Augustine (La.) High School
- Listed as the No. 1 overall prospect by ESPN.com and Scout.com
   Selected to the Parade All-America first team
- · Awarded the 2013 and 2014 Louisiana Gatorade Player of the Year awards, the first player in the state to win it twice
- Finished his high school career with 7,619 rushing yards and 88 rushing TDs
   Contributed funds to ensure that more than 7,000 meals were distributed weekly to his hometown of New Orleans via the Second Harvest Food Bank in
- response to COVID-19 hardships
- · Led a peaceful protest alongside Jacksonville Mayor Lenny Curry in support for the Black Lives Matter movement in downtown Jacksonville in June 2020

### **REGULAR SEASON STATISTICS**

			RUSHING					RECEIVING				
YEAR	TEAM	GP/GS	NO	YDS	AVG	LG	TD	NO	YDS	AVG	LG	TD
2017	JAX	13/13	268	1,040	3.9	90t	9	36	302	8.4	28	1
2018	JAX	8/8	133	439	3.3	25	5	22	185	8.4	31	1
2019	JAX	15/15	265	1,152	4.3	81	3	76	522	6.9	27	0
Career	totals:	36/36	666	2.631	4.0	90t	17	134	1.009	7.5	31	2

Single Game Career Highs

Rushing attempts:

90t (10/8/17 at PIT)

Receptions:

29 (two times, last: 10/20/19 at CIN)

Longest rush:

Rushing yards: 225 (9/29/19 at DEN)

Rushing touchdowns: 2 (three times, last: 11/24/19 at TEN)

Receiving yards: 67 (12/31/17 at TEN)

#### 9 (two times; last: 12/1/19 vs. T.B.) DOCTORAGON OTATIOTICS

PUBLISEA	PUSISEASUN STATISTICS										
RUSHING							RE	CEIV	NG		
YEAR TEAM	GP/GS	NO	YDS	AVG	LG	TD	NO	YDS	AVG	LG TD	
2017 JAX	3/3	3/3 70 242 3.5 18t 4							6.3	12 0	
Career totals: 3/3 70 2				3.5	18t	4	7	44	6.3	12 0	



201	2019 GAME-BY-GAME STATISTICS											
			RI	USHI	NG		R	RECEIV	ING			
DATE	OPP	NO	YDS	<b>AVG</b>	LG	TD	NO	YDS	AVG	LG	TD	
09/08	vs. Kansas City	13	66	5.1	14	0	4	28	4.0	12	0	
09/15	at Houston	15	47	3.1	14	0	4	40	10.0	20	0	
09/19	vs. Tennessee	15	66	4.4	69	0	6	26	4.3	9	0	
09/29	at Denver	29	225	7.8	81	0	2	20	10.0	10	0	
10/06	at Carolina	23	108	4.7	48	1	4	29	7.3	14	0	
10/13	vs. New Orleans	20	72	3.6	16	0	6	46	7.7	10	0	
10/20	at Cincinnati	29	131	4.5	20	0	2	14	7.0	14	0	
10/27	vs. N.Y. Jets	19	76	4.0	66	0	7	60	8.6	26	0	
11/03	vs. Houston	11	40	3.6	11	0	5	32	6.4	14	0	
	BYE WEEK											
11/17	at Indianapolis	8	23	2.9	10	0	7	34	4.9	8	0	
	at Tennessee	24	97	4.0	16	2	9	62	6.9	27	0	
12/01	vs. Tampa Bay	14	38	2.7	10	0	9	53	5.9	14	0	
12/08	vs. L.A. Chargers	15	50	3.3	11	0	3	13	4.3	12	0	
12/15	at Oakland	15	42	2.8	17	0	5	31	6.2	11	0	
12/22	at Atlanta	15	71	4.7	23	0	3	34	11,3	16	0	
12/29	vs. Indianapolis				In	active						
2019 t	otals:	265	1,152	4.3	81	3	76	522	6.9	27	0	

2018 GAME-BY-GAME STATISTICS											
			R	USHII	NG			RE	CEIVII	١G	
DATE	OPP	N0	YDS	AVG	LG	TD	N0	YDS	AVG	LG	TD
09/09	at N.Y. Giants	9	41	4.6	12	0	3	14	4.7	11	0
09/16	vs. New England	d Inactive									
09/23	vs. Tennessee				In	active					
09/30	vs. N.Y. Jets	11	30	2.7	8	0	1	5	5.0	5	0
10/07	at Kansas City				In	active					
10/14	at Dallas	Inactive									
10/21	vs. Houston	Inactive									
10/28	vs. Philadelphia	Inactive									
	BYE WEEK .										
11/11	at Indianapolis	24	53	2.2	11	1	5	56	11.2	31	1
11/18	vs. Pittsburgh	28	95	3.4	20	1	2	46	23.0	26	0
11/25	at Buffalo	18	95	5.3	16	2	3	13	4.3	8	0
12/02	vs. Indianapolis		Res	serve	/Sus	spended	d by (	Commi	issione	r	
12/06	at Tennessee	14	36	2.6	7	0	Ź	5	2.5	9	0
12/16	vs. Washington	11	46	4.0	25	0	3	18	6.0	13	0
12/23	at Miami	18	43	2.4	9	1	3	28	9.3	11	0
12/30	at Houston				In	active					
2018 t		133	439	3.3	25	5	22	185	8.4	31	1

2017 GAME-BY-GAME STATISTICS											
			RU	ISHIN	IG		RI	CEIV	ING		
DATE	OPP	NO	YDS	AVG	LG	TD	N0	YDS	AVG	LG	TD
09/10	at Houston	26	100	3.8	17	1	3	24	8.0	12	0
	vs. Tennessee	14	40	2.9	7	1	2	21	10.5	11	0
09/24	vs. Baltimore	17	59	3.5	15	1	3	21	7.0	10	0
10/01	at N.Y. Jets	24	86	3.6	11	0	4	59	14.8	28	1
10/08		28	181	6.5	90t	2	3	3	3.0	3	0
	vs. L.A. Rams	21	130	6.2	75t	1	2	8	4.0	6	0
10/22			Inactive								
	BYE WEEK										
11/05	vs. Cincinnati					active	_			_	_
	vs. L.A. Chargers	17	33	1.9	8	0	2	13	6.5	8	0
11/19	at Cleveland	28	111	4.0	29	0	2	7	3.5	9	0
11/26	at Arizona	12	25	2.1	8	0	3	17	5.7	17	0
	vs. Indianapolis	20	57	2.9	24	1	3	22	7.3	11	0
	vs. Seattle	24	101	4.2	15	1	4	18	4.5	8	0
12/17	vs. Houston					active					
12/24	at San Francisco	18	48	2.7	7	1	3	22	7.3	8	0
<u>12/31</u>	at Tennessee	19	69	3.6	9	0	4	67	16.8	23	<u>0</u>
2017 t	otals:	268	1,040	3.9	90t	9	36	302	8.4	28	1
01/07	vs. Buffalo	21	57	2.7	16	0	3	21	7.0	12	0
01/14	at Pittsburgh	25	109	4.4	18t	3	2	10	5.0	10	0
01/21	at New England	24	76	3.2	14	1	2	13	6.5	8	0
Postseason totals:		70	242	3.5	18	4	7	44	6.3	12	0







## JOE GILES-HARRIS



**POSITION: LINEBACKER** 

HT: 6-2 | WT: 234 | DOB: 4-1-1997

**COLLEGE:** DUKE

**HOMETOWN:** NYACK, NEW YORK ACQ: PRACTICE SQUAD (JAX) 2019

**EXP: 2ND YEAR** 



@Joe\_Giles\_Harris44

#### **TRANSACTIONS**

Signed by Jacksonville as an undrafted rookie on 5/10/19 ... Released by Jacksonville on 9/3/19 ... Signed by Jacksonville to the practice squad on 9/5/19 ... Promoted to Jacksonville's 53-man roster on 10/21/19 ... Released by Jacksonville on 11/2/19 ... Signed by Jacksonville to the practice squad on 11/5/19 ... Promoted to Jacksonville's 53-man roster on 12/5/19

#### PRO (GAMES PLAYED/STARTED - 5/0)

· Played in five games during his rookie season

#### 2019 (w/ JAX - 5/0)

Totaled three special teams tackles in five appearances during his rookie campaign ... Spent Weeks 1-7 on the team's practice squad before being activated to the 53-man roster on Oct. 21 ... Was released and re-signed by Jacksonville to the practice squad on Nov. 5 ... Activated to Jacksonville's 53man roster on Dec 5 prior to Week 14

- · 10/27 vs. NYJ: Made his NFL debut on defense and special teams
- · 12/8 vs. LAC: Notched two special teams tackles
- · 12/29 vs. IND: Posted one tackle

#### COLLEGE (AT DUKE, 2015-18)

- · Started all 34 games in which he appeared at Duke, registering 312 tackles, 9.5 sacks and two INTs
- Became the 20th Duke player in history to reach 300 tackles
- Voted a team captain in 2018 and registered 80 tackles and two passes defensed, earning first-team All-ACC honors
- Earned First-Team All-ACC and Third-Team All-American honors by CBS Sports in 2017 after totaling a team-high 125 tackles and career-high 4.5 sacks
- Recorded 107 tackles as a sophomore in 2016
   Finished second in the voting for ACC Defensive Rookie of the Year in 2015

#### PERSONAL

- · Attended St. Josh Regional (Nyack, N.Y.) High School and received first-team all-conference, all-state and all-metro honors as a senior after posting 95 tackles, four INTs and 3.0 sacks
- Father, John Harris, lettered three seasons (1984-85-86) in football at Southern Connecticut
- · Older brother, William, lettered four seasons (2009-12) as a linebacker at Gannon University
- · Younger brother, J.T., is a starter on the Duke lacrosse team


#### **REGULAR SEASON STATISTICS** YEAR TEAM SACKS FF 0.0 JAX NFL totals: 1 yr.

Additional statistics: Three special teams tackles in 2019

Single Game Career Highs

Special teams tackles: 2 (12/8/19 vs. LAC)

2019 GAME-BY-GAME STATISTICS											
DATE OPP	TKL	SOLO	ASST	SACKS	FF	FR	PD	INT			
09/08 vs. Kansas City			Pra	actice squ	ıad						
09/15 at Houston			Pra	actice squ	ıad						
09/19 vs. Tennessee				actice squ							
09/29 at Denver				actice squ							
10/06 at Carolina				actice squ							
10/13 vs. New Orleans			Pra	actice squ	ıad						
10/20 at Cincinnati			Pra	actice squ	ıad						
10/27 vs. N.Y. Jets	0	0	0	0.0	0	0	0	0			
11/03 vs. Houston			N	ot on tea	m						
. BYE WEEK											
11/17 at Indianapolis				actice squ							
11/24 at Tennessee				actice squ							
12/01 vs. Tampa Bay			Pra	actice squ	ıad						
12/08 vs. L.A. Chargers	0	0	0	0.0	0	0	0	0			
12/15 at Oakland	0	0	0	0.0	0	0	0	0			
12/22 at Atlanta	0	0	0	0.0	0	0	0	0			
12/29 vs. Indianapolis	0	0	0	0.0	0	0	0	0 <b>0</b>			
2019 totals:	0	0	0	0.0	0	0	0	0			







## MIKE GLENNON



**POSITION: QUARTERBACK** 

HT: 6-7 | WT: 225 | DOB: 12-12-1989 **COLLEGE:** NORTH CAROLINA STATE

**HOMETOWN:** FAIRFAX COUNTY. VIRGINIA

**ACQ:** FREE AGENT 2020

**EXP: 8TH YEAR** 



@Mike\_Glennon



@MikeGlennon8

#### **TRANSACTIONS**

Originally drafted by Tampa Bay in the third round (73rd overall) of the 2013 Draft ... Signed by Chicago as an unrestricted free agent on 3/16/18 ... Waived on 3/14/18 ... Signed by Arizona as a free agent on 3/16/18 ... Signed by Oakland as an unrestricted free agent on 3/22/19 ... Signed by Jacksonville as a free agent on 5/12/20

#### PRO (GAMES PLAYED/STARTED - 29/22)

- Veteran quarterback, who has played in Tampa Bay, Chicago, Arizona and Oakland enters his eighth NFL season and his first in Jacksonville
- Career totals include 5,163 yards and 36 TDs on 488 of 801 passing

#### 2019 (w/ OAK - 2/0)

Served as the Raiders' back-up quarterback in two games (10/20 at G.B. and 11/24 at NYJ) and was 6 of 10 for 56 yards and one TD

Appeared in two games (12/16 at ATL and 12/23 vs. LAR) as the Cardinals' back-up quarterback and threw for 174 passing yards and one TD for a passer rating of 112.0

Started in all four games in which he appeared and finished with 833 passing yards on 93 of 140 attempts with four TDs ... Threw a TD pass in all four starts and completed more than 66 percent of his pass attempts

#### 2016 (w/ T.B. - 2/0)

Appeared in two games serving as the team's back-up quarterback and totaled 75 yards on 10 of 11 passing and one TD

#### 2015 (w/ T.B. - 0/0)

Was active for all 16 games but did not play

#### 2014 (w/ T.B. - 6/5)

Played in six games with five starts and registered 1,417 passing yards on 117 of 203 attempts with 10 TDs, earning an 83.3 passer rating

• 10/12 vs. BAL: Threw for a career-high 314 yards on 24 of 44 passing with

#### 2013 (w/ T.B. - 13/13)

Started all 13 games in which he appeared and completed 247 of 416 attempts for 2,608 yards with 19 TDs for a 83.9 passer rating ... Named to PFWA's, ProFootballFocus.com's and ESPN's all-rookie teams ... Became the first rookie in NFL history to throw for at least one TD in each of his first eight career starts and just the fourth rookie in NFL history to post two games with a passer rating of 137.0 or higher

11/17 vs. ATL: Threw for 231 yards on 20 of 23 attempts (87 percent) for two TDs, earning a 137.5 passer rating ... His 87.0 completion percentage ranked as the second-best single-game mark in the NFL that season and the highest in club history

#### COLLEGE (AT NORTH CAROLINA STATE, 2009–12)

- · Played in 36 games with 26 starts in four seasons in Raleigh, N.C.
- · Career totals included 7,411 passing yards on 646 of 1,069 attempts and 63
- · Joined Phillip Rivers as the only players in school history to throw for 4,000plus yards in a single season in 2012
- · Graduted with a bachelor's degree in business management and a Master of Arts in liberal studies

#### PERSONAL


- · Attended Westfield High School in Fairfax County, Va.
- · Rated the No. 3 guarterback in the nation by Rivals.com and ESPN.com
- · Named 2007 Gatorade Player of the Year in Virginia
- · Brother, Sean, played quarterback at Virginia Tech from 2004-08
- · He and his wife, Jessica, have two sons: Brady and Austin

REG	REGULAR SEASON PASSING STATISTICS										
YEAR	TEAM	P/S	COMP	ATT	PCT	YDS	AVG	TD	INT	SK	RTG
2013	T.B.	13/13	247	416	59.4	2,608	6.3	19	9	40	83.9
2014	T.B.	6/5	117	203	57.6	1,417	7.0	10	6	16	83.3
2015	T.B.		Active but did not play								
2016	T.B.	2/0	10	11	90.9	75	6.8	1	0	0	125.4
2017	CHI	4/4	93	140	66.4	833	6.0	4	5	8	76.9
2018	ARI	2/0	15	21	71.4	174	8.3	1	0	1	112.0
2019	OAK	2/0	6	10	60.0	56	5.6	1	0	0	108.7
NFL to	tals: 7 yrs.	29/22	488	801	60.9	5,163	6.4	36	20	65	84.3

2012 PAME DV-PAME DARRING STATISTICS

ZUI	3 GAM	F-RA-	bame	PAS	SSING	STATE					
DATE	OPP	P/S	СОМР	ATT	PCT	YDS	AVG	TD	INT	SK	RTG
9/8	at NYJ				Di	id not pl	ay				
/15	vs. N.O.				Di	id not pl	ay				
9/22	at N.E.				Di	id not pl	ay				
9/29	vs. ARI	1/1	24	43	55.8	193	4.5	1	2	2	55.7
	BYE WE										
10/13	vs. PHI	1/1	26	43	50.5	273	6.4	2	1	2	84.7
10/20	at ATL	1/1	26	44	59.1	256	5.8	2	0	3	90.7
	vs. CAR		30	51	58.8	275	5.4	1	0	3	80.1
	at SEA	1/1	17	23	73.9	168	7.3	2	0	3	123.1
11/11	vs. MIA		11	21	52.4	139	6.6	1	1	2	69.3
11/17	vs. ATL	1/1	20	23	87.0	231	10.0	2	0	2	137.5
	at DET	1/1	14	21	66.7	247	11.8	2	0	4	138.4
12/01	at CAR	1/1	14	21	66.7	180	8.6	0	1	5	73.5
12/08	vs. BUF		9	25	36.0	90	3.6	2	2	1	40.4
12/15	vs. S.F.	1/1	18	34	53.0	179	5.3	2	1	4	75.5
12/22	vs. STL	1/1	16	26	61.5	158	6.1	0	0	7	78.7
12/29	at N.O.	1/1	22	41	53.7	219	5.3	2	1	2	75.2
2013 t	otals:	13/13	247	416	59.4	2,608	6.3	19	9	40	83.9





## **RODNEY GUNTER**



POSITION: DEFENSIVE LINE HT: 6-5 | WT: 305 | DOB: 1-19-92 COLLEGE: DELAWARE STATE

HOMETOWN: LAKE HAMILTON, FLORIDA

ACQ: UNRESTRICTED FREE AGENT (ARI) 2020 EXP: 6TH YEAR



@RodneyKing95

@KingRod90

#### **TRANSACTIONS**

Originally drafted by Arizona in the fourth round (116th overall) of the 2015 draft ... Signed as an unrestricted free agent by Jacksonville on 3/24/20

#### PRO (GAMES PLAYED/STARTED - 77/38)

• Sixth-year defensive lineman who has appeared in 77 games and career totals include 126 tackles (86 solo), 26 tackles for loss, 11.0 sacks and two forced fumbles

#### 2019 (w/ ARI - 13/13)

Started all 13 games he appeared in and recorded 31 tackles, nine tackles for loss and 3.0 sacks

- $\cdot$  9/29 vs. SEA.: Recorded a season-high four tackles, including two tackles for loss
- 11/10 at T.B.: Recorded two tackles, including a season-high 1.5 sacks

#### 2018 (w/ ARI - 16/10)

Played in all 16 games (10 starts) for the fourth consecutive season and set career highs with 44 tackles, 11 tackles for loss, 4.5 sacks and two forced fumbles

- $\cdot$  10/7 at S.F.: Registered five tackles, including two tackles for loss and 1.0 sack
- 12/30 at SEA: Posted five tackles, including a career-high 2.0 sacks

#### 2017 (w/ ARI - 16/3)

Played in all 16 games and totaled 17 tackles (11 solo) and 1.0 sack

#### 2016 (w/ ARI - 16/1)

Played in all games making one start and recorded 15 tackles

• 12/24 at SEA: Posted four tackles, 1.0 sack and blocked a field goal

#### 2015 (w/ ARI - 16/11)

Played in all 16 games and made 11 starts, totaling 34 tackles and 1.0 sack • 11/22 vs. CIN: Registered his first career sack

#### COLLEGE (AT DELAWARE STATE, 2011-14)

- A four-year starter and three-time All-MEAC selection, totaled 188 tackles, 38 tackles for loss, 18.0 sacks, a forced fumble and a fumble recovery ... Led the team in sacks in each of his final three seasons
- Earned Second-Team All-MEAC honors as a senior after posting a career-high 57 tackles, 7.0 sacks and 12 tackles for loss in 2014
- Named First-Team All-MEAC as a junior after posting 43 tackles, 10.5 tackles for loss and a team-high 4.5 sacks
- · Appeared in all 11 games in 2012 and was named Second-Team All-MEAC after posting 49 tackles and a team-high 5.5 sacks as a sophomore
- · Ranked fifth on the Hornets with 39 tackles as a true freshman

#### PERSONAL

- Was a standout performer in both football and basketball at Haines City (FL)
   Worked as a dishwasher and a waiter to belp his mother and younger brother
- Worked as a dishwasher and a waiter to help his mother and younger brothers with bills, which kept him from playing football as a high school sophomore and junior ... Only scholarship offer was Delaware State
- · Represented sickle cell disease with his cleats during the NFL's My Cause My Cleats campaign because his cousin was born with sickle cell disease

### **44 77** NOTE THE QUOTE: RODNEY GUNTER

"We really like what Rodney brings to the team, both as a player and as a person, and we think he can play multiple positions for us. We know he's a good player against the run, but we think we can get some three-down play out of him and get some pass rush. We have high expectations for him, and we are excited about him. He is one of the pieces that we feel is going to help us defend the run and help us become a better defense."

- HC Doug Marrone

KEU	KERNTAK PERPAN PINIIPIIPP										
YEAR	TEAM	GP/GS	TKL	SOLO	ASST	SACKS	FF	FR	PD	TFL	
2015	ARI	16/11	19	16	3	1.0	0	0	0	3	
2016	ARI	16/1	15	7	8	1.5	0	1	0	1	
2017	ARI	16/3	17	11	6	1.0	0	0	0	2	
2018	ARI	16/10	44	32	12	4.5	2	0	1	11	
2019	ARI	13/13	31	20	11	3.0	0	0	0	9	
NFL to	tals: 5 yrs.	77/38	126	86	40	11.0	2	1	1	26	

#### Single Game Career Highs

DECIMAD CEACON CTATICTICS

Tackles:

7 (11/18/18 vs. OAK)

Tackles for loss:

2 (six times; last: 9/29/19 vs. SEA)

Sacks:

2.0 (12/30/18 at SEA)

201	2019 GAME-BY-GAME STATISTICS											
DATE	0PP	TKL	S0L0	ASST	SACKS	FF	FR	PD	TFL			
09/08	vs. Detroit	2	2	0	0.0	0	0	0	1			
09/15	at Baltimore	3	2	1	0.0	0	0	0	2			
09/22	vs. Carolina	4	3	1	0.0	0	0	0	0			
09/29	vs. Seattle	4	2	2	0.0	0	0	0	2			
10/06	at Cincinnati	1	0	1	0.0	0	0	0	0			
10/13	vs. Atlanta	1	0	1	0.5	0	0	0	0			
	at New York Giants		0	2	0.0	0	0	0	0			
10/27	at New Orleans	2	2	0	0.0	0	0	0	0			
10/31	vs. San Francisco	3	3	0	0.0	0	0	0	1			
11/10	at Tampa Bay	2	1	1	1.5	0	0	0	1			
11/17	at San Francisco	3	3	0	0.0	0	0	0	1			
	BYE WEEK											
12/01	at L.A. Rams	3	2	1	0.0	0	0	0	0			
12/08	vs. Pittsburgh	1	1	0	1.0	0	0	0	1			
12/15	vs. Cleveland			lnj	ured resei	~ve						
12/22	at Seattle			lnj	ured reser	~ve						
12/29	vs. L.A. Rams			Inj	<u>ured reser</u>	∿e						
2019 t	otals:	31	20	11	3.0	0	0	0	9			

201	2018 GAME-BY-GAME STATISTICS											
DATE	OPP	TKL	SOLO	ASST	SACKS	FF	FR	PD	TFL			
09/09	vs. Washington	1	1	0	0.0	0	0	0	0			
09/16	at L.A. Rams	0	0	0	0.0	0	0	0	0			
09/23	vs. Chicago	2	1	1	0.0	0	0	0	1			
	vs. Seattle	0	0	0	0.0	0	0	0	0			
10/07	at San Francisco	5	4	1	0.0	1	0	0	2			
	at Minnesota	0	0	0	0.0	0	0	0	0			
	vs. Denver	3	2	1	0.0	0	0	0	0			
	vs. San Francisco	5	3	2	0.5	0	0	0	1			
BYE W	EEK											
11/11	at Kansas City	2	2	0	1.0	0	0	0	2			
	vs. Oakland	7	5	2	0.0	0	0	0	1			
	at L.A. Chargers	3	3	0	1.0	1	0	1	1			
	at Green Bay	2	2	0	0.0	0	0	0	1			
12/09	vs. Detroit	1	1	0	0.0	0	0	0	0			
12/16	at Atlanta	3	2	1	0.0	0	0	0	0			
12/23	vs. L.A. Rams	5	2	3	0.0	0	0	0	0			
<u>12/30</u>	at Seattle	5	4	1	2.0	0	0	0	2			
2018 t	otals:	44	32	12	4.5	2	0	1	11			



2017 GAME-BY-GAME STATISTICS										
DATE	OPP	TKL	SOLO	ASST	SACKS	FF	FR	PD	TFL	
09/10	at Detroit	0	0	0	0.0	0	0	0	0	
09/17	at Indianapolis	0	0	0	0.0	0	0	0	0	
09/25	vs. Dallas	0	0	0	0.0	0	0	0	0	
10/01	vs. San Francisco	4	3	1	0.0	0	0	0	0	
10/08	at Philadelphia	1	0	1	0.0	0	0	0	0	
10/15	vs. Tampa Bay	1	1	0	0.0	0	0	0	0	
10/22	at L.A. Rams	1	0	1	0.0	0	0	0	0	
	BYE WEEK									
11/05	at San Francisco	1	1	0	1.0	0	0	0	1	
11/09	vs. Seattle	1	1	0	0.0	0	0	0	0	
11/19	at Houston	3	1	2	0.0	0	0	0	1	
11/26	vs. Jacksonville	0	0	0	0.0	0	0	0	0	
12/03	vs. L.A. Rams	1	1	0	0.0	0	0	0	0	
12/10	vs. Tennessee	0	0	0	0.0	0	0	0	0	
12/17	at Washington	1	0	1	0.0	0	0	0	0	
12/24	vs. N.Y. Giants	2	2	0	0.0	0	0	0	0	
<u>12/31</u>	at Seattle	1	1	0	0.0	0	0	0	<u>0</u>	
2017 t	otals:	17	11	6	1.0	0	0	0	2	

2016 GAME-BY-GAME STATISTICS										
DATE	0PP	TKL	SOLO	ASST	SACKS	FF	FR	PD	TFL	
09/11	vs. New England	0	0	0	0.0	0	0	0	0	
09/18	vs. Tampa Bay	0	0	0	0.0	0	0	0	0	
09/25	at Buffalo	1	1	0	1.0	0	0	0	0	
10/02	vs. L.A. Rams	4	3	1	0.0	0	0	0	0	
10/06	at at San Francisco	1	0	1	0.0	0	0	0	0	
10/17	vs. New York Jets	1	1	0	0.0	0	0	0	0	
10/23	vs. Seattle	1	0	1	0.0	0	0	0	0	
10/30	at Carolina	1	0	1	0.0	0	0	0	0	
	BYE WEEK									
11/13	vs. San Francisco	1	0	1	0.0	0	0	0	0	
11/20	at Minnesota	2	0	2	0.0	0	0	0	0	
11/27	at Atlanta	0	0	0	0.0	0	0	0	0	
12/04	vs. Washington	0	0	0	0.0	0	0	0	0	
12/11	at Miami	0	0	0	0.0	0	0	0	0	
12/18	vs. New Orleans	1	0	1	0.0	0	0	0	0	
12/24	at Seattle	4	2	2	1.0	0	0	0	1	
01/01	at L.A. Rams	3	2	1	0.5	0	0	0	0_	
2016 t	otals:	15	7	8	1.5	0	1	0	1	

2015 GAME-BY-GAME STATISTICS										
DATE	0PP	TKL	SOLO	ASST	SACKS	FF	FR	PD	TFL	
09/13	vs. New Orleans	1	1	0	0.0	0	0	0	0	
09/20	at Chicago	0	0	0	0.0	0	0	0	0	
09/27	vs. San Francisco	4	4	0	0.0	0	0	0	2	
10/04	vs. St. Louis	0	0	0	0.0	0	0	0	0	
10/11	at Detroit	2	1	1	0.0	0	0	0	0	
10/18	at Pittsburgh	1	1	0	0.0	0	0	0	0	
10/26	vs. Baltimore	0	0	0	0.0	0	0	0	0	
11/01	at Cleveland	1	0	1	0.0	0	0	0	0	
	BYE WEEK	1	1	0	1.0	0	0	0	1	
11/15	at Seattle	0	0	0	0.0	0	0	0	0	
11/22	vs. Cincinnati	1	1	0	1.0	0	0	0	1	
11/29	at San Francisco	0	0	0	0.0	0	0	0	0	
12/06	at St. Louis	1	0	1	0.0	0	0	0	0	
12/10	vs. Minnesota	1	1	0	0.0	0	0	0	0	
12/20	at Philadelphia	0	0	0	0.0	0	0	0	0	
12/27	vs. Green Bay	2	1	1	0.0	0	0	0	0	
<u>01/03</u>	vs. Seattle	6	6	0	0.0	0	0	0	0_	
2015 t	otals:	19	16	3	1.0	0	0	0	3	





### RONNIE HARRISON



**POSITION: SAFETY** 

HT: 6-3 | WT: 207 | DOB: 4-18-1997

**COLLEGE:** ALABAMA

**HOMETOWN:** TALLAHASSEE, FLORIDA ACQ: THIRD ROUND (93RD) OF 2018 DRAFT

**EXP:** 3RD YEAR



@Rharr\_15



@Ronniegolive

### TRANSACTIONS

Originally drafted by Jacksonville in the third round (93rd overall) of the 2018 draft ... Placed on injured/reserve on 12/18/18

### PRO (GAMES PLAYED/STARTED - 28/22)

Third-year safety who has totaled 101 career tackles (66 solo), 12 passes defensed, 3.0 sacks, three INTs and one fumble recovery

#### 2019 (w/ JAX - 14/14)

Appeared and started in 14 games and ranked second on the team in both tackles (70) and passes defensed (nine) ... Also compiled 2.0 sacks, two INTs and one fumble recovery

- 9/8 vs. K.C.: Started at safety, posting five defensive tackles, including one tackle for loss and added one special teams tackle
- 9/15 at HOU: Started and recorded eight tackles (four solo) and 1.0 sack
- 9/19 vs. TEN: Started and led the team with a career-high 10 tackles (four solo) and one pass defensed
- · 9/29 at DEN: Started and amassed five tackles (three solo), one pass defensed and one INT which he returned 31 yards
- $\cdot$  10/20 at CIN: Started and registered three tackles (two solo), a careerbest two passes defensed, 1.0 sack and one fumble recovery
- 10/27 vs. NYJ: Started and posted five tackles (two solo) and 1.0 sack

#### 2018 (w/ JAX - 14/8)

One of 10 rookies in the NFL to post at least 1.0 sack and one INT

- · 12/2 vs. IND: Made his first career start at strong safety and recorded three tackles (two solo), including his first career sack
- · 12/6 at TEN: Started at strong safety and recorded five tackles and his first

### COLLEGE (AT ALABAMA, 2015-17)

- · Career totals include 177 tackles (110 solo), 24 passes defensed, seven INTs, seven tackles for a loss, 3.5 sacks, two fumble recoveries and one forced fumble
- Member of two National Championship teams (2016 & 2018)
- First-Team All-SEC honoree by the Associated Press and Second-Team All-SEC by the SEC coaches in 2017 after tying for the team lead with 74 tackles (43 solo), seven passes defensed. 4.5 TFL and also registered three INTs and

### PERSONAL

- · Attended Florida State (Tallahassee, Fla.) University School
- · Totaled 39 tackles with five pass breakups and two fumble recoveries on defense as a senior in 2014 and also threw for 2,076 yards with 13 TDs, while rushing for 1,015 yards and 16 scores
- · Grew up idolizing Sean Taylor, who is the inspiration for his jersey number
- · Served as a baby-sitter in high school for his coach, Jarrod Hickman
- · Hosted a youth camp in his hometown of Tallahassee, Fla. in 2018 where more than 100 kids completed football drills and learned sound ways to improve their
- · Treated local Jacksonville area kids to a Christmas shopping spree at Academy Sports

REGI	REGULAR SEASON STATISTICS											
YEAR	TEAM	GP/GS	TKL	SOLO	ASST	SACKS	FF	FR	PD	INT		
2018	JAX	14/8	31	23	8	1.0	0	0	3	1		
2019	JAX	14/14	70	43	27	2.0	0	1	9	2		
NFL tot	als: 2 yrs.	28/22	101	66	35	3.0	0	1	12	3		

Additional statistics: One special teams tackle in 2019

### Single Game Career Highs

Tackles:

10 (9/19/19 vs. TEN)

Interceptions: 1 (three times; last: 10/20/19 at CIN) Passes Defensed:

2 (two times; last: 12/29/19 vs. IND)

1.0 (three times; last: 10/27/19 vs. NYJ)

2019 GAME-BY-GAME STATISTICS										
DATE	OPP	TKL	SOLO	ASST	SACKS	FF	FR	PD	INT	
09/08	vs. Kansas City	5	5	0	0.0	0	0	0	0	
09/15		8	4	4	1.0	0	0	0	0	
09/19	vs. Tennessee	10	4	6	0.0	0	0	1	0	
09/29		5	3	2	0.0	0	0	1	1	
	at Carolina	6	4	2	0.0	0	0	0	0	
10/13		4	2	2	0.0	0	0	0	0	
	at Cincinnati	3	2	1	0.0	0	1	2	1	
	vs. N.Y. Jets	5	2	3	1.0	0	0	0	0	
	vs. Houston	1	1	0	0.0	0	0	1	0	
BYE W										
	at Indianapolis	6	4	2	0.0	0	0	0	0	
	at Tennessee	1	1	0	0.0	0	0	0	0	
	vs. Tampa Bay				Inactive					
	vs. L.A. Chargers				Inactive					
	at Oakland	7	6	1	0.0	0	0	1	0	
12/22 at Atlanta 5 2 3 0.0 0 1 0								0		
12/29	vs. Indianapolis	4	3	1	0.0	0	0	2	0	
2019 t	2/29 vs. Indianapolis     4     3     1     0.0     0     0     2     0       i019 totals:     70     43     27     2.0     0     1     9     2									

201	2018 GAME-BY-GAME STATISTICS										
DATE	OPP	TKL	SOLO	ASST	SACKS	FF	FR	PD	INT		
09/09	at N.Y. Giants	2	1	1	0.0	0	0	0	0		
09/16	vs. New England	7	7	0	0.0	0	0	0	0		
09/23	vs. Tennessee	0	0	0	0.0	0	0	0	0		
09/30	vs. N.Y. Jets	0	0	0	0.0	0	0	0	0		
10/07	at Kansas City	2	0	2	0.0	0	0	0	0		
10/14	at Dallas	3	1	2	0.0	0	0	0	0		
	vs. Houston	6	4	2	0.0	0	0	0	0		
10/28	vs. Philadelphia	3	3	0	0.0	0	0	0	0		
	BYE WEEK .										
11/11	at Indianapolis	0	0	0	0.0	0	0	1	0		
11/18	vs. Pittsburgh	0	0	0	0.0	0	0	0	0		
11/25	at Buffalo	0	0	0	0.0	0	0	1	0		
12/02	vs. Indianapolis	3	2	1	1.0	0	0	0	0		
12/06	at Tennessee	5	5	0	0.0	0	0	1	1		
12/16	vs. Washington	on 0 0 0 0.0 0 0 0 0									
12/23	at Miami			Inju	ired rese	rve					
12/30	at Houston			Inju	ired rese	rve					
2018 totals: 31 23 8 1.0 0 0 3 1								1			





## D.J. HAYDEN



**POSITION: CORNERBACK** 

HT: 5-11 | WT: 190 | DOB: 6-27-1990

**COLLEGE:** HOUSTON

**HOMETOWN:** HOUSTON, TEXAS

ACQ: UNRESTRICTED FREE AGENT (DET) 2018

**EXP: 8TH YEAR** 



@\_Go\_DJ



@\_Go\_DJ

### **TRANSACTIONS**

Originally drafted by Oakland in the first round (12th overall) of the 2013 draft Signed by Detroit on 3/11/17 ... Signed as an unrestricted free agent by Jacksonville on 3/14/18

### PRO (GAMES PLAYED/STARTED – 86/40)

Career totals include 306 tackles (265 solo), 45 passes defensed, 14 tackles for loss, 4.5 sacks, four INTs, four forced fumbles and three fumble recoveries

2019 (w/ JAX - 15/8)
Saw action in 15 games, making eight starts and collecting 41 tackles (32 solo), six passes defensed, five tackles for loss, 2.0 sacks, one forced fumble and one

- · 9/15 at HOU: Started at nickel cornerback, compiling three tackles (two solo), 1.0 sack and one pass defensed
- 10/13 vs. N.O.: Started at nickel cornerback, notching a season-high six tackles (four solo), including two tackles for loss
- 11/17 at IND: Started and posted six solo tackles and 1.0 sack, becoming the first Jaguars CB since Aaron Colvin (4.0, 2015) to post 2.0-plus sacks in a season
- 12/1 vs. T.B.: Saw action at nickel cornerback, posting two tackles (one solo), one pass defensed and a fumble recovery

### 2018 (w/ JAX - 10/6)

Recorded 45 tackles in 10 games and was part of a secondary that ranked second overall in the NFL in passing defense

- · 9/9 at NYG: Recorded four tackles (three solo) and the game-clinching pass defensed on fourth down on the Giants' final offensive possession
- · 9/16 vs. N.E.: Recorded four tackles, including a tackle for a loss and 1.0
- · 12/2 vs. IND: Recorded four tackles and two passes defensed, including one INT on the Colts' opening offensive possesion, his first INT since Week 7 in 2015 at San Diego

### 2017 (w/ DET - 16/1)

Appeared in 16 games with one start totaling 42 tackles (35 solo), nine passes defensed and two fumble recoveries

### 2016 (w/ OAK - 11/2)

Saw action in 11 games with two starts and recorded 37 tackles (32 solo), six passes defensed, two tackles for loss and one forced fumble ... Spent the final five weeks of the season on injured reserve

- 10/2 at BAL: Recorded six tackles (four solo) and one pass defensed
- 10/30 at T.B.: Totaled four solo tackles and two passes defensed

### 2015 (w/ OAK - 16/13)

Played in all 16 games, starting 13 and recorded a career-high 70 tackles (64 solo), eight passes defensed, 1.0 sack, one INT and one forced fumble

- 9/20 vs. BAL: Recorded six tackles (four solo) and two passes defensed
- 10/25 at S.D.: Tallied ten solo tackles, one INT, one pass defensed and one forced fumble
- · 11/8 at PIT: Recorded a career-high 13 tackles (11 solo)

### 2014 (w/OAK - 10/8)

Began the season on the physically unable to perform list (foot), but returned in Week 8 and appeared in 10 games with eight starts totaling 47 tackles (42 solo), 10 passes defensed and one INT ... Had five games with two-plus passes defensed

- 11/2 at SEA: Recorded seven tackles and two passes defensed
- 11/9 vs. DEN: Recorded three passes defensed and one INT
- 12/28 at DEN: Registered seven tackles and three passes defensed

Saw action in Weeks 1-9, before missing two games with a groin injury and eventually spending the last six weeks of the season on injured/reserve ... In eight games with two starts, totaled 24 tackles (22 solo), two passes defensed, one INT and one forced fumble

· 9/15 vs. JAX: Recorded six tackles (five solo) and one pass defensed

### COLLEGE (AT HOUSTON, 2011-12; NAVARRO COLLEGE, 2009-10)

- · Played two seasons at the University of Houston after spending time at Navarro Junior College (Corsicana, Texas)
- · Played in 22 games with 21 starts at Houston and recorded 127 tackles (90 solo), 19 passes defensed, 11 tackles for loss, six forced fumbles, six INTs, three fumble recoveries and 1.0 sack
- · Earned First-Team All-Conference USA honors in 2012
- · Earned Second-Team All-Conference USA accolades in 2011 and also was named Conference USA Defensive Newcomer of the Year

### PERSONAL

- · Attended Fort Bend Elkins (Missouri City, Texas) High School
- · Has two daughters
- · Avid golfer

REGI	JLAR SE	EASON	STAT	ISTICS						
YEAR	TEAM	GP/GS	TKL	SOLO	ASST	SACKS	FF	FR	PD	INT
2013	OAK	8/2	24	22	2	0.0	1	0	2	1
2014	OAK	10/8	47	42	5	0.0	0	0	10	1
2015	OAK	16/13	70	64	6	1.0	1	0	8	1
2016	OAK	11/2	37	32	5	0.0	1	0	6	0
2017	DET	16/1	42	35	7	0.5	0	2	9	0
2018	JAX	10/6	45	38	7	1.0	0	0	4	1
2019	JAX	15/8	41	32	9	2.0	_1	1	6	0
NEL tot	als: 7 vrs.	86/40	306	265	41	4.5	4	3	45	4

### Single Game Career Highs

Tackles:

13 (11/8/15 at PIT)

Interceptions:

1 (four times, last: 12/2/18 vs. IND)

Forced Fumbles:

Passes Defensed:

3 (two times, last: 12/28/14 at DEN)

Fumble recoveries:

1 (three times, last: 12/1/19 vs. T.B.)

Sacks:

1 (four times, last: 10/20/19 at CIN) 1.0 (four times, last: 11/17/19 at IND)

2019 GAME-BY-GAME STATISTICS										
DATE	0PP	TKL	SOLO	ASST	SACKS	FF	FR	PD	INT	
09/08	vs. Kansas City	4	4	0	0.0	0	0	0	0	
09/15	at Houston	3	2	1	1.0	0	0	1	0	
09/19	vs. Tennessee	4	4	0	0.0	0	0	0	0	
09/29	at Denver	1	0	1	0.0	0	0	1	0	
10/06	at Carolina	2	1	1	0.0	0	0	2	0	
10/13	vs. New Orleans	6	4	2	0.0	0	0	0	0	
10/20	at Cincinnati	3	3	0	0.0	1	0	0	0	
10/27	vs. N.Y. Jets	3	2	1	0.0	0	0	0	0	
11/03	vs. Houston				Ir	nactiv	⁄e			
	BYE WEEK									
11/17	at Indianapolis	6	6	0	1.0	0	0	0	0	
	at Tennessee	0	0	0	0.0	0	0	0	0	
12/01	vs. Tampa Bay	2	1	1	0.0	0	1	1	0	
12/08	vs. L.A. Chargers	1	1	0	0.0	0	0	0	0	
12/15	at Oakland	2	1	1	0.0	0	0	0	0	
12/22	at Atlanta	0	0	0	0.0	0	0	0	0	
12/29	vs. Indianapolis	4	3	1	0.0	0	0	1	0	
2019 t	2019 totals: 41 32 9 2.0 1 1 6 0									

2018 GAME-BY-GAME STATISTICS										
DATE	OPP.	TKL	SOLO	ASST	SACKS	FF	FR	PD	INT	
	at N.Y. Giants	4	3	1	0.0	0	0	1	0	
	vs. New England	4	4	0	1.0	0	0	0	0	
	vs. Tennessee				Inactive					
	vs. N.Y. Jets				Inactive					
	at Kansas City				Inactive					
	at Dallas				Inactive					
	vs. Houston				Inactive					
10/28	vs. Philadelphia				Inactive					
	BYE WEEK									
	at Indianapolis	1	1	0	0.0	0	0	0	0	
	vs. Pittsburgh	8	7	1	0.0	0	0	1	0	
	at Buffalo	6	2	4	0.0	0	0	0	0	
12/02	vs. Indianapolis	4	4	0	0.0	0	0	2	1	
	at Tennessee	3	3	0	0.0	0	0	0	0	
12/16	vs. Washington	7	7	0	0.0	0	0	0	0	
	at Miami	1	0	1	0.0	0	0	0	0	
12/30	at Houston	7	7	0	0.0	0	0	0	<u>0</u> 1	
2018 t	otals:	45	38	7	1.0	0	0	4	1	

2015 GAME-BY-GAME STATISTICS										
DATE	OPP	TKL	SOLO	ASST	SACKS	FF	FR	PD	INT	
09/13	vs. Cincinnati	4	3	1	0.0	0	0	0	0	
09/20	vs. Baltimore	6	4	2	0.0	0	0	2	0	
09/27	at Cleveland	4	3	1	0.0	0	0	1	0	
10/04	at Chicago	4	4	0	0.0	0	0	0	0	
10/11	vs. Denver	5	5	0	0.0	0	0	0	0	
	BYE WEEK									
10/25		10	10	0	0.0	1	0	1	1	
11/01	vs. N.Y. Jets	3	3	0	1.0	0	0	1	0	
11/08		13	11	2	0.0	0	0	0	0	
11/15	vs. Minnesota	3	3	0	0.0	0	0	0	0	
11/22	at Detroit	4	4	0	0.0	0	0	1	0	
11/29	at Tennessee	0	0	0	0.0	0	0	0	0	
12/06		2	2	0	0.0	0	0	0	0	
12/13	at Denver	3	3	0	0.0	0	0	0	0	
12/20	vs. Green Bay	3	3	0	0.0	0	0	0	0	
12/27	vs. San Diego	5	5	0	0.0	0	0	2	0	
01/03	at Kansas Čity	1	1	0	0.0	0	0	0	<u>0</u>	
2015 t	2015 totals: 70 64 6 1.0 1 0 8 1									

201	2017 GAME-BY-GAME STATISTICS										
DATE	0PP	TKL	SOLO	ASST	SACKS	FF	FR	PD	INT		
09/10	vs. Arizona	3	3	0	0.0	0	0	0	0		
09/18	at N.Y. Giants	0	0	0	0.0	0	0	1	0		
09/24	at Atlanta	5	3	2	0.0	0	0	0	0		
10/01	at Minnesota	2	2	0	0.0	0	0	0	0		
10/08	vs. Carolina	2	2	0	0.0	0	0	1	0		
10/15	at New Orleans	6	4	2	0.0	0	0	1	0		
	BYE WEEK										
10/29	vs. Pittsburgh	0	0	0	0.0	0	0	0	0		
11/06	at Green Bay	3	3	0	0.0	0	0	1	0		
11/12	vs. Cleveland	2	1	1	0.0	0	0	1	0		
11/19	at Chicago	1	0	1	0.0	0	1	0	0		
11/26	vs. Minnesota	6	6	0	0.0	0	0	0	0		
12/03	at Baltimore	1	1	0	0.0	0	0	1	0		
12/10	at Tampa Bay	2	1	1	0.5	0	1	0	0		
12/16	vs. Chicago	5	5	0	0.0	0	0	1	0		
12/24	at Cincinnati	1	1	0	0.0	0	0	1	0		
<u>12/31</u>	vs. Green Bay	3	3	0	0.0	0	0	1	<u>0</u>		
2017 t	2017 totals: 42 35 7 0.5 0 2 9 0										

2U I	4 GAME-BY-GA	AME	SIAIIS	IIUS						
DATE	OPP	TKL	SOLO	ASST	SACKS	FF	FR	PD	INT	
09/07	at N.Y. Jets				unable to					
09/14	vs. Houston				unable to					
	at New England				unable to					
9/28	vs. Miami		Phys	sically I	unable to	perfo	rm			
	BYE WEEK									
	vs. San Diego				unable to					
	vs. Arizona		Phys	sically I	unable to	perfo	rm			
	at Cleveland	0	0	0	0.0	0	0	0	0	
	at Seattle	7	5	2	0.0	0	0	2	0	
	vs. Denver	3	3	0	0.0	0	0	3	1	
	at San Diego	6	6	0	0.0	0	0	0	0	
	vs. Kansas City	3	3	0	0.0	0	0	1	0	
	at St. Louis	6	6	0	0.0	0	0	0	0	
	vs. San Francisco	5	5	0	0.0	0	0	0	0	
	at Kansas City	4	4	0	0.0	0	0	0	0	
12/21	vs. Buffalo	6	6	0	0.0	0	0	1	0	
<u>12/28</u>	at Denver	7 4 3 0.0 0 0 3 0								
2014 to	otals:	47	42	5	0.0	0	0	10	1	

201	2016 GAME-BY-GAME STATISTICS									
DATE	OPP	TKL	SOLO	ASST	SACKS	FF	FR	PD	INT	
09/12		5	4	1	0.0	1	0	0	0	
09/18		2	2	0	0.0	0	0	0	0	
09/25		4	3	1	0.0	0	0	0	0	
	at Baltimore	6	4	2	0.0	0	0	1	0	
	vs. San Diego	2	1	1	0.0	0	0	0	0	
	vs. Kansas City	1	1	0	0.0	0	0	0	0	
10/23		5	5	0	0.0	0	0	0	0	
10/30	at Tampa Bay	4	4	0	0.0	0	0	2	0	
11/06		2	2	0	0.0	0	0	1	0	
	BYE WEEK									
11/21	vs. Houston	4	4	0	0.0	0	0	1	0	
	vs. Carolina	2	2	0	0.0	0	0	1	0	
	vs. Buffalo				ured rese					
	at Kansas City			lnj	ured rese	rve				
12/18				lnj	ured rese	rve				
12/24	vs. Indianapolis			lnj	ured rese	rve				
01/01	at Denver				ured rese	rve				
2016 t	016 totals: 37 32 5 0.0 1 0 6 1									

 $\textbf{Additional Statistics:} \ \text{seven special teams tackles}$ 

201	2013 GAME-BY-GAME STATISTICS										
DATE	OPP	TKL	SOLO	ASST	SACKS	FF	FR	PD	INT		
09/08		3	3	0	0.0	0	0	0	0		
	vs. Jacksonville	5	5	0	0.0	0	0	1	0		
	at Denver	2	2	0	0.0	0	0	0	0		
09/29	vs. Washington	0	0	0	0.0	0	0	0	0		
10/06	vs. San Diego	6	4	2	0.0	0	0	1	1		
10/13	at Kansas City	2	2	0	0.0	1	0	0	0		
	BYE WEEK										
	vs. Pittsburgh	5	5	0	0.0	0	0	0	0		
11/03	vs. Philadelphia	1	1	0	0.0	0	0	0	0		
	at N.Y. Giants				Inactive						
11/17	at Houston				Inactive						
	vs. Tennessee			Inj	ured resei	rve					
	at Dallas			lnj	ured resei	rve					
	at N.Y. Jets			Inj	ured resei	rve					
12/15	vs. Kansas City				ured resei						
12/22	at San Diego				ured resei						
12/29	vs. Denver			Inj	<u>ured resei</u>	rve					
2013 totals: 24 22 2 0.0 1 0 2 1							1				





## TRE HERNDON



**POSITION: CORNERBACK** 

HT: 5-11 | WT: 185 | DOB: 3-5-1996

COLLEGE: VANDERBILT

**HOMETOWN:** CHATTANOOGA, TENNESSEE

ACQ: ROOKIE FREE AGENT 2018

**EXP:** 3RD YEAR



@\_423hern



@423hern\_

### **TRANSACTIONS**

Originally signed by Jacksonville as an undrafted rookie on 4/30/18

### PRO (GAMES PLAYED/STARTED - 27/14)

· Third-year CB who has totaled 61 career tackles (47 solo), 13 passes defensed and three INTs

### 2019 (w/ JAX - 16/14)

Appeared in all 16 games, making 14 starts and led the team in both passes defensed (13) and INTs (three) ... Also amassed 54 tackles (41 solo)

- · 9/15 at HOU: Recorded his first career start at cornerback, registering four tackles (three solo) and one pass defensed
- 10/13 vs. N.O.: Started at left cornerback and posted a game-high and career-high nine tackles (six solo), including one tackle for loss
- · 10/27 vs. NYJ: Started and posted two tackles and the first two INTs of his career ... Became the first Jaguars player since CB Jalen Ramsey (11/18/18 vs. PIT) to post multiple INTs in a single game
- · 12/22 at ATL: Started and posted three solo tackles, two passes defensed and one INT

### 2018 (w/ JAX - 11/0)

Tallied seven tackles (six solo) in 11 appearances

· 9/9 at NYG: Saw action on special teams and recorded one special teams tackle in his NFL debut

### <u>College (at vanderbilt, 2015-17)</u>

- · Played both outside cornerback and nickel back for the Commodores
- · Appeared in 48 career games with 36 starts and totaled 126 tackles (93 solo), 25 passes defensed, 2.5 tackles for a loss, 2.0 sacks and two INTs
- Started 29 consecutive games over his sophomore to senior season

### PERSONAL

- · Three-year starter at East Hamilton (Chattanooga, Tenn.) High School where he helped the Hurricanes to 10-3 record and 5A state playoffs in his senior year · Named to Chattanooga Times-Free Press' "Best of Preps Team" and
- sportswriters' First-Team All-State squad · First football player from East Hamilton High School to sign a SEC scholarship
- · Son of Sabrina and Willie Herndon Jr.
- · Has two dogs, a hound mix named Rambo and an American bull dog named Ali Herndon, along with his girlfriend, Teryleanna, donated 10,000 meals to Feeding Northeast Florida to those in need during COVID-19.

\*Really the thought of it all got started going back to my days at Vanderbilt, Herndon said. "I studied sociology and just ever since then, I have grown a passion for [helping out] areas with poverty, people with poverty and lowincome areas. Last year, I did an event in my hometown, Chattanooga, Tennessee where I fed a couple hundred people at a soup kitchen. Since then, I have made it a point to try to do something like that every year where I can help out a community that is going through those kind of things. With this virus going on right now and knowing that I am a part of another community, I felt that helping Northeast Florida in any kind of way ... Those who may not be as fortunate to have money for meals and have to use their money for hand sanitizer and other supplies to protect themselves. I felt it was a great opportunity to help out another community that I'm a part of.'

REGULAR SEASUN STATISTICS											
YEAR	TEAM	GP/GS	TKL	SOLO	ASST	SACKS	FF	FR	PD	INT	
2018	JAX	11/0	7	6	1	0.0	0	0	0	0	
2019	JAX	16/14	54	41	13	0.0	0	0	13	3	
NFL to	NFL totals: 2 yrs. 27/14 61 47 14 0.0 0 0 13 3										

Additional statistics: Seven special teams tackles: six in 2018, one in 2019

Single Game Career Highs

Tackles:

9 (10/13/19 vs. N.O.)

Passes Defensed:

2 (four times; last: 12/22/19 at ATL)

Interceptions: 2 (10/27/19 vs. NYJ)

2019 GAME-BY-GAME STATISTICS											
DATE	0PP	TKL	SOLO	ASST	SACKS	FF	FR	PD	INT		
09/08	vs. Kansas City	0	0	0	0.0	0	0	0	0		
09/15	at Houston	5	3	2	0.0	0	0	1	0		
09/19	vs. Tennessee	0	0	0	0.0	0	0	0	0		
09/29	at Denver	6	4	2	0.0	0	0	1	0		
10/06	at Carolina	5	3	2	0.0	0	0	1	0		
10/13	vs. New Orleans	9	6	3	0.0	0	0	0	0		
10/20	at Cincinnati	3	2	1	0.0	0	0	2	0		
10/27	vs. N.Y. Jets	2	2	0	0.0	0	0	2	2		
11/03	vs. Houston	4	4	0	0.0	0	0	0	0		
	BYE WEEK										
11/17	at Indianapolis	3	3	0	0.0	0	0	2	0		
11/24	at Tennessee	3	3	0	0.0	0	0	1	0		
12/01	vs. Tampa Bay	6	5	1	0.0	0	0	0	0		
12/08	vs. L.A. Chargers	1	0	1	0.0	0	0	0	0		
12/15	at Oakland	3	2	1	0.0	0	0	1	0		
12/22	at Atlanta	3	3	0	0.0	0	0	2	1		
12/29	vs. Indianapolis	1	1	0	0.0	0	0	0	0_		
2019 totals: 54 41 13 0.0 0 0 13									3		

2018	2018 GAME-BY-GAME STATISTICS											
DATE	OPP	TKL	S0L0	ASST	SACKS	FF	FR	PD	INT			
09/09	at N.Y. Giants	0	0	0	0.0	0	0	0	0			
09/16	vs. New England	0	0	0	0.0	0	0	0	0			
09/23	vs. Tennessee	1	1	0	0.0	0	0	0	0			
09/30	vs. N.Y. Jets	0	0	0	0.0	0	0	0	0			
10/07	at Kansas City				Inactive							
10/14	at Dallas				Inactive							
10/21	vs. Houston				Inactive							
10/28	vs. Philadelphia	3	3	0	0.0	0	0	0	0			
	BYE WEEK											
11/11	at Indianapolis	0	0	0	0.0	0	0	0	0			
11/18	vs. Pittsburgh	0	0	0	0.0	0	0	0	0			
11/25	at Buffalo	0	0	0	0.0	0	0	0	0			
12/02	vs. Indianapolis				Inactive							
12/06	at Tennessee				Inactive							
12/16	vs. Washington	0	0	0	0.0	0	0	0	0			
12/23	at Miami	0	0	0	0.0	0	0	0	0			
12/30	at Houston	3	2	1	0.0	0	0	0	0			
2018 tota	als:	7	6	1	0.0	0	0	0	0			





### **MYLES JACK**



**POSITION: LINEBACKER** 

HT: 6-1 | WT: 244 | DOB: 9-3-1995

**COLLEGE:** UCLA

**HOMETOWN:** SCOTTSDALE, ARIZONA

ACQ: SECOND ROUND (36TH) OF 2016 DRAFT

**EXP: 5TH YEAR** 

### TRANSACTIONS

Originally drafted by Jacksonville in the second round (36th overall) of the 2016 draft on choice obtained from Baltimore for Jaguars' second (38th overall)- and fifth (146th overall)-round choices ... Signed contract extension with Jacksonville on 9/2/19 ... Placed on reserve/injured by Jacksonville on 12/5/19

### PRO (GAMES PLAYED/STARTED - 59/13, 3/3)

- Made his NFL debut in the team's season opener in 2016
- · Career totals include 285 tackles, 10 passes defensed, 5.5 sacks and two INTs

#### 2019 (w/JAX - 11/11)

Started in 11 games before being placed on the reserve/injured list on Dec. 5 with a knee injury ... Finished the season with 66 tackles (42 solo), four passes defensed, three tackles for loss, one INT and a 0.5 sack

- · 9/15 at HOU: Started and recorded seven tackles (four solo) and 0.5 sacks
- 9/29 at DEN: Started at middle linebacker, posting six tackles (three solo) · 10/6 at CAR: Started and tallied a team-leading nine tackles (three solo), two passes defensed and one TFL
- 10/13 vs. N.O.: Started and collected eight tackles (three solo)
- 10/20 at CIN: Started at middle linebacker, amassing five tackles, two passes defensed and his second career INT
- 11/17 at IND: Led team with nine tackles (seven solo)

### 2018 (w/ JAX - 16/16)

Started all 16 games for the second consecutive season and recorded his first career 100-plus tackle season ... Played every snap on defense in 2018 (1,020 snaps) and was one of three players in the NFL to play 100 percent of his team's defensive snaps (DEN S Justin Simmons & PHI S Malcolm Jenkins)

- 9/9 at NYG: Led the team with 10 tackles (seven solo) and added an INT, which he returned 32 yards for a TD
- 12/2 vs. IND: Started at middle linebacker and recorded 10 tackles (seven solo) and one fumble recovery, which led to a second quarter field goal
- · 12/6 at TEN: Started at middle linebacker and led the team with a seasonhigh 13 tackles (eight solo), including 1.0 sack

### 2017 (w/ JAX - 16/16, 3/3)

Reguarly started at strongside linebacker, but played all three linebacker positions throughout the course of the year

- · 9/10 at HOU: Started at strongside linebacker and led the team with 14
- tackles (eight solo), including one tackle for loss
   1/21 at N.E.: Started in the AFC Championship game and recorded seven tackles (six solo) and one forced fumble, which he also recovered

### 2016 (w/ JAX - 16/10)

Played in all 16 games making 10 starts during his rookie year ... Totaled 22 tackles (16 solo)

- · 9/11 vs. G.B.: Played in 12 snaps on special teams in NFL and team debut
- 10/2 vs. IND: Earned his first career start and made four tackles (three solo) and one pass defensed

### COLLEGE (AT UCLA, 2013-15)

- · Saw action on both sides of the ball in 29 career games and totaled 178 tackles (116 solo), 23 passes defensed, 15 tackles for a loss and two fumble recoveries defensively, while rushing 68 times for 387 yards and 11 TDs
- · Started all 13 games at linebacker in 2014 and was second on the team with 88 tackles, eight for loss and seven passes defended, while rushing 28 times for 113 yards and three TDs
- · Second-Team All-Pac 12 in 2014
- · Named both Offensive and Defensive Freshman of the Year in the Pac-12 by the coaches after posting 75 tackles, 11 passes defensed and two INTs, while rushing for 267 yards and seven TDs on 38 attempts
- · Finalist for the Paul Hornung Award as the nation's most versatile player in

### **PERSONAL**

- · A four-star recruit from Bellevue (Wash.) High School, according to both Scout. com and Rivals.com
- · Ranked as the nation's No. 4 outside linebacker and No. 1 in the west
- · Also played running back in high school for an offense that averaged more than 46 points per game his senior season
  Selected to play in the U.S. Army All-American game, where he posted five
- tackles
- · Earned letters in track (three) and basketball (one)
- Son of H. David Jack and La Sonjia (Fisher) Jack
- · Has one brother, Jahlen
- · Started his own candle business and made handmade candles
- · Paid the electric bills for elderly residents in 31 homes around the Jacksonville community through a one-time donation to the Jacksonville Electric Authority

#### REGULAR SEASON STATISTICS **YEAR TEAM GP/GS TKL** 16/10 2016 0.5 2017 JAX 16/16 90 66 24 2.0 0 0 JAX 16/16 107 75 2.5 2018 32 JAX NFL totals: 4 yrs. 59/53

### Single Game Career Highs

Tackles:

14 (9/10/17 at HOU)

Passes Defensed: 2 (twice; last: 10/20/19 at CIN)

Interceptions:

1 (twice; last: 10/20/19 at CIN)

Fumble recoveries:

1 (twice: last: 12/2/18 vs. IND)

### POSTSEASON STATISTICS

YEAR	TEAM	GP/GS	TKL	S0L0	<b>ASST</b>	<b>SACKS</b>	FF	FR	PD	TFL	INT
2017	JAX	3/3	19	16	3	1.0	1	1	3	2	1
NFL to	tals: 3 vr	s. 3/3	19	16	3	1.0	1	1	3	2	1

2019 GAME-BY-GAME STATISTICS											
DATE	OPP	TKL	SOLO	ASST	SACKS	FF	FR	PD	TFL	INT	
09/08		2	2	0	0.0	0	0	0	0	0	
09/15		7	4	3	0.5	0	0	0	0	0	
09/19		2	2	0	0.0	0	0	0	1	0	
09/29		6	3	3	0.0	0	0	0	0	0	
	at Carolina	9	3	6	0.0	0	0	2	1	0	
	vs. New Orleans	8	3	5	0.0	0	0	0	0	0	
	at Cincinnati	5	3	2	0.0	0	0	2	0	1	
	vs. N.Y. Jets	5	4	1	0.0	0	0	0	0	0	
11/03		7	6	1	0.0	0	0	0	0	0	
	BYE WEEK										
11/17		9	7	2	0.0	0	0	0	0	0	
	at Tennessee	7	6	1	0.0	0	0	0	1	0	
	vs. Tampa Bay				Inactive						
12/08	vs. L.A. Chargers				ired rese						
	at Oakland				ired rese						
12/22					ired rese						
<u>12/29</u>	vs. Indianapolis				<u>ired rese</u>						
2019 t	otals:	66	42	24	0.5	0	0	4	3	1	

# 

2018 GAME-BY-GAME STATISTICS											
DATE	0PP	TKL	SOLO	ASST	SACKS	FF	FR	PD	TFL	INT	
09/09	at N.Y. Giants	10	7	3	0.0	0	0	1	0	1	
09/16	vs. New England		7	1	0.0	0	0	0	0	0	
09/23	vs. Tennessee	3	2	1	0.0	0	0	0	0	0	
09/30	vs. N.Y. Jets	5	4	1	0.0	0	0	0	0	0	
10/07	at Kansas City	10	5	5	0.0	0	0	0	0	0	
10/14	at Dallas	5	3	2	0.0	0	0	0	0	0	
10/21	vs. Houston	6	5	1	0.0	0	0	0	0	0	
10/28	vs. Philadelphia	5	2	3	1.0	0	0	0	1	0	
	BYE WEEK										
11/11	at Indianapolis	3	3	0	0.0	0	0	0	0	0	
11/18	vs. Pittsburgh	1	1	0	0.0	0	0	0	0	0	
11/25	at Buffalo	4	3	1	0.0	1	0	0	0	0	
12/02	vs. Indianapolis	10	7	3	0.0	0	1	0	0	0	
12/06	at Tennessee	13	8	5	1.0	0	0	0	0	0	
12/16	vs. Washington	6	5	1	0.0	0	0	0	0	0	
12/23	at Miami	8	7	1	0.0	0	0	0	0	0	
<u>12/30</u>	at Houston	10	6	4	0.5	0	0	0	0	0_	
2018 to	otals:	107	75	32	2.5	1	1	1	1	1	

201	7 GAME-BY-G	AME	STATI	STICS						
DATE	OPP	TKL	S0L0	ASST	SACKS	FF	FR	PD	TFL	INT
09/10	at Houston	14	8	6	0.0	0	0	0	1	0
09/17	vs. Tennessee	6	5	1	1.0	0	0	0	1	0
09/24	vs. Baltimore	4	4	0	0.0	0	0	0	0	0
10/01	at New York Jets		8	1	0.0	0	1	0	1	0
10/08	at Pittsburgh	9	5	4	0.0	0	0	0	0	0
10/15	vs. LA Rams	6	5	1	0.0	0	0	0	1	0
10/22	at Indianapolis	8	4	4	1.0	0	0	1	0	0
	BYE WEEK									
11/05	vs. Cincinnati	1	1	0	0.0	0	0	0	0	0
11/12	vs. LA Chargers	9	8	1	0.0	0	0	0	1	0
11/19	at Cleveland	2	1	1	0.0	0	0	1	0	0
11/26	at Arizona	3	3	0	0.0	0	0	0	0	0
12/03	vs. Indianapolis	5	3	2	0.0	0	0	0	0	0
12/10	vs. Seattle	6	5	1	0.0	0	0	0	0	0
12/17		2	1	1	0.0	0	0	1	0	0
12/24	at San Francisco	3	3	0	0.0	0	0	0	0	0
<u>12/31</u>	at Tennessee	3	2	1	0.0	0	0	0	0	0 <b>0</b>
2017 t	otals:	90	66	24	2.0	0	1	3	5	0
01/07	vs. Buffalo	6	5	1	1.0	0	0	3	1	0
01/07	at Pittsburgh	6	5	1	0.0	0	0	0	1	1
01/14	at New England	7	6	1	0.0	1	1	0	0	0
	ason totals:	19	16	3	1.0	1	1	3	2	<u>0</u>
rusise	מסטוו נטנמנס:	17	10	3	1.0	-1	_ !	3		<u> </u>

201	6 GAME-BY-G	AME	STATI	STICS						
DATE	OPP	TKL	S0L0	ASST	SACKS	FF	FR	PD	TFL	INT
09/11	vs. Green Bay	0	0	0	0.0	0	0	0	0	0
09/18	at San Diego	2	2	0	0.0	0	0	0	0	0
09/25		0	0	0	0.0	0	0	0	0	0
10/02	vs. Indianapolis	4	3	1	0.0	0	0	1	0	0
	BYE WEEK									
10/16	at Chicago	1	1	0	0.0	0	0	0	0	0
10/23		1	1	0	0.0	0	0	0	0	0
10/27	at Tennessee	0	0	0	0.0	0	0	0	0	0
11/06		1	1	0	0.0	0	0	0	0	0
11/13	vs. Houston	2	2	0	0.0	0	0	0	0	0
11/20	at Detroit	3	2	1	0.0	0	0	0	1	0
11/27		5	2	3	0.5	0	0	0	0	0
12/04	vs. Denver	1	1	0	0.0	0	0	0	0	0
12/11	vs. Minnesota	1	0	1	0.0	0	0	0	0	0
12/18		1	1	0	0.0	0	0	0	0	0
12/24	vs. Tennessee	0	0	0	0.0	0	0	0	0	0
01/01	at Indianapolis	0	0	0	0.0	0	0	1	0	0
2016 to	otals:	22	16	6	0.5	0	0	2	1	0





## **LEON JACOBS**



**POSITION:** LINEBACKER

HT: 6-2 | WT: 246 | DOB: 10-3-1995

**COLLEGE:** WISCONSIN

**HOMETOWN:** SAN PEDRO, CALIFORNIA

ACQ: SEVENTH ROUND (230TH) OF 2018 DRAFT

**EXP:** 3RD YEAR

## (O)

@LeonDroJ

### **TRANSACTIONS**

Originally drafted by Jacksonville in the seventh round (230th overall) of the 2018 NFL Draft ... Selection obtained from Cincinnati in exchange for DE **Chris Smith** ... Placed on injured/reserve on 12/14/18

### PRO (GAMES PLAYED/STARTED - 26/10)

- Third-year LB who has appeared in 26 games with 10 starts
- Career totals include 53 tackles (38 solo), four tackles for loss, 2.0 sacks and one pass defensed

### 2019 (w/ JAX - 14/7)

Saw action in 14 games, compiling seven starts and amassing 36 tackles (26 solo), four tackles for loss, 2.0 sacks and one pass defensed

- 9/15 at HOU: Saw action at strongside linebacker, amassing five tackles (one solo) and his first career half sack
- 12/15 at OAK: Started at strongside linebacker, tallying a career-best eight tackles (six solo)

### 2018 (w/ JAX - 12/3)

Amassed 17 tackles (12 solo) during 12 games played in his rookie season

- 9/30 vs. NYJ: Made first career start
- 10/14 at DAL: Notched a season-best four tackles (three solo)
- $\cdot$  12/2 vs. IND: Started at strongside linebacker and saw action on special teams

### COLLEGE (AT WISCONSIN, 2013-17)

- Played in 59 games, the most by a player in FBS history, starting 18 games
   Career totals include 142 tackles, 15.5 tackles for a loss, 6.5 sacks and three
- Part of the winningest senior class in school history
- In 2017, contributed to a unit that ranked No. 2 nationally in total defense (262.1 yards per game), No. 3 in scoring defense (13.9 points per game), No. 3 in rushing defense (98.4 ypg) and No. 1 in pass efficiency defense (96.4) while totaling 60 tackles, including 35 solo stops, 9.5 tackles for a loss and 3.5 sacks

### **PERSONAL**

- · Son of Tony and Theresa Jacobs
- Donated meals to frontline workers from the Los Angeles County and USC Hospital during the COVID-19 crisis ... Mother, Theresa, has worked in healthcare for 24 years and currently works at Olive View Hospital in Los Angeles
- Oldest of four chidren, has a brother, Chibueze (22) and two sisters, Chidera (20) and Anulika (18)
- · Attended Golden Valley (Santa Clarita, Calif.) High School
- First-team all-conference as a senior where he rushed for 847 yards and six TDs
- · Also played basketball and was a three-time Second-Team All-Del Rey League selection
- Volunteered as a math and science tutor
- · Participated in study abroad program in Rome in summer of 2016
- · Born in Nigeria, Africa

### REGULAR SEASON STATISTICS

YEAR	TEAM	GP/GS	TKL	SOL <sub>0</sub>	<b>ASST</b>	<b>SACKS</b>	FF	FR	PD	TFL	INT
2018	JAX	12/3	17	12	5	0.0	0	0	0	0	0
	JAX		36	26	10	2.0	0	0	1	4	0
NFL to	tals: 2 yrs.	26/10	53	38	15	2.0	0	0	1	4	0

Additional statistics: Nine special teams tackles; four in 2018, five in 2019

Single Game Career Highs

Tackles: Sacks:


7 (12/15/19 at OAK) 1.0 (12/1/19 vs. T.B.)

2019 GAME-BY-GAME STATISTICS											
DATE	OPP	TKL	SOLO	ASST	SACKS	FF	FR	PD	TFL		
09/08	vs. Kansas City	1	1	0	0.0	0	0	0	0		
09/15	at Houston	4	1	3	0.5	0	0	0	0		
09/19	vs. Tennessee	3	2	1	0.5	0	0	0	0		
	at Denver	1	0	1	0.0	0	0	0	0		
	at Carolina	0	0	0	0.0	0	0	0	0		
10/13	vs. New Orleans	3	3	0	0.0	0	0	1	1		
10/20	at Cincinnati	0	0	0	0.0	0	0	0	0		
	vs. N.Y. Jets				Inactive						
11/03	vs. Houston				Inactive						
	BYE WEEK										
11/17		1	1	0	0.0	0	0	0	0		
	at Tennessee	4	2	2	0.0	0	0	0	0		
12/01	vs. Tampa Bay	3	2	1	1.0	0	0	0	1		
	vs. L.A. Chargers	2	2	0	0.0	0	0	0	0		
12/15	at Oakland	7	6	1	0.0	0	0	0	1		
12/22	at Atlanta	3	2	1	0.0	0	0	0	0		
<u>12/29</u>	vs. Indianapolis	4	4	0	0.0	0	0	0	1_		
2019 t	otals:	36	26	10	2.0	0	0	1	4		

201	8 GAME-BY-G <i>i</i>	ME S	STATIS	TICS					
DATE	OPP	TKL	SOLO	ASST	SACKS	FF	FR	PD	TFL
09/09	at N.Y. Giants	2	1	1	0.0	0	0	0	0
	vs. New England				Inactive				
09/23	vs. Tennessee	2	1	1	0.0	0	0	0	0
	vs. N.Y. Jets	0	0	0	0.0	0	0	0	0
	at Kansas City	0	0	0	0.0	0	0	0	0
10/14	at Dallas	4	3	1	0.0	0	0	0	0
	vs. Houston	1	0	1	0.0	0	0	0	0
10/28	vs. Philadelphia	3	3	0	0.0	0	0	0	0
	BYE WEEK								
11/11	at Indianapolis	2	1	1	0.0	0	0	0	0
11/18	vs. Pittsburgh	0	0	0	0.0	0	0	0	0
11/25	at Buffalo	1	1	0	0.0	0	0	0	0
	vs. Indianapolis	0	0	0	0.0	0	0	0	0
	at Tennessee	2	2	0	0.0	0	0	0	0
	vs. Washington			Inju	ired reser	ve			
12/23	at Miami			Inju	ired reser	ve			
<u>12/30</u>	at Houston				ired reser	ve			
2018 to	otals:	17	12	5	0.0	0	0	0	0

Additional Statistics: four special teams tackles in 2018





### **ABRY JONES**



POSITION: DEFENSIVE TACKLE HT: 6-4 | WT: 318 | DOB: 9-8-1991

**COLLEGE:** GEORGIA

**HOMETOWN:** WARNER ROBINS, GEORGIA

ACQ: ROOKIE FREE AGENT 2013

**EXP: 8TH YEAR** 



@JustAB3



@ItsJustAB3

### **TRANSACTIONS**

Originally signed by Jacksonville as an undrafted rookie on  $4/27/13 \dots$  Re-signed with Jacksonville on 2/15/17

### PRO (GAMES PLAYED/STARTED - 100/47, 3/2)

- Earned roster spot as an undrafted rookie in 2013
- · Signed a four-year contract extension in 2017
- · Has been on the Jaguars roster longer than any other current player

### 2019 (w/ JAX - 16/15)

Appeared in all 16 games, making 15 starts and amassed 31 tackles (15 solo), including 2.0 sacks, and one fumble recovery

- 10/20 at CIN: Started and collected two tackles including 1.0 sack
- 10/27 vs. NYJ: Started and assisted on four tackles and a half sack
- 11/3 vs. HOU: Started and posted five tackles (four solo)
- 12/29 vs. IND: Started at nose tackle, tallying one tackle, including a 0.5 sack

#### 2018 (w/ JAX - 15/6)

Appeared in 15 games and recorded 29 tackles (21 solo), including five tackles for loss and 1.0 sack

- $\cdot$  9/9 at NYG: Recorded two tackles (one solo), including one tackle for a loss and added two passes defensed, one of which led to LB Myles Jack's INT-TD  $\cdot$  10/28 vs. PHI: Recorded three tackles (two solo), including one tackle for loss
- 11/11 at IND: Recorded two tackles, including one for loss
- 11/25 at BUF: Started at nose tackle and recorded four tackles (three solo)
- 12/16 vs. WAS: Started and recorded five tackles (four solo), including 1.0 sack and a tackle for loss

### 2017 (w/ JAX - 15/15, 3/2)

Started all 15 games in which he appeared and totaled 31 tackles (24 solo), including 1.0 sack, and added six passes defensed

- 9/10 at HOU: Started at nose tackle and assisted on two tackles and recorded a half sack, two quarterback hits and recovered one fumble
- $\cdot$  10/8 at PIT: Recorded five tackles (two solo) and a career-high three passes defensed ... Tipped ball that was intercepted by LB Telvin Smith Sr. and returned for a TD
- $\cdot$  12/3 vs. IND: Started at nose tackle and recorded three solo tackles, one pass defensed and one forced fumble

### 2016 (w/ JAX - 15/9)

Started nine of 15 games played ... Totaled 32 tackles (26 solo), including four for a loss

- 10/23 vs. OAK: Totaled three solo tackles, including one tackle for a loss 11/20 at DET: Started at defensive tackle and made five tackles (four solo),
- 11/20 at DET: Started at defensive tackle and made five tackles (four solo) including one tackle for loss and one pass defensed
- $\cdot$  12/18 at HOU: Started and recorded three tackles (two solo) and had one tackle for a loss

### 2015 (w/ JAX - 15/0)

Played in 15 games before being placed on the team's injured reserve list for the final regular season game ... Totaled 17 tackles (eight solo), 2.0 sacks, one forced fumble and one fumble recovery

- 10/4 at IND: Saw action at defensive tackle and special teams and recorded his first career fumble recovery
- $\cdot$  10/11 at T.B.: Made five tackles (three solo), including two tackles for loss and recorded one pass defensed
- $\cdot$  11/15 at BAL: Made four tackles (one solo), including a strip-sack that was recovered by DT Tyson Alualu

### 2014 (w/ JAX - 16/2)

Played in all 16 games for the first time in his career and registered a careerbest 39 tackles (23 solo), including four tackles for loss and 3.0 sacks, three quarterback hits and one forced fumble

- 10/5 vs. PIT: Registered a career-high 2.0 sacks including strip-sack fumble of QB Ben Roethlisberger early in the fourth quarter ... Also sacked Roethlisberger in the second quarter ... Added one QB pressure and one TFL
- 10/19 vs. CLE: Made three solo tackles, one QB hit and one tackle for loss 12/18 vs. TEN: Made first career start and totaled a career-high five tackles (three solo) along with 1.0 sack ... Sacked QB Charlie Whitehurst for a 3-yard loss on the opening possession 12/28 at HOU: Started for the second consecutive game and totaled three
- 12/28 at HOU: Started for the second consecutive game and totaled three tackles (one solo)

### 2013 (w/ JAX - 8/0)

Played in eight games as a rookie after earning a roster spot as an undrafted free agent ... Totaled nine tackles, 0.5 sacks and one QB hit

- 10/6 at STL: Made NFL debut and saw action on defense
- 10/20 vs. SD: Made first career tackle
- 12/22 vs. TEN: Saw extensive action and posted a career-high four tackles (three solo), one QB hit and split a sack with LB Paul Posluszny in the first quarter

### COLLEGE (AT GEORGIA, 2009-12)

- Three-year letterman and appeared in 46 games, making 26 starts at defensive end and defensive tackle
- Career totals include 107 tackles (52 solo), 35 QB pressures, 13.5 tackles for a loss, 5.0 sacks and two forced fumbles
- Received the David Jacobs Award as a player who, by example, portrays courage, spirit, character and determination
- Majored in communication studies

### PERSONAL

- · Attended Northside (Ga.) High School
- · USA Today All-USA Second Team selection
- · Married to his wife, Kate

REG	ULAR SI	EASON S	TATIS	STICS						
YEAR	TEAM	GP/GS	TKL	SOLO	ASST	SACKS	FF	FR	PD	TFL
2013	JAX	8/0	9	8	1	0.5	0	0	0	0
2014	JAX	16/2	39	23	16	3.0	1	0	1	4
2015	JAX	15/0	17	8	9	2.0	1	1	2	3
2016	JAX	15/9	32	26	6	0.0	0	0	1	4
2017	JAX	15/15	31	24	7	1.0	1	1	6	1
2018	JAX	15/6	29	21	8	1.0	0	0	2	5
2019	JAX	16/15	31	15	16	2.0	0	1	0	1
NFL to	tals: 7 yrs	. 100/47	188	125	63	9.5	3	3	12	18

### Single Game Career Highs

Tackles:

5 (seven times, last: 11/3/19 vs. HOU)

Sacks:

) 2.0 (10/5/14 vs. PIT)

Forced fumbles:

1 (three times, last: 12/3/17 vs. IND)

Fumble recoveries:

1 (three times, last: 11/24/19 at TEN)

### Passes defensed:

3 (10/8/17 at PIT)

POSTSEASON CAREER STATISTICS											
YEAR TEAM	GP/GS	TKL	SOLO	ASST	SACKS	FF	FR	PD	TFL		
2017 JAX	3/2	7	6	1	0.0	0	0	1	1		
NFL totals: 6 yrs.	3/2	7	6	1	0.0	0	0	1	1		



2019 GAME-BY-GAME STATISTICS												
DATE	OPP	TKL	S0L0	ASST	SACKS	FF	FR	PD	TFL			
09/08	vs. Kansas City	2	1	1	0.0	0	0	0	0			
09/15	at Houston	0	0	0	0.0	0	0	0	0			
09/19	vs. Tennessee	3	1	2	0.0	0	0	0	0			
09/29	at Denver	0	0	0	0.0	0	0	0	0			
10/06	at Carolina	2	0	2	0.0	0	0	0	0			
10/13	vs. New Orleans	3	2	1	0.0	0	0	0	0			
10/20	at Cincinnati	2	2	0	1.0	0	0	0	1			
10/27	vs. N.Y. Jets	4	0	4	0.5	0	0	0	0			
11/03	vs. Houston	5	4	1	0.0	0	0	0	0			
	BYE WEEK											
11/17	at Indianapolis	0	0	0	0.0	0	0	0	0			
	at Tennessee	2	2	0	0.0	0	1	0	0			
12/01	vs. Tampa Bay	1	0	1	0.0	0	0	0	0			
	vs. L.A. Chargers	3	2	1	0.0	0	0	0	0			
12/15	at Oakland	2	1	1	0.0	0	0	0	0			
12/22	at Atlanta	1	0	1	0.0	0	0	0	0			
<u>12/29</u>	vs. Indianapolis	1	0	1	0.5	0	0	0	0_			
2019 t	otals:	31	15	16	2.0	0	1	0	1			

2018 GAME-BY-GAME STATISTICS												
DATE	OPP	TKL	S0L0	<b>ASST</b>	SACKS	FF	FR	PD	TFL			
09/09	at N.Y. Giants	2	1	1	0.0	0	0	2	1			
09/16	vs. New England	1	1	0	0.0	0	0	0	0			
09/23	vs. Tennessee	1	1	0	0.0	0	0	0	0			
09/30	vs. N.Y. Jets	0	0	0	0.0	0	0	0	0			
10/07	at Kansas City	1	1	0	0.0	0	0	0	0			
	at Dallas	0	0	0	0.0	0	0	0	0			
10/21	vs. Houston	1	1	0	0.0	0	0	0	0			
10/28	vs. Philadelphia	3	2	1	0.0	0	0	0	1			
	BYE WEEK											
11/11	at Indianapolis	2	2	0	0.0	0	0	0	1			
	vs. Pittsburgh	1	1	0	0.0	0	0	0	0			
11/25	at Buffalo	3	2	1	0.0	0	0	0	0			
12/02	vs. Indianapolis	1	1	0	0.0	0	0	0	0			
12/06	at Tennessee				Inactive							
12/16	vs. Washington	5	4	1	1.0	0	0	0	2			
12/23	at Miami	3	2	1	0.0	0	0	0	0			
<u>12/30</u>	at Houston	5	2	3	0.0	0	0	0	0			
2018 t	otals:	29	21	8	1.0	0	0	2	5			

2017 GAME-BY-GAME STATISTICS												
DATE	OPP	TKL	S0L0	ASST	SACKS	FF	FR	PD	TFL			
09/10	at Houston	2	0	2	0.5	0	1	0	0			
09/17	vs. Tennessee	0	0	0	0.0	0	0	0	0			
09/24	vs. Baltimore	2	2	0	0.0	0	0	0	0			
10/01	at New York Jets	3	2	1	0.0	0	0	0	0			
10/08	at Pittsburgh	5	2	3	0.5	0	0	3	0			
10/15	vs. LA Rams	3	3	0	0.0	0	0	0	0			
10/22	at Indianapolis	1	1	0	0.0	0	0	0	0			
	BYE WEEK											
11/05	vs. Cincinnati	1	1	0	0.0	0	0	0	0			
11/12	vs. LA Chargers	4	3	1	0.0	0	0	1	0			
11/19	at Cleveland	1	1	0	0.0	0	0	0	0			
11/26	at Arizona	1	1	0	0.0	0	0	1	0			
12/03	vs. Indianapolis	3	3	0	0.0	1	0	1	0			
	vs. Seattle	1	1	0	0.0	0	0	0	0			
12/17	vs. Houston	2	2	0	0.0	0	0	0	0			
12/24	at San Francisco	2	2	0	0.0	0	0	0	1			
<u>12/31</u>	at Tennessee				Inactive							
2017 t	otals:	31	24	7	1.0	1	1	6	1			
01/07	vs. Buffalo	2	2	0	0.0	0	0	0	1			
01/14	at Pittsburgh	2	1	1	0.0	0	0	1	0			
01/21	at New England	3	3	0	0.0	0	0	0	0_			
Postse	ason totals:	7	6	1	0.0	0	0	1	1			


201	2016 GAME-BY-GAME STATISTICS												
DATE	OPP	TKL	S0L0	ASST	SACKS	FF	FR	PD	TFL				
09/11	vs. Green Bay	0	0	0	0.0	0	0	0	0				
09/18	at San Diego	1	0	1	0.0	0	0	0	0				
09/25	vs. Baltimore	0	0	0	0.0	0	0	0	0				
10/02	vs. Indianapolis	2	1	1	0.0	0	0	0	0				
	BYE WEEK												
10/16	at Chicago	2	2	0	0.0	0	0	0	1				
10/23	vs. Oakland	3	3	0	0.0	0	0	0	1				
10/27	at Tennessee	3	2	1	0.0	0	0	0	0				
	at Kansas City	2	2	0	0.0	0	0	0	0				
11/13	vs. Houston	2	2	0	0.0	0	0	0	0				
11/20	at Detroit	5	4	1	0.0	0	0	1	1				
11/27	at Buffalo				Inactive								
12/04	vs. Denver	2	2	0	0.0	0	0	0	0				
12/11	vs. Minnesota	1	1	0	0.0	0	0	0	0				
	at Houston	3	2	1	0.0	0	0	0	1				
	vs. Tennessee	3	2	1	0.0	0	0	0	0				
01/01	at Indianapolis	3	3	0	0.0	0	0	0	0				
2016 totals: 32 26 6 0.0 0 0 1 4								4					
201	E PAME DV.PA	MF C	TATIC	TIPO									

2U I	2015 GAME-RA-GAME STATISTICS												
DATE	GAME	TKL	SOLO	ASST	SACKS	FF	FR	PD	TFL				
09/13	vs. Carolina	0	0	0	0.0	0	0	0	0				
09/20		0	0	0	0.0	0	0	0	0				
09/27		1	0	1	0.0	0	0	1	0				
	at Indianapolis	0	0	0	0.0	0	1	0	0				
10/11		5	3	2	0.0	0	0	1	2				
10/18		0	0	0	0.0	0	0	0	0				
10/25		1	1	0	1.0	0	0	0	1				
11/1	BYE WEEK												
11/08		3	0	3	0.0	0	0	0	0				
11/15		4	1	3	1.0	1	0	0	0				
11/19	vs. Tennessee	1	1	0	0.0	0	0	0	0				
11/29		0	0	0	0.0	0	0	0	0				
	at Tennessee	0	0	0	0.0	0	0	0	0				
	vs. Indianapolis	1	1	0	0.0	0	0	0	0				
12/20		1	1	0	0.0	0	0	0	0				
12/27	at New Orleans	0	0	0	0.0	0	0	0	0				
01/03 at Houston Injured reserve													
2015 t	otals:	17	8	9	2.0	1	1	2	3				

2014 GAME-BY-GAME STATISTICS												
DATE	GAME	TKL	S0L0	ASST	SACKS	FF	FR	PD	TFL			
09/07	at Philadelphia	0	0	0	0.0	0	0	0	0			
09/14	at Washington	3	2	1	0.0	0	0	0	1			
09/21	vs. Indianapolis	1	1	0	0.0	0	0	0	0			
09/28	at San Diego	0	0	0	0.0	0	0	0	0			
10/05	vs. Pittsburgh	4	4	0	2.0	1	0	0	1			
10/12	at Tennessee	2	2	0	0.0	0	0	0	0			
10/19	vs. Cleveland	3	3	0	0.0	0	0	0	1			
10/26	vs. Miami	1	0	1	0.0	0	0	1	0			
11/02	at Cincinnati	3	1	2	0.0	0	0	0	0			
11/09	vs. Dallas	1	1	0	0.0	0	0	0	0			
	BYE WEEK											
11/23	at Indianapolis	3	1	2	0.0	0	0	0	0			
11/30	vs. N.Y. Giants	3	1	2	0.0	0	0	0	0			
12/07	vs. Houston	4	3	1	0.0	0	0	0	0			
12/14	at Baltimore	3	0	3	0.0	0	0	0	0			
12/18	vs. Tennessee	5	3	2	1.0	0	0	0	1			
12/28	at Houston	3	1	2	0.0	0	0	0	0_			
2014 t	2014 totals: 39 23 16 3.0 1 0 1 4											

201	2013 GAME-BY-GAME STATISTICS												
DATE	GAME	TKL	SOLO	ASST	SACKS	FF	FR	PD	TFL				
	vs. Kansas City				Inactive								
	at Oakland				Inactive								
09/22	at Seattle				Inactive								
	vs. Indianapolis				Inactive								
	at St. Louis	0	0	0	0.0	0	0	0	0				
	at Denver	0	0	0	0.0	0	0	0	0				
10/20	vs. San Diego	1	1	0	0.0	0	0	0	0				
10/27	vs. San Francisco				Inactive								
	BYE WEEK												
11/10	at Tennesseee				Inactive								
	vs. Arizona				Inactive								
	at Houston				Inactive								
	at Cleveland	0	0	0	0.0	0	0	0	0				
	vs. Houston	1	1	0	0.0	0	0	0	0				
	vs. Buffalo	1	1	0	0.0	0	0	0	0				
	vs. Tennessee	4	3	1	0.5	0	0	0	0				
	at Indianapolis	2	2	0	0.0	0	0	0	0				
2013 1	otals:	9	8	1	0.5	0	0	0	0				





## CHARLES JONES



**POSITION: TIGHT END** 

HT: 6-4 | WT: 255 | DOB: 8-5-1996

**COLLEGE:** TULANE

**HOMETOWN:** NEW ORLEANS, LOUISIANA ACQ: PRACTICE SQUAD (JAX) 2019

**EXP: SECOND YEAR** 



@Money\_JonesII



@CharlesJonesOfficial

### TRANSACTIONS

Signed by Jacksonville as an undrafted rookie on 5/10/19 ... Waived by Jacksonville on 8/31/19 ... Signed by Jacksonville to the practice squad on 9/1/19 ... Promoted to Jacksonville's 53-man roster on 11/18/19

### PRO (GAMES PLAYED/STARTED - 4/0)

· Second-year tight end spent Weeks 1-11 on the team's practice squad before being activated to the 53-man roster on Nov. 18 of his rookie campaign

### 2019 (w/ JAX - 4/0)

Appeared in four games during his rookie campaign and caught one pass for

- 11/24 at TEN: Made his NFL debut on offense and special teams
- 12/29 vs. IND: Saw action at tight end, recording his first career reception for 5 yards


### COLLEGE (AT TULANE, 2014-18)

- Was a four-year letterman for the Green Wave, playing in 40 games with 22
- starts, amassing 51 receptions for 407 yards (8.0 rec. avg.) for eight TDs
  Saw action in 10 games as a senior in 2018, registering 10 receptions for 53
- · Started 10 games for the Green Wave during his junior season in 2017, hauling in 13 receptions for 84 yards and two TDs
- Played in all 12 games with five starts as a sophomore in 2015, catching 17 passes for 131 yards (7.7 rec. avg.) and three TDs ... Tied for second on the team in TD receptions
- Saw action in 12 games with six starts as a true freshman, collecting 21 receptions for 192 yards (9.1 rec. avg.) and three TDs ... Earned honorable mention Freshman All-American recognition from College Sports Madness

- · Attended St. Augustine (New Orleans, La.) High School where he was ranked the No. 55 tight end nationally and listed as the No. 67 recruit in the state by
- Hauled in 37 passes for 602 yards and seven TDs as a senior in 2013
- · Helped lead the Purple Knights to a combined 26-10 overall record with three trips to the state playoffs, a District 10-4A title as a sophomore and a District 9-5A championship as a senior
- · Also lettered twice in basketball
- · Cousin, Jacoby Jones, played in the NFL for the Houston Texans and the Baltimore Ravens

REG	REGULAR SEASON STATISTICS												
YEAR	TEAM	GP/GS	REC	YDS	AVG.	LG	TD						
2019	JAX	4/0	1	5	5.0	5	0						
NFL to	tals: 1 yr.	4/0	1	5	5.0	5	0						

2019 GAME-BY-GAME STATISTICS											
DATE	OPP	REC	YDS	AVG.	LG	TD					
09/08	vs. Kansas City		Pra	ctice squad							
09/15	at Houston		Pra	ctice squad							
09/19	vs. Tennessee		Pra	ctice squad							
09/29	at Denver		Pra	ctice squad							
10/06	at Carolina		Pra	ctice squad							
10/13	vs. New Orleans		Pra	ctice squad							
10/20	at Cincinnati			ctice squad							
10/27	vs. N.Y. Jets		Pra	ctice squad							
11/03	vs. Houston		Pra	ctice squad							
	BYE WEEK										
11/17	at Indianapolis		Pra	ctice squad							
11/24	at Tennessee	0	0	- '	-	0					
12/01	vs. Tampa Bay	0	0	-	-	0					
12/08	vs. L.A. Chargers	0	0	-	-	0					
12/15	at Oakland			Inactive							
12/22	at Atlanta			Inactive							
12/29	vs. Indianapolis	1	5	5.0	5	0					
2019 tot	als:	1	5	5.0	5	0					







## **JOSH JONES**

ACQ: WAIVERS (DALLAS) 2020



**POSITION: SAFETY** 

**EXP:** 4TH YEAR

HT: 6-2 | WT: 220 | DOB: 9-20-1994 **COLLEGE:** NORTH CAROLINA STATE **HOMETOWN:** WALLED LAKE, MICHIGAN

@JoshJones11\_

0

0

0.0

0

0

@JJones27\_

### **TRANSACTIONS**

Originally drafted by Green Bay in the second round (61st overall) in the 2017 NFL Draft ... Waived on 8/25/19 ... Signed by Dallas to the practice squad on 10/2/19 ... Promoted to the 53-man roster on 11/16/19 ... Waived on 12/28/19Claimed off waivers by Jacksonville on 2/3/20

### PRO (GAMES PLAYED/STARTED - 35/12)

- Fourth-year safety who has appeared in 35 games with 12 starts
   Career totals include 119 tackles (93 solo), seven passes defensed, 3.0 sacks and one INT

### 2019 (w/ DAL - 6/0)

Spent Weeks 5-10 on the team's practice squad before promotion to the 53-man active roster ... Played in the following six games, making one solo tackle

### 2018 (w/ G.B. - 13/5)

Appeared in 13 games with five starts, totaling 51 tackles (36 solo), two passes defensed and 1.0 sacks

12/23 at NYJ: Tied his career high with 12 tackles (six solo)

### 2017 (w/ G.B. - 16/7)

Played in all 16 games with seven starts as a rookie and posted 67 tackles (56 solo), five passes defensed and 2.0 sacks

· 9/24 vs. CIN: Made first career start and tallied 12 tackles (11 solo), including 2.0 sacks

### COLLEGE (AT NORTH CAROLINA STATE, 2014-16)

- · Started in 28 of 32 games played in three seasons in Raleigh, N.C. and finished each season in the top five on the team in tackles (No. 5 in 2014, No. 3 in 2015 and No. 1 in 2016)
- · Named Honorable Mention All-Atlantic Coast Conference in 2016

### PERSONAL

- · Attended Walled Lake (Mich.) Western High School, where he lettered two years in football and one year in track and field
- Played safety, running back, wide receiver and cornerback
   As a senior, recorded 95 tackles, five INTs and two fumbles returned for TD while rushing for 668 yards and 19 TDs and totaling 303 receiving yards with four TDs

### REGULAR SEASON STATISTICS

YEAR	TEAM	GP/GS	TKL	S0L0	ASST	SACKS	FF	FR	PD	INT
2017	G.B.	16/7	67	56	11	2.0	0	0	5	1
2018	G.B.	13/5	51	36	15	1.0	0	0	2	0
2019	DAL	6/0	1	1	0	0.0	0	0	0	0
NFL to	tals: 3 vrs.	35/12	119	93	26	3.0	0	0	7	1

### Single Game Career Highs

12/23 at N.Y. Jets

<u>12/30 vs. Detroit</u>

2018 totals:

Tackles: Sacks:

12 (two times, last: 12/23/18 at NYJ) 2.0 (9/24/17 vs. CIN)

Passes defensed: Interceptions: 3 (12/10/17 at CLE) 1 (12/10/17 at CLE)

12

51


36

Additional Statistics: Eight special teams tackles

#### 2018 GAME-BY-GAME STATISTICS DATE OPP SOLO ASST SACKS FF FR PD INT 09/09 vs. Chicago Inactive 09/16 vs. Minnesota Inactive 09/23 at Washington Inactive 09/30 vs. Buffalo U 0.0 n U 10/07 at Detroit 0 N N N N N N 0 O N 0 10/15 vs. San Francisco 0.0 BYF WFFK 10/28 at L.A. Rams 11/04 at New England 0.0 Λ Λ n 11/11 vs. Miami 5 n 0.0 0 0 0 0 11/15 vs. Seattle 0.0 Λ Λ 11/25 at Minnesota 2 2 n 0.0 0 0 0 0 12/02 vs. Arizona 1.0 O n 12/09 vs. Atlanta 0.0 0 0 12/16 at Chicago 0.0 U U

201	2017 GAME-BY-GAME STATISTICS											
DATE	OPP	TKL	SOLO	ASST	SACKS	FF	FR	PD	INT			
09/10	vs. Seattle	0	0	0	0.0	0	0	0	0			
09/17	at Atlanta	3	3	0	0.0	0	0	0	0			
09/24	vs. Cincinnati	12	11	1	2.0	0	0	0	0			
	vs. Chicago	3	2	1	0.0	0	0	0	0			
10/08	at Dallas	3	3	0	0.0	0	0	0	0			
	at Minnesota	2	2	0	0.0	0	0	1	0			
10/22	vs. New Orleans	3	3	0	0.0	0	0	0	0			
	BYE WEEK											
11/06	vs. Detroit	8	5	3	0.0	0	0	0	0			
	at Chicago	4	4	0	0.0	0	0	0	0			
11/19	vs. Baltimore	7	6	1	0.0	0	0	0	0			
	at Pittsburgh	4	4	0	0.0	0	0	0	0			
12/03	vs. Tampa Bay	3	3	0	0.0	0	0	0	0			
12/10	at Cleveland	1	1	0	0.0	0	0	3	1			
12/17	at Carolina	5	3	2	0.0	0	0	0	0			
12/23	vs. Minnesota	6	5	1	0.0	0	0	0	0			
12/31	at Detroit	3	1	2	0.0	0	0	1	<u>0</u>			
2017 t	otals:	67	56	11	2.0	0	0	5	1			





## JOSH LAMBO



**POSITION: KICKER** 

HT: 6-0 | WT: 215 | DOB: 11-19-1990

COLLEGE: TEXAS A&M

**HOMETOWN:** LANSING, MICHIGAN ACQ: ROOKIE FREE AGENT 2017

**EXP: 6TH YEAR** 



@JoshLambo



@JoshLambo4

### **TRANSACTIONS**

Originally signed by San Diego as an undrafted rookie on 5/12/15 ... Waived by San Diego on 9/2/17 ... Signed with Jacksonville on 10/17/17 ... Placed on injured/reserve on 12/28/18 ... Re-signed on 2/13/19

### PRO (GAMES PLAYED/STARTED - 71)

- Sixth-year kicker set, and then tied, a Jaguars record when he made 24 consecutive FGs from Nov. 19, 2017 Nov. 11, 2018 and from Dec. 2, 2018 Nov.
- Owns a franchise-best 94.7 FG percentage (min: 25 attempts) connecting on 71 of 75 attempts, which is the highest by any player in the NFL since 2017 (min. 10 FGA)
- Ranks third in franchise history in made FGs (71) and fourth in PATs (60)
- $\cdot$  Has made all 42 FG attempts in home games since joining the Jagaurs, becoming the only kicker in the NFL since 2017 to connect on 100 percent of their kicks in home games (min. five attempts)
- Set the franchise record for the most FGs in a single season (33) in 2019

### 2019 (w/JAX - 16)

Earned AP Second-Team All-Pro honors after making 19 of 20 PATs and 33 of 34 FGs attempted, including 4 of 4 from 50-plus yards ... His 97.1 FG percentage was the highest in a single season in franchise history and led the NFL among kickers with at least five FG attempts ... Set the franchise record for the most FGs in a single season with 33

- · 9/19 vs. TEN: Converted on FGs from 40 and 48 yards, finishing with eight points ... Posted his first special teams tackle of the season
- 9/29 at DEN: Connected on all four of his FG attempts (25, 40, 34, 33), tying his career high, including a 33-yard game-winning FG as time expired • 12/29 vs. IND: Was 3 of 3 on FG attemps, including two from 50-plus yards,
- connecting on 20-, 53- and 56-yard FGs

### 2018 (w/ JAX - 13)

Played in 13 games on the season, connecting on 19 of 21 FGs

• 10/28 vs. PHI: Converted on FGs of 24, 33, 51 and a career-long 57 yards, marking the first time in his career converting two 50-plus yard FGs in the same game ... Extended streak to 23 consecutive FGs made, topping previous record of 20 set by Ks Josh Scobee and Mike Hollis

### 2017 (w/ JAX - 10)

Signed with the team prior to its Week 6 game at IND ... Finished the season 19 of 20 on FGs (95 percent), including 12 of 12 at TIAA Bank Field

• 11/12 vs. LAC: Converted a 34-yard FG with 3 seconds remaining in the fourth quarter to send the game to OT, before converting a game-winning 30yard FG in the extra session

Led the NFL with 67 touchbacks on kickoffs, and made 26 of his final 32 field goal attempts ... After two seasons with the team, ranked sixth in franchise annals with 52 career made FGs

### 2015 (w/S.D. - 16)

Led rookies with 106 points, making 26 of 32 FGs (81.3 percent) and 28 of 32 PATs (87.5 percent)

### COLLEGE (AT TEXAS A&M, 2012-14)

- · Converted 84 percent of FG tries (21 of 25) to become the most accurate kicker in school history
- · Earned Second-Team All-SEC honors by the Associated Press in 2014
- · As a senior, connected on 97 percent on all of his kicks, going 12 of 14 on FGs and 53 of 53 on PATs

### PERSONAL

- Originally attended Middleton (Wis.) High School, before attending Edison Academic Center in Brandeton, Fla. to focus on soccer
- · Teamed up with Daily's Place for a weekly online concert series, Session 904. which was dedicated to supporting and showcasing up-and-coming musicians during COVID-19
- · Partnered with the rescue organization, Fur Sisters, and paid half of the adoption fees and covered six months of dog food to encourage people to adopt dogs during COVID-19 pandemic despite uncertain financial situations
- Has built a lasting relationship with the North Florida School of Special

Education in Jacksonville by visiting classrooms, taking teachers on shopping sprees and holding drives for school supplies that directly benefit the school
• At age 14, Lambo was one of the United States' top young goalkeeping

prospects and was invited to train with the U.S. National Team
• At age 15, joined Everton FC of Europe's Premiere League as a trialist where he trained alongside former U.S. starp Tim Howard

• In 2008, was the No. 8 overall pick in Major League Soccer's draft by FC Dallas

REG	REGULAR SEASON STATISTICS												
YEAR	TEAM	GP	PAT	ATT	FG	FGA	PCT	LG	PTS				
2015	S.D.	16	28	32	26	32	81.3	54	106				
2016	S.D.	16	42	46	26	32	81.3	47	120				
2017	JAX	10	22	24	19	20	95.0	56	79				
2018	JAX	13	19	20	19	21	90.5	57	76				
2019	JAX	16	19	20	33	34	97.1	56	118				
NFL to	tals: 5 yrs.	71	130	142	123	139	88.5	57	499				

### Single Game Career Highs

PATs made:

6 (12/17/17 vs. HOU)

6 (12/17/17 vs. HOU)

Field goals made:

4 (five times; last: 10/20/19 at CIN)

Field goal attempts:

PATs attempts:

4 (five times; last: 10/20/19 at CIN)

Longest field goal:

57 (10/28/18 vs. PHI)

15 (10/23/16 at ATL)

POS1	POSTSEASON STATISTICS										
YEAR	TEAM	GP	PAT	ATT	FG	FGA	PCT	LG	PTS		
2017	JAX	3	9	9	4	4	100.0	54	21		
NFL tot	als: 5 yrs.	3	9	9	4	4	100.0	54	21		

201	9 GAME-BY-GA	ME S	TATIS	TICS				
DATE	0PP	PAT	ATT	FG	FGA	PCT	LG	PTS
09/08	vs. Kansas City	2	2	2	2	100.0	37	8
09/15	at Houston	0	0	2	2	100.0	40	6
09/19	vs. Tennessee	2	2	2	2	100.0	48	8
09/29	at Denver	2	2	4	4	100.0	40	14
10/06	at Carolina	3	3	2	2	100.0	38	9
10/13	vs. New Orleans	0	0	2	2	100.0	32	6
10/20	at Cincinnati	1	1	4	4	100.0	37	13
10/27	vs. N.Y. Jets	2	3	3	3	100.0	43	11
11/03	vs. Houston	0	0	1	1	100.0	30	3
	BYE WEEK							
11/17	at Indianapolis	1	1	0	1	0.0	0	1
11/24	at Tennessee	0	0	2	2	100.0	50	6
12/01	vs. Tampa Bay	0	0	1	1	100.0	53	3
12/08	vs. L.A. Chargers	1	1	1	1	100.0	26	4
12/15	at Oakland	2	2	2	2	100.0	43	8
12/22	at Atlanta	0	0	2	2	100.0	40	6
12/29	vs. Indianapolis	3	3	3	3	100.0	56	12
2019 t	otals:	19	20	33	34	97.1	56	118



201	8 GAME-BY-G	AME	STAT	ISTI	CS				
DATE	0PP	GP	PAT	ATT	FG	FGA	PCT	LG	PTS
09/09	at N.Y. Giants	1	2	2	2	2	100.0	39	8
	vs. New England	1	4	4	1	1	100.0	28	7
	vs. Tennessee	1	0	0	2	2	100.0	46	6
	vs. N.Y. Jets	1	2	2	3	3	100.0	54	11
	at Kansas City	1	2	2	0	0	-	-	2
10/14	at Dallas	1	1	1	0	0	-	-	1
10/21	vs. Houston	1	1	1	0	0	-	-	1
10/28	vs. Philadelphia	1	0	0	4	4	-	-	1
	BYE WEEK								
11/11		1	2	3	2	3	66.7	55	8
	vs. Pittsburgh	1	1	1	3	3	100.0	48	10
	at Buffalo	1	3	3	0	1	-	-	3
	vs. Indianapolis	1	0	0	2	2	100.0	37	6
	at Tennessee	1	1	1	0	0	-	-	1
	vs. Washington					Inactive			
	at Miami					Inactive			
	at Houston					ured res	serve		
2018 t	2018 totals: 13 19 20 19 21 90.5 57 76								

201	7 GAME-BY-GA	AME	STAT	ISTI	CS				
DATE	OPP	GP	PAT	ATT	FG	FGA	PCT	LG	PTS
09/10	at Houston								
09/17	vs. Tennessee								
09/24									
10/01									
	at Pittsburgh								
	vs. LA Rams								
10/22	at Indianapolis	1	3	3	2	2	100.0	42	9
	BYE WEEK								
11/05		1	2	2	3	3	100.0	56	11
11/12	vs. LA Chargers	1	0	1	2	2	100.0	34	6
11/19		1	1	1	2	3	66.7	39	7
	at Arizona	1	3	3	1	1	100.0	43	6
	vs. Indianapolis	1	1	1	3	3	100.0	39	10
	vs. Seattle	1	3	3	3	3	100.0	51	12
12/17		1	6	6	1	1	100.0	38	9
	at San Francisco	1	2	3	1	1	100.0	46	5
	at Tennessee	1	1	11	11	11	100.0	41	4
2017 t	otals:	10	22	24	19	20	95.0	56	79
04/05	D "						400.0		,
	vs. Buffalo	1	1	1	1	1	100.0	44	4
	at Pittsburgh	1	6	6	1	1	100.0	45	9
	at New England	1_	2	2	2	2	100.0	54	8
Postse	Postseason totals: 3 9 9 4 4 100.0 54 21								

201	6 GAME-BY-G	AME	STAT		CS				
DATE	OPP	GP	PAT	ATT	FG	FGA	PCT	LG	PTS
09/11	at Kansas City	1	3	3	2	3	66.7	29	9
09/18	vs. Jacksonville	1	5	5	1	1	100.0	25	8
09/25	at Indianapolis	1	1	2	3	3	100.0	42	10
10/02	vs. New Orleans	1	4	4	2	2	100.0	47	10
10/09	at Oakland	1	4	4	1	1	100.0	36	7
10/13	vs. Denver	1	1	1	4	4	100.0	37	13
10/23	at Atlanta	1	3	3	4	4	100.0	42	15
10/30	at Denver	1	1	2	0	1	0.0	-	1
11/06	vs. Tennessee	1	4	5	3	3	100.0	36	13
11/13	vs. Miami	1	3	3	1	1	100.0	45	6
	BYE WEEK								
11/27	at Houston	1	3	3	0	1	0.0		3
12/04	vs. Tampa Bay	1	3	3	0	1	0.0		3
12/11	at Carolina	1	1	1	1	1	100.0	32	4
12/18	vs. Oakland	1	1	2	1	1	100.0	35	4
12/24	at Cleveland	1	2	2	1	3	33.3	43	5
01/01	vs. Kansas City	1	3	3	2	2	100.0	35	9
2016 t	2016 totals: 16 42 46 26 32 81.3 47 120								

201	5 GAME-BY-G	AME	STAT	ISTI	CS				
DATE	OPP	GP	PAT	ATT	FG	FGA	PCT	LG	PTS
09/13	vs. Detroit	1	3	4	2	2	100.0	32	9
09/20	at Cincinnati	1	1	1	2	3	66.7	40	7
09/27	at Minnesota	1	2	2	0	0	-	-	2
	vs. Cleveland	1	3	3	3	3	100.0	46	12
10/12		1	2	2	2	3	66.7	43	8
	at Green Bay	1	2	2	2	2	100.0	36	8
	vs. Oakland	1	1	1	2	2	100.0	44	7
	at Baltimore	1	2	3	2	2	100.0	49	8
11/09		1	1	2	2	2	100.0	31	7
	BYE WEEK								
	vs. Kansas City	1	0	0	1	1	100.0	52	3
	at Jacksonville	1	7	7	1	1	100.0	28	10
12/06		1	0	0	1	2	50.0	51	3
	at Kansas City	1	0	0	1	2	50.0	30	3
12/20	vs. Miami	1	3	4	1	2	50.0	28	6
12/24	at Oakland	1	2	2	2	3	66.7	47	8
01/03	at Denver	1	2	2	2	2	100.0	50	8
2015 t	015 totals: 16 28 32 26 32 81.3 54 106								

### LAMBO-MATIC

K Josh Lambo connected on a franchise-record 33 FGs in 2019, the second-most made FGs in the NFL. His 97.1 percent FG rate led the NFL among kickers with at least 15 FG attempts in 2019. Since signing with the Jaguars in 2017, he has made 71 of 75 attempts (94.7 pct.), the highest percentage in the NFL during that span (min. 15 attempts).

### FIELD GOALS MADE, SINGLE SEASON, JAGUARS HISTORY

RK.	PLAYER (YEAR)	FGM	FGA	FG%
1.	K Josh Lambo (2019)	33	34	97.1
2.	K Mike Hollis (1997)	31	36	86.1
	K Mike Hollis (1999)	31	38	81.6
4.	K Mike Hollis (1996)	30	36	83.3
5.	K Jason Myers (2016)	27	34	79.4

### FIELD GOAL PERCENTAGE, NFL, 2019 (MIN: 15 ATTEMPTS)

RK.	PLAYER (TEAM)	FGM	FGA	FG%
1.	K Josh Lambo (JAX)	33	34	97.1
2.	K Justin Tucker (BAL)	28	29	96.6
3.	K Chris Boswell (PIT)	29	31	93.5
4.	K Dan Bailey (MIN)	27	29	93.1
5.	K Mason Crosby (G.B.)	22	24	91.7

### FIELD GOAL PERCENTAGE, NFL, 2017-2019 (MIN. 15 ATTEMPTS)

RK.	PLAYER (TEAM)	FGM	FGA	FG%
1.	K Josh Lambo (JAX)	71	75	94.7
2.	K Graham Gano (CAR)	43	46	93.5
3.	K Justin Tucker (BAL)	97	105	92.4
4.	K Harrison Butker (K.C.)	96	107	89.7
5.	K Robbie Gould (S.F.)	95	106	89.6





## **BRANDON LINDER**



**POSITION: OFFENSIVE LINEMAN** HT: 6-6 | WT: 315 | DOB: 1-25-1992

**COLLEGE:** MIAMI (FLA.)

**HOMETOWN: SOUTHWEST RANCHES, FLORIDA** ACQ: THIRD ROUND (93RD) OF 2014 DRAFT

**EXP:** 7TH YEAR



@BrandonLinder65



@BrandonLinder65

### TRANSACTIONS

Originally drafted by Jacksonville in the third round (93rd overall) of the 2014 draft ... Placed on reserve/injured list on 10/5/15 ... Re-signed on 7/26/17... Placed on reserve/injured on 11/13/18

### PRO (GAMES PLAYED/STARTED - 70/70. 3/3)

- · Became 24th offensive lineman drafted by the Jaguars in franchise history
- · First player from the University of Miami ever drafted by the Jaguars
- · Switched from right guart to center prior to the 2016 season
- · Was named an offensive team captain for the 2019 season for the third time

### <u> 2019 (w/ JAX - 16/16)</u>

Started all 16 games in which he appeared at center ... Part of an offensive line that helped RB **Leonard Fournette** gain 1,674 yards from scrimmage Fournette became the only Jaguars player since 2011 to post at least 1,500 scrimmage yards in a single season

- · 9/29 at DEN: Started and helped RB Leonard Fournette's rush for a careerhigh 225 yards and an average of 7.1 yards per carry ... The team finished with 269 total net rushing yards, the second-most in franchise history • 10/6 at CAR: Started and blocked for RB Leonard Fournette who eclipsed
- the 100-yard mark in back-to-back games
- · 10/20 at CIN: Started at center, paving the way for RB Leonard Fournette's 131 yards rushing

### 2018 (w/ JAX - 9/9)

Selected as an offensive captain by his teammates for the 2018 season · 9/9 at NYG: Started at center and helped the team rush for 137 yards

### 2017 (w/ JAX - 13/13, 3/3)

Selected as an offensive captain by his teammates for the 2017 season ... Part of an offensive line that helped the team lead the league in rushing for the first time in franchise history and allowed a franchise-low 24 sacks

- · 9/10 at HOU: Started at center and helped pave the way for the team to rush for 155 yards ... Did not allow a sack
- · 9/24 vs. BAL: Started at center and helped the team rush for 166 yards and did not allow a sack
- 10/1 at NYJ: Started at center and helped the team rush for 175 yards
- 11/5 vs. CIN: Started at right guard in place of injured A.J. Cann and helped the team rush for 149 yards ... Part of a unit that allowed zero sacks for the third time on the season
- 11/19 at CLE: Started at center and helped the team rush for 139 yards
- 12/10 vs. SEA: Started at center and helped the team rush for 156 yards and did not allow a sack
- 12/17 vs. HOU: Started at center and helped the team rush for 138 yards
- 1/14 at PIT: Started at center and helped the team rush for 164 yards and did not allow a sack

### <u> 2016 (w/ JAX - 14/14)</u>

Part of an offensive line that allowed its fewest sacks since 2007 (34)

- · 9/11 vs. G.B.: Made his first career start at center in team's season opener
- 10/2 vs. IND: Started at center, helping the team rush for 136 yards • 11/6 at K.C.: Started and helped the team rush for a season-high 205 yards
- 11/20 at DET: Started at center and was part of an offensive line that did not
- · 12/4 vs. DEN: Started at center and helped the team rush for 154 yards

### 2015 (w/ JAX - 3/3)

Placed on season-ending injured reserve because of surgery to repair a labral tear in his left shoulder after injury suffered in Week 3

- · 9/13 vs. CAR: Started at right guard to kick off his second season
- · 9/20 vs. MIA: Helped the team rush for 123 yards and did not allow a

2014 (w/ JAX - 15/15)
Started 15 games at right guard as a rookie ... Part of an offensive line that helped club finish sixth in the NFL in average per rush (4.5)

- · 9/7 at PHI: Started at right guard in his NFL debut, one of three Jaguars rookies to start on opening day (WR Marqise Lee, WR Allen Hurns)
- 10/19 vs. CLE: Helped pave the way for an offense that rushed for a season-high 185 yards
- 10/26 vs. MIA: Helped paved the way for the club to rush for 176 yards, which was the first time since 2010 the team eclipsed 150-plus rushing


yards in back-to-back games

12/28 at HOU: Started at right guard and was part of an offensive line that produced 121 yards on 14 carries (8.6 avg.)

### COLLEGE (AT MIAMI (FLA.), 2010-13)

- Four-year starter and started 42 games (37 at right guard, two at left tackle, 3 at center)
- Finished career with 35 TD-resulting blocks and 275 key blocks/knockdowns
   As a senior, named team's Most Valuable Player after leading team with 90 percent grade for blocking consistency, 11 TD-resulting blocks and 84 knockdowns
- · Majored in health education

- Attended St. Thomas Aquinas High School in Ft. Lauderdale, Fla.
  Named U.S. Army All-American and was rated the third-best center in the country by Rivals.com
- Helped team compile a 28-1 record during his final two seasons and captured the Class 5A state title as a junior
- · Has built a lasting relationship with the Ronald McDonald House Charities of Jacksonville, including sponsoring the annual family holiday party
- · An avid outdoorsman who enjoys hunting and fishing with his fiancé, Lauren.







## **AARON LYNCH**



10

**POSITION: DEFENSIVE END/LINEBACKER** 

HT: 6-6 | WT: 270 | DOB: 3-8-1993

**COLLEGE: SOUTH FLORIDA** 

**HOMETOWN:** CAPE CORAL, FLORIDA

ACQ: FREE AGENT 2020

**EXP:** 7TH YEAR

### **TRANSACTIONS**

Originally drafted by San Francisco in the firth round (150th overall) in the 2014 draft ... Signed by Chicago as an unrestricted free agent on 3/15/18 ... Re-signed by Chicago as an unrestricted free agent on 4/1/19 ... Signed by Jacksonville as a free agent on 5/4/20

### PRO (GAMES PLAYED/STARTED – 73/22)

- · Has appeared in 73 contests with 22 starts for San Francisco (2014-17) and Chicago (2018-19)
- · Career totals include 105 tackles (81 solo), 20.0 sacks and 10 passes defensed

### 2019 (w/ CHI - 16/0)

Appeared in all 16 games, recording six tackles, 2.0 sacks and two passes defensed

2018 (w/ CHI - 13/3)
Played in 13 games, starting three, and recorded 16 tackles, 3.0 sacks, one pass defensed and one INT

9/30 vs. T.B.: Posted three tackles, 1.0 sack and one INT

Saw action in seven games and posted nine tackles, including 1.0 sack, and one fumble recovery

#### 2016 (w/ S.F. - 7/3)

Started three of seven total games played and picked up 13 tackles and 1.5

### 2015 (w/S.F. - 14/13)

Played in 14 games (13 starts) and set career highs with 38 tackles and 6.5

• 10/4 vs. G.B.: Registered his first multi-sack game of his career by taking down Packers QB Aaron Rodgers twice

### 2014 (w/ S.F. - 16/3)

Played in all 16 games with three starts and registered 23 tackles and 6.0 sacks and four passes defensed ... His 6.0 sacks ranked third in the NFL among rookies (Rams DT **Aaron Donald**, 8.0; Colts LB **Jonathan Newsome**, 6.5) ... Added one blocked punt

· 10/19 at DEN: Registered his first career sack when he dropped Broncos QB **Peyton Manning** 

### COLLEGE (SOUTH FLORIDA & NOTRE DAME)

- · Played in 24 games (16 starts) and totaled 63 tackles, 19.5 tackles for loss, 11.5 sacks and three passes defensed during collegiate career
- After transfering and redshirting at South Florida in 2012, earned First-Team All-AAC honors after playing in 12 games and recording 30 tackles, 12 tackles for loss and a team-leading 6.0 sacks in 2013
- · As a true freshman for the Fighting Irish, earned Freshman First-Team All-America honors by the Football Writers Association of America after playing in 12 games and totaling 33 tackles, 5.5 sacks and two passes defensed

### PERSONAL

· Attended Island Coast (Florida) High School where he was selected to firstteam all-state, Florida Times-Union Super 75 squad, Florida Athletic Coaches Association Division 16 team and Fort Myers News-Press All-Area

KŁU	REGULAR SEASUN STATISTICS										
YEAR	TEAM	GP/GS	TKL	SOLO	ASST	SACKS	FF	FR	PD	TFL	
2014	S.F.	16/3	23	17	6	6.0	0	0	4	9	
2015	S.F.	14/13	38	30	8	6.5	0	0	3	13	
2016	S.F.	7/3	13	12	1	1.5	0	0	0	4	
2017	S.F.	7/0	9	5	4	1.0	0	1	0	2	
2018	CHI	13/3	16	13	3	3.0	0	0	1	4	

24

20.0

0

### NFL totals: 6 yrs. 73/22 Single Game Career Highs

Tackles for loss: Tackles: 6 (11/9/14 at N.O.) 4 (10/4/15 vs. G.B.)

105 81

Sacks: Fumble recoveries: 2.0 (two times; last: 10/22/15 vs. SEA) 1 (12/10/17 at HOU)

Additional Statistics: One INT (9/30/18 vs. T.B.)

2017 CAME-RV-CAME STATISTICS

201	<u>5 game-by-gam</u>	E ST	AIBH	CS					
DATE	OPP	TKL	S0L0	ASST	SACKS	FF	FR	PD	TFL
09/14	vs. Minnesota	3	3	0	1.0	0	0	1	2
09/20	at Pittsburgh	1	1	0	0.0	0	0	0	0
09/27	at Arizona	4	3	1	0.0	0	0	0	1
	vs. Green Bay	4	4	0	2.0	0	0	0	4
10/11	at N.Y. Giants	1	1	0	0.0	0	0	0	1
10/18	vs. Baltimore	5	5	0	0.0	0	0	1	0
10/22	vs. Seattle	5	5	0	2.0	0	0	0	2
11/01	at St. Louis	1	0	1	0.0	0	0	0	0
11/08	vs. Atlanta	3	2	1	9.0	0	0	0	1
	BYE WEEK								
11/22	at Seattle	3	1	2	0.0	0	0	1	1
11/29	vs. Arizona	3	2	1	0.0	0	0	1	1
12/06	at Chicago	3	3	0	0.0	0	0	0	0
12/13	at Cleveland	0	0	0	0.0	0	0	0	0
12/20	vs. Cincinnati	0	0	0	0.0	0	0	0	0
12/27	at Detroit	1	0	1	0.0	0	0	0	0
01/03	vs. St. Louis	2	1	1	0.0	0	0	0	0
2015 t	otals:	38	30	8	6.5	0	0	3	13

ZUI	4 DAML DI DA	ML 914	шош	M					
DATE	OPP	TKL	S0L0	ASST	SACKS	FF	FR	PD	TFL
09/07	at Dallas	0	0	0	0.0	0	0	1	0
09/14	Chicago	1	1	0	0.0	0	0	0	1
09/21	at Arizona	0	0	0	0.0	0	0	0	0
09/28	Philadelphia	1	1	0	0.0	0	0	0	1
10/05		1	0	1	0.0	0	0	1	0
10/13	at St. Louis	0	0	0	0.0	0	0	0	0
10/19	at Denver	1	1	0	1.0	0	0	0	1
	BYE WEEK								
11/02	St. Louis	1	1	0	1.0	0	0	1	1
	at New Orleans	6	2	4	0.0	0	0	1	0
11/16	at N.Y. Giants	2	2	0	1.0	0	0	0	2
11/23	Washington	2	2	0	1.0	0	0	0	1
11/27	Seattle	5	5	0	1.0	0	0	0	1
12/07	at Oakland	0	0	0	0.0	0	0	0	0
12/14	at Seattle	1	0	1	0.0	0	0	0	0
12/20	San Diego	0	0	0	0.0	0	0	0	0
12/28	Arizona	2	2	0	1.0	0	0	0	1
2014 t	otals:	23	17	6	6.0	0	0	4	9





### CASSIUS MARSH SR.



**POSITION: DEFENSIVE END/LINEBACKER** 

HT: 6-4 | WT: 254 | DOB: 7-7-92

**COLLEGE:** UCLA

**HOMETOWN:** MISSION HILLS. CALIF. **ACQ:** UNRESTRICTED FREE AGENT 2020

**EXP: 7TH YEAR** 



@KingCash\_7191



@CassiusMarsh

### **TRANSACTIONS**

Originally drafted by Seattle in the fourth round of the 2014 NFL Draft (108th overall)... Traded to New England on 9/2/17 ... Signed by San Francisco on 11/22/17 ... Signed by Seattle on 4/4/19 ... Signed by Arizona on 4/4/19 ... Signed by Jacksonville on 4/6/20

### PRO (GAMES PLAYED/STARTED - 84/8, 4/0)

· Career stats include 139 tackles (98 solo), 25 tackles for loss, 14.0 sacks and four forced fumbles

### 2019 (w/ ARI - 16/3)

- Played in all 16 games (three starts) and registered 36 tackles and 2.5 sacks
  - 11/10 at T.B.: Recorded two tackles, including a season-high 1.5 sacks
  - 12/22 at SEA.: Recorded three tackles, including 1.0 sack in a 27-13 victory

### 2018 (w/ S.F. - 16/3)

Played in all 16 games and registered career highs in tackles (37), sacks (5.5) and tackles for loss (7)

- 10/9 vs. OAK: Registered four tackles, including a career-high 2.5 sacks
- 12/23 vs. CHI: Recorded three tackles, including 2.0 sacks, which marked his second multi-sack game of the year

### 2017 (w/ S.F. - 6/0)

Played in six games for San Francisco and registered six tackles, 2.0 sacks and a career-best two forced fumbles

12/3: Registered 1.0 sack and one forced fumble in a 15-14 victory

Played in nine games with New England prior to being traded and recorded 16 tackles (14 solo), 1.0 sack and one forced fumble

### 2016 (w/ SEA - 16/1)

Played in all 16 games and registered 17 tackles (11 solo), 3.0 sacks and one forced fumble

· 9/11 vs. MIA: Recorded a strip-sack in the fourth quarter to clinch a victory

2015 (w/ SEA - 16/0, 2/0)
Played in all 16 games and recorded 18 tackles from scrimmage and nine special teams tackles

2014 (w/ SEA - 5/0)
Played in five games and recorded five tackles

### COLLEGE (AT UCLA, 2010-13)

- · Appeared in 50 games (38 starts) at UCLA (2010-13) where he registered 155 tackles, 25.5 TFLs, 16.0 sacks, five fumble recoveries and two forced fumbles
- · Saw action in 13 games (12 starts) as a senior in 2013 and finished with a career-high 60 tackles to go along with 10 tackles for loss, 6.0 sacks, one pass defensed and one fumble recovery
- · Started all 14 games in 2012 when he posted 50 tackles, including 10 tackles for loss and 8.0 sacks
- · Saw action in 12 games (eight starts) as a sophomore and registered 15 tackles and 2.0 sacks
- · Appeared in 11 games (four starts) as a freshman in 2010 and finished with 23 tackles

### PERSONAL

- · Attended Oaks Christian (Westlake Village, Calif.) High and earned first-team all-state honors in 2008 and earned all conference after finishing with 55 tackles (33 solo), 16.0 sacks and two forced fumbles
- · Father, Curtis Marsh Sr. was drafted by the Jaguars and played three seasons in the NFL
- · Half-brother, Curtis Marsh, played three seasons in the NFL
- Went to Prague in the 2019 offseason for "Magic Fest," a professional tour of trading cards
- · Used to do taekwondo when he was young; stopped because he had a temper and was a trouble maker; inspired a celebratory round-house kick on the field
- · Has one son, Cassius Marsh Jr.

#### **REGULAR SEASON STATISTICS TEAM** SOLO ASST SACKS FF FR PD TFL 2015 SEA 16/0 18 0.0 n n 2016 SEA 16/1 9/1 2017 N.E. 1.0 16 2017 S.F. 6/0 10 2.0 2018 S.F. 16/3 37 26 5.5 n 2019 ARI 16/3 84/8 NFL totals: 6 yrs.

#### Single Game Career Highs

Tackles:

6 (12/30/18 at LAR)

Forced fumbles:

1 (four times; last: 12/3/17 at CHI)

OO10 DAME BY DAME OTATIOTICS

2010 CAME DV. CAME STATISTICS

Tackles for loss:

2 (three times; last: 9/29/19 vs. SEA)

Fumble recoveries:

1 (9/16/18 vs. DET)

Sacks:

2.5 (11/1/18 vs. Oak)

POS	TSEASON	CAREER	STA	TISTI	CS					
YEAR	TEAM	GP/GS	TKL	S0L0	ASST	SACKS	FF	FR	PD	TFL
2015	SEA	2/0	1	0	1	0.0	0	0	0	0
2016	SEA	2/0	0	0	0	0.0	0	0	0	0
NFL tot	tals: 6 vrs.	4/0	1	0	0	0.0	0	0	0	0

20	ZU19 GAME-RA-GAME STATISTICS									
DATE	OPP	TKL	S0L0	ASST	SACKS	FF	FR	PD	TFL	
09/08	vs. Detroit	1	0	1	0.0	0	0	0	0	
09/15	at Baltimore	2	2	0	1.0	0	0	0	1	
09/22	vs. Carolina	3	2	1	0.0	0	0	0	0	
09/29	vs. Seattle	3	3	0	0.0	0	0	0	2	
	at Cincinnati	2	1	1	0.0	0	0	0	0	
10/13	vs. Atlanta	1	1	0	0.0	0	0	0	0	
10/20	at New York Giants	1	1	0	0.0	0	0	0	1	
10/27	at New Orleans	1	1	0	0.0	0	0	0	1	
10/31	vs. San Francisco	1	1	0	0.0	0	0	0	0	
11/10	at Tampa Bay	1	1	0	0.0	0	0	0	0	
11/17	at San Francisco	4	2	2	0.0	0	0	0	0	
	BYE WEEK									
12/01	vs. L.A. Rams	5	5	0	0.0	0	0	0	1	
	vs. Pittsburgh	1	0	1	0.0	0	0	0	0	
12/15	vs. Cleveland	2	1	1	0.0	0	0	0	0	
12/22	at Seattle	3	2	1	1.0	0	0	0	0	
<u>12/29</u>	at L.A. Rams	5	2	3	0.5	0	0	0	1_	
2019 t	otals:	36	25	11	2.5	0	0	0	7	

THE DAME RI-DAME STATISTICS										
DATE OPP		TKL	S0L0	ASST	SACKS	FF	FR	PD	TFL	
09/09 at Minn		2	2	0	0.0	0	0	0	0	
09/16 vs. Deti		1	0	1	0.0	0	1	0	0	
09/23 at Kans	as City	2	1	1	0.0	0	0	0	0	
09/30 at LAC		1	1	0	0.0	0	0	0	0	
10/07 vs. Ariz		4	3	1	1.0	0	0	0	1	
10/15 at Gree		1	0	1	0.0	0	0	0	0	
10/21 vs. L.A.		1	1	0	0.0	0	0	0	1	
10/28 at Arizo		3	2	1	0.0	0	0	0	2	
11/01 vs. 0ak		4	3	1	2.5	0	0	0	2	
11/12 vs. Nev	V York Giants	1	1	0	0.0	0	0	0	0	
BYE WEEK										
11/25 at Tamp		3	3	0	0.0	0	0	0	0	
12/02 at Seat		2	0	2	0.0	0	0	0	0	
12/09 vs. Den		2	2	0	0.0	0	0	0	0	
12/16 vs. Sea		1	1	0	0.0	0	0	0	0	
12/23 vs. Chic		3	2	1	2.0	0	0	0	1	
12/30 at Seat	tle	6	4	2	0.0	0	0	0	0_	
2018 totals:		37	26	11	5.5	n	1	n	7	



2017 GAME-BY-GA	ME ST	ATIST	ICS					
DATE OPP	TKL	SOLO	ASST	SACKS	FF	FR	PD	TFL
09/07 vs. Kansas City	3	2	1	0.0	0	0	0	0
09/17 at New Orleans	0	0	0	0.0	0	0	0	0
09/24 vs. Houston	4	4	0	1.0	1	0	0	0
10/01 vs. Carolina	4	3	1	0.0	0	0	0	0
10/05 at Tampa Bay	1	1	0	0.0	0	0	0	0
10/15 at New York Jets	2	2	0	0.0	0	0	0	0
BYE WEEK								
10/29 vs. LAC	2	2	0	0.0	0	0	0	1
W/S.F.								
11/26 vs. Seattle	2	2	0	0.0	0	0	0	0
12/03 at Chicago	1	1	0	1.0	1	0	0	0
12/10 at Houston	2	1	1	0.0	0	0	0	0
12/17 vs. Tennessee	1	1	0	0.0	0	0	0	0
12/24 vs. Jacksonville	1	1	0	0.0	0	0	0	0
12/31 at L.A. Rams	3	3	0	1.0	_1_	0	0	0
2017 totals:	26	23	3	3.0	3	0	0	1

201	6 GAME-BY-GAI	ME ST	atisti	ICS					
DATE	OPP	TKL	SOLO	ASST	SACKS	FF	FR	PD	TFL
09/11	vs. Miami	1	1	0	1.0	1	0	0	0
09/18		0	0	0	0.0	0	0	0	0
09/25		1	0	1	0.0	0	0	0	0
	at New York Jets	1	1	0	0.0	0	0	0	0
BYE W									
	vs. Atlanta	2	1	1	1.0	0	0	0	1
10/23		1	1	0	0.0	0	0	0	0
	vs. Seattle	1	0	1	0.0	0	0	0	0
	at New Orleans	0	0	0	0.0	0.0	0	0	0
	vs. Buffalo	0	0	0	0.0	0.0	0	0	0
	at New England	1	1	0	0.0	0	0	0	1
	vs. Philadelphia	1	1	0	0.0	0	0	0	1
	at Tampa Bay	4	3	1	0.0	0	0	0	1
	vs. Carolina	0	0	0	0.0	0	1	0	0
12/11		1	0	1	0.0	0	0	0	0
	vs. L.A. Rams	2	1	1	1.0	0	0	0	1
	vs. Arizona	0	0	0	0.0	0	0	0	0
01/1	at L.A. Rams	2	1	1	0.0	0	0	0	0_
2016 t		15	7	8	1.5	0	1	0	0
	vs. Detroit	0	0	0.0	0.0	0	0	0	0
01/14	at Atlanta	0	0	0.0	0.0	0	0	0	0_
Postse	ason totals:	0	0	0.0	0.0	0	0	0	0

201	5 GAME-BY-GA	ME ST	ATIST	ics					
DATE	0PP	TKL	SOLO	ASST	SACKS	FF	FR	PD	TFL
09/13	at St. Louis	2	1	1	0.0	0	0	0	1
09/20	at Green Bay	0	0	0	0.0	0	0	0	0
09/27	vs. Chicago	1	0	1	0.0	0	0	0	0
10/05	vs. Detroit	1	1	0	0.0	0	0	0	0
10/11	at Cincinnati	3	2	1	0.0	0	0	0	1
10/18	vs. Carolina	1	1	0	0.0	0	0	0	0
10/22	at San Francisco	0	0	0	0.0	0	0	0	0
11/01	at Dallas	1	0	1	0.0	0	0	0	0
	BYE WEEK	1	1	0	1.0	0	0	0	1
11/15	vs. Arizona	0	0	0	0.0	0	0	0	0
11/22		1	1	0	1.0	0	0	0	1
	vs. Pittsburgh	0	0	0	0.0	0	0	0	0
	at Minnesota	1	0	1	0.0	0	0	0	0
12/13	at Baltimore	1	1	0	0.0	0	0	0	1
12/20		0	0	0	0.0	0	0	0	0
12/27	vs. St. Louis	0	0	0	0.0	0	0	0	0
01/03	at Arizona	0	0	0	0.0	0	0	0	0_
2015 t	otals:	19	12	7	0.0	0	0	0	5
	at Minnesota	0	0	0	0.0	0	0	0	0
01/17	at Carolina	1	0	1	0.0	0	0	0	0
Postse	ason totals:	1	0	1	0.0	0.0	0	0	
n									



Marsh's father, Curtis Sr., played for the Jaguars' inaugural team in 1995 after being selected in the seventh round of the 1995 NFL Draft.





## LERENTEE MCCRAY



**POSITION: DEFENSIVE END** 

HT: 6-3 | WT: 249 | DOB: 8-26-1990

COLLEGE: FLORIDA

**HOMETOWN:** OCALA, FLORIDA

ACQ: UNRESTRICTED FREE AGENT (BUF) 2017

**EXP: 7TH YEAR** 



@Liiive\_55



@Liiive 55

### **TRANSACTIONS**

Originally signed with Denver as an undrafted rookie on 4/27/13 ... Signed with Green Bay as an unrestricted free agent on 4/18/16 ... Traded by Green Bay to Buffalo for a 2018 draft pick on 8/30/16 ... Signed by Jacksonville as an unrestricted free agent on 3/10/17 ... Placed on reserve/injured by Jacksonville on 10/29/19

### PRO (GAMES PLAYED/STARTED - 72/0, 7/0)

- · Career totals include 38 tackles (20 solo), 4.0 sacks and two forced fumbles in six years with stops in Denver, Green Bay, Buffalo and Jacksonville
- · Captured a Super Bowl championship in 2015 with Denver

### 2019 (w/ JAX - 9/0)

Saw action in nine games and compiled four tackles (three solo) prior to being being placed on injured reserve on Oct. 29 with a hamstring injury

- 10/13 vs. N.O.: Saw action on defense and special teams, notching one defensive tackle and one tackle on special teams
- 11/3 vs. HOU: Saw action on defense and made one solo tackle

#### 2018 (w/JAX - 13/0)

Selected as a special teams captain by his teammates for the 2018 season ... Recorded seven special teams tackles, which was second most on the team

- 9/9 at NYG: Recorded two tackles (one solo), including 1.0 sack
- 12/16 vs. WAS: Saw action on special teams and partially blocked a punt
- 12/23 at MIA: Recorded two special teams tackles

2017 (w/ JAX - 13/0, 3/0) Second on the team with nine special teams tackles ... Added three tackles on defense, including 1.5 sacks

- · 9/10 at HOU: Saw action at linebacker and recorded three tackles (one
- solo), 1.5 sacks and one tackle for a loss  $\cdot$  11/5 vs. CIN: Recorded a solo special teams tackle and one pass defensed • 11/19 at CLE: Recorded two special teams tackles (one solo) and saw action
- at linebacker

### 2016 (w/ BUF, 13/0)

Totaled 10 tackles (four solo), one forced fumble and five special teams tackles

- 10/9 at L.A.: Posted one solo tackle and one forced fumble
- · 10/30 vs. N.E.: Had a season-high four tackles and one special teams tackle

### 2015 (w/ DEN, 11/0, 3/0)

Tallied 13 tackles (seven solo) and saw action in all three postseason games, including Super Bowl 50

• 11/8 at IND: Recorded a season-high four stops (two solo)

### 2014 (w/ DEN, 13/0, 1/0)

Posted six tackles (four solo), one forced fumble and one pass defensed during his rookie season

### 2013 (w/ DEN - IR)

Spent the season on injured reserve with an ankle injury

### COLLEGE (AT FLORIDA, 2012-15)

- · Appeared in 40 games with 25 starts and totaled 65 tackles (40 solo), including 12.5 tackles for loss and 4.5 sacks
- · Helped the Gators win the 2008 BCS National Championship

### PERSONAL

- · Attended Dunnellon (Fla.) High School, where he played WR and LB and totaled 118 tackles and 9.0 sacks during his senior season
- Took students back-to-school shopping in July 2019 in Jacksonville

#### **REGULAR SEASON STATISTICS** TEAM GP/GS TKL SOLO ASST SACKS FF FR PD TFL 2013 Injured reserve 2014 DEN 13/0 1.0 Ω 2015 DEN 11/0 13 0.5 0 13/0 10 2016 BUF 0.0 0 0 0 6 2017 JAX 13/0 1.5 13/0 2018 JAX 1.0 O U 2019 JAX 0.0 NFL totals: 6 yrs. 72/0 38 18 4.0

Additional statistics: Special teams tackles (19); two in 2015, five in 2016, six in 2017, five in 2018, one in 2019

### Single Game Career Highs

Tackles for Loss: 4 (twice, last: 10/30/16 vs. N.E.)

1 (three times, last: 9/9/18 at NYG)

Passes Defensed:

1 (twice, last: 11/5/17 vs. CIN) 1.5 (9/10/17 at HOU)

POS1	POSTSEASON CAREER STATISTICS DATE TEAM GP/GS TKL SOLO ASST SACKS FF										
DATE	TEAM	GP/	'GS	TKL	SOLO	ASST	SACKS	FF	FR	PD	TFL
2014	DEN	1/	0	2	1	1	0.0	0	0	0	0
2015	DEN	3/	0	0	0	0	0.0	0	0	0	0
2017	JAX	3/	0	0	0	0	0.0	0	0	0	0
NFL tot	als: 6 yrs.	7/	0	2	1	1	0.0	0	0	0	0

2019 GAME-BY-GAME STATISTICS									
DATE	OPP	TKL	SOLO	ASST	SACKS	FF	FR	PD	TFL
	vs. Kansas City	0	0	0	0.0	0	0	0	0
	at Houston	1	1	0	0.0	0	0	0	0
	vs. Tennessee	0	0	0	0.0	0	0	0	0
	at Denver	0	0	0	0.0	0	0	0	0
	at Carolina				Inactive				
	vs. New Orleans	1	1	0	0.0	0	0	0	0
	at Cincinnati	0	0	0	0.0	0	0	0	0
	vs. N.Y. Jets	1	0	1	0.0	0	0	0	0
11/03	vs. Houston	1	1	0	0.0	0	0	0	0
	BYE WEEK								
	at Indianapolis	0	0	0	0.0	0	0	0	0
	at Tennessee				ired rese				
	vs. Tampa Bay				ired rese				
	vs. Los Angeles				ired rese				
	at Oakland				ired rese				
	at Atlanta				ired rese				
	vs. Indianapolis			Inju	<u>ıred rese</u>				
2019 t	otals:	4	3	1	0.0	0	0	0	0



# 

201	8 GAME-BY-GAM	E SI	ATIS1	ICS					
DATE	OPP	TKL	SOL0	ASST	SACKS	FF	FR	PD	TFL
09/09	at N.Y. Giants	2	1	1	1.0	0	0	0	1
09/16	vs. New England	0	0	0	0.0	0	0	0	0
09/23	vs. Tennessee	0	0	0	0.0	0	0	0	0
09/30	vs. N.Y. Jets	0	0	0	0.0	0	0	0	0
10/07	at Kansas City	0	0	0	0.0	0	0	0	0
10/14	at Dallas	0	0	0	0.0	0	0	0	0
	vs. Houston	0	0	0	0.0	0	0	0	0
10/28	vs. Philadelphia	0	0	0	0.0	0	0	0	0
	BYE WEEK								
	at Indianapolis				Inactive				
11/18	vs. Pittsburgh	0	0	0	0.0	0	0	0	0
	at Buffalo				Inactive				
	vs. Indianapolis				Inactive				
	at Tennessee	0	0	0	0.0	0	0	0	0
12/16	vs. Washington	0	0	0	0.0	0	0	0	0
	at Miami	0	0	0	0.0	0	0	0	0
12/30	at Houston	0	0	0	0.0	0	0	0	0
2018 t	otals:	2	1	1	1.0	0	0	0	1

201	7 GAME-BY-GAM	E SI	ATIST	ICS					
DATE	OPP	TKL	SOLO	ASST	SACKS	FF	FR	PD	TFL
09/10	at Houston	3	1	2	1.5	0	0	0	1
09/17	vs. Tennessee	0	0	0	0.0	0	0	0	0
09/24					Inactive				
10/01					Inactive				
	at Pittsburgh				Inactive				
	vs. LA Rams	0	0	0	0.0	0	0	0	0
10/22	at Indianapolis	0	0	0	0.0	0	0	0	0
	BYE WEEK								
11/05	vs. Cincinnati	0	0	0	0.0	0	0	1	0
	vs. LA Chargers	0	0	0	0.0	0	0	0	0
11/19	at Cleveland	0	0	0	0.0	0	0	0	0
	at Arizona	0	0	0	0.0	0	0	0	0
	vs. Indianapolis	0	0	0	0.0	0	0	0	0
	vs. Seattle	0	0	0	0.0	0	0	0	0
	vs. Houston	0	0	0	0.0	0	0	0	0
	at San Francisco	0	0	0	0.0	0	0	0	0
	at Tennessee	0	0	0	0.0	0	0	0	<u>0</u>
2017 t	otals:	3	1	2	1.5	0	0	1	0
01/07	vs. Buffalo	0	0	0	0.0	0	0	0	0
	at Pittsburgh	0	0	0	0.0	0	0	0	0
01/21	at New England	0	0	0	0.0	0	0	0	<u>0</u>
Postse	ason totals:	0	0	0	0.0	0	0	0	0

201	6 GAME-BY-GAN	IE S1	TATIS	TICS					
DATE	OPP	TKL	SOLO	ASST	SACKS	FF	FR	PD	TFL
09/11	at Baltimore	2	1	1	0.0	0	0	0	0
09/15	vs. New York Jets	0	0	0	0.0	0	0	0	0
09/25	vs. Arizona	0	0	0	0.0	0	0	0	0
	at New England	0	0	0	0.0	0	0	0	0
	at Los Angeles	1	1	0	0.0	1	0	0	0
	vs. San Francisco	1	0	1	0.0	0	0	0	0
10/23		2	1	1	0.0	0	0	0	0
	vs. New England	4	1	3	0.0	0	0	0	0
	at Seattle	0	0	0	0.0	0	0	0	0
11/14	BYE WEEK								
11/20	at Cincinnati	0	0	0	0.0	0	0	0	0
11/27	vs. Jacksonville	0	0	0	0.0	0	0	0	0
	at Oakland	0	0	0	0.0	0	0	0	0
12/11					Inactive				
12/18	vs. Cleveland				Inactive				
	vs. Miami				Inactive				
<u>01/01</u>	at New York Jets	0	0	0	0.0	0	0	0	0
2016 t	otals:	10	4	6	0.0	1	0	0	0

201	5 GAME-BY-GAN	E S	MIS	iics					
DATE	OPP	TKL	SOLO	ASST	SACKS	FF	FR	PD	TFL
09/13	vs. Baltimore				Inactive				
09/17					Inactive				
09/27		2	1	1	0.0	0	0	0	0
10/04					Inactive				
10/11	at Oakland				Inactive				
10/18		3	2	1	0.5	0	0	0	0
	BYE WEEK	_				_	_	_	
	vs. Green Bay	3	1	2	0.0	0	0	0	1
	at Indianapolis	4	2	2	0.0	0	0	0	0
	vs. Kansas City	0	0	0	0.0	0	0	0	0
11/22		0	0	0	0.0	0	0	0	0
	vs. New England	0	0	0	0.0	0	0	0	0
	at San Diego	1	1	0	0.0	0	0	0	0
	vs. Oakland	0	0	0	0.0	0	0	0	0
	at Pittsburgh	•	•	•	ina	•	•	•	•
	vs. Cincinnati	0	0	0	0.0	0	0	0	0
	vs. San Diego	0	0	0	0.0	0	0	0	<u>0</u>
2015 t	otals:	13	7	6	0.5	0	0	0	1
01/17	vs. Pittsburgh	0	0	0	0.0	0	0	0	0
	vs. New England	0	Ö	0	0.0	0	0	0	Ö
	vs. Carolina	Õ	Ö	Ö	0.0	Ō	Õ	Ō	0
	ason totals:	Ŏ	Ö	Ö	0.0	Ö	Ŏ	Ö	Ö

201	4 GAME-BY-GAN	IE ST	ATIST	ICS					
DATE	OPP	TKL	SOLO	ASST	SACKS	FF	FR	PD	TFL
09/07		1	1	0	0.0	0	0	0	0
09/14	vs. Kansas City	0	0	0	0.0	0	0	0	0
	at Seattle				Inactive				
	BYE WEEK								
	vs. Arizona				Inactive				
	at New York Jets				Inactive				
	vs. San Francisco	2	1	1	0.0	0	0	0	0
	vs. San Diego	0	0	0	0.0	0	0	0	0
	at New England	0	0	0	0.0	0	0	0	0
	at Oakland	0	0	0	0.0	0	0	0	0
11/16		0	0	0	0.0	0	0	0	0
	vs. Miami	0	0	0	0.0	0	0	0	0
	at Kansas City	0	0	0	0.0	0	0	0	0
	vs. Buffalo	0	0	0	0.0	0	0	1	0
12/14	at San Diego	0	0	0	0.0	0	0	0	0
	at Cincinnati	1	1	0	0.0	0	0	0	0
	vs. Oakland	2	1	1	1.0	_1_	0	0	0
2014 1	totals:	6	4	2	1.0	1	0	0	0
01/11	vs. Indianapolis	2	1	1	0.0	0	0	0	0
	eason totals:	2	1	1	0.0	Ö	0	0	ŏ





## KC MCDERMOTT



**POSITION: OFFENSIVE LINEMAN** HT: 6-5 | WT: 311 | DOB: 4-18-1996

**COLLEGE:** MIAMI (FLA.)

HOMETOWN: WELLINGTON, FLORIDA **ACQ:** ROOKIE FREE AGENT 2018

**EXP:** 2ND YEAR



@KCMcdermott52



@KCMcdermott52

### **TRANSACTIONS**

Originally signed by Jacksonville as an undrafted rookie on 5/11/2018 ... Released by Jacksonville on 9/1/18 ... Signed by Jacksonville to the practice squad on 9/2/18

### PRO (GAMES PLAYED/STARTED - 0/0)

· Second-year offensive lineman who spent 2018 on the team's practice squad and the entire 2019 season on the reserve/injured list

2019 (w/ JAX - IR)
Missed the entire season after being placed on injured reserve on Aug. 31\_


Spent the 2018 season on Jacksonville's practice squad

### COLLEGE (AT MIAMI 2014-17)

· Appeared in 40 career games, starting in the final 34 games of his career, along the offensive line for the Hurricanes and, in his senior season in 2017, earned All-ACC Third-Team honors

- Attended Palm Beach Central (Wellington, Fla.) High School and was a first-team all-state selection as junior and a 2014 All-American selection by
- · He and his fiance, Madison, have one son, Kasen





### **RASHAAN MELVIN**



**POSITION: CORNERBACK** 

HT: 6-2 | WT: 194 | DOB: 10-2-1989 COLLEGE: NORTHERN ILLINOIS HOMETOWN: WAUKEGAN, ILLINOIS **y** 

@Rmelvin30

ACQ: UNRESTRICTED FREE AGENT (DET) 2020 EXP: 7TH YEAR



@Rmelvin28

### TRANSACTIONS

Originally signed by Tampa Bay as an undrafted free agent on 4/29/13 ... Waived on 9/22/14 ... Signed by Miami to the practice squad on 10/28/14 ... Signed by Baltimore on 11/8/14 ... Waived on 10/13/15 ... Claimed via waivers by New England on 10/14/15 ... Waived on 12/8/15 ... Signed by New England to the practice squad on 12/10/15 ... Waived on 5/2/16 ... Signed by Miami as a free agent on 7/30/16 ... Wavied on 9/3/16 ... Signed by Indianapolis as a free agent on 9/7/16 ... Signed by Oakland as an unrestricted free agent on 3/16/18 ... Signed by Detroit as an unrestricted free agent on 3/22/19 ... Signed by Jacksonville as a free agent on 4/6/20

### PRO (GAMES PLAYED/STARTED - 64/40, 2/2)

- Seventh-year cornerback who has played games in Baltimore (2014-15), New England (2015), Indianapolis (2016-17), Oakland (2018) and Detroit (2019)
- Has appeared in 64 games with 40 starts, and has started in two postseason games (2014 with Baltimore)
- · Career totals include 242 tackles (209 solo), 41 passes defensed, four INTs and three forced fumbles

### 2019 (w/ DET - 13/12)

Played in 13 games in his lone year with the Lions, starting 12 games ... Tallied a career-high 68 tackles and added 11 passes defensed

• 9/8 at ARI: Posted eight solo tackles and a season-high three passes defensed in season opener

### 2018 (w/ OAK - 14/7)

Appeared in 14 games with seven starts during a one-year stint in Oakland ... Posted 56 tackles, nine passes defensed and one INT

- 9/16 at DEN: Posted three tackles, a season-high three passes defensed and one INT, which he returned 15 yards
- 12/24 vs. DEN: Recorded a career-high 12 tackles, including one tackle for loss, and one forced fumble

### 2017 (w/ IND - 10/10)

Started all 10 games, totaling 36 tackles (30 solo) and set career highs with 13 passes defensed and three INTs ... Was placed on injured reserve on Dec. 27

· 9/24 vs. CLE: Posted career highs with four passes defensed and two INTs

### 2016 (w/ IND - 15/9)

Played in a career-high 15 games with nine starts after spending the offseason with New England and Miami ... Totaled 60 tackles, seven passes defensed and two forced fumbles

• 11/20 vs. TEN: Led the team with 11 tackles and two passes defensed

### 2015 (w/ BAL - 1/0; N.E. - 8/0)

Appeared in nine total games between Baltimore (one) and New England (eight) ... Totaled five tackles and two special teams tackles ... Began the season with the Ravens before being waived on Oct. 13 and claimed by New England on Oct. 14

### 2014 (w/ T.B. - 0/0; MIA - ps; BAL - 3/2, 2/2)

Played in three games, all for Baltimore, making two starts and tallied 17 tackles and one pass defensed ... Added 18 tackles in the postseason, secondmost on the team, in two starts ... Began the season in Tampa Bay before being waived on Sept. 15 and joining Miami's practice squad on Oct. 28 ... Signed to Baltimore's practice squad on Nov. 8

- $\cdot$  12/14 vs. JAX: Made his NFL debut, tallying five tackles and one pass defensed
- · 1/3/15 at PIT: Recorded seven tackles in the AFC Wild Card win
- 1/10/15 at N.E.: Tallied 11 tackles in the Divisional round

### 2013 (w/ T.B. - DNP)

Made the team as an undrafted free agent and was active for two games but did not play ... Placed on injured reserve on Oct. 15 with a hamstring injury

### COLLEGE (AT NORTHERN ILLINOIS, 2009–12)

- Played in 41 games in 14 starts over four seasons in DeKalb, Ill.
- · Totaled 172 tackles, 35 passes defensed, five INTs and one forced fumble
- · His 35 passes defensed ranked second school history

### PERSONAL

- Attended Waukegan (Ill.) High School, where he recorded 58 receptions for 585 yards as a wide receiver and 70 tackles, eight INTs and three defensive TDs as a senior
- $\cdot$  Also lettered in basketball as a team captain and two-year varsity starter
- His foundation, 1 Route 4 Change, provides single-parent households and at-risk youth with community-driven programs and resources in the fields of education, literacy and overall wellness
- · He and his wife have one son, RJ

REG	ULAR	SEASON S	TATI	STICS						
YEAR	TEAM	GP/GS	TKL	SOLO	ASST	SACKS	FF	FR	PD	INT
2014	BAL	3/2	17	13	4	0.0	1	0	1	0
2015	BAL	1/0	1	1	0	0.0	0	0	0	0
2015	N.E.	8/0	4	2	2	0.0	0	0	0	0
2016	IND	15/9	60	52	8	0.0	2	0	7	0
2017	IND	10/10	36	30	6	0.0	0	0	13	3
2018	OAK	14/7	56	52	4	0.0	0	0	9	1
2019	DET	13/12	68	59	9	0.0	0	0	11	0
NFL to	tals: 6 y	rs. 64/40	242	202	33	0.0	3	0	41	4

#### Single Game Career Highs

**Tackles:** Passes defensed: 12 (12/24/18 vs. DEN) 4 (9/24/17 vs. CLE)

Forced fumbles: Interceptions: 1 (three times; last: 12/24/16 at OAK) 2 (9/24/17 vs. CLE)

Additional Statistics: Two special teams tackles (2015 w/ N.E.)


# POSTSEASON CAREER STATISTICS YEAR TEAM GP/GS TKL SOLO ASST SACKS FF FR PD INT 2014 BAL 2/2 18 15 3 0.0 0 0 0 0 NFL totals: 6 yrs. 2/2 18 15 3 0.0 0 0 0 0

201	9 GAME-BY-G/	AME :	STATIS	STICS					
DATE	OPP	TKL	SOLO	ASST	SACKS	FF	FR	PD	INT
09/08	at Arizona	8	8	0	0.0	0	0	3	0
	vs. L.A. Chargers	4	4	0	0.0	0	0	2	0
	at Philadelphia	5	4	1	0.0	0	0	0	0
09/29	vs. Kansas City	2	2	0	0.0	0	0	0	0
BYE WEEK									
	at Green Bay	3	2	1	0.0	0	0	1	0
10/20	vs. Minnesota	7	7	0	0.0	0	0	0	0
	vs. N.Y. Giants	1	1	0	0.0	0	0	1	0
	at Oakland	4	4	0	0.0	0	0	1	0
11/10	at Chicago	1	1	0	0.0	0	0	1	0
	vs. Dallas	9	7	2	0.0	0	0	1	0
	at Washington				Inactive				
	vs. Chicago				Inactive				
	at Minnesota			[	Did not play	У			
12/15	vs. Tampa Bay	7	5	2	0.0	0	0	1	0
	at Denver	8	6	2	0.0	0	0	0	0
12/29	vs. Green Bay	9	8	1	0.0	0	0	0	<u>0</u>
2019 t	otals:	68	59	9	0.0	0	0	11	Ō



201	O CAME DV CAM	IF RT	ATIRT	יופט					
	B GAME-BY-GAM				0.1.01/.0				
<b>DATE</b> 09/10	vs. L.A. Rams	TKL 4	<u>SOLO</u>	ASST 0	0.0	<b>FF</b> 0	<b>FR</b> 0	<u>PD</u> 1	<u>INT</u> 0
09/16	at Denver	3	2	1	0.0	0	0	3	1
09/23	at Miami	1	1	0	0.0	0	0	1	0
09/30	vs. Cleveland	9	9	0	0.0	0	0	2	0
10/07 10/14	at L.A. Chargers vs. Seattle	1	1	0	0.0	0	0	0	0
10/ 14	BYE WEEK	•	•	Ū	0.0	Ū	Ū	Ū	•
10/28	vs. Indianapolis				Inactive				
11/01 11/11	at San Francisco L.A. Chargers	2	2	0	Inactive 0.0	0	0	0	0
11/18	Arizona	3	3	0	0.0	0	0	1	0
11/25	Baltimore	4	4	Ö	0.0	Ö	Ö	Ö	Ö
12/02	Kansas City	2	2	0	0.0	0	0	0	0
12/09	Pittsburgh	7	7	0 1	0.0	0	0	0	0
12/16 12/24	Cincinnati Denver	12	11	1	0.0	0	0	0	0
	Kansas City	3	2	i	0.0	Õ	Õ	Ö	0
2018 t		56	52	4	0.0	0	0	9	1
201	7 GAME-BY-GAM	ie st	ATIST	ICS					
DATE	OPP	TĶL	SOLO	ASST	SACKS	FF	FR	PD	INT
09/10	at L.A. Rams	6	6	0	0.0	0	0	0	0
09/17 09/24	vs. Arizona vs. Cleveland	7	6 2	1	0.0	0	0	2	0
10/01	at Seattle	4	2	2	0.0	0	0	1	0
10/08	vs. San Francisco	5	4	1	0.0	0	0	1	0
10/16	at Tennessee	4	3	1	0.0	0	0	3	0
10/22	vs. Jacksonville at Cincinnati	1	0	1	0.0	0	0	0	0
11/05	at Houston	2	2	0	0.0	0	0	1	0
11/12	vs. Pittsburgh	5	5	0	0.0	0	0	0	Ō
11/0/	BYE WEEK	^	0	0	0.0	^	^	1	
11/26 12/03	vs. Tennessee at Jacksonville	0	0	0	0.0 Inactive	0	0	1	1
12/03	at Buffalo				Inactive				
	vs. Denver				Inactive				
12/23	at Baltimore				Inactive				
12/31 <b>2017</b> t	vs. Houston otals:	36	30	Inju 6	ured rese <b>0.0</b>	rve 0	0	13	3
201	6 GAME-BY-GAM	E ST	ATIST	ICS					
DATE	OPP	TKL		ASST	SACKS	FF	FR	PD	INT
09/11	vs. Detroit	2	2	0	0.0	0	0	1	0
09/18	at Denver	3	3	0	0.0	0	0	0	0
09/25 10/02	vs. San Diego	0	0	0	0.0	0	0	0	0
10/02	at Jacksonville vs. Chicago	3	3	0	0.0	1	0	Ó	0
10/16	at Houston	5	4	1	0.0	0	0	0	0
10/23	at Tennessee	0	0	0	0.0	0	0	0	0
10/30	vs. Kansas City	6	5	1	0.0	0	0	0	0
	BYE WEEK	4	4	U	0.0	U	U	1	U
11/20	vs. Tennessee	11 5	11 4	0	0.0	0	0	2	0
12/05		5 4	4	0	0.0	0	0	0	0
12/11	vs. Houston	6	3	3	0.0	0	0	1	0
12/18		4	4	0	0.0	0	0	0	0
	at Oakland	5	3	2	0.0	1	0	0	0
2016 t	vs. Jacksonville otals	60	52	8	Inactive 0.0	2	0	7	0





## **DOUG MIDDLETON**



**POSITION: SAFETY** 

**EXP:** 4TH YEAR

HT: 6-0 | WT: 210 | DOB: 9-25-1993 COLLEGE: APPALACHIAN STATE HOMETOWN: WINSTON-SALEM, N.C. ACQ: PRACTICE SQUAD (JAX) 2019

@21DM\_Era

0

@36DM\_Era

### **TRANSACTIONS**

Originally signed by the N.Y. Jets as an undrafted rookie on 5/6/16 ... Waived by the N.Y. Jets on 9/3/16 ... Signed by the N.Y. Jets to the practice squad on 9/4/16 ... Promoted to the active roster on 11/27/18 ... Placed on injured reserve on 9/2/17 ... Placed on injured reserve on 9/2/17 ... Placed on injured reserve on 10/23/18 ... Waived by the N.Y. Jets on 9/1/19 ... Signed by Miami on 9/18/19 ... Waived by Miami on 10/12/19 ... Signed by Miami to the practice squad on 10/31/19 ... Waived by Miami on 11/12/19 ... Signed by Jacksonville to the practice squad on 11/26/19 ... Promoted to the 53-man roster on 12/17/19

### PRO (GAMES PLAYED/STARTED - 14/4)

- Fourth-year safety has appeared in 14 games, starting four, collecting 28 tackles (21 solo) and four passes defensed
- Has spent time with the N.Y. Jets (2016-18) and Miami (2019) before signing with the Jaquars prior to Week 13 in 2019

### 2019 (w/ JAX - 2/0)

Appeared in two games on special teams and collected two tackles ... Was signed to Jacksonville's practice squad prior to Week 13 after spending the preaseason with the N.Y. Jets and Weeks 3-12 in Miami ... Was promoted by Jacksonville from the practice squad to the active 53-man roster on Dec. 17 prior to Week 16

• 12/22 at ATL: Made his Jaguars debut and saw action on special teams

### 2019 (w/ NYJ - 0/0, MIA - 1/0)

Spent the preseason with the N.Y. Jets before being waived and signed by Miami ... Saw action in one game for Miami before being released on Oct. 12 and then re-signed to the practice squad on Oct. 31

• 9/29 at LAC: Saw action on defense and special teams

### 2018 (w/ NYJ - 7/4)

Logged career highs in tackles (22) and passes defensed (three) after starting four of seven games before finishing the season on injured reserve

• 9/20 at CLE: Posted a career-high 10 tackles (nine solo) and one pass defensed

### 2017 (w/ NYJ - IR)

Missed the entire season after being placed on injured reserve with an injury suffered during training camp

### 2016 (w/ NYJ - 4/0)

Spent the final four weeks of the season on the active roster after joining the practice squad as an undrafted free agent following training camp ... Registered six tackles on defense, one pass defensed and one TD on a kickoff recovery in the season finale

• 1/1 vs. BUF: Returned a kickoff for a TD ... Became the first player since 1984 to score a touchdown on a kickoff recovery after the ball was not fielded and recovered by him in the end zone

### COLLEGE (AT APPALACHIAN STATE, 2011-15)

- Played in five seasons at Appalachian State where he tallied 173 tackles (113 solo), 16 passes defensed, 9.5 tackles ofr loss, six INTs and two forced fumbles in 37 games
- Played and started in all 12 games in 2015, amassing 53 tackles on the season and earning Honorable-Mention all-Sun Belt conference honors
- Started all 12 games at free safety in 2014 as a junior and was tied for third in the Sun Belt in INTs (four), ranked fourth in the conference in pass defenses (10) and tied for 24th in the league in total tackles (74) ... Earned First-Team all-Sun Belt conference honors

### PERSONAL

- · Attended Parkland (Winston-Salem, N.C.) High School
- · Full name is Douglas O'Neal Middleton, Jr.
- First cousin, Greg Jones, played fullback at Florida State and profesionally with the Jaguars and the Houston Texans
- Created the 'Dream The Impossible' Initiative in 2017,to bring awareness to mental health, provide children a way to realize their dreams and also as a way to honor A.J. Morrison, his childhood friend who, after a struggle with severe depression, took his own life
- · Has been active in criminal justice reform to mitigate the spread of COVID-19

# REGULAR SEASON STATISTICS YEAR TEAM GP/GS TKL SOLO ASST SACKS FF FR PD INT 2016 NYJ 4/0 6 3 3 0.0 0 0 1 0 2017 NYJ 7/4 22 18 4 0.0 0 0 3 0

Single Game Career Highs

JAX/MIA

NFL totals: 4 yrs.

2019

Tackles: Passes defensed:

10 (9/20/18 at CLE) 1 (four times, last: 10/21/18 vs. MIN)

Additional Statistics: Seven special teams tackles





## **GARDNER MINSHEW II**



**POSITION: QUARTERBACK** 

HT: 6-1 | WT: 225 | DOB: 5-16-1996 **COLLEGE: WASHINGTON STATE** 

**HOMETOWN:** BRANDON, MISSISSIPPI ACQ: 6TH ROUND (178TH) IN 2019 DRAFT

**EXP: 2ND YEAR** 



@GardnerMinshew5



@GardnerMinshew5

### TRANSACTIONS

Originally drafted by Jacksonville in the sixth round (178th overall) of the 2019

### PRO (GAMES PLAYED/STARTED - 14/12)

- · His 21 passing TDs and 3,271 passing yards in 2019 were both the most by a rookie in franchise history
- · Became the first player in franchise history to throw for at least 200 passing yards with a passer rating of at least 95.0 in five consecutive games (Weeks 1 -5 in 2019)
- Joined QBs Dan Marino (1983), Robert Griffin III (2012) and Dak Prescott (2016) as the only players in NFL history to throw for at least 20 TDs with six-orfewer INTs during their rookie season

### 2019 (w/ JAX - 14/12)

Saw action in 14 games, starting 12 and completed 285 of 470 passes (60.6 comp. pct.) for 3,271 yards, 21 TDs and six INTs during his rookie season ... His six wins and passer rating of 91.2 both led all NFL rookies (min. five pass attempts) while his passing yards (3,271) and TDs (21) ranked second among rookie quarterbacks Became the only rookie over the last 25 seasons to throw for at least eight TDs with zero INTs on the road

- 9/8 vs. K.C.: Stepped in for injured QB Nick Foles in the first quarter, completing 22 of 25 passes (88.0 pct.) for 275 yards, two TDs and one INT for a passer rating of 122.5 ... His 275 passing yards were the most ever by a Jaguars player making his NFL debut and the fifth-most by a Jaguars rookie in a single game ... Completed his first 13 passes, becoming the first player in the last 40 years to complete their first 13 passes in their NFL debut ... His 88.0 completion percentage was the highest by any player with at least 15 pass attempts making their NFL debut in league history
- 9/15 at HOU: Made his first career start at quarterback, completing 23 of 33 passes for 213 yards, one TD and a passer rating of 97.2 ... Also rushed six times for 56 yards (9.3 avg.) ... Became the only rookie in franchise history to throw for at least 200 passing yards in each of his first two career games played ... . His 45 completions, 488 passing yards and three passing TDs were all the most by a Jaguars rookie through Week 2 in franchise history
- 9/19 vs. TEN: Made his second career start, completing 20 of 30 passes (66.7 pct.) for 204 yards and two TDs for a passer rating of 108.2 ... Became the only rookie in franchise history to throw for at least 200 yards in each of his first three career games played
- · 9/29 at DEN: Started and completed 19 of 33 passes for 213 yards and two TDs and finished the game with a 97.2 passer rating ... Led the team down the field late in the fourth quarter, setting up K Josh Lambo for the gamewinning 33-yard FG, marking his first career game-winning drive ... Became first rookie in franchise history to throw for at least 900 yards through Week 4
- 10/6 at CAR: Completed 26 of 44 passes (59.1 pct.) for 374 yards and two TDs for a passer rating of 101.9 ... Set the franchise rookie record for passing yards in a single game (374) ... Became the sixth rookie in NFL history to throw for at least 370 yards and two TDs with zero INTs
- · 10/20 at CIN: Completed 15 of 32 passes for 255 yards and one TD for a
- passer rating of 85.8  $\cdot$  10/27 vs. NYJ: Completed 22 of 34 passes (64.7 comp. pct.) for 279 yards and three TDs for a passer rating of 119.6 ... Became the first Jaguars rookie to throw for at least three TDs in a single game in franchise history
- 11/3 vs. HOU: Started at quarterback, completing 27 of 47 passes (57.4 comp. pct.) for 309 yards and two INTs for a passer rating of 59.6
- 12/1 vs. T.B.: Entered the game in the second half, completing 16 of 27 passes
- (59.3 comp. pct.) for 147 yards, one TD and one INT

   12/8 vs. LAC: Started and completed 24 of 37 passes for 162 yards and one TD ... With his 15th TD pass of the season, a 12-yard TD pass to TE Nick O'Leary in the third quarter, Minshew set the franchise record for the most TD passes by a rookie in Jaguars history
- 12/15 at OAK: Completed 17 of 29 passes for 201 yards and two TDs, including the go-ahead TD pass to WR Chris Conley with 0:31 remaining • 12/29 vs. IND: Completed 27 of 39 passes (69.2 comp. pct.) for 295 yards,
- three TDs and one INT, finishing with a passer rating of 106.2

### COLLEGE (AT WASHINGTON STATE, 2018)

- · Graduated from East Carolina in December 2017 and enrolled at WSU in June
- · Finished fifth in the 2018 Heisman Trophy voting
- · Won 2018 Johnny Unitas Golden Arm Award (nation's top senior of fourthyear junior QB) and was named a finalist for the Walter Camp Player of the Year and Davey O'Brien Award (nation's top QB)
- Named Pac-12 Conference Offensive Player of the Year and earned a spot on the All-Pac-12 First Team after leading the country in passing (367.6 yards per game)
- Set Pac-12 Conference and WSU single-season records in passing yards (4,779) and completions (468)

### PERSONAL

- · Attended Brandon (Miss.) High School
- Son of Flint and Kim Minshew
- · Flint played football at Millsaps College (Miss.) and was named to the MC Athletic Hall of Fame
- · Kim played basketball at Mississippi State
- Has two younger sisters, Meredith and Callie, who is a volleyball student-athlete at Mississippi State

  Hosted the annual 'Shop With a Jaguar' holiday event in which local children
- from around the Jacksonville area were treated to a shopping spree Spent part of his 2020 offseason roadtripping from Jacksonville to Los
- Angeles in an RV
- · Hosted players-only film review on Microsoft Teams during COVID selfquarantine









Highlights of Minshew's cross-country RV tour during the 2020 offseason included duck hunting in Texas, flying with the Air Force Thunderbirds and hiking the Grand Canyon.

### **7** NOTE THE QUOTE: QB GARDNER MINSHEW II

"I think we do have a lot to prove, prove that we are not what anybody says about us. The only people that really know, the only people whose opinions matter is who is in that huddle, who is on that team, and I think we are going to set those expectations for ourselves."



### REGULAR SEASON PASSING STATISTICS

YEAR	TEAM	P/S	COMP	ATT	PCT	YDS	AVG	TD	INT	SK	RTG
2019	JAX	14/12	285	470	60.6	3,271	7.0	21	6	33	91.2
NFL to	tals: 1 vr.	14/12	285	470	60.6	3.271	7.0	21	6	33	91.2

### 2019 GAME-BY-GAME PASSING STATISTICS

DATE	0PP	P/S	COMP	ATT	PCT	YDS	AVG	TD	INT	SK	RTG
9/08	vs. KC	1/0	22	25	0.88	275	11.0	2	1	1	122.5
9/15	at HOU	1/1	23	33	69.7	213	6.5	1	0	4	97.2
9/19	vs. TEN	1/1	20	30	66.7	204	6.8	2	0	0	110.6
9/29	at DEN	1/1	19	33	57.6	213	6.5	2	0	5	97.2
10/06	at CAR	1/1	26	44	59.1	374	8.5	2	0	2	101.9
10/13	vs. N.O.	1/1	14	29	48.3	163	5.6	0	1	2	51.4
10/20	at CIN	1/1	15	32	46.9	255	8.0	1	0	2	84.8
10/27	vs. NYJ	1/1	22	34	64.7	279	8.2	3	0	2	119.6
11/03	vs. HOU		27	47	57.4	309	6.6	0	2	3	59.6
	BYE WE	EK									
11/17	at IND				Di	d not pl	.ay				
11/24	at TEN					d not pl	.ay				
12/01	vs. T.B.	1/0	16	27	59.3	147	5.4	1	1	2	71.1
12/08	vs. LAC	1/1	24	37	64.9	162	4.4	1	0	2	83.4
12/15	at OAK	1/1	17	29	58.8	201	6.9	2	0	2	102.8
12/22	at ATL	1/1	13	31	41.9	181	5.8	1	0	3	72.1
12/29	vs. IND	1/1	27	39	69.2	295	7.6	3	11	3	106.2
2019 t	otals:	14/12	285	470	60.6	3.271	7.0	21	6	33	91.2

### Single Game Career Highs

Passing completions:

27 (two times; last: 12/29/19 vs. IND)

27/ 17 VS. IND)

Passing yards: 374 (10/6/19 at CAR) Passing attempts: 47 (11/3/19 vs. HOU)

Passer rating:

122.5 (9/8/19 vs. K.C.)

### REGULAR SEASON RUSHING STATISTICS

YEAR	TEAM	ATT	YDS	AVG	LG	TD
2019	JAX	67	344	5.1	21	0
NEL to	tals: 1 vr.	67	344	5.1	21	0

Single Game Career Highs

Rushing attempts: 9 (10/20/19 at CIN)

Rushing yards: 56 (9/15/19 at HOU)

**Rushing long:** 21 (9/15/19 at HOU)

### 2019 GAME-BY-GAME RUSHING STATISTICS

			Rl	JSHIN	G				
DATE	OPP	N0	YDS	AVG	LG	TD			
	vs. Kansas City	1	6	6.0	6	0			
09/15	at Houston	6	56	9.3	21	0			
09/19	vs. Tennessee	4	18	4.5	10	0			
09/29	at Denver	1	2	2.0	2	0			
10/06	at Carolina	7	42	6.0	11	0			
10/13	vs. New Orleans	2	1	0.5	2	0			
10/20	at Cincinnati	9	48	5.3	20	0			
10/27	vs. N.Y. Jets	8	28	3.5	13	0			
11/03	vs. Houston	4	34	8.5	10	0			
BYE W	EEK								
11/17	at Indianapolis	Did not play							
11/24	at Tennessee		Dic	not p	lay				
12/01	vs. Tampa Bay	2	8	4.0	Á	0			
	vs. L.A. Chargers	6	31	5.2	8	0			
12/15	at Oakland	5	27	5.4	11	0			
12/22	at Atlanta	7	36	5.1	17	0			
12/29	vs. Indianapolis	5	7	1.4	7	0			
2019 t		67	344	5.1	21	0			

### THE GARDNER MINSHEW II FILE

On what fans should know about him: I'm a grill master. Throw me on the grill, whatever you want, however you like it cooked, I'll get it done for you.

**On his hidden talents:** I'm very good at ping pong. I'm also really good at pool volleyball. I like doing woodworking, craftman-type stuff.

On his nickname while growing up: I've had a few: G, Gard, Gard-dog, G-money

**On who is most responsible for getting him to the NFL:** My parents. I'd like to think they raised me right and made me who I am today.

**On what animal he would be:** Silverback gorilla because they live in families of 50-60. They make beds out of plants so they live pretty comfortably. They eat good food and swing from trees, so, yeah. I wanted to be Tarzan when I grew up.

On what he would do if he didn't play football: I used to want to be a cowboy.

**Best advice he ever received:** The only thing you can control is how hard you work.

### THE EVOLUTION OF THE 'STACHE









NWCC (2015)

ECU (2017)

WSU (2018)

JAX (2019)

On the origins of the 'stache: I've done weird facial hair stuff for a long time, but the 'stache caught on [at Washington State]. There were a bunch of us that were going to do it going into fall camp. We get about half way through it and everyone else quit on me. I was like, I'm going to do this longer than anybody and then it just caught on.

**On if he thought the cult status would develop:** Absolutely not. It's taken on a life of its own. *It calls the shots now. I'm just along for the ride.* 

### FIRST-YEAR MILESTONES

QB **Gardner Minshew II** led all rookies in the NFL with six wins, a 92.1 QB rating and six games with at least a 100 QB rating in 2019. See below for how the sixth-round QB compared to his first-year counterparts.

### QB WINS, ROOKIES, 2019, NFL

RK.	PLAYER (TEAM)	DRAFTED	GP	WINS
1.	QB Gardner Minshew II (JAX)	Sixth Round	14	6
2.	QB Kyler Murray (ARI)	First Round	16	5
3.	QB Drew Lock (DEN)	Second Round	5	4

### QB RATING (MIN. 100 ATTEMPTS), ROOKIES, 2019, NFL

RK.	PLAYER (TEAM)	DRAFTED	ATT.	QBR
1.	QB Gardner Minshew II (JAX)	Sixth Round	470	91.2
2.	QB <b>Drew Lock</b> (DEN)	Second Round	156	89.7
3.	QB Daniel Jones (NYG)	First Round	459	87.7
4.	QB Kyler Murray (ARI)	First Round	542	87.4



## YANNICK NGAKOUE





**POSITION: DEFENSIVE END** 

HT: 6-2 | WT: 246 | DOB: 3-31-1995

**COLLEGE: MARYLAND** 

**HOMETOWN:** BOWIE, MARYLAND

ACQ: THIRD ROUND (69TH) OF 2016 DRAFT

**EXP: 5TH YEAR** 



@YannickNgakoue



@YannickNgakoue91

### TRANSACTIONS

Originally selected by Jacksonville in the third round (69th overall) of the 2016 draft

### PRO (GAMES PLAYED/STARTED - 63/62, 3/3)

- · Led the league with six forced fumbles in 2017 en route to his first career Pro Bowl nod
- · His 37.5 career sacks rank second in franchise history
- Of his 37.5 career sacks, 12 have been strip-sacks
- · His 37.5 sacks are the most by a Jaguars player through 63 career games in franchise history
- · His 14 forced fumbles are the fourth-most in the NFL since 2016
- · Is the only player over the last decade in the NFL to post at least 37.5 sacks and 14 forced fumbles through 63 career games
- Is currently tied for the most multi-sack games in franchise history

### 2019 (w/ JAX - 15/15)

Started in all 15 games in which he appeared ... Amassed a career-high 41 tackles (36 solo), 8.0 sacks, six passes defensed, four forced fumbles and one fumble recovery ... Led the team with a career-high-tying 13 tackles for loss • 10/6 at CAR: Started at defensive end and recorded four tackles (three

- solo), 2.0 sacks and one forced fumble
- 10/20 at CIN: Started at defensive end, posting two solo tackles, including one tackle for loss, and returned an INT for a TD ... Became the second defensive lineman in franchise history to register a pick six and the first since DE Tony Brackens on Nov. 28, 299
- 10/27 vs. NYJ: Started at defensive end and notched 2.0 sacks
- 11/3 vs. HOU: Started at defensive end, compiling five tackles (four solo) and two tackles for loss
- 11/17 at IND: Tallied four solo tackles, including 1.0 sack and one forced fumble ... With his sack, Ngakoue eclipsed former DE Joel Smeenge for the second-most sacks in franchise history ... Posted his 12th career forced fumble, including his 11th career strip-sack
- 11/24 at TEN: Started at defensive end, compiling two solo tackles and 1.0 sack, a strip-sack in the second quarter
- 12/29 vs. IND: Posted two solo tackles and one forced fumble

### 2018 (w/ JAX - 16/16)

Started all 16 games for the second consecutive season and tallied 28 tackles, including 9.5 sacks ... Led the team with 33 QB hits

- 10/7 at K.C.: Started at defensive end and recorded at least 1.0 sack for the second consecutive game
- · 10/14 at DAL: Registered four tackles, including 2.0 sacks, marking the fifth multi-sack game of his career
- 11/18 vs. PIT: Started at defensive end and recorded 1.0 sack
- 12/30 at HOU: Recorded five tackles (three solo), including 1.5 sacks and one pass defensed

### 2017 (w/ JAX - 16/16, 3/3)

Recorded a career-high 12.0 sacks and six forced fumbles en route to his first Pro Bowl appearance

- 9/10 at HOU: Started at defensive end and recorded four tackles (three solo), 2.0 strip-sacks and one fumble recovery
- 10/1 at NYJ: Started at defensive end and recorded 2.0 sacks and one
- 10/22 at IND: Started at defensive end and recorded seven quarterback hits, four tackles (three solo) and 2.5 sacks
- · 11/19 at CLE: Started at defensive end and recorded three tackles (two solo) and 2.5 sacks, two of which were strip-sacks
- · 11/26 at ARI: Recorded two solo tackles and a strip-sack that was returned for a touchdown by DL Calais Campbell
- · 12/31 at TEN: Started at defensive end and recorded one solo tackle and one fumble recovery that he returned 67 yards for his first career touchdown
- · 1/14 at PIT: Started at defensive end and recorded three tackles (two solo), one pass defensed and one strip-sack that LB Telvin Smith Sr. returned 50 yards for a score

### 2016 (w/ JAX - 16/15)

One of two Jaguars (DE Jeremy Mincey) to post 8.0-plus sacks, four-plus forced fumbles and at least one INT in a single season ... Finished second in the NFL behind Chargers DE Joey Bosa with 8.0 sacks by a rookie ... Joins Chiefs LB Tamba Hali (2006), Ravens LB Terrell Suggs (2003), Panthers DE Julius Peppers (2002) and 49ers LB Charles Haley (1986) as the only rookies to post 8.0-plus tackles four plus forced from the forced from the control of the plus forced from the control of the plus forced from the control of the control of the plus forced from the control of the plus forced from the control of the control of the plus forced from the control of the plus forced from the control of the control of the plus forced from the control of the cont tackles, four-plus forced fumbles and at least one INT in their rookie season

- · 9/11 vs. G.B.: Made two tackles (one solo) in NFL debut
- · 9/18 at S.D.: Made his first career start at and made three tackles (two solo), including his first career strip-sack in the second quarter
- 9/25 vs. BAL: Registered his second consecutive game with a strip-sack ... One of three players in 2016 to register a sack and a forced fumble in consecutive games, joining Bills LB Lorenzo Alexander and Washington Football Team DE Trent Murphy
- 10/2 vs. IND: Registered four tackles, including 1.0 sack, as well as his first career interception and third career forced fumble ... Only NFL player in 2016 to register 1.0 sack, forced fumble and an INT in the same game
- 10/16 at CHI: Started and made 1.0 sack, becoming the first rookie in team history to register a sack in four consecutive games ... Fourth player in Jaguars history to register a sack in four consecutive games (DE Tony Brackens, DT Rob Meier and DT Gary Walker)
- 11/27 at BUF: Started and picked up his sixth sack of the season 1/1 at IND: Started and registered two solo tackles, including 1.0 sack and one tackle for loss ... His eighth sack of the season broke the rookie sack record held by DE Tony Brackens (7.0 in 1996)

### COLLEGE (AT MARYLAND, 2013-15)

- · As a junior, selected First-Team All-Big Ten by coaches and media
- · Set Maryland's single-season sack record (13.0) as a junior, breaking a record set by DT Mark Duda (1982) and DL Bruce Palmer (1978)
- Posted 37 tackles and 6.0 sacks as a sophomore in 2014
- Appeared in all 13 games as a true freshman

### PERSONAL

- · Majored in African American studies
- · Attended Friendship Collegiate Academy (Washington, D.C.)
- · Named a First-Team Parade All-American and the 2012 D.C. Gatorade Player of the Year
- · Rated a four-star recruit by Rivals
- $\cdot$  Helped lead the school to the DCSAA title as a senior
- $\cdot$  Donated Chromebooks to the Prince George County community in July 2020 to assist with remote learning during COVID-19

#### **REGULAR SEASON STATISTICS** YEAR TEAM GP/GS **TKL SACKS** FF TFL 16/15 20 8.0 30 24 0 10 0 2017 JAX 16/16 12.0 6 2 16/16 25 9.5 0 2018 JAX 28 0 13 0 JAX NFL totals: 4 yrs. 63/62

### Single Game Career Highs

Tackles:

5 (three times, last: 12/15/19 at OAK)

Sacks:

2.5 (twice: last: 11/19/17 at CLE)

Forced fumbles:

2 (twice, last: 11/19/17 at CLE)

Fumble recoveries:

1 (three times, last 11/24/19 at TEN)

Tackles for loss: 4 (12/15/19 at OAK)

POSTSEASO	POSTSEASON CAREER STATISTICS											
YEAR TEAM	GP/GS	TKL	S0L0	ASST	SACKS	FF	FR	PD	TFL			
2017 JAX	3/3	4	3	1	1.0	1	0	1	1			
NFL totals: 4 vrs	s. 3/3	4	3	1	1.0	1	0	1	1			



2019 GAME-BY-GAME STATISTICS									
DATE	OPP	TKL	S0L0	ASST	SACKS	FF	FR	PD	TFL
09/08	vs. Kansas City	3	3	0	0.0	0	0	0	1
09/15	at Houston				Inactive				
09/19	vs. Tennessee	4	2	2	0.0	0	0	0	0
09/29	at Denver	2	1	1	0.0	0	0	1	0
10/06 at Carolina 4 3 1 2.0 1 0 0 1									1
10/13	vs. New Orleans	1	1	0	0.0	0	0	1	0
		2	2	0	0.0	0	0	1	1
10/27	vs. N.Y. Jets	2	2	0	2.0	0	0	0	2
11/03	vs. Houston	5	4	1	0.0	0	0	0	2
	BYE WEEK								
11/17	at Indianapolis	4	4	0	1.0	1	0	0	0
	at Tennessee	2	2	0	1.0	1	1	1	0
12/01		2	2	0	0.0	0	0	0	1
	vs. L.A. Chargers	4	4	0	0.0	0	0	0	1
12/15	at Oakland	5	5	0	2.0	0	0	1	4
12/22	at Atlanta	0	0	0	0.0	0	0	1	0
12/29	vs. Indianapolis	1	1	0	0.0	1	0	0	0
2019 t	otals:	41	36	5	8.0	4	1	6	13


Additional	Statistics:	One INT	returned f	for TD	on 10	/20 at CIN
------------	-------------	---------	------------	--------	-------	------------

201	2018 GAME-BY-GAME STATISTICS									
DATE	OPP	TKL	SOLO	ASST	SACKS	FF	FR	PD	TFL	
09/09	at N.Y. Giants	1	1	0	0.0	0	0	0	0	
09/16		0	0	0	0.0	0	0	0	0	
09/23		2	2	0	0.0	0	0	0	1	
09/30		1	1	0	1.0	0	0	0	1	
10/07		1	1	0	1.0	0	0	0	1	
10/14		4	4	0	2.0	0	0	0	3	
10/21	vs. Houston	0	0	0	0.0	0	0	0	0	
10/28	vs. Philadelphia	2	2	0	1.0	0	0	0	1	
	BYE WEEK									
11/11		2	1	1	0.0	0	0	0	0	
	vs. Pittsburgh	1	1	0	1.0	0	0	0	1	
11/25	at Buffalo	1	1	0	0.0	0	0	0	1	
12/02		4	4	0	1.0	0	0	0	1	
	at Tennessee	0	0	0	0.0	0	0	0	0	
	vs. Washington	2	2	0	0.0	0	0	0	1	
12/23	at Miami	2	2	0	1.0	0	0	0	1	
12/30	at Houston	5	3	2	1.5	0	0	1	_1_	
2018 t	otals:	28	25	3	9.5	0	0	1	13	

201	2017 GAME-BY-GAME STATISTICS									
DATE	OPP	TKL	SOLO	ASST	SACKS	FF	FR	PD	TFL	
09/10	at Houston	4	3	1	2.0	2	1	0	0	
09/17	vs. Tennessee	1	0	1	0.0	0	0	0	0	
09/24		2	2	0	0.0	0	0	0	1	
10/01		2	2	0	2.0	1	0	0	1	
	at Pittsburgh	1	0	1	0.0	0	0	0	0	
	vs. LA Rams	1	1	0	0.0	0	0	0	0	
10/22	at Indianapolis BYE WEEK	4	3	1	2.5	0	0	0	3	
11/05		2	2	0	0.0	0	0	0	1	
11/12	vs. LA Chargers	0	0	0	0.0	0	0	0	0	
11/19		3	2	1	2.5	2	0	0	0	
11/26	at Arizona	2	2	0	1.0	1	0	0	1	
12/03	vs. Indianapolis	2	2	0	0.0	0	0	0	0	
12/10	vs. Seattle	1	1	0	1.0	0	0	0	1	
12/17	vs. Houston	2	1	1	0.0	0	0	0	1	
	at San Francisco	2	2	0	1.0	0	0	0	1	
	at Tennessee	1	1	0	0.0	0	1	0	_0_	
2017 t	otals:	30	24	6	12.0	6	2	0	10	
01/07		1	1	0	0.0	0	0	0	0	
	at Pittsburgh	3	2	1	1.0	1	0	1	1	
01/21	at New England	0	0	0	0.0	0	0	0	0	
Postse	ason totals:	4	3	1	1.0	1	0	1	1	

201	2016 GAME-BY-GAME STATISTICS								
DATE	0PP	TKL	SOLO	ASST	SACKS	FF	FR	PD	TFL
09/11	vs. Green Bay	2	1	1	0.0	0	0	0	0
09/18	at San Diego	3	2	1	1.0	1	0	0	0
09/25	vs. Baltimore	1	1	0	1.0	1	0	0	0
10/02	vs. Indianapolis	4	4	0	1.0	1	0	1	1
	BYE WEEK								
10/16	at Chicago	1	1	0	1.0	0	0	0	1
10/23	vs. Oakland	2	2	0	0.0	0	0	0	0
10/27	at Tennessee	0	0	0	0.0	0	0	0	0
11/06	at Kansas City	1	1	0	0.0	0	0	0	0
11/13	vs. Houston	1	1	0	0.0	0	0	1	0
11/20	at Detroit	1	1	0	1.0	0	0	0	1
11/27	at Buffalo	2	1	1	1.0	0	0	0	1
12/04	vs. Denver	0	0	0	0.0	0	0	0	0
12/11	vs. Minnesota	1	1	0	0.0	1	0	0	0
12/18	at Houston	1	1	0	0.0	0	0	0	0
12/24	vs. Tennessee	1	1	0	1.0	0	0	0	1
31/01	at Indianapolis	2	2	0	1.0	0	0	0	_1_
2016 to	otals:	23	20	3	8.0	4	0	2	6

Additional statistics: One INT on 10/2 vs. IND, 7-yard return







## PARRY NICKERSON



**POSITION: CORNERBACK** 

HT: 5-10 | WT: 182 | DOB: 10-11-1994

**COLLEGE:** TULANE

**HOMETOWN:** NEW ORLEANS. LOUISIANA

ACQ: PRACTICE SQUAD (JAX) 2019 **EXP:** 3RD YEAR



@\_TheRealPnick



@\_TheRealPnick

### TRANSACTIONS

Originally drafted by N.Y. Jets in the sixth round (179th overall) of the 2018 draft ... Traded by N.Y. Jets to Seattle on 8/31/19 ... Signed to the practice squad by Seattle on 9/12/19 ... Waived by Seattle on 10/15/19 ... Signed by Jacksonville on 10/17/19 ... Waived by Jacksonville on 10/21/19 ... Signed by Jacksonville to the practice squad on 10/23/19 ... Promoted by Jacksonville from the practice squad to the 53-man roster on 12/3/19

### PRO (GAMES PLAYED/STARTED - 20/3)

Second-year cornerback who played in all 16 games during his rookie campaign with the N.Y. Jets, posting 19 tackles (16 solo) and one pass defensed

### 2019 (w/ SEA - ps , JAX - 4/1)

Appeared in four games, making one start and collecting three tackles (two solo) ... Spent the preseason and Weeks 2-6 on Seattle's practice squad before being waived and signed by Jacksonville to the team's practice squad prior to Week 7 ... Spent Weeks 8-13 on Jacksonville's practice squad before being activated to the 53-man roster prior to Week 14

- 12/8 vs. LAC: Made his Jaguars debut and saw action on special teams
- 12/29 vs. IND: Made his first start as a Jaguar at cornerback and posted three tackles (two solo)

### 2018 (w/ NYJ - 16/2)

Saw action in all 16 games as a rookie, making two starts ... Collected 19 tackles (16 solo) and one pass defensed

- 9/10 at DET: Made his NFL debut and posted one solo tackle
- 10/7 vs. DEN: Saw action at CB, collecting a career-high six tackles
   10/14 vs. IND: Logged his first career NFL start, amassing four solo tackles and his first career pass defensed

### COLLEGE (AT TULANE, 2013-17)

- · Played five seasons at Tulane where he tallied 188 tackles (152 solo), 31 passes defensed, 16 INTs, eight tackles for loss, four fumble recoveries and three forced fumbles in 48 games played (46 starts)
- Finished his college career with 16 INTs, the second-most in Tulane history, while his 31 passes defensed were the second-most in school history
- · Closed out his senior year (2017) with six INTs, his second season with at least six INTs for the Green Wave and was named a Jim Thorpe Award semifinalist, becoming one of just two of the 12 semifinalists not from a power five conference to be nominated

### PERSONAL

- · Attended West Jefferson (Harvey, La.) High School
- · Co-owner of the E. Robert Art Gallery in New Orleans which features the art of Ernest Roberts ... The gallery, which opened in April of 2019, is one of two Black-owned art galleries in the Lower Garden district of the city

### **REGULAR SEASON STATISTICS**

YEAR	TEAM	GP/GS	TKL	SOLO	ASST	SACKS	FF	FR	PD	INT
2018	NYJ	16/2	19	16	3	0.0	0	0	1	0
2019	JAX	4/1	3	2	1	0.0	0	0	0	0
NFL to	tals: 2 yrs.	20/3	22	18	4	0.0	0	0	1	0

Additional statistics: Four special teams tackles; two in 2018, two in 2019

Single Game Career Highs

Tackles: 6 (twice, last: 10/21/18 vs. MIN) Passes Defensed:

1 (10/14/18 vs. IND)

### 2019 GAME-RY-GAME STATISTICS

2010	JAML DI UAN	AL A	MATE	יייייי					
DATE OPE	ד י	ΓKL	SOLO	ASST	SACKS	FF	FR	PD	INT
09/08 vs.	Kansas City			Not on tear	m				
W/ SEA	·								
09/15 at F	ittsburgh		Р	ractice squ	ıad				
	New Orleans		Р	ractice squ	ıad				
09/29 at A	rizona		Р	ractice squ	ıad				
10/03 vs.			Р	ractice squ	ıad				
10/13 at C	leveland		Р	ractice squ	ıad				
W/JAX				_					
10/20 at C				Inactive					
10/27 vs.	N.Y. Jets			ractice squ					
11/03 vs.			Р	ractice squ	ıad				
	WEEK								
	ndianapolis			ractice squ					
11/24 at T				ractice squ					
	Tampa Bay		Р	ractice squ	ıad				
	Los Angeles	0	0	0	0.0	0	0	0	0
12/15 at C		0	0	0	0.0	0	0	0	0
12/22 at A		0	0	0	0.0	0	0	0	0
	Indianapolis	3	2	1	0.0	0	0	0	0_
2019 totals	i:	3	2	1	0.0	0	0	0	0

### 2018 GAME-BY-GAME STATISTICS

DATE	OPP	TKL	SOLO	ASST	SACKS	FF	FR	PD	INT
09/10	at Detroit	1	1	0	0.0	0	0	0	0
09/16	vs. Miami	0	0	0	0.0	0	0	0	0
09/20	at Cleveland	1	0	2	0.0	0	0	0	0
	at Jacksonville	0	0	0	0.0	0	0	0	0
	vs. Denver	6	6	0	0.0	0	0	0	0
	vs. Indianapolis	4	4	0	0.0	0	0	1	0
10/21	vs. Minnesota	6	5	1	0.0	0	0	0	0
	at Chicago	0	0	0	0.0	0	0	0	0
	at Miami	0	0	0	0.0	0	0	0	0
11/11	vs. Buffalo	0	0	0	0.0	0	0	0	0
	BYE WEEK								
	vs. New England	0	0	0	0.0	0	0	0	0
	at Tennessee	0	0	0	0.0	0	0	0	0
	at Buffalo	0	0	0	0.0	0	0	0	0
	vs. Houston	0	0	0	0.0	0	0	0	0
	vs. Green Bay	0	0	0	0.0	0	0	0	0
	at New England	0	0	0	0.0	0	0	0	0_
2018 t	otals:	19	16	3	0.0	0	0	1	0





## **ANDREW NORWELL**



**POSITION: OFFENSIVE LINEMAN** HT: 6-6 | WT: 325 | DOB: 10-25-1991

**COLLEGE: OHIO STATE** 

**HOMETOWN:** CINCINNATI, OHIO

ACQ: UNRESTRICTED FREE AGENT (CAR) 2018

**EXP:** 7TH YEAR



@AndrewNorwell



@A\_Norwell68

### TRANSACTIONS

Originally drafted by Carolina as an undrafted rookie on 5/16/14 ... Signed as an unrestricted free agent by Jacksonville on 3/15/17 ... Placed on injured/ reserve on 11/27/18

### PRO (GAMES PLAYED/STARTED - 82/81, 5/5)

- · Has appeared in 82 games throughout his six-year career, making 81 starts
- Named Associated Press All-Pro First Team in 2017

### <u> 2019 (w/ JAX - 16/16)</u>

Started all 16 games at left guard ... Part of an offensive line that helped RB Leonard Fournette gain 1,674 yards from scrimmage ... Fournette became the only Jaguars player since 2011 to post at least 1,500 scrimmage yards in a single

- · 9/29 at DEN: Started at left guard, aiding in RB Leonard Fournette's career-high 225 yards rushing and an average of 7.1 yards per carry ... The team finished with 269 total net rushing yards, the second-most in franchise
- · 10/6 at CAR: Started and helped RB Leonard Fournette eclipse the 100yard mark in back-to-back games for the first time since Fournette's rookie season in 2017
- 10/20 at CIN: Started at left guard, paving the way for RB Leonard Fournette's 131 yards rushing

### <u> 2018 (w/ JAX - 11/11)</u>

- Appeared in 11 contests for the Jaguars, starting each contest at left guard • 9/9 at NYG: Started at left guard and helped the team rush for 137 yards in his Jaguars debut
- · 9/16 vs. N.E.: Started at left guard and was part of the unit that did not allow a sack
- · 9/30 vs. NYJ: Started at left guard and helped the team rush for 126 yards • 11/11 at IND: Started at left guard and did not allow a sack while playing
- all 75 offensive plays
- · 11/18 vs. PIT: Started at left guard and helped the team rush for 179 yards

### 2017 (w/ CAR - 16/16, 1/1)

Led an offensive line that paved the way for the NFL's fourth-ranked ground attack to rush for 2,102 yards (131.3 rushing yards per game) ... Part of a unit that allowed just 35 sacks on the season

### 2016 (w/ CAR - 16/16)

Started at left guard for the first time in his career and was the team's only offensive lineman to start all 16 games at the position in which he opened the season ... Carolina boasted the 10th-ranked rushing attack and averaged 113.4 yards per game ... Contributed to a Panthers offense that averaged a 31:44 time of possession, the third-highest mark in team history

### 2015 (w/ CAR - 13/13, 3/3)

Started 13 regular season games and all three postseason contests, including Super Bowl 50 vs. Denver ... Helped the team set a franchise-record and NFLleading 500 points scored


### 2014 (w/ CAR - 10/9, 2/2)

Opened holes for the Panthers to rank seventh in the NFL in rushing, including a league-leading 975 yards over the last five games

### COLLEGE (AT OHIO STATE, 2010-13)

- · Played in 50 games with 39 starts at Ohio State
- · Three-time All-Big Ten Conference selection
- · Started final 34 games of career at left guard
- · Graduated with a degree in communications

- · Attended Anderson (Cincinnati, Ohio) High School
- · Started the Andrew Norwell Foundation which focuses on feeding children in Ohio, North Carolina and Florida
- · Hosted 250 children from the Boys and Girls Club of Northeast Florida to a Thanksgiving feast during the 'Turkey Time With the O-Line' event in 2019
- · Recently adopted a sheepadoodle puppy named Yogi the Bear with his wife, Brooke .. The couple married during the 2020 offseason







## JAMES O'SHAUGHNESSY



**POSITION: TIGHT END** 

HT: 6-4 | WT: 245 | DOB: 1-14-1992

**COLLEGE:** ILLINOIS STATE

**HOMETOWN: NAPERVILLE, ILLINOIS** ACQ: WAIVERS (NEW ENGLAND) 2017

2018 totals:

**EXP: 6TH YEAR** 



@J0Shaughnessy80



@Joshaughnessy88

### **TRANSACTIONS**

Originally drafted by Kansas City in the fifth round (173rd overall) in the 2015 NFL Draft ... Traded to New England with a 2017 sixth-round draft selection (216th overall) in exchange for a 2017 fifth-round draft selection (183rd overall) on 4/29/17 ... Waived by New England on 9/2/17 ... Claimed off waivers by Jacksonville on 9/3/17... Re-signed by Jacksonville on 3/21/19 ... Placed on injured reserve by Jacksonville on 10/9/19

### PRO (GAMES PLAYED/STARTED - 58/21. 4/2)

Has appeared in 58 games, making 21 starts, over five seasons, recording 60 receptions for 602 yards and three TDs over that time

### 2019 (w/ JAX - 5/5)

Started in the first five games of the season before suffering a season-ending knee injury in Week 5 at Carolina ... Totaled 14 receptions for 153 yards (10.9 rec. avg.) and two TDs

- 9/19 vs. TEN: Started and caught two passes for 18 yards and one TD
- 9/29 at DEN: Started and hauled in his only reception for an 18-yard TD, his second consecutive game with a receiving TD
- 10/6 at CAR: Started and recorded three receptions for 57 yards (19.0) avg.) before exiting the game with a knee injury

### 2018 (w/ JAX - 14/9)

Recorded career-highs in receptions (24) and receiving yards (214)

11/11 at IND: Started and tied for the team-lead with five receptions for 46 yards, including a 4-yard reception from P Logan Cooke on a fake field goal, which set up RB Leonard Fournette's receiving TD

#### 2017 (w/ JAX - 16/1, 3/2)

Appeared in all 16 games and recorded 14 receptions for 149 yards and one TD 12/3 vs. IND: Recorded one reception for 29 yards on a fake punt from P **Brad Nortman** 

- 12/24 at S.F.: Recorded five receptions for 39 yards and his first career TD
- · 1/14 at PIT: Recorded one reception for 19 yards in the AFC Divisional round

### 2016 (w/ K.C. - 16/3, 1/0)

Appeared in all 16 games, making three starts and recorded two receptions

### 2015 (w/ K.C. - 7/3)

Appeared in seven games, making three starts and recorded six receptions for 87 yards ... Was placed on injured reserve on 11/17/15

### <u>College (at Illinois State, 2010-14)</u>

- Played in 49 games with 37 starts, totaling 67 receptions for 1,170 yards and
- · Earned Second-Team All-Missouri Valley Football Conference honors as a senior after totaling 29 receptions for 544 yards and nine TDs

### PERSONAL

- · Attended Naperville North (Ill.) High School
- · Three-year letterman
- · Engaged to Ava in the 2020 offseason

REG	REGULAR SEASON STATISTICS										
YEAR	TEAM	GP/GS	NO	YDS	AVG	LG	TD				
2015	K.C.	7/3	6	87	14.5	30	0				
2016	K.C.	16/3	2	-1	-0.5	0	0				
2017	JAX	16/1	14	149	10.6	29	1				
2018	JAX	14/9	24	214	8.9	17	0				
2019	JAX	5/5	14	153	10.9	35	2				
NFL to	tals: 5 vrs.	58/21	60	602	10.0	35	3				

### Single Game Career Highs

Receptions:

5 (twice, last: 11/11/18 at IND)

Receiving TDs:

1 (three times, last: 9/29/19 at DEN)

Receiving yards: 57 (10/6/19 at CAR)

Receiving long: 35 (10/6/19 at CAR)

POS	POSTSEASON CAREER STATISTICS									
YEAR	TEAM	GP/GS	NO	YDS	AVG	LG	TD			
2016	K.C.	1/0	0	0	0.0	-	0			
2017	JAX	3/2	2	23	11.5	19	0			
NFL tot	als: 5 yrs.	4/2	2	23	11.5	19	0			
2010 CAME BY CAME STATISTICS										

ZUIS	PAWE-RA-PAWI	E STAT	0	72		
DATE	OPP	RECs	YDS	AVG.	LG	TD
09/08	vs. Kansas City	4	32	8.0	9	0
09/15	at Houston	4	28	7.0	10	0
09/19	vs. Tennessee	2	18	9.0	11	1
09/29	at Denver	1	18	18.0	18t	1
10/06	at Carolina	3	57	19.0	35	0
10/13	vs. New Orleans			Injured reserve		
10/20	at Cincinnati			Injured reserve		
10/27	vs. N.Y. Jets			Injured reserve		
11/03	vs. Houston			Injured reserve		
	BYE WEEK			Injured reserve		
11/17	at Indianapolis			Injured reserve		
11/24	at Tennessee			Injured reserve		
12/01	vs. Tampa Bay			Injured reserve		
12/08	vs. L.A. Chargers			Injured reserve		
12/15	at Oakland			Injured reserve		
12/22	at Atlanta			Injured reserve		
12/29	vs. Indianapolis			Injured reserve		
2019 tota	ıls:	14	153	10.9	35	2

2017 10	lals.	14	133	10.7	33	
2018	B GAME-BY-GAME	STATI	STICS			
DATE	0PP	RECs	YDS	AVG.	LG	TD
09/09	at N.Y. Giants	0	0	0.0	-	0
09/16	vs. New England	1	17	17.0	17	0
09/23	vs. Tennessee	0	0	-	-	0
09/30	vs. N.Y. Jets	2	28	14.0	17	0
10/07	at Kansas City	3	27	9.0	11	0
10/14	at Dallas	3	29	9.7	17	0
10/21	vs. Houston			Inactive		
10/28	vs. Philadelphia			Inactive		
	BYE WEEK					
11/11	at Indianapolis	5	46	9.2	17	0
11/18	vs. Pittsburgh	1	4	4.0	4	0
11/25	at Buffalo	0	0	00	-	0
12/02	vs. Indianapolis	2	19	9.5	14	0
12/06	at Tennessee	3	12	4.0	7	0
12/16	vs. Washington	1	7	7.0	7	0
12/23	at Miami	0	0	0.0	-	0
12/30	at Houston	3	25	8.3	10	0

24

214

8.9

17

0

2017	2017 GAME-BY-GAME STATISTICS										
DATE	0PP	RECs	YDS	AVG.	LG	TD					
09/10	at Houston	1	18	18.0	18	0					
09/17	vs. Tennessee	0	0	-	-	0					
09/24	vs. Baltimore	1	12	12.0	12	0					
10/01	at N.Y. Jets	0	0	-	-	0					
10/08	at Pittsburgh	0	0	-	-	0					
10/15	vs. L.A. Rams	2	11	5.5	9	0					
10/22	at Indianapolis	0	0	-	-	0					
	BYE WEEK										
11/05	vs. Cincinnati	1	6	6.0	6	0					
11/12	vs. L.A. Chargers	0	0		-	0					
11/19	at Cleveland	1	12	12.0	12	0					
11/26	at Arizona	1	7	7.0	7	0					
12/03	vs. Indianapolis	1	29	29.0	29	0					
12/10	vs. Seattle	0	0	-	-	0					
12/27	vs. Houston	1	15	15.0	15	0					
12/24	at San Francisco	5	39	7.8	11	1					
12/31	at Tennessee	0	0	-	-	0					
2017 to	tals:	14	149	10.6	29	1					
01/07	vs. Buffalo	0	0	-	_	0					
01/14	at Pittsburgh	1	19	19.0	19	0					
01/21	at New England	1	4	4.0	4	<u>0</u>					
Postsea	son totals:	2	23	11.5	19	0					





## **JOSH OLIVER**



**POSITION: TIGHT END** 

HT: 6-5 | WT: 249 | DOB: 3-21-1997

**COLLEGE:** SAN JOSE STATE

HOMETOWN: PASO ROBLES, CALIFORNIA ACQ: THIRD ROUND (69TH) OF 2019 DRAFT

**EXP: 2ND YEAR** 



@Josh0\_3



@Joshhhh\_89

### **TRANSACTIONS**

Originally drafted by Jacksonville in the third round (69th overall) of the 2019 draft ... Placed on injured reserve by Jacksonville on 11/18/19

### PRO (GAMES PLAYED/STARTED - 4/1)

Second-year TE played in four games while battling hamstring and back injuries during his rookie season

### 2019 (w/ JAX - 4/1)

Saw action in four games, making one start, during his rookie campaign ... Was inactive in Weeks 1-6 with a hamstring injury suffered in the preseason ... Suffered a season-ending back injury in Week 11 at Indianapolis and was placed on the reserve/injured list ... Totaled three receptions for 15 yards (5.0 rec. avg.) on the season

- 10/20 at CIN: Made his NFL debut, playing 25 snaps at tight end
- 10/27 vs. NYJ: Saw action at tight end and caught his first NFL pass for 6 vards
- 11/17 at IND: Recorded his first career start at tight end and caught one pass for 5 yards

### COLLEGE (AT SAN JOSE STATE, 2015-18)

- · Appeared in 49 games with 36 starts in four seasons with the Spartans
- Three-time Academic All-Mountain West award winner and a recepient of the Arthur Ashe Jr. Sports Scholar Award in 2017
- Became the fourth tight end in school history with 1,000-plus career receiving yards
- · Competed in the 2019 Senior Bowl
- Ranked third nationally among FBS tight ends and led the team with 56 receptions during his senior campaign in 2018

### PERSONAL

- $\cdot$  Played tight end, defensive end and linebacker at Paso Robles (Calif.) High School
- · Was also a forward on the basketball team
- · Father, Rene, played college football for Cal Poly
- Uncle, Clancy, was a defensive back for the Pittsburgh Steelers and St. Louis Cardinals
- · Second cousin, Darren, pitches in the MLB

REGULAR SEASON RECEIVING STATISTICS										
YEAR	TEAM	GP/GS	RECs	YDS	AVG.	LG	TD			
2019	JAX	4/1	3	15	5.0	6	0			
NFL totals: 1 yr.		4/1	3	15	5.0	6	0			

2019 GAME-BY-GAME STATISTICS										
DATE	OPP	RECs	YDS	AVG.	LG	TD				
09/08	vs. Kansas City			Inactive						
09/15	at Houston			Inactive						
09/19	vs. Tennessee			Inactive						
09/29	at Denver			Inactive						
10/06	10/06 at Carolina Inactive									
10/13	vs. New Orleans			Inactive						
10/20	at Cincinnati	0	0	-	-	0				
10/27	vs. N.Y. Jets	1	6	6.0	6	0				
11/03	vs. Houston	1	4	4.0	4	0				
	BYE WEEK									
11/17	at Indianapolis	1	5	5.0	5	0				
11/24	at Tennessee			Injured reserve						
12/01	vs. Tampa Bay			Injured reserve						
12/08	vs. Los Angeles			Injured reserve						
12/15	at Oakland			Injured reserve						
12/22	at Atlanta			Injured reserve						
12/29	vs. Indianapolis			Injured reserve						
2019 totals: 3 15 5.0 6 0										

### **44 77** NOTE THE QUOTES: ON JOSH OLIVER

"He's got excellent size and length. He's got speed. And he's got toughness. He has the ability to do it all. He has good hands. He showed savvy in route-running as far as finding those zone windows and understanding if a defender has leverage. He can break routes and come back friendly to the quarterback. He [is a player] who can do it all.


- Tight Ends Coach Ron Middleton

"I feel like I improved – getting used to the speed of the game. I think those games were crucial for me just to get out on the field. I never got to go through preseason. I never got to go through any of the games, so actually having NFL reps under my belt – I think that's a huge thing going forward into year two. I know what to expect in a game. I know what to expect when we're traveling. I have a good feel for what's going on. The next step is just going out there and playing."

- TE Josh Oliver







## **MATTHEW ORZECH**



**POSITION: LONG SNAPPER** 

HT: 6-3 | WT: 246 | DOB: 4-12-1995

**COLLEGE: AZUSA PACIFIC** 

HOMETOWN: MENIFEE, CALIFORNIA ACQ: WAIVERS (BALTIMORE) 2019

**EXP: 2ND YEAR** 



@MatthewOrzech46

### **TRANSACTIONS**

Originally signed by Baltimore as an undrafted rookie on May 3, 2019 ... Waived by Baltimore on 8/30/19 ... Claimed off waivers from Baltimore by Jacksonville on 9/1/19

### PRO (GAMES PLAYED - 16)

Second-year long snapper handled the team's long snapping duties in 2019, appearing in all 16 games

### 2019 (w/ JAX - 16)

Handled the team's long snapping duties in all 16 games, aiding in K Josh Lambo's franchise record for the most FGs in a single season (33) ... Contributed to P Logan Cooke and Lambo becoming the first teammates to lead the league in net punting avg. (44.5, min. 10 punts) and field goal percentage (97.1, min. 10 attempts) since net punting average first began being tracked in 2000 ... Spent the offseason with Baltimore before being waived and claimed by Jacksonville prior to Week 1

- $\cdot$  9/29 at DEN: Handled the team's long snapping duties in Week 4, including on K Josh Lambo's game-winning 33-yard FG
- 12/29 vs. IND: Handled the team's long snapping duties in Week 17, including two 50-plus yard FGs from K Josh Lambo

### COLLEGE (AT AZUSA PACIFIC, 2013-18)

- $\boldsymbol{\cdot}$  Appeared in 45 games (eight starts) as a tight end and special teams player for the Cougars
- As a senior in 2018, tallied eight receptions for 139 yards while also recording seven special teams tackles
- $\cdot$  As a junior, appeared in all 10 games for the Cougars as a reserve tight end and blocking specialist while also handling the long snapping duties
- Played in all 11 games as a sophomore reserve tight end in 2014
  Played in 11 games as a long snapper during his freshman campaign in 2013

- · Attended Paloma Valley (Menifee, Calif) High School where he played tight end and defensive end
- Married his wife, Destiny, in April 2019
- $\cdot$  As a senior in 2012, helped lead the Wildcats to a 9-4 record, tallying six receptions for 97 yards and one TD along with 55 tackles (18 solo) and 9.0 sacks
- · Also lettered two years in baseball as a pitcher and first baseman
- · His father, Matt Orzech, played football at Iowa State
- Last name pronounced is ORR-zeck







## **DEVINE OZIGBO**



**POSITION: RUNNING BACK** 

HT: 6-0 | WT: 225 | DOB: 10-2-1996

**COLLEGE: NEBRASKA** 

**HOMETOWN: SACHSE, TEXAS** 

ACQ: WAIVERS (NEW ORLEANS) 2019

**EXP: 2ND YEAR** 



@TrulyDevine\_22

### **TRANSACTIONS**

Originally signed by New Orleans as an undrafted rookie on 5/6/19 ... Waived by New Orleans on 8/31/19 ... Claimed off waivers by Jacksonville on 9/1/19

### PRO (GAMES PLAYED/STARTED - 10/0)

· Second-year running back appeared in 10 games during his rookie year

### 2019 (w/ JAX - 10/0)

Appeared in 10 games during his rookie campaign, rushing nine times for 27 yards while hauling in three receptions for 23 yards ... Spent the offseason with New Orleans before being claimed off waivers by Jacksonville prior to Week 1

- 10/6 at CAR: Appeared in his first career NFL game, seeing action on special teams
- 11/3 vs. HOU: Saw action on offense and special teams, collecting his first career special teams tackle
- 12/29 vs. IND: Saw action at running back, rushing nine times for 27 yards while hauling in three passes for 23 yards

### COLLEGE (AT NEBRASKA, 2015-18)

- Was a three-year starter for Nebraska, playing in 41 games with 20 starts and finishing his college career with 419 carries for 2,196 yards (5.2 avg.) and 21 TDs, while also adding 49 receptions for 488 yards (10.0 avg.)
- TDs, while also adding 49 receptions for 488 yards (10.0 avg.)

  In 2018, appeared in 12 games and was Nebraska's leading rusher with 155 carries for 1,082 yards (7.0 avg.) and 12 rushing TDs, earning Third-Team All-Big Ten recognition
- Appeared in 10 games in 2017 and was Nebraska's leading rusher with 129 carries for 493 yards (3.8 avg.) and three TDs, earning Honorable-Mention All-Big Ten honors

### **PERSONAL**

- Attended Sachse (Texas) High School where he earned First-Team All-District
- 11 honors in the 5A ranks for his outstanding play as a senior
- $\cdot$  Ranked among the nation's top 60 RBs by Rivals.com, 247 Sports and ESPN
- · Participated in track, helping the school earn a top-five district finish in 2014

### REGULAR SEASON STATISTICS

					JSHIN				RECEIVING					
YEAR	TEAM	GP/GS	N0	YDS	AVG	LG	TD	NO	YDS	AVG	LG	TD		
2019	JAX	10/0	9	27	3.0	9	0	3	23	7.7	12	0		
		10/0	9	27	3.0	9	0	3	23	7.7	12	0		

Single Game Career Highs

 Rushing attempts:
 Rushing yards:

 9 (12/29/19 vs. IND)
 27 (12/29/19 vs. IND)

 Receptions:
 Receiving yards:


 3 (12/29/19 vs. IND)
 23 (12/29/19 vs. IND)

Additional Statistics: Two special teams tackles in 2019

#### 2019 GAME-BY-GAME STATISTICS RUSHING RECEIVING 0PP YDS AVG LG TD YDS AVG LG TD 09/08 vs. Kansas City Inactive 09/15 at Houston Inactive 09/19 vs. Tennessee Inactive 09/29 at Denver Inactive 10/06 at Carolina 10/13 vs. New Orleans 0 0 10/20 at Cincinnati Inactive 10/27 vs. N.Y. Jets Inactive 11/03 vs. Houston U 0 BYE WEEK 11/17 at Indianapolis 11/24 at Tennessee 0 0 n 0 0 12/01 vs. Tampa Bay 12/08 vs. Los Angeles 0 0 0 0 0 12/15 at Oakland 0 0 n n 0 12/22 at Atlanta 0 0 0 0 0 12/29 vs. Indianapolis 7.7 3.0 12 2019 totals: 12







## **BRIAN PRICE**



POSITION: DEFENSIVE TACKLE HT: 6-3 | WT: 322 | DOB: 6-24-1994 COLLEGE: TEXAS AT SAN ANTONIO HOMETOWN: LAFAYETTE, INDIANA

ACQ: FREE AGENT 2019

**EXP:** 3RD YEAR

### **TRANSACTIONS**

Originally signed by Green Bay as an undrafted free agent on 5/6/16 ... Waived on 9/3/16 ... Signed by Green Bay to the practice squad on 9/4/16 ... Promoted to the 53-man active roster on 9/22/16 ... Waived on 10/15/16 ... Signed by Green Bay to the practice squad on 10/16/16 ... Waived on 9/2/17 ... Claimed off waivers by Dallas on 9/3/17 ... Waived on 9/2/18 ... Claimed off waivers by Oakland on 9/3/18 ... Waived on 9/18/18 ... Signed to Cleveland's practice squad on 9/21/18 ... Promoted to the 53-man active roster on 10/4/18 ... Waived on 8/31/19 ... Signed by Indianapolis to the practice squad on 9/2/19 ... Waived on 10/1/19 ... Signed with the Jaguars practice squad on 10/23/19

### PRO (GAMES PLAYED/STARTED - 22/0)

Third-year defensive tackle who has played in 22 career games and spent time with six different teams

### 2019 (w/ JAX - 0/0, w/ IND - 0/0)

Spent the first four weeks of 2019 on the Colts' practice squad prior to being signed to Jacksonville's practice squad on 10/23 ... Placed on the Jaguars' practice squad/injured list on 11/27

### 2018 (w/ CLE - 12/0, w/ Oakland - 1/0)

Played in Cleveland's final 12 games, recording 11 tackles (six solo) after spending offseason and training camp with Green Bay ... Member of Oakland's active roster for Weeks 1-2

### 2017 (w/ DAL - 8/0)

Played in the first eight games of the season for the Cowboys, totaling eight total tackles and one pass defensed ... Placed on injured reserve on 11/8

### 2016 (w/ G.B. - 1/0)

Played in one game in Green Bay prior to spending the majority of the season on the team's practice squad

### COLLEGE (AT TEXAS AT SAN ANTONIO, 2013-15)

- Appeared in 31 games, starting 13 over a three-year span at the University of Texas San Antonio and accumulating 81 tackles, six tackles for loss and 3.0 sacks
- · Totaled a career-high 33 tackles and 2.0 sacks as a senior in 2015
- · Played in 12 games as a freshman and posted 25 tackles

### PERSONAL

- Attended McCutcheon (Lafayette, Ind.) High School and earned all-state, all-conference and all-area honors following both his junior and senior seasons
- Member of the track and field team, participating in the shot put and discusthrow

REGULAR SEASON STATISTICS									
YEAR TEAM	GP/GS	TKL	S0L0	ASST	SACKS	FF	FR	PD	TFL
2016 G.B.	1/0	0	0	0	0.0	0	0	0	0
2017 DAL	8/0	8	5	3	0.0	0	0	1	0
2018 OAK/CLE	13/0	12	6	6	0.0	0	0	0	1
2019 JAX/IND	0/0	0	0	0	0.0	0	0	0	0
NFL totals: 2 yrs.	22/0	20	11	9	0.0	0	0	1	1


### Single Game Career Highs

**Tackles:** 5 (12/2/18 at HOU)

Tackles for loss: 1 (12/15/18 at DEN)

**Passes defensed** 1 (10/22/17 at S.F.)

2018 GAME-BY-GAME STATISTICS									
DATE	0PP	TKL	S0L0	ASST	SACKS	FF	FR	PD	TFL
W/ OAK									
	vs. LAR				Inactive				
09/15	at Denver	1	0	1	0.0	0	0	0	0
W/CL									
	vs. N.Y. Jets				actice squ				
	at Oakland			Pr	actice squ	ad			
	vs. Baltimore	0	0	0	0.0	0	0	0	0
	vs. L.A. Chargers	2	1	1	0.0	0	0	0	0
	at Tampa Bay	0	0	0	0.0	0	0	0	0
	at Pittsburgh	2	1	1	0.0	0	0	0	0
	vs. Kansas City	0	0	0	0.0	0	0	0	0
11/11	vs. Atlanta	0	0	0	0.0	0	0	0	0
BYE W	EEK								
11/25	at Cincinnati	1	0	1	0.0	0	0	0	0
	at Houston	5	3	2	0.0	0	0	0	0
	vs. Carolina	0	0	0	0.0	0	0	0	0
	at Denver	1	1	0	0.0	0	0	0	1
12/23	vs. Cincinnati	0	0	0	0.0	0	0	0	0
12/30	at Baltimore	0	0	0	0.0	0	0	0	0
2018 t	otals:	12	6	6	0.0	0	0	0	1



## WILL RICHARDSON JR.



**POSITION: OFFENSIVE LINEMAN** HT: 6-6 | WT: 306 | DOB: 1-4-1996 **COLLEGE:** NORTH CAROLINA STATE

HOMETOWN: BURLINGTON, NORTH CAROLINA

ACQ: FOURTH ROUND (129TH) OF 2018 DRAFT **EXP:** 3RD YEAR

@Will\_MadlyLoved

@Will\_MadlyLoved



Originally drafted by Jacksonville in the fourth round (129th overall) of the 2018 draft ... Placed on injured reserve on 10/20/18

### PRO (GAMES PLAYED - 15/2)

· Third-year offensive lineman who has seen action at guard and tackle

### 2019 (w/ JAX - 15/2)

Saw action in 15 games, starting two at left tackle for injured OL Cam Robinson during Weeks 1-2
• 9/8 vs. K.C.: Made his NFL debut with a start at left tackle

- · 9/29 at DEN.: Saw action at right guard, rotating with OL A.J. Cann and aiding in RB **Leonard Fournette's** career-high 225 yards rushing and average of 7.1 yards per carry ... The team finished with 269 total net rushing yards, the second-most in franchise history
- 10/6 at CAR: Saw 45 snaps at right guard helping RB Leonard Fournette eclipse the 100-yard mark in back-to-back games for the first time since Fournette's rookie season in 2017


### 2018 (w/ JAX - 0/0)

Inactive for the first five games of the season, before being active in Week 6 but not playing ... Placed on injured reserve on Oct. 20

### COLLEGE (AT NORTH CAROLINA STATE, 2014-17)

- Appeared in 34 games with 32 starts at offensive tackle for the Wolfpack
- · Started all 11 games and was named Second-Team All-ACC by the league and the Atlantic Coast Sports Media Association in 2017 and was part of an offensive line that ranked second in the Power 5 in sacks allowed
- Did not allow a sack during his senior season in 2017

- · Attended Cummings (Burlington, N.C.) High School, where he was a two-time Burlington Times-News All-Region Selection
- Special talents includes beat boxing
- · Started a podcast in the Summer of 2020 called "The Sideline Story" and has interviewed several teammates







## **CAM ROBINSON**



**POSITION:** OFFENSIVE LINEMAN **HT:** 6-6 | **WT:** 320 | **DOB:** 10-9-1995

**COLLEGE:** ALABAMA

HOMETOWN: WEST MONROE, LOUISIANA ACQ: SECOND ROUND (34TH) OF 2017 DRAFT

**EXP:** 4TH YEAR



@CRobinson\_68



@ \_CRob68

### **TRANSACTIONS**

Drafted by Jacksonville in the second round (34th overall) of the 2017 draft on choice obtained from Seattle for Jaguars' second-round (35th) and sixth-round (187th overall) picks ... Placed on injured/reserve on 9/17/18

### PRO (GAMES PLAYED/STARTED - 31/31, 3/3)

- Fourth-year offensive lineman who has started in all 31 games he has appeared in at left tackle
- Started in the team's first two games in 2018 before suffering a season-ending knee injury

### 2019 (w/ JAX - 14/14)

Saw action and started in 14 games at left tackle after missing the first two weeks of the season with a knee injury ... Part of an offensive line that helped RB **Leonard Fournette** gain 1,674 yards from scrimmage ... Fournette became the only Jaguars player since 2011 to post at least 1,500 scrimmage yards in a single season ... Winner of the 2019 Ed Block Courage Award

• 9/29 at DEN: Started and aided in RB Leonard Fournette's career-high 225 yards rushing and an average of 7.1 yards per carry ... The team finished with 269 total net rushing yards, the second-most in franchise history

• 10/6 at CAR: Started at left tackle, helping RB Leonard Fournette eclipse the 100-yard mark in back-to-back games for the first time since Fournette's rookie season in 2017

#### 2018 (w/ JAX - 2/2)

Started in the first two games of the season before having his 2018 campaign end early due to a knee injury

• 9/9 at NYG: Started at left tackle and helped the team rush for 137 yards • 9/16 vs. N.E.: Started at left tackle, but left the game in the first quarter

### 2017 (w/ JAX - 15/15, 3/3)

with a knee injury and did not return

Part of an offensive line that helped the team lead the league in rushing for the first time in franchise history and allowed a franchise-low 24 sacks

- 9/10 at HOU: Made his NFL debut and started at left tackle and helped pave the way for the team to rush for 155 yards ... Did not allow a sack
- · 9/24 vs. BAL: Started and helped the team rush for 166 yards
- 10/8 at PIT: Started at left tackle and helped the team rush for 231 yards
- 11/5 vs. CIN: Started at left tackle and helped the team rush for 149 yards
- 12/10 vs. SEA: Started at left tackle and helped the team rush for 156 yards and did not allow a sack
- $\cdot$  1/14 at PIT: Started and helped the team rush for 164 yards and did not allow a sack

### COLLEGE (AT ALABAMA, 2014-16)

- · Started all 43 games at left tackle during his three seasons in Tuscaloosa
- Paved the way for 28 100-yard rushing performances
- Unanimous Áll-American and Outland Trophy winner, given annually to the nation's top interior lineman on offense or defense and in 2015
- Named First-Team All-SEC by both the conference coaches and the Associated Press
- Earned Freshman All-American honors by Sporting News and the Football Writers Association of America

- $\cdot$  Played at West Monroe (Louisiana) High School for Head Coach **Jerry Arledge**
- · Parade Magazine All-American
- · First-Team All-USA selection by the USA Today
- Rated as the No. 2 player in the nation by Scout.com
- $\cdot$  ESPN rated him the No. 1 offensive tackle, No. 2 player in the state and No. 2 prospect in the ESPN 300







## **DONTAVIUS RUSSELL**



**POSITION:** DEFENSIVE TACKLE **HT:** 6-3 | **WT:** 320 | **DOB**: 9-18-1995

**COLLEGE:** AUBURN

HOMETOWN: CARROLLTON, GEORGIA

ACQ: SEVENTH ROUND (235TH) OF 2019 DRAFT EXP: 2ND YEAR

@DRuss55

@Russ\_Dont95

## **TRANSACTIONS**

Originally drafted by Jacksonville in the seventh round (235th overall) of the 2019 draft

## PRO (GAMES PLAYED/STARTED - 3/0)

· Second-year defensive tackle who was drafted by Jacksonville in the seventh round (235th overall) of the 2019 draft

## 2019 (w/ JAX - 3/0)

Appeared in three games during his rookie campaign and notched four tackles (three solo)

- $\cdot$  9/8 vs. K.C.: Made his NFL debut, seeing action at defensive tackle and registering one tackle
- 11/24 at TEN: Posted a career-best three tackles (two solo)

## COLLEGE (AT AUBURN, 2015-18)

- Played in 52 collegiate games (49 starts) and made 153 tackles (57 solo), 17 tackles for loss, 6.0 sacks, five passes defensed, one forced fumble and one fumble recovery
- Played in all 13 games as a senior in 2018, registering 36 tackles, six tackles for loss and 1.5 sacks

## PERSONAL

- $\cdot$  Played at Carrollton (Ga.) High School and recorded 62 tackles, 7.5 tackles for loss and 3.0 sacks as a senior, earning first-team all-state honors
- · Uncle, **Dennis Wallace**, played at Auburn
- Majored in health services administration because his mother was a nurse and he was always around a hospital setting growing up

## THE DONTAVIUS RUSSELL FILE

What fans would be surprised to know about him: I really enjoy cooking. I cook for my family all the time. My favorite thing to cook is steak.

**On his hidden talents:** I really enjoy singing. If you get to close to me, you'll know I sing all the time.

On who is most responsible for getting him to this point: I think my mother and father are probably the most important. They both looked after me with academics and athletics.

**Best advice ever received:** Not to listen to what people tell you that you can and can't do.


## REGULAR SEASON STATISTICS

YEAR TEA	M GP/GS	TKL	SOLO	ASST	SACKS	FF	FR	PD	TFL
2019 JA	( 3/0	4	3	1	0.0	0	0	0	0
NFL totals: 1	yr. 3/0	4	3	1	0.0	0	0	0	0

201	2019 GAME-BY-GAME STATISTICS										
DATE	0PP	TKL	SOLO	ASST	SACKS	FF	FR	PD	TFL		
09/08	vs. Kansas City	1	1	0	0.0	0	0	0	0		
	at Houston	0	0	0	0.0	0	0	0	0		
	vs. Tennessee				Inactive						
	at Denver				Inactive						
	at Carolina				Inactive						
	vs. New Orleans				Inactive						
	at Cincinnati				Inactive						
	vs. N.Y. Jets				Inactive						
	vs. Houston				Inactive						
BYE W											
11/17	at Indianapolis				Inactive						
	at Tennessee	3	2	1	0.0	0	0	0	0		
	vs. Tampa Bay				Inactive						
	vs. L.A. Chargers				Inactive						
	at Oakland				Inactive						
	at Atlanta				Inactive						
	vs. Indianapolis				Inactive						
2019 t	otals:	4	3	1	0.0	0	0	0	0		







## JOE SCHOBERT





**POSITION:** LINEBACKER

HT: 6-1 | WT: 245 | DOB: 11-6-93

**COLLEGE:** WISCONSIN

**HOMETOWN:** WAUKESHA, WISCONSIN

ACQ: UNRESTRICTED FREE AGENT (CLE) 2020

**EXP: 5TH YEAR** 



@TheSchoGoesOn53



@TheSchoGoesOn

## **TRANSACTIONS**

Originally drafted by Cleveland in the fourth round (99th overall) of the 2016 NFL Draft ... Signed as an unrestricted free agent by Jacksonville on 4/15/20

## PRO (GAMES PLAYED/STARTED - 61/49)

- · Fifth year linebacker who has appeared in 61 games and career totals include 394 tackles (228 solo), 20 passes defensed, 8.5 sacks, seven forced fumbles and six INTs
- · Since 2017, Schobert's 378 tackles are the fourth-most in the NFL

## 2019 (w/ CLE - 16/16)

Started all 16 games and registered a team-leading 133 tackles and two forced fumbles ... Posted career highs in passes defensed (nine) and INTs (four) ... Only player in the NFL in 2019 to tally at least 130 tackles and at least four INTs ... Recorded five games with double-digit tackles

- 9/16 at NYJ: Totaled 13 tackles and one forced fumble in a 23-3 victory
- · 9/29 at BAL.: Recorded a team-leading 16 tackles and 1.0 sack
- · 11/14 at PIT.: Totaled 10 tackles, four passes defensed and a career-high two INTs
- 11/24 vs. MIA.: Earned AFC Defensive Player of the Week and became the sixth linebacker in NFL history and first since 2005 to have at least two INTs in consecutive games ... Recorded four tackles, four passes defensed and two INTs

### 2018 (w/ CLE - 13/13)

Played in 13 games and recorded 103 tackles, six passes defensed, 3.0 sacks, two forced fumbles, two fumble recoveries and one INT

- · 9/20 vs. NYJ: Totaled seven tackles, two passes defensed and intercepted QB Sam Darnold with fewer than two minutes remaining to secure the win
- · 9/30 at OAK: Registered a season-high 14 tackles and 1.0 sack · 10/7 vs. BAL: Tallied nine tackles, two passes defensed and one forced
- · 12/23 vs. CIN: Recorded three tackles, 1.0 sack and one forced fumble

2017 (w/ CLE - 16/16)
Selected to the Pro Bowl after playing every defensive snap and finishing second in the NFL with 142 tackles ... Started all 16 games at middle linebacker and added four passes defensed, 3.0 sacks, three forced fumbles and one INT

- · 10/29 vs. MIN: Tallied 12 tackles (11 solo), one forced fumble and one INT on the Vikings' opening drive to set up a Browns TD
- · 11/19 vs. JAX: Tallied 11 tackles and one forced fumble
- 11/26 at CIN: Registered a season-high-tying 13 tackles (10 solo)
- 12/3 at LAC: Posted 12 tackles and a strip-sack on QB Phillip Rivers

## 2016 (w/ CLE - 16/4)

Played in 16 games as a rookie and totaled 16 tackles on defense and a teamleading 12 special teams tackles

## COLLEGE (AT WISCONSIN, 2012-15)

- Played in 45 career games (28 starts) at Wisconsin and amassed 172 tackles, 13.5 sacks and seven forced fumbles
- · Earned All-American honors in 2015 and was named the team MVP after totaling 79 tackles, 9.5 sacks and five forced fumbles
- · Started all 14 games as a junior, recording 69 tackles, seven passes defensed, two forced fumbles and one fumble recovery
- · Played in all 13 games as a sophomore in 2013 and made one start and tallied 24 tackles, three passes defensed and 1.0 sack
- · Played in five games as a freshman in 2012
- Majored in forest science

## PERSONAL

- He and his wife, Megan, welcomed their first son, Simon, in March of 2020
- The family has one dog, Loui. A lab, great dane, terrier and chow chow mix, Loui was named because he was originally a rescue dog from Louisiana following flooding in the area.
- Is a skilled dunker and won the Wisconsin Football Coaches Association All-Star Game dunk contest after a between-the-legs throw down
- Favorite band is One Republic and favorite TV shows are Parks and Recreation and the Office
- Knows how to juggle and enjoys fishing and golfing

## **REGULAR SEASON STATISTICS**

YEAR	TEAM	GP/GS	TKL	SOLO	ASST	SACKS	FF	FR	PD	INT
2016	CLE	16/4	16	11	5	0.5	0	0	1	0
2017	CLE	16/16	142	85	57	3.0	3	0	4	1
2018	CLE	13/13	103	57	46	3.0	2	2	6	1
2019	CLE	16/16	133	89	44	2.0	2	1	9	4
NFL to	tals: 4 vrs.	61/49	394	242	152	8.5	7	3	20	6

## Single Game Career Highs

Tackles:

16 (9/29/19 at BAL) 2 (three times; last: 11/14/19 vs. PIT)

Forced fumbles:

Passes defensed:

1 (seven times; last: 11/3/19 at DEN)

Fumble recoveries: 2 (9/9/18 vs. PIT)

Tackles for loss:

Interceptions:

4 (two times; last: 11/24/19 vs. MIA)

2 (two times; last: 11/24/19 vs. MIA)

Additional Statistics: 10 special teams tackles

## 2019 GAME-BY-GAME STATISTICS

DATE	OPP	TKL	SOLO	ASST	SACKS	FF	FR	PD	INT
09/08	vs. Tennessee	8	5	3	0.0	0	0	0	0
09/16	at N.Y. Jets	13	10	3	0.0	1	0	0	0
09/22	vs. L.A. Rams	6	3	3	0.0	0	1	1	0
09/29	at Baltimore	16	9	7	1.0	0	0	0	0
10/07	at San Francisco	11	11	0	0.0	0	0	0	0
10/13	vs. Seattle	8	5	3	0.0	0	0	0	0
	BYE WEEK								
10/27	at New England	11	8	3	0.0	0	0	0	0
11/03	at Denver	4	4	0	0.0	1	0	0	0
11/10	vs. Buffalo	4	4	0	0.0	1	0	0	0
	vs. Pittsburgh	10	7	3	1.0	0	0	4	2
	vs. Miami	4	2	2	0.0	0	0	4	2
12/01	at Pittsburgh	7	3	4	0.0	0	0	0	0
	vs. Cincinnati	8	4	4	0.0	0	0	0	0
12/15	at Arizona	5	3	2	0.0	0	0	0	0
12/22	vs. Baltimore	9	5	4	0.0	0	0	0	0
12/29	vs. Indianapolis	8	5	3	0.0	0	0	0	0
2019 t	otals:	133	89	44	2.0	2	1	9	4

## 2018 GAME-BY-GAME STATISTICS TKL SOLO ASST SACKS FF FR PD INT

	vs. Pittsburgh	8	2	6	0.0	0	2	1	0
	at New Orleans	8	3	5	0.0	0	0	0	0
	vs. New York Jets	7	4	3	0.0	0	0	2	1
	at Oakland	14	7	7	1.0	0	0	0	0
10/07	vs. Baltimore	9	5	4	0.0	1	0	2	0
10/14	vs. L.A. Chargers	3	2	1	0.5	0	0	1	0
	at Tampa Bay				Inactive				
10/28	at Pittsburgh				Inactive				
	vs. Kansas City				Inactive				
11/11	vs. Atlanta	7	4	3	0.0	0	0	0	0
	BYE WEEK								
11/25		8	6	2	0.0	0	0	0	0
	at Houston	9	1	8	0.5	0	0	0	0
	vs. Carolina	7	6	1	0.0	0	0	0	0
12/15		7	4	3	0.0	0	0	0	0
	vs. Cincinnati	3	3	0	1.0	1	0	0	0
	at Baltimore	13	10	3	0.0	0	0	0	0
2018 t	totals:	103	57	46	3.0	2	2	6	1



2017 GAME-BY-GAME STATISTICS										
DATE OPP	TKL	S0L0	ASST	SACKS	FF	FR	PD	INT		
09/10 vs. Pittsburgh	9	4	5	0.0	0	0	0	0		
09/17 at Baltimore	5	3	2	0.0	0	0	0	0		
09/24 at Indianapolis	s 8	5	3	0.5	0	0	0	0		
10/01 vs. Cincinnati	11	4	7	0.0	0	0	0	0		
10/08 vs. N.Y. Jets	2	2	0	0.0	0	0	0	0		
10/15 at Houston	12	5	7	0.0	0	0	0	0		
10/22 vs. Tennessee	10	6	4	0.0	0	0	0	0		
10/29 vs. Minnesota	12	11	1	0.0	1	0	1	1		
BYE WEEK										
11/12 at Detroit	6	5	1	1.0	0	0	0	0		
11/19 vs. Jacksonvil	le 11	5	6	0.0	1	0	0	0		
11/26 vs. Cincinnati	13	10	3	0.0	0	0	0	0		
12/3 at L.A. Charge		7	5	1.0	1	0	0	0		
12/10 vs. Green Bay	9	1	8	0.5	0	0	0	0		
12/17 vs. Baltimore	7	6	1	0.0	0	0	0	0		
12/24 at Chicago	7	4	3	0.0	0	0	0	0		
12/31 at Pittsburgh	12	8	4	0.0	0	0	1	0		
2017 totals:	142	85	57	3.0	3	0	4	1		

201	2016 GAME-BY-GAME STATISTICS										
DATE	OPP	TKL	SOLO	ASST	SACKS	FF	FR	PD	INT		
09/11	at Philadelphia	1	1	0	0.0	0	0	1	0		
09/18	at Baltimore	1	1	0	0.0	0	0	0	0		
09/25	at Miami	0	0	0	0.0	0	0	0	0		
10/02	at Washington	4	1	3	0.0	0	0	0	0		
	vs. New England	2	2	0	0.0	0	0	0	0		
10/16	at Tennessee	0	0	0	0.0	0	0	0	0		
10/23		0	0	0	0.0	0	0	0	0		
10/30		3	2	1	0.5	0	0	0	0		
11/06		0	0	0	0.0	0	0	0	0		
11/10	at Baltimore	0	0	0	0.0	0	0	0	0		
	vs. Pittsburgh	1	1	0	0.0	1	0	0	0		
11/27		0	0	0	0.0	0	0	0	0		
	BYE WEEK										
12/11	vs. Cincinnati	0	0	0	0.0	0	0	0	0		
12/18	at Buffalo	2	1	1	0.0	0	0	0	0		
12/24		0	0	0	0.0	0	0	0	0		
	at Pittsburgh	2	2	0	0.0	0	0	0	0		
2016 t	otals:	16	11	5	0.5	0	0	1	0		

## **44 77** NOTE THE QUOTES: ON LB JOE SCHOBERT

"I'm going to go in and do things the way I've always done them. Getting in the weight room, working hard, going out on the field, asking questions, doing my best to hustle every play, run to the ball. Just do stuff to set an example physically with my actions. As you learn the personalities of people, as you learn your position group, as you learn the whole field and whole team and you start stepping in and figuring out where you fit in vocally."

LB Joe Schober

"We really feel great about the things Joe has been able to do and what he adds to our team.He brings an ability to tackle and diagnose plays. He's a true middle linebacker and has played it at a high level. He's really going to help us, not only at the MIKE linebacker position, but he also helps us overall across our whole linebacking corps. This gives us the ability to move Myles Jack to outside linebacker, which I feel is a more natural position for him."

- HC **Doug Marrone** 

## TACKLE MACHINE

Since becoming a full-time starter in 2017, LB **Joe Schobert** has totaled 378 tackles, the fourth-most in the NFL during that span. In 2017, Schobert registered a career-high 142 tackles, the second-most in the NFL.

## **TACKLES, 2017-19**

RK.	PLAYER (TEAMS)	TACKLES
1.	LB Blake Martinez (G.B.)	441
2.	LB Bobby Wagner (ARI/SEA)	430
3.	LB Luke Kuechly (CAR)	399
4.	LB Joe Schobert (CLE)	378
5.	LB <b>Demario Davis</b> (NYJ/N.O.)	356

## TACKLES, 2017

RK.	PLAYER (TEAMS)	TACKLES
1.	LB Preston Brown (BUF)	144
2.	LB Joe Schobert (CLE)	142
	LB Blake Martinez (G.B.)	142
4.	LB Christian Kirksey (CLE)	138
5.	LB Deion Jones (ATL)	138





## TYLER SHATLEY



**POSITION:** OFFENSIVE LINEMAN **HT:** 6-3 | **WT:** 310 | **DOB:** 5-5-1991

**COLLEGE:** CLEMSON

HOMETOWN: ICARD, NORTH CAROLINA

ACQ: ROOKIE FREE AGENT 2014

**EXP:** 6TH YEAR



@Tyler\_Shatley



@Tyler.Shatley

## TRANSACTIONS

Originally signed by Jacksonville as an undrafted rookie on 5/12/14 ... Resigned with Jacksonville on 3/29/19

## PRO (GAMES PLAYED/STARTED - 78/15, 3/0)

- Sixth-year veteran has appeared in 78 games and made 15 starts during his six-year career
- · Was one of three undrafted rookies to make the opening day roster in 2014

## 2019 (w/ JAX - 16/0)

Appeared in all 16 games, primarily assisting on special teams

### 2018 (w/ JAX - 16/7)

Stepped in as the starting center after OL  $\bf Brandon\ Linder\ was\ placed\ on\ injured\ reserve\ prior\ to\ Week\ 11$ 

- 11/11 at IND: Saw action at center in relief of Linder beginning in the third quarter and did not allow a sack while playing 38 offensive plays
- 11/18 vs. PIT: Started at center and helped the team rush for 179 yards after taking over for Linder
- 11/25 at BUF: Started at center and helped the team rush for 226 yards

### 2017 (w/ JAX - 16/4, 3/0)

Part of an offensive line that helped the team lead the league in rushing for the first time in franchise history and allowed a franchise-low 24 sacks

- 11/5 vs. CIN: Started at center and helped the team rush for 149 yards ... Part of a unit that did not allow a sack for the third time this season
- 11/12 vs. LAC: Saw extensive action at left guard and helped the team rush for 135 yards and served as the team's long snapper on FGs after LS Matt Overton exited the game with a shoulder injury ... Snapped for the gametying and game-winning FGs

## 2016 (w/ JAX - 16/4)

Made two starts at center and two at left guard while seeing action in all 16 games

- 9/25 vs. BAL: Started at center and played in all 66 offensive snaps
- 1/1 at IND: Started at left guard, helping the team rush for 182 yards

## 2015 (w/ JAX - 13/0)

Saw action in 13 games, primarily on special teams

## 2014 (w/ JAX - 1/0)

Earned spot on opening day roster after joining club as a rookie free agent ... Was inactive for 15 games

• 11/9 vs. DAL: Made NFL debut and played right guard for the entire second half

## COLLEGE (AT CLEMSON 2009-13)

- $\cdot$  Began his career as a fullback for the Tigers, before moving to the defensive line in 2010 and the offensive line in the spring of 2012
- · Played in 51 games with 27 starts
- Started 25 games on offense over his final two seasons and registered 60 knockdowns on 1,776 snaps
- As a senior in 2013, was a team captain and earned Third-Team All-ACC honors
- · As a junior in 2013, named a Strength & Conditioning All-American by the NSCA
- Graduated with a degree in civil engineering

## PERSONAL

- Attended East Burke (Icard, N.C.) High School where he was the No. 3 rated fullback in the nation by **Tom Lemming**
- · Did not play on the offensive line in high school
- · As a fullback, had 2,000 rushing yards and 31 TDs in his junior and senior seasons
- $\cdot$  Also served as the team's punter and averaged 40.7 yards per punt
- · Full name is Christian Tyler Shatley
- · He and his wife, Natalie, have a son, Boone, and a daughter, Sutton
- · Is an avid fisherman





## DAWUANE SMOOT



**POSITION: DEFENSIVE LINE** 

HT: 6-3 | WT: 264 | DOB: 3-2-1995

**COLLEGE:** ILLINOIS

**HOMETOWN:** GROVEPORT. OHIO

ACQ: THIRD ROUND (68TH) OF 2017 DRAFT

**EXP:** 4TH YEAR



@BigSmoot\_94



@BigSmoot\_94

## **TRANSACTIONS**

Originally drafted by Jacksonville in the third round (68th overall) of the 2017 draft

## PRO (GAMES PLAYED/STARTED - 40/0. 3/0)

Fourth-year defensive lineman has played in 40 career games, amassing 36 tackles (26 solo), nine tackles for loss and 6.0 sacks

## 2019 (w/ JAX - 16/0)

Appeared in all 16 games, amassing career highs with 17 tackles (12 solo), 6.0 sacks and one fumble recovery

- 9/19 vs. TEN: Posted three tackles (two solo) including his first two career
- sacks
   12/22 at ATL: Saw action at defensive end and notched 1.0 sack
   1.0 sack and one fumble reco
- 12/29 vs. IND: Posted two tackles, 1.0 sack and one fumble recovery

- · 11/11 at IND: Made his season debut and recorded one tackle
- 12/2 vs. IND: Saw action on the defensive line , posting two tackles (one solo)
- 12/16 vs. WAS: Recorded one tackle for loss

### 2017 (w/ JAX - 16/0, 3/0)

- · 9/10 at HOU: Made his NFL debut and recorded one solo tackle
- · 9/24 vs. BAL: Saw action at defensive end and recorded two solo tackles
- 11/19 at CLE: Recorded two tackles (one solo) and assisted on one special teams tackle
- 11/26 at ARI: Recorded two solo tackles and two solo special teams tackles

## COLLEGE (AT ILLINOIS, 2013-16)

- · Finished his career with 24 straight starts
- Tied for sixth in Illinois history with 38.5 tackles for a loss and eighth with 16.5 career sacks
- · Named team captain as a senior, starting all 12 games at defensive tackle and totaled 56 tackles, 15 for a loss, 10 QB pressures, 5.0 sacks, two forced fumbles and one pass defensed
- Recorded 8.0 sacks in his junior year

## PERSONAL

- · Goes by "D.J."
- · Attended Groveport Madison (Ohio) High School
- · In his final two seasons, totaled 204 tackles, 24.0 sacks, five forced fumbles, four passes defensed and one fumble recovery
- · Earned defensive MVP at Madison his junior and senior years
- Has his own personal YouTube channel, 'Smoot TV', that chronicles his NFL iourney on and off the field

## REGULAR SEASON STATISTICS

YEAR	TEAM	GP/GS	TKL	S0L0	ASST	SACKS	FF	FR	PD	TFL
2017	JAX	16/0	15	11	4	0.0	0	0	0	2
2018	JAX	8/0	4	3	1	0.0	0	0	0	1
2019	JAX	16/0	17	12	5	6.0	0	1	0	6
NFL tot	als: 3 vrs.	40/0	36	26	10	6.0	0	1	0	9

## Single Game Career Highs

Tackles: 3 (9/19/19 vs. TEN) Sacks:

2.0 (9/19/19 vs. TEN)

Tackles for loss: 2 (9/19/19 vs. TEN) Fumble recoveries: 1 (12/29/19 vs. IND)

## POSTSEASON CAREER STATISTICS

YEAR	TEAM	GP/0	S TKL	SOLO	ASST	SACKS	FF	FR	PD	TFL
2017	JAX	3/0	0	0	0	0.0	0	0	0	0
NFL to	tals: 3 yrs.	3/0	0	0	0	0.0	0	0	0	0

201	2019 GAME-BY-GAME STATISTICS										
DATE	OPP	TKL	SOLO	ASST	SACKS	FF	FR	PD	TFL		
09/08		2	2	0	0.0	0	0	0	0		
	at Houston	1	0	1	0.0	0	0	0	0		
09/19	vs. Tennessee	3	2	1	2.0	0	0	0	2		
	at Denver	0	0	0	0.0	0	0	0	0		
	at Carolina	0	0	0	0.0	0	0	0	0		
	vs. New Orleans	2	1	1	1.0	0	0	0	1		
	at Cincinnati	0	0	0	0.0	0	0	0	0		
	vs. N.Y. Jets	2	1	1	1.0	0	0	0	1		
11/03	vs. Houston	1	1	0	0.0	0	0	0	0		
BYE W	EEK										
11/17	at Indianapolis	2	2	0	0.0	0	0	0	0		
11/24	at Tennessee	0	0	0	0.0	0	0	0	0		
12/01		0	0	0	0.0	0	0	0	0		
12/08	vs. L.A. Chargers	0	0	0	0.0	0	0	0	0		
12/15	at Oakland	1	0	1	0.0	0	0	0	0		
12/22	at Atlanta	1	1	0	1.0	0	0	0	1		
<u>12/29</u>	vs. Indianapolis	2	2	0	1.0	0	1	0	1		
2019 t	otals:	17	12	5	6.0	0	1	0	6		

7	П	1	o	G	NΥ		ы	V.	œ	A A	Л	C	Т	Λ	T	П	c	П	П	r	R	ı
Z	u	Ш	o	Ŀij	41 V	14	D	Т	Ú	211	/	O	Ш	A	u	П	O	Ш	Ш	3	4	1

DATE	0PP	TKL	SOLO	ASST	SACKS	FF	FR	PD	TFL
	at N.Y. Giants				Inactive				
09/16	vs. New England				Inactive				
	vs. Tennessee				Inactive				
09/30	vs. N.Y. Jets				Inactive				
	at Kansas City				Inactive				
	at Dallas				Inactive				
10/21	vs. Houston				Inactive				
10/28	vs. Philadelphia				Inactive				
	BYE WEEK								
11/11	at Indianapolis	1	1	0	0.0	0	0	0	0
11/18	vs. Pittsburgh	0	0	0	0.0	0	0	0	0
11/25	at Buffalo	0	0	0	0.0	0	0	0	0
12/02	vs. Indianapolis	2	1	1	0.0	0	0	0	0
12/06	at Tennessee	0	0	0	0.0	0	0	0	0
12/16	vs. Washington	1	1	0	0.0	0	0	0	1
12/23	at Miami	0	0	0	0.0	0	0	0	0
12/30	at Houston	0	0	0	0.0	0	0	0	0
2018 t	2/30 at Houston 018 totals:		3	1	0.0	0	0	0	1

## 2017 GAME-BY-GAME STATISTICS

DATE	OPP	TKL	S0L0	ASST	SACKS	FF	FR	PD	TFL
09/10	at Houston	1	1	0	0.0	0	0	0	0
09/17	vs. Tennessee	0	0	0	0.0	0	0	0	0
09/24		2	2	0	0.0	0	0	0	0
10/01		0	0	0	0.0	0	0	0	0
10/08		2	1	1	0.0	0	0	0	1
10/15	vs. LA Rams	1	1	0	0.0	0	0	0	0
10/22	at Indianapolis	1	0	1	0.0	0	0	0	0
	BYE WEEK								
11/05	vs. Cincinnati	0	0	0	0.0	0	0	0	0
	vs. LA Chargers	0	0	0	0.0	0	0	0	0
11/19	at Cleveland	2	1	1	0.0	0	0	0	0
11/26	at Arizona	2	2	0	0.0	0	0	0	0
12/03	vs. Indianapolis	0	0	0	0.0	0	0	0	0
	vs. Seattle	1	1	0	0.0	0	0	0	1
12/17	vs. Houston	1	1	0	0.0	0	0	0	0
	at San Francisco	2	1	1	0.0	0	0	0	0
12/31	at Tennessee	0	0	0	0.0	0	0	0	<u>0</u>
2017 t	otals:	15	11	4	0.0	0	0	0	2
01/07	vs. Buffalo	0	0	0	0.0	0	0	0	0
	at Pittsburgh	0	Ō	Ō	0.0	Ō	Ō	0	Ō
01/21	at New England	0	0	0	0.0	0	0	0	0
	ason totals:	0	0	0	0.0	0	0	0	Ō





## JAWAAN TAYLOR



**POSITION: OFFENSIVE LINEMAN** HT: 6-5 | WT: 312 | DOB: 11-25-1997

**COLLEGE: FLORIDA** 

**HOMETOWN:** COCOA, FLORIDA

ACQ: SECOND ROUND (35TH) OF 2019 DRAFT

**EXP: 2ND YEAR** 



@Jawaan\_Taylor74



@Jawaan.

## **TRANSACTIONS**

Originally drafted by Jacksonville in the second round (35th overall) of the 2019

## PRO (GAMES PLAYED/STARTED - 16/16)

Second-year offensive lineman started in all 16 games at right tackle en route to PFF All-Rookie Team honors

## 2019 (w/ JAX - 16/16)

Started in all 16 games, becoming the first Jaguars rookie on offense to start in all 16 games since OL **Maurice Williams** in 2001 ... Part of an offensive line that helped RB **Leonard Fournette** gain 1,674 yards from scrimmage ... Fournette became the only Jaguars player since 2011 to post at least 1,500 scrimmage yards in a single season
• 9/8 vs. K.C.: Started at right tackle in his NFL debut

- 9/19 vs. TEN: Started at right tackle and played all 54 offensive snaps 9/29 at DEN: Started and helped RB Leonard Fournette gain a career-high 225 yards rushing and an average of 7.1 yards per carry ... The team averaged 269 total net rushing yards, the second-most in franchise history
- 10/6 at CAR: Started at right tackle, helping RB Leonard Fournette eclipse the 100 yard mark in back-to-back games for the first time since his rookie season in 2017
- · 10/20 at CIN: Started at right tackle, paving the way for RB Leonard Fournette's 131 yards rushing


## COLLEGE (AT FLORIDA, 2016-18)


- · Did not miss a game in his three-year career for the Gators, playing in all 37 games with 35 starts (33 at RT, 2 at LT)
- · Was part of a Gator offensive line in 2018 that allowed 18 sacks, the 20thfewest in the NCAA and third-fewest in the SEC, garnering Second-Team All-SEC accolades from Athlon Sports
- · Declared for the NFL Draft following his junior season

## PERSONAL

- · Attended Cocoa (Fla.) High School
- · Member of the 2015 Florida Class 4A First Team All-State
- · As a senior, helped his team to a 10-3 record and reach the Class 4A State Semifinals
- · Son of Robert and Wendy Taylor
- · Learned to play the drums in church
- · Avid fisherman and caught a 400 lb. goliath grouper while fishing in 2020







## CHRIS THOMPSON



**POSITION: RUNNING BACK** 

HT: 5-8 | WT: 195 | DOB: 10-20-1990

**COLLEGE:** FLORIDA STATE

**HOMETOWN:** GREENVILLE. FLORIDA

ACQ: FREE AGENT 2020

**EXP: 8TH YEAR** 



@ChrisThompson\_4



@CThompson25

## **TRANSACTIONS**

Originally drafted by Washington in the fifth round (154th overall) of the 2013 draft ... Waived on 8/30/14 ... Signed by Washington to the practice squad on 8/31/14 ... Promoted to the 53-man active roster on 12/11/14 ... Signed by Jacksonville as a free agent on 5/13/20

## PRO (GAMES PLAYED/STARTED - 66/1, 1/0)

- Eighth-year running back has played in 66 games, all with Washington
   Career totals include 250 rushes for 1,194 yards with five rushing TDs and 212 receptions for 1,772 yards with 10 receiving TDs

## 2019 (w/ WAS - 11/0)

Appeared in 11 games and finished the season with 516 scrimmage yards (138 rushing on 37 attempts and 378 receiving yards on 42 receptions)

2018 (w/ WAS - 10/0)
Winner of the team's Ed Block Courage Award after returning from season-ending leg injury in 2017 ... Media Good Guy Award winner ... Played in 10 games compiling 446 all-purpose yards ... Registered 178 rushing yards on 43 attempts and 268 yards and a TD on 41 receptions

- 9/9 at ARI: Recorded 65 rushing yards on five attempts and notched six
- receptions for 63 yards with one TD in his return from injury · 9/16 vs. IND: Posted 13 receptions and finished with 92 receiving yards

## 2017 (w/ WAS - 10/1)

Saw action in 10 games with one start, rushing for 294 yards on 64 attempts with two rushing TDs and recording career highs in receiving yards (510) and receiving TDs (four) on 39 receptions ... Led the team in both rushing and receiving yards, the only player in the NFL at the time to lead a team in both categories before suffering a season-ending injury on 11/19 at N.O. ... Led all NFL running backs with 13.1 yards per catch (min. 30 receptions), the highest by any NFL running back with at least 35 receptions since 49ers RB Garrison Hearst in 1998 ... Was one of six players with at least 275 rushing yards and At least 500 receiving yards, joining RBs Todd Gurley II, Le'Veon Bell, Alvin Kamara, Christian McCaffrey and Duke Johnson Jr.

- · 9/17 at LAR: Rushed three times and posted career highs in rushing yards (77) and rushing TDs (two) ... Scored his second TD of the game on a careerlong 61-vard run
- · 9/24 vs. OAK: Caught six passes for 150 yards and a TD and added eight carries for 38 yards ... His 150 receiving yards were the most by a running back since Steelers RB **Le'Veon Bell** in Week 13 of the 2014 season

2016 (w/ WAS - 16/0)
Played in all 16 games for the first time in his career, posting career highs in rushing attempts (68), rushing yards (356), rushing TDs (three) and reception (9) (49) ... Was one of two players in the NFL to record at least 60 carries, 40 receptions and 15 kickoff returns (Packers RB Ty Montgomery)

- 10/2 vs. CLE: Rushed three times for 24 yards, caught two passes for 16 yards and had a 26-yard kick return ... Caught the go-ahead 5-yard TD in the fourth quarter
- 12/24 at CHI: Recorded the first multi-TD game of his career, rushing three times for 20 yards with a rushing TD and catching one pass for a 17-yard TD

2015 (w/ WAS - 13/0)
Appeared in 13 games, rushing 35 times for 216 yards and recording 35 receptions for 240 yards with two receiving TDs

• 1/3/16 vs. G.B.: Recorded eight receptions for 89 yards in NFC Wild Card game

### 2014 (w/ WAS - ps, 2/0)

Spent the first 14 weeks of the season on the team's practice squad before being promoted to the active roster on Dec. 11

· 12/14 at NYG: Made his season debut, scoring a TD on the first reception of his career

## 2013 (w/ WAS - 4/0)

Played in four games as a rookie as a kick and punt returner ... Returned eight kickoffs for 160 yards and seven punts for 36 yards

## COLLEGE (AT FLORIDA STATE, 2009-12)

- · Appeared in 38 games with eights starts in Tallahassee, rushing 277 times for 1,735 yards with 14 rushing TDs ... Added 45 receptions for 430 yards with one receiving TD
- · Co-winner of the Atlantic Coast Conference's Brian Piccolo Award as the Most Courageous Player in 2012 after returning from two broken vertebrae in his back suffered in October 2011
- · Given Leadership Award on the offense at the team's annual banquet in 2012

## PERSONAL

- · Ranked by Rivals as the nation's second-best all-purpose player coming out of Madison County (Fla.) High School
- Rushed for 2,300 yards and 33 TDs en route to the state championship game
- · Sprinter who logged his personal-best time of 10.4 in the 100 meter dash as
- · Has one daughter, Kali Neyah, who was born in December 2019

REG	ULAR	SEASON	STA	ATIST	ICS							
				RUS	SHING	;			RE	CEIVI	NG	
YEAR	TEAM	GP/GS	N0	YDS	AVG	LG	TD	NO	YDS	AVG	LG	TD
2013	WAS	4/0	0	0	-	-	0	0	0	-	-	0
2014	WAS	2/0	3	12	4.0	7	0	6	27	4.5	9	1
2015	WAS	13/0	35	216	6.2	42	0	35	240	6.9	23	2
2016	WAS	16/0	68	356	5.2	25	3	49	349	7.1	38	2
2017	WAS	10/1	64	294	4.6	61	2	39	510	13.1	74	4
2018	WAS	10/0	43	178	4.1	16	0	41	268	6.5	23	1
2019	WAS	11/0	37	138	3.7	16	0	42	378	9.0	39	0
Career	totals:	66/1	250	1,194	4.8	61	5	212	1,772	8.4	74	10

### Single Game Career Highs

Rushing attempts: 16 (10/15/17 vs. S.F.)

Longest rush:

61 (9/17/17 at LAR)

Receptions:

13 (9/16/18 vs. IND)

Longest reception: 74 (9/24/17 vs. OAK)

Scimmage vards: 188 (9/24/17 vs. OAK) Rushing yards: 77 (9/17/17 at LAR)

**Rushing TDs:** 2 (9/17/17 at LAR)

Receiving yards: 150 (9/24/17 vs. OAK)

Receiving TDs:

1 (10 times; last: 9/9/18 at ARI)

Scrimmage TDs:

2 (two times; last: 9/17/17 at LAR)

Additional statistics: seven punt returns for 36 yards and 37 kickoff returns for 748 yards

POS	POSTSEASON STATISTICS													
	RUSHING										RECEIV	/ING	;	
YEAR	TEAM	GP	/GS	NO	YDS	AVG	LG	TD	NO	YDS	AVG	LG	TD	
2015	WAS	1,	/0	1	25	25.0	25	0	8	89	11.1	38	0	
Career	totals:	1.	/0	1	25	25.0	25	0	8	89	11.1	38	0	

## NOTE THE QUOTE: ON CHRIS THOMPSON

"I can rely on Chris for sure. Chris is like another coach. He will correct me sometimes honestly. He's awesome. He's smart, very detailed in what he does and he's the guy that really came from a practice squad and built himself into one of the best third-down [running] backs in the league. You know, without some injuries, his numbers would be up there with some of the best ones. He is a great player and a great guy.

- Offensive Coordinator Jay Gruden



201	2019 GAME-BY-GAME STATISTICS												
			R	USHI	NG			RE	CEIVII	NG			
DATE	OPP	NO	YDS	AVG	LG	TD	N0	YDS	AVG	LG	TD		
09/08	at Philadelphia	3	10	3.3	7	0	7	68	9.7	18	0		
09/15	vs. Dallas	2	3	1.5	2	0	5	48	9.6	16	0		
09/23	vs. Chicago	7	29	4.1	11	0	4	79	19.8	33	0		
09/29	at N.Y. Giants	4	4	1.0	3	0	4	56	14	39	0		
10/06	vs. New England	4	21	5.2	12	0	5	17	3.4	6	0		
10/13	at Miami	3	12	4.0	8	0	2	8	4.0	4	0		
10/20 vs. San Francisco Inactive													
10/24	at Minnesota				Ir	nactive							
11/03	at Buffalo				Ir	nactive							
	BYE WEEK												
11/17	vs. N.Y. Jets				Ir	nactive							
11/24	vs. Detroit				Ir	nactive							
12/01	at Carolina	3	14	4.7	9	0	1	15	15.0	15	0		
	at Green Bay	0	0	-	-	0	7	43	6.1	14	0		
12/15	vs. Philadelphia	0	0	-	-	0	2	26	13.0	16	0		
12/22	vs. N.Y. Giants	8	34	4.2	11	0	4	18	4.5	14	0		
12/29	at Dallas	3	11	3.7	16	0	1	0	0	0	0		
2019 t	otals:	37	138	3.7	16	0	42	378	9.0	39	0		

2018 GAME-BY-GAME STATISTICS												
			R	USHI	NG			RE	CEIVII	NG		
DATE	OPP	N0	YDS	AVG	LG	TD	NO	YDS	AVG	LG	TD	
09/09	at Arizona	5	65	13.0	16	0	6	63	10.5	23	1	
09/16	vs. Indianapolis	4	1	0.3	8	0	13	92	7.1	14	0	
09/23	vs. Green Bay	6	17	2.8	5	0	1	0	0	0	0	
10/08	at New Orleans	8	17	2.1	11	0	6	45	7.5	17	0	
10/14	vs. Carolina					INA						
10/21	vs. Dallas					INA						
10/28	at N.Y. Giants	3	13	4.3	10	0	2	9	4.5	6	0	
11/04	vs. Atlanta					INA						
11/11	at Tampa Bay					INA						
11/18	vs. Houston					INA						
11/22	at Dallas					INA						
12/03	Philadelphia	3	3	1.0	7	0	3	18	6	9	0	
12/09	N.Y. Giants	3	23	7.7	12	0	3	15	5	6	0	
12/16	Jacksonville	5	9	1.8	4	0	1	4	4	4	0	
12/22	Tennessee	4	20	5.0	15	0	1	8	8	8	0	
12/30	Philadelphia	2	10	5.0	9	0	5	14	2.8	7	0	
2018 t	otals:	43	178	4.1	16	0	41	268	6.5	23	1	

2017 GAME-BY-GAME STATISTICS												
			R	USHI	NG			RE	CEIVII	NG		
DATE	OPP	NO	YDS	AVG	LG	TD	NO	YDS	AVG	LG	TD	
	vs. Philadelphia	3	4	1.3	4	0	4	52	13.0	29	1	
09/17	at L.A. Rams	3	77	25.7	61	2	3	29	9.7	15	0	
	vs. Oakland	8	38	4.7	13	0	6	150	25.0	74	1	
	at Kansas City	6	23	3.8	7	0	1	4	4.0	4	0	
10/15	vs. San Francisco	o 16	33	2.1	11	0	4	105	26.3	49	0	
10/23	at Philadelphia	7	38	5.4	15	0	5	26	5.2	10	1	
	vs. Dallas	4	18	4.5	16	0	8	76	9.5	26	0	
11/05	at Seattle	4	20	5.0	11	0	4	11	2.8	6	0	
11/12	vs. Minnesota	9	26	2.9	14	0	3	41	13.7	27	0	
11/19	at New Orleans	4	17	4.2	16	0	1	16	16.0	16	1	
11/23	vs. N.Y. Giants				In	jured	reserv	е				
11/30	at Dallas				In	jured	reserv	е				
	at L.A. Chargers				In	jured	reserv	е				
12/17	vs. Arizona				In	jured	reserv	е				
	vs. Denver				In	jured	resere	<b>V</b>				
12/31	at N.Y. Giants				In	jured	reserv	е				
2017 t	otals:	64	294	4.6	61	2	39	510	13.1	74	4	

2016 GAME-BY-GAME STATISTICS												
			R	USHI	NG			RE	CEIVII	١G		
DATE	OPP	N0	YDS	AVG	LG	TD	N0	YDS	AVG	LG	TD	
09/12	vs. Pittsburgh	4	23	5.7	9	1	2	16	8.0	11	0	
09/18	vs. Dallas	2	1	0.5	1	0	3	57	19.0	38	0	
09/25	at N.Y. Giants	6	23	3.8	8	0	1	-7	-7.0	-7	0	
10/02	vs. Cleveland	3	24	8.0	20	0	2	16	8.0	11	1	
10/09	at Baltimore	2	12	6.0	9	0	4	33	8.3	10	0	
	vs. Philadelphia	9	37	4.1	10	0	3	29	9.7	13	0	
10/23	at Detroit	12	73	6.1	16	0	7	40	5.7	11	0	
10/30	at Cincinnati BYE WEEK	7	14	2.0	6	0	5	27	5.4	13	0	
11/13		4	25	6.2	9	0	3	11	3.7	6	0	
,	vs. Green Bay	2	10	5.0	9	0	1	9	9.0	9	0	
	at Dallas	4	17	4.2	11	0	5	17	3.4	9	0	
12/04		2	24	12.0	16	0	1	21	21.0	21	0	
12/04		3	38	12.7	25	1	0	0	21.0	-	0	
12/19	vs. Carolina	2	10	5.0	6	Ó	5	26	5.2	9	0	
	at Chicago	3	20	6.7	9	1	1	17	17.0	17	1	
01/01	vs. N.Y. Giants	3	5	1.7	4	Ó	6	37	6.2	11		
2016 t		68	356	5.2	25	3	49	349	7.1	38	<u>0</u> <b>2</b>	

2015 GAME-BY-GAME STATISTICS												
			R	USHI	NG			RE	CEIVII	١G		
DATE	OPP	N0	YDS	AVG	LG	TD	N0	YDS	AVG	LG	TD	
09/13	vs. Miami	3	11	3.7	7	0	0	0	-	-	0	
09/20	vs. St. Louis	0	0	-	-	0	1	10	10.0	10	0	
	at N.Y. Giants	2	29	14.5	26	0	8	57	7.1	14	1	
	vs. Philadelphia	6	53	8.8	42	0	2	24	12.0	19	0	
10/11	at Atlanta	3	15	5.0	9	0	6	33	5.5	14	0	
10/18	at N.Y. Jets	5	12	2.4	8	0	6	26	4.3	13	0	
10/25	vs. Tampa Bay											
	BYE WEEK											
11/08	New England	0	0	-	-	0	2	21	10.5	13	0	
	New Orleans	2	54	27.0	38	0	1	23	23.0	23	0	
11/22	Carolina	4	10	2.5	6	0	3	7	2.3	6	0	
11/29	N.Y. Giants	2	7	3.5	8	0	1	9	9.0	9	0	
12/07	Dallas	1	6	6.0	6	0	4	18	4.5	9	0	
12/13	at Chicago				lr	nactive						
12/20	vs. Buffalo				Ir	nactive						
12/26	Philadelphia	0	0	-	-	0	1	12	12.0	12	1	
<u>01/03</u>	Dallas	7	19	2.7	8	0	0	0	-	-	0_	
2015 t	otals:	35	216	6.2	42	0	35	240	6.9	23	2	





## MICHAEL WALKER



**POSITION: WIDE RECEIVER** 

HT: 5-11 | WT: 194 | DOB: 10-29-1996

COLLEGE: BOSTON COLLEGE HOMETOWN: NAPLES, FLORIDA ACQ: PRACTICE SQUAD (JAX) 2019

**EXP: 2ND YEAR** 



@TheRealMOW3



@MichaelWalker13

## **TRANSACTIONS**

Signed by Jacksonville as an undrafted rookie on 5/10/19 ... Waived by Jacksonville on 8/31/19 ... Signed by Jacksonville to the practice squad on 9/1/19 ... Promoted to Jacksonville's 53-man roster on 11/2/19 ... Placed on injured reserve by Jacksonville on 12/28/19

## PRO (GAMES PLAYED/STARTED - 7/0)

Second-year wide receiver who spent Weeks 1-8 on the team's practice squad before being activated to the 53-man roster prior to Week 9 during his rookie campaign

### 2019 (w/ JAX - 7/0)

Appeared in seven games on the season before being placed on injured reserve with an ankle injury in Week 16 ... Hauled in two receptions for 15 yards (7.5 rec. avg.) while also returning 18 kickoffs for 411 yards (22.8 ret. avg.) on the year

- 11/3 vs. HOU: Made his NFL debut, returning two punts for 8 yards (4.0 avg.) and two kickoffs for 40 yards (20.0 avg.) with a long return of 22 yards 12/8 vs. LAC: Saw action on offense and special teams, hauling in one
- 12/8 vs. LAC: Saw action on offense and special teams, hauling in one reception for 9 yards from P Logan Cooke on a successful fake punt conversion in the third quarter
- 12/22 at ATL: Saw action on special teams, returning two kickoffs for 57 yards (28.3 ret. avg.) ... Notched one special teams tackle

## COLLEGE (AT BOSTON COLLEGE, 2015-18)

- •Played in 50 games at Boston College and registered 71 receptions for 847 yards and five TDs for the Eagles
- \*Also returned 106 kickoffs for 2,656 yards and 48 punt returns for 636 yards and one TD
- •Caught 17 passes for 218 yards, carried the ball 10 times for 57 yards and posted 40 kick returns for 1,020 yards and 274 yards as a senior in 2018, earning Second-Team All-ACC honors as a returner

## PERSONAL

- •Attended Naples (Fla.) High School and was named the Naples Daily News Offensive Player of the Year as a senior
- ·Father, Mike, played football at Connecticut and uncle, Pete, played 11 seasons in the MLB



REGI	REGULAR SEASON STATISTICS												
YEAR	TEAM	GP/GS	RECs	YDS	AVG.	LG	TD						
2019	JAX	7/0	2	15	7.5	9	0						
NFL to	NFL totals: 1 yr. 7/0 2 15 7.5 9 0												

 $\begin{tabular}{ll} \textbf{Additional Statistics:} & three punt returns for 13 yards and 18 kickoff returns for 411 yards \\ \end{tabular}$ 

201	9 GAME-BY-GAM	F QTAT	ופדורפ			
DATE	OPP	RECs	YDS	AVG.	LG	TD
09/08	vs. Kansas City			Practice squa		
09/15	at Houston			Practice squa		
09/19	vs. Tennessee			Practice squa		
09/29	at Denver			Practice squa		
10/06	at Carolina			Practice squa		
10/13	vs. New Orleans			Practice squa		
10/20	at Cincinnati			Practice squa		
10/27	vs. N.Y. Jets	^	_	Practice squa	a	0
11/03	vs. Houston BYE WEEK	0	0	-	-	0
11/17	at Indianapolis	0	0			0
11/24	at Tennessee	0	0	_	-	0
12/01	vs. Tampa Bay	1	6	6.0	6	0
12/01	vs. L.A. Chargers	1	9	9.0	9	0
12/15	at Oakland	Ó	ó	7.0		0
12/13	at Atlanta	0	0	-	-	0
12/29	vs. Indianapolis	U		Injured reserv		U
2019 t		2	15	7.5	9	0
		_		KICK RETUR	NS	•
DATE	GAME	NO.	YDS	AVG.	LG	TD
09/08	vs. Kansas City			Practice squa		
09/15	at Houston			Practice squa		
09/19	vs. Tennessee			Practice squa		
09/29	at Denver			Practice squa		
10/06	at Carolina			Practice squa		
10/13	vs. New Orleans			Practice squa		
10/20	at Cincinnati			Practice squa		
10/27	vs. N.Y. Jets			Practice squa	d	
11/03	vs. Houston	2	40	20.0	22	0
	BYE WEEK					
11/17	at Indianapolis	1	23	23.0	23	0
11/24	at Tennessee	7	157	22.4	30	0
12/01	vs. Tampa Bay	1	25	25.0	25	0
12/08	vs. L.A. Chargers	4	74	18.5	27	0
12/15	at Oakland	1	35	35.0	35	0
12/22	at Atlanta	2	57	28.5	30	0
12/29	vs. Indianapolis	10		Injured reserv		
2019 t	otals:	18	411	22.8	35	0
				PUNT RETUR		
DATE	GAME	NO.	YDS	AVG.	LG	<u>TD</u>
	vs. Kansas City			Practice squad		
09/15	at Houston			Practice squad		
09/19	vs. Tennessee			Practice squad		
09/29	at Denver			Practice squad		
10/06	at Carolina			Practice squad		
10/13	vs. New Orleans		_	Practice squad		
	at Cincinnati			Practice squad		
10/27	vs. N.Y. Jets	2		Practice squad		_
11/03	vs. Houston	2	8	4.0	7	0
11/17	BYE WEEK	0	0	0.0	0	0
	at Indianapolis	0	0	0.0	0	0
11/24	at Tennessee	0	0	0.0	0	0
12/01 12/08	vs. Tampa Bay	1	5	0.0 5.0	5	0
12/08	vs. L.A. Chargers at Oakland	0	0	0.0	0	0
12/13	at Atlanta	0	0	0.0	0	0
12/22	vs. Indianapolis	U	•	o.o njured reserve	-	U
2019 t		3	13	4.3	7	0
2017	outs.	3	.5	4.5	,	0





## **BRANDON WATSON**




**POSITION: CORNERBACK** 

HT: 5-11 | WT: 198 | DOB: 7-11-1995

**COLLEGE:** MICHIGAN

**HOMETOWN:** WILMINGTON, DELAWARE ACQ: PRACTICE SQUAD (JAX) 2019

**EXP: 2ND YEAR** 



## **TRANSACTIONS**

Signed by Jacksonville as an undrafted rookie on 5/10/19 ... Waived by Jacksonville on 8/31/19 ... Signed by Jacksonville to the practice squad on 9/1/19 ... Promoted to Jacksonville's 53-man roster on 10/30/19

## PRO (GAMES PLAYED/STARTED - 8/0)

Second-year CB who played in eight games, primarily on special teams, after being activated to the 53-man roster prior to Week 9 during his rookie season

2019 (w/ JAX - 8/0)
Saw action in eight games during his rookie campaign ... Notched one defensive tackle and four special teams tackles ... Spent Weeks 1-8 on Jacksonville's practice squad before being activated to the 53-man roster prior to Week 9

- 11/3 vs. HOU: Made his NFL debut, playing 19 snaps on special teams
- 12/29 vs. IND: Saw action on defense and special teams, tallying one defensive tackle and one tackle on special teams

## COLLEGE (AT MICHIGAN, 2015-18)

- ·Appeared in 51 games for Michigan, totaling 79 tackles, 18 passes defensed and three INTs (two returned for a TD)
- ·Played in all 13 games at defensive back and contributed on special teams in 2018, amassing a total of 38 tackles and returned two of his three interceptions
- ·One of four players in program history with multiple INTs returned for touchdowns

## PERSONAL

· Attended Eastern (Elkton, Md.) Christian Academy

## REGULAR SEASON STATISTICS

YEAR TEAM	GP/GS	TKL	SOLO	ASST	SACKS	FF	FR	PD	INT
2019 JAX	8/0	1	1	0	0.0	0	0	0	0
NFL totals: 1 vr.	8/0	1	1	0	0.0	0	0	0	0

Additional Statistics: Four special teams tackles in 2019







## DEDE WESTBROOK



**POSITION: WIDE RECEIVER** 

HT: 6-0 | WT: 178 | DOB: 11-21-1993

**COLLEGE: OKLAHOMA** 

**HOMETOWN:** CAMERON, TEXAS

ACQ: FOURTH ROUND (110TH) OF 2017 DRAFT

**EXP:** 4TH YEAR



@DedeTheGreat11



@DWestbrook110U

## **TRANSACTIONS**

Drafted by Jacksonville in the fourth round (110th overall) of the 2017 draft ... Placed on injured reserve on 9/8/17 ... Activated to the 53-man roster on

## <u> Pro (games played/started - 38/25, 3/3)</u>

· Career totals include 159 receptions for 1,716 yards and nine TDs and has returned 43 punts for 417 yards and one TD

2019 (w/ JAX - 15/11)
Saw action in 15 games and made 11 starts, compiling 66 receptions for 660 yards (10.0 rec. avg.) and three TDs ... Returned 23 punts for 132 yards

- 9/29 at DEN: Recorded a team-high five receptions for 66 yards (13.2 avg) 10/6 at CAR: Hauled in seven receptions for 82 yards (11.7 avg.)
- 10/20 at CIN: Started and posted six receptions for a season-high 103 yards (17.2 avg.) ... Added 14 rushing yards on two attempts (7.0 avg.)
- 12/29 vs. IND: Started and caught seven passes for 72 yards (10.3 rec. avg.) and one TD

## 2018 (w/ JAX - 16/9)

Led the team with 66 receptions for 717 receiving yards and five receiving TDs ... Returned 19 punts for 266 yards (14.0 avg.) and one TD ... Added nine rushes for 98 yards, including a long of 43

· 9/16 vs. N.E.: Recorded four receptions for 82 yards, including a career-long 61-yard TD reception, which stretched the lead to 18 with 7:35 remaining in

· 9/30 vs. NYJ: Started at wide receiver and led the team with nine receptions for a career-high 130 yards (14.4 rec. avg.) and rushed once for 11 yards ... First 100-yard receiving performance of his career

• 12/16 vs. WAS: Caught three passes for 21 yards and rushed once for 20 yards ... Returned three punts for 84 yards, including a 74-yard punt return for a TD, which is tied for the third-longest punt return TD in franchise history

2017 (w/ JAX - 7/5, 3/3)
Activated to the 53-man active roster prior to the team's Week 11 game at Cleveland ... Totaled 27 receptions for 339 yards and one TD in seven games ... Added one punt return for 19 yards

- · 11/26 at ARI: Led the team with six receptions for 41 yards
- 12/3 vs. IND: Made his first career start at wide receiver and recorded six
- receptions for 78 yards 12/10 vs. SEA: Started at wide receiver and recorded five receptions for 81 yards and his first career TD, an 18-yard catch in the third quarter

## COLLEGE (AT OKLAHOMA, 2011-14)

- Finished career ranked fourth in school history with nine 100-yard receiving games, tied for sixth with 21 TD receptions, seventh with 2,267 career receiving yards and 12th with 126 career receptions, despite playing just two seasons · One of five Heisman Trophy finalists (along with former OU teammate and
- current Browns QB Baker Mayfield) in 2016
- · Won the Biletnikoff Award in 2016, given to the nation's most outstanding receiver after he set the OU single-season record with 17 TDs
- Led all Power 5 players in receiving yards (1,524) and receiving TDs per game (1.31) while ranking third in receiving yards per game (117.2)
- Named Big 12 Offensive Newcomer of the Year by league's coaches in 2015
- · Started his collegiate career at Blinn (Brenham, Texas) Community College, where he ranked second in the nation with 76 receptions and led junior college ranks with 1,487 yards and 13 TDs in eight games

## PERSONAL

- · Attended Cameron Yoe (Texas) High School
- · Started his own clothing company, Go Crazy, which was inspired by his mother telling him to 'go crazy' in all of his life endeavors in order to be successful
- · Supporter of women's softball and threw out the first pitch in Daytona Beach when the National Pro Fastpitch softball league opened its season

REG	REGULAR SEASON STATISTICS								
YEAR	TEAM	GP/GS	REC	YDS	AVG.	LG	TD		
2017	JAX	7/5	27	339	12.6	29	1		
2018	JAX	16/9	66	717	10.9	61t	5		
2019	JAX	15/11	66	660	10.0	39	3		
NFL to	tals: 3 yrs.	38/25	159	1,716	10.8	61t	9		

Additional statistics: 14 carries for 125 yards rushing (8.9 rush avg.) and nine punt returns for 417 yards and one TD

### Single Game Career Highs

Receiving yards: 130 (9/30/18 vs. NYJ) Receptions: 9 (9/30/18 vs. NYJ)

Longest reception: Receiving touchdowns: 1 (nine times; last: 12/29/19 vs. IND) 61t (9/16/18 vs. N.E.)

PUS	ISEASUN	I CAKEEK	STATIST	IUS			
YEAR	TEAM	GP/GS	REC	YDS	AVG.	LG	TD
2017	JAX	3/3	7	85	12.1	29	0
NFL to	tals: 2 yrs.	3/3	7	85	12.1	29	0

2019	B GAME-BY-GAM	E STAT	ISTICS			
DATE	OPP	REC	YDS	AVG.	LG	TD
09/08	vs. Kansas City	5	30	6.0	15t	1
09/15	at Houston	1	3	3.0	0	0
09/19	vs. Tennessee	5	46	9.2	28	0
09/29	at Denver	5	66	13.2	32	0
10/06	at Carolina	7	82	11.7	30	0
10/13	vs. New Orleans	3	53	17.7	23	0
10/20	at Cincinnati	6	103	17.2	33	0
10/27	vs. N.Y. Jets	0	0	-	-	0
11/03	vs. Houston			Inactive		
	BYE WEEK					
11/17	at Indianapolis	4	32	8.0	15	0
11/24	at Tennessee	8	69	8.6	22	0
12/01	vs. Tampa Bay	5	60	12.0	39	1
12/08	vs. L.A. Chargers	6	25	4.2	7	0
12/15	at Oakland	2	14	7.0	11	0
12/22	at Atlanta	2	5	2.5	3	0
12/29	vs. Indianapolis	7	72	10.3	18t	11
2019 to	tals:	66	660	10.0	39	3

		PUNT RETURNS						
DATE	GAME	NO.	YDS	AVG.	LG	TD		
09/08	vs. Kansas City	0	0	0.0	0	0		
09/15	at Houston	2	3	1.5	3	0		
09/19	vs. Tennessee	2	11	5.5	9	0		
09/29	at Denver	2	5	2.5	5	0		
10/06	at Carolina	3	17	5.7	15	0		
10/13	vs. New Orleans	1	0	0.0	0	0		
10/20	at Cincinnati	3	15	5.0	15	0		
10/27	vs. N.Y. Jets	2	22	11.0	24	0		
11/03	vs. Houston			Inactive				
	BYE WEEK							
11/17	at Indianapolis	0	0	0.0	0	0		
11/24	at Tennessee	2	-5	-2.5	-	0		
12/01	vs. Tampa Bay	2	48	24.0	43	0		
12/08	vs. L.A. Chargers	1	-4	-4.0	-	0		
12/15	at Oakland	1	8	8.0	8	0		
12/22	at Atlanta	1	7	7.0	7	0		
12/29	vs. Indianapolis	1	5	5.0	5	0		
2019 tota	ıls:	23	132	5.7	43	0		



2018	B GAME-BY-GAM	IE STAT	ISTICS			
DATE	0PP	RECs	YDS	AVG.	LG	TD
09/09	at N.Y. Giants	5	51	10.2	20	0
09/16	vs. New England	4	82	20.8	61t	1
09/23	vs. Tennessee	3	31	10.3	15	0
09/30	vs. N.Y. Jets	9	130	14.4	27	0
10/07	at Kansas City	3	55	18.3	30	0
10/14	at Dallas	3	38	12.7	34t	1
10/21	vs. Houston	4	17	4.3	6	0
10/28	vs. Philadelphia	2	31	15.5	20	1
	BYE WEEK					
11/11	at Indianapolis	5	30	6.0	11	0
11/18	vs. Pittsburgh	2	19	9.5	14	0
11/25	at Buffalo	3	44	14.7	25	1
12/02	vs. Indianapolis	3	25	8.3	23	0
12/06	at Tennessee	7	88	12.6	23	1
12/16	vs. Washington	3	21	7.0	8	0
12/23	at Miami	7	45	6.4	22	0
12/30	at Houston	3	10	3.3	6	0
2018 tot	als:	66	717	10.9	61t	5

	PUNT RETURNS							
DATE	OPP	NO.	YDS	AVG.	LG	TD		
09/09	at N.Y. Giants	0	0	0.0	-	0		
09/16	vs. New England	0	0	0.0	-	0		
09/23	vs. Tennessee	0	0	0.0	-	0		
09/30	vs. N.Y. Jets	0	0	0.0	-	0		
10/07	at Kansas City	0	0	0.0	-	0		
10/14	at Dallas	1	6	6.0	6	0		
10/21	vs. Houston	1	21	21.0	21	0		
10/28	vs. Philadelphia	1	23	23.0	23	0		
	BYE WEEK							
11/11	at Indianapolis	1	1	1.0	1	0		
11/18	vs. Pittsburgh	2	36	18.0	25	0		
11/25	at Buffalo	2	33	16.5	21	0		
12/02	vs. Indianapolis	0	0	0.0	-	0		
12/06	at Tennessee	1	-1	-1.0	-1	0		
12/16	vs. Washington	3	84	28.0	74t	1		
12/23	at Miami	4	46	11.5	44	0		
12/30	at Houston	3	17	5.7	17	0		
2018 tota	ls:	19	266	14.0	74t	1		

2017	GAME-BY-GAM	IE STA1	ISTICS			
DATE	0PP	RECs	YDS	AVG.	LG	TD
09/10	at Houston			Injured reserve		
09/17	vs. Tennessee			Injured reserve		
09/24	vs. Baltimore			Injured reserve		
10/01	at New York Jets			Injured reserve		
10/08	at Pittsburgh			Injured reserve		
10/15	vs. LA Rams			Injured reserve		
10/22	at Indianapolis			Injured reserve	9	
	BYE WEEK					
11/05	vs. Cincinnati			Injured reserve		
11/12	vs. LA Chargers			Injured reserve		
11/19	at Cleveland	3	35	11.7	28	0
11/26	at Arizona	6	41	6.8	10	0
12/03	vs. Indianapolis	6	78	13.0	22	0
12/10	vs. Seattle	5	81	16.2	29	1
	vs. Houston	2	21	10.5	14	0
12/24	at San Francisco	4	74	18.5	23	0
12/31	at Tennessee	11	9	9.0	9	0 1
2017 tota	als:	27	339	12.6	29	1
01/07	vs. Buffalo	5	48	9.6	20	0
01/14		1	8	8.0	8	0
01/21	at New England	1	29	29.0	29	
	on totals:	7	85	12.1	29	<u>0</u>

Additional statistics: One punt return for 19 yards







## **QUINCY WILLIAMS**



**POSITION: LINEBACKER** 

HT: 5-11 | WT: 225 | DOB: 8-28-1996

**COLLEGE: MURRAY STATE** 

**HOMETOWN:** BIRMINGHAM, ALABAMA

ACQ: THIRD ROUND (98TH) OF 2019 DRAFT

**EXP: 2ND YEAR** 



@QuincyWilliams\_



@TheQuincyWilliams

## **TRANSACTIONS**

Originally drafted by Jacksonville in the third round (98th overall) of the 2019 draft ... Placed on injured reserve by Jacksonville on 12/11/19

## PRO (GAMES PLAYED/STARTED – 11/8)

Second-year linebacker played in 11 games with eight starts at weakside linebacker before incurring a season-ending knee injury in Week 11

### 2019 (w/ JAX - 11/8)

Appeared in 11 games during his rookie campaign, starting eight and tallied 48 tackles (30 solo), including two tackles for loss ... Season was cut short after being placed on injured reserve on Dec. 11 due to a season-ending knee injury suffered in Week 11 against the L.A. Chargers

- · 9/8 vs. K.C.: Made his NFL debut with a start at linebacker, registering four tackles and one tackle for loss
- 9/15 at HOU: Started at linebacker and led the team with eight tackles
- 9/19 vs. TEN: Started at linebacker, amassing eight tackles (four solo)
- · 9/29 at DEN: Started and posted eight tackles (four solo)
- 11/24 at TEN: Started at weakside linebacker, contributing six tackles (four solo), including one tackle for loss

## COLLEGE (AT MURRAY STATE, 2015-18)

- Played in 43 games at Murray State and registered 231 tackles (142 solo), 18 tackles for loss, nine passes defensed, three forced fumbles, three INTs and one fumble recovery
- Earned First-Team All-Ohio Valley Conference honors as a senior in 2018, recording a team-leading 111 tackles (78 solo), 9.5 tackles for loss, six passes defensed, two INTs and two forced fumbles ... Williams' 7.1 solo tackles per game ranked second in the FCS
- Played in 11 games with 10 starts in 2017 as a junior, fnishing fourth on the team with 57 tackles

## PERSONAL

- · Played at Wenonah (Ala.) High School and earned Birmingham Athletic Partnership Defensive Player of the Year as a senior
- · Quincy Williams' younger brother, Quinnen Williams, attended Alabama and was selected by the New York Jets with the No. 3 overall selection in 2019 Grew up swimming competitively and competed in the Junior Olympics

## REGULAR SEASON STATISTICS

YEAR	TEAM	GP/GS	TKL	SOLO	ASST	SACKS	FF	FR	PD	TFL	INT
2019	JAX	11/8	48	30	18	0.0	0	0	0	2	0
NFL to	als: 1 vr.	11/8	48	30	18	0.0	0	0	0	2	0

Single Game Career Highs

Tackles: 8 (three times; last: 9/29/19 at DEN) Tackles for loss:

1 (two times; last: 11/24/19 at TEN)

ZUL	A RUMF-RA-PI	AME	SIAIIS						
DATE	0PP	TKL	SOLO	ASST	SACKS	FF	FR	PD	TFL
09/08	vs. Kansas City	4	4	0	0.0	0	0	0	1
	at Houston	8	6	2	0.0	0	0	0	0
	vs. Tennessee	8	4	4	0.0	0	0	0	0
	at Denver	8	4	4	0.0	0	0	0	0
	at Carolina	3	1	2	0.0	0	0	0	0
	vs. New Orleans	0	0	0	0.0	0	0	0	0
	at Cincinnati	2	2	0	0.0	0	0	0	0
	vs. N.Y. Jets	Inactive							
11/03	vs. Houston				Inactive				
	BYE WEEK								
	at Indianapolis	0	0	0	0.0	0	0	0	0
	at Tennessee	6	4	2	0.0	0	0	0	1
12/01	vs. Tampa Bay	3	1	2	0.0	0	0	0	0
12/08	vs. L.A. Chargers	6	4	2	0.0	0	0	0	0
	at Oakland			Inju	ured reser	ve			
	at Atlanta								
	vs. Indianapolis				<u>ıred reser</u>				
2019 totals: 48 30 18 0.0 0 0						2			
THE	OHINOV WILLS	1110							

## THE QUINCY WILLIAMS FILE

2010 DANE BY DANE STATISTICS

Hidden talents: Swimming and that I like to cook.

On who is most responsible for getting him to this point: My grandad and my siblings. My grandad fought in the Vietnam War, so he has that "get it done" mindset.

On what animal he would be: I would probably be a shark because I love swimming and they are fierce.

On the best advice he ever received: "Get it done" from my grandad.

On what he would do if he didn't play football: I would want to do pharmaceutical sales. I like meeting new people, so that's why I would want to do sales.







## **JARROD WILSON**



**POSITION:** SAFETY

HT: 6-2 | WT: 210 | DOB: 2-9-1994

**COLLEGE: MICHIGAN** 

HOMETOWN: AKRON, OHIO ACQ: ROOKIE FREE AGENT 2016

**EXP: 5TH YEAR** 



## **TRANSACTIONS**

Originally signed by Jacksonville as an undrafted rookie on 5/1/16 ... Re-signed on 1/19/19

## PRO (GAMES PLAYED/STARTED - 63/18, 3/0)

- Fifth-year safety who has appeared in 63 games, making 18 starts, including all 16 games at free safety in 2019
- · Career totals include 94 tackles (71 solo), six passes defensed, two INTs and two forced fumbles

## 2019 (w/ JAX - 16/16)

Started in all 16 games and led the team in total snaps played (1,186) and tackles (73) ... Also posted career highs with four passes defensed, two INTs and one forced fumble ... One of five players in the NFL to play every defensive snap for their team

- $\cdot$  9/15 at HOU: Started at free safety, amassing eight tackles (four solo), including two tackles for loss and added one pass defensed
- 11/3 vs. HOU: Started and posted four solo tackles and a forced fumble that prevented a TD in the fourth quarter
- 11/17 at IND: Started at free safety, recording five tackles (four solo), one pass defensed, his first career INT and one special teams tackle
- 12/1 vs. T.B.: Started and posted six tackles (two solo)
- 12/22 at ATL: Started and notched seven tackles (five solo) and one INT
- 12/29 vs. IND: Started and tallied a team-high six tackles (five solo) and one TFI

### 2018 (w/ JAX - 16/2)

Appeared in all 16 games for the second time in his career and recorded 16 tackles and two passes defensed ... Added five special teams tackles

- 12/23 at MIA: Made his first career start at strong safety and recorded three tackles
- 12/30 at HOU: Started and recorded six tackles, including one for a loss, and one pass defensed ... Also collected one solo tackle on special teams

## 2017 (w/ JAX - 15/0, 3/0)

- Saw action in 15 games and recorded eight special teams tackles
- $\cdot$  11/19 at CLE. Saw action at safety and on special teams, recovering one fumble in the third quarter on Browns S Jabrill Peppers' muffed punt
- 1/14 at PIT: Recorded two passes defensed in relief of S Tashaun Gipson Sr., who left the game with a foot injury and did not return

## 2016 (w/ JAX - 16/0)

• 9/11 vs. GB: Made his NFL and Jaguars debut and played special teams

## COLLEGE (AT MICHIGAN, 2012-15)

- Four-year letterman who appeared in 48 games with 31 starts during his time in Ann Arbor
- · Career totals include 169 tackles, seven passes defensed, four INTs, four tackles for loss, one forced fumble and one fumble recovery
- Named a 2015 All-Big Ten Honorable Mention
- · As a senior in 2015, started all 13 games at safety
- As a junior in 2014, started 10 games at safety and totaled 50 tackles and one forced fumble
- · Majored in general studies in the College of Literature, Science and the Arts

## PERSONAL

- Attended Akron Buchtel (Ohio) High School where he played for former Michigan RB Ricky Powers
- Registered 71 tackles and three INTs, including one pick six, as a senior in 2011 en route to first-team All-State honors
- Also lettered in basketball
- His uncle, Dave Young, played at Purdue and for the Baltimore Colts
   Launched the 'Jarrod Wilson Foundation' in April of 2019 which focuses on
- Launched the Jarrod Wilson Foundation in April of 2019 which focuses on giving back to communities through career and college readiness, scholarship programs, community service and athletics
- Engaged to Desaray in March 2020

REG	ULAR SE	ASON S	TATIS	STICS						
YEAR	TEAM	GP/GS	TKL	SOLO	ASST	SACKS	FF	FR	PD	INT
2016	JAX	16/0	2	2	0	0.0	0	0	0	0
2017	JAX	15/0	3	3	0	0.0	0	0	0	0
2018	JAX	16/2	16	14	2	0.0	0	0	2	0
2019	JAX	16/16	73	52	21	0.0	1	0	4	2
NFI to	tale: 4 vre	63/18	94	71	23	0.0	1	n	6	2

### Single Game Career Highs

### Tackles:

8 (9/15/19 at HOU)

Tackles for loss: 2 (9/15/19 at HOU)

### Forced fumbles:

1 (11/3/19 vs. HOU)

Passes defensed:

1 (six times, last: 12/22/19 at ATL)

### Interceptions:

1 (two times; last: 12/22/19 at ATL)

Additional Statistics: Eight tackles for loss


POSTSEASON	I CAREI	ER ST	ATIS1	ics					
YEAR TEAM	GP/GS	TKL	SOLO	ASST	SACKS	FF	FR	PD	INT
2017 JAX	3/0	0	0	0	0.0	0	0	2	0
NFL totals: 4 yrs.	3/0	0	0	0	0.0	0	0	2	0

2019 GAME-BY-G/	AME S	TATIS	TICS					
DATE OPP	TKL	SOLO	ASST	SACKS	FF	FR	PD	INT
09/08 vs. Kansas City	5	5	0	0.0	0	0	0	0
09/15 at Houston	8	4	4	0.0	0	0	1	0
09/19 vs. Tennessee	4	2	2	0.0	0	0	0	0
09/29 at Denver	6	4	2	0.0	0	0	0	0
10/06 at Carolina	4	2	2	0.0	0	0	0	0
10/13 vs. New Orleans	0	0	0	0.0	0	0	0	0
10/20 at Cincinnati	5	4	1	0.0	0	0	0	0
10/27 vs. N.Y. Jets	4	4	0	0.0	0	0	0	0
11/03 vs. Houston	4	4	0	0.0	1	0	0	0
BYE WEEK								
11/17 at Indianapolis	6	5	1	0.0	0	0	1	0
11/24 at Tennessee	5	4	1	0.0	0	0	0	1
12/01 vs. Tampa Bay	6	2	4	0.0	0	0	0	0
12/08 vs. L.A. Chargers	4	2	2	0.0	0	0	1	0
12/15 at Oakland	1	1	0	0.0	0	0	0	0
12/22 at Atlanta	7	5	2	0.0	0	0	1	1
12/29 vs. Indianapolis	6	5	1	0.0	0	0	0	0
2019 totals:	73	52	21	0.0	1	0	4	2

201	8 GAME-BY-G <i>i</i>	ME S	TATIS	TICS					
DATE	OPP	TKL	SOLO	<b>ASST</b>	SACKS	FF	FR	PD	INT
09/09	at N.Y. Giants	1	0	1	0.0	0	0	0	0
09/16	vs. New England	0	0	0	0.0	0	0	0	0
09/23	vs. Tennessee	0	0	0	0.0	0	0	0	0
09/30	vs. N.Y. Jets	0	0	0	0.0	0	0	0	0
10/07	at Kansas City	2	2	0	0.0	0	0	0	0
10/14	at Dallas	0	0	0	0.0	0	0	0	0
10/21	vs. Houston	0	0	0	0.0	0	0	0	0
10/28	vs. Philadelphia	0	0	0	0.0	0	0	0	0
	BYE WEEK								
11/11	at Indianapolis	0	0	0	0.0	0	0	0	0
11/18	vs. Pittsburgh	0	0	0	0.0	0	0	0	0
11/25	at Buffalo	0	0	0	0.0	1	0	0	0
12/02	vs. Indianapolis	0	0	0	0.0	0	0	0	0
12/06	at Tennessee	0	0	0	0.0	0	0	0	0
12/16	vs. Washington	4	3	1	0.0	0	0	1	0
12/23	at Miami	3	3	0	0.0	0	0	0	0
12/30	at Houston	6	6	0	0.0	0	0	1	0
2018 to	otals:	16	14	2	0.0	1	0	2	0



201	7 GAME-BY-GA	ME S	TATIST	TICS					
DATE	OPP	TKL	SOLO	ASST	SACKS	FF	FR	PD	INT
09/10	at Houston	0	0	0	0.0	0	0	0	0
09/17	vs. Tennessee	0	0	0	0.0	0	0	0	0
09/24	vs. Baltimore	0	0	0	0.0	0	0	0	0
10/01		0	0	0	0.0	0	0	0	0
10/08	at Pittsburgh				Inactive				
10/15	vs. LA Rams	0	0	0	0.0	0	0	0	0
10/22	at Indianapolis	1	1	0	0.0	0	0	0	0
	BYE WEEK								
11/05	vs. Cincinnati	0	0	0	0.0	0	0	0	0
11/12	vs. LA Chargers	0	0	0	0.0	0	0	0	0
11/19	at Cleveland	0	0	0	0.0	0	0	0	0
11/26	at Arizona	0	0	0	0.0	0	0	0	0
	vs. Indianapolis	0	0	0	0.0	0	0	0	0
12/10	vs. Seattle	0	0	0	0.0	0	0	0	0
	vs. Houston	1	1	0	0.0	0	0	0	0
	at San Francisco	0	0	0	0.0	0	0	0	0
12/31	at Tennessee	1	1	0	0.0	0	0	0	<u>0</u>
2017 t	otals:	3	3	0	0.0	0	0	0	0
DATE	0PP	TKL	SOL0	ASST	SACKS	FF	FR	PD	INT
01/07	vs. Buffalo	0	0	0	0.0	0	0	0	0
01/14	at Pittsburgh	0	0	0	0.0	0	0	2	0
01/21	at New England	0	0	0	0.0	0	0	0	<u>0</u>
Postse	ason totals:	0	0	0	0.0	0	0	2	0



## WILSON, THE WARRIOR

S **Jarrod Wilson** was one of five players in the NFL to play 100 percent of their team's defensive snaps in 2019. In his first year as a starter, Wilson totaled a team-high 73 tackles, four passes defensed, two INTs and one forced fumble.

## PLAYERS TO PLAY 100 PERCENT OF DEFENSIVE SNAPS, NFL, 2019

PLAYER (TEAM)	DEF. SNAPS
LB Jordan Hicks (JAX)	1,132
S Tre Boston (CAR)	1,097
S Jarrod Wilson (DEN)	1,049
S Justin Simmons (DEN)	1,049
S Malcolm Jenkins	1.010

## **44 77** NOTE THE QUOTE: ON JARROD WILSON

"He is executing at a very high level. He is really our communicator in the back end. [You notice] the durability, for sure. It is a physical game, and he has played every snap. With him, obviously not just defense, but special teams, there is a big trust factor from us as a coaching staff, that whatever we do, whatever we ask him to do, he's going to go out and execute. You have to give credit to the kid for executing not only on defense, but on special teams."

- DC Todd Wash





## **ANDREW WINGARD**



**POSITION:** SAFETY

HT: 6-0 | WT: 209 | DOB: 12-5-1996

**COLLEGE:** WYOMING

**HOMETOWN:** ARVADA, COLORADO **ACQ:** ROOKIE FREE AGENT 2019

**EXP: 2ND YEAR** 



@DeweyWingard



@DeweyWingard

## **TRANSACTIONS**

Originally signed by Jacksonville as an undrafted rookie on May 10, 2019

## PRO (GAMES PLAYED/STARTED - 16/2)

Second-year safety who was the only undrafted rookie free agent signed in 2019 to make the team's opening day roster last season

## 2019 (w/ JAX - 16/2)

Apppeared in all 16 games, making two starts, while compiling 19 tackles (14 solo), 1.0 sack and one forced fumble ... Led the team with eight special teams tackles

- 9/8 vs. K.C.: Made his NFL debut, seeing action at safety and on special teams, and totaled one solo tackle and two special teams tackles
- 11/24 at TEN: Saw action on defense in relief of injured S Ronnie Harrison, recording a career-high five tackles (three solo)
- 12/1 vs. T.B.: Made his first career start at strong safety, recording six tackles (five solo), including a strip-sack, marking the first sack of his career 12/8 vs. LAC: Started at free safety, amassing four tackles (two solo)

## COLLEGE (AT WYOMING, 2015-18)

- Finished second in Wyoming school history with 454 tackles while adding 18 passes defensed, 10 INTs and five forced fumbles
- Recorded 87 tackles (46 solo), three passes defensed and two INTs as a senior in 2018, earning First-Team All-Mountain West honors
- Named First-Team All-Mountain West as a junior in 2017 after totaling 114 tackles and a career-high five INTs
- Recorded 131 total tackles in 2016, which ranked fourth in the FBS and first in the Mountain West
- Played in all 12 games (11 starts) as a freshman in 2015 and registered 122 total tackles
- $\cdot$  His 6.9 solo tackles per game ranked No. 1 in the Mountain West and No. 4 in the NCAA

## **PERSONAL**

- Attended Ralston Valley (Arvada, Colo.) High School and rushed for 1,653 yards on 190 carries in his senior season
- Earned first-team all-state honors after totaling 2,702 all-purpose yards
- · Father, Dan, was a punter at the University of Nebraska
- Avid skier and golfer

## UNDRAFTED ROOKIES

Since the Jaguars' inaugural season in 1995, there have been 44 undrafted rookies to make the club's opening day roster. In the last 12 years, the Jaguars have had at least one rookie on the opening day roster each year. Since **Dave Caldwell** was named the Jaguars general manager in 2013, 14 UDFAs have made the Week 1 roster. In 2019, S **Andrew Wingard** was the only Jaguars' rookie free agent to make the Week 1 roster and play in all 16 games.

### **ROOKIE FREE AGENTS TO MAKE JAGUARS WEEK 1 ROSTER, 2013-19**

Year	Player(s)
2019	S Andrew Wingard
2018	CB Tre Herndon
2017	WR Keelan Cole
2016	S Jarrod Wilson
2015	LB Thurston Armbrister, RB Corey Grant, CB Nick Marshall
2014	WR Allen Hurns, OL Tyler Shatley, OL Josh Wells
2013	DT Abry Jones, LB LaRoy Reynolds, LS Carson Tinker

## REGULAR SEASON STATISTICS

YEAR TEA	M GP/GS	TKL	S0L0	ASST	SACKS	FF	FR	PD	INT
2019 JA	X 16/2	19	14	5	1.0	1	0	0	0
NFL totals:	1 vr. 16/2	19	14	5	1.0	1	0	0	0

Tackles: Sacks:

6 (12/1/19 vs. T.B.)

1.0 (12/1/19 vs. T.B.)

Forced fumbles: 1 (12/1/19 vs. T.B.)

Additional statistics: 11 special teams tackles in 2019

201	9 GAME-BY-GAI	ME S	TATIS	TICS					
DATE	OPP	TKL	S0L0	ASST	SACKS	FF	FR	PD	INT
09/08	vs. Kansas City	1	1	0	0.0	0	0	0	0
09/15	at Houston	0	0	0	0.0	0	0	0	0
09/19	vs. Tennessee	0	0	0	0.0	0	0	0	0
09/29	at Denver	0	0	0	0.0	0	0	0	0
10/06	at Carolina	1	1	0	0.0	0	0	0	0
10/13	vs. New Orleans	1	1	0	0.0	0	0	0	0
10/20	at Cincinnati	0	0	0	0.0	0	0	0	0
10/27	vs. N.Y. Jets	0	0	0	0.0	0	0	0	0
11/03	vs. Houston	0	0	0	0.0	0	0	0	0
	BYE WEEK								
11/17	at Indianapolis	0	0	0	0.0	0	0	0	0
	at Tennessee	5	3	2	0.0	0	0	0	0
12/01	vs. Tampa Bay	6	5	1	1.0	1	0	0	0
12/08	vs. L.A. Chargers	4	2	2	0.0	0	0	0	0
12/15	at Oakland	0	0	0	0.0	0	0	0	0
12/22	at Atlanta	1	1	0	0.0	0	0	0	0
12/29	vs. Indianapolis	0	0	0	0.0	0	0	0	0_
2019 t	otals:	19	14	5	1.0	1	0	0	0







## **AL WOODS**



**POSITION: DEFENSIVE TACKLE** HT: 6-4 | WT: 330 | DOB: 3-25-1987

COLLEGE: LSU

**HOMETOWN:** JENNINGS, LOUISIANA

ACQ: UNRESTRICTED FREE AGENT (SEA) 2020

**EXP:** 11TH YEAR



@Hulk337

## **TRANSACTIONS**

Originally drafted by New Orleans in the fourth round (123rd overall) of the 2010 draft ... Waived on 9/4/10 ... Signed by Pittsburgh to the practice squad on 2010 draft ... Walved on 9/4/10 ... Signed by Pittsburgh to the practice squad on 9/7/10 ... Signed with Tampa Bay off of Pittsburgh's practice squad on 11/2/10 ... Waived on 9/3/11 ... Claimed off waivers by Seattle on 9/4/11 ... Waived on 11/8/11 ... Claimed off waivers by Pittsburgh on 11/9/11 ... Claimed off waivers by Pittsburgh on 11/9/11 ... Signed with Tennessee on 3/12/14 ... Released on 3/8/17 ... Signed with Indianapolis on 3/16/17 ... Placed on injured reserve on 12/18/18 ... Signed with Seattle on 5/10/19 ... Signed by Jacksonville on 4/8/20

## PRO (GAMES PLAYED/STARTED - 125/48, 4/0)

· Career stats include 204 tackles (109 solo), 18 tackles for loss, 5.5 sacks, three passes defensed and two fumble recoveries

### 2019 (w/ SEA - 14/5)

Played in 14 games (five starts) and registered 32 tackles, two fumble recoveries and 1.0 sack

2018 (w/ IND - 14/8)
Played in 14 games and notched 24 tackles and one pass defensed

### 2017 (w/ IND - 16/16)

Started 16 games for the first time in his career and registered career highs in tackles (44), solo stops (20) and tackles for loss (five)

### 2016 (w/ TEN - 12/7)

Recorded 18 tackles, including 14 solo and two tackles for loss

### 2015 (w/ TEN - 14/9)

Played in 14 games (nine starts) and posted 22 tackles (14 solo)

## 2014 (w/TEN - 16/1)

Played in all 16 games for the second consecutive year and regstered 26 tackles (13 solo), including three tackles for loss and 1.0 sack

2013 (w/ PIT - 16/2)
Played in all 16 games for the first time in his career and registered 16 tackles, 2.0 sacks and two passes defensed

2012 (w/ PIT - 12/0)
Played in 12 games and recorded three tackles

## 2011 (w/ SEA - 2/0)

Claimed off waivers by Seattle after spending training camp with Tampa Bay and appeared in two games and notched two tackles

## 2010 (w/ T.B. - 9/0)

Played in nine games in his rookie season with Tampa Bay after spending training camp with New Orleans ... Posted 17 tackles and 0.5 sacks

## COLLEGE (AT LSU, 2006-09)

- · Appeared in 41 career games (16 starts) over four seasons at LSU, compiling 73 tackles (35 solo), eight tackles for loss, 3.5 sacks, three fumble recoveries and two passes defensed
- · Started 13 games as a senior in 2009, recording a career-best 33 tackles (15 solo), 5.5 tackles for loss, two passes defensed, 1.0 sack and a blocked field goal that was returned for a TD by CB Patrick Peterson
- · Saw action in 12 games, including the BCS National Championship Game, as a sophomore in 2007

## PERSONAL

- · Attended Elton (La.) High School and earned All-American honors as a senior by USA Today
- · Finished his senior season with 109 tackles and played on both the offensive and defensive line
- · Favorite musician is Bruno Mars and favorite food is pizza
- Grew up farming and is a third-generation farmer ... In the offseason, works at his family farm and plans on farming full time after football.
- · He and his wife, Megan have one daughter, Raigen (11), and a son, Brayden (6)
- Credits Hulk as his hero growing up

REG	ULAR	SEASON S	TATI	STICS						
YEAR	TEAM	GP/GS	TKL	SOLO	ASST	SACKS	FF	FR	PD	TFL
2010	T.B.	9/0	17	12	5	0.5	0	0	0	0
2011	SEA	2/0	2	1	1	0.0	0	0	0	0
2012	PIT	12/0	3	1	2	0.0	0	0	0	0
2013	PIT	16/2	16	8	8	2.0	0	0	2	1
2014	TEN	16/1	26	13	13	1.0	0	0	0	3
2015	TEN	14/9	22	14	8	0.0	0	0	0	3
2016	TEN	12/7	18	14	4	0.0	0	0	0	2
2017	IND	16/16	44	20	24	1.0	0	0	0	5
2018	IND	14/8	24	10	14	0.0	0	0	1	1
2019	SEA	14/5	32	16	16	1.0	0	2	0	3
NFL to	tals: 10	yrs.125/48	204	109	95	5.5	0	2	3	18

## Single Game Career Highs

Tackles:

6 (11/11/19 at S.F.)

2.0 (11/24/13 at CLE)

Sacks:

Tackles for loss:

2 (two times; last: 11/11/19 at S.F.)

Fumble recoveries:

1 (two times; last: 11/24/19 at PHI)

201	9 GAME-BY-GA	ME S	TATIS	TICS					
DATE	OPP	TKL	SOLO	ASST	SACKS	FF	FR	PD	TFL
09/08	vs. Cincinnati	2	1	1	0.0	0	1	0	0
	at Pittsburgh	4	3	1	0.0	0	0	0	0
09/22		4	0	4	0.0	0	0	0	0
09/29		2	2	0	0.0	0	0	0	0
10/03		2	0	2	0.0	0	0	0	0
10/13	at Cleveland	2	1	1	0.0	0	0	0	0
10/20		1	1	0	0.0	0	0	0	1
10/27		2	1	1	0.0	0	0	0	0
	vs. Tampa Bay	1	0	1	0.0	0	0	0	0
11/11	at San Francisco	6	4	2	1.0	0	0	0	2
	BYE WEEK								
	at Philadelphia	0	0	0	0.0	0	1	0	0
12/02		0	0	0	0.0	0	0	0	0
12/08	at L.A. Rams	2	1	1	0.0	0	0	0	0
12/15	at Carolina	4	2	2	0.0	0	0	0	0
12/22	vs. Arizona				pended by				
12/29	vs. San Francisco			Sus	pended by	/ NFL			
2019 t	otals:	32	16	16	1.0	0	2	0	3

201	8 GAME-BY-G/	AME S	STATIS	TICS					
DATE	OPP	TKL	SOLO	ASST	SACKS	FF	FR	PD	TFL
09/09	vs. Cincinnati	3	0	3	0.0	0	0	0	0
09/16	at Washington	0	0	0	0.0	0	0	0	0
	at Philadelphia	1	1	0	0.0	0	0	0	0
	vs. Houston	5	3	2	0.0	0	0	0	0
	at New England	2	1	1	0.0	0	0	0	0
	at New York Jets	4	1	3	0.0	0	0	0	1
10/21	vs. Buffalo	0	0	0	0.0	0	0	1	0
10/28	at Oakland	2	0	2	0.0	0	0	0	0
	BYE WEEK								
11/11	vs. Jacksonville	1	1	0	0.0	0	0	0	0
11/18	vs. Tennessee	2	2	0	0.0	0	0	0	0
	vs. Miami	0	0	0	0.0	0	0	0	0
12/02	at Jacksonville	1	0	1	0.0	0	0	0	0
12/09	at Houston	2	0	2	0.0	0	0	0	0
12/16	vs. Dallas	1	1	0	0.0	0	0	0	0
12/23	vs. New York Gian	ts		Inju	ured resei	rve			
<u>12/30</u>	at Tennessee				ured resei				
2018 t	otals:	24	10	14	0.0	0	0	1	1



<b>20</b> 1	17 GAME-BY-GAN	ME SI	ATIST	IICS					
DATE	0PP	TKL	S0L0	ASST	SACKS	FF	FR	PD	TFL
09/10	at L.A. Rams	2	2	0	0.0	0	0	0	1
09/17	vs. Arizona	2	1	1	1.0	0	0	0	1
09/24	vs. Cleveland	0	0	0	0.0	0	0	0	0
10/01	at Seattle	3	1	2	0.0	0	0	0	1
10/08	vs. San Francisco	2	1	1	0.0	0	0	0	0
10/16	at Tennessee	5	3	2	0.0	0	0	0	0
10/22	vs. Jacksonville	4	2	2	0.0	0	0	0	0
10/29	at Cincinnati	1	0	1	0.0	0	0	0	0
11/05	at Houston	4	3	1	0.0	0	0	0	0
11/12	vs. Pittsburgh	4	2	2	0.0	0	0	0	0
	BYE WEEK								
11/26	vs. Tennessee	4	1	3	0.0	0	0	0	1
12/03	at Jacksonville	0	0	0	0.0	0	0	0	0
12/10	at Buffalo	5	1	4	0.0	0	0	0	1
12/14	vs. Denver	3	0	3	0.0	0	0	0	0
12/23	vs. New York Giants	1	1	0	0.0	0	0	0	0
<u>12/31</u>	vs. Houston	4	2	2	0.0	0	0	0	0 <b>5</b>
2017 t	otals:	44	20	24	1.0	0	0	0	5

201	6 GAME-BY-GAN	IE SI	ATIST	ICS					
DATE	0PP	TKL	SOLO	ASST	SACKS	FF	FR	PD	TFL
09/11	vs. Minnesota	2	2	0	0.0	0	0	0	1
09/18	at Detroit	0	0	0	0.0	0	0	0	0
09/25	vs. Oakland	2	0	2	0.0	0	0	0	0
	at Houston	2	1	1	0.0	0	0	0	0
10/09					Inactive				
	vs. Cleveland				Inactive				
	vs. Indianapolis	0	0	0	0.0	0	0	0	0
	vs. Jacksonville	0	0	0	0.0	0	0	0	0
	at San Diego	0	0	0	0.0	0	0	0	0
	vs. Green Bay				Inactive				
	at Indianapolis				Inactive				
11/27	at Chicago	3	3	0	0.0	0	0	0	0
	BYE WEEK								
12/11	vs. Denver	1	1	0	0.0	0	0	0	0
	at Kansas City	5	4	1	0.0	0	0	0	0
	at Jacksonville	2	2	0	0.0	0	0	0	1
<u>01/01</u>	vs. Houston	11	11	0	0.0	0	0	0	0
2016 t	otals:	18	14	4	0.0	0	0	0	2

201	2015 GAME-BY-GAME STATISTICS													
DATE	0PP	TKL	SOLO	ASST	SACKS	FF	FR	PD	TFL					
09/13	at Tampa Bay	0	0	0	0.0	0	0	0	0					
	at Cleveland	5	4	1	0.0	0	0	0	2					
09/27	vs. Indianapolis	0	0	0	0.0	0	0	0	0					
	BYE WEEK													
10/11	vs. Buffalo	1	1	0	0.0	0	0	0	0					
	vs. Miami	3	3	0	0.0	0	0	0	1					
	vs. Atlanta	1	1	0	0.0	0	0	0	0					
11/01		0	0	0	0.0	0	0	0	0					
	at New Orleans	2	1	1	0.0	0	0	0	0					
	vs. Carolina	5	3	2	0.0	0	0	0	0					
	at Jacksonville				Inactive									
11/29	vs. Oakland				Inactive									
	vs. Jacksonville	2	0	2	0.0	0	0	0	0					
	at N.Y. Jets	0	0	0	0.0	0	0	0	0					
	at New England	1	0	1	0.0	0	0	0	0					
12/27	vs. Houston	1	0	1	0.0	0	0	0	0					
1/03	at Indianapolis	1	1	0	0.0	0	0	0	0					
2015 t	otals:	22	14	8	0.0	0	0	0	3					

201	2014 GAME-BY-GAME STATISTICS												
DATE	OPP	TKL	SOLO	ASST	SACKS	FF	FR	PD	TFL				
09/07	at Kansas City	1	1	0	0.0	0	0	0	0				
09/14	vs. Dallas	1	1	0	0.0	0	0	0	0				
09/21	vs. Cincinnati	0	0	0	0.0	0	0	0	0				
09/28	at Indianapolis	1	0	1	0.0	0	0	0	0				
10/05	vs. Cleveland	4	4	0	0.0	0	0	0	1				
10/12	vs. Jacksonville	1	1	0	0.0	0	0	0	0				
10/19	at Washington	2	0	2	0.0	0	0	0	0				
10/26	vs. Houston	2	1	1	0.0	0	0	0	0				
	BYE WEEK												
11/09	at Baltimore	3	0	3	0.0	0	0	0	0				
11/17	vs. Pittsburgh	0	0	0	0.0	0	0	0	0				
11/23	at Philadelphia	3	2	1	0.0	0	0	0	0				
11/30	at Houston	2	0	2	0.0	0	0	0	0				
12/07	vs. N.Y. Giants	1	0	1	0.0	0	0	0	0				
12/14	vs. N.Y. Jets	2	1	1	1.0	0	0	0	1				
	at Jacksonville	0	0	0	0.0	0	0	0	0				
12/28	vs. Indianapolis	1	1	0	0.0	0	0	0	<u>1</u>				
2014 t		26	13	13	1.0	0	0	0	3				

2013 GAME-BY-GAME STATISTICS													
DATE	OPP	TKL	SOLO	ASST	SACKS	FF	FR	PD	TFL				
09/08	vs. Tennessee	2	0	2	0.0	0	0	0	0				
09/16		0	0	0	0.0	0	0	0	0				
09/22	vs. Chicago	0	0	0	0.0	0	0	0	0				
09/29	at Minnesota	1	1	0	0.0	0	0	0	0				
	BYE WEEK												
10/13	at N.Y. Jets	0	0	0	0.0	0	0	0	0				
10/20	vs. Baltimore	0	0	0	0.0	0	0	0	0				
10/27	at Oakland	0	0	0	0.0	0	0	0	0				
	at New England	0	0	0	0.0	0	0	0	0				
11/10	vs. Buffalo	1	1	0	0.0	0	0	0	0				
11/17	vs. Detroit	1	0	1	0.0	0	0	0	0				
11/24	at Cleveland	4	3	1	2.0	0	0	0	1				
11/28	at Baltimore	2	0	2	0.0	0	0	0	0				
12/08		0	0	0	0.0	0	0	0	0				
12/15	vs. Cincinnati	4	2	2	0.0	0	0	1	0				
	at Green Bay	1	1	0	0.0	0	0	0	0				
<u>12/29</u>	vs. Cleveland	0	0	0	0.0	0	0	1	0_				
2013 t	otals:	16	8	8	2.0	0	0	2	1				



## FIRST-YEAR PLAYERS



# TYLER GAUTHIER

OFFENSIVE LINE
6-5 | 300 LBS | 2-14-91
MIAMI (FLA.)
VENICE, FLORIDA
ACQ: PRACTICE SQUAD (N.E.) 2019
FXP: 1ST YEAR

## TERRY GODWIN

WIDE RECEIVER 5-11 | 185 LBS | 10-23-96 GEORGIA HOGANSVILLE, GEORGIA ACQ: FREE AGENT 2019 EXP: 1ST YEAR



## **CAREER NOTES**

Originally signed by New England as an undrafted rookie on 5/2/19 ... Spent training camp with the Patriots and Weeks 5-14 on the team's practice squad ... Signed by Jacksonville from New England's practice squad on 12/10/19 ... Was inactive for the team's final three games of the 2019 season ... Attended Miami (Fla.) and was a three-year starter at center and guard, finishing his career with 29 straight starts ... Started all 13 games at center as a senior in 2018 and helped the Hurricanes offense record three 200-yard rushing performances ... Started all 13 games as a junior in 2017, earning All-ACC Honorable Mention recognition ... Started the final four games of his sophomore season in 2016 at left guard ... Attended Venice (Fla.) High School

## CAREER NOTES

Drafted in the seventh round (237th overall) of the 2019 draft by Carolina ... Signed by Jacksonville to the practice squad on 9/10/19 ... Spent Weeks 2-15 on Jacksonville's practice squad until being placed on the team's practice squad injured reserve list on 12/19/19 ... Played collegiately at Georgia and caught 134 passes for 1,800 receiving yards and 11 TDs ... In 2018, posted 23 catches for 385 yards and three TDs ... Totaled careeer highs in 2017 with 38 catches for 639 yards and six TDs ... Helped Georgia to an appearance in the College Football Playoff championship game ... Tallied 397 receiving yards in 2016 and 379 receiving yards as a freshman in 2015 ... Selected in the 33rd round of the 2015 Major League Baseball Draft by the Atlanta Braves ... Attended Callaway High School in Hogansville, Ga.



## BLAKE HANCE

OFFENSIVE LINE 6-5 | 310 LBS | 1-11-96 NORTHWESTERN JACKSONVILLE, ILLINOIS ACQ: FREE AGENT 2019 EXP: 1ST YEAR

## RYAN POPE

OFFENSIVE LINE 6-7 | 315 LBS | 10-17-98 SAN DIEGO STATE LONG BEACH, CALIFORNIA ACQ: FREE AGENT 2019 EXP: 1ST YEAR




## **CAREER NOTES**

Entered the NFL as a rookie free agent with Buffalo on 5/9/19 ... Signed with Washington on June 3, 2019 ... Spent the entire 2019 season on Jacksonville's practice squad after signing with the Jaguars prior to regular season ... Played collegiately at Northwestern from 2015-18, where he played in 51 career games with 47 starts ... Played in 13 games (12 starts) and helped guide the Wildcats to the 2018 Big Ten Football Championship ... Started all 13 games at left tackle as a junior in 2017 and helped RB **Justin Jackson** to rush for 1,311 yards ... Started 13 games at left tackle as a sophomore in 2016 ... As a redshirt freshman in 2015, started eight games ... Attended Jacksonville (Illinois) High School where he played tight end, defensive end, offensive line and long snapper ... Caught 113 passes for 1,459 yards and seven TDs at tight end ... Posted an 11-2 record as a starting pitcher in two years of varsity baseball

## **CAREER NOTES**

Spent training camp with Detroit after signing with the team as a rookie free agent ... Signed with the 49ers practice squad on 9/1/19 ... Signed by Jacksonville to the practice squad on 11/19/19 ... At San Diego State, was named Second-Team All-Mountain-West as a senior in 2018 by the league's coaches and media after starting 13 games ... Started 10 games at right tackle and the final three at left tackle ... Started 11 games as a junior in 2017 ... Appeared in 12 games as a sophomore in 2016 ... Played one year at Long Beach City College in Long Beach, Calif ... Attended Lakewood (Calif.) High School and played basketball and football ... Majored in social science





## CJ HENDERSON



**POSITION: CORNERBACK** 

HT: 6-1 | WT: 204 | DOB: 9-30-1998

COLLEGE: FLORIDA

**HOMETOWN:** MIAMI, FLA.

ACQ: FIRST ROUND (9TH) OF 2020 NFL DRAFT

**EXP:** ROOKIE



@HendersonChris\_



@C.Henir

## OVERVIEW

Originally drafted by Jacksonville in the first round (ninth overall) of the 2020

## COLLEGE (AT FLORIDA, 2017-19)

Appeared in 30 games in three seasons with the Gators and posted 92 tackles, 20 passes defensed, six INTs and 4.0 sacks

## 2019 (junior at Florida - 9)

Earned First-Team All-SEC honors in 2019 after playing nine games and making 32 tackles and 11 passes defensed

 10/12 at LSU: Recorded three passes defensed and helped hold 2020 No. 1 pick QB Joe Burrow to his second-lowest total of the year (293 passing yards) • 10/19 at South Carolina: Posted a season-high nine tackles, including 1.0 sack

### 2018 (sophomore at Florida - 13)

Started all 13 games and was named Second-Team All-SEC as a sophomore after posting 38 tackles, seven passes defensed, five tackles for loss, 3.0 sacks, two INTs and two forced fumbles

- · 9/8 vs. Kentucky: Registered four tackles and one INT
- 11/10 vs. South Carolina: Posted five tackles and intercepted a pass on South Carolina's final drive to clinch the 35-31 victory
- 12/29 vs. Michigan: Totaled a season-high eight tackles, including 1.0 sack in the Gators' Peach Bowl victory

2017 (freshman at Florida - 11)
Appeared in all 11 games, making five starts, and totaled 22 tackles and a teamhigh four INTs (two returned for TDs) ... Earned Second-Team All-SEC honors by the Associated Press and was named to the Freshman All-SEC Team by the league's coaches

- 9/2 vs. Michigan: Registered two tackles and returned an INT 41 yards for a TD in his first collegiate game
- 9/16 vs. Tennessee: Recorded a season-high five tackles and returned an INT 16 yards for a TD ... Became the first true freshman since 1996 to return an INT for a TD in back-to-back games and the only player in school history to accomplish the feat dating back to records from 1965

## PERSONAL

- · Played running back and cornerback at Christopher Columbus (Miami, Fla.)
- Moved from running back to cornerback full-time as a senior in high school because he thought it would be more promising for the future
- · Played collegiately with Jaguars OL Jawaan Taylor and DL Taven Bryan
- · Signed with Roc Nation Sports
- · Younger brother, Xzavier Henderson, will be a freshman WR at Florida in 2020
- · Emulates Cardinals CB Patrick Peterson
- · Worked out with retired Pro Bowl WR Chad Johnson over the offseason

## COLLEGE STATISTICS

YEAR	GP	TKL	SOLO	ASST	SACKS	FF	FR	PD	INT
2017	11	22	14	8	0.0	0	0	4	4
2018	13	38	26	12	3.0	2	0	9	2
2019	9	33	26	7	1.0	0	0	11	0
TOTALS	33	93	66	27	4.0	2	0	24	6

## SUNSHINE STATE

CB C.J. Henderson became the 12th player the Jaguars selected from the University of Florida in franchise history, more than any other school. Henderson is the third Gator selected by General Manager Dave Caldwell in the first round joining DE Dante Fowler Jr. (third overall, 2015) and DL Taven Bryan (29th overall, 2018).

## NOTE THE QUOTES: ON CB CJ HENDERSON

"We feel he is a No. 1 type corner. He is a big guy. He can play against guys that have speed, he can play against guys that are big and try to outmuscle them. [Him and K'Lavon Chaisson] are all about football. They're all about team, and we look forward to having both of those guys."

- GM Dave Caldwell

"He's the best corner I've ever coached. He's competitive. He plays hard, and he does his job."

- Florida Defensive Coordinator Todd Grantham

"I saw a very competitive young man who played hard and wanted to do whatever it took to win. He wasn't someone who complained at all. That attitude and work ethic has helped him get to this point.'

- Former Florida DC Randy Shannon

"I really feel like you have someone that you could put on a No. 1 receiver, and the reason why I believe that is because CJ has speed. Sometimes these No. 1 receivers may be smaller, fast guys. CJ is big, also physical in press so you can put him on the bigger, stronger receivers, so I felt that he's a great fit, a guy that can truly be a No. 1 corner and can take guys out of the game. At the end of the day, we're looking at it, and not to go against anyone else that went before him or anyone else who has been here before, but we feel he has the potential to be a true No. 1."

- HC Doug Marrone

"I know the Jaguars are going to be thrilled, and I know everybody in Florida is going to be thrilled. He's just a perfectionist. One thing you'll see is he's one of the first ones in and definitely one of the last to leave — working on his skill, working on his technique and working on ways to improve. He's a guy who has a competitive nature and wants to be the absolute best of the best. He's going to constantly work on every bit of that technique."

- Florida HC Dan Mullen

"I'm excited as ever and ready to get to work. People get a misconception that I'm quiet. But I work hard to earn your respect ... I feel like I can work on every aspect of my game. I feel like I'm nowhere near my potential. I haven't reached that. I'm ready for it. I'm very smart and very athletic. I plan to use that. I work very hard on the field and in the film room as well. I plan to use both of those added on to my athleticism. I plan to dominate."

- CB CJ Henderson

"First off, he is a great kid. He works extremely hard. Of course, everyone knows how athletic he is and how good he is on the field, but he is also very good mentally, and he knows the game of football."

- OL Jawaan Taylor





## K'LAVON CHAISSON



**POSITION: DEFENSIVE END/LINEBACKER** 

HT: 6-3 | WT: 254 | DOB: 3-11-1999

**COLLEGE:** LSU

**HOMETOWN:** HOUSTON, TEXAS

ACQ: FIRST ROUND (20TH) IN 2020 DRAFT

**EXP:** ROOKIE



@S4CKGURU



@S4ckguru

## OVERVIEW

Originally drafted by Jacksonville in the first round (20th overall) in the 2020 draft ... Pronounced **KAY-luh-vahn Chase-on** 

## COLLEGE (AT LSU, 2017-19)

- · Played in 26 games with 17 starts in his three years with the Tigers
- · Capped career with 92 tackles, 19.0 tackles for loss and 9.5 sacks · Three-time member of the SEC Academic Honor Roll

## 2019 (redshirt sophomore at LSU - 13/13)

Started 13 games at outside linebacker and accumulated 60 tackles ... Led the team with 13.5 tackles for loss and 6.5 sacks ... Permanent team captain ... Earned First-Team All-SEC honors

- · 10/12 vs. Florida: Stopped Gators QB Kyle Trask on fourth and goal for a negative gain in final minute to seal the win
- · 11/9 at Alabama: Set a career high with 10 tackles, including 3.5 tackles for loss
- 12/29 vs. Oklahoma: Earned Defensive Player of the Game accolades in the College Football Playoff Semifinals (six tackles, including 2.0 sacks)

### 2018 (sophomore at LSU - 1/1)

Incurred season-ending injury in season-opener versus Miami (Fla.) after recording five tackles, including a fourth-quarter sack

## 2017 (freshman at LSU - 12/3)

Played in 12 games with three starts, including the season-opener against BYU, becoming the eighth true freshman at LSU since 2000 to start in the season's first game ... Finished the season with 27 tackles, including 4.5 tackles for loss and 2.0 sacks

## HIGH SCHOOL (AT NORTH SHORE H.S., 2013-16)

- · Rated a 5-star recruit by Scout after playing two seasons of varsity football
- · Earned defensive MVP honors in the 6A Division I state title game at NRG Stadium in 2015, a contest during which he sniffed out a jet sweep-pass on fourth and goal in OT to seal the win ... Also had four tackles for loss, 2.0 sacks and one forced fumble in title game
  • Named to the Texas AP 6A All-State Team as a senior
- · Also played basketball

## PERSONAL

- · Inspired by his late father, Kelvin, who was a linebacker at Baylor from 1999-2001 and was shot and killed in 2014.
  - "I'm not going to sit here and lie to you and say I've always dreamed of playing at the next level or I've always dreamed about playing in the NFL because that's not true. The inspiration to play the sport was something that ran deeper. With my size and the tradition in my family involving the sport, it was sort of an obligation or you were looked at differently.
- · Created an Instagram account for his dog, Prince Nino: @lifeofnino





## COLLEGE STATISTICS

YEAR	TEAM	GP/GS	TKL	SOL0	<b>ASST</b>	SACKS	TFL	FF	FR	PD	INT
2017	LSU	12/3	27	9	18	2.0	4.5	0	0	2	0
2018	LSU	1/1	5	3	2	1.0	1.0	0	0	0	0
2019	LSU	13/13	60	34	26	6.5	13.5	1	0	2	0
Totals:		26/17	92	46	46	9.5	19.0	1	0	4	0

## Single Game Career Highs

Tackles:

10 (11/9/19 at Alabama)

Tackles for loss:

3.5 (11/9/19 at Alabama)

Forced fumbles:

1 (8/31/19 vs. Georgia Southern) Oklahoma)

Sacks

2.0 (two times, last: 12/28/19 vs.

## Passes defensed:

1 (four times; last: 10/19/19 at Mississippi State)

## NOTE THE QUOTES: ON K'LAVON CHAISSON

"He's not a kid who talks a lot, but his tape does enough talking for him. It's fair to say he's not a rah-rah guy, but just because he doesn't have a lot to say doesn't mean he doesn't bring an immense amount of intensity to the game. He's an internally-focused person, and when he's ready to go out and compete, he has a different look in his eye."

- North Shore High School HC Jon Kay

"I know my dad would be happy. He always told me to go hard every play. He motivates me."

"I don't really care too much about the praise and recognition from others. My job's been my job, set the edge and get to the quarterback and do whatever it takes to get the team win. It's never really been about personal accolades. I had a thing about being a better teammate more than being a better player. I feel I'd rather take the long win in today's game and today's world. ... My main goal right now is to be the best teammate I can be and help in any way possible."

- DE/LB K'Lavon Chaisson

"The one thing about this guy right here is that he has speed. He has an unbelievable spin move. I think the speed ... the power is going to come and become better. I think once that comes, he can be a dominant rusher in this league ... We think he's going to be a really productive player for us."

- HC Doug Marrone





## LAVISKA SHENAULT JR.



**POSITION: WIDE RECEIVER** 

HT: 6-1 | WT: 227 | DOB: 10-5-1998

**COLLEGE:** COLORADO

**HOMETOWN:** DESOTO, TEXAS

ACQ: SECOND ROUND (42ND) OF 2020 NFL DRAFT

**EXP:** ROOKIE



@Viska2Live



@HunchoViska

## OVERVIEW

Originally drafted by Jacksonville in the second round (42nd overall) of the 2020 draft ... Pronounced Lu-visk-uh Shuh-nault

## COLLEGE (AT COLORADO, 2017-19)

- Declared for the draft following his junior season after appearing in 32 games and catching 149 career passes for 1,943 yards and 10 TDs
- · Finished his career ranked eighth in school history in all-time receptions (149) and 11th in all-time receiving yards (1,943)
- Scored a rushing and receiving TD in the same game five times during his career becoming the only player in school history to score two rushing TDs and two receiving TDs in the same game
- Totaled eight 100-yard receiving games, the fifth-most in school history
   Earned the Zach Jordan Award twice (2018 and 2019), presented annually to the school's most valuable player

2019 (junior at Colorado - 11)

Named Second-Team All-Pac-12 by the Associated Press and the Pac-12 coaches after catching 56 passes for 764 yards and four TDs, adding 23 rushes for 161 yards and two TDs

- 9/14 vs. Air Force: Caught eight passes for 124 yards and one TD, while adding three carries for 25 yards and a rushing TD
- 10/25 vs. Southern California: Registered season highs in receptions (nine) and receiving yards (172)
- · 11/23 vs. Washington: Posted his third 100-yard game of the year, catching seven passes for 100 yards and one TD

### 2018 (sophomore at Colorado - 9)

Played in nine games with eight starts and finished with 86 receptions for 1,011 yards and six TDs while adding 17 rushes for 115 yards and five TDs ... Named . Second-Team All-American by Pro Football Focus and First-Team All-Pac-12 honors by the league's coaches ... Only player in the nation to rush for at least five TDs and catch at least five TD passes ... Averaged 112.3 receiving yards per game, which led the Pac-12 and ranked fourth nationally

- 8/31 vs. Colorado State: Caught 11 passes for a career-high 211 yards, including a 89-yard TD reception, the fourth-longest passing play in school
- · 9/8 at Nebraska: Recorded 10 catches for 177 yards and one TD, while adding a 3-yard rushing TD ... Caught a 40-yard TD pass with 1:06 remaining for the Buffs' game-winning score in a 33-28 victory
- 10/6 vs. Arizona State: Hauled in 13 receptions for 127 yards and became the first player in Colorado history to score multiple rushing and receiving TDs in the same game (two rushing and two receiving)

## 2017 (freshman at Colorado - 12)

Played in all 12 games and caught seven passes for 168 yards, leading the team with a 24.0 receiving averagage

## PERSONAL

- · Played at DeSoto (Texas) High School and caught 46 passes for 825 yards and nine TDs as a senior
- $\cdot$  Has grown his hair as a tribute to his father, Laviska Sr., who died when he was 10 years old
- · Said his goal as an NFL player is to work to be a mix of Larry Fitzgerald, Julio Jones and Jarvis Landry
- · Favorite musical artist is Lil Baby
- · Represented by Klutch Sports, the same agency as LeBron James
- Favorite movie is the Kingsman and is very interested in film
- · Other hobbies include video games, Sodoku and pick-up basketball games
- · Spent time volunteering in high school to honor local veterans
- · His cousin, Khari Harden, played two seasons (2013-14) at Auburn

REGL	REGULAR SEASON STATISTICS													
YEAR	TEAM	GP	RECs	YDS	AVG.	LG	TD							
2017	CU	12	7	168	24.0	58	0							
2018	CU	9	86	1,011	11.8	89t	6							
2019	CU	11	56	764	13.6	71t	4							
TOTALS	6	32	149	1,943	13.0	89t	10							

Additional Statistics: Registered 42 rushes for 280 yards and seven TDs

## NOTE THE QUOTES: ON LAVISKA SHENAULT JR.

"I think with a player like Laviska Shenault Jr., we feel there are multiple areas where he can make plays. You may not have known about him before, but you may have seen a couple of highlights they showed where he was a Wildcat quarterback and lined up in the backfield as a running back and moved all over. He is just a tough guy. He does not run out of bounds. He breaks tackles. He can really do a lot of things. He is physical, he is fast. The guy is a definite playmaker."

### - HC Doug Marrone

"I can promise you that no one's gonna outwork me on the practice field. And no one's gonna want it more than I do when it's crunch time and you need a big play ... If you're looking for a tough player who takes pride in his route-running, knows how to make contested catches, can run after the catch, break tackles, play through pain and who will physically and willingly block any defender ... I would love to be part of your team."

## - WR Laviska Shenault Jr.

"I am super excited. I remember playing against him in 2018 and he was kind of banged up in our game, which I was not upset about because he was the type of guy that every time he touched the ball you just got nervous because you knew he could break it. We had seen it on tape and at that point he was going to be in the talks for the Heisman until he got injured that year. He is a very special player. I am excited for him. He is just the type of guy that you get the ball in his hands and good things tend to happen.'

### - QB Gardner Minshew II

"He is a phenomenal player. He is a great kid. He's easy to get along with, he has a great smile and he's a great teammate. From an athletic standpoint, he's a complete freak show. There are not many guys that are going to look like him. He is built like an outside linebacker, but he has the skills of any receiver - slot receiver, outside receiver, you can line him up in the backfield, in the wildcat, he lined up at the tight end position. His versatility is incredible, and he is a young guy with his best football ahead of him. The Jaguars got a phenomenal player.'

- Michigan State HC and former Colorado HC Mel Tucker

## CALDWELL'S CALL

WR Laviska Shenault Jr. became the sixth receiver to be drafted by General Manager Dave Caldwell and the first since Pro Bowl WR DJ Chark Jr. The Jaguars drafted WR Collin Johnson in the fifth round, marking the seventh receiver to be drafted by Jacksonville since Caldwell took over in 2013.

## WIDE RECEIVERS DRAFTED BY THE JAGUARS, 2013-PRESENT

YEAR	PLAYER (COLLEGE)	ROUND (SELECTION)
2020	Collin Johnson (Texas)	5th (165)
2020	Laviska Shenault Jr. (Colorado)	2nd (42nd)
2018	DJ Chark Jr. (LSU)	2nd (61st)
2017	Dede Westbrook (Oklahoma)	4th (110th)
2015	Rashad Greene Sr. (Florida State)	5th (139th)
2014	Allen Robinson (Penn State)	2nd (61st)
2013	Ace Sanders (South Carolina)	4th (101st)





## **DaVON HAMILTON**



**POSITION:** DEFENSIVE TACKLE **HT**: 6-4 | **WT**: 320 | **DOB**: 2-1-1997

**COLLEGE:** OHIO STATE

HOMETOWN: PICKERINGTON, OHIO

ACQ: THIRD ROUND (73RD) IN 2020 DRAFT

**EXP:** ROOKIE



@DmHamilton53



@DavonHamilton53

## OVERVIEW

Originally drafted by Jacksonville in the third round (73rd overall) in the 2020 draft

## COLLEGE (AT OHIO STATE, 2016-19)

- Played in 54 games with 17 starts during four seasons in Columbus, accumulating 21 tackles for loss and 7.0 sacks
- · Competed at the 2020 Senior Bowl
- $\boldsymbol{\cdot}$  Posted 33 reps on the bench press at the 2020 Combine, the most of any defensive lineman

## 2019 (graduate senior at Ohio State)

- Started all 14 games to help the Buckeyes secure their third consecutive outright Big Ten title
- $\cdot$  Posted career highs with 28 total tackles, including 10.5 tackles for loss and 6.0 sacks, and one forced fumble
- Earned Third-Team All-Big Ten Conference accolades by both the coaches and media
- $\cdot$  Recorded three multi-tackle for loss games: 9/21 vs. Miami (Ohio), 11/9 vs. Maryland and 11/30 at Michigan

### 2018 (redshirt junior at Ohio State)

- Played in all 14 games and totaled 16 total tackles, including 3.5 tackles for loss, and one forced fumble
- $\cdot$  9/15 vs. Texas Christian: Recovered a fumble for a TD that was forced by current 49ers DE Nick Bosa

### 2017 (redshirt sophomore at Ohio State)

• Saw action in 13 games and posted 12 total tackles, including 4.5 tackles for loss and 0.5 sacks

### 2016 (redshirt freshman at Ohio State)

 Played in 13 games and registered 10 tackles, including 2.5 tackles for loss, and one forced fumble

## HIGH SCHOOL (AT PICKERINGTON H.S., 2012-15)

- Named First-Team Associated Press All-State in 2014 after a 67-tackle, 13-tackle-for-loss season while helping Pickerington to an 11-1 record and into the second round of the state playoffs
- $\cdot$  Named the Ohio Capital Conference's Ohio Division Player of the Year and Division I Central District Player of the Year as a senior

## PERSONAL

- · Son of Sabrina and Damian Hamilton
- · Younger brother, Ty, will be a true freshman at Ohio State this fall

### **COLLEGE STATISTICS** YEAR TEAM GP TKL SOLO ASST SACKS TFL FR PD INT FF 2015 OSU redshirt 2016 OSU 13 10 0.5 2017 OSU 13 12 10 N 5 4.5 N N N U 8 3.5 2018 OSU 14 16 8 0.0 Λ Λ Ω <u> 2019</u> 0SU 14 28 10.5 Totals: 21.0

## **44 77** Note the quotes: On Dt Davon Hamilton

"You saw him at the Senior Bowl - what he was doing to some people ... He's just a ferocious competitior and he's a great guy and he'll be a great fit for whatever team picks him up."

- Former Ohio State teammate Jonah Jackson

"All I can say is that I'm excited for it, to be able to learn and be able to play in the NFL and just be able to contribute to my team ... I'm doing whatever it takes and whatever the team needs me to do."

- DT DaVon Hamilton



Hamilton signed his rookie contract on June 26.





## **BEN BARTCH**



**POSITION: OFFENSIVE LINEMAN** HT: 6-6 | WT: 309 | DOB: 7-22-1998 **COLLEGE:** ST. JOHN'S (MINN.) **HOMETOWN:** DAYTON, OREGON

ACQ: FOURTH ROUND (116TH) OF 2020 NFL DRAFT

**EXP:** ROOKIE

## OVERVIEW

Originally drafted by Jacksonville in the fourth round (116th overall) of the 2020 draft

## COLLEGE (AT ST. JOHN'S (MINN), 2016–19)

- Started 14 games at left tackle as a senior and was named First-Team All-Minnesota Intercollegiate Athletic Conference honors and a Division III All-American
- $\boldsymbol{\cdot}$  Began his collegiate career as a tight end prior to moving to left tackle
- Became the first player from St. John's (Minn.) drafted since 1974, the first player to be drafted from any Division III program in the last five years and the first player to be drafted from the Minnesota Intercollegiate Athletic Conference since 2003
- Also competed on St. John's track and field team in shot put and the discus
- · Named to the 2019 Allstate American Football Coaches Association (AFCA) Good Works Team, an award established to recognize a select group of college football players who have made a commitment to service and enriching the lives of others

2019 (senior at St. John's - 14)
Started all 14 games, finishing his collegiate career with 27 consecutive starts at left tackle ... Named Second-Team Associated Press All-American and earned the MIAC Mike Stam Award as the conference's top defensive or offensive lineman ... Named First-Team All-MIAC and a First-Team All-American by D3Football.com ... Lone NCAA Division III attendee at the 2020 Reese's Senior

### 2018 (junior at St. John's - 13)

In his first season moving to the offensive line, started 13 games at left tackle and earned Second-Team All-MIAC

### 2017 (sophomore at St. John's - 8)

Played in eight games as a tight end and caught four passes for 43 yards

## 2016 (freshman at St. John's - 1)

Appeared in one game as a freshman tight end

## PERSONAL

In an effort to gain weight after moving to the offensive line, consumed a protein shake daily of seven scrambled eggs, a tub of cottage cheese, quick grits, peanut butter, bananas and gatorade while in college

'I didn't have time to eat the full carbohydrates and proteins I needed. My friend had a Nutribullet, so I would scramble seven eggs, a big tub of cottage cheese, quick grits, then peanut butter and banana and Gatorade. I would throw it all in

- and plug my nose. I'd gag sometimes, but that's what you have to do."

   Studied in South Africa during the spring of 2019, where he served as a computer lab tutor for children ages kindergarten-seventh grade at Seyisi Primary School (New Brighton, South Africa)
- · Volunteered with Catholic Charities' Meals on Wheels in fall of 2018 in nearby St. Joseph, Minn. and served as an after-school tutor for a sixth-grade student at All Saints Academy
- Volunteered at Newman, the Roman Catholic parish at the University of Wisconsin-Eau Claire's Ecumenical Religious Center, in 2017 and 2018 when visiting his grandmother during breaks in the academic year
- · Majored in pyschology and has an interest in sports psychology and mental skills training

## NOTE THE QUOTES: ON BEN BARTCH

"This is a kid with his makeup, his toughness, his competitiveness, his intelligence, where you saw him at the Senior Bowl and you saw him competing against some of the top players in the country and some guys that went in the first round. And he held his own. He did a hell of a job. We kind of feel like this player has a very, very high ceiling and can come in and compete at multiple spots for us along the offensive line."

- GM Dave Caldwell

"Ben is a tremendous young man who is willing to help out the less fortunate. He leads by example with his work ethic, and he is also a vocal leader who can get the attention of his teammates."

- St. John's University HC Gary Fasching

"The only thing I look for is, is it kind of too big when they're at the Combine or they're in one of these bowl games? [The Senior Bowl] wasn't for him. So I think that's important, especially at a time when you can't really go work people out."


- HC Doug Marrone

"[Switching positions] was a risk for me. You're switching positions to something you've never played and you don't really know what you're doing right away. To me, that's where the faith piece comes in, having a rock and having a good support group of family as well. Secondly, I think dedication to your craft and waking up every day with a goal: Did I get better than yesterday? Not worrying about tomorrow, necessarily, but did I get any better than I did yesterday? When you have a plan and you're prepared, I think the sky's the limit. If you allow yourself and don't put limits on yourself, I don't see any reason why anyone can't achieve something like that.'

"In life, you can either accept it, or you can react. That's what you can control. You can't control the circumstance, just how you react, so I was going to a Division III school and I decided to react accordingly and work my tail off."

- Ol Ben Bartch





## **JOSIAH SCOTT**



**POSITION: CORNERBACK** 

HT: 5-9 | WT: 185 | DOB: 4-5-1999 COLLEGE: MICHIGAN STATE

HOMETOWN: HAMILTON, OHIO

ACQ: FOURTH ROUND (137TH) IN 2020 DRAFT EXP: ROOKIE

DRAFT 0

@JosiahScott22

@JosiahScott7

## OVERVIEW

Originally drafted by Jacksonville in the fourth round (137th overall) in the 2020 draft

## COLLEGE (AT MICHIGAN STATE, 2017-19)

- Three-year letterwinner played in 30 career games, all starting assignments at cornerback
- · Closed his career ranked tied for 12th in MSU history with 32 passes defensed
- Recorded 98 tackles, including two for losses ... Added two forced fumbles and one fumble recovery
- · Member of the team's Eagles Leadership Council
- Elected for forgo his senior season to enter the 2020 draft

### 2019 (junior at Michigan State - 13)

Started all 13 games at cornerback and earned All-Big Ten Second Team by the media and honorable mention by the coaches ... Named MSU's winner of the Jim Adams Award for the team's unsung hero on defense ... Tied for second in the Big Ten with a team- and career-high three INTs ... Led the Spartans with 11 passes defensed

 $\cdot$  10/5 vs. Ohio State: Totaled a career-high 12 tackles and added an INT that he returned for 34 yards

### 2018 (sophomore at Michigan State - 5)

Missed the first eight games of the season after incurring a knee injury in preseason camp ... Started at cornerback the last five games of the year and still ranked fourth on the team with nine passes defensed and tied for the team lead with two INTs

- 11/24 vs. Rutgers: Snared a career-high two INTs
- 12/31 vs. Oregon: Named MVP Redbox Bowl Defensive MVP after recording four passes defensed and three tackles, including one for an 8-yard loss

### 2016 (freshman at Michigan State - 12)

Named to Freshman All-American Team by ESPN.com after starting in 12 games at cornerback ... Tabbed Third Team All-Big Ten by the media and honorable mention All-Big Ten by the league's coaches, as well as the Big Ten Network All-Freshman Team ... Named the MSU Outstanding Underclass Back Award after leading the team in passes defensed (12) and posting two INTs

## HIGH SCHOOL (AT FAIRFIELD H.S., 2012–15)

 Recorded 48 tackles, 10 passes defensed, five INTs, four tackles for loss, three blocked punts, two defensive TDs, two fumble recoveries and one forced fumble as a senior

Named to The Associated Press 2016 Division I All-Ohio Team (special mention)

## PERSONAL

- · Son of Oliver and Danielle Scott
- · Was nicknamed "The Gnat" in college for his ball-hawking tendencies
- Fourth member of his family to play college football
- His brothers, Isaiah and Joshua, helped Mount Union win a Division III National Championship in 2012
- · His brother, **Elijah**, was a linebacker on the 2017 Division III National Championship team at Mount Union



## COLLEGE STATISTICS

YEAR	TEAM	GP/GS	TKL	S0L0	ASST	SACKS	TFL	FF	FR	PD	INT
2017	MSU	12/12	30	21	9	0.0	1.0	1	0	12	2
2018	MSU	5/5	13	7	6	0.0	1.0	0	0	9	2
2019	MSU	13/13	55	38	17	0.0	0.0	1	1	11	3
Totals:		30/30	98	66	32	0.0	2.0	2	1	32	7

### Single Game Career Highs

Tackles:

12 (10/5/19 vs. Ohio State)

Interceptions:

2 (11/24/18 vs. Rutgers)

Passes defensed:

4 (12/31/18 vs. Oregon)

## **11** NOTE THE QUOTES: ON CB JOSIAH SCOTT


"Nobody was able to get to this level of being able to be drafted, so it's a new experience for us. And that's why we're super excited, becuase we have a family of football players ... I was the first one to be drafted, so it's definitely special."

- CB Josiah Scott

"You can tell just with his football intellect, how important football was to him. This is a kid that walked on campus as a freshman and earned a starting job ... He's not the tallest kid, but I think he can compensate with his athleticism, his speed, his toughness. He's productive, he's smart."

- Director of College Scouting Mark Ellenz





## SHAQUILLE QUARTERMAN



**POSITION: LINEBACKER** 

HT: 6-0 | WT: 234 | DOB: 10-28-1997

**COLLEGE:** MIAMI (FLA.)

**HOMETOWN: ORANGE PARK, FLORIDA** 

ACQ: FOURTH ROUND (140TH) OF 2020 NFL DRAFT

**EXP:** ROOKIE



@OgBoobie\_Shaq



@Shaq\_da\_gr8

## OVERVIEW

Originally drafted by Jacksonville in the fourth round (140th overall) of the 2020 draft

## COLLEGE (AT MIAMI (FLA), 2016-19)

- · Only player in Miami (Fla.) history to start 52 games without missing a single
- Finished his career with 356 tackles, which ranks ninth place in Miami (Fla.) history ... Totaled 46.5 tackles for loss, 13.0 sacks, 13 passes defensed, five fumble recoveries, five fumble recoveries and one INT
- · Named to the All-ACC team all four seasons, including earning First-Team honors as a junior and a senior

2019 (senior at Miami - 13)
Started all 13 games for the fourth consecutive season and earned first-team All-ACC honors as a senior after totaling a team- and career-high 107 tackles, 15.5 tackles for loss, 1.0 sack, five passes defensed, two fumble recoveries and one forced fumble

- · 9/21 vs. Central Michigan: Registered a career-high 14 tackles, including two tackles for loss
- · 10/19 vs. Georgia Tech: Tallied 13 tackles, two tackles for loss, one forced fumble and fumble recovery
- 10/26 at Pittsburgh: Posted 12 tackles (seven solo) and a season-high two passes defensed

## 2018 (junior at Miami -13)

Started all 13 games and earned First-Team All-ACC honors after finishing with 82 tackles (45 solo), 14 tackles for loss, a career-high 6.0 sacks and one INT

- · 9/27 vs. North Carolina: Earned ACC Co-Linebacker of the Week honors after finishing with five tackles, including three tackles for loss, 2.0 sacks and added one forced fumble
- 10/13 at Virginia: Posted eight tackles, including 2.0 sacks
- · 11/17 at Virginia Tech: Registered four tackles, including 1.5 tackles for loss, and returned an INT for 20 yards

### 2017 (sophomore at Miami - 13)

Started all 13 games at middle linebacker and earned Second-Team All-ACC honors after finishing with 83 tackles, seven tackles for loss and 2.5 sacks

 12/7 vs. Clemson: Posted a season-high 10 tackles in the ACC Championship game

## 2016 (freshman at Miami - 13)

Started all 13 games finished second on the team with 84 tackles, 3.5 sacks, one fumble recovery and one pass defensed ... Earned Third-Team All-ACC by the league's coaches and freshman All-American recognition from ESPN, Pro Football Focus and 247 Sports

## PERSONAL

- · Attended Oakleaf (Orange Park, Fla.) High School, which is fewer than 25 miles from TIAA Bank Field
- Considers former Miami Hurricanes [and Panthers/Giants] LB Jon Beason,
- · Played Pop Warner football for the Orange Park Pee Wee Cyclones
- Was gathered with family in Jacksonville when he was drafted by the Jaguars
- Huge fan of battle rap

CULL	COLLEGE STATISTICS													
YEAR	TEAM	GP	TKL	SOLO	ASST	SACKS	FF	FR	PD	TFL				
2016	MIA	13	84	43	41	3.5	0	1	1	10.0				
2017	MIA	13	83	43	40	2.5	0	1	5	7.0				
2018	MIA	13	82	45	37	6.0	1	1	2	14.0				
2019	MIA	13	107	51	56	1.0	1	2	5	15.5				
TOTALS	;	52	356	182	174	13.0	2	5	13	46.5				

## 77 NOTE THE QUOTES: ON LB SHAQUILLE QUARTERMAN

"I like him. You put on the tape and watch him and he's going around making plays. He's a guy that really loves football. You dig a little deeper. You see a guy that has great leadership. I'm sure he's going to have a great opportunity to compete. He's ready. He said, 'Coach, I'm just telling you now when my cleats are on the grass, I will do whatever you want me to do. I'm going to play.' Those are the kind of things you feel good about."

- HC Doug Marrone

"This kid is a four-year starter, productive, smart, tough, all-about-ball, alpha male, leader, locker room guy. ... He's been through a couple coaching staffs, all coaching staffs current and former loved the kid. Like I said, he was kind of the alpha male there. He speaks when spoken to, or speaks up when spoken to the team, really tough kid."

- Director of College Scouting Mark Ellenz

"I don't know what football team wouldn't want Shaq Quarterman in their locker room. He's been the consummate pro for his entire college career already. He's all business, doesn't want to ever get outworked. He gives everything he has for the game. He's the guy you want on your team. He's going to find a team that is going to love him, and they're going to use him the best way. And when he gets on any roster they're going to find out that they're really, really happy to have picked him."

- Miami (Fla.) HC Manny Diaz

"He's that guy who is going to lead by example. He don't do much talking. He's going to show you what it's about, so they're going to get a hell of a guy, a better young man, and I know he's going to do a lot of great things in the community."

- BurchSports Trainer Koreen Burch

## HOMETOWN HERO


LB Shaquille Quarterman was surrounded by family in Jacksonville when he received the call that he would playing for his hometown team.

"It's an awesome blessing to play for any team in the NFL, but being able to stay home is just a different feeling," Quarterman said after being selected. "It's a very different feeling. I'm just so happy that I had the opportunity to do it, because to be honest most people don't get the chance to do that. Representing the brand has always been a thing for me, especially Jacksonville with that 904. I've been throwing my fours up since I got to college. I'm excited.

Since being drafted by the Jaguars, he has trained at Orange Park Athletic Association, which still has a banner with his name on it along with other members of the Orange Park Cyclones, Quarterman's Pop Warner team when he was 7 years old.







## DANIEL THOMAS



**POSITION: SAFETY** 

HT: 5-10 | WT: 215 | DOB: 7-1-1998

**COLLEGE:** AUBURN

**HOMETOWN:** MONTGOMERY, ALABAMA

ACQ: 5TH ROUND (157TH) OF THE 2020 DRAFT

**EXP:** ROOKIE



@Gamechanger021



@Daniel\_dt21

## OVERVIEW

Originally drafted by Jacksonville in the fifth round (157th overall) of the 2020 draft

## COLLEGE (AT AUBURN, 2016-19)

- · Played 51 games at Auburn during his four-year career, amassing 199 tackles (124 solo), 13 passes defensed, 9.0 tackles for loss, five INTs, three forced fumbles and two fumble recoveries
- · Two-year starter at safety who was also a team captain during his senior campaign in 2019

### 2019 (senior at Auburn - 13)

Tied a career high with 74 tackles and posted a career-best 5.5 tackles for loss . Led the team in tackles in three contests (9/7 vs. Tulane, 9/28 vs. Mississippi State and 11/2 vs. Ole Miss)

- 10/26 at LSU: Tied a career-high 12 tackles against the top-ranked Tigers
- 1/1/20 vs. Minnesota: Posted five tackles, including one tackles for loss, in the 2020 Outback Bowl

2018 (junior at Auburn - 13)
Set a career high with 74 tackles in his first full season as the team's starting strong safety ... Tied his career best with two INTs, while posting five passes defensed, two forced fumbles and one fumble recovery

- · 9/8 vs. Alabama State: Grabbed two INTs, including one which he returned
- 29 yards for a score 9/22 vs. Arkansas: Led the team with six tackles and registered a 40-yard fumble recovery

## 2017 (sophomore at Auburn - 14)

Saw action in all 14 games at strong safety who often played in the nickel package ... Posted 35 tackles, four passes defensed, one INT and one fumble

- · 9/2 vs. Georgia Southern: Had two tackles and one INT
- · 9/23 at Missouri: Posted four tackles and one fumble recovery

### 2016 (freshman at Auburn - 11)

Named to Athlon's SEC All-Freshman Second Team after playing 11 games at defensive back and registering 16 tackles, three passes defensed and two INTs

- 11/26 at Alabama: Tallied six tackles and two INTs, becoming the first freshman at Auburn to record two picks in a game since 2009
- · 1/2/17 vs. Oklahoma: Made his first career start in the Sugar Bowl

## PERSONAL

- · Attended Robert E. Lee (Alabama) High School, where he recorded 87 tackles, seven INTs, five tackles for loss, three punt return TDs and two INT returns for a TD
- Also played basketball, track and tennis
- · Son of Regina and Stanley Thomas
- Has three brothers: Davy, Mario and Joshua
   Received the 2019 Hard-Fighting Soldier Award for his leadership in Fellowship of Christian Athletes amid adversity

REG	REGULAR SEASON STATISTICS												
YEAR	TEAM	GP/GS	TKL	SOLO	ASST	TFL	FF	FR	PD	INT			
2016	AU	11/1	16	10	6	1.5	0	0	3	2			
2017	AU	14/1	35	19	16	0.0	0	1	4	1			
2018	AU	13/13	74	48	26	2.0	2	1	5	2			
2019	AU	13/13	74	47	27	5.5	1	1	1	0_			
College	e totals: 4 yrs.	51/28	199	124	75	9.0	3	3	13	5			



Thomas signed his rookie contract on July 20.





## COLLIN JOHNSON



**POSITION: WIDE RECEIVER** 

HT: 6-6 | WT: 222 | DOB: 9-23-1997

COLLEGE: TEXAS

**HOMETOWN:** SAN JOSE, CALIFORNIA

ACQ: FIFTH ROUND (165TH) OF 2020 NFL DRAFT

**EXP:** ROOKIE



@Call\_In\_Johnson



@Call\_In\_Johnson

## OVERVIEW

Originally drafted by Jacksonville in the fifth round (165th overall) of the 2020 draft

## COLLEGE (AT TEXAS, 2016-19)

- · Played in 45 games and made 29 starts, finishing his career with 188 receptions (sixth-most in school history) for 2,624 yards (fifth-most in school history) and 15 TDs
- · Made at least two catches in 40 of the 45 games he played in during his career, the second-most among active Power Five receivers during that span

## 2019 (senior at Texas - 7)

Started in seven games and caught 38 passes for 559 yards and three TDs ... One of six Longhorns elected by their teammates as a captain

• 11/9 vs. Kansas State: Caught seven passes for a season-high 110 yards and one TD

2018 (junior at Texas - 13)
Played in 13 games (12 starts) and was second on the team with 68 catches for 985 yards and seven TDs

- 9/22 vs. TCU: Named Earl Campbell Tyler Rose Player of the Week after catching seven passes for 124 yards and one TD
- 10/13 vs. Baylor: Posted a career-high 11 receptions for 132 yards
- 12/1 vs. Oklahoma: Caught eight passes for 177 yards and one TD in the Big 12 Championship

## 2017 (sophomore at Texas - 13)

Played in 13 games (nine starts), becoming the 24th Longhorn in school history to surpass 50 catches in a season, ending the season with 54 and totaling a team-best 765 yards receiving with two touchdowns

- 9/2 vs. Maryland: Made his second start of his career and caught seven passes for 125 yards, including a 32-yard TD
- · 9/16 at USC: Totaled a career-high 191 receiving yards on seven receptions

2016 (freshman at Texas - 12)
Played in all 12 games and totaled 28 catches for 315 yards as a true freshman

## PERSONAL

- · Played at DeSoto (Texas) High School and caught 46 passes for 825 yards and nine TDs as a senior
- · Son of former Texas Longhorn Johnnie Johnson, who played 10 seasons for the Los Angeles Rams and was inducted into the College Football Hall of Fame · Graduated with a degree in physical culture and sports with a minor in business
- Brother, **Kirk**, played running back at Texas from 2015-19 and uncle, **Bobby**, played defensive back at Texas from 1978-81 ... Kirk (2015-19) and Collin (2016-19) were teammates just like Bobby (1978-81) and their father, Johnnie (1976-
- · Engaged to his fiancé, Sara, in June 2020

REG	REGULAR SEASON STATISTICS													
YEAR	TEAM	GP	RECs	YDS	AVG.	LG	TD							
2016	UT	12	28	315	11.3	40	3							
2017	UT	13	54	765	14.2	48	2							
2018	UT	13	68	985	14.5	45	7							
2019	UT	7	38	559	14.7	37	3							
TOTAL	S	45	188	2,624	14.0	48	15							

## NOTE THE QUOTES: ON COLLIN JOHNSON

"It's different than what we have; he's a guy that's 6-6, 222 pounds, he can run real well, just a different element. Now when you look across the board we have different types and it's always good to have that and obviously we are looking for him to come in here and perform. He has an opportunity to win a job, has an opportunity to be a good playmaker when you look at his catch radius and where he's at."

- HC Doug Marrone

"As a competitor you want to get taken off the board as soon as possible, but that feeling when you get the call is unbelievable and you know the team that believed in me, I just can't wait to go to work for them. And being with the Jaguars I'm so excited to be a part of that franchise ... My height is definitely a benefit. I know how to change direction, then drop my hips and get in and out of my breaks as a big guy. I'm looking forward to getting to work and just continuing to perfect my game, but I do think I bring a lot to the table and I'm excited to help the Jaguars win games."

"We have the blessings of my dad's hard work and I want to do everything to be my best and show my dad that all his work paid off. After that, I want to raise my kids pretty much the same way my dad raised me. No father could really do better.'

- WR Collin Johnson

"He's coming from an unbelievable family, a football family. His dad, Johnnie, was an All-American here, is in the College Football Hall of Fame and played eight or nine years in the NFL, so he comes from an NFL family. He was just a pro's pro and a guy that everybody loved to be around. He was a captain at the University of Texas, that says a lot about his character.'

- Texas HC Tom Herman

## FAMILY TIES

When WR Collin Johnson made his college debut in 2016, he became the fourth member of his family to play football at Texas. Johnson's father, Johnnie (pictured right) was a two-time consensus First-Team All-American (1978-1979) with the Longhorns and was a first-round choice by the Los Angeles Rams. Johnnie played with his brother, **Bobby** (1978-81), who was also a defensive back at Texas.

Similar to his father, Collin played at Texas with his brother, Kirk (pictured middle). Kirk played in 21 career games with the Longhorns and rushed 12 times for 59 yards.







## **JAKE LUTON**



**POSITION: QUARTERBACK** 

HT: 6-6 | WT: 224 | DOB: 4-11-1996

**COLLEGE:** OREGON STATE

**HOMETOWN:** MARYSVILLE, WASHINGTON ACQ: 6TH ROUND (189) IN 2020 DRAFT

**EXP:** ROOKIE



@JakeLuton6



@JakeLuton6

## OVERVIEW

Originally drafted by Jacksonville in the sixth round (189th overall) of the 2020 draft ... Prounounced Loo-ten

## COLLEGE (AT OREGON STATE, 2017-19)

- · Completed his Oregon State career by playing in 23 games for the Beavers, including 21 starts
- · Concluded his career ranked fifth at Oregon State with 42 career TD passes and seventh with 5,227 passing yards

### 2019 (redshirt senior at Oregon State - 11)

All Pac-12 Honorable Mention, two-time Pac-12 Offensive Player of the Week, Mayo Clinic Comeback Player of the Year Award nominee ... Completed 222 of 358 passes (62 percent) for 28 TDs and the three INTs, becoming the third QB in OSU history to throw for more than 20 TDs and nine or fewer INTs ... Team captain

· 11/23 at Washington State: Set a career high with 408 passing yards at Washington State and tied a career best with five TDs

2018 (redshirt senior at Oregon State - 8)
Played in eight games, making five starts ... Completed 140 of 224 passes for 1,660 yards and 10 TDs

• 10/27 at Colorado: Led the Beavers to a 28-point comeback win in OT by throwing 310 yards and three TDs in the second half

### 2017 (redshirt junior at Oregon State - 4)

Played in the first four games of the season, starting each, before missing the final eight due to an injury suffered against Washington State ... Completed 83 of 135 passes for 853 yards and four TDs

## 2016 (Ventura Community College)

Named a Junior College All-American after setting Ventura College schoolrecords - both season and career - with 3,551 passing yards and passing TDs with 40 scores in 2016 ... Named the National Conference Offensive Player of the Year

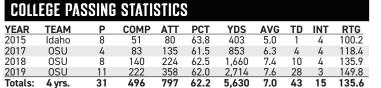
## 2015 (freshman at Idaho - 8)

Played in eight games as a redshirt freshman in 2015 ... Completed 51 of 80 passes for 403 yards and one TD and also ran for five TDs

## PERSONAL

- · Attended Marysville-Pilchuck High School and led the Tomahawks to the Wesco 3A league championship as a senior ... Three-year starter at quarterback and also earned three letters at pitcher in baseball
- Son of Judd and Heather Luton
- · Has three brothers: Jordan, Jace and Jaxxon
- · Enjoys camping, hiking and playing with his dog







Luton signed his rookie contract on July 20.





## TYLER DAVIS



**POSITION: TIGHT END** 

HT: 6-4 | WT: 252 | DOB: 4-2-1997

**COLLEGE:** GEORGIA TECH

**HOMETOWN:** NORTH BELLMORE. NEW YORK ACQ: SIXTH ROUND (206TH) OF 2020 NFL DRAFT

**EXP:** ROOKIE



@Tyler\_Davis9

## OVERVIEW

Originally drafted by Jacksonville in the sixth round (206th overall) of the 2020 draft

## COLLEGE (AT GEORGIA TECH, 2019; UCONN, 2016-18)

- Transferred as a graduate student from Connecticut to Georgia Tech and played for the Yellow Jackets in 2019
- · Played in 12 games and made 11 starts at Georgia Tech, ranking third among all Yellow Jacket pass catchers with 17 receptions for 148 yards and one TD
- · Played in 36 games with UConn and amassed 47 receptions for 500 yards and
- · Began his career as a quarterback prior to switching to tight end ... Utilized on trick plays and completed three passes for 58 yards

## 2019 (graduate senior at Georgia Tech - 12)

Appeared in 12 games and caught 17 passes for 148 yards and one TD ... Selected as one of the team's four permanent captions

· 11/9 at Virginia: Caught a season-long 38 yard pass en route to a seasonhigh 54 total yards

### 2018 (junior at Connecticut - 12)

Played in 12 games (11 starts) and caught 22 passes for 237 yards and six TDs, which was tied for second in single-season school history for TDs by a tight end

- · 9/22 at Syracuse: Recorded three receptions on 44 yards and one TD
- 11/17 at East Carolina: Posted season highs in receptions (four, tied), yards (66) and receiving TDs (two) ... Also completed a pass on a trick play for 16

## 2017 (sophomore at Connecticut - 12)

Started in four of the 12 games he appeared in and caught 14 passes for 156 yards

• 10/6 at Syracuse: Caught four passes for 51 yards

### 2016 (freshman at Connecticut - 12)

Played in all 12 games and hauled in 11 receptions for 107 yards and one TD ... Also was utilized on trick plays and threw for 42 yards on two completed passes

## PERSONAL

- · Played quarterback at Mepham (Bellmore, N.Y.) and threw for 1,092 yards and 13 TDs as a senior, while rushing for 1,553 yards and 22 TDs
  • Earned a bachelor's degree in financial management at Connecticut and
- aspires for a career on Wall Street after football
- · Father, Steve, worked in the music industry with a record label and Tyler grew up playing the drums
- · Models his game after Chiefs Pro Bowl TE Travis Kelce

### REGULAR SEASON STATISTICS **YEAR TEAM** GP/GS **RECs** YDS AVG. LG TD 2015 **UConn** redshirted 2016 **UConn** 107 9.7 2017 12/4 58 **UConn** 156 12/11 22 237 10.1 2018 UConn 41 6 2019 G.T. 148 Totals: 10.1

## **4 77** Note the quotes: on te tyler davis

"Here's a guy that has a great skill set. He was a quarterback coming out of high school and was at Connecticut and transferred to Georgia Tech. And I've got a kid that I coached when I was at Georgia Tech, went back and he's a line coach there and loves him. A couple of other people: Corey Edsall, Randy Edsall's son, was at Connecticut when he was there; we texted, [and he] really loved the kid. So I'm excited. He has a great opportunity in front of him. He has the ability to do it, and we'll see if he's good enough.

- HC Doug Marrone

"The first thing [about Tyler] is toughness. There's also work ethic, intangibles, character, all of those things he has at a ridiculously high level. He has position flexibility. He can play an end of the line tight end, he can play H-back, fullback, slot receiver, and the other piece that is a huge priority is his ability to play special teams. He understands the importance of playing special teams at a very high level. I know Coach [Doug] Marrone, and I know he will love Tyler like we do.'

"I've had a lot of great players go to the NFL. I was the defensive coordinator at Florida when we had a great run of draft picks and I think this was one of the ones where I shed a tear as well when Tyler got drafted because I know the level of investment and the level of care that Tyler puts into everything that he does."

- Georgia Tech HC Geoff Collins

"I've only played [tight end] for four years and playing quarterback my whole life definitely gave me a good foundation to build off of but just these past two seasons, especially looking back on my performance and grading myself pretty harshly, you could see the strides that I'm making every single year ... I'm just scratching the surface and I think that obviously being a tight end now and a quarterback in the past definitely helped me out. But now to be able to work with [Jacksonville Tight Ends Coach] Coach Middleton and to work in [Jacksonville Offensive Coordinator] Coach Gruden's offense, I feel like my development is only going to keep getting better."

- TE Tyler Davis





## **CHRIS CLAYBROOKS**



**POSITION:** DEFENSIVE BACK/RETURN SPECIALIST

HT: 5-9 | WT: 179 | DOB: 7-17-1997

**COLLEGE: MEMPHIS** 

**HOMETOWN: NASHVILLE, TENNESSEE** 

ACQ: SEVENTH ROUND (223RD) IN 2020 DRAFT EXP: ROOKIE

Т 🧿

@Huncho\_Clay7

@ChrisClaybrooks

## **TRANSACTIONS**

Originally drafted by Jacksonville in the seventh round (223rd overall) in the 2020 draft

## COLLEGE (AT MEMPHIS, 2018-19)

- Transferred to Memphis after two seasons of junior college at Fort Scott Community College (2016) and Coahoma Community College (2017)
- $\boldsymbol{\cdot}$  Moved to defensive back after playing high school and junior college careers on offense
- $\cdot$  With the Tigers, played in 21 games and posted 54 tackles and had nine multitackle games ... Added five passes defensed, two INTs, one forced fumble and 1.0 sack
- 1.0 sack

  Also contributed on special teams, recording 11 kick returns for 338 yards and one TD
- · Member of the Tiger 3.0 Club in the fall of 2018

### 2019 (reshirt senior at Memphis - 9)

Saw action in nine games, including the Goodyear Cotton Bowl, after missing the first five games of the season with a foot injury ... Totaled 42 tackles, two passes defensed, one INT and one forced fumble ... Added 11 kick returns for 338 yards (30.8 avg.) and one TD

- 11/29 vs. Cincinnati: Posted six solo tackles, two passes defensed and returned the opening kickoff 94 yards for a TD
- 12/28 vs. Penn State: Recorded a career-high 12 tackles and his first collegiate sack in his final outing with the Tigers in the 84th Goodyear Cotton Bowl

## 2018 (redshirt junior at Memphis - 12)

Played in 12 games and totaled 12 tackles

• 12/22 vs. Wake Forest: Returned his lone INT of the year for 37 yards and a TD in the Birmingham Bowl

## 2017 (Coahoma Community College - 9)

Saw action in nine games, all on the offensive side of the ball and hauled in 36 catches for 488 yards and one TD ... Recorded 29 returns for 605 yards (20.9 avg.) ... Had a season-high 228 all-purpose yards (133 receiving/95 return) against Copiah-Lincoln and 225 (20 receiving and 195 returning) against Itawamba

## 2016 (Fort Scott Community College - 7)

Played in seven games at wide receiver and return specialist for the Greyhounds and ranked third on the team with 40 receptions and 421 receiving yards ... Recorded four games with 100-plus all-purpose yards

## HIGH SCHOOL (AT MCGAVOCK H.S., 2012-15)

- $\boldsymbol{\cdot}$  Member of the varsity quad all four years at McGavock (Nashville, Tenn.) High School
- · Started career as a wide receiver and moved to running back
- Named to the 2014 All-City Team as selected by the Metro Nashville Football Coaches Association
- Also played basketball

## PERSONAL

- · Son of Christena and Barry Claybrooks
- · Had his son, **Chris Claybrooks Jr.**, when he was a sophomore in high school
- Christopher Claybrooks Jr. received a scholarship offer from Memphis in 2019. "It was just one day I was showing him [then-Memphis Head Coach Mike Norvell] that my son could play football for real. I showed him a clip that went viral. He did two spin moves and a stiff arm move in a seven- and eight-years old league. He is only six-years old. He saw that video and he said to post [on social media] that your son has a offer and I'm going to comment. The next day, he said, 'Why did you not post it?' I said, 'Because I did not know if you was playing.' He said that he was for real. I posted it and he tagged my son and told him welcome to the family. A big whole thing started. My son has a highlight tape, too."

## **COLLEGE STATISTICS**

YEAR	TEAM	GP	TKL	SOLO	ASST	SACKS	TFL	FF	FR	PD	INT
2018	UM	12	12	10	2	0.0	0.0	0	0	2	1
2019	UM	9	42	33	9	0.5	0.5	1	0	3	1
Totals:		21	54	43	11	0.5	0.5	1	0	5	2

Additional statistics: 11 kickoff returns for 338 yards and one TD

## **11 77** Note the quotes: on DB/RS Chris Claybrooks

"I have been returning kicks all my life – in high school, JUCO and Memphis. I was behind **Tony Pollard**, one of the best to ever do it at Memphis. I learned tips from him and he coached me up. I am going to turn it loose with the Jaguars – my speed, my motor, never giving up – and I'm a playmaker. Whatever they need me to be, I can do it and I will make plays and make an impact."

"I went to Memphis as a walk-on and I was just going hard every time. They were like, 'Dang, why do you keep going hard?' I was like, 'Because I'm a walk-on and I have to eat.' I have a family to feed. I kept on working. They put me on scholarship and I just had that mindset ... It was a dream come true. I got drafted, and it feels amazing. Hard work pays off."

- DB/RS Chris Claybrooks

"Field position is a thing we thought about a lot in the offseason. Coach Marrone a big advocate of special teams and gaining field position and having a guy back there. He has the skills to do it and we feel really good about it."

- General Manager Dave Caldwell



Claybrooks signed his rookie contract on July 20.



## **ROOKIE FREE AGENTS**





## LUQ BARCOO

CURNERBACK 6-1 | 175 | 7-27-1998 SAN DIEGO STATE SAN DIEGO, CALIFORNIA ACQ: ROOKIE FREE AGENT 2020

EXP: ROOKIE

## BEN ELLEFSON

6-3 | 250 LBS | 9-1-1996 NORTH DAKOTA STATE HAWLEY, MINNESOTA ACQ: ROOKIE FREE AGENT 2020

EXP: ROOKIE



## CAREER NOTES

Played in 24 games in two seasons at San Diego State ... Earned Third-Team Associated Press All-American after registering 55 tackles, 25 passes defensed and an NCAA-leading nine INTs ... Became the first Aztec defensive back in program history to garner Walter Camp All-American accolades in program history ... Named First-Team All-Mountain West, as voted by the league's coaches and media ... Named Mountain West Defensive Player of the Week after totaling three INTs at Colorado State (Nov. 5) ... Played in 11 games in his first season at San Diego State (2018) and had 20 tackles, four passes defensed and one INT ... Played both WR and CB from 2016-17 at Grossmont Community College ... Caught 35 passes for 767 yards and seven TDs in 2017 ... Recorded three INTs with the Griffins and was an all-conference selection ... Played at Castle Park (Chula Vista, Calif.) High School and caught 71 passes for 1,314 yards (18.5 avg.) and 15 TDs ... Majored in social science at San Diego State ... Name is pronounced *Luke Bar-koo* 



## DOUG COSTIN

DEFENSIVE TACKLE 6-2 | 295 LBS | 10-5-1997 MIAMI (OHIO) WEST CHESTER, PENNSYLVANIA ACQ: ROOKIE FREE AGENT 2020 EXP: ROOKIE

## CAREER NOTES

Played in 50 career games and posted 178 tackles, 32.5 tackles for loss, 16.5 sacks and 12 passes defensed ... Named First-Team All-MAC and tallied 58 tackles, 12 tackles for loss and 4.0 sacks as a senior in 2019 ... Received team's Defensive MVP award ... Played in and started all 12 games in 2018 and finished season with 52 tackles, 10.5 tackles for loss, 6.0 sacks and two forced fumbles ... Started all 12 games as a sophomore in 2017 and finished the year with 48 tackles, 5.0 sacks and six passes defensed ... Recorded 19 tackles as a freshman in 2016 ... Graduated from Bishop Shanahan (Downington, Penn.) High School and earned first-team all-state as a senior



## NATHAN COTTRELL

RUNNING BACK 5-11 | 193 LBS | 8-2-1996 GEORGIA TECH KNOXVILLE, TENNESSEE ACQ: ROOKIE FREE AGENT 2020 EXP: ROOKIE

## CAREER NOTES

Appeared in 47 games and tallied 82 rushing attempts for 654 yards and four TDs and caught six passes for 72 yards ... Finished his senior year with nine special teams tackles ... Appeared in 13 games in 2018 and rushed 46 times for 364 yards and four TDs ... Played in 11 games in 2017 and carried the ball 33 times for 280 yards ... Returned 23 kickoffs for 469 yards (20.4 yards per return) ... Appeared in 11 games as a freshman and returned nine kickoffs for 187 yards (20.8 yards per return) ... Named all-region running back and returner of the year at Knoxville West (Knoxville, Tenn.) High School

## CAREER NOTES

Caught 35 catches for 463 yards over 59 career games, including 30 starts at tight end ... Including his redshirt year, part of five conference championship teams, four FCS national championships and went 70-5 throughout his career ... Named Second-Team All-American by the AFCA and Fourth-Team All-American by Phil Steele after catching 15 passes for 199 yards and five TDs as a senior in 2019 ... Earned All-Missouri Valley Second-Team honors in 2018 after playing in 15 games (14 starts) and totaling 194 yards and eight TDs on 14 receptions ... Notched six receptions for 70 yards as a sophomore in 2017 ... Played in all 14 games as a freshman ... Attended Hawley (Minnesota) High School and led the team to a 41-6 record and three state tournaments in four seasons ... Caught 100 passes for 1,872 yards and 28 TDs in his four-year career ... Majored in sports management

## NATE EVANS

LINEBACKER 6-1 | 241 LBS | 2-27-1998 CENTRAL FLORIDA WAGGAMAN, LOUISIANA ACQ: ROOKIE FREE AGENT 2020 EXP: ROOKIE



## CAREER NOTES

Registered 247 tackles (143 solo), eight passes defensed and one forced fumble over his four-year career (2016-19) ... Named team-captain and earned Second-Team American Athletic Conference honors as a senior in 2019 ... Posted 112 tackles, 13 tackles for loss and four passes defensed ... Played in all 13 games as a junior and named First-Team American Athletic Conference after finishing with 99 tackles, 2.5 sacks and four passes defensed ... Appeared in 12 games as a sophomore in 2017 and totaled 24 tackles, including 13 solo stops ... Played in 10 games as a freshman ... Named a 2015 New Orleans Advocate All-Metro Second-Team choice as a senior after posting 102 tackles at John Curtis (River Ridge, La.) High School ... Wore the No. 44 in college to honor his mother who was shot with a .44 Magnum before Evans was born

# TAVIEN FEASTER

RUNNING BACK 6-0 | 221 LBS | 12-31-1997 SOUTH CAROLINA SPARTANBURG, SOUTH CAROLINA ACQ: ROOKIE FREE AGENT 2020 EXP: ROOKIE



## CAREER NOTES

Graduate transfer at South Carolina in 2019 after spending first three collegiate seasons at Clemson ... Finished 2019 as the Gamecocks' top rusher with 124 carries for 572 yards and five TDs ... Gained 440 yards and six TDs on 78 carries and won a College Football Playoff National Championship with Clemson in 2018 ... Posted 669 rushing yards and 112 receiving yards as a sophomore in 2017 ... Registered 222 rushing yards as a freshman in 2016 ... Went to Spartanburg (S.C.) High School and finished his career with 6,562 all-purpose yards ... Also participated in track and field and was a four-year region champion



## **ROOKIE FREE AGENTS**





## **JOSH HAMMOND**

WIDE RECEIVER 6-0 | 194 LBS | 7-24-1998 FLORIDA HALLANDALE, FLORIDA ACQ: ROOKIE FREE AGENT 2020

EXP: ROOKIE

## **STEVEN NIELSEN** OFFENSIVE LINEMAN

6-8 | 307 LBS | 6-6-1996 EASTERN MICHIGAN DRAGOER, DENMARK ACQ: ROOKIE FREE AGENT 2020

EXP: ROOKIE



## CAREER NOTES

Appeared in 49 games (31 starts) with the Gators and finished his career with Appeared in 47 games (ST starts) with the Gators and limiting this career with 2019, caught 27 passes for 346 yards and two TDs ... Started all 13 games as a junior in 2018 and totaled 28 catches for 369 yards ... Played in 10 games (eight starts) as a sophomore and totaled 18 catches for 246 yards ... As a freshman in 2016, caught 14 passes for 177 yards ... Attended Hallandale High School and was named first-team all-state as a senior ... Younger brother of former Gators WR Frankie Hammond, who played for the Kansas City Chiefs ... High school teammate with Ravens QB Tyler Huntley



## **AMARI HENDERSON**

CORNERBACK 6-1 | 180 LBS | 9-8-1997 WAKE FOREST CHARLOTTE, NORTH CAROLINA ACQ: ROOKIE FREE AGENT 2020 EXP: ROOKIE

## CAREER NOTES

Played in 37 career games and made 123 tackles (97 solo), 35 passes defensed and seven INTs ... Earned Second-Team All-ACC honors in 2019 after starting 13 games and totaling 40 tackles ... Set career highs in INTs (four) and passes defensed (10) ... Recorded a season-high six tackles and a career-best two INTs vs. North Carolina State (11/2/19) ... Played in 10 games and finished with 47 tackles and second on the team with 10 passes defensed as a junior in 2018 ... Posted 62 tackles in 2017 and 14 passes defensed, tied for ninth in a single season in school history ... Played in 10 games as a freshman and totaled 20 tackles and 10 passes defensed in 2016 ... Played at Mallard Creek (Charlotte, N.C.) High School and posted 25 tackles and 29 passes defensed as a senior



## **ROSS MATISICK**

LONG SNAPPER 6-0 | 235 LBS | 9-13-1996 **BAYLOR** MCKINNEY, TEXAS ACQ: ROOKIE FREE AGENT 2020 EXP: ROOKIE

## CAREER NOTES

Appeared in 52 games throughout his college career, seeing time as a longsnapper for punts and place kicks, while also appearing at linebacker ... Played in 14 games in 2019, snapping on all punts and kicks and made 13 tackles ... Served as the team's longsnapper for all 13 games and made 11 tackles on defense in 2018 ... Played in 12 games as a sophomore in 2017 and totaled four tackles, one fumble recovery and one forced fumble ... Played in 12 games as a freehman and served as the reimany long snapper. Attended 12 games as a freshman and served as the primary long snapper ... Attended McKinney Boyd (McKinney, Texas) High School and was a 2014 all-state selection at linebacker ... Graduated with a degree in supply chain management Father, Marty, played football at Bowling Green ... Brother, Paine, played football at Rice

## CAREER NOTES

Played in 49 games, making 39 starts, on the offensive line for the Eagles over his four-year career ... Started all 13 at right tackle in 2019 and was part of an offensive line that helped lead the offense to 283.2 passing yards a game ... Started 13 games at right tackle and earned Third-Team All-MAC recognition ... Started 13 games at right tackle and earned Third-Team All-MAC recognition ... Helped an EMU offense that ranked third nationally in fewers INTs known (four) and 11th in turnover margin (plus 0.77) ... Started all 12 games at right tackle as a sophomore in 2017 ... Played in 11 games, including making one start at left guard in 2016 ... Attended La Lumiere (La Porte, Ind) High School ... Originally from Denmark and moved to America in high school to give him a better chance of a future in football ... Majored in sports managment

## **AUSTEN PLEASANTS**

OFFENSIVE LINE 6-7 | 328 LBS | 8-22-1997 OHIO IRONTON, OHIO ACQ: ROOKIE FREE AGENT 2020

EXP: ROOKIE



## CAREER NOTES

Played in 37 career games at Ohio, seeing time at right tackle, right guard and left tackle ... Played in 13 games in 2019 and earned Second-Team All-MAC accolades ... Played in 13 games in 2019 and earned Second-Tearn Att-MAC accolades ... Played in 13 games in 2018 for an offense that scored 40.1 points per game, second in the MAC ... Appeared in 11 games in 2017 .... Four-year letterman at Dawson-Bryant Coal Grove (Ironton, Ohio) High School ... Also lettered in basketball and track and field all four years in high school ... Hobbies include watching movies and collecting comic books and action figures

## J.R. **REED**

6-1 | 202 LBS | 3-11-1996 **GEORGIA** FRISCO, TEXAS ACQ: ROOKIE FREE AGENT 2020

EXP: ROOKIE



## CAREER NOTES

Played three seasons at Georgia (2017-19) after transferring from Tulsa, where he played in 2015 ... Played in 42 games for the Bulldogs and totaled 199 tackles, 19 passes defensed, nine tackles for loss and five INTs ... Named First-Team All-SEC by the league's coaches in 2019 after posting 54 tackles, seven passes defensed, one INT, one forced fumble and one fumble recovery for the NCAA's No. 1 scoring defense (12.6 points allowed per game) ... One of five finalists for the Bronko Nagurski Trophy, awarded annually to the nation's top defensive player ... Started at safety in all 14 games in 2018 and posted 66 tackles, four passes defensed and two INTs ... Earned Associated Press All-SEC Second Team recognition in his first year with the Bulldogs after totaling a careerhigh 79 tackles en route to a College Football Playoff National Championship appearance ... Transferred from Tulsa, where he played 13 games in 2015 ... Attended Prestonwood Christian (Plano, Texas) Academy ... Father, Jake, played 12 seasons in the NFL with Minnesota and New Orleans 12 seasons in the NFL with Minnesota and New Orleans



## **ROOKIE FREE AGENTS**





# JAMES ROBINSON

RUNNING BACK 5-9 | 219 LBS | 8-9-1998 ILLINOIS STATE ROCKFORD, ILLINOIS ACQ: ROOKIE FREE AGENT 2020 EXP: ROOKIE

## CAREER NOTES

Played in 46 games and finished career ranked No. 2 in the ISU record books in rushing yards (4,444), rushing TDs (44), all-purpose yards (5,218) and total TDs scored (46) ... Accumulated 136 total yards (80 rushing, 56 receiving) at the East-West Shrine Bowl, including a 63-yard rushing TD ... Named a consensus First-Team FCS All-American after leading the MVFC in rushing yards (1,899), yards per game (126.6) and TDs (16) in 2019 ... Named Phil Steele First-Team All-American selection in 2018 after leading the MVC with 1,290 rushing yards and scoring 13 TDs ... Played in 11 games with the Redbirds in 2017 and ranked second in the MVFC and No. 11 in the FCS in rushing TDs (12) and third in the MVFC in yards (933) ... Appeared in nine games as a freshman, making two MVFC in yards (933) ... Appeared in nine games as a freshman, making two starts and rushed for 322 yards ... Four-year starter at Lutheran (Rockford, Ill.) High School, who was also a standout in basketball




# MARVELLE ROSS

WIDE RECEIVER 5-9 | 180 LBS | 8-13-1996 NOTRE DAME COLLEGE CLEVELAND, OHIO ACQ: ROOKIE FREE AGENT 2020

EXP: ROOKIE

## CAREER NOTES

Appeared in 46 games and recorded 186 receptions for 2,727 yards and five TDs at Notre Dame College ... Set program record for kick return yards (1,744), kick returns (67), kick return TDs (five), punt return yards (801), punt return TDs (5), and average yards per punt return (14.56) ... Appeared in 14 games in 2019 and caught 60 passes for 998 yards and eight TDs, earning First-Team Mountain East Conference ... Recorded 637 kick return yards on 22 attempts and ran three back for TDs in 2018 ... Named First-Team All-MEC as a receiver and Second-Team All-MEC as a return specialist ... Competed in nine games as a sophomore in 2017 and caught 32 passes for 395 yards and eight TDs ... Attended Villa Angela St. Joseph (Cleveland, Ohio) High School



# CONNOR SLOMKA

**FULLBACK** 6-0 | 240 LBS | 5-30-1997

WEXFORD, PENNSYLVANIA ACQ: ROOKIE FREE AGENT 2020

EXP: ROOKIE

Played in 39 games in his four-year career (2016-19) and carried the ball 274 times for 1,208 yards and 17 TDs ... Appeared in 12 games in 2019 and rushed for 658 yards and eight TDs as a senior ... Totaled 324 rushing yards and five TDs on 74 rushing attempts as a junior in 2018 ... Carried the ball 49 times for 216 yards and four TDs in 13 games played as a sophomore in 2017 ... Played in one game and carried the ball two times for 10 yards as a freshman in 2016 ... Three-year letterwinner at Pine-Richland (Alleghny, Pa.) High School ... Named all-conference and all-state as a senior

# TRE'VOUR WALLACE-SIMMS OFFENSIVE LINEMAN 6-5 | 330 LBS | 9-25-1997

**MISSOURI** EAST ST. LOUIS, ILLINOIS ACQ: ROOKIE FREE AGENT 2020

EXP: ROOKIE



## CAREER NOTES

Played in 50 games, making 38 consecutive starts ... Earned First-Team All-SEC as a senior in 2019 after starting all 12 games (seven at right guard and five at right guard) ... Earned first-team all-conference honors by the Associated Press in 2018 after starting 13 games at right guard and not allowing a sack or committing a penalty ... Became a full-time starter in 2017 and helped the Tigers rank 14th nationally in scoring offense ... Played in all 12 games for Missouri as a true freshman ... First name pronounced TREY-vore ... Enjoys video games and collects shoes away from football

# KOBE WILLIAMS

CORNERBACK 5-10 | 174 LBS | 11-16-1998 ARIZONA STATE LONG BEACH, CALIFORNIA ACQ: ROOKIE FREE AGENT 2020 EXP: ROOKIE



## **CAREER NOTES**

Played in 37 games at Arizona State after starting his career at Long Beach City Played in 37 games at Arizona State after starting his career at Long Beach City College ... Registered 138 tackles (111 solo), 25 passes defensed and two INTs in his three-year career with the Sun Devils ... Played in 11 games as a senior and recorded 51 tackles and alowed just 18 receptions this season, which was the fewest in the Pac-12 among starting cornerbacks ... Started all 13 games as a junior and finished second on the team with eight passes defensed ... Started all 13 games in 2017 and posted 37 tackles, six passes defensed and one INT, which he returned 49 yards for a TD ... Played for Long Beach City College after high school and earned first-team all-league honors in his only season at the JUCO level ... Atttended Long Beach (Calif.) Poly High School

# BRANDON WRIGHT

**KICKER** 5-10 | 182 LBS | 2-18-1997 **GEORGIA STATE** ATLANTA, GA. ACQ: ROOKIE FREE AGENT 2020

EXP: ROOKIE



## CAREER NOTES

Four-year starting punter who handled punts, placements and kickoffs for his final two seasons ... Played in 49 games, tying a school record ... Set the his final two seasons ... Played in 49 games, tying a school record ... set the Georgia State record for highest career punting average at 42.3 yards per punt ... Ranks second in school history in career punts (183), punting yards (7,928), PATs (104) and career scoring (200 points) ... Made 12 of 18 field goals and 48 of 49 PATs as a senior in 2019 ... Averaged 41.8 yards per punt ... Named First-Team All-Sun Belt and was a semifinalist for the Ray Guy Award as the top punter in FBS in 2018 ... Posted a 48.2 gross punting average, which was third in the NCAA and broke the Sun Belt Conference record ... Made 12 field goals in 2017 and averaged 46.6 vards per punt. Two-year letterwinner at Kipp Atlanta 2017 and averaged 44.4 yards per punt ... Two-year letterwinner at Kipp Atlanta Collegiate and earned all-region as a senior



## **2019 IN REVIEW**



First Coast fans let the world know emphatically that it was time for Jaguars football when Jacksonville defied the odds on Nov. 30, 1993 and was awarded an NFL franchise in an announcement by NFL Commissioner **Paul Tagliabue**. In 2019, the team rolled out a season-long celebration a quarter century in the making.

## THE LOGO

The Jaguars' 25th season commemorative logo was featured in each end zone at TIAA Bank Field for the 2019 season and as a jersey patch alongside the NFL 100 emblem. The commemorative logo integrated four distinct elements designed to celebrate the team and its relationship with the Jacksonville community:

**The Shield:** A nod to Jacksonville's deep military tradition and the Jaguars' longstanding support of both active duty and veteran personnel. It represents the strength and resiliency of this franchise, which continues to push forward in its pursuit of becoming a championship football team.

25: The number 25 rises above the City of Jacksonville skyline, symbolizing the dawn of the next era of Jaguars football.

The Skyline: The iconic skyline celebrates DUUUVAL and the fans who inspire and motivate the team on a daily basis.

**Teal:** A mixture of blue sky and ocean waves, teal is the unique signature color of the Jaguars and a key part of the team's uniforms since the inaugural season.



## 111-25

To celebrate the 25th season, the team unveiled the Jaguars All-25, a collection of the top 25 non-active players in franchise history, as voted on by members of the local media. Voting took place in the spring of 2019 and the team was unveiled day-by-day in the weeks leading up to the season. The Jaguars highlighted members of the All-25 at each game throughout the 2019 season where they served as honorary captains.





Rk.	Player	Years With Jaguars
1.	LT Tony Boselli	1995-2001
2.	RB Fred Taylor	1998-2008
3.	WR Jimmy Smith	1995-2005
4.	RB Maurice Jones-Drew	2006-13
5.	QB Mark Brunell	1995-2003
6.	DE Tony Brackens	1995-2003
7.	WR Keenan McCardell	1996-2001
8.	CB Rashean Mathis	2003-12
9.	DT Marcus Stroud	2001-07
10.	DT John Henderson	2002-09
11.	LB Paul Posluszny	2011-17
12.	LB Daryl Smith	2004-12
13.	G/C Brad Meester	2000-13
14.	RT Leon Searcy	1996-99
15.	LB Kevin Hardy	1996-2001
16.	SS Donovin Darius	1998-2006
17.	TE Kyle Brady	1999-2006
18.	G Vince Manuwai	2003-10
19.	LB Mike Peterson	2003-08
20.	CB Aaron Beasley	1996-2001
21.	K Josh Scobee	2004-14
22.	DT Gary Walker	1999-2001
23.	QB David Garrard	2002-10
24.	DE Joel Smeenge	1995-2000
25.	G Chris Naeole	2002-07

## A CFIFRRATION OF IFGENDS

The Jaguars' recognition of their 25th season reached full tilt during the weekend of Oct. 12-13 when the team celebrated Homecoming Weekend and welcomed home more than 80 former players to Jacksonville. Alumni were welcomed home at the Jaguars Legends Community Gala hosted by the Jacksonville Chamber and PRI Productions on Friday night at the Prime Osborn Convention Center with red carpet arrivals broadcast live for fans in Northeast Florida. During the homecoming game, Jaguars alumni were honored during pregame ceremonies with a special recognition of members of the 1995 inaugural season team. At halftime, the Jaguars celebrated 25 years of Jaguars legends with the introduction of the Jaguars All-25. Jaguars legends and fan favorites, including LT **Tony Boselli**, RB **Fred Taylor**, QB **Mark Brunell** and WR **Jimmy Smith** – the four players enshrined in the Pride of the Jaguars – were all in attendance.







## **2019 IN REVIEW**



## THE NEXT 25

A season-long celebration of the Jaguars historic 25th season came full-circle in 2019 with a special surprise for the next generation of local football talent at Englewood High School. On Tuesday, Sept. 24, following a surprise introduction by former Jaguars CB and Englewood High School alumnus **Rashean Mathis**, the Rams' varsity football team was given their first look at a more than \$100,000 renovation to their locker room courtesy of the Jaguars Foundation and many community partners.

The existing locker room received a full makeover, including the installation of air conditioning, electrical outlets, rubber flooring, carpet and bathroom tile. Old plumbing and walls were torn down to make way for a new equipment room already stocked with donated gear. The space was designed to emphasize the Rams' mascot and color scheme with all new paint, signage and vinyl graphics. A new speaker system was installed, and the coaching offices were outfitted with new furniture. Every Englewood football player, varsity and junior varsity, received a personalized Jaguars football and T-shirt in addition to personal hygiene products.

"When the Jaguars called me with an idea to partner with Englewood High School to celebrate the 25th season, I immediately said, 'Whatever you need me to do, I'm in,'" said Mathis. "I walked these halls, sat in this locker room and grew up in this diverse neighborhood where families sacrifice every day to give their kids the opportunity to succeed. I'm grateful to the Jaguars and all the community partners for giving these student-athletes this incredible experience. We're going to change a life. I guarantee it."

For the Englewood football program, the surprises were just getting started. The entire football program, both varsity and junior varsity, was invited to attend the Jaguars versus Saints game on Oct. 13 at TIAA Bank



Field and stand on the sidelines for pregame festivities. Four days after the game at a Jaguars-led school-wide pep rally, Mathis announced the team would also receive brand new Under Armour uniforms courtesy of the Jaguars. The four Englewood team captains came out to unveil the new all-yellow color rush look. The school also received a brand-new ram mascot uniform to use at all sporting events.







AMER	ICA	N F	00	TBALL	CONF	ERENC	Œ	
AFC EAST	w	L	Т	PCT	PTS	0PP	AFC	DIV
New England *	12	4	0	.750	420	225	8-4	5-1
Buffalo #	10	6	0	.625	314	259	7-5	3-3
New York Jets	7	9	0	.438	276	359	4-8	2-4
Miami	5	11	0	.313	306	494	4-8	2-4
AFC NORTH	w	L	Т	PCT	PTS	0PP	AFC	DIV
Baltimore *	14	2	0	.875	531	282	10-2	5-1
Pittsburgh	8	8	0	.500	289	303	6-6	3-3
Cleveland	6	10	0	.375	335	393	6-6	3-3
Cincinnati	2	14	0	.125	279	420	2-10	1-5
AFC SOUTH	w	L	Т	PCT	PTS	0PP	AFC	DIV
Houston *	10	6	0	.625	378	385	8-4	4-2
Tennessee #	9	7	0	.563	402	331	7-5	3-3
Indianapolis	7	9	0	.438	361	373	5-7	3-3
Jacksonville	6	10	0	.375	300	397	6-6	2-4
AFC WEST	w	L	Т	PCT	PTS	0PP	AFC	DIV
Kansas City *	12	4	0	.750	451	308	9-3	6-0
Denver	7	9	0	.438	282	316	6-6	3-3
Oakland	7	9	0	.438	313	419	5-7	3-3
Los Angeles Chargers	5	11	0	.313	337	345	3-9	0-6
* - Div	isior	n Ch	am	pion //	# - Wi	ld Card	l	

NAT	ONA	L F	UU	IBALL	CUNF	NATIONAL FOOTBALL CONFERENCE  NEC EAST W. L. T. PCT. PTS. OPP. NEC. DIV														
NFC EAST	w	L	т	PCT	PTS	0PP	NFC	DIV												
Philadelphia *	9	7	0	.563	385	354	7-5	5-1												
Dallas	8	8	0	.500	434	321	7-5	5-1												
New York Giants	4	12	0	.250	341	451	3-9	2-4												
Washington 3 13 0 .188 266 435 2-10 0-																				
NFC NORTH W L T PCT PTS OPP NFC DIV																				
Green Bay * 13 3 0 .813 376 313 10-2 6-0																				
Minnesota #	10	6	0	.625	407	303	7-5	2-4												
Chicago	8	8	0	.500	280	298	7-5	4-2												
Detroit	3	12	1	.219	341	423	2-9-1	0-6												
NFC SOUTH	W	L	Т	PCT	PTS	0PP	NFC	DIV												
New Orleans *	13	3	0	.813	458	341	9-3	5-1												
Atlanta 7 9 0 .438 381 399 6-6 4-2																				
Tampa Bay	7	9	0	.438	458	449	5-7	2-4												
Carolina	5	11	0	.313	340	470	2-10	1-5												
NFC WEST	5 <b>W</b>	L	0 <b>T</b>	.313 <b>PCT</b>	340 <b>PTS</b>	470 <b>OPP</b>														
	Ū	<b>L</b>					2-10	1-5 <b>DIV</b> 5-1												
NFC WEST	<b>W</b> 13 11	<b>L</b> 3 5	<b>T</b> 0 0	PCT	PTS	OPP	2-10 <b>NFC</b>	1-5 <b>DIV</b>												
NFC WEST San Francisco *	13 11 9	<b>L</b> 3 5 7	<b>T</b> 0	<b>PCT</b> .813	<b>PTS</b> 479	<b>OPP</b> 310	2-10 <b>NFC</b> 10-2	1-5 <b>DIV</b> 5-1												
NFC WEST San Francisco * Seattle #	<b>W</b> 13 11	<b>L</b> 3 5	<b>T</b> 0 0	PCT .813 .688	PTS 479 405	<b>OPP</b> 310 398	2-10 <b>NFC</b> 10-2 8-4	1-5 <b>DIV</b> 5-1 3-3												

# 2019 POSTSEASON

SUPER BOWL LIV Miami, Florida Kansas City 31, San Francisco 20

### **AFC CHAMPIONSHIP GAME**

Kansas City 35, Tennessee 24

### **AFC DIVISIONAL PLAYOFFS**

Kansas City 51, Houston 31 Tennessee 28, Baltimore 12

## **AFC WILD CARD PLAYOFFS**

Houston 22, Buffalo 19 Tennessee 20, New England 13

### **NFC CHAMPIONSHIP GAME**

San Francisco 37, Green Bay 20

### **NFC DIVISIONAL PLAYOFFS**

San Francisco 27, Minnesota 10 Green Bay 28, Seattle 23

## NFC WILD CARD PLAYOFFS

Minnesota 26, New Orleans 20 Seattle 17, Philadelphia 9



DE Josh Allen became the first Jaguars rookie in franchise history to earn Pro Bowl honors.





	vs. K.C.	at HOU	vs. TEN	at DEN	at CAR	vs. N.O.	at CIN	vs. NYJ	vs. HOU	at IND	at TEN	vs. T.B	vs. LAC	at OAK	at ATL	vs. IND	GAMES/ STARTED
Alexander	Р	Р	INA	INA	Р	Р	Р	IR	IR	IR	IR	IR	IR	IR	IR	IR	5/0
D. Allen														Р	Р	Р	3/0
J. Allen	DE	DE	DE	Р	Р	Р	Р	Р	DE	Р	Р	Р	Р	Р	Р	Р	16/4
Ankou	ps	ps	ps	ps	ps	ps	ps										0/0
Armstead	Р	Р	Р	Р	Р	Р	Р	Р	Р	Р	Р	Р	Р	Р	Р	RB	16/1
Armstrong	ps	ps	ps	ps	ps	ps	ps	ps	ps	ps							0/0
Board	INA	DNP	INA	INA	INA	INA	Р	INA	Р	INA	INA	ps	ps	Р	INA	Р	4/0
Borders	Р	Р	INA	Р	Р	Р	Р	Р	СВ	Р	Р	Р	ps	ps	ps		11/1
Bouye	RCB	INA	RCB	RCB	RCB	RCB	RCB	RCB	RCB	RCB	RCB	RCB	RCB	RCB	RCB	INA	14/14
Bierria									ps	ps	ps	ps	ps	ps			0/0
J. Brown									ps	ps	ps						0/0
P. Brown														INA	INA	INA	0/0
Bryan	Р	Р	Р	Р	Р	Р	Р	DT	Р	DT	DT	DT	DT	DT	DT	DT	16/8
Calitro	INA	Р	Р	Р	Р	INA	INA	WLB	Р	Р	Р	Р	Р	WLB	WLB	WLB	13/4
Campbell	DT	DE	DT	DE	DE	DE	DE	DE	DT	DE	DE	DE	DE	DE	DE	DE	16/16
Cann	RG	RG	RG	RG	RG	RG	RG	RG	RG	RG	RG	RG	RG	RG	RG	RG	16/16
Chark Jr.	WR	WR	WR	Р	WR	WR	WR	WR	WR	WR	WR	WR	WR	INA	WR	WR	15/14
Cole	Р	Р	Р	Р	Р	Р	Р	Р	Р	Р	Р	Р	Р	WR	Р	Р	16/1
Conley	WR	WR	Р	Р	WR	WR	WR	WR	WR	WR	WR	WR	WR	WR	WR	WR	16/14
Cooke	Р	Р	Р	Р	Р	Р	Р	Р	Р	Р	Р	Р	Р	Р	Р	Р	16/0
Dareus	INA	DT	NT	DT	DT	DT	DT	IR	IR	IR	IR	IR	IR	IR	IR	IR	6/6
Ca. Davis												Р	INA	INA	INA	Р	2/0
Co. Davis	Р	Р	Р	Р	Р	Р	Р	Р	Р	Р	Р	Р	Р	Р	Р	Р	16/0
DeValve	P	Р	TE	TE	Р	Р	TE	TE	FB	INA	INA	INA	INA	Р	TE	Р	12/6
Dineen															ps	ps	0/0
Dobbs		DNP	DNP	DNP	DNP	DNP	DNP	DNP	DNP	INA	INA	INA	INA	INA	INA	INA	0/0
Doss	ps																0/0
Ervin	P	Р	Р	Р	INA	INA	Р	Р	INA	INA	INA						6/0
Foles	QB	IR	IR	IR	IR	IR	IR	IR	IR	QB	QB	QB	DNP	DNP	DNP	DNP	4/4
Fournette	RB	RB	RB	RB	RB	RB	RB	RB	RB	RB	RB	RB	RB	RB	RB	INA	15/15
Gauthier														INA	INA	INA	0/0
Gilchrist												Р	Р	Р			3/0
Giles-Harris	ps	ps	ps	ps	ps	ps	ps	Р		ps	ps	ps	Р	Р	Р	Р	5/0
Goode	P	Р	Р	Р	Р	WLB	WLB	INA	WLB	WLB	P	IR	IR	IR	IR	IR	10/4
Godwin		ps	ps	ps	ps	ps	ps	ps	ps	ps	ps	ps	ps	ps	ps IR	ps IR	0/0
Hance	ps	ps	ps	ps	ps	ps	ps	ps	ps	ps	ps	ps	ps	ps	ps	ps	0/0
Harris										ps	ps	ps	ps	ps	ps	ps	0/0
Harrison	SS	SS	SS	SS	SS	SS	SS	SS	SS	SS	SS	INA	INA	SS	SS	SS	14/14
Hayden	СВ	СВ	СВ	P	P	СВ	P	СВ	INA	СВ	P	Р	СВ	P	P	RCB	15/8
Hayes	ps	ps	ps	ps	ps	ps	ps	ps	Р	INA	INA	INA	INA	<u>'</u>			1/0
Hendrix															ps	ps	0/0
Herndon	P	RCB	P	LCB	LCB	LCB	LCB	LCB	LCB	LCB	LCB	LCB	LCB	LCB	LCB	LCB	16/14
Jack	MLB	MLB	MLB	MLB	MLB	MLB	MLB	MLB	MLB	MLB	MLB	INA	IR	IR	IR	IR	11/11
Jacobs	P	Р	P	SLB	SLB	Р	SLB	INA	INA	Р	SLB	SLB	P	SLB	SLB	P	14/7
A. Jones	NT	NT	Р	NT	NT	NT	NT	NT	NT	NT	NT	NT	NT	NT	NT	NT	16/15
7.1. 301103	1 141	141	ps	ps	ps	ps	ps	ps	ps	ps	P	P	P	INA	INA	P	4/0





	vs. K.C.	at HOU	vs. TEN	at DEN	at CAR	vs. N.O.	at CIN	vs. NYJ	vs. HOU	at IND	at TEN	vs. T.B	vs. LAC	at OAK	at ATL	vs. IND	GAMES/ STARTED
Koyack						Р	Р	Р	TE	Р	TE	Р	TE	TE	TE	TE	11/6
Lambo	Р	Р	Р	Р	Р	Р	Р	Р	Р	Р	Р	Р	Р	Р	Р	Р	16/0
Lee	Р	INA	Р	WR	Р	Р	INA	Р	IR	IR	IR	IR	IR	IR	IR	IR	6/1
Litton	ps	ps	ps	ps	ps	ps	ps										0/0
Linder	С	С	С	С	С	С	С	С	С	С	С	С	С	С	С	С	16/16
McCray	Р	Р	Р	Р	INA	Р	Р	Р	Р	Р	IR	IR	IR	IR	IR	IR	9/0
McNichols															ps	Р	1/0
Middleton												ps	ps	ps	Р	Р	2/0
Minshew II	Р	QB	QB	QB	QB	QB	QB	QB	QB	DNP	DNP	Р	QB	QB	QB	QB	14/12
Ngakoue	DE	INA	DE	DE	DE	DE	DE	DE	DE	DE	DE	DE	DE	DE	DE	DE	15/15
Nickerson							INA	ps	ps	ps	ps	ps	Р	Р	Р	СВ	4/1
Norwell	LG	LG	LG	LG	LG	LG	LG	LG	LG	LG	LG	LG	LG	LG	LG	LG	16/16
Ogbuehi	INA	INA	Р	Р	Р	Р	Р	Р	Р	Р	Р	Р	Р	Р	Р	Р	14/0
O'Leary											TE	TE	TE	Р	Р	INA	5/3
Oliver	INA	INA	INA	INA	INA	INA	Р	Р	Р	TE	IR	IR	IR	IR	IR	IR	4/1
Orzech	Р	Р	Р	Р	Р	Р	Р	Р	Р	Р	Р	Р	Р	Р	Р	Р	16/0
O'Shaughnessy	TE	TE	TE	TE	TE	IR	IR	IR	IR	IR	IR	IR	IR	IR	IR	IR	5/5
Ozigbo	INA	INA	INA	INA	Р	Р	INA	INA	Р	Р	Р	Р	Р	Р	Р	Р	10/0
Payne								Р	Р	Р	Р	MLB	MLB	MLB	MLB	MLB	9/5
Perkins													ps	ps	ps	ps	0/0
Pope											ps	ps	ps	ps	ps	ps	0/0
Price								ps	ps	ps	ps	ps IR	ps IR	ps IR	ps IR	ps IR	0/0
Ramsey	СВ	СВ	СВ	INA	INA	INA											3/3
Richardson Jr.	LT	LT	Р	Р	Р	Р	Р	Р	Р	Р	INA	Р	Р	Р	Р	Р	15/2
C. Robinson	INA	INA	LT	LT	LT	LT	LT	LT	LT	LT	LT	LT	LT	LT	LT	LT	13/13
J. Robinson	Р	Р	Р	Р	Р	Р	Р	Р	Ret	Ret	Ret	Ret	Ret	Ret	Ret	Ret	8/0
Russell	Р	Р	INA	INA	INA	INA	INA	INA	INA	INA	Р	INA	INA	INA	INA	INA	3/0
Ryan	NFI	NFI	NFI	NFI	NFI	NFI	NFI	NFI	NFI	NFI	NFI	Р	Р	IR	IR	IR	2/0
Shatley	Р	Р	Р	Р	Р	Р	Р	Р	Р	Р	Р	Р	Р	Р	Р	Р	16/0
M. Smith								Р	Р								2/0
S. Smith								ps									0/0
Smoot	Р	Р	Р	Р	Р	Р	Р	Р	Р	Р	Р	Р	Р	Р	Р	Р	16/0
Sokol											ps	ps	ps	ps	ps	ps	0/0
Spence								Р	Р	Р	Р	Р	Р	Р	Р	Р	9/0
Stanley															ps	ps	0/0
Swaim	Р	Р	Р	TE	Р	TE	INA	IR	IR	IR	IR	IR	IR	IR	IR	IR	6/2
Taylor	RT	RT	RT	RT	RT	RT	RT	RT	RT	RT	RT	RT	RT	RT	RT	RT	16/16
Thomas	DNP	DNP	INA	INA	INA	INA	INA	INA	INA	INA	INA	INA	INA	IR	IR	IR	0/0
Walker	ps	ps	ps	ps	ps	ps	ps	ps	Р	Р	Р	Р	Р	Р	Р	IR	7/0
Watson	ps	ps	ps	ps	ps	ps	ps	ps	P	P	P	P	P	P	P	P	8/0
Westbrook	WR	WR	WR	Р	WR	WR	WR	WR	INA	WR	Р	WR	P	WR	P	WR	15/9
Williams	WLB	WLB	WLB	WLB	WLB	Р	P	INA	INA	P	WLB	WLB	WLB	IR	IR	IR	11/8
Wilson	FS	FS	FS	FS	FS	FS	FS	FS	FS	FS	FS	FS	FS	FS	FS	FS	16/16
Wingard	Р	P	P	P	P	Р	P	P	P	P	P	SS	SS	P	P	P	16/2
- Tilligal u	<u> </u>	_ '	<u> </u>	<u> </u>		<u>'</u>	<u> </u>	<u> </u>	<u> </u>	<u> </u>	<u> </u>						10/2

POS=Started; P=Played; DNP=Did not play; INA= Inactive; ps=Practice squad; ---=Not on roster; Ret=Reserve/Retired list NFI=Reserve/non-football injury; PUP=Reserve/physically unable to perform; IR=Injured reserve; ps IR = Practice Squad injured list; Sus=Suspended





					DE	FENSE							SPEC	IAL TI	EAMS	
PLAYER	Т	Α	TT	SK	YD	TFL	QH	INT	PD	FF	FR	Т	Α	FF	FR	BL
Jarrod Wilson	52	21	73	-	-	6	2	2	4	1	-	5	1	-	-	-
Ronnie Harrison	43	27	70	2	6	2	1	2	9	-	1	1	-	-	-	-
Myles Jack	42	24	66	0.5	4	3	2	1	4	-	-	-	-	-	-	-
A.J. Bouye	50	15	65	-	-	1	-	1	8	-	-	-	-	-	-	-
Donald Payne	35	25	60	1	9	3	1	-	1	-	-	1	-	-	1	-
Calais Campbell	37	20	57	6.5	47	10	24	-	1	2	1	-	-	-	-	1
Tre Herndon	41	13	54	-	-	1	-	3	13	-	-	1	-	-	-	-
Quincy Williams	30	18	48	-	-	2	-	-	-	-	-	-	-	-	-	-
Josh Allen	31	13	44	10.5	74	11	22	-	-	2	-	-	-	-	-	-
Yannick Ngakoue	36	5	41	8	56	13	15	1	6	4	1	-	-	-	-	-
D.J. Hayden	32	9	41	2	17	5	5	-	6	1	1	-	-	-	-	-
Austin Calitro	28	10	38	1	8	4	2	-	1	-	-	2	-	-	-	-
Leon Jacobs	26	10	36	2	13	3	3	-	1	-	-	5	1	-	1	-
Taven Bryan	18	15	33	2	16	5	9	-	1	1	-	-	-	-	-	-
Abry Jones	15	16	31	2	10	1	3	-	-	-	1	-	-	-	-	-
Najee Goode	20	4	24	1	6	1	1	-	2	-	-	1	2	-	-	-
Andrew Wingard	14	5	19	1	3	-	2	-	-	1	-	8	3	-	-	-
Jalen Ramsey	13	4	17	-	-	-	-	-	1	1	-	-	-	-	-	-
Dawuane Smoot	12	5	17	6	32	6	7	-	-	-	1	-	-	-	-	-
Marcell Dareus	8	5	13	0.5	3	1	1	-	1	-	-	-	-	-	-	-
Akeem Spence	8	3	11	-	-	-	1	-	-	-	-	-	1	1	-	-
Breon Borders	6	1	7	-	-	-	1	-	-	-	1	-	1	1	-	-
D.J. Alexander	3	2	5	-	-	-	-	-	-	-	-	2	1	1	-	-
Cody Davis	2	3	5	-	-	-	-	-	1	-	-	6	2	-	-	1
Lerentee McCray	3	1	4	-	-	-	-	-	-	-	-	-	1	1	-	-
Dontavius Russell	3	1	4	-	-	-	-	-	-	-	-	-	-	-	-	-
Parry Nickerson	2	1	3	-	-	-	-	-	-	-	-	2	1	1	-	-
Marcus Gilchrist	2	0	2	-	-	-	-	-	-	-	-	-	-	-	-	-
Brandon Watson	1	0	1	-	-	-	-	-	-	-	-	3	1	-	-	-
Carl Davis	1	0	1	-	-	-	-	-	-	-	-	-	-	-	-	-
Joe Giles-Harris	0	0	0	-	-	-	-	-	-	-	-	2	1	-	-	-
Josh Robinson	0	0	0	-	-	-	-	-	-	-	-	2	1	-	-	
Michael Walker	0	0	0	-	-	-	-	-	-	-	-	2	1	1	-	-
Doug Middleton	0	0	0	-	-	-	-	-	-	-	-	2	-	-	-	_
Devine Ozigbo	0	0	0	-	-	-	-	-	-	-	-	2	1	1	-	-
Ryquell Armstead	0	0	0	-	-	-	-	-	-	-	-	1	-	-	-	-
Dakota Allen	0	0	0	-	-	-	-	-	-	-	-	1	-	-	-	-
Josh Lambo	0	0	0	-	-	-	-	-	-	-	-	1	-	-	-	-
Dede Westbrook	0	0	0	-	-	-	-	-	-	-	-	-	-	-	1	-
Keelan Cole	0	0	0	-	-	-	-	-	-	-	-	-	-	-	1	-
Team Totals	613	276	889	46	304	78	102	10	60	13	7	50	14	-	4	2
Opponent Totals	614	315	929	42	263	66	83	8	81	15	10	54	15	3	4	-





# **OFFENSIVE STARTERS**

<u>Date</u>	WR	FB/TE/WR	<u>LT</u>	<u>LG</u>	<u>C</u>	<u>RG</u>	<u>RT</u>	ΤΕ	<u>WR</u>	<u>QB</u>	<u>RB</u>
9/8 vs. KC	Westbrook	Conley (WR)	Richardson Jr.	Norwell	Linder	Cann	Taylor	O'Shaughnessy	Chark Jr.	Foles	Fournette
9/15 at HOU	Westbrook	Conley (WR)	Richardson Jr.	Norwell	Linder	Cann	Taylor	O'Shaughnessy	Chark Jr.	Minshew II	Fournette
9/19 vs. TEN	Westbrook	DeValve (TE)	Robinson	Norwell	Linder	Cann	Taylor	O'Shaughnessy	Chark Jr.	Minshew II	Fournette
9/29 at DEN	Lee	Swaim (TE)	Robinson	Norwell	Linder	Cann	Taylor	O'Shaughnessy	DeValve (TE)	Minshew II	Fournette
10/6 at CAR	Westbrook	Conley (WR)	Robinson	Norwell	Linder	Cann	Taylor	O'Shaughnessy	Chark Jr.	Minshew II	Fournette
10/13 vs. NO	Westbrook	Conley (WR)	Robinson	Norwell	Linder	Cann	Taylor	Swaim	Chark Jr.	Minshew II	Fournette
10/20 at CIN	Westbrook	Conley (WR)	Robinson	Norwell	Linder	Cann	Taylor	DeValve	Chark Jr.	Minshew II	Fournette
10/27 vs. NYJ	Westbrook	Conley (WR)	Robinson	Norwell	Linder	Cann	Taylor	DeValve	Chark Jr.	Minshew II	Fournette
11/3 vs. H0U	Conley	DeValve (FB)	Robinson	Norwell	Linder	Cann	Taylor	Koyack	Chark Jr.	Minshew II	Fournette
11/17 at IND	Westbrook	Conley	Robinson	Norwell	Linder	Cann	Taylor	Oliver	Chark Jr.	Foles	Fournette
11/24 at TEN	Conley	O'Leary (TE)	Robinson	Norwell	Linder	Cann	Taylor	Koyack	Chark Jr.	Foles	Fournette
12/1 vs. TB	Westbrook	Conley (WR)	Robinson	Norwell	Linder	Cann	Taylor	O'Leary	Chark Jr.	Foles	Fournette
12/8 vs. LAC	Conley	Koyack (TE)	Robinson	Norwell	Linder	Cann	Taylor	O'Leary	Chark Jr.	Minshew II	Fournette
12/15 vs. OAK	Conley	Cole (WR)	Robinson	Norwell	Linder	Cann	Taylor	Koyack	Westbrook	Minshew II	Fournette
12/22 at ATL	Conley	Koyack (TE)	Robinson	Norwell	Linder	Cann	Taylor	DeValve	Chark Jr.	Minshew II	Fournette
12/29 vs. IND	Conley	Westbrook (WR)	Robinson	Norwell	Linder	Cann	Taylor	Koyack	Chark Jr.	Minshew II	Armstead

# **DEFENSIVE STARTERS**

<u>Date</u>	<u>DE</u>	<u>NT</u>	<u>DT</u>	<u>DE</u>	<u>WLB</u>	MLB	<u>SLB</u>	<u>LCB</u>	<u>FS</u>	<u>ss</u>	RCB
9/8 vs. KC	Allen	Jones	Campbell	Ngakoue	Williams	Jack	Hayden (CB)	Ramsey	Wilson	Harrison	Bouye
9/15 at HOU	Allen	Jones	Dareus	Campbell	Williams	Jack	Hayden (CB)	Ramsey	Wilson	Harrison	Herndon
9/19 vs. TEN	Allen	Dareus	Campbell	Ngakoue	Williams	Jack	Hayden (CB)	Ramsey	Wilson	Harrison	Bouye
9/29 at DEN	Campbell	Jones	Dareus	Ngakoue	Williams	Jack	Jacobs	Herndon	Wilson	Harrison	Bouye
10/6 at CAR	Campbell	Jones	Dareus	Ngakoue	Williams	Jack	Jacobs	Herndon	Wilson	Harrison	Bouye
10/13 vs. NO	Campbell	Jones	Dareus	Ngakoue	Goode	Jack	Hayden (CB)	Herndon	Wilson	Harrison	Bouye
10/20 at CIN	Campbell	Jones	Dareus	Ngakoue	Goode	Jack	Jacobs	Herndon	Wilson	Harrison	Bouye
10/27 vs. NYJ	Campbell	Jones	Bryan	Ngakoue	Calitro	Jack	Hayden (CB)	Herndon	Wilson	Harrison	Bouye
11/3 vs. H0U	Allen	Jones	Campbell	Ngakoue	Goode	Jack	Borders (CB)	Herndon	Wilson	Harrison	Bouye
11/17 at IND	Campbell	Jones	Bryan	Ngakoue	Goode	Jack	Hayden (CB)	Herndon	Wilson	Harrison	Bouye
11/24 at TEN	Campbell	Jones	Bryan	Ngakoue	Williams	Jack	Jacobs	Herndon	Wilson	Harrison	Bouye
12/1 vs. TB	Campbell	Jones	Bryan	Ngakoue	Williams	Payne	Jacobs	Herndon	Wilson	Wingard	Bouye
12/8 vs. LAC	Campbell	Jones	Bryan	Ngakoue	Williams	Payne	Hayden (CB)	Herndon	Wilson	Wingard	Bouye
12/15 vs. OAK	Campbell	Jones	Bryan	Ngakoue	Calitro	Payne	Jacobs	Herndon	Wilson	Harrison	Bouye
12/22 at ATL	Campbell	Jones	Bryan	Ngakoue	Calitro	Payne	Jacobs	Herndon	Wilson	Harrison	Bouye
12/29 vs. IND	Campbell	Jones	Bryan	Ngakoue	Calitro	Payne	Nickerson (CB)	Herndon	Wilson	Harrison	Hayden





# JAGUARS INDIVIDUAL LEADERS

<u>Date</u>	Pass Yds.	Rushing Yds.	Receptions	Receiving Yds.	Touchdowns	<u>Sacks</u>	Total Tackles
9/8 vs. KC	G. Minshew II - 275	L. Fournette - 66	C. Conley - 6	D. Chark Jr 146	3 players - 1	-	3 players - 5
9/15 at HOU	G. Minshew II - 213	G. Minshew II - 56	D. Chark Jr 7	C. Conley - 73	D. Chark Jr 1	2 players - 1	3 players - 8
9/19 vs. TEN	G. Minshew II - 204	L. Fournette - 66	L. Fournette - 6	D. Chark Jr 76	2 players - 1	C. Campbell - 3	R. Harrison - 10
9/29 at DEN	G. Minshew II - 213	L. Fournette - 225	D. Westbrook - 5	D. Westbrook - 66	2 players - 1	-	Q. Williams - 8
10/6 at CAR	G. Minshew II - 374	L. Fournette - 108	D. Chark Jr 8	D. Chark Jr 164	D. Chark Jr 2	Y. Ngakoue - 2	M. Jack - 9
10/13 vs. NO	G. Minshew II - 163	L. Fournette - 72	L. Fournette - 6	D. Westbrook - 53	-	3 players - 1	T. Herndon - 9
10/20 at CIN	G. Minshew II - 255	L. Fournette - 131	D. Westbrook - 6	D. Westbrook - 103	2 players - 1	2 players - 1	A. Bouye - 6
10/27 vs. NYJ	G. Minshew II - 279	L. Fournette - 76	L. Fournette - 7	C. Conley - 103	3 players - 1	2 players - 1	A. Calitro - 7
11/3 vs. H0U	G. Minshew II - 309	L. Fournette - 40	3 players - 5	K. Cole - 80	-	C. Campbell - 1	2 players - 7
11/17 at IND	N. Foles - 296	L. Fournette - 23	D. Chark Jr - 8	D. Chark Jr 104	D. Chark Jr 2	3 players - 1	M. Jack - 9
11/24 at TEN	N. Foles - 272	L. Fournette - 97	L. Fournette - 9	D. Westbrook - 69	L. Fournette - 2	Y. Ngakoue - 1	M. Jack - 7
12/1 vs. TB	G. Minshew II - 147	L. Fournette - 38	L. Fournette - 9	D. Westbrook - 60	D. Westbrook - 1	4 players - 1	D. Payne - 13
12/8 vs. LAC	G. Minshew II - 162	L. Fournette - 50	D. Chark Jr - 9	D. Chark Jr 75	N. O'Leary - 1	C. Campbell - 1	D. Payne - 16
12/15 vs. OAK	G. Minshew II - 201	L. Fournette - 42	L. Fournette - 5	K. Cole - 76	C. Conley - 2	Y. Ngakoue - 2	D. Payne - 13
12/22 at ATL	G. Minshew II - 181	L. Fournette - 71	2 players - 3	C. Conley - 56	C. Conley - 1	D. Smoot - 1	D. Payne - 16
12/29 vs. IND	G. Minshew II - 295	R. Armstead - 33	D. Westbrook - 7	D. Westbrook - 72	3 players - 1	2 players - 1	J. Wilson - 6

# **OPPONENT INDIVIDUAL LEADERS**

<u>Date</u>	Pass Yds.	Rushing Yds.	Receptions	Receiving Yds.	<u>Touchdowns</u>	<u>Sacks</u>	<u>Total Tackles</u>
9/8 vs. KC	P. Mahomes - 378	L. McCoy - 81	S. Watkins - 9	S. Watkins - 198	S. Watkins - 3	E. Ogbah - 1	J. Thornhill - 8
9/15 at HOU	D. Watson - 159	C. Hyde - 90	D. Hopkins - 5	2 players - 40	D. Watson - 1	W. Mercilus - 2	Z. Cunningham - 10
9/19 vs. TEN	M. Mariota - 304	D. Henry - 44	De. Walker - 7	A. Humphries - 90	D. Henry - 1	-	J. Brown - 10
9/29 at DEN	J. Flacco - 303	P. Lindsay - 53	C. Sutton - 6	E. Sanders - 104	C. Sutton - 2	V. Miller - 2	T. Davis - 12
10/6 at CAR	K. Allen - 181	C. McCaffrey - 176	2 players - 6	D. Moore - 91	C. McCaffrey - 2	2 players - 1	L. Kuechly - 12
10/13 vs. NO	T. Bridgewater - 240	L. Murray - 44	M. Thomas - 8	M. Thomas - 89	J. Cook - 1	C. Jordan - 2	2 players - 6
10/20 at CIN	A. Dalton - 276	A. Dalton - 33	A. Erickson - 8	A. Erickson - 137	2 players - 1	G. Atkins - 2	J. Bates III - 12
10/27 vs. NYJ	S. Darnold - 218	L. Bell - 23	D. Thomas - 5	R. Griffin - 66	R. Griffin - 2	J. Willis - 1	2 players - 6
11/3 vs. HOU	D. Watson - 201	C. Hyde - 160	D. Hopkins - 8	D. Johnson - 68	3 players - 1	B. Scarlett - 2	G. Conley - 8
11/17 at IND	J. Brissett - 148	J. Williams - 116	2 players - 4	M. Johnson - 38	4 players - 1	2 players - 1	K. Moore II - 8
11/24 at TEN	R. Tannehill - 259	D. Henry - 159	A. Brown - 4	A. Brown - 135	2 players - 2	3 players - 1	J. Brown - 15
12/1 vs. TB	J. Winston - 268	P. Barber - 44	2 players - 5	B. Perriman - 87	P. Barber - 2	S. Barrett - 2	2 players - 7
12/8 vs. LAC	P. Rivers - 314	A. Ekeler - 101	2 players - 5	A. Ekeler - 112	6 players - 1	J. Bosa - 2	D. Tranquill - 8
12/15 vs. OAK	D. Carr - 267	J. Jacobs - 89	D. Waller - 8	D. Waller - 122	T. Williams - 1	2 players - 1	W. Compton - 9
12/22 at ATL	M. Ryan - 384	B. Hill - 66	J. Jones - 10	J. Jones - 166	3 players - 1	2 players - 1	D. Campbell - 9
12/29 vs. IND	J. Brissett - 162	M. Mack - 77	2 players - 3	T. Hilton - 72	M. Mack - 2	2 players - 1	A. Walker - 16





				TAKEA	AWAYS			GIVEAWAYS	
Date	Result	Net Differential	Total Takeaways	INTs	Fumbles Recovered	Points Off Turnovers	Total Giveaways	INTs	Fumbles Lost
9/8 vs. KC	L	-2	0	0	0	0	2	1	1
9/15 at HOU	L	-1	0	0	0	0	1	0	1
9/19 vs. TEN	W	1	1	0	1	7	0	0	0
9/29 at DEN	W	1	1	1	0	3	0	0	0
10/6 at CAR	L	-3	0	0	0	0	3	0	3
10/13 vs. NO	L	-1	0	0	0	0	1	1	0
10/20 at CIN	W	4	4	3	1	13	0	0	0
10/27 vs. NYJ	W	2	3	3	0	14	1	0	1
11/3 vs. HOU	L	-3	1	0	1	0	4	2	2
11/17 at IND	L	1	2	1	1	6	1	1	0
11/24 at TEN	L	1	2	0	2	6	1	0	1
12/1 vs. TB	L	-3	1	0	1	3	4	2	2
12/8 vs. LAC	L	0	0	0	0	0	0	0	0
12/15 vs. OAK	W	0	0	0	0	0	0	0	0
12/22 at ATL	L	1	2	2	0	6	1	0	1
12/29 vs. IND	W	+1	2	0	2	14	1	1	0
Totals	6-10	-1	19	10	9	72	20	8	12





						JAGUARS 2	2019 RED 2	ZONE EFFIC	ENCY					
												GOAL	TO GO	
Date	Opponent	Drives	RZ Drives	RZ Drive%	RZ TDS	RZ TD%	RZ FGM	RZ FGA	RZ Score %	RZ Giveaways	Drives	Off TD	TD %	FGM
9/8	K.C.	10	3	30%	1	33.33%	2	2	100%	0	1	0	0	1
9/15	at HOU	10	2	20%	1	50%	1	1	100%	0	0	0	0	0
9/19	TEN	12	2	16.67%	1	50%	0	0	50%	1	2	1	50%	0
9/29	at DEN	12	6	50%	2	33.33%	4	4	100%	0	1	0	0	1
10/6	at CAR	14	3	21.43%	2	66.67%	1	1	100%	0	1	1	100%	0
10/13	N.O.	10	2	20%	0	0	2	2	100%	0	1	0	0	1
10/20	at CIN	13	6	46.15%	1	16.67%	4	4	83.33%	1	3	1	33.3%	1
10/27	ИҮЛ	12	4	33.33%	2	50%	2	2	100%	0	4	2	50%	2
11/3	HOU	11	1	9.09%	0	0	1	1	100%	0	0	0	0	0
11/17	at IND	12	0	0	0	0	0	0	0	0	0	0	0	0
11/24	at TEN	12	2	16.67%	2	100%	0	0	100%	0	2	2	100%	0
12/1	T.B.	12	3	25%	1	33%	0	0	33.33%	2	2	1	50%	0
12/8	LAC	10	2	20%	1	50%	1	1	100%	0	0	0	0	0
12/15	at OAK	9	4	44.44%	2	50%	2	2	100%	0	1	1	100%	0
12/22	at ATL	11	2	18.18%	0	0	1	1	50%	1	1	0	0	0
12/29	IND	10	5	50%	3	60	1	1	80%	0	3	1	33.3%	1
TC	OTALS	180	47	26.11	19	40.43%	22	22	87.23	5	22	10	45.5%	7

						OPPONENT	2019 RED	ZONE EFFIC	IENCY					
	•											GOAL	TO GO	
Date	Opponent	Drives	RZ Drives	RZ Drive%	RZ TDS	RZ TD%	RZ FGM	RZ FGA	RZ Score %	RZ Giveaways	Drives	Off TD	TD %	FGM
9/8	K.C.	10	6	60%	2	33.33%	3	3	83.33%	0	3	2	66.7%	1
9/15	at HOU	11	2	18.18%	1	50%	1	1	100%	0	1	0	0	1
9/19	TEN	11	2	18.18%	1	50%	0	0	50%	1	1	1	100%	0
9/29	at DEN	12	3	25%	2	66.67%	1	1	100%	0	2	2	100%	0
10/6	at CAR	12	3	25%	2	66.67%	0	0	66.67%	1	1	1	100%	0
10/13	N.O.	10	3	30%	1	33.33%	1	1	66.67%	0	3	1	33.3%	1
10/20	at CIN	14	4	28.57%	2	50%	1	1	75%	1	2	2	100%	0
10/27	ГАИ	13	1	7.69%	1	100%	0	0	100%	0	1	1	100%	0
11/3	HOU	10	4	40%	3	75%	1	1	100%	0	3	3	100%	0
11/17	at IND	11	5	45.45%	4	80%	1	1	100%	0	2	2	100%	0
11/24	at TEN	13	4	30.77%	3	75%	0	0	75%	1	3	2	66.7%	0
12/1	T.B.	12	5	41.67%	2	40%	2	2	80%	0	2	1	50%	0
12/8	LAC	11	3	27.27%	3	100%	0	0	100%	0	2	2	100%	0
12/15	at OAK	10	3	30.00	0	0.00	3	3	100.00	0	1	0	0.0	1
12/22	at ATL	11	5	45.45	3	60.00	1	2	80.00	0	1	1	100.0	0
12/29	IND	10	3	30.00	2	66.67	1	1	100.00	0	2	1	50.0	1
TC	TALS	181	56	30.94	32	57.14	16	17	85.71	4	4	22	73.3	5





#### RUSHES OF 15+ YARDS (20)

#### 9/15 at HOU

QB **Gardner Minshew II** for 21 yards in first quarter QB **Gardner Minshew II** for 18 yards in fourth quarter

#### 9/19 vs. TEN

RB **Leonard Fournette** for 69 yards in fourth quarter

RB Leonard Fournette for 81 yards in third quarter RB Leonard Fournette for 26 yards in fourth quarter RB RyQuell Armstead for 16 yards in fourth quarter

#### 10/6 at CAR

RB Leonard Fournette for 48 yards in fourth quarter

#### 10/13 vs. N.O.

RB Leonard Fournette for 16 yards in third quarter

RB **Leonard Fournette** for 15 yards in first quarter RB **Leonard Fournette** for 19 yards in first quarter QB Gardner Minshew II for 20 yards in first quarter RB Leonard Fournette for 20 yards in second quarter QB Gardner Minshew II for 16 yards in second quarter WR DJ Chark Jr. for 20 yards in third quarter

#### 10/27 vs. NYJ

RB **Leonard Fournette** for 66 yards in first quarter

RB Leonard Fournette for 15 yards in first quarter RB **Leonard Fournette** for 16 yards in fourth quarter

#### 12/15 at OAK

RB Leonard Fournette for 26 yards in third quarter

#### 12/22 at ATL

RB Leonard Fournette for 23 yards in second quarter QB Gardner Minshew II for 17 yards in third quarter

### PASSES OF 20+ YARDS (53)

QB Nick Foles to WR Chris Conley for 21 yards in first quarter QB Nick Foles to WR DJ Chark Jr. (TD) for 35 yards in first quarter QB Gardner Minshew II to WR Chris Conley for 20 yards in second quarter QB Gardner Minshew II to WR DJ Chark Jr. for 69 yards in second quarter QB Gardner Minshew II to WR Chris Conley (TD) for 21 yards in fourth quarter

QB Gardner Minshew II to WR DJ Chark Jr. for 35 yards in fourth quarter

### 9/15 at HOU

QB Gardner Minshew II to RB Leonard Fournette for 20 yards in fourth quarter QB Gardner Minshew II to WR Chris Conley for 31 yards in fourth quarter

QB Gardner Minshew II to WR Dede Westbrook for 28 yards in first quarter QB Gardner Minshew II to WR DJ Chark Jr. (TD) for 22 yards in first quarter QB Gardner Minshew II to WR DJ Chark Jr. for 37 yards in third guarter

QB Gardner Minshew II to WR DJ Chark Jr. for 24 yards in first guarter QB Gardner Minshew II to WR Dede Westbrook for 32 yards in fourth quarter

### 10/6 at CAR

QB Gardner Minshew II to WR DJ Chark Jr. (TD) for 37 yards in first quarter QB Gardner Minshew II to WR DJ Chark Jr. for 20 yards in first quarter QB Gardner Minshew II to WR Dede Westbrook for 30 yards in second quarter QB Gardner Minshew II to TE James O'Shaughnessy for 35 yards in second

quarter QB Gardner Minshew II to WR DJ Chark Jr. for 31 yards in third quarter QB Gardner Minshew II to WR DJ Chark Jr. for 31 yards in third quarter QB Gardner Minshew II to WR Chris Conley for 26 yards in fourth quarter

QB Gardner Minshew II to WR DJ Chark Jr. for 22 yards in second quarter QB **Gardner Minshew II** to WR **Dede Westbrook** for 23 yards in third quarter QB **Gardner Minshew II** to WR **Dede Westbrook** for 20 yards in third quarter

QB Gardner Minshew II to WR Dede Westbrook for 29 yards in first quarter QB Gardner Minshew II to WR DJ Chark Jr. for 33 yards in second quarter

QB Gardner Minshew II to WR Chris Conley for 29 yards in second quarter QB Gardner Minshew II to WR Dede Westbrook for 33 yards in second quarter

QB Gardner Minshew II to WR Chris Conley for 47 yards in fourth quarter

#### 10/27 vs. NYJ

QB Gardner Minshew II to WR Chris Conley (TD) for 70 yards in first quarter QB Gardner Minshew II to WR DJ Chark Jr. for 29 yards in second quarter QB Gardner Minshew II to RB Leonard Fournette for 26 yards in third quarter

QB Gardner Minshew II to RB Ryquell Armstead for 31 yards in second quarter QB Gardner Minshew II to WR Chris Conley for 20 yards in fourth quarter QB Gardner Minshew II to WR C.J. Board for 23 yards in fourth quarter QB Gardner Minshew II to WR Keelan Cole for 31 yards in fourth quarter

QB Nick Foles to WR DJ Chark Jr. (TD) for 34 yards in first quarter QB Nick Foles to WR DJ Chark Jr. (TD) for 20 yards in fourth quarter QB Nick Foles to WR Chris Conley for 24 yards in fourth quarter

#### 11/24 at TEN

QB Nick Foles to RB Leonard Fournette for 27 yards in second quarter QB Nick Foles to WR Dede Westbrook for 21 yards in third quarter QB Nick Foles to WR Dede Westbrook for 22 yards in fourth quarter

### 12/1 vs. T.B.

OB Nick Foles to WR Chris Conley for 20 yards in first quarter QB Nick Foles to WR Dede Westbrook for 39 yards in first quarter QB Gardner Minshew II to WR DJ Chark Jr. for 30 yards in fourth quarter

QB Gardner Minshew II to WR DJ Chark Jr. for 22 yards in first quarter

 $\underline{12/15}$  at  $\underline{OAK}$  QB **Gardner Minshew II** to WR **Keelan Cole** for 55 yards in first quarter QB Gardner Minshew II to WR Keelan Cole for 20 yards in first quarter QB Gardner Minshew II to WR Chris Conley for 21 yards in fourth quarter

QB Gardner Minshew II to TE Seth DeValve for 20 yards in fourth quarter QB Gardner Minshew II to WR Keelan Cole for 23 yards in fourth quarter QB Gardner Minshew II to WR Chris Conley (TD) for 42 yards in fourth quarter

QB Gardner Minshew II to RB Ryquell Armstead for 24 yards in first quarter QB Gardner Minshew II to WR Keelan Cole for 45 yards in second quarter

### INT RETURNS OF 10+ YARDS (5)

### 9/29 at DEN

SS Ronnie Harrison for 31 yards in second quarter

LB Myles Jack for 14 yards in fourth quarter
DE Yannick Ngakoue (TD) for 23 yards in fourth quarter

SS Ronnie Harrison for 35 yards in fourth quarter

CB A.J. Bouve for 25 yards in fourth guarter

#### FUMBLE RETURNS OF 20+ YARDS (0)

## LONG TDs OF 15+ YARDS (8)

9/8 vs. K.C.

QB Nick Foles to WR DJ Chark Jr. (TD) for 35 yards in first quarter

QB Gardner Minshew II to WR Chris Conley (TD) for 21 yards in fourth quarter

9/19 vs. TEN QB **Gardner Minshew II** to WR **DJ Chark Jr.** (TD) for 22 yards in first quarter

9/29 at DEN QB **Gardner Minshew II** to TE **James O'Shaughnessy** (TD) for 18 yards in third quarter

#### 10/6 at CAR

QB Gardner Minshew II to WR DJ Chark Jr. (TD) for 37 yards in first quarter





10/27 vs. NYJ QB **Gardner Minshew II** to WR **Chris Conley** (TD) for 70 yards in first quarter

 $\underline{12/22}$  at ATL QB **Gardner Minshew II** to WR **Chris Conley** (TD) for 42 yards in fourth quarter

 $\underline{12/29 \text{ vs. IND}}$  QB  $\overline{\text{Gardner Minshew II}}$  to WR  $\overline{\text{Dede Westbrook}}$  (TD) for 18 yards in fourth quarter

### FIELD GOALS OF 40+ YARDS (11)

9/15 at HOU

K Josh Lambo 40 yards in second quarter

 $\frac{9/19 \text{ vs. TEN}}{\text{K Josh Lambo}}$  40 yards in third quarter K Josh Lambo 48 yards in fourth quarter

 $\frac{9/29 \text{ at DEN}}{\text{K Josh Lambo}}$  40 yards in second quarter

 $\frac{10/27 \text{ vs. NYJ}}{\text{K Josh Lambo}}$  43 yards in second quarter

11/24 at TEN
K **Josh Lambo** 49 yards in second quarter
K **Josh Lambo** 50 yards in fourth quarter

12/1 vs. T.B. K **Josh Lambo** 53 yards in third quarter

 $\frac{12/15 \text{ at OAK}}{\text{K Josh Lambo}}$  43 yards in third quarter

12/29 vs. IND K **Josh Lambo** 53 yards in second quarter K Josh Lambo 56 yards in second quarter





	2019	
1.	Nick Foles to DJ Chark Jr. (35 yds - TOUCHDOWN)	9-8-19 vs. Kansas City
2.	Gardner Minshew II to DJ Chark Jr. (69 yds)	9-8-19 vs. Kansas City
3.	Gardner Minshew II to DJ Chark Jr. (35 vds)	9-8-19 vs. Kansas City
4.	Gardner Minshew II to Chris Conley (31 yds)	9-15-19 at Houston
5.	Gardner Minshew II to DJ Chark Jr. (37 yds)	9-19-19 vs. Tennessee
6.	Leonard Fournette run (69 yds)	9-19-19 vs. Tennessee
7.	Leonard Fournette run (81 yds)	9-29-19 at Denver
8.	Gardner Minshew II to Dede Westbrook (32 yds)	9-29-19 at Denver
9.	Gardner Minshew II to DJ Chark Jr. (37 yds - TOUCHDOWN)	10-6-19 at Carolina
10.	Gardner Minshew II to Dede Westbrook (30 yds)	10-6-19 at Carolina
11.	Gardner Minshew II to DJ Chark Jr. (31 yds)	10-6-19 at Carolina
12.	Gardner Minshew II to DJ Chark Jr. (31 yds)	10-6-19 at Carolina
13.	Leonard Fournette run (48 yds)	10-6-19 at Carolina
14.	Gardner Minshew II to James O'Shaugnessy (35 yds)	10-6-19 at Carolina
15.	Gardner Minshew II to DJ Chark Jr. (33 yds)	10-20-19 at Cincinnati
16.	Gardner Minshew II to Dede Westbrook (33 yds)	10-20-19 at Cincinnati
17.	Gardner Minshew II to Chris Conley (47 yds)	10-20-19 at Cincinnati
18.	Gardner Minshew II to Chris Conley (70 yds - TOUCHDOWN)	10-27-19 vs. New York Je
19.	Leonard Fournette run (66 yds)	10-27-19 vs. New York Je
20.	Gardner Minshew II to Ryquell Armstead (31 yards)	11-4-19 vs. Houston
21.	Gardner Minshew II to Keelan Cole (31 yards)	11-4-19 vs. Houston
22.	Nick Foles to DJ Chark Jr. (34 yds - TOUCHDOWN)	11-17-19 at Indianapolis
23.	Nick Foles to Dede Westbrook (39 yards)	12-1-19 vs. Tampa Bay
24.	Gardner Minshew II to DJ Chark Jr. (30 yards)	12-1-19 vs. Tampa Bay
25.	Gardner Minshew II to Keelan Cole (55 yards)	12-15-19 at Oakland
26.	Gardner Minshew II to Chris Conley (42 yards - TOUCHDOWN)	
27.	Gardner Minshew II to Keelan Cole (45 yards)	12-29-19 vs. Indianapolis

	2018	
1.	Blake Bortles run (41 vds)	9-9-18 at New York Giants
2.	Blake Bortles to Keelan Cole (31 yds)	9-9-18 at New York Giants
2. 3.	Blake Bortles to Dede Westbrook (61 vds - TOUCHDOWN)	9-16-18 vs. New England
4.	Blake Bortles to T.J. Yeldon (31 yds - TOUCHDOWN)	9-30-18 vs. New York Jets
4. 5.	Blake Bortles to Donte Moncrief (67 yds - TOUCHDOWN)	9-30-18 vs. New York Jets
6. 7.	Blake Bortles to Dede Westbrook (30 yds)	9-30-18 vs. New York Jets
7.	Blake Bortles to DJ Chark Jr. (38 yds)	10-7-18 at Kansas City
8.	Blake Bortles to DJ Chark Jr. (30 yds)	10-7-18 at Kansas City
8. 9. 10.	Blake Bortles to Dede Westbrook (30 yds)	10-7-18 at Kansas City
10.	Blake Bortles to Keelan Cole (32 yds)	10-7-18 at Kansas City
11.	Blake Bortles to Dede Westbrook (34 yds - TOUCHDOWN)	10-14-18 at Dallas
12.	Blake Bortles to T.J. Yeldon (37 yds)	10-28-18 vs. Philadelphia
13.	Blake Bortles to Donte Moncrief (80 yds - TOUCHDOWN)	11-11-18 at Indianapolis
14.	Blake Bortles to Leonard Fournette (31 yds)	11-11-18 at Indianapolis
15.	Dede Westbrook run (43 (yds)	11-25-18 at Buffalo
16.	Cody Kesler to Keelan Cole (35 yds)	12-6-18 at Tennessee

### 2017

Baltimore Baltimore Baltimore ittsburgh ittsburgh L.A. Rams
Indianapolis Indianapolis
Indianapolis Indianapolis
Cincinnati Cincinnati
L.A. Chargers
L.A. Chargers
ndianapolis Seattle
Seattle
Houston Houston Houston
Houston San Francisco Pittsburgh

	2016	
1.	Blake Bortles to Marcedes Lewis (37 yds)	9-11-16 vs. Green Bay
2.	Blake Bortles to Allen Hurns (30 yds)	9-11-16 vs. Green Bay
3.	Blake Bortles to Allen Hurns (38 vds)	9-11-16 vs. Green Bay
4. 5.	Blake Bortles to Allen Robinson (35 yds)	9-18-16 at San Diego
5.	Blake Bortles to Allen Hurns (42 yds - TOUCHDOWN)	10-2-16 vs. Indianapolis
6.	Blake Bortles to Arrelious Benn (51 yds - TOUCHDOWN)	10-16-16 at Chicago
7. 8. 9. 10.	Chris Ivory run (42 yds)	10-23-16 vs. Oakland
8.	Blake Bortles to Arrelious Benn (39 yds)	10-23-16 vs. Oakland
9.	Blake Bortles to Margise Lee (38 yds)	10-23-16 vs. Oakland
10.	Blake Bortles to Allen Hurns (31 yds)	10-27-16 at Tennessee
11.	Blake Bortles to Margise Lee (51 yds)	11-6-16 at Kansas City
12.	Chris Ivory run (42 yds)	11-6-16 at Kansas City
13.	Blake Bortles to Margise Lee (39 yds)	12-11-16 vs. Minnesota
14.	Blake Bortles to Marqise Lee (34 yds)	12-11-16 vs. Minnesota
15.	Blake Bortles to Allen Robinson (37 yds)	12-24-16 vs. Tennessee
16.	Blake Bortles to Chris Ivory (37 yds)	12-24-16 vs. Tennessee
17.	Corey Grant run (57 yds)	1-1-17 at Indianapolis
18.	Blake Bortles to Allen Robinson (42 yds)	1-1-17 at Indianapolis

	2015	
1.	Blake Bortles to Allen Robinson (36 yds)	9-20-15 vs. Miami
2.	Blake Bortles to Allen Robinson (52 yds - TOUCHDOWN)	9-20-15 vs. Miami
3.	Blake Bortles to Allen Robinson (46 yds)	9-20-15 vs. Miami
4.	Blake Bortles to Allen Robinson (37 yds)	9-27-15 at New England
5.	Blake Bortles to Allen Hurns (59 yds - TOUCHDOWN)	9-27-15 at New England
6.	Blake Bortles to Allen Robinson (48 yds)	10-4-15 at Indianapolis
7.	T.J. Yeldon run (36 yds)	10-4-15 at Indianapolis
8.	Blake Bortles to Allen Hurns (59 yds)	10-11-15 at Tampa Bay
9.	Blake Bortles to Allen Hurns (31 yds)	10-25-15 vs. Buffalo
10.	T.J. Yeldon run (45 yds)	11-8-15 at New York Jets
11.	Blake Bortles to Allen Robinson (44 yds)	11-8-15 at New York Jets
12.	Blake Bortles to Allen Robinson (33 yds)	11-8-15 at New York Jets

14.     Blake Bortles to Bryan Walters (31 yds)     11       15.     Blake Bortles to Allen Robinson (38 yds)     11       16.     Blake Bortles to Julius Thomas (34 yds)     11       17.     Blake Bortles to Allen Robinson (31 yds)     12       18.     Blake Bortles to Allen Robinson (44 yds)     12       19.     Blake Bortles to T.J. Yeldon (67 yds)     12       20.     Blake Bortles to T.J. Yeldon (67 yds)     12       21.     Blake Bortles to Allen Hurns (80 yds - TOUCHDOWN)     12       22.     Denard Robinson run (31 yds)     12       23.     Blake Bortles to Marqise Lee (30 yds)     12       24.     Blake Bortles to Allen Robinson (37 yds)     12       25.     Blake Bortles to Allen Robinson (90 yds - TOUCHDOWN)     12       26.     Blake Bortles to Allen Robinson (37 yds)     1-       26.     Blake Bortles to Allen Robinson (37 yds)     1-	-8-15 at New York Jets -19-15 vs. Tennessee -19-15 vs. Tennessee -29-15 vs. San Diego -6-15 at Tennessee
	2-6-15 at Tennessee 2-6-15 at Tennessee 1-13-15 vs. Indianapolis 1-13-15 vs. Indianapolis 1-13-15 vs. Indianapolis 2-0-15 vs. Atlanta 2-27-15 at New Orleans 2-27-15 at New Orleans 3-16 at Houston
2. Chad Henne to Allen Hurns (46 yds) 3. Chad Henne to Marcedes Lewis (63 yds - TOUCHDOWN) 4. Chad Henne to Marcedes Lewis (63 yds - TOUCHDOWN) 5. Blake Bortles to Allen Hurns (63 yds) 7. Blake Bortles to Allen Hurns (44 yds) 7. Blake Bortles to Clay Harbor (30 yds) 8. Blake Bortles to Clay Harbor (59 yds) 9. Blake Bortles to Clay Harbor (59 yds) 9. Blake Bortles to Clay Harbor (30 yds) 10. Denard Robinson run (41 yds) 11. Blake Bortles to Allen Robinson (31 yds - TOUCHDOWN) 12. Blake Bortles to Allen Robinson (48 yds - TOUCHDOWN) 13. Denard Robinson run (37 yds) 14. Blake Bortles to Allen Hurns (40 yds - TOUCHDOWN) 15. Denard Robinson run (37 yds) 16. Blake Bortles to Cecil Shorts III (53 yds) 17. Blake Bortles to Cecil Shorts III (22 yds) 18. Blake Bortles to Allen Robinson (31 yds) 19. Blake Bortles to Marqise Lee (37 yds) 11. Blake Bortles to Marqise Lee (37 yds) 12. Blake Bortles to Marqise Lee (30 yds) 11. Blake Bortles to Marqise Lee (30 yds) 12. Blake Bortles to Marqise Lee (31 yds) 12. Blake Bortles to Marqise Lee (31 yds) 12. Blake Bortles to Marqise Lee (30 yds) 12. Blake Bortles to Marqise Lee (31 yds) 12. Blake Bortles to Marqise Lee (30 yds) 13. Blake Bortles to Marqise Lee (30 yds) 14. Blake Bortles to Marqise Lee (30 yds) 15. Blake Bortles to Marqise Lee (30 yds) 16. Blake Bortles to Marqise Lee (30 yds) 17. Blake Bortles to Marqise Lee (30 yds) 18. Blake Bortles to Marqise Lee (30 yds) 19. Blake Bortles to Marqise Lee (30 yds)	7-14 at Philadelphia 7-14 at Philadelphia 7-14 at Philadelphia 14-14 at Washington 14-14 at Washington 14-14 at Washington 12-14 at San Diego 28-14 at San Diego 12-14 at Tennessee 1-19-14 vs. Cleveland 1-26-14 vs. Miami 1-26-14 vs. Miami 1-26-14 vs. Miami 1-26-14 vs. Miami 1-21-14 at Cincinnati 1-9-14 vs. Dallas 1-9-14 vs. Dallas 1-9-14 vs. Dallas 1-9-14 vs. New York Giants 1-14-14 at Baltimore 1-14-14 vs. Houston 1-14-14 vs. Houston 1-14-14 vs. Houston 1-14-14 vs. Tennessee 1-18-14 vs. Tennessee 1-18-14 vs. Tennessee

	2013	
1.	Chad Henne to Ace Sanders (30 yds)	9-15-13 at Oakland
2. 3.	Chad Henne to Cecil Shorts III (59 yds)	9-22-13 at Seattle
3.	Blaine Gabbert to Clay Harbor (31 yds)	9-29-13 vs. Indianapolis
4.	Blaine Gabbert to J. Blackmon (67 yds - TOUCHDOWN)	10-6-13 at St. Louis
4. 5.	Chad Henne to J. Blackmon (39 yds)	10-6-13 at St. Louis
6. 7. 8. 9. 10.	Chad Henne to Mike Brown (43 yds)	10-20-13 vs. San Diego
7.	Chad Henne to Mike Brown (32 yds)	10-20-13 vs. San Diego
8.	Chad Henne to Mike Brown (31 yds)	10-20-13 vs. San Diego
9.	Maurice Jones-Drew run (30 yds)	10-27-13 vs. San Francisco
10.	Chad Henne to Danny Noble (62 yds - TOUCHDOWN)	11-17-13 vs. Arizona
11.	Chad Henne to Ace Sanders (51 yds)	11-24-13 at Houston
12.	Maurice Jones-Drew run (44 yds)	11-24-13 at Houston
13.	Maurice Jones-Drew run (48 yds)	12-5-13 vs. Houston
14. 15.	Chad Henne to M. Lewis (41 yds)	12-5-13 vs. Houston
15.	Jordan Todman run (33 yds)	12-15-13 vs. Buffalo
16.	Chad Henne to Jordan Todman (30 yds)	12-15-13 vs. Buffalo
17.	Chad Henne to M. Lewis (30 yds)	12-22-13 vs. Tennessee
18.	Chad Henne to M. Lewis (36 vds)	12-29-13 at Indianapolis

	2012	
1.	Blaine Gabbert to Cecil Shorts III (39 yds - TOUCHDOWN)	9-9-12 at Minnesota
2.	Blaine Gabbert to Laurent Robinson (32 yds)	9-16-12 vs. Houston
3.	Maurice Jones-Drew run (59 yds - TOUCHDOWN)	9-23-12 at Indianapolis
4.	Blaine Gabbert to Cecil Shorts III (80 yds - TOUCHDOWN)	9-23-12 at Indianapolis
5.	Blaine Gabbert to Cecil Shorts III (34 yds)	10-7-12 vs. Chicago
6.	Blaine Gabbert to Cecil Shorts III (42 yds - TOUCHDOWN)	10-21-12 at Oakland
7.	Blaine Gabbert to Justin Blackmon (36 yds)	10-28-12 at Green Bay
8.	Blaine Gabbert to Cecil Shorts III (35 yds)	10-28-12 at Green Bay
9.	Blaine Gabbert to Cecil Shorts III (52 yds)	11-8-12 vs. Indianapolis
10.	Chad Henne to Justin Blackmon (63 yds)	11-18-12 at Houston
11.	Chad Henne to Cecil Shorts III (67 yds - TOUCHDOWN)	11-18-12 at Houston
12.	Chad Henne to Justin Blackmon (39 yds)	11-18-12 at Houston
13.	Chad Henne to Justin Blackmon (81 yds - TOUCHDOWN)	11-18-12 at Houston
14.	Chad Henne to Cecil Shorts III (59 yds - TOUCHDOWN)	11-25-12 vs. Tennessee
15.	Montell Owens run (32 yds - TOUCHDOWN)	12-9-12 vs. New York Jets
16.	Chad Henne to Justin Blackmon (38 yds)	12-16-12 at Miami
17.	Chad Henne to Cecil Shorts III (30 yds)	12-16-12 at Miami
18.	Chad Henne to Jordan Shipley (36 yds)	12-23-12 vs. New England
19.	Chad Henne to Montell Owens (53 yds)	12-23-12 vs. New England
20.	Chad Henne to Justin Blackmon (30 yds - TOUCHDOWN)	12-30-12 at Tennessee

	2011	
1.	Maurice Jones-Drew run (39 yds)	9-25-11 at Carolina
2.	Blaine Gabbert to Mike Thomas (36 yds - TOUCHDOWN)	9-25-11 at Carolina
3.	Blaine Gabbert to Mike Thomas (47 yds)	10-2-11 vs. New Orleans
4.	Maurice Jones-Drew run (41 yds)	10-2-11 vs. New Orleans
5.	Blaine Gabbert to Jason Hill (74 yds - TOUCHDOWN)	10-9-11 vs. Cincinnati
6.	Blaine Gabbert to Maurice Jones-Drew (31 yds)	11-27-11 vs. Houston
7.	Blaine Gabbert to Maurice Jones-Drew (48 yds)	12-5-11 vs. San Diego
7. 8. 9.	Blaine Gabbert to Marcedes Lewis (62 yds)	12-11-11 vs. Tampa Bay
	Maurice Jones-Drew run (43 yds)	12-15-11 at Atlanta
10.	Maurice Jones-Drew run (56 yds)	1-1-12 vs. Indianapolis

### **Bold indicates Playoffs**





# WEEK 1 VS. KANSAS CITY

JAX Start	<u>Plays</u>	<u>Yards</u>	<u>End</u>	<u>Deep</u>	Result
1. J25	3	6	J31	J31	Punt
2. J25	7	75	EZ	KC35	Touchdown
3. J25	9	56	KC19	KC19*	Field Goal
4. J25	5	70	KC5	KC5*#	Field Goal
5. J25	2	1	J21	J31	End of half
6. J25	9	49	KC26	KC26	Fumble
7. J22	3	-3	J19	J22	Punt
8. J21	7	79	EZ	KC15*	Touchdown
9. J20	1	0	J20	J20	Interception
10. J25	6	75	EZ	KC21	Touchdown

KC Start	<u>Plays</u>	<u>Yards</u>	<u>End</u>	<u>Deep</u>	Result
1.KC25	3	75	EZ	KC32	Touchdown
2. KC21	6	70	J9	J9*	Field Goal
3. KC20	5	80	EZ	J49	Touchdown
4. KC25	7	68	J7	J7*#	Field Goal
5. KC25	10	47	J28	J28	Field Goal
6. KC40	12	60	EZ	J1*#	Touchdown
7. KC33	8	67	EZ	J3*#	Touchdown
8. J46	4	-5	KC49	J44	Punt
9. J12	4	-5	J17	J7*	Field Goal
10. J47	5	30	J16	J16*	End of Game

# WEEK 2 AT HOUSTON

JAX Start	<u>Plays</u>	<u>Yards</u>	<u>End</u>	<u>Deep</u>	Result
1. J25	5	9	J34	J37	Punt
2. J26	3	5	J31	J31	Punt
3. J15	6	29	J44	J44	Punt
4. J15	3	4	J19	J19	Punt
5. J31	10	47	H22	H22	Field Goal
6. J25	5	16	J41	J41	Punt
7. J36	4	16	H48	H41	Punt
8. J30	1	-19	J20	J30	Fumble
9. J25	9	61	H14	H14*	Field Goal
10. J32	14	68	EZ	H4*	Touchdown

HOU Start	<u>Plays</u>	<u>Yards</u>	<u>End</u>	<u>Deep</u>	Result
1. H17	3	9	H26	H26	Punt
2. H8	15	71	J21	J21	Field Goal
3. H8	4	23	H31	H39	Punt
4. H33	3	-8	H25	H33	Punt
5. H25	11	71	J4	J4*#	Field Goal
6. H25	5	15	H40	H40	Punt
7. H12	5	15	H27	H27	Punt
8. H1	9	30	H31	H31	Punt
9. J11	4	11	EZ	J2*	Touchdown
10. H25	5	2	H27	H36	Punt
11. H48	1	-1	J48	J48	End of Game

# WEEK 3 VS. TENNESSEE

JAX Start	<u>Plays</u>	<u>Yards</u>	<u>End</u>	<u>Deep</u>	Result
1. J25	3	9	J34	J34	Punt
2. T7	1	7	EZ	T7*#	Touchdown
3. J38	6	62	EZ	T22	Touchdown
4. J15	3	0	J15	J15	Punt
5. J15	5	32	J47	J47	Punt
6. J20	3	4	J24	J24	Punt
7. J5	3	6	J11	J11	Punt
8. J10	4	13	J24	J24	End of Half
9. J20	7	58	T22	T22	Field Goal
10. J20	3	3	J23	J23	Punt
11. J25	9	45	T30	T30	Field Goal
12. J22	5	74	T4	T4*#	Failed 4th Down

TEN Start	<u>Plays</u>	<u>Yards</u>	<u>End</u>	<u>Deep</u>	Result
1. T25	5	4	T29	T35	Punt
2. T26	5	28	J46	J46	Punt
3. T44	5	10	J46	J46	Punt
4. T33	3	4	T37	T37	Punt
5. T21	10	22	T43	T43	Punt
6. J44	3	-10	T46	J44	Punt
7. T25	9	55	J11	J11*	Failed 4th Down
8. T25	11	28	J47	J39	Punt
9. T34	7	66	EZ	J1*#	Touchdown
10. T25	5	-7	T18	T40	Punt
11. T4	12	81	J37	J37	End of Game

<u>Underlined</u> = last drive of half

\*=Inside the 20

#=Goal-to-go





# WEEK 4 AT DENVER

JAX Start	<u>Plays</u>	<u>Yards</u>	<u>End</u>	<u>Deep</u>	Result
1. J1	3	3	J4	J7	Punt
2. J25	10	68	D7	D7*	Field Goal
3. J31	3	-7	J24	J31	Punt
4. J25	4	12	J37	J37	Punt
5. J45	3	-7	J38	50	Punt
6. J25	3	3	J28	J28	Punt
7. D43	7	21	D22	D18*	Field Goal
8. J25	16	75	EZ	D7*	Touchdown
9. J7	3	93	EZ	D18*	Touchdown
10. J16	7	9	J25	J42	Punt
11. J6	13	78	D16	D16*	Field Goal
12. J25	8	60	D15	D15*	Field Goal

DEN Start	<u>Plays</u>	<u>Yards</u>	<u>End</u>	<u>Deep</u>	Result
1. D22	7	39	J39	J39	Punt
2. D47	2	53	EZ	J25	Touchdown
3. D26	3	-1	D25	D30	Punt
4. D31	6	69	EZ	J7*#	Touchdown
5. D7	3	2	D9	D9	Punt
6. D36	11	49	J15	J11*	Field Goal
7. D24	6	43	J33	J33	Interception
8. D25	1	-1	D25	D25	End of Half
9. D20	3	6	D26	D26	Punt
10. D25	3	17	D42	D42	Punt
11. D36	4	22	J42	J42	Punt
12. D25	6	75	EZ	J8*#	Touchdown

# WEEK 5 AT CAROLINA

JAX Start	<u>Plays</u>	<u>Yards</u>	<u>End</u>	<u>Deep</u>	Result
1. J25	4	75	EZ	C37	Touchdown
2. J25	3	1	J26	J31	Punt
3. J20	1	0	J20	J20	Fumble
4. J25	8	31	C34	C34	Fumble (ret TD)
5. J25	5	16	J41	J41	Punt
6. J17	6	83	EZ	C11*	Touchdown
7. J46	8	37	C17	C17*	Field Goal
8. J14	1	-1	J14	J14	End of Half
9. J25	3	7	J32	J32	Punt
10. J25	6	75	EZ	C1*#	Touchdown
11. J36	5	15	C49	C49	Punt
12. J7	11	73	C20	C20	Field Goal
13. J25	7	30	C39	C39	Fumble
14. J5	11	71	C24	C24	End of Game

CAR Start	Plays	<u>Yards</u>	<u>End</u>	<u>Deep</u>	Result
1. C22	8	78	EZ	J5*#	Touchdown
2. C25	5	11	C36	C36	Punt
3. C14	3	8	C22	C22	Punt
4. J24	3	24	EZ	J18*	Touchdown
5. C39	3	4	C43	C43	Punt
6. C27	7	35	J38	J24	Missed field goal (tipped)
7. C25	3	1	C26	C26	Punt
8. C16	1	84	EZ	C16	Touchdown
9. C25	8	47	J28	J28	Missed field goal
10. C6	14	87	J5	J5*	Failed 4th down
11. C25	4	75	EZ	C41	Touchdown
12. C45	4	16	J39	J37	Punt



# WEEK 6 VS. NEW ORLEANS

JAX Start	<u>Plays</u>	<u>Yards</u>	<u>End</u>	<u>Deep</u>	Result
1. J9	5	20	J29	J29	Punt
2. J2	3	2	J4	J4	Punt
3. J25	3	5	J30	J30	Punt
4. J15	3	6	J21	J21	Punt
5. J30	13	66	NO4	NO4*#	Field Goal
6. J14	5	6	J21	J29	End of half
7. J25	4	20	J45	J45	Interception
8. J25	10	61	NO14	NO10*	Field Goal
9. J25	8	35	NO40	NO40	Failed 4th Down
10. J11	3	5	J16	J16	Punt

N.O. Start	<u>Plays</u>	<u>Yards</u>	<u>End</u>	<u>Deep</u>	Result
1. NO25	5	24	NO49	NO49	Punt
2. NO30	8	26	J44	J44	Punt
3. J37	7	8	J29	J27	Field Goal
4. NO17	4	33	50	50	Punt
5. NO18	3	6	N024	N024	Punt
6. NO23	6	28	J49	J49	Punt
7. NO40	11	57	J3	J3*#	Field Goal
8. NO25	11	75	EZ	J4*#	Touchdown
9. NO40	3	-2	N038	NO44	Punt
10. NO40	9	51	J8	J7*#	End of Game

# **WEEK 7 AT CINCINNATI**

JAX Start	<u>Plays</u>	<u>Yards</u>	<u>End</u>	<u>Deep</u>	Result
1. J25	9	74	C1	C1*#	Failed 4th down
2. J23	3	-13	J10	J25	Punt
3. J3	3	-2	J1	J7	Punt
4. J1	7	59	C40	C40	Punt
5. J28	11	69	C3	C3*#	Field Goal
6. J9	6	38	J47	J47	Punt
7. J25	9	64	C11	C11*	Field Goal
8. J43	12	38	C19	C15*	Field Goal
9. C48	3	1	C47	C45	Punt
10. J25	5	75	EZ	C2*#	Touchdown
11. J19	6	14	J33	J33	Punt
12.C37	7	29	C8	C8*	Field Goal
13. C44	1	-1	C44	C44	End of Game

CIN Start	<u>Plays</u>	<u>Yards</u>	<u>End</u>	<u>Deep</u>	<u>Result</u>
1. C1	3	6	C7	C10	Punt
2. C47	4	12	J41	J41	Punt
3. J43	3	-7	50	J39	Punt
4. C12	3	2	C14	C14	Punt
5. C25	5	25	50	50	Punt
6. C20	6	80	EZ	J2*#	Touchdown
7. C49	1	0	C49	C49	End of Half
8. C25	5	28	C47	J38	Fumble
9. C25	3	-11	C14	C25	Punt
10. C9	10	72	J19	J19*	Field Goal
11. C25	10	60	J15	J15*	Interception
12. C23	3	5	C28	C28	Interception (ret TD)
13. J41	1	0	J41	J41	Interception
14. C31	9	69	EZ	J1*#	Touchdown



# WEEK 8 VS. NEW YORK JETS

JAX Start	<u>Plays</u>	<u>Yards</u>	<u>End</u>	<u>Deep</u>	Result
1. J23	4	77	EZ	NY6*	Touchdown
2. J21	3	-7	J14	J21	Punt
3. J27	2	73	EZ	J30	Touchdown
4. NY36	3	-1	NY36	NY36	Fumble
5. J 5	17	84	NY11	NY6*#	Field goal
6. J36	10	39	NY25	NY25	Field goal
7. J21	5	7	J28	J31	Punt
8. J30	8	64	NY6	NY6*#	Field goal
9. J25	6	30	NY45	NY45	Punt
10. NY24	8	24	EZ	NY1*#	Touchdown
11. J42	3	-6	J36	J42	Punt
12. NY27	4	-4	NY30	NY27	Failed 4th down

NYJ Start	<u>Plays</u>	<u>Yards</u>	<u>End</u>	<u>Deep</u>	Result
1. NY7	12	93	EZ	J24	Touchdown
2. 50	2	16	J34	J34	Interception
3. NY25	3	-13	NY12	NY25	Punt
4. NY37	3	-2	NY35	NY39	Punt
5. NY25	3	-10	NY15	NY29	Punt
6. NY25	1	-1	NY25	NY25	End of half
7. NY25	6	13	NY38	NY40	Punt
8. NY33	3	-3	NY30	NY36	Punt
9. NY25	9	75	EZ	J3*#	Touchdown
10. NY8	2	1	NY 9	NY23	Interception
11. NY31	4	15	NY46	NY46	Interception
12. NY23	4	4	NY27	NY27	Failed 4th down
13. NY31	1	5	NY31	NY31	End of Game

# WEEK 9 VS. HOUSTON TEXANS

JAX Start	<u>Plays</u>	<u>Yards</u>	<u>End</u>	<u>Deep</u>	Result
1. J19	5	20	J39	J39	Punt
2. J28	5	15	J43	J43	Punt
3. J25	11	63	H12	H12*	Field goal
4. J48	1	17	J48	J48	End of half
5. J25	10	25	H31	H23	Failed 4th down
6. J25	6	13	J38	J38	Punt
7. J25	14	55	H20	H20	Failed 4th down
8. J20	5	31	H49	H49	Interception
9. J20	1	0	J20	J20	Interception
10. J25	2	37	H44	H44	Fumble
11. J 4	7	66	H30	H30	Fumble

<b>HOU Start</b>	<u>Plays</u>	<u>Yards</u>	<u>End</u>	<u>Deep</u>	<u>Result</u>
1. H19	13	47	J34	J34	Field goal
2. H6	6	20	H26	H26	Punt
3. H20	14	80	EZ	J1*#	Touchdown
4. H25	9	35	J40	J40	Missed field goal
5. 50	7	26	J24	J17*	Field goal
6. H21	5	79	EZ	J1*#	Touchdown
7. H20	4	14	H34	H39	Punt
8. H32	3	66	H40	H40	Fumble
9. J3	2	3	EZ	J1*#	Touchdown
10. J40	3	0	J40	J40	Punt

90

12. J10

11



#### **WEEK 11 AT INDIANAPOLIS** Result JAX Start Plays **Yards End** <u>Deep</u> 1. J21 5 J43 J43 Punt 2. J40 5 60 ΕZ 134 Touchdown 3. J25 5 5 J30 J39 Punt 9 4. J25 3 J34 J34 Punt 5. J34 3 3 J37 J37 Punt 6. J23 0 J23 J23 Interception 7. J39 31 148 148 4 End of half 8. J25 10 144 144 Failed 4th down 9. J25 3 5 J30 J30 Punt 1 10. 129 4 128 128 Missed field goal 11. J25 5 J41 J41 16 Punt

ΕZ

120

Touchdown

IND Start	<u>Plays</u>	<u>Yards</u>	<u>End</u>	<u>Deep</u>	<u>Result</u>
1. 17	3	0	I 7	114	Punt
2. 124	11	76	EZ	J13*	Touchdown
3. 130	9	54	J16	J16*	Field goal
4. 120	3	4	124	124	Punt
5. 115	6	8	123	132	Punt
6. 142	4	19	J39	J39	Failed 4th down
7. 123	10	77	EZ	J 1*#	Touchdown
8. 144	5	56	EZ	J 5*#	Touchdown
9. 136	4	64	EZ	J 7*	Touchdown
10. 112	7	37	149	149	Interception
11.  11	2	-2	I10	l11	End of game

					WEEK 12 AT	TENNESS	EE
JAX Start	Plays	<u>Yards</u>	<u>End</u>	<u>Deep</u>	<u>Result</u>	TEN Start	Pla
1. J28	10	31	T41	T23	Punt	1. T11	7
2. J6	3	3	J9	J9	Punt	2. T37	9
3. J15	6	18	J33	J33	Punt	3. T27	7
4. J25	9	44	T31	T26	Field Goal	4. T25	3
5. J21	5	17	J38	J38	Punt	5. T15	1
6. J17	3	4	J21	J21	Punt	6. T36	4
7	0	0			Fumble (K0)	7. T26	1
7. J30	3	8	J38	J38	Punt	8. J7	1
8. J26	12	74	EZ	T1*#	Touchdown	9. T20	3
9. J44	7	56	EZ	T1*#	Touchdown	10. T25	5
10. J12	13	56	T32	T22	Field Goal	11. J40	4
11. J29	9	33	T32	T32	Downs	12. T11	4

TEN Start	<u>Plays</u>	<u>Yards</u>	<u>End</u>	<u>Deep</u>	Result
1. T11	7	48	J41	J41	Punt
2. T37	9	46	J10	J10*	Fumble
3. T27	7	73	EZ	J21	Touchdown
4. T25	3	15	T30	T30	Punt
5. T15	1	-1	T15	T15	End of Half
6. T36	4	64	EZ	J1*#	Touchdown
7. T26	1	74	EZ	T26	Touchdown
8. J7	1	7	EZ	J7*#	Touchdown
9. T20	3	80	EZ	T35	Touchdown
10. T25	5	31	J46	J46	Fumble
11. J40	4	40	EZ	J3*	Touchdown
12. T11	4	7	T18	T18	Punt
13. T38	3	-3	T36	T38	End of Game



# WEEK 13 VS. TAMPA BAY

JAX Start	<u>Plays</u>	<u>Yards</u>	<u>End</u>	<u>Deep</u>	Result
1. J20	5	48	TB32	TB32	Interception
2. J25	2	-11	J25	J25	Fumble (retTD)
3. J25	11	58	TB11	TB11*	Fumble
4. J25	3	-1	J24	J25	Punt
5. J11	3	-3	J 8	J11	Punt
6. J25	3	0	J25	J25	Punt
7. J25	3	1	J26	J26	Punt
8. J39	7	26	TB35	TB30	Field goal
9. J46	4	54	EZ	TB3*#	Touchdown
10. TB37	13	35	TB2	TB1*#	Interception
11. J30	4	-6	J19	J30	Failed 4th down
12. J10	6	-5	J23	J23	Failed 4th down

T.B. Start	Plays	<u>Yards</u>	<u>End</u>	<u>Deep</u>	Result
1. TB25	10	34	J41	J34	Punt
2. TB31	8	69	EZ	J15*	Touchdown
3. TB17	7	83	EZ	J1*#	Touchdown
4. TB32	6	16	TB48	TB48	Punt
5. TB46	7	47	J7	J7*	Field goal
6. TB34	4	12	TB46	TB46	End of half
7. TB40	6	24	J33	J33	Fumble
8. TB25	9	29	J37	J37	Failed 4th down
9. TB25	3	-3	TB22	TB31	Punt
10. TB 3	3	-1	TB2	TB3	Punt
11. J24	4	5	J19	J19*	Field goal
12. J 5	3	0	J5	J5*#	End of game

# WEEK 14 VS. LOS ANGELES CHARGERS

JAX Start	<u>Plays</u>	<u>Yards</u>	<u>End</u>	<u>Deep</u>	Result
1. J25	14	67	LAC8	LAC8*	Field Goal
2. J25	3	9	J34	J34	Punt
3. J18	6	16	J34	J34	Punt
4. J25	5	17	J42	J48	Punt
5. J25	3	7	J32	J33	Punt
6					End of Half
7. J30	14	70	EZ	LAC12*	Touchdown
8. J19	6	19	J39	J39	Failed 4th down
9. J25	3	0	J25	J25	Punt
10. J12	10	52	LAC36	LAC36	Failed 4th down

LAC Start	<u>Plays</u>	<u>Yards</u>	<u>End</u>	<u>Deep</u>	<u>Result</u>
1. LAC21	3	79	EZ	J1*#	Touchdown
2. LAC14	8	15	LAC29	LAC45	Punt
3. LAC25	10	75	EZ	J1*#	Touchdown
4. LAC20	2	80	EZ	J30	Touchdown
5. LAC21	8	57	J22	J22	Field Goal
6.LAC16	3	84	EZ	LAC16*	Touchdown
7. LAC27	6	73	EZ	J44	Touchdown
8. J38	7	38	EZ	J14*	Touchdown
9. LAC24	3	4	LAC28	LAC28	Punt
10. LAC36	9	39	J24	J23	End of Game



# WEEK 15 AT OAKLAND RAIDERS

JAX Start	<u>Plays</u>	<u>Yards</u>	<u>End</u>	<u>Deep</u>	Result
1. J25	7	65	010	010*	Field Goal
2. J34	3	3	J37	J37	Punt
3. J16	3	-5	J11	J16	Punt
4. J4	3	-2	J2	J4	Punt
5. J25	4	14	J39	J39	Punt
6. J25	3	6	J31	J32	Punt
7. J16	14	59	025	013	Field Goal
8. J21	11	79	EZ	06*	Touchdown
9. J35	7	65	EZ	04*#	Touchdown

OAK Start	<u>Plays</u>	<u>Yards</u>	<u>End</u>	<u>Deep</u>	Result
1. 025	7	75	EZ	J40	Touchdown
2. 025	8	60	J15	J15	Field Goal
3. 015	9	29	044	J40	Punt
4. 044	7	10	J46	J31	Punt
5. 50	9	35	J15	J12*	Field Goal
6. 022	8	69	J9	J9	Field Goal
7. 03	7	48	J49	J49	Punt
8. 025	7	10	035	046	Punt
9. 030	10	43	J27	J27	Missed FG
10. 017	4	43	J40	J40	End of Game

# WEEK 16 AT ATLANTA FALCONS

JAX Start	Plays	<u>Yards</u>	<u>End</u>	<u>Deep</u>	Result
1					Fumble
2. J25	5	17	J42	J42	Punt
3. J32	3	2	J34	J34	Punt
4. J16	11	62	A22	A21	Field Goal
5. J1	6	3	J4	J11	Punt
6. J16	1	-1	J15	J16	End of Half
7. J25	4	18	J43	J47	Punt
8. J2	3	2	J4	J4	Punt
9. J29	9	62	A9	A9*	Field Goal
10. J25	4	75	EZ	A42	Touchdown
11. J33	15	60	A7	A5*#	Failed 4th Down

ATL Start	<u>Plays</u>	<u>Yards</u>	<u>End</u>	<u>Deep</u>	<u>Result</u>
1. A18	6	82	EZ	J17*	Touchdown
2. J25	4	25	EZ	J8*	Touchdown
3. A9	11	67	J24	J19*	Missed FG
4. A20	4	13	A33	A33	Interception
5. A25	8	35	J40	J40	Punt
6. A41	11	54	J5	J5*	Field Goal
7. A22	7	41	J37	J37	Punt
8. A49	2	13	J38	J38	Interception
9. A13	7	87	EZ	J3*#	Touchdown
10. A8	6	19	A27	A29	Punt
11. A7	9	72	J28	J26	End of Game

# WEEK 17 VS. INDIANAPOLIS COLTS

JAX Start	<u>Plays</u>	<u>Yards</u>	<u>End</u>	<u>Deep</u>	Result
1. 144	7	42	12	12*#	Field Goal
2. J25	9	40	135	135	Field Goal
3. J10	7	90	90	114*	Touchdown
4. J25	3	10	J35	J35	Interception
5. J27	7	35	138	138	Field Goal
6. J20	11	60	13	13*#	Touchdown
7. J18	6	16	J34	J40	Punt
8. J11	7	22	J33	J40	Punt
9. 134	6	34	I18	I18*	Touchdown
10. 120	6	7	l12	I10*#	End of Game

IND Start	<u>Plays</u>	<u>Yards</u>	<u>End</u>	<u>Deep</u>	Result
1. I25	11	73	J2	J1*#	Field Goal
2. 121	11	73	J5	J5*	Touchdown
3. 125	4	24	149	149	Punt
4. 145	6	55	<b>J8</b>	J8*#	Touchdown
5.J37	4	5	J32	J32	Field Goal
6. 125	5	8	133	137	Punt
7. 125	4	26	J49	J45	Punt
8. 15	3	3	13	15	Fumble
9. 125	4	9	145	145	Fumble
10. I20	4	0	120	120	Downs





## WEEK 1 VS. KANSAS CITY

Sept. 8, 2019 at TIAA Bank Field

	1		3	4	UI	Final
KANSAS CITY CHIEFS (1-0)	17	6	7	10	-	40
JACKSONVILLE JAGUARS (0-1)	7	6	0	13	-	26

The Jaguars opened their 25th season at home with high hopes, but were dominated in a 40-26 loss to the Kansas City Chiefs. The excitement of the new season faded quickly when QB **Nick Foles** was injured on his first-quarter touchdown pass to WR **DJ Chark Jr.** Foles, making his first start as a Jaguar, ran the team's first 10 plays and completed 5 of 8 passes for 75 yards and capped the second possession with his 35-yard pass to Chark in the endzone. But he was hit hard on the play and suffered a broken left clavicle. In the second-hottest game in team history, 6th-round rookie draft pick QB **Gardner Minshew II** came in hot in relief of Foles by completing his first 13 passes, finishing 22 of 25 for 275 yards and 2 touchdowns. But while the Jacksonville offense was finding its rhythm, Kansas City scored on its first seven possessions including QB **Patrick Mahomes** touchdown passes to WR **Sammy Watkins** of 68, 49 and 3 yards. Even with that offensive output the Chiefs led by just 10 points at 23-13 with 2:30 left in the third quarter. Kansas City added a RB **Damien Williams** touchdown run and Mahomes' third scoring pass to Watkins made it 36-13 in the fourth quarter. Minshew then threw touchdown passes of 15 yards to WR **Dede Westbrook** and 21 yards to WR **Chris Conley** in the final period. Mahomes threw for 313 yards in the first half, and the Chiefs finished the day with 491 yards of offense including 378 passing with Watkins gaining 198 on 9 receptions. Jacksonville managed 428 yards on offense with 347 passing but had two turnovers which the Chiefs converted into 10 points. Minshew's 88% completion rate was a Jaguars team record for QBs making at least 20 attempts. WR **Chris Conley** led Jacksonville with 6 receptions for 97 yards and a touchdown, while Chark had a 69-yard reception and finished with 4 catches for 146 yards and a touchdown. The kickoff temperature of 91 degrees marked the second-hottest game in Jaguars history behind their home opener in Week 2 of 2018.

Team K.C. K.C.	<b>Q</b> 1	<u>Time</u> 13:24 8:57	Scoring Play S.Watkins 68 yd. pass from P.Mahomes (H.Butker kick) H.Butker 28 yd. Field Goal	<u>Drive Info</u> 3-75, 1:36 6-70, 2:47
JAX	i	5:23	D.Chark 35 yd. pass from N.Foles (J.Lambo kick)	7-75, 3:34
K.C.	1	2:36	S.Watkins 49 yd. pass from P.Mahomes (H.Butker kick)	5-80, 2:47
JAX	2	11:36	J.Lambo 37 yd. Field Goal	9-56, 6:00
K.C.	2	7:56	H.Butker 25 yd. Field Goal	7-68, 3:40
JAX	2	4:22	J.Lambo 23 yd. Field Goal	5-70, 3:34
K.C.	2	0:24	H.Butker 46 yd. Field Goal	10-47, 3:58
K.C.	3	2:25	Dam.Williams 1 yd. run (H.Butker kick)	12-60, 6:25
K.C.	4	10:56	S.Watkins 3 yd. pass from P.Mahomes (H.Butker kick)	8-67, 4:19
JAX	4	7:32	D.Westbrook 15 yd. pass from G.Minshew (pass failed)	7-79, 3:24
K.C.	4	3:33	H.Butker 35 yd. Field Goal	4-5, 1:41
JAX	4	1:55	C.Conley 21 yd. pass from G.Minshew (J.Lambo kick)	6-75, 1:38

### Team Statistics

First Downs (Run-Pass-Pen)       24 (9-13-2)       18 (3-13-2)         Total Yards-Plays-Avg.       491-60-8.2       428-50-8.6         Rushing Yards-Attempts-Avg.       113-26.4.3       81-16-5.1         Net Yards Passing (Sacked-Yds)       378 (0-0)       347 (1-3)         Att-Comp-Int       34-25-0       33-27-1         Third Down Conversions (%)       5-10 (50%)       5-10 (50%)         Fourth Down Conversions (%)       0-0 (0%)       0-0 (0%)         Punts-Avg.       1-51.0       2-48.0         Fumbles-Lost       0-0       1-1         Penalties-Yards       5-55       10-71		Chiefs	Jaguars
Rushing Yards-Attempts-Avg.     113-26.4.3     81-16-5.1       Net Yards Passing (Sacked-Yds)     378 (0-0)     37 (1-3)       Att-Comp-Int     34-25-0     33-27-1       Third Down Conversions (%)     5-10 (50%)     5-10 (50%)       Fourth Down Conversions (%)     0-0 (0%)     0-0 (0%)       Punts-Avg.     1-51.0     2-48.0       Fumbles-Lost     0-0     1-1       Penalties-Yards     5-55     10-71	First Downs (Run-Pass-Pen)	24 (9-13-2)	1 <del>8 (3-13-2</del> )
Net Yards Passing (Sacked-Yds)       378 (0-0)       347 (1-3)         Att-Comp-Int       34-25-0       33-27-1         Third Down Conversions (%)       5-10 (50%)       5-10 (50%)         Fourth Down Conversions (%)       0-0 (0%)       0-0 (0%)         Punts-Avg       1-51.0       2-48.0         Fumbles-Lost       0-0       1-1         Penalties-Yards       5-55       10-71	Total Yards-Plays-Avg	491-60-8.2	428-50-8.6
Att-Comp-Int       34-25-0       33-27-1         Third Down Conversions (%)       5-10 (50%)       5-10 (50%)         Fourth Down Conversions (%)       0-0 (0%)       0-0 (0%)         Punts-Avg.       1-51.0       2-48.0         Fumbles-Lost       0-0       1-1         Penalties-Yards       5-55       10-71	Rushing Yards-Attempts-Avg	113-26.4.3	81-16-5.1
Att-Comp-Int       34-25-0       33-27-1         Third Down Conversions (%)       5-10 (50%)       5-10 (50%)         Fourth Down Conversions (%)       0-0 (0%)       0-0 (0%)         Punts-Avg.       1-51.0       2-48.0         Fumbles-Lost       0-0       1-1         Penalties-Yards       5-55       10-71	Net Yards Passing (Sacked-Yds)	378 (0-0)	347 (1-3)
Fourth Down Conversions (%)       0-0 (0%)       0-0 (0%)         Punts-Avg.       1-51.0       2-48.0         Fumbles-Lost       0-0       1-1         Penalties-Yards       5-55       10-71	Att-Comp-Int	34-25-0	33-27-1
Punts-Avg.       1-51.0.       2-48.0         Fumbles-Lost       0-0.       1-1         Penalties-Yards       5-55.       10-71	Third Down Conversions (%)	5-10 (50%)	5-10 (50%)
Fumbles-Lost         0-0         1-1           Penalties-Yards         5-55         10-71	Fourth Down Conversions (%)	0-0 (0%)	0-0 (0%)
Penalties-Yards5-555-71	Punts-Avg.	1-51.0	2-48.0
	Fumbles-Lost	0-0	1-1
	Penalties-Yards	5-55	10-71
Time of Possession	Time of Possession	31:15	28:45

### **Individual Statistics**

Jaguars Rushing: L.Fournette 13-66, R. Armstead 1-7, G. Minshew 1-6, D. Westbrook 1-2 Chiefs Rushing: L. McCoy 10-81, Dam. Williams 13-26 (TD), T.Hill 1-5, P. Mahomes 1-2, M.Moore 1-1

**Jaguars Passing:** G. Minshew 22-25-275 (2 TDs, 1 INT), N. Foles 5-8-75 (1 TD) **Chiefs Passing:** P. Mahomes 25-33-378 (3 TDs)

Jaguars Receiving: D. Chark 4-176 (1 TD), C. Conley 6-97 (1 TD), J. O'shaughnessy 4-32, D. Westbrook 5-30 (1 TD), L. Fournette 4-28, G. Swaim 4-17 Chiefs Receiving: S. Watkins 9-198 (3 TDs), T. Kelce 3-88, Dam. Williams 6-39, T. Hill 2-16, A. Sherman 1-15, L. McCoy 1-12, B. Bell 1-7, D. Thompson 1-3, D. Robinson 1-0

Sacks: Jaguars 0 Sacks: Chiefs 1 (E. Ogbah)

Interceptions: Jaguars 0 Interceptions: Chiefs 1 (F. Clark)

Paid Attendance: 60, 157 Time: 3:04 Temperature: 91 degrees

## **WEEK 2 AT HOUSTON**

Sept. 15, 2019 at NRG Stadium

	1		3	4	UI	rınaı
JACKSONVILLE JAGUARS (0-2)	0	3	0	9	-	12
HOUSTON TEXANS (1-1)	3	3	0	7	-	13

In their first division game of the season and **Gardner Minshew II's** first NFL start the Jaguars battled back from a 13-3 fourth-quarter deficit, scoring on their final two possessions to get within one point with 30 seconds remaining, but their two-point try to win the game was stopped short and they fell to the Houston Texans, 13-12. Despite outgaining the Texans 281 to 263 the Jaguars struggled to move the ball much of the afternoon, getting their first points on a 40-yard K **Josh Lambo** field goal late in the second quarter. Houston answered with a 22-yard Ka'imi Fairbanks field goal on the final play of the first half to take a 6-3 lead after the Jacksonville defense held at its own 4-yard line following a 3rd-and-16 Houston conversion. After a scoreless third quarter, Houston took control on the Jaguars' first play of the fourth quarter when a LB **Whitney Mercilus** sack-forced fumble and DE J.J. Watt fumble recovery – the only turnover of the game – set up the Texans offense at the Jacksonville 11-yard line. Four plays later QB **Deshaun Watson** ran it in on 4th-and-1 from the 2 for a 13-3 lead. Minshew and the Jaguars offense responded on the ensuing possession by driving 61 yards in 9 plays to the Texans' 14, setting up Lambo's 32-yard field goal which made it a one-score game at 13-6. After forcing a Texans punt the Jaguars put together their best drive of the day, taking over at their own 32 with 3:36 left and just one time out. Five runs and 8 passes – including an 18-yard Minshew run on 4th-and-10 – set them up at the Houston 4 from where Minshew threw to WR **DJ Chark Jr.** in the back of the endzone for a touchdown that made the score 13-12. A RB Leonard Fournette run up the middle was stopped short on the 2-point try, and Houston then recovered the Jaguars' onside kick. The Jaguars' 9 penalties on the day wiped out gains of 29, 29 and 9 yards, but they scored on all three possessions on which they crossed midfield.

Team	Q	Time	Scoring Play	Drive Info
HOU	1	1:54	K.Fairbairn 39 yd. Field Goal	15-71, 7:15
JAX	2	3:17	J.Lambo 40 yd. Field Goal	10-47, 5:20
HOU	2		K.Fairbairn 22 yd. Field Goal	11-71, 3:17
HOU	4	11:35	D.Watson 2 yd. run (K.Fairbairn kick)	4-11, 1:24
JAX	4	6:01	J.Lambo 32 yd. Field Goal	9-61, 5:34
JAX	4	0:30	D.Chark 4 yd. pass from G.Minshew (run failed)	14-68, 3:06

#### **Team Statistics**

		Jaguars
First Downs (Run-Pass-Pen)	17 (7-9-1)	1 <del>6 (5-10-1</del> )
Total Yards-Plays-Avg	263-63-4.2	281-58-4.8
Rushing Yards-Attempts-Avg	126-30-4.2	103-21-4.9
Net Yards Passing (Sacked-Yds)	137 (4-22)	178 (4-35)
Att-Comp-Int	29-16-0	23-33-0
Third Down Conversions (%)	6-15 (40%)	3-13 (23%)
Fourth Down Conversions (%)	2-2 (100%)	1-2 (50%)
Punts-Ava.		
Fumbles-Lost	2-0	3-1
Penalties-Yards	7-47	9-70
Time of Possession	29:59	30:01

#### Individual Statistics

Jaguars Rushing: L.Fournette 7-47, G. Minshew 6-56 Texans Rushing: C. Hyde 20-90, D. Johnson 6-31, D. Watson 4-5 (1 TD)

Jaguars Passing: G. Minshew 23-33-213 (1 TD) Texans Passing: D. Watson 16-29-159

Jaguars Receiving: C. Conley 4-73, D. Chark 7-55 (1 TD), L. Fournette 4-40, J. O'Shaughnessy 4-28, G. Swaim 3-14, D. Westbrook 1-3 Texans Receiving: D. Hopkins 5-40, W. Fuller 4-40, K. Stills 2-38, J. Atkins 2-25, D. Fells 1-9, K. Coutee 2-7

**Sacks: Jaguars** 4-22 (R. Harrison 1.0-0, D. Haydon 1.0-8, M. Jack 0.5-4, L. Jacobs 0.5-4)

Sacks: Texans 4-35 (Z. Cunningham 1.0-8, W. Mercilus 2.0-18, C. Omenihu 1.0-9)

Interceptions: Jaguars 0 Interceptions: Texans 0

Paid Attendance: 71, 651 Time: 3:04 Temperature: 89 degrees





## **WEEK 3 VS. TENNESSEE**

Sept. 19, 2019 at TIAA Bank Field

	1	2	3	4	OT	Final
TENNESSEE TITANS (1-2)	0	0	0	7	-	7
JACKSONVILLE JAGUARS (1-2)	14	0	0	3	-	20

In their lone prime-time game of the season the Jaguars scored quickly and forced Tennessee to play catch-up throughout a rainy night before closing out a gutty 20-7 divisional home win. QB Gardner Minshew II, making his first home start, threw two touchdown passes in the first nine minutes and the Sacksonville defense contributed nine sacks – including eight in the second half – to prevent a Titans comeback. The Jaguars' opening-drive punt was muffed by CB Adoree' Jackson – the game's only turnover – at the Tennessee 7, and one play later Minshew lofted a touchdown pass to TE James O'Shaughnessy. Following the first of eight Tennessee punts, the Jaguars scored again on their second possession when Minshew connected with WR Dede Westbrook for 28 yards before finding WR DJ Chark Jr. in the end zone with a 22-yard scoring pass, giving the Jaguars a 14-0 lead just 8:24 into the game. At that point Tennessee had run just five offensive plays and gained 4 yards. The second half opened with Tennessee driving to the Jacksonville 11 before being stopped on a 4th-and-6 on Campbell's 40-yarder making it 17-0 midway through the third quarter. In the fourth period the Titans put together a 66-yard possession, with RB Derrick Henry capping it with a 1-yard touchdown run, to get within 10 at 17-7. But Jacksonville answered with a 9-play drive to set up Lambo's 48-yard field goal for a 20-7 lead with 4:30 remaining and Tennessee was unable to mount a comeback. Minshew, who was not sacked, completed 20 of 30 passes for 204 yards and became the first rookie in franchise history to throw for at least 200 yards in each of the first three games of his career. Campbell led the defensive onslaught with three sacks, with rookie Josh Allen getting his first two including a strip-sack, DE Dawuane Smoot adding two, DL Taven Bryan one and LB Leon Jacobs and DT Marcel Dareus splitting a sack. RB Leonard Fournette was held in check until breaking a 69-yard run on the Jaguars' last possession to finish with 66 rushing yards, and he led the

Team	Q	Time	Scoring Play	Drive Info
JAX	1	13:02	J.O'Shaughnessy 7 yd. pass from G.Minshew (J.Lambo kick)	1-7, 0:05
JAX	1	6:36	D.Chark 22 yd. pass from G.Minshew (J.Lambo kick)	6-62, 3:32
JAX	3	7:54	J.Lambo 40 yd. Field Goal	7-58, 3:33
TEN	4	12:04	D.Henry 1 yd. run (C.Santos kick)	7-66, 2:42
JAX	4	7:34	J.Lambo 48 yd. Field Goal	9-45, 4:30

#### **Team Statistics**

	Titans	Jaguars
First Downs (Run-Pass-Pen)	21 (5-15-1)	12 (2-8-2)
Total Yards-Plays-Avg	340-75-4.5	292-50-5.8
Rushing Yards-Attempts-Avg	91-26-3.5	88-20-4.4
Net Yards Passing (Sacked-Yds)	249 (9-55)	204 (0-0)
Att-Comp-Int	40-23-0	30-20-0
Third Down Conversions (%)	8-17 (47%)	2-11 (18%)
Fourth Down Conversions (%)	0-1 (0̂%)	0-1 (0%)
Punts-Avg.	8-46.5	6-42.0
Fumbles-Lost		
Penalties-Yards	9-101	4-30
Time of Possession		

#### **Individual Statistics**

Jaguars Rushing: L.Fournette 15-66, G. Minshew 4-18, D. Westbrook 1-4 Titans Rushing: D. Henry 17-44 (1 TD), M. Mariota 6-34, D. Lewis 3-13

**Jaguars Passing:** G. Minshew 20-30-204 (2 TDs) **Titans Passing:** M. Mariota 23-40-304

Jaguars Receiving: D. Chark 4-76 (1 TD), D. Westbrook 5-46, C. Conley 2-30, L. Fournette 6-26, J. O'shaughnessy 2-18 (1 TD), G. Swaim 1-8

Titans Receiving: A. Humphries 6-93, T. Sharpe 2-70, De. Walker 7-64, C. Davis 3-44, J. Smith 2-20, D. Lewis 1-7, A. Brown 1-4, D. Henry 1-2

Sacks: Jaguars 9 (C. Campbell 3.0, J. Allen 2.0, D. Smoot 2.0, T. Bryan 1.0, L. Jacobs 0.5, M. Dareus 0.5) Sacks: Titans 0

Interceptions: Jaguars 0 Interceptions: Titans 0

Paid Attendance: 58, 613 Time: 3:01 Temperature: 73 degrees

## **WEEK 4 AT DENVER**

Sept. 29, 2019 at Empower Field at Mile High

	<u>1</u>	2	<u>3</u>	4	<u>01</u>	<u>Final</u>
JACKSONVILLE JAGUARS (2-2)	3	3	14	6	-	26
DENVER BRONCOS (0-4)	7	10	0	7	-	24

K Josh Lambo's 33-yard field goal as time expired gave the Jaguars a thrilling 26-24 come-from-behind win in Denver to even their record at 2-2. With RB Leonard Fournette rushing for a career-high 225 yards and QB Gardner Minshew II escaping a fierce pass rush to complete passes, the Jaguars overcame a 14-point second-quarter deficit by scoring twice in the third quarter. The first half was all Denver as the Broncos built a 17-3 lead with 4:16 remaining in the half on two QB Joe Flacco touchdown passes and a 33-yard field goal. Denver's next possession ended with the game's only turnover, an interception by S Ronnie Harrison which he returned 31 yards to the Denver 43, and Lambo kicked a 40-yard field goal seven plays later for a 17-6 halftime score. Turning to the run game, the Jaguars marched 75 yards in 16 plays and ate up 10:24 to open the third quarter – with 11 Fournette runs including 6 straight – and Minshew II capped the drive with a 7-yard touchdown pass to RB Ryquell Armstead. After forcing a three-and-out Jacksonville took its first lead of the day at 20-17 on its next series when Minshew found TE James O'Shaughnessy in the end zone with an 18-yard pass. That drive, which started at the Jacksonville 7-yard line, began with Fournette's 81-yard run, the second-longest in team history. In the fourth quarter the Jaguars extended their lead to six at 23-17 on Lambo's 34-yard field goal that capped a 13-play, 78-yard sin 6 plays with two 27-yard completions before Flacco threw 8 yards to WR Courtland Sutton for the touchdown and a 24-23 lead with 1:32 left. Facing a relentless pass rush, Minshew turned in his first game-winning drive by completing passes of 32 yards to WR Dede Westbrook and 17 yards to WR Chris Conley to set up Lambo's fourth field goal of the day. Minshew II was sacked five times, including the 99th and 100th sacks of LB Von Miller's career, but he completed 19 of 33 passes for 213 yards, his fourth straight 200-yard performance. The Jaguars, who were 0 of 7 on third downs in the first h

Team	Q	Time	Scoring Play	Drive Info
DEN	1	8:17	N.Fant 25 yd. pass from J.Flacco (B.McManus kick)	2-53, 0:50
JAX	1	3:13	J.Lambo 25 yd. Field Goal	10-68, 5:04
DEN	2	13:39	C.Sutton 7 yd. pass from J.Flacco (B.McManus kick)	6-69, 2:32
DEN	2	4:16	B.McManus 33 yd. Field Goal	11-49, 4:27
JAX	2	0:08	J.Lambo 40 yd. Field Goal	7-21, 0:41
JAX	3	4:36	R.Armstead 7 yd. pass from G.Minshew (J.Lambo kick)	16-75,10:24
JAX	3	1:10	J.O'Shaughnessy 18 yd. pass from G.Minshew (J.Lambo kick)	3-93, 1:47
JAX	4	2:54	J.Lambo 34 yd. Field Goal	13-78, 7:00
DEN	4	1:32	C.Sutton 8 yd. pass from J.Flacco (B.McManus kick)	6-75, 1:22
JAX	4	0:00	J. Lambo 33 yd. Field Goal	8-60, 1:32

### **Team Statistics**

	Jaguars	Broncos
First Downs (Run-Pass-Pen)	2 <del>5 (11-12</del> -2)	19 (2-15-2)
Total Yards-Plays-Avg	455-76-6.0	371-54-6.9
Rushing Yards-Attempts-Avg	269-38-7.1	68-16-4.3
Net Yards Passing (Sacked-Yds)	186 (5-27)	303 (0-0)
Att-Comp-Int	33-19-0	38-22-1
Third Down Conversions (%)	4-14 (29%)	4-11 (36%)
Fourth Down Conversions (%)	1-1 (100%)	0-0 (0%)
Punts-Avg.	6-45.5	6-45.2
Fumbles-Lost	1-0	1-0
Penalties-Yards	12-104	5-48
Time of Possession	39:12	20:48

#### **Individual Statistics**

Jaguars Rushing: L.Fournette 29-225, R. Armstead 8-42, G. Minshew 1-2 Broncos Rushing: P. Lindsay 9-53, R. Freeman, 6-16, J. Flacco 1--1

Jaguars Passing: G. Minshew 19-33-213 (2 TDs) Broncos Passing: J. Flacco 22-38-303 (3 TDs, 1 INT)

Jaguars Receiving: D. Westbrook 5-66, D. Chark 4-44, G. Swaim 3-17, L. Fournette 2-20, K. Cole 1-19, J. O'shaughnessy 1-18 (1 TD), C. Conley 1-17, R. Armstead 1-7 (1 TD), M. Lee 1-5

Broncos Receiving: C. Sutton 6-62 (2 TDs), E. Sanders 5-104, R. Freeman 4-34, D. Hamilton 3-57, N. Fant 2-31 (1 TD), D. Spencer 1-8, P. Linsay 1-7

Sacks: Jaguars 0

Sacks: Broncos 5.0 (V. Miller 2.0, B. Chubb 1.0, D. Walker 1.0, M. Reed 1.0)

Interceptions: Jaguars 1 (R. Harrison) Interceptions: Broncos 0

Paid Attendance: 76, 219 Time: 3:15 Temperature: 87 degrees





### **WEEK 5 AT CAROLINA**

Oct. 6, 2019 at Bank of America Stadium

	<u>1</u>	2	<u>3</u>	4	<u>01</u>	<u>Final</u>
JACKSONVILLE JAGUARS (2-3)	7	10	7	3	-	27
CAROLINA PANTHERS (3-2)	14	7	7	6	-	34

For the second week in a row the Jaguars battled back from a 14-point deficit, but this time they came up short, falling to Carolina 34-27. It was a day for offense as the Jaguars gained 507 yards and the Panthers 445. The fireworks started from the beginning as Carolina marched 78 yards in 8 plays with their opening possession, scoring on RB **Christian McCaffrey's** summersaulting 5-yard run. But the Jaguars responded, taking just four plays to cover 75 yards with QB **Gardner Minshew II's** 37-yard touchdown pass to WR **DJ Chark Jr.** capping the series. The Panthers took a 14-7 lead late in the first quarter on McCaffrey's 18-yard touchdown reception, which was set up by a Minshew fumble that was recovered by Carolina at the Jaguars' 24-yard line. The Jaguars' next possession ended with a fumble as well when Minshew was sacked at the Carolina 41, and DE **Brian Burns** scooped and scored to make it a 14-point game at 21-7 just 1:28 into the second quarter. Despite giving up 14 points off turnovers early, Jacksonville battled back with consecutive scoring drives, first getting points on Minshew II's 11-yard pass to Chark. On the Panthers' ensuing possession a 56-yard field goal try was tipped at the line by **DL Calais Campbell**, and the Jaguars took over at their own 46 to set up K **Josh Lambo's** 35-yard field goal to make it 21-17 with 58 seconds remaining in the first half. McCaffrey, who accounted for 237 yards from scrimmage and 18 points on the day, seemed to break the game open on the Panthers' first play of the third quarter when he went 84 yards untouched to stake a 28-17 lead. But once again the Jaguars responded, with RB **Leonard Fournette** crashing in from the 1 to cap a 75-yard drive that featured back-to-back 31-yard completions from Minshew again the Jaguars responded, with RB **Leonard Fournette** crashing in from the 1 to cap a 75-yard drive that featured back-to-back 31-yard completions from Minshew to Chark. In the fourth quarter Lambo's 38-yard field goal made it a one-point game at 28-27 with 5:52 remaining, but once again the Panthers broke off a long run when RB **Reggie Bonnafon** charged 59 yards to the end zone, and a missed PAT made things interesting with Carolina clinging to a 7-point lead with 3:34 left. Minshew was sacked and lost a third fumble on the Jaguars' next possession, but the Jaguars got the ball back at their own 5 with 1:45 remaining and a chance to tie. They reached the Carolina 24 in 10 plays, but Minshew's final pass was knocked down to end the game on an untimed down.

Team	Q	Time	Scoring Play	Drive Info
CAR	1	9:23	C.McCaffrey 5 yd. run (J.Slye kick)	8-78, 5:37
JAX	1	7:37	D.Chark 37 yd. pass from G.Minshew (J.Lambo kick)	4-75, 1:56
CAR	1	1:35	C.McCaffrey 18 yd. pass from K.Allen (J.Slye kick)	3-24, 1:51
CAR	2	13:32	B.Burns 56 yd. fumble return (J.Slye kick)	
JAX	2	6:07	D.Chark 11 yd. pass from G.Minshew (J.Lambo kick)	6-83, 3:39
JAX	2	0:58	J.Lambo 35 yd. Field Goal	8-37, 1:59
CAR	3	13:49	C.McCaffrey 84 yd. run (J.Slye kick)	1-84, 0:12
JAX	3	10:27	L.Fournette 1 yd. run (J.Lambo kick)	6-75, 3:22
JAX	4	5:52	J.Lambo 38 yd. Field Goal	11-73, 6:01
CAR	4	3:34	R.Bonnafon 59 yd. run (kick failed, wr)	4-75, 2:18

#### Team Statistics

	Jaguars	Panthers
First Downs (Run-Pass-Pen)	2 <del>8 (8-18-</del> 2)	22 (9-10-3)
Total Yards-Plays-Avg	507-77-6.6	445-61-7.3
Rushing Yards-Attempts-Avg	149-31-4.8	285-27-10.6
Net Yards Passing (Sacked-Yds)	358 (2-16)	160 (3-21)
Att-Comp-Int	44-26-0	31-17-0
Third Down Conversions (%)	6-13 (46%)	4-12 (33%)
Fourth Down Conversions (%)	0-0 (0%)	0-1 (0%)
Punts-Avg.	4-48.3	5-47.6
Fumbles-Lost	3-3	1-0
Penalties-Yards	9-84	8-70
Time of Possession	32:24	27:36

#### Individual Statistics

Jaguars Rushing: L.Fournette 23-108 (1 TD), G. Minshew 7-42, R. Armstead 1--1 Panthers Rushing: C. McCaffrey 19-176 (2 TDs), R. Bonnafon 5-80, C. Samuel 2-25,

Jaguars Passing: G. Minshew 26-44-374 (2 TDs) Panthers Passing: K. Allen 17-30-181 (1 TD)

Jaguars Receiving: D. Chark 8-164 (2 TDs), D. Westbrook 7-82, J. O'shaughnessy 3-57, L. Fournette 4-29, C. Conley 1-26, R. Armstead 1-7, M. Lee 1-5, G. Swaim 1-4 Panthers Receiving: D. Moore 6-91, C. McCaffrey 6-61 (1 TD), C. Samuel 3-19, J. Wright 1-6, A. Armstead 1-6. Wright 1-6, A. Arman 1-4

Sacks: Jaguars 3.0 (Y. Ngakoue 2.0, J. Allen 1.0) Sacks: Panthers 5.0 (B. Burns 1.0, M. Addison 1.0)

Interceptions: Jaquars 0 Interceptions: Panthers 0

Paid Attendance: 72, 762 Time: 3:28 Temperature: 72 degrees

### WEEK & VS NEW ORLEANS

			<u> </u>	4	<u> </u>	rillat
NEW ORLEANS SAINTS (5-1)	3	0	3	7	-	13
JACKSONVILLE JAGUARS (2-4)	0	3	3	0	-	6

A strong defensive showing by the Jaguars was not enough to overcome the offense's inability to reach the end zone, resulting in a 13-6 home loss to New Orleans. In the first half the teams combined for nine punts and a total of six points, and the remaining points of the day came on each team's first two possessions of the third quarter. Field position played a significant role in the first score, as the Jaguars were forced to punt from their own end zone on their second score, as the Jaguars were forced to punt from their own end zone on their second series, giving New Orleans possession at the Jacksonville 37 and setting up a K Wil Lutz 47-yard field goal. The Jaguars' longest drive of the day – 66 yards in 13 plays – led to K Josh Lambo's 22-yard second-quarter field goal. The second half began with an interception by CB Marshon Lattimore, setting up an 11-play Saints drive that reached the Jacksonville 3-yard line before ending with another field goal, this time from just 21 yards for a 6-3 lead. On the ensuing possession the Jaguars marched 61 yards in 10 plays to the New Orleans 14 before Lambo's second three-pointer of the day, from 32 yards, tied the game at 6-6. New Orleans responded right away, covering 75 yards with its second-straight 11-play drive, capped by QB Teddy Bridgewater's 4-yard touchdown pass to TE Jared Cook just 3:11 into the fourth quarter. After that the Jaguars got the ball just two more times, with a failed 4th-and-2 at the Saints' 40 and a punt. With 6:09 remaining in the game the Saints played keep-away by running nine plays and advancing to the the game the Saints played keep-away by running nine plays and advancing to the Jacksonville 7 before time expired. The Jaguars managed just 75 rushing yards, with RB **Leonard Fournette** gaining 72 rushing and 46 on 6 receptions. QB **Gardner Minshew II** completed just 14 of 29 passes for 163 yards. In suffering their second straight loss the Jaguars fell to 2-4.

Team	Q	Time	Scoring Play	Drive Info
N.O.	1	2:29	W.Lutz 47 yd. Field Goal	7-8, 2:31
JAX	2	2:41	J.Lambo 22 yd. Field Goal	13-66, 7:04
N.O.	3	8:40	W.Lutz 21 yd. Field Goal	11-57, 4:49
JAX	3	3:11	J.Lambo 32 yd. Field Goal	10-61, 5:29
N.O.	4	11:49	J.Cook 4 yd. pass from T.Bridgewater (W.Lutz kick)	11-75, 6:22

#### **Team Statistics**

	<u>Saints</u>	<u>Jaguars</u>
First Downs (Run-Pass-Pen)	18 (6-12-0)	11 (1-9-1)
Total Yards-Plays-Avg	326-65-5.0	226-55-4.1
Rushing Yards-Attempts-Avg	104-26-4.0	75-24-3.1
Net Yards Passing (Sacked-Yds)	222 (3-18)	151 (2-12)
Att-Comp-Int	36-24-0	29-14-1
Third Down Conversions (%)	5-13 (38%)	4-14 (29%)
Fourth Down Conversions (%)	0-0 (0%)	0-1 (0%)
Punts-Avg.		
Fumbles-Lost	1-0	0-0
Penalties-Yards	3-35	2-15
Time of Possession	33:09	26:51

## **Individual Statistics**

Jaguars Rushing: L.Fournette 20-72, G. Minshew 2-1, M. Lee 1-1, R. Armstead 1-1 Saints Rushing: L. Murray 8-44, A. Kamara 11-31, T. Hill 3-17, T. Ginn 1-12, T. Bridgewater 3-0

Jaguars Passing: G. Minshew 14-29-163 (1 INT) Saints Passing: T. Bridgewater 24-36-240 (1 TD)

Jaguars Receiving: D. Westbrook 3-53, L. Fournette 6-46, D. Chark 3-43, S. DeValve

1-16, G. Swaim 1-5 Saints Receiving: M. Thomas 8-89, J. Cook 3-37, T. Ginn 2-36, A. Kamara 7-35, L. Murray 3-35, J. Hill 1-8

Sacks: Jaguars 3.0 (N. Goode 1.0, J. Allen 1.0, D. Smoot 1.0) Sacks: Saints 2.0 (C. Jordan 2.0)

Interceptions: Jaguars 0 Interceptions: Saints 1 (M. Lattimore)

Paid Attendance: 64, 341 Time: 2:52 Temperature: 81 degrees





### WEEK 7 AT CINCINNATI

Oct. 20, 2019 at Paul Brown Stadium

	<u>1</u>	<u>2</u>	<u>3</u>	4	<u> </u>	<u>Final</u>
JACKSONVILLE JAGUARS (3-4)	Ō	6	3	18	-	27
CINCINNATI BENGALS (0-7)	0	7	3	7	-	17

The Jaguars took advantage of four turnovers in the second half and scored 18 fourth-quarter points to reverse a 10-9 deficit and earn a 27-17 road win in Cincinnati. After their opening drive stalled at the Bengals' 1-yard line, the Jaguars managed three field goals and four punts in a listless first half to trail 7-6. At that point the Jaguars' statistical advantage included time of possession (21:41 to 8:19), first downs (13 to 6), total yards (309 to 110) and rushing yards (130 to -2). The third quarter began with a Bengals fumble forced by CB **D.J. Hayden** and recovered by **S Ronnie Harrison**, setting up a 12-play drive that K **Josh Lambo** capped with a 37-yard field goal for a 9-7 Jaguars lead. Cincinnati regained the lead at 10-9 when K **Randy Bullock** kicked a 38-yard field goal at the end of the quarter, but the final period was dominated by Jacksonville starting with a 5-play, 75-yard drive that ended with a QB **Gardner Minshew II**-to-WR **Keelan Cole** 2-yard touchdown pass to give the Jaguars a 17-10 lead. After that, Jacksonville made three interceptions in a span of five Bengals plays by LB **Myles Jack**, DE **Yannick Ngakoue** and Harrison. Ngakoue's theft came on an attempted screen pass, and he returned the pick 23 yards for a touchdown which put the Jaguars up 24-10 with 4:18 remaining. Harrison's came on the very next Bengals play and set up Lambo's 26-yard field goal, his fourth three-pointer of the day. In all, the Jaguars' four second-half takeaways led to 13 points in the 10-point win. Offensively Jacksonville had eight plays of 20 or more yards, including five Minshew passes of 47, 33, 33, 29 and 29 yards and three 20-yard runs by Minshew, RB Leonard Fournette and WR **DJ Chark Jr.** Fournette finished with day with 131 yards on 29 carries while WR **Dede Westbrook** led the team with 6 receptions for 103 yards as the Jaguars turned in 460 yards of offense including 216 rushing. the Jaguars turned in 460 yards of offense including 216 rushing.

Team	Q	Time	Scoring Play	Drive Info
JAX	2	6:30	J.Lambo 21 yd. Field Goal	11-69, 5:19
CIN	2	1:25	J.Mixon 2 yd. pass from A.Dalton (R.Bullock kick)	6-80, 0:49
JAX	2	0:04	J.Lambo 29 yd. Field Goal	9-64, 1:21
JAX	3	6:52	J.Lambo 37 yd. Field Goal	12-38, 6:28
CIN	3	0:31	R.Bullock 38 yd. Field Goal	10-72, 3:07
JAX	4	12:41	K.Cole 2 yd. pass from G.Minshew II (G.Minshew II-C.Conley pass)	5-75, 2:50
JAX	4	4:18	Y.Ngakoue 23 yd. interception return (J.Lambo kick)	
JAX	4	1:56	J.Lambo 26 yd. Field Goal	7-29, 2:03
CIN	4	0:23	A.Dalton 1 yd. run (R.Bullock kick)	9-69, 1:33

#### Team Statistics

	Jaguars	Bengals
First Downs (Run-Pass-Pen)	2 <del>2 (11-10</del> -1)	21 (3-12-6)
Total Yards-Plays-Avg	460-78-5.9	291-65-4.5
Rushing Yards-Attempts-Avg	216-44-4.9	33-20-1.7
Net Yards Passing (Sacked-Yds)	244 (2-11)	258 (2-18)
Att-Comp-Int	32-15-0	43-22-3
Third Down Conversions (%)	4-16 (25%)	5-12 (42%)
Fourth Down Conversions (%)	1-2 (50%)	0-0 (0%)
Punts-Avg.	6-42.2	6-48.3
Fumbles-Lost	1-0	1-1
Penalties-Yards		
Time of Possession	38:17	21:43

#### **Individual Statistics**

Jaguars Rushing: L.Fournette 29-131, G. Minshew II 9-48, D. Chark Jr. 1-20, D. Westbrook 2-14, R. Armstead 3-3 Bengals Rushing: C. McCaffrey 19-176 (2 TDs), R. Bonnafon 5-80, C. Samuel 2-25, K. Allen 1-4

Jaguars Passing: G. Minshew 15-32-255 (1 TD) Bengals Passing: A. Dalton 22-43-276 (1 TD, 3 INTs)

Jaguars Receiving: D. Westbrook 6-103, C. Conley 3-83, D. Chark Jr. 3-53, L. Fournette 2-14, K. Cole 1-2

Bengals Receiving: A. Erickson 8-137, A. Tate 3-65, T. Boyd 5-55, T. Eifert 2-10, G. Bernard 2-4, D. Sample 1-3, J. Mixon 1-2

Sacks: Jaguars 2.0 (A. Jones 1.0, J. Allen 1.0) Sacks: Bengals 2.0 (G. Atkins)

Interceptions: Jaguars 3 (M. Jack, R. Harrison, Y. Ngakoue) Interceptions: Bengals  $\ 0$ 

Paid Attendance: 42,784 Time: 3:17 Temperature: 70 degrees

# **WEEK 8 VS NEW YORK JETS**

Oct. 27, 2019 at TIAA Bank Field

	1		<u>3</u>	4	<u> </u>	<u>Final</u>
NEW YORK JETS (1-6)	7	0	0	8	-	15
JACKSONVILLE JAGUARS (4-4)	13	6	3	7	-	29

Three interceptions and eight sacks by a rejuvenated Jaguars defense combined with a productive three-touchdown day by QB Gardner Minshew II for a convincing 29-15 home win against the New York Jets, moving the Jaguars to 4-4 at midseason. The game began with both teams scoring a touchdown on their opening drive as Jacksonville built a 15-point lead, but the Jets closed to within 7 points early in the fourth quarter before back-to-back QB Sam Darnold interceptions prevented their comeback. A 66-yard RB Leonard Fournette run on the game's second play set up Minshew's 6-yard scoring pass to WR **Keelan Cole**, but the Jets answered with a 12-play, 93-yard drive to take a 7-6 lead on Darnold's 24-yard pass to WR **Ryan Griffin**. CB **Tre Herndon's** first career interception ended New York's second possession, and two plays later Minshew's 70-yard catch-and-run completion to WR **Chris Conley** gave Jacksonville a 13-7 lead before the Jets were held to three WR Chris Conley gave Jacksonville a 13-7 lead before the Jets were held to three consecutive 3-and-outs for minus 25 yards. K Josh Lambo capped the Jaguars' last two possessions of the first half – 17 plays for 84 yards and 10 plays for 39 yards – with 29- and 43-yard field goals for a 19-7 halftime lead. His third three-pointer of the day, from 24 yards in the third quarter, made it 22-7 before the Jets got to within one score at 22-15 four plays into the fourth period when Darnold hit Griffin for a second touchdown. But the Jacksonville defense took over from there with two interceptions and a fourth-down stop on the next three New York drives while Minshew closed out the scoring with an 8-yard pass to DJ Chark in the front corner of the end zone with 4:13 remaining. Fournette finished with 136 combined yards – 76 rushing and 60 on a game-high seven receptions – while Minshew completed 22 of 34 for 279 yards with 3 touchdowns and Conley had a career-best 103 yards on 4 receptions including the 70-yarder that was a career-long for him and Minshew. Despite missing his first PAT attempt, Lambo extended his consecutive field goals made streak to 23. The Sacksonville defense saw six players contributing on the eight sacks – 2.0 by DE Yannick Ngakoue and DE Josh Allen, 1.5 by DL Calais Campbell, 1.0 each from DE Dawuane Smoot and S Ronnie Harrison, and a half by DT Abry Jones – with Herndon getting the first 2twointerceptions of his career and CB A.J. Bouye making his first of the season. The Jaguars defense held New York to 46 rushing yards.

Team	Q	Time	Scoring Play	Drive Info
JAX	1	12:39	K.Cole 6 yd. pass from G.Minshew II (kick failed, wr)	4-77, 2:21
NYJ	1	4:51	R.Griffin 24 yd. pass from S.Darnold (S.Ficken kick)	12-93, 7:48
JAX	1	1:11	C.Conley 70 yd. pass from G.Minshew II (J.Lambo kick)	2-73, 0:50
JAX	2	2:57	J.Lambo 29 yd. Field Goal	17-84, 8:56
JAX	2	0:11	J.Lambo 43 yd. Field Goal	10-39, 1:32
JAX	3	2:11	J.Lambo 24 yd. Field Goal	8-64, 3:03
NYJ	4	13:07	R.Griffin 3 yd. pass from S.Darnold (S.Darnold-R.Griffin pass)	9-75, 4:04
JAX	4	4:13	D.Chark Jr. 8 yd. pass from G.Minshew II (J.Lambo kick)	8-24, 4:26

#### **Team Statistics**

	Jets	<u>Jaguars</u>
First Downs (Run-Pass-Pen)	15 (2-11-2)	21 (4-13-4)
Total Yards-Plays-Avg	213-53-4.0	389-70-5.6
Rushing Yards-Attempts-Avg		
Net Yards Passing (Sacked-Yds)	167 (8-51)	278 (2-1)
Att-Comp-Int		
Third Down Conversions (%)	2-9 (22%)	8-17 (47%)
Fourth Down Conversions (%)	1-2 (50%)	2-4 (50%)
Punts-Avg.	5-49.2	4-48.3
Fumbles-Lost	1-0	3-1
Penalties-Yards	10-83	9-70
Time of Possession	26:39	33:21

### **Individual Statistics**

Jaguars Rushing: L.Fournette 19-76, G. Minshew 8-28, R. Armstead 6-7. D. Chark

Jets Rushing: L. Bell 9-23, V. Smith, B. Powell 4-11, S. Darnold 1--1

Jaguars Passing: G. Minshew 22-34-279 (3 TD) Jets Passing: S. Darnold 21-30-218 (2 TD, 3 INT)

Jaguars Receiving: C. Conley 4-103 (1 TD), D. Chark 6-79 (1 TD), L. Fournette 7-60, K. Cole 2-12 (1 TD), S. DeValve 1-11, M. Lee 1-8, J. Oliver 1-6

Jets Receiving: R. Griffen 4-65 (2 TD), D. Thomas 5-63, Ro. Anderson 4-43, J. Crowder 3-24, L. Bell 3-12, V. Smith 2-10

**Sacks: Jaguars** 8.0 (A.Jones 0.5, C. Campbell 1.5, J. Allen 2.0, Y. Ngakoue 2.0, D. Smoot 1.0)

Sacks: Jets 2.0 (K. Phillips 0.5, J. Willis 1.0, Q. Williams 0.5)

Interceptions: Jaguars 3 (A.J. Bouye 1.0, T. Herndon 2.0)

Interceptions: Jets 0

Temperature: 79 degrees Paid Attendance: 57.833 Time: 3:15





### WEEK 9 VS. HOUSTON

Nov. 3, 2019 at Wembley Stadium

<u>Final</u> OT 10 **HOUSTON TEXANS (6-3)** JACKSONVILLE JAGUARS (4-5) 0

Making their seventh appearance in London's Wembley Stadium, the Jaguars failed to reach the end zone in a 26-3 loss as the Texans claimed a sweep of the season series between these division rivals. QB **Gardner Minshew II** threw for 309 yards but suffered four turnovers on the Jaguars' final four possessions, a stark contrast to the previous week when Minshew II threw three touchdown passes and the defense dominated. Houston scored on its first possessions of the first and the defense dominated. Houston scored on its first possessions of the first and second quarters to build a 9-3 lead on a 52-yard field goal and a QB **Deshaun Watson** touchdown pass that capped a 14-play, 80-yard drive. Jacksonville's lone points came on K **Josh Lambo's** 30-yard field goal after Houston took a 9-0 lead. After the Jaguars reached the Houston 31 on the opening series of the second half, they failed to get points when the snap was high and Lambo recovered at midfield. The Texans then scored on their first two possessions of the half with a 42-yard field goal and a short run to extend it to 19-3 with 31 seconds left in the third quarter. Jacksonville's five possessions in the fourth quarter ended with a failed fourth down followed by two interceptions and then two lost fumbles. The failed fourth down followed by two interceptions and then two lost fumbles. The fourth-quarter collapse saw Jacksonville commit three turnovers in a span of four plays, and a total of four on their last 11 plays of the game. RB **Carlos Hyde** ran for 160 yards for the Texans while RB Leonard Fournette was held to 40 of the Jaguars' 74 rushing yards. The Jaguars entered their bye week at 4-5 and 1-2 in the division, with consecutive division games coming next.

Team	Q	Time	Scoring Play	Drive Info
HOU	1	8:20	K.Fairbairn 52 yd. Field Goal	13-47, 6:40
HOU	2	5:55	D.Fells 1 yd. pass from D.Watson (kick blocked)	14-80, 8:14
JAX	2	1:48	J.Lambo 30 yd. Field Goal	11-63, 4:07
HOU	3	4:57	K.Fairbairn 42 yd. Field Goal	7-26, 3:59
HOU	3	0:31	D.Johnson 1 yd. run (K.Fairbairn kick)	5-79, 2:19
HOU	4	4:19	D.Hopkins 1 yd. pass from D.Watson (K.Fairbairn kick)	2-3, 0:10

#### **Team Statistics**

	Texans	Jaguars
First Downs (Run-Pass-Pen)	21 (8-11-2)	21 (ŏ-15-0)
Total Yards-Plays-Avg	410-63-6.5	356-66-5.4
Rushing Yards-Attempts-Avg	216-34-6.4	74-15-4.9
Net Yards Passing (Sacked-Yds)	194 (1-7)	282 (4-27)
Att-Comp-Int		
Third Down Conversions (%)		
Fourth Down Conversions (%)		
Punts-Net Avg		
Fumbles-Lost	1-1	3-2
Penalties-Yards	7-60	4-34
Time of Possession	32:33	27:27

#### Individual Statistics

Jaguars Rushing: L.Fournette 11-40, G. Minshew II 4-34 Texans Rushing: C. Hyde 19-160, D. Watson 7-37, D. Johnson 7-13 (1 TD), D. Hopkins 1-6

**Jaguars Passing:** G. Minshew 27-47-309 (2 INTs) **Texans Passing:** D. Watson 22-28-201 (2 TDs)

Jaguars Receiving: K. Cole 5-80, R. Armstead 5-65, S. DeValve 4-41, L. Fournette 5-32, D. Chark Jr. 4-32, C. Conley 2-32, C. Board 1-23, J. Oliver 1-4
Texans Receiving: D. Johnson 5-68, K. Stills 4-52, D. Hopkins 8-48 (1 TD), J. Akins 3-24, D. Carter 1-8, D. Fells 1-1 (1 TD)

Sacks: Jaguars 1.0 (C. Campbell) Sacks: Texans 3.0 (B. Scarlett 2.0, B. Boddy-Calhoun 1.0)

Interceptions: Jaguars 0

Interceptions: Texans 2 (J. Reid, J. Addae)

Paid Attendance: 84.771 Temperature: 53 degrees Time: 2:57

## WEEK 11 AT INDIANAPOLIS

	1	∠	<u> </u>	4	<u> </u>	rillat	
JACKSONVILLE JAGUARS (4-6)	7	0	0	6	-	13	
INDIANAPOLIS COLTS (6-4)	7	3	14	9	-	33	

П

In Week 11, the Jaguars gave up 264 rushing yards, including 100-yard performances by Colts RBs **Marlon Mack** (109) and **Jonathan Williams** (116), and fell to their division rival on the road in Indianapolis, 33-13. The Jaguars struck first as QB **Nick Foles**, making his return from a clavicle injury in Week 1 that sidelined him for nine games, threw a 34-yard TD pass to WR **DJ Chark Jr.** midway through the first quarter. The Colts then countered with an 11-play, 76-yard drive, with Mack scoring on an 13-yard run to the pylon. Indianapolis would go on to score 24 more consecutive points, including a scoring pass and run from Colts QB **Jacoby Brissett**, to push Indianapolis' lead to 24 points (31-7) before Foles led an 11-play, 90-yard scoring drive late in the fourth quarter that culminated in a second TD pass to Chark. The Colts intercepted the ensuing two-point conversion attempt and returned it for a two-point score, finishing the game with a 33-13 advantage. Jaguars K **Josh Lambo**, who entered the game with 24 consecutive made FGs, prised a 46 yard attempt in the fourth guarter which spanned his franchise remissed a 46-yard attempt in the fourth quarter, which snapped his franchise record for consecutive made FGs at 24 – a feat which he's achieved twice during his three seasons with the team. First-round rookie DE Josh Allen posted his eighth sack of the season, which tied DE Yannick Ngakoue's franchise rookie record from 2016. Ngakoue posted the 11th sack-fumble of his career, which increased his career total for sacks to 34.5, moving him into second on the team's all-time sack list, trailing only Tony Brackens (55.0).

Team	Q	Time	Scoring Play	Drive Info
JAX	1	6:53	D.Chark Jr. 34 yd. pass from N.Foles (J.Lambo kick)	5-60, 3:02
IND	1	0:35	M.Mack 13 yd. run (A.Vinatieri kick)	11-76, 6:18
IND	2	8:26	A.Vinatieri 34 yd. Field Goal	9-54, 4:11
IND	3	8:46	M.Johnson 1 yd. pass from J.Brissett (A.Vinatieri kick)	10-77, 6:14
IND	3	0:58	J.Brissett 5 yd. run (A.Vinatieri kick)	5-56, 2:55
IND	4	12:42	N.Hines 7 yd. run (A.Vinatieri kick)	4-64, 2:10
JAX	4	0:59	D.Chark Jr. 20 yd. pass from N.Foles	11-90, 3:29
IND	4	0:59	B.Okereke defensive two point conversion	

#### **Team Statistics**

	Jaguars	Colts
First Downs (Run-Pass-Pen)	1 <del>5 (2-13-</del> 0)	23 (12-9-2)
Total Yards-Plays-Avg	308-58-5.3	389-63-6.2
Rushing Yards-Attempts-Avg	29-9-3.2	264-36-7.3
Net Yards Passing (Sacked-Yds)	279 (2-17)	125 (3-23)
Att-Comp-Int		
Third Down Conversions (%)	6-14 (43%)	4-11 (36%)
Fourth Down Conversions (%)	0-1 (0%)	1-2 (50%)
Punts-Net Avg	6-45.2	3-43.0
Fumbles-Lost	0-0	2-1
Penalties-Yards	8-81	3-20
Time of Possession	26:08	33:52

#### Individual Statistics

**Jaguars Rushing:** L.Fournette 8-23, R. Armstead 1-6 **Colts Rushing:** J. Williams 13-116, M. Mack 14-109 (1 TD), C. Rogers 1-18, J. Brissett 2-12 (1 TD), N. Hines 3-11, (1 TD), Q. Nelson 1-0, B. Hoyer 2--2

Jaguars Passing: N. Foles 33-47-296 (2 TDs, 1 INT) Colts Passing: J. Brissett (15-24-148 (1 TD, 1 INT)

**Jaguars Receiving:** D. Chark Jr. 8-104 (2 TDs), C. Conley 6-58, K. Cole 4-41, L. Fournette 7-34, D. Westbrook 4-32, R. Armstead 2-13, B. Koyack 1-9, J. Oliver 1-5 **Colts Receiving:** M. Johnson 4-38 (1 TD), J. Williams 1-31, E. Ebron 4-27, N. Hines 3-24, Z. Pascal 2-17, C. Rogers 1-11

Sacks: Jaguars 3.0 (D. Hayden 1.0, Y. Ngakoue 1.0, J. Allen 1.0)

Sacks: Colts 2.0 (K. Moore II 1.0, J. Houston 1.0)

Interceptions: Jaguars 1 (J. Wilson) Interceptions: Colts 1 (R. Ya-Sin)

Paid Attendance: 61, 986 Time: 3:00 Temperature: 43 degrees





Einal

## WEEK 12 AT TENNESSEE

Nov. 24, 2019 at Nissan Stadium

	<u>1</u>	2	3	4	<u>0T</u>	<u>Final</u>
JACKSONVILLE JAGUARS (4-7)	0	3	8	9	-	20
TENNESSEE TITANS (6-5)	0	7	28	7	-	42

The Jaguars dropped their third consecutive divisional matchup in disappointing fashion as they fell, 42-20, to the Titans at Nissan Stadium in Nashville, Tenn. After receiving the opening kickoff, the Jaguars put together a 10-play drive, but moved out of FG range due to a holding penalty on C **Brandon Linder** and a sack on third-and-15. After stalled drives led to punts for both teams, the Titans marched down into Jaguars territory before DE **Yannick Ngakoue** registered a strip-sack on the first play of the second quarter, which he recovered to give the Jaguars the ball at their own 15-yard line. On the fourth play of the ensuing drive, RB **Leonard Fournette** broke away for a 34-yard run into the Titans' half before the play was called back due to a Linder hold. The Jaguars ended up punting, and on the following possession, the Titans broke the deadlock with a 21-yard scrambling TD from QB **Ryan Tannehill**. The Jaguars struck back with a nine-play, 44-yard drive, which culminated in a 49-yard FG from K **Josh Lambo**. Neither team could score inside the two-minute warning, and the Jaguars went into the half trailing 7-3. In the third quarter, disaster struck for the Jaguars. Tannehill threw a TD pass on the opening drive of the third quarter to eligible lineman, **Dennis Kelly**, to extend Tennessee's lead to 11 (14-3). After a three-and-out by the Jaguars, the Titans received the ball at the 26-yard line, and on the first play of the drive, RB **Derrick Henry**, a native of Yulee, Fla., broke away for a 74-yard TD run to extend the lead to 18 (21-3). The Jaguars fumbled the following kickoff, which was recovered by Tennessee at the 7-yard line. Henry scored on a 7-yard TD on the following play to increased the lead to 25 (28-3). The Jaguars went three-and-out again and the Titans struck scored for the fourth time of the third quarter on a 65-yard TD pass to WR **A.J. Brown**. The 28 points allowed were the most-ever in the third quarter in franchise history. Fournetts then scored two TDs and held go not formed the in franchise history. Fournette then scored two TDs, and he'd go on to finish the game with 159 scrimmage yards, including 97 rushing yards. Tannehill went on to score his second rushing TD of the evening with 9:47 remaining in the fourth quarter and a 50-yard FG from Lambo with less than five minutes remaining led to the final score of 42-20. The Titans rushed for 219 yards, including 159 from Henry, and the loss marked the third consecutive game in which Jacksonville allowed at least 200 rushing yards.

Team	Q	Time	Scoring Play	Drive Info
TEN	2	6:29	R. Tannehill 21 yd. run (R. Succop kick)	7-73, 4:09
JAX	2	1:50	J. Lambo 49 yd. Field Goal	9-44, 4:39
TEN	3	13:13	D. Kelly 1 yd. pass from R. Tannehill (R. Succop kick)	4-64, 1:47
TEN	3	10:40	D. Henry 74 yd. run (R. Succop kick)	1-74, 0:11
TEN	3	10:24	D. Henry 7 yd. run (R. Succop kick)	1-7, 0:06
TEN	3	6:57	A. Brown 65 yd. pass from R. Tannehill (R. Succop kick)	3-80, 1:26
JAX	3	2:23	L. Fournette 1 yd. run (N. Foles - D. Chark Jr. pass)	12-74, 4:34
JAX	4	11:50	L. Fournette 1 yd. run (pass failed)	7-56, 2:57
TEN	4	9:47	R. Tannehill 3 yd. run (R. Succop kick)	4-40, 2:03
JAX	4	4:48	J. Lambo 50 yd. Field Goal	13-56, 4:59

#### Team Statistics

	Jaguars	Titans
First Downs (Run-Pass-Pen)	2 <del>3 (8-12-</del> 3)	21 (8-11-2)
Total Yards-Plays-Avg	369-78-4.7	471-52-9.1
Rushing Yards-Attempts-Avg		
Net Yards Passing (Sacked-Yds)	252 (3-20)	252 (1-7)
Att-Comp-Int	48-32-0	18-14-0
Third Down Conversions (%)		
Fourth Down Conversions (%)	1-2 (50%)	0-0 (0%)
Punts-Net Avg	6-48.0	3-44.0
Fumbles-Lost	1-1	2-2
Penalties-Yards	11-104	6-54
Time of Possession	36:56	23:04

#### **Individual Statistics**

Jaguars Rushing: L.Fournette 24-97 (2 TD), N. Foles 3-20 Titans Rushing: D. Henry 19-159 (2 TD), R. Tannehill 7-40 (2 TD), D. Lewis 5-21, J. Smith 1-4, K. Raymond 1 -5

Jaguars Passing: N. Foles 32-48-272 Titans Passing: R. Tannehill 14-18-259 (2 TD)

Jaguars Receiving: L. Fournette 9-62, D. Westbrook 8-69, D. Chark Jr. 5-38, C. Conley 4-49, N. O'Leary 4-36, K. Cole 2-18 **Titans Receiving**: A. Brown 4-135 (TD), A. Humphries 3-20, C. Davis 2-29, D. Lewis 1-24, M. Pruitt 1-20, D. Henry 1-16, K. Raymond 1-14, D. Kelly 1-1

Sacks: Jaguars 1.0 (Y. Ngakoue)

Sacks: Titans 3.0 (R. Evans 1.0, H. Landry 1.0, K. Vaccaro 1.0)

Interceptions: Jaquars 0 Interceptions: Titans 0

Paid Attendance: 60,926 Time: 3:01 Temperature: 52 degrees

# WEEK 13 VS. TAMPA BAY

	1		<u> </u>	4	UI	rillat
TAMPA BAY BUCCANEERS (5-7)	15	10	0	3	-	28
JACKSONVILLE JAGUARS (4-8)	0	0	3	8	-	11

In their first game in Jacksonville since October, the Jaguars suffered a 25-11 loss to the Tampa Bay Buccaneers to fall to 4-8 on the season. The Jaguars had six possessions in the first half, which resulted in an interception, two lost fumbles and three three-and-outs. The Buccaneers' first three scores were due to turnovers, starting with the Jaguars' second drive on which QB **Nick Foles** was picked off by LB **Devin White** to set up RB **Peyton Barber's** 15-yard touchdown run. Two plays later Foles was sacked by LB **Shaquil Barrett** and his fumble was recovered by White and returned 14 yards for a touchdown, and the twowas recovered by white and returned 14 yards for a touchdown, and the two-point conversion made it 15-0. Eleven plays later Foles lost the ball on another sack-fumble by DE **Carl Nassib**, and the ensuing 7-play drive resulted in a second running touchdown by Barber from 1 yard out for a 22-0 lead. Tampa Bay extended the lead to 25-0 by halftime, at which time Jacksonville had five first downs, 105 total yards of offense, and had yielded three sacks. Foles' third straight start lasted two quarters as he completed 7 of 14 passes for 93 yards with the black they have better the black they have been played by the same part of the players with the same part of the players with the same players. with an interception and two lost fumbles. After halftime the Jaguars switched to QB Gardner Minshew II and, following a three-and-out, he sparked the offense with back-to-back scoring drives: a 53-yard K **Josh Lambo** field goal and a 3-yard Minshew-to-WR **Dede Westbrook** touchdown pass to make it a two-score game. But the Jaguars' last two possessions ended on failed fourth down attempts and they finished the game with 16 penalties for 125 yards. The Jaguars gained just 49 rushing yards as RB **Leonard Fournette** turned in a game-high nine receptions for 53 yards along with 38 yards on 14 rushing attempts.

Team	Q	Time	Scoring Play	Drive Info
T.B.	1	2:49	P. Barber 15 yd. run (M. Gay kick)	8-69, 3:40
T.B.	1	2:39	D. White 13 yd. fumble return (P. Barber run)	
T.B.	2	7:58	P. Barber 1 yd. run (M. Gay kick)	7-83, 3:22
T.B.	2	0:57	M. Gay 25 yd. Field Goal	7-47, 1:29
JAX	3	5:46	J. Lambo 53 yd. Field Goal	7-26, 3:29
JAX	3	13:57	D. Westbrook 3 yd. pass from G. Minshew II	4-54, 1:28
			(G. Minshew II - D. Westbrook pass)	
T.B.	4	2:19	M. Gay 37 yd. Field Goal	4-5, 0:58

### **Team Statistics**

	Buccaneers	Jaguars
First Downs (Run-Pass-Pen)	19 (5-12-1)	1 <del>4 (2-10-2</del> )
Total Yards-Plays-Avg		
Rushing Yards-Attempts-Avg	74-31-2.4	49-17-2.9
Net Yards Passing (Sacked-Yds)	241 (4-27)	193 (5-47)
Att-Comp-Int	33-21-0	41-23-2
Third Down Conversions (%)		
Fourth Down Conversions (%)	1-2 (50%)	1-3 (33%)
Punts-Net Avg	4-48.3	4-45.8
Fumbles-Lost	1-1	3-2
Penalties-Yards	8-44	16-125
Time of Possession	33:32	26:28

### Individual Statistics

Buccaneers Rushing: P. Barber 17-44 (2 TD), J. Winston 6-20, R. Jones 6-8, T. Logan 1-2, D. Ogunbowale 1-0

Jaguars Rushing: L. Fournette 14-38, G. Minshew II 2-8, N. Foles 1-3

Buccaneers: J. Winston 21-33-268

Jaguars Passing: G. Minshew II 16-24-147 (TD, INT), N. Foles 7-14-93 (INT)

Buccaneers Receiving: B. Perriman 5-87, O. Howard 5-61, M. Evans 4-53, C. Godwin 4-50, D. Ogunbowale 2-12, C. Brate 1-5 **Jaguars Receiving:** L. Fournette 9-53, D. Westbrook 5-60, C. Conley 4-57, D. Chark Jr. 2-47, K. Cole 1-11, N. O'Leary 1-6, M. Walker 1-6

Sacks: Buccaneers 5.0 (S. Barrett 2-17, S. Acho 1.0, C. Nassib 1.0, J. Pierre-Paul

Sacks: Jaguars 4.0 (J. Allen 1.0, L. Jacobs 1.0, D. Payne 1.0, A. Wingard 1.0)

Interceptions: Bucanneers 2 (S. Bunting, D. White)

Interceptions: Jaguars 0

Paid Attendance: 62,633 Time: 3:20 Temperature: 77 degrees





### **WEEK 14 VS. LOS ANGELES CHARGERS**

Dec. 8, 2019 at TIAA Bank Field

	1	2	3	4	<u>0T</u>	Final
LOS ANGELES CHARGERS (5-8)	7	17	14	7	-	45
JACKSONVILLE JAGUARS (4-9)	3	0	7	0	-	10

In Week 14, the Jacksonville Jaguars lost their fifth consecutive game, falling to the Los Angeles Chargers, 45-10. QB **Gardner Minshew II**, making his first start at TIAA Bank Field since Week 8, led the Jaguars on a 14-play, 67-yard drive on the game's opening possession that culminated with a 26-yard FG by K Josh Lambo. The Chargers responded quickly with a TD drive elapsing just 1:37 of Lambo. The Chargers responded quickly with a 1D drive elapsing just 1:37 of game clock, and would go on to score 31 unanswered points against Jacksonville, including 24 in the first half. With 5:48 remaining in the third quarter, Minshew threw a 12-yard TD pass to TE **Nick O'Leary**, which marked his 15th TD pass of the season, the most ever by a Jaguars rookie. The Chargers responded with two more passing TDs, and QB **Philip Rivers** finished the game with a 154.4 passer rating after throwing for 314 yards and three TDs on 16 of 22 passing. Chargers RB **Austin Ekeler** rushed for 101 yards on eight carries and posted 112 receiving yards and one TD on four catches, and became the first player to ever post at least 100 rushing yards and 100 receiving yards against the Jaguars in a single game. The Chargers had more than double the total net yardage of the Jaguars (525 – 252) and converted on 75 percent (6 of 8) of their third down attempts. Jaguars LB **Donald Payne** finished the contest with 16 tackles, the most by a Jaguars player in a single game over the last three seasons (2017-19).

Team	Q	Time	Scoring Play	Drive Info
JAX	1	7:23	J. Lambo 26 yd. Field Goal	14-67, 7:37
LAC	1	5:46	M. Gordon 1 yd. run (M. Badgley kick)	3-79, 1:37
LAC	2	5:18	D. Watt 1 yd. run (M. Badgley kick)	10-75, 6:11
LAC	2	1:34	H. Henry 30 yd. pass from P. Rivers (M. Badgley kick)	2-80, 0:18
LAC	2	0:03	M. Badgley 40 yd. Field Goal	8-57, 1:07
LAC	3	13:53	A. Ekeler 84 yd. pass from P. Rivers (M. Badgley kick)	3-84, 1:07
JAX	3	5:48	N. O'Leary 12 yd. pass from G. Minshew II (J. Lambo kick)	14-70, 8:05
LAC	3	1:51	M. Williams 44 yd. pass from P. Rivers (M. Badgley kick)	6-73, 3:57
LAC	4	10:53	V. Green 14 yd. pass from T. Taylor (M. Badgley kick)	7-38, 4:01

#### **Team Statistics**

	Chargers	Jaguars
First Downs (Run-Pass-Pen)	2 <del>7 (13-11-</del> 3)	15 (6-6-3)
Total Yards-Plays-Avg	525-58-9.1	252-64-4.0
Rushing Yards-Attempts-Avg	195-30-6.5	88-23-3.8
Net Yards Passing (Sacked-Yds)	330 (1-10)	164 (2-7)
Att-Comp-Int	27-19-0	38-25-0
Third Down Conversions (%)		
Fourth Down Conversions (%)	0-0 (0%)	2-4 (50%)
Punts-Net Avg		
Fumbles-Lost		
Penalties-Yards	6-65	10-101
Time of Possession	29:23	30:37

#### Individual Statistics

Jaguars Rushing: L.Fournette 15-50, G. Minshew II 6-31, R. Armstead 2-7 Chargers Rushing: A. Ekeler 8-101, M. Gordan 12-55 (TD), J. Jackson 3-25, T. Taylor 4-10, D. Watt 2-4 (TD), P. Rivers 1-0

**Jaguars Passing:** G. Minshew 14-37-162 (TD) **Chargers Passing:** P. Rivers 16-22-314 (3 TD), T. Taylor 3-5-26 (TD)

Jaguars Receiving: D. Chark Jr. 9-75, D. Westbrook 6-25, N. O'Leary 4-30, L. Fournette 3-13, K. Cole 1-12, M. Walker 1-9, C. Conley 1-7 Chargers Receiving: K. Allen 5-83, M. Gordon 5-29, A. Ekeler 4-112 (TD), M. Williams 2-63 (TD), H. Henry 2-39 (TD), V. Green 1-14 (TD)

Sacks: Jaquars 1.0 (C. Campbell) Sacks: Chargers 2.0 (J. Bosa 2.0)

Interceptions: Jaguars 0 Interceptions: Chargers 0

Time: 4:57 Paid Attendance: 57.866 Temperature: 62 degrees

## WEEK 15 AT OAKLAND

Dec. 15, 2019 at Oakland-Alameda County Coliseum

	1	2	<u>3</u>	4	<u>01</u>	<u>Final</u>
JACKSONVILLE JAGUARS (5-9)	3	0	3	14	-	20
OAKLAND RAIDERS (6-8)	10	6	0	0	-	16

In Week 15, the Jaguars traveled to the Bay Area to face the Raiders in a rowdy atmosphere in the final game at Oakland-Alameda County Coliseum prior to the Raiders' departure to Las Vegas. Oakland jumped out to an early lead, as the Raiders scored on a 40-yard TD pass on their opening possession to jump ahead, 7-0. The Jaguars responded with a FG after QB Gardner Minshew II led the team on a seven-play, 65-yard scoring drive. After an Oakland FG, the Jaguars posted three consecutive three-and-outs and entered the half trailing, 16-3. After K Josh Lambo converted a 43-yard FG in the third quarter, the Jaguars entered the final frame trailing, 16-6. Entering the game, the Jaguars had lost 23 consecutive games when trailing by double digits in the fourth quarter. However, Minshew led the Jaguars on two TD drives – both of which culminated in WR Chris Conley receiving scores – by completing 10 of 13 passes for 83 yards and two TDs in the receiving scores - by completing 10 of 13 passes for 83 yards and two TDs in the fourth quarter and registered the third fourth quarter comeback victory of his career. The final TD pass to Conley occurred with 31 seconds remaining, and the Jaguars defense stymied the Raiders' ensuing and final drive of the game. Third-year RB Leonard Fournette totaled 73 scrimmage yards (42 rushing, 31 receiving) year RB Leonard Fournette totaled 73 scrimmage yards (42 rusning, 31 receiving) in the victory and posted a new career-high for rushing yards in a single season with 1,081. Rookie DE Josh Allen posted his 10th sack of the season, the most in the NFL among first-year players, taking down Raiders QB Derek Carr in the second quarter, and he joined Bradley Chubb (2018) and Myles Garrett (2017—18) as the only players over the last eight seasons to post double-digit sacks and multiple forced fumbles through a player's first 14 career games. DE Yannick Ngakoue posted his eighth career game with 2.0-plus sacks, tied for the most such games in franchise history. The victory marked the Jaguars' first win on the West Coast since defeating Oakland, 13-6, on Jan. 2, 2005.

Team	Q	Time	Scoring Play	Drive Info
OAK	1	11:29	T.Williams 40 yd. pass from D.Carr (D.Carlson kick)	7-75, 3:31
JAX	1	8:09	J.Lambo 28 yd. Field Goal	7-65, 3:20
OAK	1	4:53	D.Carlson 33 yd. Field Goal	8-60, 3:16
OAK	2	2:21	D.Carlson 34 yd. Field Goal	9-35, 3:34
OAK	2	0:00	D.Carlson 27 yd. Field Goal	8-69, 1:17
JAX	3	0:28	J.Lambo 43 yd. Field Goal	14-59, 8:21
JAX	4	5:15	C.Conley 6 yd. pass from G.Minshew II (J.Lambo kick)	11-79, 5:54
JAX	4	0:31	C.Conley 4 yd. pass from G.Minshew II (J.Lambo kick)	7-65, 1:13

### **Team Statistics**

	Jaguars	Raiders
First Downs (Run-Pass-Pen)	1 <del>7 (14-10</del> -3)	27 (8-15-4)
Total Yards-Plays-Avg	262-53-4.9	364-72-5.1
Rushing Yards-Attempts-Avg		
Net Yards Passing (Sacked-Yds)	185 (2-16)	236 (4-31)
Att-Comp-Int	29-17-0	36-22-0
Third Down Conversions (%)	3-12 (25%)	4-11 (36%)
Fourth Down Conversions (%)	1-1 (100%)	0-0 (0%)
Punts-Net Avg	5-49.6	4-41.8
Fumbles-Lost	0-0	0-0
Penalties-Yards	8-87	6-51
Time of Possession	25:48	34:12

#### Individual Statistics

Jaguars Rushing: L.Fournette 15-42, G. Minshew II 5-27, D. Westbrook 1-7, R.

Raiders Rushing: J. Jacobs 24-89, D. Washington 6-16, D. Carr 1-12, J. Richard

Jaguars Passing: G. Minshew 17-29-201 (2 TD) Raiders Passing: D. Carr 22-36-267 (1 TD)

Jaguars Receiving: K. Cole 3-76, C. Conley 4-49 (2 TD), L. Fournette 5-31, S. DeValve 2-23, D. Westbrook 2-14, C. Board 1-8 Raiders Receiving: D. Waller 8-122, T, Williams 2-45 (1 TD), J. Richard 2-25, A. Ingold 3-22, J. Jacobs 2-20, K. Doss 1-17, D. Washington 2-6, D. Carrier 1-5, Z.

Jones 1-5

Sacks: Jaguars 4.0 (Y. Ngakoue 2.0, J. Allen 1.0, A. Calitro 1.0) Sacks: Raiders 2.0 (M. Crosby 1.0, D. Jordan 1.0)

Interceptions: Jaguars 0 Interceptions: Raiders 0

Paid Attendance: 52, 788 Time: 3:03 Temperature: 59 degrees





### **WEEK 16 AT ATLANTA**

Dec. 22, 2019 at Mercedes-Benz Stadium

	1	2	3	4	OT	Final
JACKSONVILLE JAGUARS (5-10)	0	3	3	6	-	12
ATLANTA FALCONS (6-9)	14	3	0	7	-	24

In Week 16, the Jaguars suffered a 24-12 defeat in Atlanta. The Falcons elected to receive and drove the ball 82 yards on six plays to take an early 7-0 lead. The Jaguars fumbled the ensuing kickoff and the Falcons recovered and scored a TD four plays later. The Jaguars offense took the field for the first time with 9:28 remaining in the first quarter while trailing 14-0. After a FG from each side, including a 40-yarder from K Josh Lambo, Jacksonville went into the half trailing 17-3. The Jaguars struck first in the second half after Falcons QB Matt Ryan was intercepted by S Jarrod Wilson, which set up Lambo's 27-yard FG nine plays later. The Falcons scored early in the fourth quarter on a 3-yard TD run, which put the score at 24-6. The Jaguars responded with a four play, 75-yard drive which was capped with Minshew's 18th TD pass of the season, a 42-yard score to WR Chris Conley. The comeback was stymied after the Jaguars came up empty and turned the ball over on downs after a promising 60-yard drive halted at the Atlanta 7. Second-year undrafted rookie CB Tre Herndon also intercepted Ryan, and his three INTs this season are the most on the team. MLB Donald Payne totaled 16 tackles, marking his fourth consecutive game with at least 13 tackles. QB Gardner Minshew II completed 13 of 31 passes for 181 yards and one TD, and surpassed former QB Blake Bortles for the most passing yards by a rookie in franchise history. RB Leonard Fournette totaled 105 scrimmage yards, including 71 rushing on 15 attempts (4.7 rush avg.) and 34 receiving on three catches (11.3 rec. avg.).

Team	Q	Time	Scoring Play	Drive Info
ATL	1	11:27	D.Freeman 17 yd. run (Y.Koo kick)	6-82, 3:33
ATL	1	9:28	D.Freeman 8 yd. pass from M.Ryan (Y.Koo kick)	4-25, 1:50
JAX	2	9:12	J.Lambo 40 yd. Field Goal	11-62, 5:03
ATL	2	0:10	Y.Koo 23 yd. Field Goal	11-54, 1:37
JAX	3	2:29	J.Lambo 27 yd. Field Goal	9-62, 4:10
ATL	4	13:36	Q.Ollison 3 yd. run (Y.Koo kick)	7-87, 3:53
JAX	4	12:00	C.Conley 42 yd. pass from G.Minshew II (pass failed)	4-75, 1:36

#### **Team Statistics**

	Jaguars	Falcons
First Downs (Run-Pass-Pen)	1 <del>7 (5-9-3</del> )	28 (8-20-0)
Total Yards-Plays-Avg	288-59-4.9	518-73-7.1
Rushing Yards-Attempts-Avg	115-24-4.8	135-27-5.0
Net Yards Passing (Sacked-Yds)	173 (3-15)	383 (1-1)
Att-Comp-Int	32-14-0	45-32-2
Third Down Conversions (%)	3-14 (21%)	7-13 (54%)
Fourth Down Conversions (%)	0-1 (0%)	1-0 (100%)
Punts-Net Avg	5-46.8	3-38.0
Fumbles-Lost	1-1	1-0
Penalties-Yards	6-36	9-64
Time of Possession	26:53	33:07

#### **Individual Statistics**

Jaguars Rushing: L.Fournette 15-71, G. Minshew II 7-36, K. Cole 1-6, R. Armstead 1-2

**Falcons Rushing**: B. Hill 7-66, D. Freeman 13-53 (1 TD), R. Gage 2-7, M. Ryan 4-6, Q. Ollison 1-3 (1 TD)

Jaguars Passing: G. Minshew 14-37-162 (1 TD) Falcons Passing: M. Ryan 32-45-384 (1 TD, 2 INT)

**Jaguars Receiving:** C. Conley 2-56 (1 TD), S. DeValve 3-45, L. Fournette 3-34, K. Cole 1-23, D. Chark Jr. 2-18, Co. Davis 1-7, D. Westbrook 2-5

**Falcons Receiving:** J. Jones 10-166, A. Hooper 7-82, D. Freeman 9-74 (1 TD), R. Gage 5-49, K. Smith 1-13

Sacks: Jaguars 1.0 (D. Smoot 1.0)

Sacks: Falcons 3.0 (G. Jarrett 1.0, V. Beasley 1.0, J. Cominsky 0.5, J. Crawford 0.5)

Interceptions: Jaguars 2 (T. Herndon, J. Wilson)

Interceptions: Falcons 0

Paid Attendance: 70,873 Time: 2:57 Temperature: 65 degrees

### **WEEK 17 VS. INDIANAPOLIS**

Dec. 29, 2019 at TIAA Bank Field

	1	_	<u> </u>		<u> </u>	<u> I IIIat</u>
INDIANAPOLIS COLTS (7-9)	10	10	0	0	-	20
JACKSONVILLE JAGUARS (6-10)	3	13	8	14	-	38

In the 2019 finale, the Jaguars defeated the Colts, 38-20, to finish the season with a 6-10 record. The Colts jumped out to an early 3-0 lead after taking the opening drive 73 yards on 11 plays. After a 59-yard kickoff return from WR Keelan Cole gave the Jaguars good starting field position, K Josh Lambo finished the drive with a 20-yard FG to even the score at 3-3. The Colts then drove 79 yards on 10 plays, and RB Marlon Mack scored on a 5-yard TD run to re-gain the lead. With 12:04 remaining in the second quarter, Lambo converted a 53-yard FG to cut Indianapolis' lead to four (10-6). After forcing a punt and getting the ball back, the Jaguars drove 90 yards, and rookie QB Gardner Minshew II found Cole for a 14-yard TD pass to give the Jaguars a 13-10 lead. The Colts then scored on their next two possessions (TD, FG), but a 56-yard FG from Lambo with two seconds remaining in the first half cut the Colts' lead to four (20-16). On the first drive of the third quarter, Minshew led the Jaguars on an 11-play, 80-yard TD drive that culminated in a 3-yard TD pass to rookie RB Ryquell Armstead. The Jaguars converted a two-point conversion on a pass to WR Dede Westbrook and took the lead, 24-20. In the fourth quarter, DE Yannick Ngakoue forced a fumble on Colts QB Jacoby Brissett, which was recovered by DL Calais Campbell and returned 8 yards for a TD. It marked the third TD of Campbell's career and the 14th forced fumble of Ngakoue's four-year career. Minshew proceeded to throw a third TD pass, this one to Westbrook to take a 38-20 lead, and finished the game completing 27 of 39 passes for 295 yards, three TDs and one INT for a passer rating of 106.2. With 38 receiving yards in the game, WR DJ Chark Jr. surpassed 1,000 receiving yards for the season for the first time in his career. The Jaguars improved to 7-0 all-time in Week 17 home games and have defeated the Colts in four consecutive games at TIAA Bank Field.

Team	Q	Time	Scoring Play	Drive Info
IND	1	9:06	C.McLaughlin 20 yd. Field Goal	11-73, 5:54
JAX	1	6:19	J.Lambo 20 yd. Field Goal	7-42, 2:47
IND	1	0:41	M.Mack 5 yd. run (C.McLaughlin kick)	12-79, 5:38
JAX	2	12:00	J.Lambo 53 yd. Field Goal	9-40, 3:41
JAX	2	5:42	K.Cole 14 yd. pass from G.Minshew II (J.Lambo kick)	7-90, 3:59
IND	2	2:11	M.Mack 8 yd. run (C.McLaughlin kick)	6-55, 3:31
IND	2	0:39	C.McLaughlin 50 yd. Field Goal	4-5, 0:47
JAX	2	0:00	J.Lambo 56 yd. Field Goal	7-35, 0:39
JAX	3	8:27	R.Armstead 3 yd. pass from G.Minshew II (G.Minshew II-D.Westbrook pass	s) 11-80, 6:33
JAX	4	9:28	C.Campbell 8 yd. fumble return (J.Lambo kick)	
JAX	4	4:42	D.Westbrook 18 yd. pass from G.Minshew II (J.Lambo kick)	6-34, 3:03

#### **Team Statistics**

	Colts	Jaguars
First Downs (Run-Pass-Pen)	17 (9-7-1)	23 (7-15-1)
Total Yards-Plays-Avg	275-55-5.0	353-66-5.3
Rushing Yards-Attempts-Avg		
Net Yards Passing (Sacked-Yds)	143 (3-19)	286 (3-9)
Att-Comp-Int	25-12-0	39-27-1
Third Down Conversions (%)	4-12 (33%)	9-14 (64%)
Fourth Down Conversions (%)		
Punts-Net Avg		
Fumbles-Lost		
Penalties-Yards		
Time of Possession		

#### **Individual Statistics**

Colts Rushing: M. Mack 15-77 (2 TD), N. Hines 7-34, J. Brissett 4-17, Z. Pascal 1-4 Jaguars Rushing: R. Armstead 10-33, D. Ozigbo 9-27, G. Minshew II 5-7

Colts Passing: J. Brissett 12-25-163

Jaguars Passing: G. Minshew II 27-39-295 (3 TD, 1 INT)

**Colts Receiving:** T. Hilton 3-72, M. Johnson 2-31, N. Hines 3-22, M. Alie-Cox 1-15, Z. Pascal 1-10, D. Inman 1-6, J. Doyle 1-6 **Jaguars Receiving:** D. Westbrook 7-72 (1 TD), K. Cole 3-67 (1 TD), R. Armstead 5-52 (1 TD), C. Conley 3-38, D. Chark Jr. 4-34, D. Ozigbo 3-23, C. Jones 1-5, S. DeValve 1-4

Sacks: Colts 3.0 (B. Boddy-Calhoun 1.0, J. Houston 1.0, J. Sheard 1.0) Sacks: Jaguars 3.0 (T. Bryan 1.0, D. Smoot 1.0, J. Allen 0.5, A. Jones 0.5)

Interceptions: Colts 1 (D. Leonard)

Interceptions: Jaguars 0

Paid Attendance: 58,472 Time: 3:03 Temperature: 74 degrees



# THE PRIDE OF THE JAGUARS



## **TONY BOSELLI (1995-2001)**

Former OT **Tony Boselli**, the Jacksonville Jaguars' first-ever college draft choice, was the first member of the Jaguars franchise to be honored in The Pride of the Jaguars on Oct. 8, 2006. Boselli was the second overall selection in the 1995 draft following an All-American career at Southern California. He started a then-team-record 90 of the 91 Jaguars games in which he played from 1995-2001 and was named to the Pro Bowl five times. He was voted No. 1 on the Jaguars All-25. Widely considered the best offensive tackle in the game, Boselli allowed only 15.5 sacks in seven seasons and was named to the second team on the NFL All-Decade Team for the 1990s. Boselli has been a Hal of Fame finalist for four consecutive years.

"Tony Boselli was the original Jaguar, and we are excited to recognize him," said Jaguars then-owner **Wayne Weaver**. "We are proud of Tony's contributions on the field for this organization, and we're proud of his contributions off the field for this community. We welcome the opportunity to have Jaguars fans thank Tony for what he has meant to Jacksonville and the Jaguars."



## **WAYNE & DELORES WEAVER (1993-2011)**

**Wayne** and **Delores Weaver** were inducted into the Pride of the Jaguars at halftime of their final game as owners of the team on Jan. 1, 2012, becoming only the second and third inductees. Three days later, their ownership of the Jaguars was transferred to **Shad Khan**, ending their tenure that began when the franchise was awarded on Nov. 30, 1993.

During the 17 seasons of the Weavers' ownership, the Jaguars were 138-134 in the regular season and 142-140 including postseason contests with six playoff berths and two division titles. The Weavers were on hand for every game during that span – 352 total contests including 69 preseason, 272 regular season and 11 postseason games. In addition, 20 Jaguars players were named to the Pro Bowl during their tenure.

From 1995-2011, the Weavers, through the Weaver Family Foundation, contributed more than \$22.6 million to Jacksonville organizations. The Jaguars Foundation also awarded more than \$14.8 million in grants to area nonprofit agencies during that time. **Wayne Weaver** served on four NFL committees: Business Ventures, Investment, Finance and Compensation. **Delores Weaver** served on two committees: NFL Charities and NFL Giving.



## **FRED TAYLOR (1998-08)**

Former RB **Fred Taylor** became the fourth inductee into the Pride of the Jaguars on Sept. 30, 2012. Taylor, who started 136 of 140 games, is one of five players along with OL **Brad Meester**, TE **Marcedes Lewis**, WR **Jimmy Smith** and K **Josh Scobee** to play for 11 or more seasons with the Jaguars.

Taylor ranks fourth in franchise history in scoring with 424 points (70 TDs, two 2-point conversions) and broke the rookie scoring record with 102 points (17 TDs) during the 1998 season. He is one of just two Jaguars rookies (RB **Leonard Fournette**) to rush for 1,000 yards (1,223). His 17 TDs (14 rushing and three receiving) as a rookie still sit atop the Jaguars single-season TD list. Taylor, the Jaguars career-rushing leader with 11,271 yards, leads second-ranked **Maurice Jones-Drew** (8,071 career rushing yards) by 3,200 yards. While Taylor ranks among the best in nearly every Jaguars rushing statistic, he also sits at fifth in career receptions (286) and sixth in receiving yards (2,361). He was voted No. 2 on the Jaguars All-25.


Jaguars Owner **Shad Khan** acknowledged Taylor's place among elite company, stating, "Fred has earned his place in the Pride of the Jaguars, both with his record-setting performances on the field as well as with his involvement in the Jacksonville community throughout his career."



### **MARK BRUNELL (1995-2003)**

Former QB Mark Brunell became the fifth member inducted into the Pride of the Jaguars on Dec. 15, 2013. Owner of nearly every Jaguars passing record, Brunell is one of 14 players in Jaguars history to play nine seasons or more. He started 117 of his 120 games played and completed 2,184 of 3,616 passes for 25,698 yards with 144 TDs and 86 INTs- all still ranking as Jaguars career records. Brunell's 4,367 passing yards in 1996 led the NFL. He was voted to the AFC Pro Bowl squad three times and was named the game's MVP in 1997. He was voted No. 5 on the Jaguars All-25. Brunell was the Jaguars' starting QB from 1995 through 2003, posting a winning record as a starter and leading the team to four playoff berths, eight postseason games and two AFC Championship games.

"Mark Brunell epitomized the Jaguars in their early years, and he was one of the main reasons for their success during that time," Jaguars Owner Shad Khan said. "I personally recall how the Jaguars captured the imagination of NFL fans throughout the nation in those days, and Mark Brunell was always in the highlights. Now that I have been here, I have gotten to see that this great quarterback is also a great person. Mark is a big part of the Jaguars family and the Jacksonville community, and it gives me great pride to join our fans in recognizing Mark and honoring him for his contributions to Jaguars history."



### JIMMY SMITH (1995-05)

Former WR **Jimmy Smith** was inducted to the Pride of the Jaguars on Dec. 11, 2016, becoming its sixth member. A five-time Pro Bowl selection, Smith was a key to the Jaguars' early success when the team earned four straight playoff appearances from 1996-99 and played in eight postseason games, including two AFC Championship appearances. He was the Jaguars' leading receiver in seven seasons and was voted to the Pro Bowl five consecutive years from 1997-2001. He was voted No. 3 on the Jaguars All-25.

"There is no question that **Jimmy Smith** was one of the best players to ever wear a Jaguars uniform," Jaguars Owner **Shad Khan** said. "His contributions in the early years were critical to the success the Jaguars enjoyed during that time. The fact that most of his records have stood for 10 years without being surpassed underscores what a great player he was. I am very happy that we will appropriately honor him."





# ALL-TIME HONORS



## PRO BOWL HONORS

Number in parentheses shows player's number of Pro Bowls as a Jaguar. (\* did not play due to injury)

1996 -OT Tony Boselli QB Mark Brunell WR Keenan McCardell 1997 -P BRYAN BARKER OT TONY BOSELLI (2) QB Mark Brunell (2) PK MIKE HOLLIS

WR Jimmy Smith OT TONY BOSELLI (3) 1998 -WR JIMMY SMITH (2)

OT TONY BOSELLI (4)\* 1999 -DE TONY BRACKENS QB Mark Brunell (3) LB KEVIN HARDY S CARNELL LAKE OT Leon Searcy WR JIMMY SMITH (3) OT TONY BOSELLI (5)\*

2000 -WR Jimmy Smith (4) WR Jimmy Smith (5)\* DT Gary Walker 2001 -

2002 -P Chris Hanson

2003 -DT MARCUS STROUD 2004 -DT MARCUS STROUD (2) DT John Henderson

2005 -DT MARCUS STROUD (3) 2006 -CB RASHEAN MATHIS\* DT John Henderson (2)

2007 -**RB Fred Taylor** 2009 -QB David Garrard **RB Maurice Jones-Drew** 

2010 -**RB MAURICE JONES-DREW\* (2)** TE Marcedes Lewis

ST Montell Owens

**RB MAURICE JONES-DREW (3)** 2011 -ST Montell Owens (2)

2013 -LB Paul Posluszny 2015 -WR Allen Robinson 2017 -CB A.J. BOUYE

DE CALAIS CAMPBELL\* DT Malik Jackson DE Yannick Ngakoue CB JALEN RAMSEY

**IB** Telvin Smith **CB JALEN RAMSEY (2)** 2018 -DL Calais Campbell (2)

2019 -DE Josh Allen DL Calais Campbell (3) WR DJ Chark Jr.

## PRO BOWL MVP

1997 - QB Mark Brunell 2019 — DL Calais Campbell

## COACHING HONORS

Tom Coughlin — AFC Coach of the Year, UPI (1996)

Dom Capers — Assistant Coach of the Year, Pro Football Writers of America, USA Today and Defensive Coordinator of the Year, Football Digest (1999) Doug Marrone - NFL 101 AFC Coach of the Year (2017) Todd Wash — Sporting News Coordinator of the Year (2017)

## INDIVIDUAL LEAGUE AWARDS

NET PUNTING AVERAGE 1995 P Brvan Barker 38.6 PASSING YARDS 1996 QB Mark Brunell 4.367 **POINTS** 1997 K Mike Hollis 134 RECEPTIONS 1999 **WR Jimmy Smith** 116 **RUSHING YARDS** 2011 RB Maurice Jones-Drew 1,606

## ALL-PRO SELECTIONS

Legend: AP — Associated Press; PFWA — Pro Football Writers of America; TSN — The Sporting News; PFW — Pro Football Weekly; PFF — Pro Football Focus; FN — Football News; FD — Football Digest; USA — USA Today; SI — Sports Illustrated; CPFN — College & Pro Football Newsweekly

DE Josh Allen — 2019: PFF (all-rookie), PFWA (all-rookie)
DT Tyson Alualu — 2010: PFW, TSN
OT Khalif Barnes — 2005: PFW/PFWA
OT Tony Boselli — 1995: PFWA, PFW, FN, CPFN; 1996: USA, SI; 1997: AP, PFWA,
TSN, PFW, FN, USA, CPFN; 1998: AP, PFWA, TSN, PFW, FN, USA, CPFN, FD; 1999:
AP, PFWA, SI, TSN, PFW, USA, CPFN, FN, FD; 2000: FN (All-AFC)
P Bryan Barker — 1997: AP, PFW, FD
PR Reggie Barlow — 1998: CPFN; 1999: CPFN (second team)
CB AAJ- Bouye — 2017: AP (second team), PFWA (all-AFC)
DF Tony Brackers — 1994: PFWA PFW FN CPFN: 1999: SI, USA FN, AP (second

DE **Tony Brackens** – 1996: PFWA, PFW, FN, CPFN; 1999: SI, USA, FN, AP (second team), PFW (All-AFC), CPFN (second team)
CB **Fernando Bryant** – 1999: PFWA, PFW, CPFN, FN, FD
DL **Calais Campbell** – 2017: AP (EDGE), AP (second team interior), PFF (second team EDGE), PFWA, TSN; 2019: PFWA (All-AFC)

C Michael Cheever — 1996: FN, CPFN S Donovin Darius — 1998: PFW, FN, FD; 1999: FD (second team)

P Chris Hanson — 2002: AP (second team), PFWA, PFW (All-AFC), FD (second

LB Kevin Hardy - 1996: PFWA, PFW, FN, CPFN; 1999: AP, TSN, PFW, USA, CPFN, FN. FD

DT John Henderson - 2002: PFWA, PFW; 2006: AP (second team)

PK Mike Hollis — 1997: CPFN

RB Maurice Jones-Drew — 2006: PFW/PFWA; 2009: SN (second team); 2011: AP,

DT Malik Jackson — 2017: PFWA (all-AFC)

DT Terrance Knighton — 2009: PFW

K Josh Lambo — 2019: AP (second team)

S Carnell Lake — 1999: PFW, CPFN, FN, FD, AP (second team), FD (second team)

S Carnell Lake — 1999: PFW, CPFN, FN, FD, AP (second team), FD (second team QB Byron Leftwich — 2003: PFW
G Vince Manuwai — 2003: PFW
CB Rashean Mathis — 2006: AP, TSN, USA, PFW/PFWA, PFW/PFWA (All-AFC)
G Brad Meester — 2000: PFWA, PFW, FN
QB Gardner Minshew II — 2019: PFF (all-rookie)
FS Reggie Nelson — 2007: PFW/PFWA

DE Yannick Ngakoue — 2016: PFWA (all-rookie) FB Montell Owens — 2008: SI (special teams)

LB Mike Peterson — 2005: AP (second team)
CB Jalen Ramsey — 2016: PFWA (all-rookie) 2017: AP, PFF, PFWA, TSN

MLB Bryan Schwartz — 1995: FN
OT Leon Searcy — 1997: USA; 1999: AP (second team), CPFN (second team)
WR Jimmy Smith — 1998: AP (second team); 1999: FN, AP (second team),
CPFN (second team), PFW (All-APC)

LB **Telvin Smith Sr.** — 2017: AP (second team) DT **Larry Smith** — 1999: FN

DT Marcus Stroud — 2003: AP (second team), PFW (All-AFC), FN (second team); 2004: PFW (All-AFC), FD (second team); 2005: TSN (All-Pro) RB Fred Taylor — 1998: PFW, FN, CPFN, FD; 2007: AP (second team) OL Jawaan Taylor — 2019: PFWA (all-rookie), PFF (all-rookie) DT Gary Walker — 2001: SI, FD (second team)

OT Maurice Williams — 2001: FN

DT Renaldo Wvnn - 1997: PFW, FN, CPFN

# FEDEX GROUND PLAYER OF THE YEAR

1997 - RB Fred Taylor

### AFC PLAYER OF THE MONTH

December - QB Mark Brunell (Offensive)

December - WR Keenan McCardell (Offensive) 1999

September — CB Aaron Beasley, (Defensive) October — DE Tony Brackens (Defensive)
November — DE Tony Brackens (Defensive)

December - WR Jimmy Smith (Offensive) September — P Chris Hanson (Special Teams)

December — LB Mike Peterson (Defensive)

December - RB Fred Taylor (Offensive)



# ALL-TIME HONORS



## AFC PLAYER OF THE WEEK

```
-1995 -
     Week 5 — DB Darren Carrington (Defense)
                    – 1996 –
       Week 11 - QB Mark Brunell (Offense)
    Week 13 - P Bryan Barker (Special Teams)
     Week 14 — K Mike Hollis (Special Teams)
                    - 1997 -
      Week 2 - K Mike Hollis (Special Teams)
      Week 7 — RB James Stewart (Offense)
      Week 11 — DE Jeff Lageman (Defense)
     Week 14 — K Mike Hollis (Special Teams)
                    — 1998 —
      Week 1 - RB James Stewart (Offense)
   Week 2 - WR Reggie Barlow (Special Teams)
        Week 3 - RB Fred Taylor (Offense)
    Week 17 — P Bryan Barker (Special Teams)
                   – 1999 –
     Week 4 - P Bryan Barker (Special Teams)
     Week 5 - P Bryan Barker (Special Teams)
    Week 10 - P Bryan Barker (Special Teams)
       Week 12 – QB Mark Brunell (Offense)
                    - 2000 -
       Week 9 - QB Mark Brunell (Offense)
       Week 12 — RB Fred Taylor (Offense)
                    - 2002 -
    Week 5 - WR Bobby Shaw (Special Teams)
    Week 11 — P Chris Hanson (Special Teams)
                    – 2004 -
     Week 3 - CB Rashean Mathis (Defense)
     Week 7 - K Josh Scobee (Special Teams)
       Week 15 — RB Fred Taylor (Offense)
                   - 2005 -
     Week 1 - K Josh Scobee (Special Teams)
     Week 5 — K Josh Scobee (Special Teams)
      Week 10 — LB Mike Peterson (Defense)
 Week 12 - RB Derrick Wimbush (Special Teams)
                   - 2006 -
     Week 2 — CB Rashean Mathis (Defense)
      Week 13 - QB David Garrard (Offense)
Week 14 - RB Maurice Jones-Drew (Special Teams)
                   - 2007 -
       Week 6 — DE Paul Spicer (Defense)
    Week 12 - K Josh Scobee (Special Teams)
                    - 2008 -
     Week 3 - K Josh Scobee (Special Teams)
                    – 2009 –
   Week 3 — RB Maurice Jones-Drew (Offense)
      Week 13 — LB Justin Durant (Defense)
                     - 2010 —
       Week 1 - LB Daryl Smith (Defense)
     Week 4 - K Josh Scobee (Special Teams)
      Week 8 — QB David Garrard (Offense)
                     - 2011 -
     Week 7 - K Josh Scobee (Special Teams)
                    - 2013 -
     Week 10 — LB Paul Posluszny (Defense)
                    - 2014 -
     Week 7 - LB Telvin Smith Sr. (Defense)
    Week 13 — K Josh Scobee (Special Teams)
                    – 2015 ·
     Week 7 — LB Telvin Smith Sr. (Defense)
Week 14 - WR Rashad Greene Sr. (Special Teams)
                     - 2016 -
      Week 16 — CB Jalen Ramsey (Defense)
                    – 2017 -
     Week 1 — DL Calais Campbell (Defense)
     Week 5 - LB Telvin Smith Sr. (Defense)
  Week 9 - WR Jaydon Mickens (Special Teams)
       Week 10 - CB A.J. Bouye (Defense)
 Week 14 - WR Jaydon Mickens (Special Teams)
                    - 2019 -
     Week 3 — DL Calais Campbell (Defense)
     Week 4 – K Josh Lambo (Special Teams)
```

Week 7 - K Josh Lambo (Special Teams)

## AFC ROOKIE OF THE MONTH

- 1996 December - DT Tony Brackens (Defensive)
- 1998 September - RB Fred Taylor (Offensive)
November - S Donovin Darius (Defensive)
December - RB Fred Taylor (Offensive)
- 2003 November - QB Byron Leftwich (Offensive)
December - CB Rashean Mathis (Defensive)

- 2006 -November - LB Clint Ingram (Defensive)

- 2019 -September - QB Gardner Minshew II (Offensive)

# PEPSI ROOKIE OF THE WEEK

QB **Gardner Minshew II** became the first Jaguar to win Pepsi Rookie of the Week when he won the award six times in 2019.

#### **- 2019 -**

Week 1 — QB Gardner Minshew II Week 3 — QB Gardner Minshew II Week 5 — QB Gardner Minshew II Week 7 — QB Gardner Minshew II Week 8 — QB Gardner Minshew II Week 17 — QB Gardner Minshew II

\*Results since 2002

### WALTER PAYTON MAN OF THE YEAR

The Walter Payton NFL Man of the Year Award recognizes an NFL player for his excellence on and off the field. The award was established in 1970. It was renamed in 1999 after the late Hall of Fame Chicago Bears RB **Walter Payton**.

DL Calais Campbell became the first Jaguar to win the award when he was recognized as the 2019 Walter Payton NFL Man of the Year. Campbell's CRC Foundation was instrumental in helping the Jacksonville community and in 2019, he introduced a season-long campaign of charitable giving to four local charities: Feeding Northeast Florida, the Clara White Mission, the Wounded Warrior Project and the United Way.

The Jaguars nominees:

Year	Winner	Year	Winner
2001	QB Mark Brunell	2011	K Josh Scobee
2002	TE Kyle Brady	2012	RB Maurice Jones-Drew
2003	LB Akin Ayodele	2013	RB Maurice Jones-Drew
2004	TE Joe Zelenka	2014	K Josh Scobee
2005	WR Ernest Wilford	2015	OL Zane Beadles
2006	DB Scott Starks	2016	TE Julius Thomas
2007	WR Ernest Wilford	2017	DT Malik Jackson
2008	OL Brad Meester	2018	QB Blake Bortles
2009	RB Maurice Jones-Drew	2019	DL Calais Campbell
2010	OL Brad Meester		•

### ED BLOCK COURAGE AWARD

The Ed Block Courage Award annually honors a player from each NFL team who exemplifies a commitment to the principles of sportsmanship and courage. The winners are selected for courageous effort, as well as individual performance. The award is unique in the sense that voting is conducted by each team's players.

<u>Winner</u>
DT Paul Frase
TE Derek Brown
CB Dave Thomas
QB Mark Brunell
RB James Stewart
OL Tony Boselli
WR Jimmy Smith
RB Fred Taylor
DE Tony Brackens
QB David Garrard
DE Paul Spicer
LB Jorge Cordova
OL Richard Collier

Year	Winner
2008	OL Brad Meester
2009	FB Greg Jones
2010	DE Aaron Kampman
2011	WR Jarrett Dillard
2012	DE John Chick
2013	OL Will Rackley
2014	DT Roy Miller
2015	WR Allen Robinson
2016	DT Sen'Derrick Marks
2017	CB Aaron Colvin
2018	FB Tommy Bohanon
	OL Cam Robinson





**DEFENSE (15)** 

# JAGUARS ALL-TIME FIRST-ROUND DRAFT PICKS

In 2020, the Jaguars selected CB C.J. Henderson and DE/LB K'Lavon Chaisson in the first round of the draft. This year marked the third time in franchise history that the club had two first-round selections in the same draft.

Year	No.	Player	School
2020	20	DE/LB K'Lavon Chaisson	LSU
2020	9	CB C.J. Henderson	Florida
2019	7	DE Josh Allen	Kentucky
2018	29	DL Taven Bryan	Florida
2017	4	RB Leonard Fournette	LSU
2016	5	CB Jalen Ramsey	Florida State
2015	3	DE Dante Fowler Jr.	Florida
2014	3	QB Blake Bortles	Central Florida
2013	2	OT Luke Joeckel	Texas A&M
2012	5	WR Justin Blackmon	Oklahoma State
2011	10	QB Blaine Gabbert	Missouri
2010	10	DT Tyson Alualu	California
2009	8	OT Eugene Monroe	Virginia
2008	8	DE Derrick Harvey	Florida
2007	21	S Reggie Nelson	Florida
2006	28	TE Marcedes Lewis	UCLA
2005	21	WR Matt Jones	Arkansas
2004	9	WR Reggie Williams	Washington
2003	7	QB Byron Leftwich	Marshall
2002	9	DT John Henderson	Tennessee
2001	13	DT Marcus Stroud	Georgia
2000	29	WR R. Jay Soward	Southern California
1999	26	CB Fernando Bryant	Alabama
1998	25	S Donovin Darius	Syracuse
1998	9	RB Fred Taylor	Florida
1997	21	DT Renaldo Wynn	Notre Dame
1996	2	LB Kevin Hardy	Illinois
1995	19	RB James Stewart	Tennessee
1995	2	OT Tony Boselli	Southern California

## LAST TIME THEY WERE TAKEN

In 2020, the Jaguars selected seven defensive players and five offensive players. Below is the last player drafted by the Jaguars at each position:

### LAST TIME EACH POSITION WAS TAKEN

Position	Player	School	Year	Round
Quarterback	Jake Luton	Oregon State	2020	6
Running Back	Ryquell Armstead	Temple	2019	4
Wide Receiver	Collin Johnson	Texas	2020	5
Tight End	Tyler Davis	Georgia Tech	2020	6
Offensive Tackle	Jawaan Taylor	Florida	2019	2
Interior OL	Ben Bartch	St. John's (Minn.)	2020	4
Fullback	Marquez Williams	Miami (Fla.)	2017	7
Defensive Tackle	Davon Hamilton	Ohio State	2020	3
Defensive End	K'Lavon Chaisson	LSU	2020	1
Linebacker	Shaquille Quarterman	Miami (Fla.)	2020	4
Cornerback	Chris Claybrooks	Memphis	2020	7
Free Safety	James Sample	Louisville	2015	4
Strong Safety	Daniel Thomas	Auburn	2020	5
Kicker	Josh Scobee	Louisiana Tech	2004	5
Punter	Logan Cooke	Mississippi State	2018	7

# **44 77** NOTE THE QUOTE: ON C.J. HENDERSON

"I really feel like you have someone that you could put on a no. 1 receiver. C.J. has speed, he's big, also physical in press so you can put him on the bigger, stronger receivers, so I felt that he's a great fit, a guy that can truly be a no. 1 corner."

- HC Doug Marrone

# FIRST ROUND BY POSITION

Dating back to their inaugural season in 1995, the Jaguars have had 27 first-round draft choices, including multiple first-round picks in 1995 (OT Tony Boselli and RB James Stewart), 1998 (RB Fred Taylor and S Donovin Darius) and 2020 (CB C.J. Henderson and DE/LB K'Lavon Chaisson). When the Jaguars selected Chaisson and Henderson, it marked the first time in franchise history, Jacksonville selected two defensive players in the first round.

Below is a breakdown of how Jacksonville has used its first-round picks since

#### OFFENSE (14)

Position	Picks	Position	Picks
Wide Receivers	4	Defensive Linemen	9
Offensive Linemen	3	Safeties	2
Running Backs	3	Cornerbacks	3
Quarterbacks	3	Linebackers	1
Tight Ends	1		

## DRAFTING UNDERCLASSMEN

Since juniors were formally allowed to enter the draft in 1990, the Jaguars have selected 36 underclassmen. After drafting just one underclassman in 2019 (OL Jawaan Taylor), the Jaguars drafted four underclassmen in 2020, including their first three picks.

Year	Rd.	Player	School
2020	1st	CB C.J. Henderson	Florida
2020	1st	DE/LB K'Lavon Chaisson	LSU
2020	2nd	WR Laviska Shenault Jr.	Colorado
2020	4th	CB Josiah Scott	Michigan State
2019	2nd	OL Jawaan Taylor	Florida
2018	1st	DL Taven Bryan	Florida
2018	3rd	S Ronnie Harrison	Alabama
2018	4th	OL Will Richardson Jr.	NC State
2018	6th	QB Tanner Lee	Nebraska
2017	1st	RB Leonard Fournette	Louisiana State
2017	2nd	OL Cam Robinson	Alabama
2016	1st	CB Jalen Ramsey	Florida State
2016	2nd	LB Myles Jack	UCLA
2016	3rd	DE Yannick Ngakoue	Maryland
2015	1st	DE Dante Fowler Jr.	Florida
2015	2nd	RB T.J. Yeldon	Alabama
2015	4th	S James Sample	Louisville
2014	1st	QB Blake Bortles	Central Florida
2014	2nd	WR Marqise Lee	Southern California
2014	2nd	WR Allen Robinson	Penn State
2014	7th	RB Storm Johnson	Central Florida
2013	1st	OL Luke Joeckel	Texas A&M
2013	4th	WR Ace Sanders	South Carolina
2012	1st	WR Justin Blackmon	Oklahoma State
2011	1st	QB Blaine Gabbert	Missouri
2009	2nd	OL Eben Britton	Arizona
2008	1st	DE Derrick Harvey	Florida
2007	1st	S Reggie Nelson	Florida
2006	2nd	RB Maurice Jones-Drew	UCLA
2006	7th	CB Dee Webb	Florida
2004	1st	WR Reggie Williams	Washington
2003	4th	RB LaBrandon Toefield	Louisiana State
2003	4th	TE George Wrightster	Oregon
2002	2nd	OT Mike Pearson	Florida
1999	2nd	DT Larry Smith	Florida State
1996	2nd	DE Tony Brackens	Texas
1770	Lilu	DE TOTTY DI GENETIS	ICAUS

**BOLD:** Currently on Jaguars 90-man roster





### SUNSHINE STATE

The Jaguars have drafted 26 players from a Florida school in their 25-year draft history. In 2020, the Jaguars selected CB **C.J. Henderson**, marking the third time in the last six years that the Jaguars have used their first-round pick on a player from Florida. The Jaguars have drafted more players from the University of Florida than any other college.

School	No.	Last Yr.
Florida	12	2020
Florida State	6	2016
Central Florida	3	2014
Miami	3	2020
Bethune Cookman	1	2003
Florida International	1	2013



Former Gator OL Jawaan Taylor started all 16 games in 2019.

# <u>Colleges with most draft choices</u>

Since **Dave Caldwell** became the Jaguars general manager in January 2013, Jacksonville has selected 13 players from SEC institutions in the first three rounds of the draft, including all three in 2018 (Florida, LSU, Alabama), two in 2019 (Kentucky, Florida) and two in 2020 (Florida, LSU).

School	No.	Last Yr.
Florida	12	2020
Southern California	7	2014
Florida State	6	2016
Notre Dame	5	2016
LSU	5	2020
Alabama	4	2018
Arkansas	4	2016
Illinois	4	2017
Tennessee	4	2002
Virginia	4	2014
Auburn	4	2020
Central Florida	3	2014
Colorado State	3	2000
Georgia	3	2001
Georgia Tech	3	2020
Michigan	3	2013
Miami (Fla.)	3	2020
North Carolina State	3	2018
Middle Tennessee State	3	2011
Syracuse	3	2006
UCLA	3	2016
Oklahoma	3	2017
Washington	3	2005
Washington State	3	2019
West Virginia	3	1999
Wisconsin	3	2018

## DRAFT PICKS BY SCHOOL

In the Jaguars' 26-year draft history, the club has selected players from 107 different colleges and universities. Below is an alphabetical look at the schools from which Jaguars players have been drafted, the number of players selected from each college and the last time a player from that institution was selected by the Jaguars:

Juguui J.		
School	No.	Last Yr
Alabama	4	2018
Alabama State	1	1996
Appalachian State	1	2013
Arizona	2	2009
Arizona State	1	2007
Arkansas	4	2016
Ashland	1	2012
Auburn		
Augustana	1	1995
Bethune-Cookman	1	2003
California	2	2012
Central Arkansas	2	2016
Central Florida	3	2014
Chattanooga	1	2001
Clemson	1	2012
Colorado	2	2020
Colorado State	3	2000
Connecticut	1	2013
Cornell	1	1997
Delta State	1	2004
East Carolina	1	2002
Eastern Michigan	1	2005
Elon	1	2007
Florida	12	2020
Florida International	l 1	2013
Florida State	6	2016
Georgia	3	2001
Georgia Southern	2	2003
Georgia Tech	3	2020
Hampton	2	2007
•		

School	No	Last Yr.
Hawaii	.2	2005
Houston		
Howard	. 1	2003
Illinois	.4	2017
Illinois State	. 1	2006
lowa	. 1	1998
Jackson State	. 1	1996
James Madison		
Kentucky		
Lehigh	. 1	2011
Liberty	. 1	2009
LSU	. 5	2020
Louisiana Tech	.2	2010
Louisville	. 1	2015
Marshall		
Maryland	.2	2016
McGill	. 1	2001
Memphis	. 1	2020
Miami (Fla.)	. 3	2020
Michigan	.3	2013
Michigan State	. 2	2020
Middle Tennessee State		
Minnesota	.2	2017
Missouri	.2	2011
Mississippi State	. 1	2018
Missouri Western State		
Monmouth		
Montana		
Mount Union		
Murray State	.2	2019

School		
Nebraska	2	2018
Nebraska-Omaha		
Nevada	1	2012
Nevada-Reno	1	2004
New Mexico State.	1	2013
Nicholls State		
North Carolina	2	2005
North Carolina Sta	te3	2018
Northern Iowa	1	2000
Notre Dame	5	2016
Ohio	1	2017
Ohio State		
Oklahoma	3	2017
Oklahoma State	1	2012
Oregon	2	2003
Oregon State	1	2020
Penn State	2	2014
Purdue		
Rice	2	2009
Rutgers	1	2009
Sacramento State.	1	1997
Saginaw Valley Sta	ate 1	1999
San Jose State	2	2019
South Carolina		
South Florida	1	2008
Southern California	a 7	2014
Southern Illinois	2	2010
Southern Mississip	pi 1	2000
St. John's (Minn)	1	2020
St. John's (Minn) Syracuse	3	2006
-		

School	No	. Last Yr.
Temple	2	2019
Tennessee	4	2002
Tennessee State	1	1996
Texas	2	2020
Texas A&M	1	2013
Texas State	1	2002
UCLA	3	2016
Utah	1	1995
Virginia		
Virginia Tech		
Wake Forest		
Washington	3	2005
Washington State		
West Virginia		
William & Mary		
Wisconsin		
Wyoming		
Youngstown State		
J		





	DRAFT HISTORY							
	2020 -			2015			2009	
No.	Player	College	No.	Player	College	No.		College
1 (9)	CB C.J. Henderson	Florida	1 (3)	DE Dante Fowler Jr.	Florida	1 (8)	OT Eugene Monroe	Virginia
1 (20)	DE/LB K'Lavon Chaisson	LSU	2 (36)	RB T.J. Yeldon	Alabama	2 (39)	OT Eben Britton	Arizona
2 (42)	WR Laviska Shenault Jr.	Colorado	3 (67)	G A.J. Cann	South Carolina	3 (72)	DT Terrance Knighton	Temple
3 (73)	DT DaVon Hamilton	Ohio State	4 (104)	S James Sample	Louisville	3 (73)	CB Derek Cox	William & Mary
4 (116)	OL Ben Bartch	St. John's (Minn.)	5 (139)	WR Rashad Greene Sr	Florida State	4 (107)	WR Mike Thomas	Arizona
4 (137)	CB Josiah Scott	Michigan State	6 (180)	DT Michael Bennett	Ohio State	5 (144)	WR Jarett Dilliard	Rice
4 (140)	LB Shaquille Quarterman	Miami (Fla.)	7 (220)	WR Neal Sterling	Monmouth	6 (180)	TE Zach Miller	Nebraska-Omaha
5 (157)	S Daniel Thomas	Auburn	7 (229)	TE Ben Koyack	Notre Dame	7 (250)	RB Rashad Jennings	Liberty
5 (165)	WR Collin Johnson	Texas		2014		7 (253)	WR Tiquan Underwood	Rutgers
6 (189)	QB Jake Luton	Oregon State					2008	
6 (206)	TE Tyler Davis	Georgia Tech	No.	Player	College			
7 (223)	DB/RS Chris Claybrooks	Memphis	1 (3)	QB Blake Bortles	Central Florida	No.	Player	College
	<b></b> 2019 ·		2 (39)	WR Marqise Lee	Southern California	1 (8)	DE Derrick Harvey	Florida
No.	Player	College	2 (61)	WR Allen Robinson	Penn State	2 (52)	DE Quentin Groves	Auburn
			3 (93)	G Brandon Linder	Miami (Fla.)	5 (155)	LB Thomas Williams	Southern California
1 (7)	DE Josh Allen	Kentucky	4 (114)	CB Aaron Colvin	Oklahoma	5 (159)	LB Trae Williams	South Florida
2 (35)	OL Jawaan Taylor	Florida	5 (144)	LB Telvin Smith Sr.	Florida State	7 (213)	RB Chauncey Washington	Southern California
3 (69)	TE Josh Oliver	San Jose State	5 (159)	DE Chris Smith	Arkansas			
3 (98)	LB Quincy Williams	Murray State	6 (205)	C Luke Bowanko	Virginia		<b></b> 2007	
5 (140)	RB Ryquell Armstead	Temple	7 (222)	RB Storm Johnson	Central Florida	No.	Player	College
6 (178)	QB Gardner Minshew II	Washington State		0016		1 (21)	FS Reggie Nelson	Florida
7 (251)	DT <b>Dontavius Russell</b>	Auburn		<b></b> 2013	<u> </u>	2 (48)	LB Justin Durant	Hampton
	<b></b> 2018 ·		No.	Player	College	3 (79)	WR Mike Sims-Walker	Central Florida
No.	Player	College	1 (2)	OT Luke Joeckel	Texas A&M	4 (101)	P Adam Podlesh	Maryland
			2 (33)	S Jonathan Cyprien	Florida International	4 (113)	DE Brian Smith	Missouri
1 (29)	DL Taven Bryan	Florida	3 (64)	CB Dwayne Gratz	Connecticut	5 (149)	G Uche Nwaneri	Purdue
2 (61)	WR DJ Chark Jr.	LSU	4 (101)	WR/PR Ace Sanders	South Carolina	5 (150)	S Josh Gattis	Wake Forest
3 (93)	S Ronnie Harrison	Alabama	5 (135)	RB Denard Robinson	Michigan	5 (166)	DT Derek Landri	Notre Dame
4 (129) 6 (203)	OT Will Richardson Jr.  QB Tanner Lee	N.C. State Nebraska	6 (169)	S Josh Evans	Florida	7 (229)	WR John Broussard	San Jose State
7 (230)	LB Leon Jacobs	Wisconsin	7 (208)	CB Jeremy Harris	New Mexico State	7 (251)	LB Chad Nkang	Elon
7 (247)	P Logan Cooke	Mississippi State	7 (210)	CB Demetrius McCray	Appalachian State	7 (252)	OT Andrew Carnahan	Arizona State
7 (247)	r Logali Cooke	Mississippi state						
	<b>2017</b>			<del></del>			2006	
No.	Player	College	No.	Player	College	No.	Player	College
1 (4)	RB Leonard Fournette	LSU	1 (5)	WR Justin Blackmon	Oklahoma State	1 (28)	TE Marcedes Lewis	UCLA
2 (34)	OL Cam Robinson	Alabama	2 (38)	DL Andre Branch	Clemson	2 (60)	RB Maurice Jones-Drew	UCLA
3 (68)	DE Dawuane Smoot	Illinois	3 (70)	P Bryan Anger	California	3 (80)	LB Clint Ingram	Oklahoma
4 (110)	WR Dede Westbrook	Oklahoma	5 (142)	LB Brandon Marshall	Nevada	5 (160)	LB Brent Hawkins	Illinois State
5 (148)	LB Blair Brown	Ohio	6 (176)	CB Mike Harris	Florida State	7 (213)	DE James Wyche	Syracuse
7 (222)	CB Jalen Myrick	Minnesota	7 (228)	DT Jeris Pendleton	Ashland	7 (236)	CB Dee Webb	Florida
7 (240)	FB Marquez Williams	Miami (Fla.)		2011			מחחד	
	0015			ZUII			2005	
	<b>———</b> 2016		No.	Player	College	No.	Player	College
No.	Player	College	1 (10)	QB Blaine Gabbert	Missouri	1 (21)	WR Matt Jones	Arkansas
1 (5)	CB Jalen Ramsey	Florida State	3 (76)	G/C Will Rackley	Lehigh	2 (52)	OT Khalif Barnes	Washington
2 (36)	LB Myles Jack	UCLA	4 (114)	WR Cecil Shorts III	Mount Union	3 (87)	CB Scott Starks	Wisconsin
3 (69)	DE Yannick Ngakoue	Maryland	4 (121)	S Chris Prosinski	Wyoming	4 (127)	RB Alvin Pearman	Virginia
4 (103)	DT Sheldon Day	Notre Dame	5 (147)	CB Rod Isaac	Middle Tenn. State	5 (157)	S Gerald Sensabaugh	North Carolina
6 (181)	LB Tyrone Holmes	Montana		2010		6 (185)	WR Chad Owens	Hawaii
6 (201)	QB Brandon Allen	Arkansas	N-			6 (194)	LB Pat Thomas	N.C. State
7 (226)	DE Jonathan Woodard	Central Arkansas	No.	Player	College	7 (237)	CB Chris Roberson	Eastern Michigan
			1 (10)	DT <b>Tyson Alualu</b>	California			
			3 (74)	DT D'Anthony Smith	Louisiana Tech			
			5 (143)	DE Larry Hart	Central Arkansas			
			5 (153)	DE Austen Lane	Murray State			
			6 (180)	RB/KR <b>Deji Karim</b>	Southern Illinois			
			(202)	DC /CD Coatty McCoa	James Madison			

6 (203) RS/CB **Scotty McGee** James Madison





# **ALL-TIME DRAFT CHOICES**

<b> 2004</b>			
No.	Player	College	
1 (9)	WR Reggie Williams	Washington	
2 (39)	LB Daryl Smith	Georgia Tech	
2 (55)	RB Greg Jones	Florida State	
3 (86)	LB Jorge Cordova	Nevada	
4 (118)	DT Anthony Maddox	Delta State	
4 (120)	WR Earnest Wilford	Virginia Tech	
5 (137)	K Josh Scobee	Louisiana Tech	
5 (150)	CB Chris Thompson	Nicholls State	
5 (159)	OT Sean Bubin	Illinois	
7 (249)	DE Bobby McCray	Florida	

<u> </u>			
2003			
No.	Player	College	
1 (7)	QB Byron Leftwich	Marshall	
2 (39)	DB Rashean Mathis	Bethune-Cookman	
3 (72)	G Vince Manuwai	Hawaii	
4 (104)	TE George Wrighster	Oregon	
4 (132)	RB LaBrandon Toefield	Louisiana State	
6 (176)	DE Brandon Green	Rice	
6 (179)	S David Young	Georgia Southern	
6 (193)	OT Marques Ogden	Howard	
7 (218)	FR Malaefou MacKenzie	Southern California	

2002			
No.	Player	College	
1 (9)	DT John Henderson	Tennessee	
2 (40)	OT Mike Pearson	Florida	
3 (89)	LB Akin Ayodele	Purdue	
4 (108)	QB David Garrard	East Carolina	
4 (118)	TE Chris Luzar	Virginia	
6 (180)	DT Clenton Ballard	Texas State	
7 (222)	WR Kendall Newson	Middle Tenn. State	
7 (246)	CB Steve Smith	Oregon	
7 (247)	K Hayden Epstein	Michigan	

ZUUI —			
No.	Player	College	
1 (13)	DT Marcus Stroud	Georgia	
2 (43)	OT Maurice Williams	Michigan	
3 (73)	LB Eric Westmoreland	Tennessee	
3 (94)	S James Boyd	Penn State	
5 (142)	P David Leaverton	Tennessee	
6 (170)	G Chad Ward	Washington	
7 (213)	LB Anthony Denman	Notre Dame	
7 (233)	S Marlon McCree	Kentucky	
7 (235)	WR Richmond Flowers	Tenn. Chattanooga	
7 (241)	DT Randy Chevrier	McGill	

<b> 2000</b>			
No.	Player	College	
1 (29)	WR R. Jay Soward	Southern California	
2 (60)	G/C Brad Meester	Northern Iowa	
3 (92)	LB T.J. Slaughter	Southern Miss.	
4 (123)	OT Joe Chustz	Louisiana Tech	
5 (159)	CB Kiwaukee Thomas	Georgia Southern	
6 (196)	WR Emanuel Smith	Arkansas	
7 (236)	S Erik Olson	Colorado State	
7 (241)	DE Rob Meier	Washington State	
7 (243)	RB Shyrone Stith	Virginia Tech	
7 (245)	LB Danny Clark	Illinois	
7 (247)	T Mark Baniewicz	Syracuse	

	<del></del> 1999	
	1222	
No.	Player	College
1 (26)	CB Fernando Bryant	Alabama
2 (56)	DT Larry Smith	Florida State
3 (88)	G Anthony Cesario	Colorado State
4 (121)	DT Kevin Landolt	West Virginia
5 (160)	CB Jason Craft	Colorado State
6 (182)	DT Emarlos Leroy	Georgia
7 (242)	CB Dee Moronkola	Washington State
7 (246)	DE Chris White	Saginaw Valley State

	1998	
No.	Player	College
1 (9)	RB Fred Taylor	Florida
1 (25)	S Donovin Darius	Syracuse
2 (57)	CB Cordell Taylor	Hampton
3 (86)	QB Jonathan Quinn	Middle Tennessee
4 (101)	RB Tavian Banks	Iowa
4 (118)	DT Harry Deligianis	Youngstown State
5 (148)	C John Wade	Marshall
6 (179)	DE Lamanzer Williams	Minnesota
6 (182)	FB Kevin McLeod	Auburn
7 (192)	WR Alvis Whitted	NC State
7 (214)	LB Brandon Tolbert	Georgia

	——————————————————————————————————————	
No.	Player	College
1 (21)	DT Renaldo Wynn	Notre Dame
2 (50)	S Mike Logan	West Virginia
3 (79)	LB James Hamilton	North Carolina
4 (114)	DT Seth Payne	Cornell
5 (147)	TE Damon Jones	Southern Illinois
6 (184)	FB Daimon Shelton	Sacramento State
7 (221)	LB Jon Hesse	Nebraska

<b>—————————————————————————————————————</b>				
No.	Player	College		
1 (2)	LB <b>Kevin Hardy</b>	Illinois		
2 (33)	DE Tony Brackens	Texas		
2 (60)	C Michael Cheever	Georgia Tech		
3 (63)	CB Aaron Beasley	West Virginia		
4 (110)	WR Reggie Barlow	Alabama State		
5 (146)	OT Jimmy Herndon	Houston		
6 (170)	S John Fisher	Missouri Western State		
6 (185)	WR Chris Doering	Florida		
7 (227)	WR Clarence Jones	Tennessee State		
7 (228)	WR Gregory Spann	Jackson State		

1995			
	1222		
No.	Player	College	
1 (2)	OL Tony Boselli	Southern California	
1 (19)	RB James Stewart	Tennessee	
2 (40)	OT Brian DeMarco	Michigan State	
2 (64)	LB Bryan Schwartz	Augustana (S.D.)	
3 (71)	S Chris Hudson	Colorado	
4 (99)	QB Rob Johnson	Southern California	
4 (123)	DT Mike Thompson	Wisconsin	
5 (169)	FB Ryan Christopherson	Wyoming	
6 (172)	OT Marcus Price	Louisiana State	
7 (219)	WR Curtis Marsh	Utah	

# 1995 EXPANSION DRAFT

(February 15, 1995; alternated choices with Carolina)
(Draft round, position, player, former team) 1. QB Steve
Beuerlein, Arizona; 2. CB Corey Raymond, N.Y. Giants;
3. OT Jeff Novak, Miami; 4. DE John Duff, L.A. Raiders;
5. LB Keith Goganious, Buffalo; 6. LB Mark Williams,
Green Bay; 7. CB Al Jackson, Philadelphia; 8. C/OG
Mark Tucker, Arizona; 9. DT Paul Frase, N.Y. Jets; 10. G
Tom Myslinski, Chicago; 11. WR Willie Jackson, Dallas;
12. DB Othello Henderson, New Orleans; 13. LB Santo
Stephens, Cincinnati; 14. DB Darren Carrington, San Diego;
15. DB Michael Davis, Houston; 16. DB Dave Thomas,
Dallas; 17. RB Mazio Royster, Tampa Bay; 18. FB Le'Shal
Masston, Houston; 19. WR Charles Davenport, Pittsburgh;
20. S Monty Grow, Kansas City; 21. RB Marcus Wilson,
Green Bay; 22. LB Brant Boyer, Miami; 23. S Harry Colon,
Detroit; 24. TE Derek Brown, N.Y. Giants; 25. LB James
Williams, New Orleans; 26. G Eugene Chung, New England;
27. RB Reggie Cobb, Green Bay; 28. WR Desmond Howard,
Washington; 29. WR Kelvin Martin, Seattle; 30. WR Cedric
Tillman, Denver; 31. DB Rogerick Green, Tampa Bay.



# TRADE HISTORY



### 2020

- · March 18: CB A.J. Bouye to Denver for Broncos 4th-round (137) 2020 draft choice.
- · March 19: DL Calais Campbell to Baltimore for Ravens 5th (157)-round 2020 draft choice.
- · March 30: QB Nick Foles to Chicago for Bears 4th (140)-round 2020 draft choice.

### 2019

- May 26: Jaguars' 2nd (38)-round selection and 4th (109)-round selection to Oakland for Raiders 5th (140, RB Ryquell Armstead) and 7th (235, DL Dontavius Russell)-round picks.
   Oakland traded 38 to Buffalo who drafted OT Cody Ford and traded pick 109 to Indianapolis who drafted RB Khari Willis.
- · May 27: Jaguars' 7th (236)-round pick to Seattle for Seahawks 6th-round 2020 draft pick.
- · September 9: Jaguars' fifth-round (137) pick to Pittsburgh for QB Joshua Dobbs.
- October 15: Jaguars CB Jalen Ramsey to Rams for 2020 first-round pick (20), 2021 first-round pick and a 2021 fourth-round selection.

### 2018

- March 28: Jaguars' conditional 7th-round 2019 draft pick to Cleveland for QB Cody Kessler.
- · October 19: Jaguars' fith-round 2019 draft pick to Cleveland for RB Carlos Hyde.
- October 30: DE Dante Fowler Jr. to Los Angeles Rams for Los Angeles' 2019 third-round draft pick and a 2020 fifth-round pick

### 2017

- March 10: TE Julius Thomas to Miami for Miami's 7th (240)-round 2017 draft pick. Jaguars selected FB Marquez Williams.
- March 10: Jaguars' 7th-round 2018 draft pick to Miami for OT Branden Albert.
- April 28: Jaguars' 2nd (35)-round selection and 6th (187)-round selection to the Seattle Seahawks for the Seahawks' 2nd (34, OL Cam Robinson)-round selection. The Seahawks selected DT Malik McDowell with pick 35 and DB Mike Tyson with pick 187.
- Sept. 2: OL Luke Bowanko to Baltimore for Baltimore's 2019 7th-round draft pick.
- October 29: DE Chris Smith to Cincinnati Bengals for Cincinnati's 2018 7th-round pick (230, LB Leon Jacobs).
- October 28: Jaguars 6th-round 2018 draft pick to the Buffalo Bills for DT Marcell Dareus.

## 2016

• April 29: Jaguars' 2nd (38)-round selection and 5th (146)-round selection to the Baltimore Ravens for the Ravens' 2nd (36, LB Myles Jack)-round selection. The Ravens traded the 2nd (38)-round selection to the Dolphins who selected CB Xavien Howard. The Ravens selected LB Matt Judon with pick 146.

# 2015

- March 9: Jaguars' 4th (103)-round selection to New York Jets for New York Jets' 4th (104, S James Sample) and 7th (229, TE Ben Koyack)-round selections. The New York Jets selected QB Bryce Petty.
- Aug. 31: K Josh Scobee to Pittsburgh for Pittsburgh 6th (201st overall selection) round draft choice. Jaguars selected QB Brandon Allen.

### 2014

- March 11: QB Blaine Gabbert to San Francisco for San Francisco's 6th (205)-round 2014 draft pick and a conditional 2015 draft pick. Jaguars selected C Luke Bowanko in 2014 draft.
- $\cdot$  May 9: Jaguars' 3rd (70) and 5th (150 from Detroit)-round selections to San Francisco for San Francisco's 2nd (61, WR Allen Robinson)-round selection. San Francisco selected C Marcus Martin and DE Aaron Lynch.
- May 9: Jaguars' 4th (105) and 6th (179)-round selections to New England for New England's 3rd (93, G Brandon Linder). New England selected C Bryan Stork and G Jon Halapio.

### 2013

- April 28: Jaguars' 4th (98)-round selection to Philadelphia for Philadelphia's 4th (101) and 7th (210)-round selections.
- · Aug. 30: DT D'Anthony Smith to Seattle for conditional pick.
- · Oct. 2: OT Eugene Monroe to Baltimore for Baltimore's 2014 4th and 5th-round selections.

### 2012

- April 26: Jaguars' 1st (7) and 4th (101)-round selections to Tampa Bay for Tampa Bay's 1st (5, WR Justin Blackmon) -round selection. Tampa Bay selected SS Mark Barron and traded pick 101 to Denver, who selected CB Omar Bolden.
- Oct. 30: WR Mike Thomas to Detroit for a 2014 5th round selection.

### 2011

- April 28: Jaguars' 1st (16) and 2nd (49)-round selections to Washington for Washington's 1st (10, QB Blaine Gabbert)-round selection. Washington selected DE Ryan Kerrigan with selection 16 and traded pick 49 to Indianapolis, who selected G Ben Ijalana.
- April 29: Jaguars' 3rd (80) and 6th (182)-round selections to San Francisco for San Francisco's 3rd (76, G Will Rackley)-round selection. San Francisco selected S Chris Culliver and WR Ronald Johnson.
- $\cdot$  Sept. 3: A Jaguars conditional 2012 choice to New York Jets for S Dwight Lowery. Jets traded pick (214) to Indianapolis, who selected LB Tim Fugger.

### 2010

- April 23: DE Quentin Groves to Oakland for Dallas' 5th (158)-round selection. Jaguars later traded that selection to New Orleans for 2011 4th (121)-round selection.
- April 23: Jaguars' 4th (108)-round selection to Oakland for LB Kirk Morrison and New England's 5th (153, DE Austen Lane)-round selection. Oakland selected WR Jacoby Ford.
- $\cdot$  May 25: Jaguars' 2011 7th (218)-round selection to Miami for G Justin Smiley. Miami later traded selection to Green Bay which selected TE Ryan Taylor.
- Sept. 4: S Reggie Nelson to Cincinnati for DB David Jones and a conditional 2012 draft pick. Jaguars selected DT Jeris Pendleton.
- Oct. 18: S Anthony Smith to Green Bay for a conditional 2011 draft pick.

### 2009

- $\cdot$  April 9: DT Tony McDaniel to Miami for Miami's 7th (232)-round selection. Jaguars later traded pick 232 to New England.
- April 26: Jaguars traded Miami's 7th (232)-round selection and Jacksonville's 2010 2nd (44)-round selection to New England for Green Bay's 3rd (73, CB **Derek Cox**)-round selection. New England selected WR **Julian Edelman** with pick 232.
- $\cdot$  June 30: WR Dennis Northcutt to Detroit for S Gerald Alexander.
- · Sept. 6: Jaguars' 2010 7th (217)-round selection to Tampa Bay for QB Luke McCown.

#### 2008

- Feb. 29: Jaguars' 6th (193)-round selection to Minnesota for WR Troy Williamson. Minnesota selected WR Jaymar Johnson.
- March 1: DT Marcus Stroud to Buffalo for Baltimore's 3rd (71) and Chicago's 5th (143)-round selections. Buffalo later traded pick 71 back to Baltimore and pick 143 was traded to Dallas through Chicago.
- April 26: Jaguars' 1st (26), Baltimore's 3rd (71), and Jaguars' 3rd (89) and 4th (125)-round selections to Baltimore for Baltimore's 1st (8, DE Derrick Harvey)-round selection. Baltimore selected LB Tavares Gooden with pick 71 and traded picks 26, 89 and 173 to Houston for Houston's 1st (18)-round selection with which Baltimore selected QB Joe Flacco. Baltimore traded pick 125 to Oakland.
- April 26: Jaguars' 2nd (58), Seattle's 5th (158) and Jaguars' 2009 7th (217)-round selections to Tampa Bay for Tampa Bay's 2nd (52, DE Quentin Groves)-round selection. Tampa Bay selected WR Dexter Jackson with pick 58 and DB E.J. Biggers with 2009 pick 217, and traded pick 158 to Chicago.
- · April 27: Jaguars traded Chicago's 5th (143)-round selection to Dallas for Cleveland's



# TRADE HISTORY



5th (155, LB **Thomas Williams**) and Oakland's 7th (213, RB **Chauncey Washington**)-round selections. Dallas selected DB **Orlando Scandrick**.

#### 2007

- April 28: Jaguars' 1st (17)-round selection to Denver for Denver's 1st (21, S Reggie Nelson), 3rd (86) and 6th (198)-round selections. Denver selected DE Jarvis Moss. Jaguars later traded pick 86 to Baltimore and 98 to Atlanta.
- April 28: Jaguars traded Denver's 3rd (86)-round selection to Baltimore for Detroit's 4th (101, P Adam Podlesh) and Baltimore's 5th (166, DT Derek Landri) and 6th (203)-round selections. Baltimore selected OT Marshall Yanda. Jacksonville later traded pick 203 to Atlanta.
- April 29: Jaguars' 6th (194)-round selection and Denver's 6th (198)-round selection and Baltimore's 6th (203)-round selection to Atlanta for Atlanta's 5th (149, G Uche Nwaneri)-round selection. Atlanta selected DB David Irons with pick 194, C Doug Datish with 198 and DB Daren Stone with 203.
- Sept. 1: RB Alvin Pearman and a 2008 7th (233)-round selection to Seattle for a 2008 5th (158)-round selection. Seattle selected RB Justin Forsett. Pick 158 later traded through Tampa Bay to Chicago who selected TE Kellen Davis.

### 2006

- April 29: Jaguars' 3rd (92) and 4th (125)-round selections to Dallas for Dallas' 3rd (80, LB Clint Ingram)-round selection. Dallas selected DE Jason Hatcher and KR Skyler Green.
- April 30: Jaguars 6th (198)-round selection to San Francisco for San Francisco's 7th (213, DE James Wyche) and Jacksonville's 7th (236, CB Dee Webb)-round selections. San Francisco selected DE Melvin Oliver.

### 2005

- April 24: Jaguars' 4th (123)-round selection to New York Jets for Jets' 4th (127, RB Alvin Pearman) and Dallas' 6th (185, WR Chad Owens)-round selections. Jets selected DB Kerry Rhodes
- · Aug. 26: PK Seth Marler to Dallas for a 2006 6th (187, KR Chad Owens)-round selection.
- Oct. 6: Jaquars' 2006 7th (236)-round selection to San Francisco for LB Jamie Winborn.

#### 2004

- March 3: QB Mark Brunell to Washington for Washington's 3rd (72)-round selection. Jacksonville later traded pick to Green Bay who selected DT Donnell Washington.
- April 8: DB Jason Craft to New Orleans for New Orleans' 5th (150, DB Chris Thompson)-round selection.
- April 24: Jaguars' 3rd (70)-round and 4th (102)-round selections to Green Bay for Green Bay's 2nd (55, RB **Greg Jones**)-round selection. Green Bay selected DB **Joey Thomas** and traded pick 102 to Miami who selected DB **Will Poole**.
- April 24: Jaguars traded Washington's 3rd (72)-round selection to Green Bay for Green Bay's 3rd (86, LB Jorge Cordova) and 4th (118, DT Anthony Maddox)-round selections. Green Bay selected DT Donnell Washington.
- April 25: WR Kevin Johnson to Baltimore for Baltimore's 4th (120, WR Ernest Wilford)round selection.
- April 25: Jaguars' 6th (175) and 7th (210)-round selections to Houston for Tennessee's 5th (159, OT Sean Bubin)-round selection. Houston selected DB Jammal Lord and LB Raheem Orr.

### 2003

- April 27: Jaguars' 5th (143)-round selection to Chicago for Chicago's 6th (176, DE Brandon Green), New England's 6th (193, OT Marques Ogden) and Chicago's 7th (218, RB Malaefou Mackenzie)-round selections. Chicago selected WR Justin Gage.
- $\hbox{\bf \cdot Aug. 26:} \ {\sf Jaguars \ traded \ a \ 2004 \ conditional \ selection \ to \ Baltimore \ for \ DB \ \textbf{Anthony Mitchell.}$

### 2002

- April 20: Jaguars' 3rd (76)-round selection to Cleveland for LB Wali Rainer and Cleveland's 3rd (79)-round selection. Cleveland selected C Melvin Fowler.
- April 20: Jaguars traded Cleveland's 3rd (79)-round selection to Washington for Oakland's 3rd (89, LB Akin Ayodele)-round selection and Washington's 4th (118, TE Chris Luzar)-round selection. Washington selected DB Rashad Bauman.

• June 20: Jaguars' 2003 7th (222)-round selection to Seattle for DB Ike Charlton. Seattle selected PK Josh Brown.

### 2001

• April 22: Jaguars' 2002 5th (144)-round selection to New England for New England's 6th (170, G Chad Ward)-round selection. New England traded the pick to Denver, who selected WR Herb Haygood.

### 2000

· Aug. 16: Jaguars' 2001 4th (108)-round selection to Kansas City for G Brendan Stai.

### 1999

- April 18: Jaguars' 6th (195) and 7th (233)-round selections to Tampa Bay for Tampa Bay's 6th (182, DT Emarlos Leroy)-round selection. Tampa Bay selected RB Lamarr Green and RB Autry Denson.
- · Sept. 5: DB Cordell Taylor to Seattle for a 2000 conditional selection.
- Oct. 19: Jaguars' 2001 6th (174)-round selection to Tampa Bay for DE Regan Upshaw. Tampa Bay selected RB Jameel Cook.

### 1998

• Feb. 13: QB Rob Johnson to Buffalo for Buffalo's 1st (9, RB Fred Taylor) and 4th (101, RB Taylan Banks)-round selections.

#### 1997

- Aug. 24: DE Paul Frase to Green Bay for Green Bay's 1998 6th (182, RB Kevin McLeod)round selection.
- Aug. 24: OT Jimmy Herndon to Chicago for Chicago's 1998 7th (192, WR Alvis Whitted)-round selection.

#### 1996

- April 20: Jaguars' 3rd (79), 4th (113), 5th (134) and 5th (150)-round selections to Miami for Miami's 2nd (60, C Michael Cheever) and 4th (99)-round selections.
- April 21: Jaguars traded Miami's 4th (99)-round selection to Seattle for Seattle's 4th (110, WR Reggie Barlow) and 5th (146, OT Jimmy Herndon)-round selections.
- · May 31: DB Corey Raymond to Detroit for TE Ty Hallock.
- Aug. 26: Jaguars' 2007 7th (211)-round selection to Pittsburgh for TE Craig Keith. Pittsburgh traded pick to Kansas City, who selected C Ben Lynch.
- · Aug. 27: WR Mike Williams to Miami for TE Pete Mitchell.

### 1995

- April 21: Jaguars' 3rd (66) and 5th (170)-round selections to Green Bay for QB Mark Brunell. Green Bay selected RB William Henderson and RB Travis Jervey.
- April 22: Jaguars' 1st (31) supplemental, 3rd (97) supplemental, 4th (134) supplemental, and 1996 4th (113)-round supplemental selections to Kansas City for Kansas City's 1st (19, RB James Stewart)-round selection. Kansas City selected OT Trezelle Jenkins, LB Troy Dumas and QB Steve Stenstrom.
- April 22: Jaguars' 2nd (33)-round selection to New York Jets for Jets' 2nd (40, OL Brian DeMarco) and 3rd (71, DB Chris Hudson)-round selections. The Jets selected OT Matt O'Dwyer.
- April 23: Jaguars' 5th (136)-round selection and a 1996 6th (186)-round selection to Cleveland for Cleveland's 4th (123, DT Mike Thompson)-round selection. Cleveland selected DT Tau Pupua with pick 136, and Baltimore selected WR James Roe with 1996 pick 186.
- April 23: Jaguars' 6th (208) supplemental, 7th (210) and 7th (248) supplemental selections to Philadelphia for Philadelphia's 5th (169, RB Ryan Christophers) and 7th (219, WR Curtis Marsh)-round selections. Philadelphia selected RB Fred McCrary, RB Kevin Bouie, and OT Howard Smothers.



# **FREE AGENCY HISTORY**



# 2020

### **6 PLAYERS SIGNED**

Player	Position	Date Signed	Previous Team
Joe Schobert	LB	March 18	Cleveland
Rodney Gunter	DL	March 19	Arizona
Al Woods	DT	March 24	Seattle
Cassius Marsh	DE/LB	March 24	Arizona
Tyler Eifert	TE	March 24	Cincinnati
Rashaan Melvin	СВ	March 24	Detroit

### **3 PLAYERS LOST**

Player	Position	Date Signed	Previous Team
Seth DeValve	LB	March 20	Carolina
Nick O'Leary	DL	March 21	Las Vegas
Cedric Ogbuehi	DT	March 23	Seattle

# 2019

### **7 PLAYERS SIGNED**

Player	Position	Date Signed	Previous Team
Nick Foles	QB	March 14	Philadelphia
Geoff Swaim	TE	March 15	Dallas
Cedric Ogbuehi	OL	March 16	Cincinnati
Chris Conley	WR	March 16	Kansas City
Jake Ryan	LB	March 19	Green Bay
Alfred Blue	RB	April 1	Houston
Benny Cunningham	RB	April 2	Chicago

## **6 PLAYERS LOST**

Player	Position	Date Signed	New Team
Donte Moncrief	WR	March 14	Pittsburgh
Chris Reed	OL	March 18	Miami
Ereck Flowers	OL	March 18	Washington
Blake Bell	TE	April 2	Kansas City
Austin Seferian-Jenkins	TE	April 10	New England
T.J. Yeldon	RB	April 22	Buffalo

# 2018

### **7 PLAYERS SIGNED**

Player	Position	Date Signed	Previous Team
Don Carey	S	March 15	Detroit
D.J. Hayden	CB	March 15	Detroit
Niles Paul	TE	March 15	Washington
Andrew Norwell	G	March 15	Carolina
Cody Davis	S	March 15	L.A. Rams
Donte Moncrief	WR	March 15	Indianapolis
Austin Seferian-Jenkins	TE	March 15	New York Jets

### **6 PLAYERS LOST**

Player	Position	Date Signed	New Team
Aaron Colvin	СВ	March 15	Houston
Allen Robinson	WR	March 16	Chicago
Patrick Omameh	OL	March 16	New York Giants
Chad Henne	QB	March 16	Kansas City
Allen Hurns	WR	March 23	Dallas
Marcedes Lewis	TE	May 25	Green Bay

# 2017

### 9 PLAYERS SIGNED

Player	Position	Date Signed	Previous Team
A.J. Bouye	СВ	March 10	Houston
Calais Campbell	DL	March 10	Arizona
Barry Church	S	March 10	Dallas
Lerentee McCray	DE	March 10	Buffalo
Stefan Charles	DT	March 11	Detroit
Audie Cole	LB	March 11	Minnesota
Earl Watford	OL	March 11	Arizona
Josh McNary	LB	March 16	Indianapolis
Mychal Rivera	TE	March 23	Oakland

### **7 PLAYERS LOST**

Player	Position	Date Signed	New Team
Jonathan Cyprien	S	March 9	Tennessee
Luke Joekel	OT	March 9	Seattle
Prince Amukamara	CB	March 10	Chicago
Kelvin Beachum	OT	March 10	New York Jets
Joe Banyard	RB	March 17	Buffalo
Jordan Hill	DL	March 20	Detroit
Tyson Alualu	DT	March 21	Pittsburgh

# 2016

### **7 PLAYERS SIGNED**

Player	Position	Date Signed	Previous Team
Tashaun Gipson Sr.	S	March 10	Cleveland
Chris Ivory	RB	March 10	N.Y. Jets
Malik Jackson	DL	March 10	Denver
Brad Nortman	Р	March 10	Carolina
Prince Amukamara	CB	March 11	New York Giants
Mackenzy Bernadeau	OL	March 11	Dallas
Kelvin Beachum	OT	March 16	Pittsburgh

### **6 PLAYERS LOST**

Player	Position	Date Signed	Previous Team
Andre Branch	DE	March 16	Miami
Sam Young	Т	March 9	Miami
Bryan Anger	Р	March 23	Tampa Bay
Chris Clemons	DE	April 1	Seattle
Clay Harbor	TE	April 4	New England
Stefen Wisniewski	С	April 4	Philadelphia
Kelvin Beachum	OT	March 16	Pittsburgh





## 2015

### **8 PLAYERS SIGNED**

Player	Position	Date Signed	Previous Team
Sergio Brown	S	March 11	Indianapolis
Davon House	СВ	March 11	Green Bay
Jared Odrick	DL	March 11	Miami
Jermey Parnell	OT	March 11	Dallas
Dan Skuta	LB	March 11	San Francisco
Julius Thomas	TE	March 11	Denver
Bryan Walters	WR	March 13	Seattle
Stefen Wisniewski	С	April 18	Oakland

#### **6 PLAYERS LOST**

Player	Position	Date Signed	Previous Team
J.T. Thomas III	LB	March 10	New York Giants
Teddy Williams	СВ	March 12	Carolina
Cecil Shorts III	WR	March 16	Houston
Alan Ball	CB	March 27	Chicago
Jordan Todman	RB	March 30	Carolina
Jacques McClendon	G	April 22	Miami
Sherrod Martin	S	June 17	Chicago

## 2014

### **6 PLAYERS SIGNED**

Player	Position	Date Signed	Previous Team
Toby Gerhart	RB	March 11	Minnesota
Zane Beadles	G	March 12	Denver
Dekoda Watson	LB	March 12	Tampa Bay
Chris Clemons	DE	March 13	Seattle
Ziggy Hood	DT	March 13	Pittsburgh
Tandon Doss	WR	March 18	Baltimore

#### **5 PLAYERS LOST**

Player	Position	Date Signed	New Team
Taylor Price	WR	March 13	Seattle
Maurice Jones-Drew	RB	March 28	Oakland
Allen Reisner	TE	April 15	Minnesota
Kyle Love	DT	May 20	Kansas City
Bradon Deaderick	DT	June 3	New Orleans

## 2013

#### **7 PLAYERS SIGNED**

Player	Position	Date Signed	Previous Team
Geno Hayes	LB	March 13	Chicago
Alan Ball	DB	March 15	Houston
Justin Forsett	RB	March 15	Houston
Roy Miller III	DT	March 15	Tampa Bay
Sen'Derrick Marks	DT	April 2	Tennessee
Mohamed Massaquoi	WR	April 8	Cleveland
Marcus Trufant	CB	May 7	Seattle

### **6 PLAYERS LOST**

Player	Position	Date Signed	New Team
Derek Cox	СВ	March 13	San Diego
Terrance Knighton	DT	March 13	Denver
Greg Jones	FB	March 27	Houston
Rashad Jennings	RB	April 11	Oakland
Eben Britton	OL	April 16	Chicago
Jalen Parmelee	RB	May 8	Tennessee

## 2012

#### **5 PLAYERS SIGNED**

Player	Position	Date Signed	Previous Team
Chad Henne	QB	March 15	Miami
Laurent Robinson	WR	March 15	Dallas
Aaron Ross	DB	March 21	New York Giants
Naufahu Tahi	FB	May 7	Minnesota
Reggie Corner	CB	June 20	Buffalo

### 1 PLAYER LOST

Player	Position	Date Signed	New Team
Luke McCown	QB	June 7	New Orleans

## 2011

#### **10 PLAYERS SIGNED**

Player	Position	Date Signed	Previous Team
Paul Posluszny	LB	July 29	Buffalo
Clint Session	LB	July 29	Indianapolis
Jason Spitz	G/C	July 29	Green Bay
Drew Coleman	DB	July 30	New York Jets
Dawan Landry	S	July 30	Baltimore
Matt Turk	Р	July 31	Houston
Tony Moll	G/T	Aug. 10	Baltimore
Matt Roth	DE	Aug. 12	Cleveland
Gerris Wilkinson	LB	Aug. 13	New York Giants
Joey Haynos	TE	Aug. 21	Miami

#### **6 PLAYERS LOST**

Player	Position	Date Signed	Previous Team
Sean Considine	S	July 29	Carolina
Justin Durant	LB	July 29	Detroit
Bryan Anger	Р	March 23	Tampa Bay
Chris Clemons	DE	April 1	Seattle
Clay Harbor	TE	April 4	New England
Stefen Wisniewski	С	April 4	Philadelphia
Kelvin Beachum	OT	March 16	Pittsburgh





## FREE AGENCY HISTORY

## 2010

#### **3 PLAYERS SIGNED**

Player	Position	Date Signed	Previous Team
Kassim Osgood	WR	March 6	San Diego
Aaron Kampman	DE	March 7	Green Bay
Freddy Keiaho	LB	Aug. 26	Indianapolis

#### 1 PLAYER LOST

Player	Position	Date Signed	Previous Team
Clint Ingram	LB	May 19	New Orleans

## 2009

#### **2 PLAYERS SIGNED**

Player	Position	Date Signed	Previous Team
Sean Considine	S	Feb. 27	Philadelphia
Tra Thomas	OT	March 9	Philadelphia

#### **4 PLAYERS LOST**

Player	Position	Date Signed	New Team
Mike Peterson	LB	March 10	Atlanta
Gerald Sensabaugh	S	March 10	Dallas
Khalif Barnes	OT	March 14	Oakland
Pierson Prioleau	S	March 26	New Orleans

## 2008

#### **5 PLAYERS SIGNED**

Player	Position	Date Signed	Previous Team
Cleo Lemon	QB	Feb. 29	Miami
Jerry Porter	WR	Feb. 29	Oakland
Drayton Florence	CB	March 1	San Diego
Jimmy Kennedy	DT	March 5	Chicago
Pierson Prioleau	S	April 29	Washington

#### **8 PLAYERS LOST**

Player	Position	Date Signed	New Team
Ernest Wilford	WR	March 1	Miami
Sammy Knight	S	March 4	New York Giants
LaBrandon Toefield	RB	March 10	Carolina
Bobby McCray	DE	March 11	New Orleans
Quinn Gray	QB	March 24	Houston
Shantee Orr	LB	March 24	Cleveland
Aaron Glenn	CB	April 7	New Orleans
Terry Cousin	S	May 23	Cleveland

## 2007

### **2 PLAYERS SIGNED**

Player	Position	Date Signed	Previous Team
Tony Pashos	OT	March 2	Baltimore
Dennis Northcutt	WR	March 5	Cleveland

#### **3 PLAYERS LOST**

Player	Position	Date Signed	New Team
Kyle Brady	TE	March 3	New England
Deon Grant	S	March 9	Seattle
Cortez Hankton	WR	April 17	Minnesota

## 2006

### **5 PLAYERS SIGNED**

Player	Position	Date Signed	Previous Team
Brian Williams	СВ	March 11	Minnesota
Stockar McDougle	0T	March 16	Miami
Nick Greisen	LB	April 28	New York Giants
Randy Hymes	WR	May 18	Baltimore
Troy Edwards	WR	May 19	Detroit

#### **6 PLAYERS LOST**

Player	Position	Date Signed	Previous Team
Akin Ayodele	LB	March 13	Dallas
Jamie Winborn	LB	April 3	Tampa Bay
Kenny Wright	CB	April 3	Washington
Deke Cooper	S	April 5	Miami
Mike Pearson	OT	April 29	Miami
Ephraim Salaam	OT	April 29	Miami

## 2005

#### **3 PLAYERS SIGNED**

Player	Position	Date Signed	Previous Team
Reggie Hayward	DE	March 2	Denver
Kenny Wright	СВ	March 31	Houston
Tony Williams	DT	April 6	Cincinnati

### 1 PLAYER LOST

Player	Position	Date Signed	Previous Team
Bob Whitfield	OT	May 4	New York Giants





## 2004

#### **8 PLAYERS SIGNED**

Player	Position	Date Signed	Previous Team
Todd Yoder	TE	March 5	Tampa Bay
Tommy Hendricks	LB	March 8	Miami
Mike Compton	OT	March 9	New England
Lewis Sanders	DB	March 9	Cleveland
Deon Grant	S	March 10	Carolina
Juran Bolden	CB	March 24	Atlanta
<b>Greg Favors</b>	LB	March 24	Carolina
Doug Johnson	QB	April 28	Atlanta

### **4 PLAYERS LOST**

Player	Position	Date Signed	Previous Team
Leander Jordan	OT	March 4	San Diego
Fernando Bryant	СВ	March 5	Detroit
Danny Clark	LB	March 12	Oakland
Jamar Nesbit	G/C	March 29	New Orleans

## 2003

### **4 PLAYERS SIGNED**

Player	Position	Date Signed	Previous Team
Mike Peterson	LB	March 13	Indianapolis
Keith Mitchell	LB	March 14	Houston
Hugh Douglas	DE	March 15	Philadelphia
Marc Edwards	FB	March 15	New England

### **6 PLAYERS LOST**

Player	Position	Date Signed	New Team
Zach Wiegert	OT	March 3	Houston
Patrick Johnson	WR	March 11	Washington
John Wade	С	March 12	Tampa Bay
Bobby Shaw	WR	March 18	Buffalo
Todd Fordham	OL	March 20	Pittsburgh
Wali Rainer	LB	April 7	Detroit

## 2002

## **4 PLAYERS SIGNED**

Player	Position	Date Signed	Previous Team
Patrick Johnson	WR	March 18	Baltimore
<b>Bobby Shaw</b>	WR	April 3	Pittsburgh
Chris Naeole	G	April 5	New Orleans
<b>Detron Smith</b>	FB	April 8	Denver

#### **5 PLAYERS LOST**

Player	Position	Date Signed	New Team
Renaldo Wynn	DE	March 28	Washington
Mike Hollis	K	April 9	Buffalo
Jeff Posey	LB	April 18	Houston
Sean Dawkins	WR	April 28	Minnesota
Jonathan Quinn	QB	May 1	Kansas City

## 2001

### **O PLAYERS SIGNED**

#### **4 PLAYERS LOST**

Player	Position	Date Signed	New Team
Mike Logan	S	April 2	New Orleans
Bryan Barker	Р	April 12	Washington
Todd Fordham	OL	April 17	Denver
Daimon Shelton	FB	May 23	Chicago

## 2000

#### **2 PLAYERS SIGNED**

Player	Position	Date Signed	Previous Team
Jamie Martin	QB	Feb. 22	Cleveland
Hardy Nickerson	LB	Feb. 22	Tampa Bay

#### **7 PLAYERS LOST**

Player	Position	Date Signed	Previous Team
James Stewart	RB	Feb. 15	Detroit
Jay Fiedler	QB	Feb. 22	Miami
Rich Tylski	G	Feb. 29	Pittsburgh
Regan Upshaw	DE	March 1	Oakland
Joe Patton	OT	March 16	San Diego
Dave Thomas	CB	April 7	New York Giants
Ben Coleman	OL	June 15	San Diego

## 1999

### **3 PLAYERS SIGNED**

Player	Position	Date Signed	Previous Team
Gary Walker	DT	Feb. 12	Tennessee
Carnell Lake	S	Feb. 13	Pittsburgh
Kyle Brady	TE	Feb. 16	New York Jets

### 9 PLAYERS LOST

Player	Position	Date Signed	Previous Team
Zack Crockett	FB	March 16	Oakland
Fernando Smith	DE	March 19	Baltimore
Pete Mitchell	TE	March 24	New York Giants
John Jurkovic	DT	March 26	Cleveland
Brian DeMarco	OL	April 2	Cincinnati
Travis Davis	S	April 19	Pittsburgh
Troy Sadowski	TE	April 21	Washington
Chris Hudson	S	April 22	Chicago
Kelvin Pritchett	DT	April 27	Detroit





## 1998

### **2 PLAYERS SIGNED**

Player	Position	Date Signed	Previous Team
Bryce Paup	LB	Feb. 16	Buffalo
Quentin Neujahr	С	March 3	Baltimore

#### **7 PLAYERS LOST**

Player	Position	Date Signed	Previous Team
Ty Hallock	FB	Feb. 16	Chicago
Natrone Means	RB	March 6	San Diego
Derek Brown	TE	May 13	Oakland
Dave Widell	С	May 13	Atlanta
Esera Tuaolo	DT	May 14	Atlanta
Randy Jordan	RB	June 2	Oakland

## 1997

### 1 PLAYER SIGNED

Player	Position	Date Signed	Previous Team
Deon Figures	СВ	March 5	Pittsburgh

### 1 PLAYER LOST

Player	Position	Date Signed	New Team
Ernie Logan	DE	March 20	New York Jets

## 1996

### **5 PLAYERS SIGNED**

Player	Position	Date Signed	Previous Team
Leon Searcy	OT	Feb. 18	Pittsburgh
Eddie Robinson	LB	March 1	Houston
Keenan McCardell	WR	March 2	Baltimore
Todd Philcox	QB	April 11	Tampa Bay
John Jurkovic	DT	April 13	Green Bay

### **5 PLAYERS LOST**

Player	Position	Date Signed	New Team
Eugene Chung	G	March 20	San Francisco
Steve Beuerlein	QB	April 3	Carolina
Darren Carrington	S	April 22	Oakland
Tom Myslinksi	G	April 24	Pittsburgh
Desmond Howard	WR	July 12	Green Bay

## 1995

### 12 PLAYERS SIGNED

Player	Position	Date Signed	Previous Team	
Shawn Bouwens	G	Feb. 28	Detroit	
Don Davey	DT	Feb. 28	Green Bay	
Joel Smeenge	DE	Feb. 28	New Orleans	
Vinnie Clark	СВ	March 3	New Orleans	
Bryan Barker	Р	March 7	Philadelphia	
Kelvin Pritchett	DT	March 11	Detroit	
Jeff Lageman	DE	March 14	New York Jets	
Mickey Washington	СВ	March 14	Buffalo	
Dave Widell	С	March 15	Denver	
Mike Dumas	S	April 24	Buffalo	
Mike Williams	WR	May 4	Miami	
Ernest Givins	WR	June 2	Houston	

## **ALL-TIME ALPHABETICAL ROSTER**

(active one or more games on the 53-man roster)

		— A —	_
Adams, Blue Akbar, Hakim Alexander, Dan Alexander, D.J. Alexander, Gerald Alexis, Rich Allen, Dakota Allen, David Allen, Josh Allen, Russell Alualu, Tyson Amukamara, Prince Anderson, Curtis Anger, Bryan Angulo, Richard Ankou, Eli Armour, JoJuan Armbrister, Thurstor Armstead, Ryquell Ash, Richard Asper, Mark Ayodele, Akin	CB LB LB LB S RB LB CB CB CB P T T T S LB DT CLB	Cincinnati Washington Nebraska Oregon State Louisiana State Boise State Washington Texas Tech Kansas State Kentucky San Diego State California Nebraska Pittsburgh California W. New Mexico UCLA Miami (Ohio) Miami (Fla.) Temple Western Michigan Oregon Purdue	2003 2003 2003 2002 2019 2019 2019 2005-06 2019 2003-04 2019 2009-13 2010-16 2016 1997 2012-15 2007-08 2017-18 1999 2015 2019 2019 2019 2019 2015 2019 2019 2019 2019 2019 2019 2019 2019
Babin, Jason Baldridge, Daniel Ball, Alan Ballard, Clenton Baniewicz, Mark Banks, Tavian Banyard, Joe Barker, Bryan Barlow, Reggie Barnes, Khalif Barnes, Lionel Bartu, Joplo Battles, Ainsley Beachum, Kelvin Beadles, Zane Bean, Robert Beasley, Aaron Beekman, Josh Bell, Blake Bell, Ricky Benn, Arrelious Benntet, Michael Bentley, Kevin Beuerlein, Steve Black, Jordan Blackmon, Justin Blackmon, Justin Blade, Willlie Blade, Willlie Blade, Antwon Board, C.J. Bohanon, Tommy Bolden, Juran Bolen, Brock Borders, Breon	DE DOT CB DT CB DT RB RB P WR OT LB S OT OG CB TCB WR DT LB S OT GB TCB WR CB DTB WR FB CB FB CB	Western Michigan Marshall Illinois SW Texas State Syracuse Iowa Texas-El Paso Santa Clara Alabama State Washington LaMonroe Texas State Vanderbilt Southern Methodis Utah Mississippi State West Virginia Boston College Oklahoma North Carolina St. Illinois Ohio State Northwestern Notre Dame Notre	2010, 12 2013-14 2002 2000-01 1998-99 2015 1995-2000 1996-2000 2005-08 2003-04 2010-02 st 2016 2014-15 2002 1996-2001 2018 1996 2016 17 2015, 17 2011 1995 2008-10 2012-14 2004 2012 2019 2017-18



# **ALL-TIME ALPHABETICAL ROSTER**



											_
Bortles, Blake	QB	UCF	2014-18	Cornish, Frank*	С	UCLA	1995	Gildon, Jason	DE	Oklahoma State	2004
Boselli, Tony	OT LB	Southern Cal. UCLA	1995-2001 2011-12	Cosby, Quan	WR CB	Texas South Carolina	2012 2005-07	Giles-Harris, Joe	LB FS	Duke	2019 2016-18
Bosworth, Kyle Bouman, Todd	QB	St. Cloud State	2007. 10	Cousin, Terry Cox, Derek	CB	William & Mary	2005-07	Gipson, Tashaun Givins, Ernest	WR	Wyoming Louisville	1995
Bouwens, Shawn	G	Nebraska Wesleya	an 1995	Cox, Kennard	DB	Pittsburgh	2008-09	Glenn, Aaron	CB	Texas A&M	2007
Bouye, A.J. Bowanko, Luke	CB OL	Central Florida Virginia	2017-19 2014-16	Cox, Renard Craft, Jason	DB CB	Maryland Colorado State	2001 1999-2003	Goebel, Brad Goganious, Keith	QB LB	Baylor Penn State	1995 1995
Bowen, Alvin	LB	lowa State	2010	Crockett, Zack	FB	Florida State	1998	Goode, Najee	LB	West Virginia	2019
Boyer, Brant	LB	Arizona	1995-2000	Criss, Shad	CB	Missouri	2000	Graham, Kent	QB	Ohio State	2002
Boyd, Danny Boyd, James	PK S	Louisiana State Penn State	2002 2001-02	Cunningham, Richie Curry, Eric	DE DE	SW Louisiana Alabama	2002 1998-99	Graham, Roger Grant, Corey	RB RB	New Haven Auburn	1996 2015-18
Boykin, Deral	S	Louisville	1995	Cutrera, Jacob	LB	Louisiana State	2010	Grant, Deon	S	Tennessee	2004-06
Brackenridge, Tyron		Washington State	e 2009-10 1996-2003	Cyprien, Johnathan	SS	Florida International	2013-16	Gratz, Dwayne	CB RB	Connecticut	2013-16 2015
Brackens, Tony Bradfield, Cameron	DE OT	Texas Grand Valley St.			_	D —		Gray, Jonas Gray, Quinn	QB	Notre Dame Florida A&M	2003-07
Brady, Kyle	TE	Penn State	1999-2006	Daniels, Torrance	LB	Harding	2009	Green, Donny	LB	Virginia	2001
Branch, Andre Brewster, Mike	DE G/C	Clemson Ohio State	2012-15 2012-13	Dareus, Marcell Darius, Donovin	DT S	Alabama Syracuse	2017-19 1998-2006	Green, Brandon Green, Rogerick	DE CB	Rice Kansas State	2003-04 1995
Britton, Eben	OT	Arizona	2009-12	Davis, Carl	DT	lowa	2019	Greene, Courtney	S	Rutgers	2009-11
Brooks, Bobby	LB	Fresno State	2002	Davis, Cody	S	Texas Tech	2018-19	Greene Sr., Rashad		Florida State	2015-18
Brooks, Bucky Broussard, John	CB WR	North Carolina San Jose State	1996-97 2007	Davey, Don Davis, Akeem	DT S	Wisconsin Memhis	1995-98 2016	Greisen, Nick Griffin, Chris	LB FB/TE	Wisconsin New Mexico	2006 1996
Brown, Arthur	LB	Kansas State	2016	Davis, Andre	DT	Southern	1996	Griffith, Rich	TE	Arizona	1995-2000
Brown, Blair Brown, C.C.	LB S	Ohio Louisiana-Layfayette	2017-18	Davis, Jim Davis, Ryan	DE DE	Virginia Tech Bethune-Cookmai	2005	Grimes, Jonathan Grinnage, David	RB TE	William & Mary NC State	2012 2018
Brown, Chris	CB	Alabama-Birminghar		Davis, Travis	S	Notre Dame	1995-98	Groves, Quentin	DE	Auburn	2008-09
Brown, Delvin	S	Miami (Fla.)	2001	Dawkins, Sean	WR	California	2001	Grow, Monty	S	Florida	1995
Brown, Derek Brown, Mike	TE WR	Notre Dame Liberty	1995-97 2012-14	Day, Sheldon Deaderick, Brandon	DT DE	Notre Dame Alabama	2016-17 2013	Guy, Winston	S	Kentucky	2013-14
Brown, Milford	G	Florida State	2008	DeLong, Greg	TE	North Carolina	2000		_	H —	
Brown, Sergio	S	Notre Dame	2015	DeMarco, Brian	ΟŢ	Michigan State	1995-98	Hall, Dana	S	Washington	1996-97
Bruce, Mkristo Brunell. Mark	DE QB	Washington State Washington	1995-2003	DeValve, Seth Devine, Kevin	TE CB	Princeton California	2019 1997-98	Hall, Ray Hallock, Ty	DT FB/TF/H	Washington State  Michigan State	e 1995 1996-97
Bryan, Taven	DL	Florida	2018-19	Dickerson, Bryan	FB	Eastern Kentucky	y 1995	Hamilton, James	LB	North Carolina	1997-98
Bryant, Fernando	CB DE	Alabama Texas A&M	1999-2003 2014	Dillard, Jarett Dingle, Nate	WR LB	Rice Cincinnati	2009, 11 1996	Hamlin, Michael	S DE	Clemson Michigan State	2010 1996
Bryant, Red Bullard, Kendricke	WR	Arkansas State	1996	Douglas, Henry	WR	North Carolina A&		Hammonds, Juan Hankton, Cortez	WR	Michigan State Texas Southern	2003-06
Burley, Marcus	CB	Delaware	2013	Douglas, Hugh	DE	Central State	2003	Hanson, Chris	P_	Marshall	2001-06
Burnett, Chester Burton, Stephen	MLB WR	Arizona West Texas A&M	1999 2013	Douzable, Leger Dukes, Chad	DT RB	Central Florida Pittsburgh	2010-11 2000	Harbor, Clay Hardy, Kevin	TE LB	Missouri State Illinois	2013-15 1996-2001
Burton, otephen	****	_	2010	Dumas, Mike	S	Indiana	1995	Harris, Chris	DB	Louisiana-Monro	e2012
Cain Jaramy	LS —	· C —	2009-12	Dunbar, Vaughn	RB LB	Indiana	1995 2007-10	Harris, DuJuan	RB CB	Troy New Mexico St.	2011 2014
Cain, Jeremy Calitro, Austin	LB	Massachusetts Villanova	2019	Durant, Justin	LD	Hampton	2007-10	Harris, Jeremy Harris, Mike	CB	Florida State	2012-13
Campbell, Calais	DL	Miami	2017-19	E		E —	2212	Harris, Nick	Р	California	2011
Campbell, Tommie Cann, A.J.	CB G	California (PA) South Carolina	2014 2015-19	Ebert, Jeremy Edds, A.J.	WR LB	Northwestern Iowa	2013 2014	Harrison, Ronnie Hart, Larry	S DE	Alabama Central Arkansa:	2018-10
Carney, John	PK	Notre Dame	2007	Edwards, Marc	FB	Notre Dame	2003-04	Harrington, Chris	DE	Texas A&M	2009
Carey, Don	S S	Norfolk State	2010	Edwards, Trent	QB	Stanford	2010 2003-04	Harvey, Derrick	DE	Florida	2008-10
Carrington, Darren Carroll, Ahmad	CB	Northern Arizona Arkansas	2006	Edwards, Troy Elliott, Kevin	WR WR	Louisiana Tech Florida A&M	2012	Haslam, Kevin Hatchette, Matthew	OL WR	Rutgers Langston	2010 2003
Carter, Bernard	LB	East Carolina	1995	Ellis, Alex	TE	Tennessee	2016	Hawkins, Brent	DE	Illinois State	2006-07
Carter, Delone Cesario, Anthony	RB G	Syracuse Colorado State	2013 1999	Ellison, Atiyyah Epstein, Hayden	DT PK	Missouri Michigan	2008-09 2002	Hayden, D.J. Hayes, Geno	CB LB	Houston Florida State	2018-19 2013-14
Chambers, Derrick	ОТ	Florida	2001-02	Ervin, Tyler	RB	San Jose State	2019	Hayes, Tae	CB	Appalachian State	
Chamblin, Corey	CB	Tennessee Tech	1999	Estandia, Greg	TE	Nevada-Las Vega		Hayward, Reggie	DE	Iowa State Jacksonville St.	2005-09
Chanoine, Roger Charles, Jamaal	OT RB	Temple Texas	2002 2018	Estes, John Evans, Josh	C FS	Hawaii Florida	2011 2013-15	Heath, T.J. Henderson, John	CB DT	Tennessee	2011 2002-09
Charlton, Ike	CB	Virginia Tech	2002			F		Hendricks, Tommy	LB	Michigan	2004
Chark Jr, DJ Chase, Martin	WR DT	LSŪ Oklahoma	2018-19 2005	Favors, Greg	LB —	Mississippi State	2007-05	Henne, Chad Herndon, Jimmy	QB OT	Michigan Houston	2012-17 1996
Cheever, Michael	С	Georgia Tech	1996-98	Fiedler, Jay	QB	Dartmouth	1999	Herndon, Tre	CB	Vanderbilt	2018-19
Chick, John	DE	Utah State	2011-12	Figures, Deon Fleming, Jamell	CB	Colorado	1997-98	Hill, Bronson	RB	Eastern Michigar	
Christopherson, Ryan Chung, Eugene	G	Wyoming Virginia Tech	1995-96 1995	Fletcher, Derrick	CB G	Oklahoma Bavlor	2013 2004-05	Hill, Jordan Hill, Jason	DT WR	Penn State Washington State	2016 e 2010-11
Chung, Eugene Church, Barry	S	Toledo	1995 2017-18	Florence, Drayton	СВ	Baylor Tuskegee	2008	Holba, Colin	LS	Louisville	2017
Clark, Danny Clark, Reggie	LB LB	Illinois North Carolina	2000-03 1995-96	Flowers, Ereck Foles, Nick	OL QB	Miami (Fla.) Arizona	2018 2019	Hollis, Mike Holmes, Jaret	PK PK	Idaho Auburn	1995-2001 2001
Clark, Vinnie	CB	Ohio State	1995-96	Forbath, Kai	K	UCLA	2018	Holt, Torry	WR	North Carolina S	t. 2009
Clemons, Chris Clemons, Toney	DE WR	Georgia Colorado	2014-15 2012	Fordham, Todd	G/OT G	Florida State Hawaii	1997-2002 2009	Hood, Ziggy House, Davon	DT CB	Missouri New Mexico St.	2014 2015-16
Cloherty, Colin	TE	Brown	2011-12	Forney, Kynan Forsett, Justin	RB	California	2013	Howard, Chris	RB	Michigan	1998-2000
Cobb, Reggie*	RB	Tennessee	1995	Fortt, Khairi	LB	California	2014	Howard, Desmond	WR	Michigan	1995
Coe, Michael Cole, Keelan	DB WR	Alabama State Kentucky Wesleyar	2009-10 - 2017-19	Fournette, Leonard Fowler Jr., Dante	RB DE	LSU Florida	2017-19 2016-18	Hudson, Chris Hughes, Nate	S WR	Colorado Alcorn State	1995-98 2008-09
Cohen, Landon	DT	Ohio	2010	Franklin, Brad	CB	Louisiana-Lafayette	2003	Humphrey, Deon	LB	Florida State	2003
Coleman, Ben	G CB	Wake Forest	1995-99 2011	Franklin, Stephen Frase, Paul	LB DE/DT	Southern Illinois	2011 1995-96	Hunter, Wayne	OT G/C	Hawaii	2006 1995-97
Coleman, Drew Coleman, Marco	DE	Texas Christian Georgia Tech	2002	Freeman, Eddie	DL/DI	Syracuse Alabama-Birminghar		Huntington, Greg Hurns, Allen	WR	Penn State Miami	2014-17
Colinet Stalin	DE	Boston College	2002	Fuamatu-Ma'afala, Chris		Utah	2003-04	Hyde, Carlos	RB	Ohio State	2018
Collier, Richard Collins, Nate	OT DT	Valdosta State Virginia	2006-08 2010-11	Fudge, Jamaal Furrer, Will	S QB	Clemson Virginia Tech	2006-07 1998			1—	
Colon, Harry	S	Missouri	1995	. arron mit	QD.	_	.,,,	Ingram, Clint	LB	Oklahoma	2006-09
Colvin, Aaron	CB	Oklahoma	2014-17	Cabbont Blains	<b>—</b>	G —	2011 12	Ingram, Steve	G/OT	Maryland	1999
Combs, Chris Compton, Mike	DE G	Duke West Virginia	2002 2004	Gabbert, Blaine Gardner, Isaiah	QB CB	Missouri Maryland	2011-13 2008	Inzer, Drew Irvin, Corvey	C/G DT	Brown Georgia	2002 2011
Conley, Chris	WR	Georgia	2019	Garrard, David	QB	East Carolina	2002-10	Issac, Rod	DD	Middle Tenn. St.	2011
Connolly, Dan Considine, Sean	G S	SE Missouri St. Iowa	2005 2009-10	Gayle, Rashid George, Jeremiah	CB LB	Boise State Iowa State	1996 2014	Ivory, Chris Iwuh, Brian	RB LB	Tiffin Colorado	2016-17 2006-09
Cooke, Logan	Р	Mississippi State	2018-19	Gerhart, Toby	RB	Stanford	2014-15				2000 07
Cooper, Deke Cooper, Marquis	S LB	Notre Dame Washington	2003-05 2007	Gibson, Damon	WR/KR LB		2001-02 2003-07	Jack, Myles	LB —	J — UCLA	2016-19
Cordova, Jorge	LB	Nevada-Reno	2004-07	Gilbert, Tony Gilchrist, Marcus	S	Georgia Clemson	2019	Jack, Myles Jackson, Chevis	CB	Louisiana State	2016-19
•											



# **ALL-TIME ALPHABETICAL ROSTER**



Jackson, Grady	DT	Knoxville	2007	Marsh, Curtis	WR	Utah	1995-96			_
Jackson, Jerrell	WR	Missouri	2012	Marshall, Brandon	LB	Nevada	2012	01:1	_	0-
Jackson, Lenzie Jackson, Malik	WR DL	Arizona State Tennessee	1999 2016-18	Marshall, Nick Martin, Jamie	CB QB	Auburn Weber State	2015 1998, 2000	Odrick, Jared Ogden, Marques	DL OL	Penn State 2015-16 Howard 2003
Jackson, Willie	WR	Florida	1995-97	Martin, Sherrod	S	Troy	2014	Ogbuehi, Cedric	OL OL	Texas A&M 2019
Jacobs, Leon	LB	Wisconsin	2018-19	Marts, Lonnie	LB	Tulane	1999-2000	O'Leary, Nick	TĒ	Florida State 2019
Jacobs, Nic	TE	McNeese State	2014-15	Mason, Eddie	LB	North Carolina	1998	Oliver, Josh	ŢΕ	San Jose State 2019
James, William	CB	Western Illinois	2008	Mason, Michael	DE	Kentucky State	2000	Olson, Erik	S	Colorado State 2000
Janes, Ron Jennings, Rashad	FB RB	Missouri Liberty	1998 2009-10,12	Massey, Robert Maston, Le'Shai	CB FB	NC Central Baylor	1996 1995-96	Omameh, Patrick Orr, Shantee	OL LB	Michigan 2016-18 Michigan 2007
Jensen, Marcel	TE	Fresno State	2014	Mathis, Rashean	CB/S	Bethune-Cookma		Orzech, Matt	LS	Azusa Pacific 2019
Joeckel, Luke	ÓΤ	Texas A&M	2013-16	Matthews, John	WR	San Diego	2010	Onobun, Fendi	TE	Houston 2011
Johnson, Anthony	RB	Notre Dame	2000	Matthews, Steve	QB	Memphis	1997	Osgood, Kassim	WR	San Diego State 2010-11
Johnson, James-Mi		Nevada	2015	Mayfield, Corey	DT	Oklahoma	1995	O'Shaughnessy, James		Illinois State 2017-19
Johnson, Josh Johnson, Kevin	CB WR	Purdue Syracuse	2016 2003	McBath, Darcel McBride, Trumaine	S CB	Texas Tech Mississippi	2011 2011	Owens, Chad Owens, Montell	FB	Hawaii 2005-07 Maine 2006-11
Johnson, Patrick	WR	Oregon	2003	McCaffrey, Max	WR	Duke	2017	Owusu-Ansah, Akwasi		Indiana (Pa.) 20011
Johnson, Rob	QB	Southern Cal.	1995-97	McCardell, Keenan		Nevada-Las Vegas		Overton, Matt	ĹS	Western Washington 2017-18
Johnson, Storm	RB	Central Florida	2014	McClain, Jimmy	LB	Troy State	2004	Ozigbo, Devine	RB	Nebraska 2019
Johnson, Tommy	CB	Alabama	1995	McClendon, Jacques		Tennessee	2013-14		_	P —
Jones, Abry Jones, Brian	DT TE	Georgia Arkansas-Pine Bluf	2013-19	McCown, Luke McCoy, Chris	QB DE	Louisiana Tech Middle Tennesse	2009-11	Palmer, Jordan	QB	Texas-El Paso 2012
Jones, Charles	ΤĒ	Tulane	2019	McCray, Bobby	DE	Florida	2004-07	Palmer, Tobais	WR	North Carolina State 2013
Jones, Damon	ΤĒ	Southern Illinois		McCray, Demetrius		Appalachian State		Parker, Chris	RB	Marshall 1997
Jones, David	CB	Wingate	2010-11	McCray, Lerentee	LB	Florida	2017-19	Parker, Ricky	CB	San Diego State 1997
Jones, George	RB	San Diego State		McCree, Marlon	S	Kentucky	2001-03	Parmele, Jalen	RB	Toledo 2012
Jones, Greg	FB/RB LB	Florida State	2004-12 2012	McDaniel, Tony McDougle, Stockar	DT G	Tennessee Oklahoma	2006-08 2006-07	Parnell, Jermey	OT OT	Mississippi 2015-18 Illinois 2007-08
Jones III, Greg Jones, Matt	WR	Michigan State Arkansas	2005-08	McElmurry, Blaine	S	Montana	1998-99	Pashos, Tony Pasztor, Austin	G	Virginia 2012-14
Jones-Drew, Maurice		UCLA	2006-13	McGee, Scotty	RS/CB	James Madison	2010	Patmon, Tyler	СВ	Oklahoma State 2017-18
Jordan, Leander	G/OT	Indiana (Pa.)	2002	McManus, Tom	LB	Boston College	1995-99	Patterson, Elton	DE	Central Florida 2004
Jordan, Randy	RB	North Carolina	1995-97	McNichols, Jeremy		Boise State	2019	Paul, Niles	TE	Nebraska 2018
Joseph, Elvis	RB	Southern Eastern Illinois	2001-02	McQuistan, Paul	OL DB	Weber State	2009	Paup, Bryce	LB	Northern Iowa 1998-99
Jurkovic, John	DT	Lastelli ittiiiois	1996-98	Means, Natrone Meester, Brad	RB C/G	North Carolina Northern Iowa	1996-97 2000-13	Payne, Donald Payne, Seth	LB DT	Stetson 2017-19 Cornell 1997-200
	_	K —		Meier, Rob	DL	Washington Stat		Pearman, Alvin	RB	Virginia 2005-06, 2008
Kadela, Dave	OT	Virginia Tech	2002	Mickens, Jaydon	WR	Washington	2017-18	Pearson, Mike	OT	Florida 2002-05
Kampman, Aaron	DE ,	lowa	2010	Middleton, Doug	S	Appalachian State		Pelshak, Troy	LB	North Carolina A&T2000
Karim, Deji	RB/KR			Middleton, William	CB	Furman	2009-12	Pendleton, Jeris	DT	Ashland 2012
Keith, Craig Kennedy, Jimmy	TE DT	Lenoir-Rhyne Penn State	1995 2008	Miller, Bronzell Miller, Craig	DE S	Utah Utah State	1995 2000	Perryman, Ray Peterson, Greg	S DT	Northern Arizona 2003-04 NC Central 2009
Kessler, Cody	QB	USC	2018	Miller, Drew	C/G	Florida	2008	Peterson, Mike	LB	Florida 2003-08
King, Tavarres	WR	Georgia	2014	Miller, Jim	QB	Michigan State	1997	Pettway, Kenny	DE	Grambling State 2006-07
Kirlew, Jammie	DE	Indiana	2011	Miller, Jordan	DT	Southern	2013	Philcox, Todd	QB	Syracuse 1996
Knight, Sammy	S	Southern Cal.	2007	Miller, Roy	DT	Texas	2013-16	Phillips, Carroll	DE	Illinois 2017
Knighton, Terrance Knox, Kyle	LB	Temple Fresno State	2009-12 2013	Miller, Zach Mills, Javor	TE DE	Nebraska-Omaha Auburn	2009-11	Pierce, Bernard Pinkard, Larry	RB WR	Temple 2015 Old Dominion 2017
Koch, Aaron	G/OT	Oregon State	2000-02	Mincey, Jeremy	DE	Florida 2006-08,		Pitts, Lafayette	CB	Pittsburgh 2017
Kopp, Jeff	LB	Southern Cal.	1996-98	Minshew II, Gardne		Washington Stat		Podlesh, Adam	P	Maryland 2007-10
Koyack, Ben	TE	Notre Dame	2016-19	Mitchell, Anthony	S	Tuskegee	2003	Porter, Jerry	WR	West Virginia 2008
•		1		Mitchell, Keith	LB	Texas A&M	2003	Porter, Sean	LB	Texas A&M 2016
Lamanaan laff	DE	L—	1005.00	Mitchell, Pete	TE	Boston College 199		Posluszny, Paul	LB	Penn State 2011-17
Lageman, Jeff Lake, Carnell	DE S	Virginia UCLA	1995-98 1999-2000	Molden, Antwaun Moncrief, Donte	CB WR	Eastern Kentuck Mississippi	2018	Posey, Jeff Potter, Zach	LB TE	Southern Miss. 2001 Nebraska 2009-12
Lambo, Josh	K	Texas A&M	2017-19	Monroe, Eugene	OT	Virginia	2009-13	Poutasi, Jeremiah	ΟĹ	Utah 2016
Landolt, Kevin	DT	West Virginia	1999	Moore, Will	WR	Texas Southern		Price, Taylor	WR	Ohio 2011
Landri, Derek	DT	Notre Dame	2007-09	Moreau, Frank	RB	Louisville	2001	Prince, Ryan	ŢΕ	Weber State 2001
Landry, Dawan	S	Georgia Tech	2011-12	Moreland, Earthwine		Georgia Souther Louisiana-Monro		Prioleau, Pierson	S	Virginia Tech 2008
Lane, Austen Laro, Gordon	DE TE	Murray State Boston College	2010-12 1995	Morgan, Aaron Morrison, Kirk	DE LB	San Diego State		Pritchett, Kelvin Prosinski, Chris	DT S	Mississippi 1995-98 Wyoming 2011-14
Ledford, Dwayne	Ğ	East Carolina	2000	Mosley, C.J.	DT	Missouri	2010-12	Pullard III, Hayes	LB	Southern California 2015-16
Lee, Marqise	WR	Southern Californ	ia2014-19	Murphy, Richard	RB	Louisiana State	2012	Pryor, Calvin	S	Louisville 2017
Leftwich, Byron	QB	Marshall	2003-06	Myers, Jason	K	Marist	2015-17			n
Lemon, Čleo Leonard, Matt	QB DT	Arkansas State Stanford	2008 2003	Myslinski, Tom Myrick, Jalen	G CB	Tennessee Minnesota	1995 2017	Quinn, Jonathan	QB —	Middle Tenn. State 1998-200
Leonard, Matt Leroy, Emarlos	DT	Georgia	1999-2000	riyi ick, Jaiell	CD		201/	aumin, Junduldii	αD	maute reilli. State 1770-200
Lewis, Jermaine		Maryland	2003-04		_	N —			_	R —
Lewis, Marcedes	TE	UCLA	2006-17	Naeole, Chris	G_	Colorado	2002-08	Rackley, Will	G/C	Lehigh 2011, 201
Lewis, Patrick	C	Texas A&M	2013	Navarre, Jeremy	DE	Maryland	2009	Rainer, Wali	MLB	Virginia 2002
Linder, Brandon	C PK	Miami Mississippi	2014-19 1999-2000	Nelson, Reggie Nelson, Reggie	OT S	McNeese State Florida	2000 2007-09	Ramsey, Jalen Ramsey, Patrick	CB QB	Florida State 2016-19 Tulane 2010
Lindsey, Steve Lockley, Mike	LB	Florida Atlantic	2011	Nesbit, Jamar	G G	South Carolina	2007-09	Ransey, Patrick Ransom, Derrick	DT	Cincinnati 2004
Lockett, Kevin	WR	Kansas State	2002	Neufeld, Ryan	TE	UCLA	2000	Redmond, Jimmy	WR	McNeese State 2002-03
Logan, Ernie	DE	East Carolina	1995-96	Neujahr, Quentin	С	Kansas State	1998-2000	Reed, Chris	OL	Minnesota State 2016-18
Logan, Mike	S	West Virginia	1997-2000	Nevis, Drake	DT	Louisiana State	2013	Reisner, Allen	TE	lowa 2013
Loston, Craig	S LB	Louisiana State Nevada-Las Vegas		Newsome, Jamar	WR C	Central Florida	2011 2009	Reyes, Tutan	G LB	Mississippi 2007-08 Virginia 2013-15
Lotulelei, John Love, Kyle	DT	Mississippi State	2013,13	Newton, Cecil Ngakoue, Yannick	DE	Tennessee State Maryland	2009 2016-19	Reynolds, LaRoy Richardson, David	CB	Virginia 2013-15 Cal Poly-SLO 2004-06
Lowe, Omari	CB	Washington	2008	Nickerson, Hardy	MLB	California	2000-01	Richardson, Will	OL	NC State 2018-19
Lowe, Reggie	LB	Troy State	1998	Nickerson, Parry	CB	Tulane	2019	Richie, David	DE	Washington 2000
Lowery, Dwight	DB	San Jose State	2011-13	Nkang, Chad Noble, Danny	S	Elon	2007-08	Rivers, Gerald	DE	Mississippi 2013
Lowry, Calvin	S	Penn State	2008 2002-03	Noble, Danny	TE	Toledo	2013	Rison, Andre	WR	Michigan State 1996
			/UU/-U.5	Nori, Mark	0G	Boston College Princeton	1997-98 2004-08	Roberson, Chris Roberson, James	CB DE	Eastern Michigan 2005
Luzar, Chris	TE	Virginia	2002 00	Norman Dennic						
		Virginia M —	2002 00	Norman, Dennis Nortman, Brad	C P		2016-17		WR	Florida State 1999 Penn State 2014-17
Luzar, Chris Mack, Stacey	TE —	M — Temple	1999-2002	Nortman, Brad Norris, Slade	P LB	Wisconsin Oregon State	2016-17 2010	Robinson, Allen Robinson, Cam	WR OL	Penn State 2014-17 Alabama 2017-19
Luzar, Chris  Mack, Stacey  Mackenzie, Malaefoe	TE — RB FB	M — Temple Southern Cal.	1999-2002 2003	Nortman, Brad Norris, Slade Northcutt, Dennis	P LB WR	Wisconsin Oregon State Arizona	2016-17 2010 2007-08	Robinson, Allen Robinson, Cam Robinson, Corey	WR OL OL	Penn State 2014-17 Alabama 2017-19 South Carolina 2018
Luzar, Chris  Mack, Stacey Mackenzie, Malaefoe Maddox, Anthony	TE — RB FB DT	M — Temple Southern Cal. Delta State	1999-2002 2003 2004-05	Nortman, Brad Norris, Slade Northcutt, Dennis Nortman, Brad	P LB WR P	Wisconsin Oregon State Arizona Wisconsin	2016-17 2010 2007-08 2016	Robinson, Allen Robinson, Cam Robinson, Corey Robinson, Denard	WR OL OL RB	Penn State 2014-17 Alabama 2017-19 South Carolina 2018 Michigan 2013-16
Luzar, Chris  Mack, Stacey Mackenzie, Malaefoe Maddox, Anthony Manning, Roy	TE  RB FB DT LB	M — Temple Southern Cal. Delta State Michigan	1999-2002 2003 2004-05 2007	Nortman, Brad Norris, Slade Northcutt, Dennis Nortman, Brad Norwell, Andrew	P LB WR P OL	Wisconsin Oregon State Arizona Wisconsin Ohio State	2016-17 2010 2007-08 2016 2018-19	Robinson, Allen Robinson, Cam Robinson, Corey Robinson, Denard Robinson, Eddie	WR OL OL RB LB	Penn State 2014-17 Alabama 2017-19 South Carolina 2018 Michigan 2013-16 Alabama State 1996-97
Luzar, Chris  Mack, Stacey Mackenzie, Malaefoe Maddox, Anthony	TE — RB FB DT LB G	M — Temple Southern Cal. Delta State Michigan Hawaii	1999-2002 2003 2004-05 2007 2003-10	Nortman, Brad Norris, Slade Northcutt, Dennis Nortman, Brad Norwell, Andrew Novak, Jeff	P LB WR P OL G/OT	Wisconsin Oregon State Arizona Wisconsin Ohio State Southwest Texas St	2016-17 2010 2007-08 2016 2018-19 :. 1995-98	Robinson, Allen Robinson, Cam Robinson, Corey Robinson, Denard	WR OL OL RB LB CB	Penn State 2014-17 Alabama 2017-19 South Carolina 2018 Michigan 2013-16 Alabama State 1996-97 Central Florida 2019
Mack, Stacey Mackenzie, Malaefoe Maddox, Anthony Manning, Roy Manuwai, Vince	TE — RB FB DT LB G	M — Temple Southern Cal. Delta State Michigan	1999-2002 2003 2004-05 2007	Nortman, Brad Norris, Slade Northcutt, Dennis Nortman, Brad Norwell, Andrew	P LB WR P OL	Wisconsin Oregon State Arizona Wisconsin Ohio State	2016-17 2010 2007-08 2016 2018-19 :. 1995-98	Robinson, Allen Robinson, Cam Robinson, Corey Robinson, Denard Robinson, Eddie Robinson, Josh	WR OL OL RB LB CB WR	Penn State       2014-17         Alabama       2017-19         South Carolina       2018         Michigan       2013-16         Alabama State       1996-97         Central Florida       2019



## **ALL-TIME ALPHABETICAL ROSTER**



2001-08

Ross, Aaron	CB	Texas	2012
Ross, Micah Roth, Matt	WR DE	Jacksonville	2001-03 2011
Royals, Mark	P	Iowa Appalachian St.	2003
Rucker, Martin	TE	Missouri	2011
Rush, Marcus	LB	Michigan State	2016
Russell, Brian	S DT	San Diego State	2009 2019
Russell, Dontavius Rutland, Kevin	CB	Auburn Missouri	2017-12
Ryan, Jake	LB	Michigan	2019
		_	
Sadowski, Troy	TE	<b>S</b> — Georgia	1998
Salaam, Ephraim	ÓΤ	San Diego State	2004-05
Sample, James	S	Louisville	2015
Sanders, Ace		South Carolina	2013-14
Schwartz, Bryan Scobee, Josh	MLB PK	Augustana (S.D.) Louisiana Tech	1995-99 2004-14
Searcy, Leon	OT	Miami (Fla.)	1996-2000
Searcy, Leon Seder, Tim	PK	Ashland (Ohio)	2002
Seferian-Jenkins, Austir	ıTE	Washington	2018
Selvie, George	DE	South Florida North Carolina	2011-12 2005-08
Sensabaugh, Gerald Session, Clint	LB	Pittsburgh	2003-00
Session, Člint Settles, Tawambi	S	Duke	1998
Seward, Adam	LB	Nevada-Las Vegas	2009
Sharon, Charles Shatley, Tyler	WR OL	Bowling Green Clemson	2006 2014-19
Shaw, Bobby	WR	California	2002
Shaw, Tim	LB	Penn State	2008
Shelton, Daimon	FB	Sacramento State	
Sheppard, Ashley*	LB OT	Clemson Duke	1995 2000-01
Shepherd, Gannon Shipley, Jordan	WR	Texas	2012
Shorts III, Cecil	WR	Mount Union	2011-14
Shuler, Mickey	TE	Penn State	2014
Simmons, Clyde	DE	Western Carolina	
Sims-Walker, Mike Skuta, Dan	WR LB	Central Florida Grand Valley St.	2008-11 2015-16
Slaughter, T.J.	MLB	Southern Miss.	2000-03
Smeenge, Joel	DE	Western Michigan	1995-2000
Smiley, Justin	G S	Alabama	2010
Smith, Anthony Smith, Bryan	LB	Syracuse McNeese State	2009-10 2009
Smith, Chris	DE	Arkansas	2014-16
Smith, D'Anthony	DT	Louisiana Tech	2012
Smith, Daryl Smith, Emanuel	LB WR	Georgia Tech Arkansas	2004-12 2000
Smith, Fernando	DE	Jackson State	1998
Smith, Jeff	C_	Tennessee	2000-01
Smith, Jimmy	WR RB	Jackson State	1995-2005
Smith, Joe Smith, Larry	DT	Louisiana Tech Florida State	2003 1999-2002
Smith, Malcolm	LB	USC	2019
Smith, Paul	QB	Tulsa	2008
Smith, Steve Smith, Telvin	CB LB	Oregon Florida State	2002 2014-18
Smolko, Isaac	TĔ	Penn State	2007
Smoot, Dawuane	DE	Illinois	2017-19
Sorensen, Nick	S WR	Virginia Tech Southern Cal.	2003-06 2000-01
Soward, R. Jay Spaight, Martrell	LB	Arkansas	2018
Spach, Stephen	TE	Fresno State	2012
Spence, Akeem	DT	Illinois	2010
Spencer, Charles Spicer, Paul		Direct 1	2019
	OT	Pittsburah	2008
Spitz, Jason	DE	Pittsburgh Saginaw Valley St.	2008 2000-08
Spitz, Jason Spurlock, Micheal		Pittsburah	2008
Spitz, Jason Spurlock, Micheal Stai, Brenden	DE G/C WR OT	Pittsburgh Saginaw Valley St. Louisville Mississippi Nebraska	2008 2000-08 2011 2012 2000
Spitz, Jason Spurlock, Micheal Stai, Brenden Stambaugh, Phil	DE G/C WR OT QB	Pittsburgh Saginaw Valley St. Louisville Mississippi Nebraska Lehigh	2008 2000-08 2011 2012 2000 2001
Spitz, Jason Spurlock, Micheal Stai, Brenden Stambaugh, Phil Stanley, Montavious	DE G/C WR OT QB DT	Pittsburgh Saginaw Valley St. Louisville Mississippi Nebraska	2008 2000-08 2011 2012 2000 2001
Spitz, Jason Spurlock, Micheal Stai, Brenden Stambaugh, Phil Stanley, Montavious Stanzi, Ricky	DE G/C WR OT QB DT QB CB	Pittsburgh Saginaw Valley St. Louisville Mississippi Nebraska Lehigh Louisville 2006, 2 lowa Wisconsin	2008 2000-08 2011 2012 2000 2001 009 2013 2005-09
Spitz, Jason Spurlock, Micheal Stai, Brenden Stambaugh, Phil Stanley, Montavious Stanzi, Ricky Starks, Scott Stanback, Isaiah	DE G/C WR OT QB DT QB CB TE	Pittsburgh Saginaw Valley St. Louisville Mississippi Nebraska Lehigh Louisville 2006, 2 Iowa Wisconsin Washington	2008 2000-08 2011 2012 2000 2001 009 2013 2005-09 2012
Spitz, Jason Spurlock, Micheal Stai, Brenden Stambaugh, Phil Stanley, Montavious Stanzi, Ricky Starks, Scott Stanback, Isaiah Stanford, Julian	DE G/C WR OT QB DT QB CB TE LB	Pittsburgh Saginaw Valley St. Louisville Mississippi Nebraska Lehigh Louisville 2006, 2 Iowa Wisconsin Washington Wagner	2008 2000-08 2011 2012 2000 2001 009 2013 2005-09 2012 2012
Spitz, Jason Spurlock, Micheal Stai, Brenden Stambaugh, Phil Stanley, Montavious Stanzi, Ricky Starks, Scott Stanback, Isaiah Stanford, Julian Stephens, Santo	DE G/C WR OT QB DT QB CB TE LB	Pittsburgh Saginaw Valley St. Louisville Mississippi Nebraska Lehigh Louisville 2006, 2 Iowa Wisconsin Washington	2008 2000-08 2011 2012 2000 2001 009 2013 2005-09 2012
Spitz, Jason Spurlock, Micheal Stai, Brenden Stambaugh, Phil Stanley, Montavious Stanzi, Ricky Starks, Scott Stanback, Isaiah Stanford, Julian Stephenso, Santo Stephenson, Cameron Sterling, Neal	DE G/C WR OT QB DT QB CB TE LB LB G	Pittsburgh Saginaw Valley St. Louisville Mississippi Nebraska Lehigh Louisville 2006, 2 lowa Wisconsin Washington Wagner Temple Rutgers Monmouth	2008 2000-08 2011 2012 2012 2000 2001 009 2013 2005-09 2012 2012 1995 2008 2015-16
Spitz, Jason Spurlock, Micheal Stai, Brenden Stambaugh, Phil Stanley, Montavious Stanzi, Ricky Starks, Scott Stanback, Isaiah Stephenson, Santo Stephenson, Cameron Sterling, Neal Stewart, James	DE G/C WR OT QB DT QB CB TE LB CB WR RB	Pittsburgh Saginaw Valley St. Louisville Mississippi Nebraska Lehigh Louisville 2006, 2 lowa Wisconsin Washington Washington Wagner Temple Rutgers Monmouth Tennessee	2008 2000-08 2011 2011 2012 2000 2001 009 2013 2005-09 2012 2012 1995 2008 2015-16 1995-99
Spitz, Jason Spurlock, Micheal Stai, Brenden Stambaugh, Phil Stanley, Montavious Stanzi, Ricky Starks, Scott Stanback, Isaiah Stanford, Julian Stephenson, Cameron Sterling, Neal Stewart, James Stewart, Rayna	DE G/C WR OT QB DT QB CE LB G WR RB S	Pittsburgh Saginaw Valley St. Louisville Mississippi Nebraska Lehigh Louisville 2006, 2 lowa Wisconsin Washington Washington Wagner Temple Rutgers Monmouth Tennessee Northern Arizona	2008 2000-08 2011 2011 2001 2001 2001 2005 2005-09 2012 2012 1995 2008 2015-16 1995-99 1999-2000
Spitz, Jason Spurlock, Micheal Stai, Brenden Stambaugh, Phil Stanley, Montavious Stanzi, Ricky Starks, Scott Stanback, Isaiah Stanphenson, Cameron Sterling, Neal Stewart, James Stewart, Rayna Stitk, Shyrone Stokes, J.J.	DE G/C WR OT QB DT QB CB TE LB LB WR RB S RB SRB WR	Pittsburgh Saginaw Valley St. Louisville Mississippi Nebraska Lehigh Louisville 2006, 2 lowa Wisconsin Washington Wagner Temple Rutgers Monmouth Tennessee Northern Arizona Virginia Tech UCLA	2008 2000-08 2011 2011 2012 2000 2001 009 2013 2005-09 2012 2012 2012 2018 2008 2008 2015-16 1995-99 1999-2000 2000
Spitz, Jason Spurlock, Micheal Stai, Brenden Stambaugh, Phil Stanley, Montavious Stanzi, Ricky Starks, Scott Stanback, Isaiah Stanford, Julian Stephenson, Cameron Sterling, Neal Stewart, James Stewart, Rayna Stith, Shyrone Stokes, J.J. Storz, Erik	DE G/C WR OT QB DT QB TE LB CWR RB S RB S RB S RB S RB LB	Pittsburgh Saginaw Valley St. Louisville Mississippi Nebraska Lehigh Louisville 2006, 2 Iowa Wisconsin Washington Washington Wagner Temple Rutgers Monmouth Tennessee Northern Arizona Virginia Tech UCLA Boston College	2008 2000-08 2011 2011 2012 2000 2001 009 2013 2005-09 2012 2012 1995 2008 2015-16 1995-2000 2000 2003
Spitz, Jason Spurlock, Micheal Stai, Brenden Stambaugh, Phil Stanley, Montavious Stanzi, Ricky Starks, Scott Stanback, Isaiah Stanford, Julian Stephenson, Cameron Sterling, Neal Stewart, James Stewart, James Stewart, Rayna Stith, Shyrone Stokes, J.J. Storz, Erik Stovall, Maurice	DE G/C WR WR QB DT QB CB TE LB G WR RB S RB WR LB TE	Pittsburgh Saginaw Valley St. Louisville Mississippi Nebraska Lehigh Louisville 2006, 2 lowa Wisconsin Washington Wagner Temple Rutgers Monmouth Tennessee Northern Arizona Virginia Tech UCLA Boston College Notre Dame	2008 2000-08 20010-08 2011 2011 2001 2001 2001 2005-09 2012 2012 1995 2008 2015-16 1995-99 1999-2000 2003 1998-2000 2012
Spitz, Jason Spurlock, Micheal Stai, Brenden Stambaugh, Phil Stanley, Montavious Stanzi, Ricky Starks, Scott Stanback, Isaiah Stanford, Julian Stephenson, Cameron Sterling, Neal Stewart, James Stewart, Rayna Stith, Shyrone Stokes, J.J. Storz, Erik Stovall, Maurice Streeter, Tommy	DE G/C OT QB OT QB CB CB LB G WR RB S RB WR LB LB WR RB S WR LB WR	Pittsburgh Saginaw Valley St. Louisville Mississippi Nebraska Lehigh Louisville 2006, 2 lowa Wisconsin Washington Wagner Temple Rutgers Monmouth Tennessee Northern Arizona Virginia Tech UCLA Boston College Notre Dame Miami	2008 2000-08 20011 2011 2012 2000 2001 2001 2005-09 2012 2012 2012 2018 2015-16 1995-99 1999-2000 2000 2000 2012 2012 2012 2012 2012
Spitz, Jason Spurlock, Micheal Stai, Brenden Stambaugh, Phil Stanley, Montavious Stanzi, Ricky Starks, Scott Stanback, Isaiah Stanford, Julian Stephenson, Cameron Sterling, Neal Stewart, James Stewart, James Stewart, Rayna Stith, Shyrone Stokes, J.J. Storz, Erik Stovall, Maurice Streeter, Tommy Stroug, Marcus	DECG/C G/C OT QB CB CB LB G WR RB S RB WR LE WR S RB WR D T WR WR D T	Pittsburgh Saginaw Valley St. Louisville Mississippi Nebraska Lehigh Louisville 2006, 2 lowa Wisconsin Washington Wagner Temple Rutgers Monmouth Tennessee Northern Arizona Virginia Tech UCLA Boston College Notre Dame Miami Arizona State Georgia	2008 2000-08 20011 2011 20012 2000 2001 2005-09 2012 1995-2008 2015-16 1995-99 1999-2000 2003 2003 2012 1995-99 1999-2000 2003 2012 2014 2017 2011 2017 2011
Spitz, Jason Spurlock, Micheal Stai, Brenden Stambaugh, Phil Stanley, Montavious Stanzi, Ricky Starks, Scott Stanback, Isaiah Stanford, Julian Stephenson, Cameron Sterling, Neal Stewart, James Stewart, James Stewart, Sayna Stith, Shyrone Stokes, J.J. Storz, Erik Stovall, Maurice Streeter, Tommy Strong, Jaelen Stroug, Marcus Studstill, Darren	DE C G / C G	Pittsburgh Saginaw Valley St. Louisville Mississippi Nebraska Lehigh Louisville 2006, 2 lowa Wisconsin Washington Wagner Temple Rutgers Monmouth Tennessee Northern Arizona Virginia Tech UCLA Boston College Notre Dame Miami Arizona State Georgia West Virginia	2008 2000-08 20011 2011 2001 2000 2000 2003 2005-09 2012 2012 1995-2008 2015-16 1995-99 1998-2000 2003 1998-2000 2012 2014 2017 2014 2017 2017 2018 2019 2019 2019 2019 2019 2019 2019 2019
Spitz, Jason Spurlock, Micheal Stai, Brenden Stambaugh, Phil Stanley, Montavious Stanzi, Ricky Starks, Scott Stanback, Isaiah Stanford, Julian Stephenson, Cameron Sterling, Neal Stewart, James Stewart, Rayna Stith, Shyrone Stokes, J.J. Storz, Erik Stovall, Maurice Streeter, Tommy Strong, Jaelen Stroud, Marcus Studstill, Darren Studstill, Darren Stupar, Nate	DE C G / C G	Pittsburgh Saginaw Valley St. Louisville Mississippi Nebraska Lehigh Louisville 2006, 2 Iowa Wisconsin Washington Washington Washington Wagner Temple Rutgers Monmouth Tennessee Northern Arizona Virginia Tech UCLA Boston College Notre Dame Miami Arizona State Georgia West Virginia Penn State	2008 2000-08 20011 2011 2001 2001 2001 2005 2005-09 2012 2012 2012 1995-200 2005 2015-16 1995-200 2000 2012 2014 2017 2001 2017 2001 2017 2017 2017 2017
Spitz, Jason Spurlock, Micheal Stai, Brenden Stambaugh, Phil Stanley, Montavious Stanzi, Ricky Starks, Scott Stanback, Isaiah Stanford, Julian Stephenson, Cameron Sterling, Neal Stewart, James Stewart, James Stewart, Sayna Stith, Shyrone Stokes, J.J. Storz, Erik Stovall, Maurice Streeter, Tommy Strong, Jaelen Stroug, Marcus Studstill, Darren	DE C G / C G	Pittsburgh Saginaw Valley St. Louisville Mississippi Nebraska Lehigh Louisville 2006, 2 lowa Wisconsin Washington Wagner Temple Rutgers Monmouth Tennessee Northern Arizona Virginia Tech UCLA Boston College Notre Dame Miami Arizona State Georgia West Virginia	2008 2000-08 20011 2011 2001 2000 2000 2003 2005-09 2012 2012 1995-2008 2015-16 1995-99 1998-2000 2003 1998-2000 2012 2014 2017 2014 2017 2017 2018 2019 2019 2019 2019 2019 2019 2019 2019

Rodgers, Stefan

Romberg, Brett Ross, Aaron

OT

C CB

Lambuth

Miami (Fla.) Texas

2003-05 2012

	_	T —	
Ta'ufo'ou, Will Tarle, Jim Taylor, Cordell Taylor, Fred Taylor, Herb Taylor, Jawaan Taylor, Herb Taylor, Jawaan Taylor, Shannon Terrell, Daryl Terry, Adam Terry, Corey Thomas, Dave Thomas, Edward Thomas, J.T. Thomas, Julius Thomas, Julius Thomas, Julius Thomas, Jawaar Thomas, Nike Thomas, Tra Thompson, Chris Thompson, Lamoat Thompson, Lamoat Tillman, Cedric Tinker, Carson Todman, Jordan Toestield, LaBrandon Toston, Keith Trapp, James Tripp, Jordan Trent, Morgan Tuaolo, Esera Tuipala, Joseph Turk, Matt Tylski, Rich	FPK CBR G OL WLB G/OT LCB LB LTE CBR WKR LBT CB WKS BR BR BR BB LB CDT ML P OG LB LB LTE CBR BR B	California Arkansas State Hampton Florida Texas Christian Florida Texas Christian Florida Arizona State Virginia Southern Miss. Syracuse Tennessee Georgia Southern West Virginia Portland State Georgia Southern Mest Virginia Portland State Georgia Southern Mes Wakico Arizona North Carolina St. Florida State Wischolls State Wischolls State Wisconsin San Jose State Michigan State Alcorn State Alcorn State Alcorn State Alcorn State Clemson Montana Michigan Oregon State San Diego State WiscWhitewater Utah State	2013-14 2015-16 2000-04 2013 2009-12 2005-07 2009 2004 2007 1995 2014-17 1997-98 1995 2013-18 2012-14 2003-07 2012 2003 2015 2011 1997 2010-02

Underwood, Tiquan	WR	Rutgers	2009-10
Upshaw, Regan	DE	California	1999
	_	V —	

1998-2002

2008 1999-2001 2017-18 2019 2015-16

2006 2014, 16-18 2001 2011 2017-19

1998-2001 1999-2002 2018

2019

	_	– v —	
Venzke, Patrick	OT	ldaho	2001
Vallos, Steve	C/G	Wake Forest	2012

vallos, steve	0,0	Wake I of est	2012
	_	w —	
Wade, John Wade, Todd Walker, Gary Walker, Josh Walker, Michael Walters, Bryan Warren, Terrence Washington, Chauncey Washington, Dewayne Washington, Patrick Washington, Tony Watson, Brandon	C OL DT OL WR WR RB CB CB FF WR CB	W — Marshall Mississippi Auburn Middle Tenn. St. Boston College Cornell Hampton Southern Cal. North Carolina St. Texas A&M Virginia Appalachian St. Michigan	1998-2002 2008 1999-2001 2017-18 2019 2015-16 1995 2008 2004 1995-96 2001-02 2015-16
Watson, Dekoda Weatherford, Steve Webb, Dee Wells, Josh	LB	Florida State Illinois Florida James Madison Louisiana State	2014 2014 2008 2006 2014, 16-1 2001
Wesley, Joe West, Chastin Westbrook, Dede Westmoreland, Eric Wheatley, Terrence Wheeler, Damen	WR WR	Fresno State Oklahoma Tennessee Colorado Colorado	2011 2017-19 2001-03 2010 2001
Whimper, Guy White, Chris White, Jose White, Reggie White, Tracy	OT DE DE RB LB	East Carolina Southern Howard Oklahoma State Howard	2010-12 1999 1996-98 2001 2005
Whitfield, Bob Whitfield, Alvis Widell, Dave Wiegert, Zach Wilds, Brandon	OT WR C G/OT RB	Stanford North Carolina St. Boston College Nebraska South Carolina	2004 1998-2001 1995-97 1999-2002 2018
Wiley, Marcellus Wilford, Ernest Wilkerson, Bruce Williams, Brian	DE TE/WR OT CB	Columbia Virginia Tech 2004-0 Tennessee North Carolina St.	2005-06 07, 2009-10 1995 2006-08
Williams, Dave Williams, D.J. Williams, James Williams, Jermaine Williams, Julius	RB TE LB FB DE	Houston Connecticut	2018 2013 1995 2000 2009 1998
Williams, Lamanzer Williams, Mark Williams, Maurice	LB OT/G	Minnesota Ohio State Michigan	1995 1995 2001-09

IB

Murray State

Williams, Quincy

Williams, Randal Williams, Reggie Williams, Sammy Williams, Stephen Williams, Teddy Williams, Thomas Williams, Thomas Williamson, Troy Wilson, Jarrod Wilson, John Parker Wimbush, Derrick Winborn, Jamie Wingard, Andrew Wisniewski, Stefen Witherspoon, Brian Woods, D'Juan Wrightser, George Wright, Kenny Wyche, James Wynn, Renaldo Wynn, Shane	WR WR OT WR CB LB WR S QB RB/KR LB S C CB WR TE CB DT WR	New Hampshire Washington Oklahoma Toledo Texas-San Antonio Southern Cal. South Carolina Michigan Alabama Fort Valley State Vanderbilt Wyoming Penn State Stillman Oklahoma State Oregon Northwestern St. Syracuse Notre Dame Indiana	2001 2004-08 2003 2013 2014 2008 2008-09 2016-19 2012 2005-06 2005 2019 2015 2019 2008-09 2008-09 2008-09 2006-09 1997-2001
	_	Υ —	0045.40
'eldon, T.J.	RB	Alabama	2015-18

2015-18 2004-05 2011 Yoder, Todd Youboty, Ashton Young, David TE CB Vanderbilt Ohio State Georgia Souther 2003 Young, Sam OL Notre Dame 2013-15 Zahursky, Steve Zelenka, Joe OT Kent State TE/LS Wake Forest 2001

\*\* Cobb, Cornish and Sheppard were on the expanded 56-man roster (for expansion teams) during the first three weeks of the 1995 season.

### INJURED RESERVE

(never on 53-man roster)



## **ALL-TIME ROSTERS**



## **INJURED RESERVE (CONT)**

Whitehead, Terrell Williams, Mike FS OT Norfolk State 2010-11 2006 DT Memphis Williams, Tony 2006 Ziemann. Chris Michigan 2002 Williams, Mike

## PRACTICE SQUAD

DE Nathaniel Adibi (2004), RB Rich Alexis (2004), RB David Allen (2002-03), DT Eli Ankou (2019), OL Ka'John Armstrong (2019), WR Chad Askew (1997), LB Stevie Baggs (2005), WR Rasheed Bailey (2015), DE Troy Bailey (1999), DB Travarious Bain (2008), WR Donnell Baker (1997), TE Brandon Barden (2013), DT David Barnard (1997), QB Richard Bartel (2009), WR Tyler Beiler (2011), TE E.J. Bibbs (2016), LB Keishawn Bierria (2019), OT Cody Booth (2014), CB Breon Borders (2018), TE Brett Brackett (2011), OT Mark Bristol (2002), RB Jason Brookins (2000), CB Chris Brown (2003), TE Chris Brown (2008), RB Jordan Brown (2019), OT Lester Brown (2005), OT Sean Bubin (2004), WR Chad Bumphis (2013), CB Marcus Burley (2013), OL George Bussey (2011), OT Andrew Carnahan (2007-08), TE Mike Caussin (2010), CB Chris Chancellor (2010), RB Shaun Chapas (2013), WR Matt Cherry (2004), OT Ronald Cherry (1996), LB Sedric Clark (1996), DT James Clyburn (1998), TE Colin Cloherty (2011), RB Deandre Cobb (2006), DT Rodney Coe (2016), DT DeAndre Coleman (2014), RB Leroy Collins (1999), DE Jomo Cousins (2000), PK Brandon Coutu (2011), LB Jamal Cox (1905) Cousins (2000), PK Brandon Coutu (2011), LB Jamal Cox (1995), DL Walter Curry (2005, 2007), S Matt Daniels (2014), TE Charles Davis (2007-08), WR Chris Davis (2005), (2014), TE Charles Davis (2007-08), WR Chris Davis (2005), LB Deshaun Davis (2019), G Konrad Dean (2003), CB Dee Delaney, LB Nick DeLuca, WR Clarence Denmark (2009-10), S Antonio Dennard (2012), CB John Destin (2010), DE Harner Dimick (2017), OT Seth Dittman (1996), QB Ben Dougherty (2006), WR Keelan Doss (2019), WR Henry Douglas (2001), C Tommie Draheim (2012), WR Damon Dunn (1998), OL Michael Dunn (2018), LB Brooks Ellis (2017), LS Andrew Economos (2005), OL Kadeem Edwards (2015), TE Michael Egnew (2014), TE Greg Estandia (2006), S Matt Estrada (2011), WR Shaq Evans (2015), TE Michael Flacco (2014), G Derrick Fletcher (2004), WR Richmond Flowers (2001), OT Mike Flynn (1997), DE Randy Garner (2001), OT Ryan Gibbons (2006-07), LB Joe Giles-Harris (2019), WR Terry Godwin (2019), WR Brittan Golden (2012), DE Harold Gragq (1997), CB Doran Grant QB Quinn Gray DE Harold Gragg (1997), CB Doran Grant QB Quinn Gray (2003), OG Andrew Greene (1998), TE David Grinnage (2017-18), OT Sam Gutekunst (2007), C/G Brock Gutierrez (2017-18), OT Sam Gutekunst (2007), C/G Brock Gutierrez (1998), DE Omari Hand (2004), WR Darren Hall (1999), G D.J. Hall (2012), OL Blake Hance (2019), DE Chuck Harris (2019), LB Jerrell Harris (2012), CB Tae Hayes (2019), TE Darius Hill (2010), LB Tyrone Hines (1997), CB Curtis Holcomb (2012), G Tam Hopkins (2001), G Tyrone Hopson (2001), WR Mike Horacek (2000), WR Harrison Houston (1995), LB Aaron Humphrey (2002), QB Nate Hybl (2005), WR Marcus Jackson (2013), CB Talmadge Jackson (2011), LB Richard Jarvis (2018), DL Lyndon Johnson (2018), TE Charles Jones (2019), LB Joshua Jones (2012), RB Henry Josey (2014), DE Michael Josiah (2003), RB Morgan Kane (2000), OL Nila Kasitati (2016), C David Kempfert (1999), FB Eric Kettani (2014), DT Darius Kilgo (2017), CB Brandon FB Eric Kettani (2014), DT Darius Kilgo (2017), CB Brandon King (2012), LB James Kinney (2005), LB Raphael Kirby (2016), TE Ben Koyack (2015), DB Jamar Landrom (2006), RB Keon Lattimore (2008), WR Rashad Lawrence (2015), WR Allen Lazard (2018), LB Boris Lee (2010), QB Tanner RB Keon Lattimore (2018), WR Rashad Lawrence (2015), WR Allen Lazard (2018), LB Boris Lee (2010), QB Tanner Lee (2018), RB Steve Lee (1997), DT Matt Leonard (2003), WR Jordan Leslie (2015), CB Korey Lindsey (2012), QB Chase Litton (2019), WR Lance Long (2010), CB Clarence Love (1999), OL DeMarcus Love (2013), DT Anthony Maddox (2004), LB Kevin Malast (2011), WR Charly Martin (2011), DT Jeff Marriott (2000), C Tim Mattran (2008), DE Tom McCarthy (2011), DE Chris McCoy (2013), LB Ryan McCoy (1995), OL KC McDermott (2018), CB Walter McFadden (2011), WR Mekale McKay (2016), OT Pete McMahon (2006), CB Quenton Meeks (2018), S Doug Middleton (2019), S Charlie Miller (2017), OT Patrick Miller (2015), CB Prince Miller (2012), T Andrew Mitchell (2012), LB Mike Mohamed (2012), TE Rod Monroe (2000), DT Dre Moore (2010), QB Stephen Morris (2014), CB Rashod Moulton (2007-08), LB Lamar Myles (2008-09), CB Parry Nickerson (2019), DT Louis Nix (2016), WR Ramondo North (2001-02), QB Keith Null (2010), DE Gabe Nyenhuis (2004), TE Tevita Ofahengaue (2001), CB Jason Olford (2002), OT Chris Oltmanns (1996), TE Schuylar Oordt (2011), OT Jonathan Palmer (2010), WR Corey Parchman (2002), RB Chris Parker (1996), RB Allen Patrick (2009), LB Dee Pawelek (2011), OT Erik Pears (2010), RB Pepe Pearson (1998), S Kevin Peoples (1999), (2010), RB Pepe Pearson (1998), S Kevin Peoples (1999), DE Will Pericak (2013), S Ray Perryman (2003), LB Duke DE WILL PERICAK (2013), S RAY PERTYMAN (2003), LB DUKE Pettijohn (2002), OL Ryan Pope (2019), TE Zach Potter (2009), WR Walt Powell (2017), DT Brian Price (2019), FB Lonnie Pryor (2013), DT Kommonyan Quaye (2010), LB Curtis Randall (2003), QB Brett Ratliff (2010), S C.J. Reavis (2018), WR Jimmy Redmond (2001), G Chris Reed (2015), DE D'Aundre Reed (2013), LB Moses Regular (1996),

QB Lester Ricard (2007), C Brett Romberg (2003, 2006), WR Jabin Sambrano (2013), RB Bo Scarbrough (2018), QB Matt Scott (2013), DT Richard Seals (2000), CB Sammy Seamster (2017), WR Charles Sharon (2007), DE Jason Simmons (1995), TE Gannon Sinclair (2016), DT Henry Smith (2008), RB Joe Smith (2003), DE Quanterus Smith (2015), LB Sutton (2014), WB Taylor Smith (2017), TE Matt Solar RB Joe Smith (2003), DE Quanterus Smith (2015), LB Sutton Smith (2019), WR Tevaun Smith (2017), TE Matt Sokol (2019), LB Brandon Southward (1999), WR Fred Stamps (2005), G Cameron Stephenson (2009), G Barry Stokes (1996), DE Rahmaan Streater (1999), G Joe Tate (2004), DE Josh Taves (1996), WR Kerry Taylor (2014), S Steven Terrell (2013), RB D.D. Terry (2007), WR Ryan Thelwell (1999), OL Brandon Thomas (2017-18), RB Malcolm Thomas (1997-98), TE Mark Thomas (1998), LB Todd Thomas (2015), LB Cedric Thorston (1994), LB Dervick Toles (2004), O. (1997-98), TE Mark Thomas (1998), LB Todd Thomas (2015), LB Cedric Thornton (1996), LB Deryck Toles (2004), OT Arturo Uzdavinis (2016), C Bradley Vierling (2010-11), OT Keith Wagner (1996), WR Michael Walker (2019), LB Al Wallace (1997), G Chad Ward (2001), OT Craig Warren (1997), WR Tony Washington (2014), CB Brandon Watson (2019), FB Lee Webb (2005), LB Marcus Whitfield (2014), WR Huey Whittaker (2004), RB Brandon Wilds (2017), DE Scarts Williams (2004), S Earl Walff (2015), CR Let Valva Seante Williams (2004), S Earl Wolff (2015), CB Lou Young (2014), WR Terrell Zachery (2011), DB Jonathan Zenon (2008)

## **HEAD COACHES**

Tom Coughlin Jack Del Rio 1995-2002 2003-2011 Syracuse Southern California Mel Tucker Wisconsin 2011 Mike Mularkey Florida 2 North Dakota State N12 2013-2016 Gus Bradlev Doug Marrone Svracuse 2016-20

### ASSISTANT COACHES

Ben Albert Massachusetts 2010 Ken Anderson 2003-06 Augustana Connecticut 2014 2003-08 Matt Applebaum Mark Asanovich Craig Aukerman Bob Babich St. Cloud State Findlay 2011-12 Tulsa 2013-15 Joe Baker Princeton 1995-98 John Benton Colorado State 2011-13 1999-2002, 12 Youngstown State Central Michigan Brandon Blaney John Bonamedo DePauw Boston College Washington State Rob Boras 2010-11 Paul Boudreau 2003-05 2012 2016 2013-14 Bob Bratkowski David Bullocks Nebraska Luke Butkus Illinois Earnest Byner East Carolina 2010-11 Central Connecticut State Mount Union (Ohio) 199 Dave Campo Dom Capers 2005-07 1999-2000, 2019 Montclair State 1995-99 Mark Collins East Tennessee State 2017-20 Johnny Cox 2009-11 Fort Lewis (Colo.) Alabama Massachusetts 2012 2010-12 Sylvester Croom Joe Cullen Joe Danna Central Michigan 2017-20 2007-08, 17-20 Joe DeCamillis Wyoming James Madison John DeFilippo 2016-19 2006-13 John Donovan John Hopkins William & Mary Mark Duffner Les Ebert Minnesota-Duluth 2004-08 Randy Edsall Mike Eubanks Syracuse 1995-97 Wisconsin-Eau Claire 2010-11 Perry Fewell Jedd Fisch Lenoir-Ryhne 1998-2002, 17-18 2013-14 Florida Greg Finnegan Pat Flaherty 1998-2002 Cornell East Stroudsburg 2017-18 Frank Gansz 2000-01 Navy Manitoba Jason George 2009-11 2020 Tonv Gilbert **Georgia** Southern Connecticut State 1995-96 Kevin Gilbride New Hampshire Louisville Matt Griffin 2010-11 Jay Gruden 2020 U.C. Davis Southern California Nathaniel Hackett 2016-18 Mike Haluchak 2003-04 Ray Hamilton Oklahoma 2003-07 Alex Hampton Deakin Kent State 2013-16 Paul Haynes 2001 Scottie Hazelton Fort Lewis 2004-12 Andy Heck Notre Dame 2008 Donnie Henderson **Utah State** 2010-11 Ron Heller Josh Hinast Penn State 2012 Nebraska 1997-2001 Fred Hoaglin Pittsburgh Marion Hobby Todd Howard Tennessee Texas A&M 2017-18 2003-05 Jeff Hurd Fort Hays (Kan.) State 1995-97 2002 John Hufnagel Penn State Jerald Ingram Michigan 1995-2002 Dick Jauron Yale Miami (Ohio) 1995-98 2012 Bobby Johnson 2008-11

Sean Karpf Thom Kaumeyer Lane Kiffin Monte Kiffin Larry Kirksev Ty Knott Dirk Koetter Jess Langvardt Bob Ligashesky Anthony Lomando Anthony Lynn Mike Mallory Doug Marrone Mike Maser Ben McAdoo Keenan McCardell Paul McCord Marlon McCree Garrick McGee John McNulty Mark Michaels Ron Middleton Scott Milanovich Gary Moeller Ted Monachino Todd Monken Patrick Mularkey Bill Musgrave Tom Myslinski Nick Nicolau Chris O'Hara Tony Oden Greg Olson Chris Palmer Jerry Palmieri Larry Pasquale John Pease Jake Peetz Bob Petrino Kennedy Pola Mike Priefer Eric Price Robert Prince Ron Prince Russ Purnell Jason Rebrovich Alvin Reynolds Terry Richardson Luke Richesson Alfredo Roberts Denard Robinson Terry Robiskie Pete Rodriguez Mike Rutenberg Robert Saleh Frank Scelfo Cedric Scott Lucious Selmon Steve Shafer Dan Shamash Mike Sheppard Mike Shula Charlie Skalaski Kelly Skipper Matthew Smiley Carl Smith Mike Smith Tony Sorrentino Tony Sparano Jr. Dwayne Stukes Jerry Sullivan Mike Sullivan Steve Szabo Mike Tice Mel Tucker Cory Undlin Brian VanGorder DeWayne Walker Steve Walters George Warhop Todd Wash Tyrone Wheatley
Tim Walton Aaron Whitecotton

Gregg Williams Tom Williams

Tyler Wolf

George Yarno

Jacksonville 2014-20 2008-11 2000 2016 2003 Oregon Fresno State Nebraska Eastern Kentucky 2002 Oregon Tech Idaho State Sterling Indiana (Pa.) 2007-11 **2013-20** 2004 2010-11 Cal Poly-SLO Texas Tech Michigan 2013-20 Svracuse 2015-16 -2002 Indiana University of Pa. 2020 Maryland Western Maryland 2017-19 2003 2012 Kentucky 2000-01 Oklahoma 1998-2002 2005-06 Penn State Connecticut Auburn 2013-20 Maryland Ohio State 2017-18 2001 2006-09 2007-10 Missouri Knox College Clemson 2012 2003-04 Oregon Tennessee te 1995-96 **2014-16, 20** 2012 Southern Connecticut State Miami (Fla.) 2 Baldwin-Wallace Central Washington 2 Southern Connecticut State 2012, 15-16 1997-98 1995-2002 1995-99 Montclair State Bridgeport (Conn.) 1995-2002 2012 1999-2001 Nebraska Carroll (Mont.) Southern California 2005-09 Navy Weber State 2002 2017-20 Humboldt State 2007-08 2012 Appalachian State Whittier College 2009-11 SUNY Cortland 2017-20 Indiana State Syracuse 2013-14 2009-11 Kánsas Miami (Fla.) 2003-06 Michigan 2010 2019-20 LSU 2004-06 2013-19 Western State Cornell Northern Michigan 2014-16 Northeast Louisiana Southern Mississippi 2012-20 1995-2002 2003-04 2014-16 Oklahoma Utah State Carnegie Mellon California Lutheran 2011 2007-10 Alabama 2012 2016 2013-16 Florida Fresno State Illinois Cal Poly-SLO 2005-06 2003-07 Fast Tennessee The College of New Jersey New Haven (Conn.) 2013-16 2002 **2017-20** Albany Saginaw Valley State 2012 **2019-20** Virginia Delta State 2012-16 2002-03 Army 1995-2002 Navy Maryland 2006-09 2009-12 Wisconsin 2009-11 California Lutheran Wayne State 2005 2013-16 Minnesota 2005-06 Arkansas 2019-20 Cincinnati North Dakota State 2013-20 2017-18 **2019-20** Michigan Ohio State South Carolina Northeast Missouri State 2008 2007-08 Washington Washington State

**BOLD SIGNIFIES A CURRENT MEMBER OF THE COACHING** STAFF AS OF THE BEGINNING OF THE 2020 SEASON.



# **ALL-TIME ROSTER**



Mark Brunell 1995/2003 63-56 Java Garrard 2002-10 34-72 513 Quinn Gray 2007 2-2 500 Nick Foles 2019 0-4 Syron Leftwich 2003-66 24-20 5348 Roby Johnson 1997 1-3 1,000 Todd Bornam 2010 0-1 Gardner Minshey 12019 6-4 500 Liuke McCown 2011 1-1 500 Jamine Market 12019 1-6 1,000 Todd Bornam 2010 0-1 Chad Henne 2012-14 5-17 227 Johnshan Quinn 1998, 2001 1-2 3,333 Jamine Gabbert 2011-13 5-22 1,54 Jay Fielder 1999 1-0 1,000 Todd Bornam 2010 0-1 Chad Henne 2012-14 5-17 227 Johnshan Quinn 1998, 2001 1-2 3,333 Jamine Gabbert 2011-13 5-22 1,54 Jay Fielder 1999 1-0 1,000 Todd Bornam 2010 0-1 Chad Henne 2012-14 5-17 227 Johnshan Quinn 1998, 2001 1-2 3,333 Jamine Gabbert 2011-13 5-22 1,54 Jay Fielder 1999 1-0 1,000 Todd Bornam 2010 0-1 Chad Henne 2012-14 5-17 227 Johnshan Quinn 1998, 2001 1-2 3,333 Jamine Gabbert 2011-13 5-22 1,54 Jay Fielder 1999 1-0 1,000 Todd Bornam 2010 1-1 Chad Henne 2012-14 5-17 227 Johnshan Quinn 1998, 2001 1-2 3,333 Jamine Gabbert 2011-13 5-22 1,54 Jay Fielder 1999 1-0 1,000 Todd Bornam 2010 1-1 Chad Henne 2012-14 5-17 227 Johnshan Quinn 1998, 2001 1-2 3,333 Jamine Gabbert 2011-13 5-22 1,54 Jay Fielder 1999 1-0 1,000 Todd Bornam 2010 1-1 Chad Henne 2012-14 5-17 227 Johnshan Quinn 1998, 2001 1-2 3,333 Jamine Gabbert 2011-13 5-22 1,54 Jay Fielder 1999 1-0 1,000 Todd Bornam 2010-10 1,14 Jay Fielder 1999 1-0 1,000 Todd Bornam 2010-10 1,14 Jay Fielder 1999 1-0 1,000 Todd Bornam 2010-10 1,14 Jay Fielder 1999 1-0 1,000 Todd Bornam 2010-10 1,14 Jay Fielder 1999 1-0 1,000 Todd Bornam 2010-10 1,14 Jay Fielder 1999 1-0 1,000 Todd Bornam 2010-10 1,14 Jay Fielder 1999 1-0 1,000 Todd Bornam 2010-10 1,14 Jay Fielder 1999 1-0 1,000 Todd Bornam 2010-10 1,14 Jay Fielder 1999 1-0 1,000 Todd Bornam 2010-10 1,14 Jay Fielder 1999 1-0 1,14 Jay F											
Description				STAR1	TING QU <i>l</i>	RTERBACKS					
Mark Brunell   3-7   2004   Byron Letwich   8-6   2012   Slains Galbert   Stew Matthews   8-6   2013   Chall Home   Stew Matthews   8-6   2014   Slains Galbert   Slains Galbert   Stew Matthews   8-6   2014   Slains Galbert   Slains	ear	Quarterback	Record				0-1	2011	Blaine Ga	bbert	4-10
Mark Brunell   9-7   2004   Byron Lettwich   8-4   2013   Chad Henne   1-9   2005   Bould Garrard   1-1   2013   Chad Henne   1-1   2015   Chad Henne   1-1   2015   Chad Henne   1-1   2015   Chad Henne   1-1   2016   Chad Henne   1-1   2017   Chad Henne   1-1   2018   Chad Henne   1-1   2019   Chad He	95			2003				0010			1-1
## Mark Brunell   9-5	96			2004				2012			1-9 1-5
Seve Matthews				2004				2013			4-9
Mark Brunell   10-3   2006   Byron Leftwich   3-3   2015   Blake Borries   2016   Blake B		Rob Johnson		2005	Byron Le	ftwich					0-3
Jamie Martin 99 Justination 11-2 2007 Build Garrand 9-3 2016 Blake Bortles 11-0 2008 Build Garrand 9-3 2016 Blake Bortles 12-10 Mark Brunell 9-9 2009 Build Garrand 7-9 11-10 Mark Brunell 9-9 2019 Build Garrand 7-9 12-10 Mark Brunell 9-9 2010 Build Garrand 9-9 2019 Carlet Mark Brunell 9-9 2010 Build Garrand 9-9 2019 Carlet Mark Brunell 9-9 2010 Build Garrand 9-9 2019 Carlet Mark Brunell 9-9 20	10			2007				2014			3-10 0-3
9 Mark Brunell 13-2 008 David Barrard 9-3 2016 Blake Bortles 100 Mark Brunell 13-2 008 David Garrard 9-4 2017 Blake Bortles 100 Mark Brunell 14-7 2009 David Garrard 8-4 2019 Cocky Kessier 2010 David Garrard 2020-10 39-37 5-13 Cocky Kessier 2018 2-2 500 Sieve Bourlet 1995 David Garrard 2020-10 2019 Cocky Kessier 2010 David Garrard 2020-10 Da	8			2006				2015			5-1
Jay Fiedler				2007			9-3				3-13
Mark Brunell	9										10-6
Mark Brunell	0							2018			3-9 2-2
Donathan Dulinn								2019			2 <b>6-</b> 0
RECORD OF QUARTERBACKS	•			2010							0-4
Pet   Quarterback   Years   Record   Pet   Quarterback   Years   Pet   Quarterback   Years   Pet   Quarterback   Years   Pet   Quarterback   Pet   Qua	2	Mark Brunell	6-9		Trent Edv	vards	0-1				
K Brunell   1995-2003   63-54   539   Cody Resider   2018   2-2   500   Steve Beuertein   1995   1-5   100				RECO	RD OF QU	ARTERBACKS	S				
k Grunell 1995-2003 63-54 539 Cody Kessler 2018 2-2 500 Steve Beuertein 1995 1-5 on Letwich 2002-10 3-73 513 Quinn Gray 2007 2-2 5.00 Nick Flore 2019 0-4 con Letwich 2002-10 3-73 513 Quinn Gray 2007 2-2 5.00 Nick Flore 2019 0-4 con Letwich 2002-10 3-75 Code 1995 1-2 5.50 Nick Flore 2019 0-4 con Letwich 2002-10 1-2 5.50 Nick Flore 2019 0-4 con Letwich 2002-10 1-2 5.50 Nick Flore 2019 0-4 con Letwich 2002-10 1-2 5.50 Nick Flore 2019 0-4 con Letwich 2002-10 1-2 5.50 Nick Flore 2019 0-4 con Letwich 2002-10 1-2 5.50 Nick Flore 2019 0-4 con Letwich 2002-10 1-1 5.50 Nick Flore 2019 0-4 con Letwich 2002-10 1-1 1-1 5.00 Jame Martin 2010 0-1 1-1 5.00 Jame Martin 2010 0-1 1-1 5.00 Jame Martin 1998 0-1 1-2 3.33 Jame Martin 1998	rterback	Years Reco	d Pct.	Quarterback	Years	Record	Pct.	Quarterback	Years	Record	Pc
on Lethrich 2003-06		1995-2003 63-54									.16
Resported   2014-18   24-49   329   Steve Matthews   1997   1-0   1.000   Trent Edwards   2010   0-1											.00
											00. 00.
Medical   Medi											.00.
All Code   Company   Content   Con							.333	Jamie Martill	1770	176-224	.44
Turk				Jay Fiedler	1999	1-0	1.000				
Turk   2011   Marqise Lee   2014-19   Bryan Anger   2012-15   Tyler Ervin   2011-15   Tyler Ervin   2011-16   Tyler Ervin   2011-16   Tyler Ervin   2011-17   Tyler Ervin					ME NUME	RICAL ROSTE					
n Carney	t Turk	•	011 Marnice Lee		2014-19	Bryan Anger		2012-15	Tyler Ervin	24	
Erbolis   1995-2001   Mike Sims-Walker   2009-10   Ernest Witford   2004-07   Montell Owens   2015-17   2018-17   2019-10	n Carney		007 Blaine Gabber	t	2011-13	Tiquan Underwoo	od	2009-10	T.J. Yeldon		201
Forbath   2018   Jay Fiedler   1997   Jalen Ramsey   2016   170			001 Mike Sims-Wa	ılker	2009-10				Will Blackmon	٦	20
Forbath   2018   795-79   3   3   3   3   3   3   3   3   3		2					20				
Deferming the property of the	Forhath					Jalon Pamcov		2014-10			
VS Stanzi					1773-77						
Company   Comp	y Stánzi		013	12							
Like McCown   2009-10   Like McCown   2009-11   Terrence Wheatley   2010   Like McCown   2009-10   Like Handlon   200			^/ DEDE !!!	R00K							
Paul Smith			000						Harry Colon		
Nortman   2016-17   Modelsh   2007-10   Mode	ve Liliusey	1777-								25	
Mortman			Innathan Quir						D.J. HAYDEN		201
Marchael			-17 lim Miller								
Seder   2002			-10								
## Holmes			000		2010						
Marter   2007   2007   2008   2008   2007   2009   2008   2007   2009			OO1 MICHAEL WA	<b>LKEK</b> e Sr	2015-18						
H LAMBO   2017-19   dark   2017-19   d		,				00					
Bournan   2007, 2010   14   2016-17   2016-1	HIAMRO							0045 40			
1995-2000	d Bouman	2007.	010 Quan Cosby		2012						
Shane Wynn				14		Toby Gerhart	ı a	2014-15	MICKEY Wasiii	ngton	17
Legar   Lega		_	Shane Wynn		2016-17					26	
September   1975   18   18   1975   2001   18   18   19   18   19   18   18   1	ro Portlos		10 Justin Blackm	ion	2012-13	Derek Cox		2009-12	JARROD WIL	SON	201
Gray   2003-07   15   2014-17   2015   201	t Edwards	ZUI	nin Jamar Newso	me	2011						
Agriculture   Company											
Allen Robinson   2014-17   Steve Smith   2002   Brian Russell   1916   Stephen Burton   2013   Aaron Beasley   1996-2001   Kennard Cox   Omare Hand   Sammy Knight   2018   Sa	ny Boýd		OO2 CAPDNED MII	NSHEW II	2019	Brad Franklin		2003			
Taylor Price   2011   Deral Boykin   1995   Mike Sims-Walker   2011   Tommy Johnson   1995   Dayid Richardson   Blue Adams   Marler   2003-04   John Broussard   2007   Tommy Johnson   1995   Dayid Richardson   Blue Adams   Misely Battles   Mi			Allen Robinso	n	2014-17	Steve Smith		2002	Brian Russell		
Mike Sims-Walker   2011   2011   2002   2011   2003-04   2003-04   2012-17   2013-14	ı FUICOX		Stephen built								
Wester   2018   Wester   201		6									
Narier   2003-04   16   2003-04			UIB John Brouses			TOTTITING JUILISUIT.		1773			
Marter			008		2007		22				
Toles				16					Ainsley Battle	S	200
Foles	aen Ebatetti				0011						
Foles   2017   d Henne   2012-17   d Henne   2012-17   d Henne   2013-14   d Henne   2013-16   d Henne   2014-17   d Henne   2015-18   d Henne   2016-17   d Henne   2018-19   d Henne			Denard Robins								
Nate Hughes   2009   2003-06   2003-06   2003-07   2003-06   2003-07   2003-06   2003-07   200			UI9 Jordan Shinla						Rogerick Of Et		
Troy Edwards   2004   LaBrandon Toefield   2003-07   LeONARD FOURNET			-1/ Nate Hughes			William James		2008		27	
Frank Moreau			Troy Edwards		2004						
B				vs	1997						
B				17		Reggie White		2001			
Arrelious Benn   2016-17   Toney Clemons   2018   2012   23   2018   2019   2		0							Earthwind Mo	reland	
Seebed   10   10   10   10   10   10   10   1	k Brunell		Arrelious Ben	n	2016-17				Shad Criss		
Separation   Sep	. D. a. ICIL	1773-	Torrey Clerriori			DVOLLEL LADMOT		2010			
AN COOKE 2018-19 id Garrard. 2002-10 d Goebel. 1995  IB   Cleo Lemon. 2008   Alan Ball. 2013-14   Charles Sharon. 2006-07   Rashad Jennings 2009-10, 2012   Fred Taylor. 2007   Dana Hall. 2008   Dana Hall 2009-09   Dana Hall 20									viiiiile Clark		175
Charles Sharon   2006-07   Rashad Jennings   2009-10, 2012   Fred Taylor   Fred Tayl			Clan Lamon							28	
Description   Content			-19 Charles Share			Rashad Jennings		2009-10, 2012			
This staffbadgri			Jimmy Redmo	nd	2003	Jamaal Fudge		2007	Dana Hall		199
te Moncrief	a 000000000000000000000000000000000000		'' Phil Stambau	gh	2001				Monty Grow		
te Moncrief				19						29	
					2019				Josh Rohinso		
+ Crohom 2002 ALE 3dilueis			-14 Ace Sanders			Corey Chamblin		1999	Josh Johnson		
tt Granam			Jerrell Jackso	n	2012	Cordell Taylor		1998	Teddy William	ıs	
lerick Robinson			nnn Matt Julies			Randy Jordan		1995-97			



# **ALL-TIME NUMERICAL ROSTER**



Brian Williams	2006-08	38		Tony Gilbert	2003-07	Tim Shaw	2008
Chris Thompson	2004	C.J. REAVIS		Joe Wesley	2001	Brent Hawkins	
Jason Craft	1999-2003	Brandon Wilds		Erik Storz		Jamie Winborn	
Tawambi Settles		Sergio Brown		Eddie Robinson		Tommy Hendricks	
Ricky Parker		Tommie Campbell Antwon Blake		Tom Myslinski	1995	Joseph Tuipala	
Darren Carrington	1773	C.C. Brown		51		Corey Terry Reggie Lowe	
30		Darcel McBath		Paul Posluszny	2011-17	Jeff Kopp	1996-98
Corey Grant	2016-18	Brian Witherspoon		Clint Ingram		• • • • • • • • • • • • • • • • • • • •	
Jordan Todman	2012-14	Chris Roberson		Akin Ayodele		58	
Drew Coleman		Dan Alexander	2002	Kevin Hardy		Austin Calitro	
Kennard Cox		Blaine McElmurry		Mark Williams	1995	Jordan Tripp	
Dewayne Washington Michael Swift	2004	Mike Dumas	1995	52		Khairi Fortt Jason Babin	
Darren Studstill		39		Najee Goode	2019	Aaron Morgan	
Darren Studstitt	1775-70	Tashaun Gipson Sr	2016-18	Donald Payne		Stephen Franklin	
31		Richard Murphy		Hayes Pullard III		Jacob Cutrera	2010
Breon Borders	2019	Alvin Pearman		J.T. Thomas		Marquis Cooper	
Jalen Myrick		Chris Parker	1997	Daryl Smith		Jorge Cordova	
Davon House				Eric Westmoreland		Hugh Douglas	
Jeremy Harris		AD ANDON WATSON	2010	Brant Boyer	1995-2000	Wali Rainer	
Aaron Ross		BRANDON WATSON		53		Jeff Posey	
Ashton Youboty David Jones		Tommy Bohanon DuJuan Harris	2017-18	Blair Brown	2017_10	Lonnie Marts	
Scott Starks		Rich Alexis		Sean Porter		Bryan Schwartz	1775-77
Aaron Glenn		Malaefoe MacKenzie		John Lotulelei		59	
Chris Brown	2003	Robert Massey	1996	Kyle Knox		Carroll Phillips	2017
Patrick Washington		Gordon Laro		Brandon Marshall	2012	Arthur Brown	
Daimon Shelton				Eric Alexander	2010	Ryan Davis	
		41		Slade Norris		Jammie Kirlew	
Maurica Janes Drew	2007.10	JOSH ALLEN		Bryan Smith		Mike Lockley	
Maurice Jones-Drew David Allen	2007	Tre Herndon Nick Marshall		Thomas Williams Shantee Orr	2008 סחחס	Larry Hart Brian Iwuh	
Marlon McCree	∠004 2001_02	Akwasi Owusu-Ansah		Pat Thomas		Tracy White	
Mike Logan		Tyron Brackenridge		Hakim Akbar		Jimmy McClain	
Vaughn Dunbar		Nick Sorensen		T.J. Slaughter		Keith Mitchell	
3		Kiwaukee Thomas	2000-02	Eddie Mason		Edward Thomas	
33		Dave Thomas	1995-99	Nate Dingle		Reggie Clark	1995-96
DEVINE OZIGBO				Santo Stephens	1995		
Dave Williams		42	0010			60	
Chris Ivory		ANDREW WINGARD		Danald Dayna	2010	A.J. CANN	
Greg Jones James Trapp	2004-12	Barry Church Chris Prosinski		Donald Payne Eli Ankou		Mike Brewster Sammy Williams	
Shyrone Stith		Gerald Alexander		Joplo Bartu		Saminy Williams	2003
James Stewart		Chad Nkang		Jeremiah George		61	
		Jamaal Fudge		Nate Stupar		Stefen Wisniewski	2015
34		Anthony Mitchell		Greg Jones III	2012	Dan Connolly	
Carlos Hyde	2018	James Boyd		Alvin Bowen		Emarlos Leroy	1999
Tyler Gaffney		Chad Dukes		Quentin Groves			
Bronson Hill		Ricky Bell	1996	Mike Peterson		62	0011
Storm Johnson		43		Donny Green	2000	John Estes	
Delone CarterJalen Parmele		JOE GILES-HARRIS	2010	Troy Pelshak Chester Burnett		Dennis Norman Ben Coleman	
T.J. Heath		Quenton Meeks		James Hamilton		Bell Cotellian	1773-77
Trumaine McBride		i'Tavius Mathers		Ty Hallock		63	
Chauncey Washington	ZUII			Keith Goganious			
OHIGUHICEY YYGSHIIIIQUII		Chris Harris		Keitii Goddiilous	1995	Brad Meester	2000-13
Lamont Thompson	2008 2007	Gerald Sensabaugh	2005-08	•	1995	Michael Cheever	1996-98
Lamont ThompsonAlvin Pearman	2008 2007 2005-06	Gerald Sensabaugh Jermaine Williams	2005-08 2000	55			1996-98
Lamont Thompson Alvin Pearman David Allen	2008 2007 2005-06 2003	Gerald Sensabaugh	2005-08 2000	55 LERENTEE MCCRAY	2017-19	Michael Cheever Frank Cornish	1996-98
Lamont Thompson	2008 2007 2005-06 2003	Gerald Sensabaugh Jermaine Williams George Jones	2005-08 2000	55 LERENTEE MCCRAY Dan Skuta	<b>2017-19</b> 2015-16	Michael CheeverFrank Cornish	1996-98 1995
Lamont Thompson		Gerald Sensabaugh Jermaine Williams George Jones	2005-08 2000 1998	55 LERENTEE MCCRAY Dan Skuta Geno Hayes	<b>2017-19</b> 2015-162013-14	Michael Cheever Frank Cornish	1996-98 1995 2016-18
Lamont Thompson		Gerald Sensabaugh	2005-08 2000 1998	55 LERENTEE MCCRAY	2017-19 2015-16 2013-14	Michael CheeverFrank Cornish	1996-98 1995 2016-18
Lamont Thompson		Gerald Sensabaugh Jermaine Williams George Jones	2005-08 2000 1998 2016-19 2009-11	55 LERENTEE MCCRAY	2017-19 2015-16 2013-14 2011	Michael Cheever Frank Cornish	
Lamont Thompson		Gerald Sensabaugh	2005-08 2000 1998 2016-19 2009-11 2003-04	55 LERENTEE MCCRAY	2017-19 2015-16 2013-14 2010 2010	Michael Cheever	
Lamont Thompson Alvin Pearman David Allen Stacey Mack Zack Crockett Roger Graham Reggie Cobb		Gerald Sensabaugh Jermaine Williams George Jones  MYLES JACK Brock Bolen Marc Edwards Bryan Dickerson.	2005-08 2000 1998 2016-19 2009-11 2003-04	Dan Skuta Geno Hayes Clint Session Kirk Morrison Chris Harrington Adam Seward Roy Manning	2017-19 2015-16 2013-14 2010 2010 2009 2009	Michael Cheever	
Lamont Thompson Alvin Pearman David Allen Stacey Mack Zack Crockett Roger Graham Reggie Cobb  35 PARRY NICKERSON Jarrod Harper		Gerald Sensabaugh	2005-08 2000 1998 2016-19 2009-11 2003-04 1995	Dan Skuta	2017-19 2015-16 2013-14 2011 2010 2009 2009 2007 2007 2006	Michael Cheever	
Lamont Thompson Alvin Pearman	2008 2007-06 2005-06 2003 1999-2002 1998-1996 1996 2019 2017 2013-15	Gerald Sensabaugh	2005-08 2000 1998 2016-19 2009-11 2003-04 1995	55 LERENTEE MCCRAY	2017-19 2015-16 2013-14 2011 2010 2009 2009 2007 2006 2004-05	Michael Cheever	
Lamont Thompson Alvin Pearman		Gerald Sensabaugh Jermaine Williams George Jones  44  MYLES JACK Brock Bolen Marc Edwards Bryan Dickerson  45  Matt Overton Will Ta'ufo'ou	2005-08 2000 1998 2016-19 2009-11 2003-04 1995 2017-18 2012-14	LERENTEE MCCRAY	2017-19 2015-16 2013-14 2010 2010 2009 2007 2007 2006 2004-05 2000-03	Michael Cheever	
Lamont Thompson Alvin Pearman David Allen Stacey Mack Zack Crockett Roger Graham Reggie Cobb  35  PARRY NICKERSON Jarrod Harper Demetrius McCray Keith Toston Deji Karim		Gerald Sensabaugh Jermaine Williams George Jones  44  MYLES JACK Brock Bolen Marc Edwards Bryan Dickerson  45  Matt Overton Will Ta'ufo'ou Chris Fuamatu-Ma'afala	2005-08 2000 1998 2016-19 2009-11 2003-04 1995 2017-18 2012-14 2003-04	55 LERENTEE MCCRAY	2017-19 2015-16 2013-14 2010 2010 2009 2007 2007 2006 2004-05 2000-03	Michael Cheever	
Lamont Thompson Alvin Pearman	2008 2007 2005-06 2003 1999-2002 1999-2002 1996 1996 2017 2013-15 2012 2010-11 2003-05	Gerald Sensabaugh Jermaine Williams George Jones  44  MYLES JACK Brock Bolen Marc Edwards Bryan Dickerson  45  Matt Overton Will Ta'ufo'ou	2005-08 2000 1998 2016-19 2009-11 2003-04 1995 2017-18 2012-14 2003-04 2003-04	LERENTEE MCCRAY	2017-19 2015-16 2013-14 2010 2010 2009 2007 2007 2006 2004-05 2000-03	Michael Cheever	
Lamont Thompson Alvin Pearman David Allen Stacey Mack Zack Crockett Roger Graham Reggie Cobb  35  PARRY NICKERSON Jarrod Harper Demetrius McCray Keith Toston Deji Karim		Gerald Sensabaugh Jermaine Williams George Jones  44  MYLES JACK Brock Bolen Marc Edwards Bryan Dickerson  45  Matt Overton Will Ta'ufo'ou Chris Fuamatu-Ma'afala Erik Olson	2005-08 2000 1998 2016-19 2009-11 2003-04 1995 2017-18 2012-14 2003-04 2000 1999	Dan Skuta Geno Hayes Clint Session Kirk Morrison Chris Harrington Adam Seward Roy Manning Nick Greisen Greg Favors Danny Clark Tom McManus	2017-19 2015-16 2013-14 2011 2010 2009 2009 2007 2006 2004-05 2000-03 1995-99	Michael Cheever	
Lamont Thompson Alvin Pearman		Gerald Sensabaugh Jermaine Williams George Jones  44  MYLES JACK Brock Bolen Marc Edwards Bryan Dickerson  45  Matt Overton Will Ta'ufo'ou Chris Fuamatu-Ma'afala Erik Olson JoJuan Armour Travis Davis	2005-08 2000 1998 2016-19 2009-11 2003-04 1995 2017-18 2012-14 2003-04 2000 1999	Dan Skuta	2017-19 2015-16 2013-14 2011 2010 2009 2009 2007 2006 2004-05 2000-03 1995-99	Michael Cheever	
Lamont Thompson Alvin Pearman		Gerald Sensabaugh Jermaine Williams George Jones  44  MYLES JACK Brock Bolen Marc Edwards Bryan Dickerson  45  Matt Overton Will Ta'ufo'ou Chris Fuamatu-Ma'afala Erik Olson JoJuan Armour Travis Davis	2005-08 2000 1998 2016-19 2009-11 2003-04 1995 2017-18 2012-14 2003-04 2000 1999 1995-98	LERENTEE MCCRAY  Dan Skuta Geno Hayes Clint Session Kirk Morrison Chris Harrington Adam Seward Roy Manning Nick Greisen Greg Favors Danny Clark Tom McManus  56 QUINCY WILLIAMS Dante Fowler Jr. LaRoy Reynolds	2017-19 2015-16 2013-14 2010 2019 2009 2007 2006 2004-05 2000-03 1995-99 2015-18 2013-15	Michael Cheever	
Lamont Thompson Alvin Pearman David Allen Stacey Mack Zack Crockett Roger Graham Reggie Cobb  35 PARRY NICKERSON Jarrod Harper Demetrius McCray Keith Toston Deji Karim Deke Cooper Elvis Joseph Le'Shai Maston		Gerald Sensabaugh Jermaine Williams George Jones  44  MYLES JACK Brock Bolen Marc Edwards Bryan Dickerson  45  Matt Overton Will Ta'ufo'ou Chris Fuamatu-Ma'afala Erik Olson JoJuan Armour Travis Davis	2005-08 2000 1998 2016-19 2009-11 2003-04 1995 2017-18 2012-14 2003-04 2000 1999 1995-98	LERENTEE MCCRAY	2017-19 2015-16 2013-14 2010 2010 2009 2007 2006 2004-05 2000-03 1995-99 2015-18 2013-15 2011-12	Michael Cheever Frank Cornish  64 Chris Reed Drew Nowak Cecil Newton Milford Brown Jamar Nesbit Aaron Koch John Jurkovic  65 BRANDON LINDER Will Rackley Kynan Forney Chris Naeole Quentin Neujahr Bronzell Miller	
Lamont Thompson Alvin Pearman David Allen Stacey Mack Zack Crockett Roger Graham Reggie Cobb  35  PARRY NICKERSON Jarrod Harper Demetrius McCray Keith Toston Deji Karim Deke Cooper Elvis Joseph Le'Shai Maston Sherrod Martin	2008 2007 2005-06 2003 1999-2002 1999-2002 1998 1996 2019 2017 2013-15 2010-11 2003-05 2001-02 1995-96	Gerald Sensabaugh Jermaine Williams George Jones  44  MYLES JACK Brock Bolen Marc Edwards Bryan Dickerson  45  Matt Overton Will Ta'ufo'ou Chris Fuamatu-Ma'afala Erik Olson JoJuan Armour Travis Davis	2005-08 2000 1998 2016-19 2009-11 2003-04 1995 2017-18 2012-14 2003-04 2000 1999 1995-98	Dan Skuta	2017-19 2015-16 2013-14 2011 2010 2009 2009 2006 2004-05 2000-03 1995-99 2015-18 2013-15 2011-12 2007-10	Michael Cheever	
Lamont Thompson Alvin Pearman	2008 2007-2003 2005-06 2003 1999-2002 1999 1996 1995 2019 2013-15 2012 2010-11 2003-05 2001-02 1995-96 2018-19 2014 2012	Gerald Sensabaugh Jermaine Williams George Jones  44  MYLES JACK Brock Bolen Marc Edwards Bryan Dickerson  45  Matt Overton Will Ta'ufo'ou Chris Fuamatu-Ma'afala Erik Olson JoJuan Armour Travis Davis  46  MATT ORZECH Carson Tinker	2005-08 2000 1998 2016-19 2009-11 2003-04 1995 2017-18 2012-14 2003-04 2000 1999 1995-98	LERENTEE MCCRAY  Dan Skuta Geno Hayes C(lint Session Kirk Morrison Chris Harrington Adam Seward Roy Manning Nick Greisen Greg Favors Danny Clark Tom McManus  56 QUINCY WILLIAMS Dante Fowler Jr LaRoy Reynolds Kyle Bosworth Justin Durant Kenny Pettway	2017-19 2015-16 2013-14 2011 2010 2009 2007 2006 2004-05 2000-03 1995-99 2015-18 2013-15 2011-12 2007-10 2006	Michael Cheever Frank Cornish	
Lamont Thompson Alvin Pearman		Gerald Sensabaugh Jermaine Williams George Jones  44  MYLES JACK Brock Bolen Marc Edwards Bryan Dickerson  45  Matt Overton Will Ta'ufo'ou Chris Fuamatu-Ma'afala Erik Olson JoJuan Armour Travis Davis  46  MATT ORZECH Carson Tinker	2005-08 2000 1998 2016-19 2009-11 2003-04 2017-18 2012-14 2003-04 2000 1999 1995-98 2013-18	LERENTEE MCCRAY	2017-19 2015-16 2013-14 2010 2000 2009 2007 2006 2004-05 2000-03 1995-99 2015-18 2013-15 2011-12 2007-10 2006 2004	Michael Cheever	
Lamont Thompson Alvin Pearman	2008 2007 2005-06 2003 1999-2002 1999-2002 1996 1996 2019 2017 2013-15 2012 2010-11 2003-05 2001-02 1995-96 2018-19 2014 2012 2009-11 2009-11	Gerald Sensabaugh Jermaine Williams George Jones  44  MYLES JACK Brock Bolen Marc Edwards Bryan Dickerson  45  Matt Overton Will Ta'ufo'ou Chris Fuamatu-Ma'afala Erik Olson JoJuan Armour Travis Davis  46  MATT ORZECH Carson Tinker	2005-08 2000 1998 2016-19 2009-11 2003-04 1995 2017-18 2012-14 2003-04 2000 1999 1995-98 2013-18	LERENTEE MCCRAY	2017-19 2015-16 2013-14 2011 2010 2009 2009 2007 2006 2004-05 2000-03 1995-99 2015-18 2013-15 2011-12 2007-10 2006 2004 2003	Michael Cheever	
Lamont Thompson Alvin Pearman	2008 2005-06 2003 1999-2002 1999-2002 1996 1996 2019 2017 2013-15 2012 2010-11 2003-05 2001-02 1995-96 2018-19 2014 2012 2009-11 2008 2008-06	Gerald Sensabaugh Jermaine Williams George Jones  44  MYLES JACK Brock Bolen Marc Edwards Bryan Dickerson  45  Matt Overton Will Ta'ufo'ou Chris Fuamatu-Ma'afala Erik Olson JoJuan Armour Travis Davis  46  MATT ORZECH Carson Tinker	2005-08	LERENTEE MCCRAY	2017-19 2015-16 2013-14 2011 2010 2009 2009 2007 2006 2004-05 2000-03 1995-99 2015-18 2013-15 2011-12 2007-10 2006 2004 2003 2003 2003	Michael Cheever	
Lamont Thompson Alvin Pearman David Allen Stacey Mack Zack Crockett Roger Graham Reggie Cobb  35 PARRY NICKERSON Jarrod Harper Demetrius McCray Keith Toston Deji Karim Deke Cooper Elvis Joseph Le'Shai Maston  36 RONNIE HARRISON Sherrod Martin Antwaun Molden Courtney Greene Isaiah Gardner Derrick Wimbush Renard Cox Ron Janes	2008 2007 2007 2005-06 2003 1999-2002 1999 1996 1996 2017 2013-15 2012 2010-11 2003-05 2001-02 1995-96 2018-19 2014 2012 2009-11 2008 2008-06 2001 1998	Gerald Sensabaugh Jermaine Williams George Jones  44  MYLES JACK Brock Bolen Marc Edwards Bryan Dickerson  45  Matt Overton Will Ta'ufo'ou Chris Fuamatu-Ma'afala Erik Olson JoJuan Armour Travis Davis  46  MATT ORZECH Carson Tinker  47  Jake Ryan Martrell Spaight Jarrod Wilson	2005-08	LERENTEE MCCRAY  Dan Skuta Geno Hayes Clint Session Kirk Morrison Chris Harrington Adam Seward Roy Manning Nick Greisen Greg Favors Danny Clark Tom McManus  56 QUINCY WILLIAMS Dante Fowler Jr. LaRoy Reynolds Kyle Bosworth Justin Durant Kenny Pettway Jason Gildon Deon Humphrey Shannon Taylor Bobby Brooks Hardy Nickerson	2017-19 2015-16 2013-14 2011 2010 2009 2009 2007 2006 2004-05 2000-03 1995-99 2015-18 2013-15 2011-12 2007-10 2006 2004 2003 2003 2003 2003 2002 2000-01	Michael Cheever	
Lamont Thompson. Alvin Pearman	2008 2007 2007 2005-06 2003 1999-2002 1999 1996 1996 2017 2013-15 2012 2010-11 2003-05 2001-02 1995-96 2018-19 2014 2012 2009-11 2008 2008-06 2001 1998	Gerald Sensabaugh Jermaine Williams George Jones  44  MYLES JACK Brock Bolen Marc Edwards Bryan Dickerson  45  Matt Overton Will Ta'ufo'ou Chris Fuamatu-Ma'afala Erik Olson JoJuan Armour Travis Davis  46  MATT ORZECH Carson Tinker  47  Jake Ryan Martrell Spaight Jarrod Wilson	2005-08	LERENTEE MCCRAY  Dan Skuta Geno Hayes C(lint Session Kirk Morrison Chris Harrington Adam Seward Roy Manning Nick Greisen Greg Favors Danny Clark Tom McManus  56 QUINCY WILLIAMS Dante Fowler Jr. LaRoy Reynolds Kyle Bosworth Justin Durant Kenny Pettway Jason Gildon Deon Humphrey Shannon Taylor Bobby Brooks Hardy Nickerson Lonnie Marts	2017-19 2015-16 2013-14 2011 2010 2009 2009 2007 2006 2004-05 2000-03 1995-99 2015-18 2013-15 2011-12 2007-10 2006 2004 2003 2003 2003 2003 2003 2009 2000-01	Michael Cheever Frank Cornish  64 Chris Reed Drew Nowak Cecil Newton Milford Brown Jamar Nesbit Aaron Koch John Jurkovic  65 BRANDON LINDER Will Rackley Kynan Forney Chris Naeole Quentin Neujahr Bronzell Miller  66 Jacques McClendon Steve Vallos Justin Smiley Derek Landri Brett Romberg John Wade Greg Huntington	
Lamont Thompson Alvin Pearman	2008 2007 2007 2005-06 2003 1999-2002 1999 1996 1996 2017 2013-15 2012 2010-11 2003-05 2001-02 1995-96 2018-19 2014 2012 2009-11 2008 2008-06 2001 1998	Gerald Sensabaugh Jermaine Williams George Jones  44  MYLES JACK Brock Bolen Marc Edwards Bryan Dickerson  45  Matt Overton Will Ta'ufo'ou Chris Fuamatu-Ma'afala Erik Olson JoJuan Armour Travis Davis  46  MATT ORZECH Carson Tinker  47  Jake Ryan Martrell Spaight Jarrod Wilson  48  LEON JACOBS	2005-08 2000 1998 2016-19 2009-11 2003-04 2017-18 2012-14 2003-04 2000 1999 1995-98 2013-18 2013-18 2019 2019 2018-19	LERENTEE MCCRAY  Dan Skuta Geno Hayes Clint Session Kirk Morrison Chris Harrington Adam Seward Roy Manning Nick Greisen Greg Favors Danny Clark Tom McManus  56 QUINCY WILLIAMS Dante Fowler Jr. LaRoy Reynolds Kyle Bosworth Justin Durant Kenny Pettway Jason Gildon Deon Humphrey Shannon Taylor Bobby Brooks Hardy Nickerson	2017-19 2015-16 2013-14 2011 2010 2009 2009 2007 2006 2004-05 2000-03 1995-99 2015-18 2013-15 2011-12 2007-10 2006 2004 2003 2003 2003 2003 2003 2009 2000-01	Michael Cheever	
Lamont Thompson Alvin Pearman David Allen Stacey Mack Zack Crockett Roger Graham Reggie Cobb  PARRY NICKERSON Jarrod Harper Demetrius McCray Keith Toston Deji Karim Deke Cooper Elvis Joseph Le'Shai Maston  36 RONNIE HARRISON Sherrod Martin Antwaun Molden Courtney Greene Isaiah Gardner Derrick Wimbush Renard Cox Ron Janes Ryan Christopherson	2008 2007 2007 2005-06 2003 1999-2002 1999-2002 1996 2019 2017 2013-15 2012 2010-11 2003-05 2001-02 1995-96 2018-19 2014 2012 2009-11 2008 2005-06 2001 1998 1995-96	Gerald Sensabaugh Jermaine Williams George Jones  44  MYLES JACK Brock Bolen Marc Edwards Bryan Dickerson  45  Matt Overton Will Ta'ufo'ou Chris Fuamatu-Ma'afala Erik Olson JoJuan Armour Travis Davis  46  MATT ORZECH Carson Tinker  47  Jake Ryan Martrell Spaight Jarrod Wilson  48  LEON JACOBS Alex Ellis	2005-08 2000 1998 2016-19 2009-11 2003-04 2017-18 2012-14 2003-04 2000 1999 2013-18 2019 2019 2019 2016 2016 2016 2016	LERENTEE MCCRAY  Dan Skuta  Geno Hayes  Clint Session  Kirk Morrison  Chris Harrington  Adam Seward  Roy Manning  Nick Greisen  Greg Favors  Danny Clark  Tom McManus  Dante Fowler Jr  LaRoy Reynolds  Kyle Bosworth  Justin Durant  Kenny Pettway  Jason Gildon  Deon Humphrey  Shannon Taylor  Bobby Brooks  Lange Marts  Lonnie Marts  Leff Lageman	2017-19 2015-16 2013-14 2011 2010 2009 2009 2007 2006 2004-05 2000-03 1995-99 2015-18 2013-15 2011-12 2007-10 2006 2004 2003 2003 2003 2003 2003 2009 2000-01	Michael Cheever Frank Cornish	
Lamont Thompson Alvin Pearman David Allen Stacey Mack Zack Crockett Roger Graham Reggie Cobb  35 PARRY NICKERSON Jarrod Harper Demetrius McCray Keith Toston Deji Karim Deke Cooper Elvis Joseph Le'Shai Maston  36 RONNIE HARRISON Sherrod Martin Antwaun Molden Courtney Greene Isaiah Gardner Derrick Wimbush Renard Cox Ron Janes Ryan Christopherson  37 TRE HERNDON	2008 2007 2005-06 2003 1999-2002 1999-2002 1996 1996 2017 2013-15 2012 2010-11 2003-05 2001-02 1995-96 2018 2019 2019 2019 2019 2019 2019 2019 2019	Gerald Sensabaugh Jermaine Williams George Jones  44  MYLES JACK Brock Bolen Marc Edwards Bryan Dickerson  45  Matt Overton Will Ta'ufo'ou Chris Fuamatu-Ma'afala Erik Olson JoJuan Armour Travis Davis  46  MATT ORZECH Carson Tinker  47  Jake Ryan Martrell Spaight Jarrod Wilson  48  LEON JACOBS  Alex Ellis Jeremy Cain	2005-08 2000 1998 2016-19 2099-11 2003-04 1995 2017-18 2012-14 2003-04 2009-11 2013-18 2019 2013-18 2019 2018-19 2018 2016 2009-12	LERENTEE MCCRAY  Dan Skuta Geno Hayes C(lint Session Kirk Morrison Chris Harrington Adam Seward Roy Manning Nick Greisen Greg Favors Danny Clark Tom McManus  56 QUINCY WILLIAMS Dante Fowler Jr. LaRoy Reynolds Kyle Bosworth Justin Durant Kenny Pettway Jason Gildon Deon Humphrey Shannon Taylor Bobby Brooks Hardy Nickerson Lonnie Marts Jeff Lageman	2017-19 2015-16 2013-14 2010 2019 2009 2007 2006 2004-05 2000-03 1995-99  2015-18 2013-15 2011-12 2007-10 2006 2004 2003 2003 2003 2003 2009 2000-01 1999	Michael Cheever Frank Cornish	
Lamont Thompson Alvin Pearman	2008 2007 2005-06 2003 1999-2002 1999-2002 1996 1996 2019 2017 2013-15 2012 2010-11 2003-05 2001-02 1995-96 2018-19 2019 2019 2019 2019 2019 2019 2019 20	Gerald Sensabaugh Jermaine Williams George Jones  44  MYLES JACK Brock Bolen Marc Edwards Bryan Dickerson  45  Matt Overton Will Ta'ufo'ou Chris Fuamatu-Ma'afala Erik Olson JoJuan Armour Travis Davis  46  MATT ORZECH Carson Tinker  47  Jake Ryan Martrell Spaight Jarrod Wilson  48  LEON JACOBS Alex Ellis	2005-08 2000 1998 2016-19 2099-11 2003-04 1995 2017-18 2012-14 2003-04 2009-11 2013-18 2019 2013-18 2019 2018-19 2018 2016 2009-12	LERENTEE MCCRAY  Dan Skuta Geno Hayes  Clint Session  Kirk Morrison  Chris Harrington  Adam Seward  Roy Manning  Nick Greisen  Greg Favors  Danny Clark  Tom McManus  56  QUINCY WILLIAMS  Dante Fowler Jr.  LaRoy Reynolds  Kyle Bosworth  Justin Durant  Kenny Pettway  Jason Gildon  Deon Humphrey  Shannon Taylor  Bobby Brooks  Hardy Nickerson  Lonnie Marts  Jeff Lageman.  57  D.J. Alexander	2017-19 2015-16 2013-14 2011 2010 2009 2007 2006 2004-05 2000-03 1995-99 2015-18 2013-15 2011-12 2007-10 2006 2004 2003 2002 2000-01 1999 1995-98	Michael Cheever Frank Cornish  64 Chris Reed Drew Nowak Cecil Newton Milford Brown Jamar Nesbit Aaron Koch John Jurkovic  65 BRANDON LINDER Will Rackley Kynan Forney Chris Naeole Quentin Neujahr Bronzell Miller  66 Jacques McClendon Steve Vallos Justin Smiley Derek Landri Brett Romberg John Wade Greg Huntington Shawn Bouwens  67 Austin Pasztor	
Lamont Thompson Alvin Pearman	2008 2007 2007 2005-06 2003 1999-2002 1999-2002 1996 1996 2019 2017 2013-15 2010-11 2003-05 2001-02 1995-96 2018-19 2014 2012 2009-11 2008 2005-06 2001 1998 1995-96 2019 2019 2019 2019 2019 2019 2019 2019	Gerald Sensabaugh Jermaine Williams George Jones  44  MYLES JACK Brock Bolen Marc Edwards Bryan Dickerson  45  Matt Overton Will Ta'ufo'ou Chris Fuamatu-Ma'afala Erik Olson JoJuan Armour Travis Davis  46  MATT ORZECH Carson Tinker  47  Jake Ryan Martrell Spaight Jarrod Wilson  48  LEON JACOBS  Alex Ellis Jeremy Cain	2005-08 2000 1998 2016-19 2099-11 2003-04 1995 2017-18 2012-14 2003-04 2009-11 2013-18 2019 2013-18 2019 2018-19 2018 2016 2009-12	LERENTEE MCCRAY  Dan Skuta Geno Hayes Clint Session Kirk Morrison Chris Harrington Adam Seward Roy Manning Nick Greisen Greg Favors Danny Clark Tom McManus  56 QUINCY WILLIAMS Dante Fowler Jr LaRoy Reynolds Kyle Bosworth Justin Durant Kenny Pettway Jason Gildon Deon Humphrey Shannon Taylor Bobby Brooks Hardy Nickerson Lonnie Marts Jeff Lageman  57 D.J. Alexander Nick Deluca	2017-19 2015-16 2013-14 2011 2010 2009 2009 2007 2006 2004-05 2000-03 1995-99 2015-18 2013-15 2011-12 2007-10 2006 2004 2003 2003 2003 2003 2009 1999 1995-98	Michael Cheever	
Lamont Thompson Alvin Pearman David Allen Stacey Mack Zack Crockett Roger Graham Reggie Cobb  35 PARRY NICKERSON Jarrod Harper Demetrius McCray Keith Toston Deji Karim Deke Cooper Elvis Joseph Le'Shai Maston  36 RONNIE HARRISON Sherrod Martin Antwaun Molden Courtney Greene Isaiah Gardner Derrick Wimbush Renard Cox Ron Janes Ryan Christopherson 37 TRE HERNDON Johnathan Cyprien Morgan Trent Sean Considine		Gerald Sensabaugh Jermaine Williams George Jones  44  MYLES JACK Brock Bolen Marc Edwards Bryan Dickerson  45  Matt Overton Will Ta'ufo'ou Chris Fuamatu-Ma'afala Erik Olson JoJuan Armour Travis Davis  46  MATT ORZECH Carson Tinker  47  Jake Ryan Martrell Spaight Jarrod Wilson  48  LEON JACOBS Alex Ellis Jeremy Cain Chris Griffin	2005-08 2000 1998 2016-19 2099-11 2003-04 1995 2017-18 2012-14 2003-04 2009-13 1999 2013-18 2019 2019 2018 2016 2009-12 1996	LERENTEE MCCRAY  Dan Skuta Geno Hayes C(lint Session Kirk Morrison Chris Harrington Adam Seward Roy Manning Nick Greisen Greg Favors Danny Clark Tom McManus  56 QUINCY WILLIAMS Dante Fowler Jr. LaRoy Reynolds Kyle Bosworth Justin Durant Kenny Pettway Jason Gildon Deon Humphrey Shannon Taylor Bobby Brooks Hardy Nickerson Lonnie Marts Jeff Lageman  57 D.J. Alexander Nick Deluca Thurston Armbrister	2017-19 2015-16 2013-14 2010 2009 2009 2007 2006 2004-05 2000-03 1995-99  2015-18 2013-15 2011-12 2007-10 2006 2004 2009 2009 2019 2019 2019 2019 2019 2019	Michael Cheever Frank Cornish  64 Chris Reed Drew Nowak Cecil Newton Milford Brown Jamar Nesbit Aaron Koch John Jurkovic  65 BRANDON LINDER Will Rackley Kynan Forney Chris Naeole Quentin Neujahr Bronzell Miller  66 Jacques McClendon Steve Vallos Justin Smiley Derek Landri Brett Romberg John Wade Greg Huntington Shawn Bouwens  67 Austin Pasztor Jason Spitz Vince Manuwai	
Lamont Thompson. Alvin Pearman	2008 2007 2005-06 2003 1999-2002 1999-2002 1996 1996 2019 2017 2013-15 2012 2010-11 2003-05 2001-02 1995-96 2018-19 2014 2012 2009-11 2008 2005-06 2001 1998 1995-96	Gerald Sensabaugh Jermaine Williams George Jones  44  MYLES JACK Brock Bolen Marc Edwards Bryan Dickerson  45  Matt Overton Will Ta'ufo'ou Chris Fuamatu-Ma'afala Erik Olson JoJuan Armour Travis Davis  46  MATT ORZECH Carson Tinker  47  Jake Ryan Martrell Spaight Jarrod Wilson  48  LEON JACOBS Alex Ellis Jeremy Cain Chris Griffin  49  Colin Holba	2005-08 2000 1998 2016-19 2009-11 2003-04 2017-18 2012-14 2003-04 2000 1999 1995-98 2013-18 2019 2018-19 2016 2019 2019 2016 2019 2016 2019 2019 2018-19 2016 2019-12 2019-12	LERENTEE MCCRAY  Dan Skuta Geno Hayes  Clint Session  Kirk Morrison  Chris Harrington  Adam Seward  Roy Manning  Nick Greisen  Greg Favors  Danny Clark  Tom McManus  56  QUINCY WILLIAMS  Dante Fowler Jr.  LaRoy Reynolds  Kyle Bosworth  Justin Durant  Kenny Pettway  Jason Gildon  Deon Humphrey  Shannon Taylor  Bobby Brooks  Hardy Nickerson  Lonnie Marts  Jeff Lageman  57  D.J. Alexander  Nick Deluca  Thurston Armbrister  A.J. Edds	2017-19 2015-16 2013-14 2011 2010 2009 2007 2006 2004-05 2000-03 1995-99 2015-18 2013-15 2011-12 2007-10 2006 2004 2003 2009 2009 2019 2019 2019 2019 2019 2019	Michael Cheever Frank Cornish  64 Chris Reed Drew Nowak Cecil Newton Milford Brown Jamar Nesbit Aaron Koch John Jurkovic  65 BRANDON LINDER Will Rackley Kynan Forney Chris Naeole Quentin Neujahr Bronzell Miller  66 Jacques McClendon Steve Vallos Justin Smiley Derek Landri Brett Romberg John Wade Greg Huntington Shawn Bouwens  67 Austin Pasztor Jason Spitz Vince Manuwai Daryl Terrell	
Lamont Thompson Alvin Pearman David Allen Stacey Mack Zack Crockett Roger Graham Reggie Cobb  35 PARRY NICKERSON Jarrod Harper Demetrius McCray. Keith Toston Deji Karim Deke Cooper Elvis Joseph Le'Shai Maston 36 RONNIE HARRISON Sherrod Martin Antwaun Molden Courtney Greene Isaiah Gardner Derrick Wimbush Renard Cox Ron Janes Ryan Christopherson 37 TRE HERNDON Johnathan Cyprien Morgan Trent Sean Considine	2008 2007 2007 2005-06 2003 1999-2002 1999-2002 1998 1996 2019 2017 2013-15 2012 2010-11 2003-05 2001-02 1995-96 2018-19 2018 2008 2005-06 2001 1998 1995-96 2019 2019 2019 2019 2019 2019 2019 2019	Gerald Sensabaugh Jermaine Williams George Jones  44  MYLES JACK Brock Bolen Marc Edwards Bryan Dickerson  45  Matt Overton Will Ta'ufo'ou Chris Fuamatu-Ma'afala Erik Olson JoJuan Armour Travis Davis  46  MATT ORZECH Carson Tinker  47  Jake Ryan Martrell Spaight Jarrod Wilson  48  LEON JACOBS Alex Ellis Jeremy Cain Chris Griffin  49  Colin Holba Ty Hallock	2005-08 2000 1998 2016-19 2009-11 2003-04 2017-18 2012-14 2003-04 2000 1999 1995-98 2013-18 2019 2018-19 2016 2019 2019 2016 2019 2016 2019 2019 2018-19 2016 2019-12 2019-12	LERENTEE MCCRAY  Dan Skuta Geno Hayes C(lint Session Kirk Morrison Chris Harrington Adam Seward Roy Manning Nick Greisen Greg Favors Danny Clark Tom McManus  56 QUINCY WILLIAMS Dante Fowler Jr. LaRoy Reynolds Kyle Bosworth Justin Durant Kenny Pettway Jason Gildon Deon Humphrey Shannon Taylor Bobby Brooks Hardy Nickerson Lonnie Marts Jeff Lageman  57 D.J. Alexander Nick Deluca Thurston Armbrister	2017-19 2015-16 2013-14 2011 2010 2009 2007 2006 2004-05 2000-03 1995-99 2015-18 2013-15 2011-12 2007-10 2006 2004 2003 2003 2003 2001 2009 1999 1995-98	Michael Cheever Frank Cornish  64 Chris Reed Drew Nowak Cecil Newton Milford Brown Jamar Nesbit Aaron Koch John Jurkovic  65 BRANDON LINDER Will Rackley Kynan Forney Chris Naeole Quentin Neujahr Bronzell Miller  66 Jacques McClendon Steve Vallos Justin Smiley Derek Landri Brett Romberg John Wade Greg Huntington Shawn Bouwens  67 Austin Pasztor Jason Spitz Vince Manuwai Daryl Terrell Gannon Shepherd Steve Ingram	
Lamont Thompson. Alvin Pearman	2008 2007 2005-06 2003 1999-2002 1999-2002 1996 1996 2019 2017 2013-15 2012 2010-11 2003-05 2001-02 1995-96 2018-19 2018-19 2019 2019 2019 2019 2019 2019 2019 20	Gerald Sensabaugh Jermaine Williams George Jones  44  MYLES JACK Brock Bolen Marc Edwards Bryan Dickerson  45  Matt Overton Will Ta'ufo'ou Chris Fuamatu-Ma'afala Erik Olson JoJuan Armour Travis Davis  46  MATT ORZECH Carson Tinker  47  Jake Ryan Martrell Spaight Jarrod Wilson  48  LEON JACOBS Alex Ellis Jeremy Cain Chris Griffin  49  Colin Holba Ty Hallock  50	2005-08 2000 1998 2016-19 2009-11 2003-04 2017-18 2012-14 2003-04 2000 1999 1995-98 2013-18 2019 2018-19 2016 2009-12 2019 2019 2018-19 2016 2009-12 1996	LERENTEE MCCRAY  Dan Skuta Geno Hayes C(lint Session Kirk Morrison Chris Harrington Adam Seward Roy Manning Nick Greisen Greg Favors Danny Clark Tom McManus  56 QUINCY WILLIAMS Dante Fowler Jr LaRoy Reynolds Kyle Bosworth Justin Durant Kenny Pettway Jason Gildon Deon Humphrey Shannon Taylor Bobby Brooks Hardy Nickerson Lonnie Marts Jeff Lageman  57 D.J. Alexander Nick Deluca Thurston Armbrister A.J. Edds Dekoda Watson Julian Stanford Kevin Bentley	2017-19 2015-16 2013-14 2010 2009 2007 2006 2004-05 2000-03 1995-99 2015-18 2011-12 2007-10 2006 2004 2003 2009 2019 2019 2019 2019 2019 2019 2019	Michael Cheever	
Lamont Thompson Alvin Pearman David Allen Stacey Mack Zack Crockett Roger Graham Reggie Cobb  35 PARRY NICKERSON Jarrod Harper Demetrius McCray. Keith Toston Deji Karim Deke Cooper Elvis Joseph Le'Shai Maston  36 RONNIE HARRISON Sherrod Martin Antwaun Molden Courtney Greene Isaiah Gardner Derrick Wimbush Renard Cox Ron Janes Ryan Christopherson 37 TRE HERNDON Johnathan Cyprien Morgan Trent Sean Considine Calvin Lowry Deon Grant David Young	2008 2007 2005-06 2003 1999-2002 1999-2002 1996 1996 2019 2017 2013-15 2012 2010-11 2003-05 2001-02 1995-96 2018-19 2018-19 2019 2019 2019 2019 2019 2019 2019 20	Gerald Sensabaugh Jermaine Williams George Jones  44  MYLES JACK Brock Bolen Marc Edwards Bryan Dickerson  45  Matt Overton Will Ta'ufo'ou Chris Fuamatu-Ma'afala Erik Olson JoJuan Armour Travis Davis  46  MATT ORZECH Carson Tinker  47  Jake Ryan Martrell Spaight Jarrod Wilson  48  LEON JACOBS Alex Ellis Jeremy Cain Chris Griffin  49  Colin Holba Ty Hallock	2005-08 2000 1998 2016-19 2009-11 2003-04 2017-18 2012-14 2003-04 2000 1999 1995-98 2013-18 2019 2019 2016 2016 2019 2016 2017	LERENTEE MCCRAY  Dan Skuta Geno Hayes C(lint Session Kirk Morrison Chris Harrington Adam Seward Roy Manning Nick Greisen Greg Favors Danny Clark Tom McManus  56 QUINCY WILLIAMS Dante Fowler Jr. LaRoy Reynolds Kyle Bosworth Justin Durant Kenny Pettway Jason Gildon Deon Humphrey Shannon Taylor Bobby Brooks Hardy Nickerson Lonnie Marts Jeff Lageman  57 D.J. Alexander Nick Deluca Thurston Armbrister A.J. Edds Dekoda Watson Julian Stanford	2017-19 2015-16 2013-14 2011 2010 2009 2007 2006 2004-05 2000-03 1995-99 2015-18 2013-15 2011-12 2007-10 2006 2004 2003 2003 2002 2000-01 1999 1995-98 2019 2019 2019 2019 2019 2019 2019 2019	Michael Cheever Frank Cornish  64 Chris Reed Drew Nowak Cecil Newton Milford Brown Jamar Nesbit Aaron Koch John Jurkovic  65 BRANDON LINDER Will Rackley Kynan Forney Chris Naeole Quentin Neujahr Bronzell Miller  66 Jacques McClendon Steve Vallos Justin Smiley Derek Landri Brett Romberg John Wade Greg Huntington Shawn Bouwens  67 Austin Pasztor Jason Spitz Vince Manuwai Daryl Terrell Gannon Shepherd Steve Ingram	



# **ALL-TIME NUMERICAL ROSTER**



68	2012.12	Elton Patterson		oli	86	94	
ANDREW NORWELL		Martin Chase			201		
Kelvin Beachum		Todd Fordham			201		
Zane Beadles Guy Whimper	2014-15 2010 <sub>-</sub> 12	Greg Huntington	1995		2013-1 201		
Derrick Fletcher		79			2009-1		
Brenden Stai		Corey Robinson	2018		2007-0		
Mark Nori	1997-98	Jordan Hill	2016		2004-0		
Bruce Wilkerson	1995	Red Bryant	2014	Troy Edwards	200	B Kelvin Pritchett	1995-98
		Tony Pashos		Micah Ross	2001-0	3	
69		Drew Inzer			1998-200		
YLER SHATLEY		Reggie Nelson		Derek Brown	1995-9		
eger Douzable		Anthony Cesario			0.7	D'Anthony Smith	
Chalif Barnes		Dave Widell	1995-97	0 "0 '	87	Corvey Irvin	
Roger Chanoine					201		
Mark Baniewicz Eugene Chung	1005	80 JAMES O'SHAUGHNESSY	2017 10		201 2015-1		
ugerie Criurig	1773	Julius Thomas			2013-1		199
70		Jeremy Ebert			201		
uke Bowanko	2014-16	Mike Thomas			2009-201		
ameron Stephenson		Jerry Porter	2008		2003-0		
odd Wade		Isaac Smolko			200		2015-1
Vayne Hunter	2006	Kyle Brady			1996-200	I Jordan Miller	201
ob Whitfield		Willie Jackson	1995-97	Cedric Tillman	199		
atrick Venzke	2001					Tony McDaniel	
				0 11 5 17 1	88	Willie Blade	2004
71	1005 0001	Niles Paul			201		
ony Boselli	1775-2001	Mychal Rivera			2014-1	7 Matt Leonard	
72		Bryan Walters			201 2009-1		
sh Wells	2017-10	Mickey Shuler Lamaar Thomas			2009-1		
ark Asper		Laurent Robinson			1997-200		
erb Taylor	2012	Kassim Osgood	2017-11		199		
evin Haslam		Torry Holt			199		
a Thomas		Mike Walker		Craig Keith	199	5	
ordan Black		Matthew Hatchette		3		97	
harles Spencer	2008	Bobby Shaw			89	Akeem Spence	201
ike Pearson		R. Jay Soward	2000-01		201		
errick Chambers		Will Moore			nkins201		
teve Zahursky		Chris Griffin			2006-1		
eon Searcy	1996-2000	Andre Rison			2002-0		
73		Desmond Howard	1995		200		
osh Walker	2017_19	82			200 200		
ben Britton		Jimmy Smith	1005_2005	Troy Sadowski	199	Renaldo Wynn	
immy Kennedy		Jillilly Silliul	1773-2003		1995-9		
tockar McDougle		83		Our tis inai sii		Ray Hall	
ave Kadela		Ben Koyack	2016-19		90	,	
eff Smith	2000-01	Tavarres King		TAVEN BRYAN	2018-1		
rian DeMarco	1995-98	Tobais Palmer	2013	Malik Jackson	201	DONTAVIUS RUSSELL	
		Stephen Williams			2012-1		
74	2017 10	Stephen Spach			201		201
AM ROBINSON		Maurice Stovall		C.J. Mosley	201 200	) Jéris Pendleton Nate Collins	
aron Kampman		Colin Cloherty Jason Hill			200		
aurice Williams		Greg Estandia			200		
pe Chustz		Todd Yoder			200		
hris White		Kevin Johnson			200		
amanzer Williams		J.J. Stokes			1996-200		199
mmy Herndon		Pete Mitchell	1995-98, 2002		199		
·		Joe Zelenka	2001			99	
75		Greg DeLong	2000		91	Marcell Dareus	2017-1
AWAAN TAYLOR		Ryan Neufeld	2000		JE 2016-1		
reck Flowers	2018	Lenzie Jackson	1999		2014-1	5 C.J. Mosley	2011-1
ared Odrick		8,4			201		
rake Nevis		KEELAN COLE	2017 10		2011-1		
ugene Monroe efan Rodgers		Tony Washington			2008-1 200		1995_200
arcellus Wiley		Tony Washington Cecil Shorts III			2004-0		173-200
ichael Mason		Troy Williamson			200		IED SEASON WIT
ic Curry		Chad Owens			1997-0		IFY FOR THIS LIST
,		Jermaine Lewis			1995-9		
76		Patrick Johnson				BOLD SIGNIFIES A CUR	RENT MEMBER 0
ILL RICHARDSON JR		Sean Dawkins	2001		92	THE TEAM AS OF THE E	BEGINNING OF TH
ıke Joeckel		Reggie Barlow			201		
aniel Baldridge		Ernest Givins			201		
chard Collier		Terrence Warren	1995	Don Davey	1995-9	5	
hraim Salaam		05			199		
ander Jordan		CHADLES IONES	2010		2000-0		
vayne Ledford		CHARLES JONES			2010-1 :201		
ch Tylski	1770-77	Jaydon Mickens Nic Jacobs			201		
77		D.J. Williams		∠iggy ⊓000	201	•	
EDRIC OGBUEHI	2019	Fendi Onobun			93		
atrick Omameh		Martin Rucker		Calais Camphell	2017-1	9	
che Nwaneri		Ernest Wilford			2017-1		
ike Compton		Richard Angulo		Greg Peterson	2010	7	
arques Ogden		Cortez Hankton			200		
ach Wiegert		Henry Douglas		Bobby McCray	2004-0	7	
ndre Davis		Kevin Lockett	2002	Stalin Colinet	200	2	
		Damon Gibson	2001-02		200		
		Dich Criffith	1005 2000	Emarlos Lorov	200	1	
78 ermey Parnell	0045 40	Rich Griffith	1995-2000		199		



.... 2007-08

.....1999

Kevin Landolt ..... Jose White ...... Esera Tuaolo....

Ernie Logan .....



### - 1995

**Record**: 4-12 (.250)  $\cdot$  **Home**: 2-6 (.250)  $\cdot$  **Away**: 2-6 (.250) 5th AFC Central  $\cdot$  **vs. Division**: 4-4 (.500)  $\cdot$  **vs. Conference**: 4-8 (.333) Head Coach: Tom Coughlin

<u>Date</u>	Opponent	<u>Result</u>	<u>Attendance</u>
Sept. 3	Houston Oilers	L, 10-3	72,363
Sept. 10 at	Cincinnati Bengals	L, 24-17	48,318
Sept. 17 at	New York Jets	L, 27-10	49,970
Sept. 24	Green Bay Packers	L, 24-14	66,744
Oct. 1 at	Houston Oilers	W, 17-16	36,346
Oct. 8	Pittsburgh Steelers	W, 20-16	72,042
Oct. 15	Chicago Bears	L, 30-27	72,020
Oct. 22 at	Cleveland Browns	W, 23-15	64,405
Oct. 29 at	Pittsburgh Steelers	L, 24-7	54,516
	[WEEK 10 - BYE W	EEK]	
Nov. 12	Seattle Seahawks	L, 47-30	71,290
Nov. 19 at	Tampa Bay Buccaneers	L, 17-16	71,629
Nov. 26	Cincinnati Bengals	L, 17-13	68,249
Dec. 3 at	Denver Broncos	L, 31-23	72,231
Dec. 10	Indianapolis Colts	L, 41-31	66,099
Dec. 17 at	Detroit Lions	L, 44-0	70,204
Dec. 24	Cleveland Browns	W, 24-21	66,007

## 1996

**Record:** 9-7 (.563) • **Home:** 7-1 (.875) • **Away:** 2-6 (.250) 2nd AFC Central • **vs. Division:** 5-3 (.625) • **vs. Conference:** 7-5 (.583) **Head Coach:** Tom Coughlin

Head Coach: Iom Cougnin							
Date Sept. 1 Sept. 8		Opponent Pittsburgh Steelers Houston Oilers	Result W, 24-9 L, 34-27	Attendance 70,210 66,468			
Sept. 15	at	Oakland Raiders	L. 17-3	46,291			
Sept. 22	at	New England	L, 28-25 (OT)	59,446			
Sept. 29		Carolina Panthers	W, 24-14	71,537			
Oct. 6	at	New Orleans Saints	L, 17-13	34,231			
Oct. 13		New York Jets	W, 21-17	65,699			
Oct. 20	at	St. Louis Rams	L, 17-14	60,066			
Oct. 27	at	Cincinnati Bengals	L, 28-21	45,890			
		[WEEK 10 - BYE V		.,.			
Nov. 10		Baltimore Ravens	W, 30-27	64,628			
Nov. 17	at	Pittsburgh Steelers	L, 28-3	58,879			
Nov. 24	at	Baltimore Ravens	W, 28-25 (OT)	57,384			
Dec. 1		Cincinnati Bengals	W, 30-27	57,408			
Dec. 8	at	Houston Oilers	W, 23-17	20,196			
Dec. 15		Seattle Seahawks	W, 20-13	66,134			
Dec. 22		Atlanta Falcons	W, 19-17	71,449			
D 00		AFC Wild Card o		50.040			
Dec. 28	at	Buffalo Bills	W, 30-27	70,213			
		AFC Divisional a					
Jan. 4	at	AFC Divisional of Denver Broncos	<u>yame</u> W. 30-27	75,678			
Jan. 4	dl	Deliver Broncos	VV, 3U-27	73,070			
	AFC Championship game						
Jan. 12	at	New England Patriots	L, 20-6	60,190			
30/// /L	at	nen England rathols	L, 20 0	55,176			
		1005					
		———— 1997 -					

## וככו

Record: 11-5 (.688) · Home: 7-1 (.875) · Away: 4-4 (.500) 2nd AFC Central · vs. Division: 6-2 (.750) · vs. Conference: 9-3 (.750) Head Coach: Tom Coughlin

Date		Opponent	Result	Attendance		
Aug. 31	at	Baltimore Ravens	W, 28-27	61,018		
Sept. 7		New York Giants	W, 40-13	70,581		
•		[WEEK 3 - BYE W	/EEK]	,		
Sept. 22		Pittsburgh Steelers	W, 30-21	73,016		
Sept. 28	at	Washington	L, 24-12	74,421		
Oct. 5		Cincinnati Bengals	W, 21-13	67,128		
Oct. 12		Philadelphia Eagles	W, 38-21	69,150		
Oct. 19	at	Dallas Cowboys	L, 26-22	64,464		
Oct. 26	at	Pittsburgh Steelers	L, 23-17 (OT)	57,011		
Nov. 2	at	Tennessee Oilers	W, 30-24	27,208		
Nov. 9		Kansas City Chiefs	W, 24-10	70,444		
Nov. 16		Tennessee Oilers	W, 17-9	70,070		
Nov. 23	at	Cincinnati Bengals	L, 31-26	55,158		
Nov. 30		Baltimore Ravens	W, 29-27	63,712		
Dec. 7		New England Patriots	L, 26-20	73,446		
Dec. 14	at	Buffalo Bills	W, 20-14	41,231		
Dec. 21	at	Oakland Raiders	W, 20-9	40,032		
AFC Wild Card Playoff game						
Dec. 27	at	Denver Broncos	L, 42-17	74,481		

## 1998

**Record:** 11-5 (.688) · **Home:** 7-1 (.875) · **Away:** 4-4 (.500)
1st AFC Central · **vs. Division:** 6-2 (.750) · **vs. Conference:** 8-4 (.667) **Head Coach:** Tom Coughlin

<u> </u>		Opponent	<u>Result</u>	Attendanc
t. 6	at	Chicago Bears	W, 24-23	55,614
t. 13			W. 21-16	69,821
		Baltimore Ravens		67,069
	at	Tennessee Oilers		34,656
,	-	[WEEK 5 - BYE WEEK]	**, = / ==	0-1,000
12		Miami Dolphins	W, 28-21	74,051
18	at	Buffalo Bills	L. 17-16	77,635
25	at	Denver Broncos		75,217
. 1				68,915
				67,040
				72,974
	at			59,124
				55,432
	uı			70,717
				65,657
	at			64,363
	αι			<b>74,143</b>
. 20		Pittsburgii Steeters	W, 21-3	74,143
		AFC Wild Card game		
3			W 25-10	71,139
		2	, 20 10	. 1,107
		AFC Divisional game		
. 10	at	New York Jets	L. 34-24	78,817
			,	-,
	1. 6 t. 13 t. 20 t. 27 12 18 25 . 1 . 8 . 15 . 22 . 29 . 6 13 20 28	1. 6 at t. 13 t. 20 at t. 27 at 18 at 25 at 1. 1 at .8 .15 .22 at .22 at .29 at .29 at .28	at Chicago Bears kansas City Chiefs Baltimore Ravens t. 27 at Tennessee Oilers [WEEK 5 - BYE WEEK]  Miami Dolphins  Buffalo Bills 25 at Denver Broncos 1 at Baltimore Ravens Cincinnati Bengals Tampa Bay Buccaneers 12 at Pittsburgh Steelers 22 at Cincinnati Bengals Detroit Lions Tennessee Oilers AFC Wild Card game New England Patriots  AFC Divisional game	Chicago Bears   W, 24-23

		nicua coacii.	agritiii	
<u>Date</u>		<u>Opponent</u>	Result	<b>Attendance</b>
Sept. 12		San Francisco 49ers	W, 41-3	68,678
Sept. 19	at	Carolina Panthers	W, 22-20	64,261
Sept. 26		Tennessee Titans	L, 20-19	61,502
Oct. 3	at	Pittsburgh Steelers	W. 17-3	57.308
Oct. 11	at	New York Jets	W. 16-6	78,216
Oct. 17		Cleveland Browns	W, 24-7	62,047
		[WEEK 7 - BYE WI		0_,0
Oct. 31	at	Cincinnati Bengals	W, 41-10	49,138
Nov. 7	at	Atlanta Falcons	W, 30-7	68,466
Nov. 14		Baltimore Ravens	W. 6-3	67.391
Nov. 21		New Orleans Saints	W, 41-23	69,772
Nov. 28	at	Baltimore Ravens	W, 30-23	68,428
Dec. 2		Pittsburgh Steelers	W. 20-6	68,806
Dec. 13		Denver Broncos	W. 27-24	71,357
Dec. 19	at	Cleveland Browns	W, 24-14	72,038
Dec. 26	at	Tennessee Titans	L. 41-14	66,641
Jan. 2	u.	Cincinnati Bengals	W. 24-7	70,532
Juin 2		omenman bengats	**, == 7	70,002
		AFC Divisional ga	ıme	
Jan. 15		Miami Dolphins	W, 62-7	75,173
		-		
		AFC Championship		/
Jan. 23		Tennessee Titans	L, 33-14	75,206

### 2000

**Record:** 7-9 (.438) · **Home:** 4-4 (.500) · **Away:** 3-5 (.375) 4th AFC Central · **vs. Division:** 5-5 (.500) · **vs. Conference:** 5-7 (.417) Head Coach: Tom Coughlin

<u>Date</u>		Opponent	<u>Result</u>	<u>Attendance</u>
Sept. 3	at	Cleveland Browns	W, 27-7	72,418
Sept. 10	at	Baltimore Ravens	L, 39-36	68,843
Sept. 17		Cincinnati Bengals	W, 13-0	45,653
Sept. 25	at	Indianapolis Colts	L, 43-14	56,816
Oct. 1		Pittsburgh Steelers	L, 24-13	64,351
Oct. 8		Baltimore Ravens	L, 15-10	65,194
Oct. 16	at	Tennessee Titans	L, 27-13	68,498
Oct. 22		Washington	L, 35-16	69,061
Oct. 29	at	Dallas Cowboys	W, 23-17 (OT)	63,554
		[WEEK 10 - BYE V	VEEK]	
Nov. 12		Seattle Seahawks	L, 28-21	68,063
Nov. 19	at	Pittsburgh Steelers	W, 34-24	50,925





Nov. 26 Dec. 3 Dec. 10		Tennessee Titans Cleveland Browns Arizona Cardinals	W, 16-13 W, 48-0 W, 44-10	65,454 51,262 53,472
Dec. 17	at	Cincinnati Bengals	L, 17-14	50,469
Dec. 23	at	New York Giants	L, 28-15	77,924

### 2001

**Record:** 6-10 (.375) • **Home:** 3-5 (.375) • **Away:** 3-5 (.375) 5th AFC Central • **vs. Division:** 5-5 (.500) • **vs. Conference:** 5-8 (.385) **Head Coach:** Tom Coughlin

			3	
<u>Date</u> Sept. 9 Sept. 23		Opponent Pittsburgh Steelers Tennessee Titans	<u>Result</u> W, 21-3 W, 13-6	Attendance 63,785 65,994
Sept. 30		Cleveland Browns ·	L, 23-14	57,875
Oct. 7	at	Seattle Seahawks <i>[WEEK 5 - BYE ]</i>	L, 24-15	54,524
Oct. 18		Buffalo Bills ·	L. 13-10	58,893
		Baltimore Ravens	L, 13-10 L. 18-17	
Oct. 28	at			69,439
Nov. 4	at	Tennessee Titans	L, 28-24	68,798
Nov. 11		Cincinnati Bengals	W, 30-13	57,161
Nov. 18	at	Pittsburgh Steelers	L, 20-7	62,644
Nov. 25		Baltimore Ravens	L, 24-21	53,530
Dec. 3		Green Bay Packers	L, 28-21	66,908
Dec. 9	at	Cincinnati Bengals	W, 14-10	44,920
Dec. 16	at	Cleveland Browns	W, 15-10	72,818
Dec. 23	at	Minnesota Vikings	W, 33-3	64,150
Dec. 30		Kansas City Chiefs ·	L, 30-26	59,396
Jan. 6	at	Chicago Bears	L, 33-13	66,944

## · TV blackout — 2002—

**Record:** 6-10 (.375) • **Home:** 3-5 (.375) • **Away:** 3-5 (.375) 3rd AFC South • **vs. Division:** 1-5 (.167) • **vs. Conference:** 4-8 (.333) **Head Coach:** Tom Coughlin

		9		
<u>Date</u>		Opponent	Result	<u>Attendance</u>
Sept. 8		Indianapolis Colts	L, 28-25	56,595
Sept. 15	at	Kansas City Chiefs	W, 23-16	77,934
•		[WEEK 3 - BYE WEEK]		
Sept. 29		New York Jets	W, 28-3	55,670
Oct. 6		Philadelphia Eagles	W, 28-25	65,005
Oct. 13	at	Tennessee Titans	L, 23-14	68,804
Oct. 20	at	Baltimore Ravens	L, 17-10	69,173
Oct. 27		Houston Texans	L, 21-19	53,721
Nov. 3	at	New York Giants	L, 24-17	78,337
Nov. 10		Washington	W, 26-7	66,665
Nov. 17	at	Houston Texans	W, 24-21	69,711
Nov. 24	at	Dallas Cowboys	L, 21-19	62,204
Dec. 1		Pittsburgh Steelers	L, 25-23	55,260
Dec. 8		Cleveland Browns	L, 21-20	46,267
Dec. 15	at	Cincinnati Bengals	W, 29-15	42,092
Dec. 22		Tennessee Titans ·	L, 28-10	51,033
Dec. 29	at	Indianapolis Colts	L, 20-13	56,755
		•		

 $\cdot\,\mathsf{TV}\;\mathsf{blackout}$ 

### 2003

Record: 5-11 (.313) · Home: 5-3 (.625) · Away: 0-8 (.000)
3rd AFC South · vs. Division: 2-4 (.333) · vs. Conference: 3-9 (.250)
Head Coach: Jack Del Rio

Date		Opponent	Result	Attendance
Sept. 7	at	Carolina Panthers	L, 24-23	72,134
Sept. 14		Buffalo Bills ·	L, 38-17	58,613
Sept. 21	at	Indianapolis Colts	L, 23-13	55,770
Sept. 28	at	Houston Texans	L, 24-20	70,041
Oct. 5		San Diego Chargers ·	W, 27-21	48,954
Oct. 12		Miami Dolphins	L, 24-10	66,437
		[WEEK 7 - BYE WEEK]		
Oct. 26		Tennessee Titans ·	L, 30-17	55,918
Nov. 2	at	Baltimore Ravens	L, 24-17	69,486
Nov. 9		Indianapolis Colts ·	W, 28-23	45,037
Nov. 16	at	Tennessee Titans	L, 10-3	68,809
Nov. 23	at	New York Jets	L, 13-10	77,614
Nov. 30		Tampa Bay Buccaneers	W, 17-10	60,543
Dec. 7		Houston Texans ·	W, 27-0	43,363
Dec. 14	at	New England Patriots	L, 27-13	68,436
Dec. 21		New Orleans Saints ·	W, 20-19	49,207
Dec. 28	at	Atlanta Falcons	L, 21-14	70,266

· TV blackout

## 2004

**Record:** 9-7 (.563) • **Home:** 4-4 (.500) • **Away:** 5-3 (.625) 2nd AFC South • **vs. Division:** 2-4 (.333) • **vs. Conference:** 6-6 (.500) **Head Coach:** Jack Del Rio

Date Sept. 12 Sept. 19	at	Opponent Buffalo Bills Denver Broncos •	<u>Result</u> W, 13-10 W, 7-6	Attendance 72,389 69,127
Sept. 26	at	Tennessee Titans	W, 15-12	68,932
Oct. 3		Indianapolis Colts	L, 24-17	73,114
Oct. 10	at	San Diego Chargers	L, 34-21	52,101
Oct. 17		Kansas City Chiefs •	W, 22-16	66,413
Oct. 24	at	Indianapolis Colts	W, 27-24	56,615
Oct. 31	at	Houston Texans	L, 20-6	70,502
		[WEEK 9 - BYE WE	EK]	
Nov. 14		Detroit Lions ·	W, 23-17 (OT)	66,431
Nov. 21		Tennessee Titans ·	L, 18-15	69,703
Nov. 28	at	Minnesota Vikings	L, 27-16	64,004
Dec. 5		Pittsburgh Steelers	L, 17-16	76,877
Dec. 12		Chicago Bears •	W, 22-3	67,572
Dec. 19	at	Green Bay Packers	W, 28-25	70,437
Dec. 26		Houston Ťexans ·	L, 21-0	66,227
Jan. 2	at	Oakland Raiders	W, 13-6	41,112

• TV blackout

## 2005

**Record:** 12-4 (.750) • **Home:** 6-2 (.750) • **Away:** 6-2 (.750) 2nd AFC South • **vs. Division:** 4-2 (.667) • **vs. Conference:** 9-3 (.750) **Head Coach:** Jack Del Rio

Date Sept. 11 Sept. 18 Sept. 25 Oct. 2 Oct. 9 Oct. 16	at at	Opponent Seattle Seahawks Indianapolis Colts New York Jets Denver Broncos Cincinnati Bengals Pittsburgh Steelers [WEEK 7 - BYE WEE	Result W, 26-14 L, 10-3 W, 26-20 (OT) L, 20-7 W, 23-20 W, 23-17 (OT)	Attendance 65,204 56,460 77,422 66,045 66,137 63,891
Oct. 30	at	St. Louis Rams	L. 24-21	65,251
Nov. 6		Houston Texans	W, 21-14	64,613
Nov. 13		Baltimore Ravens	W, 30-3	66,107
Nov. 20	at	Tennessee Titans	W, 31-28	69,149
Nov. 27	at	Arizona Cardinals	W, 24-17	37,198
Dec. 4	at	Cleveland Browns	W, 20-14	70,941
Dec. 11		Indianapolis Colts	L, 26-18	67,164
Dec. 18		San Francisco 49ers	W, 10-9	64,764
Dec. 24	at	Houston Texans	W, 30-20	70,025
Jan. 1		Tennessee Titans	W, 40-13	64,485

## AFC Wild Card game

Jan. 7 at New England Patriots L, 28-3 68,756

### 2006

Record: 8-8 (.500) · Home: 6-2 (.750) · Away: 2-6 (.250)
3rd AFC South · vs. Division: 2-4 (.333) · vs. Conference: 5-7 (.417)
Head Coach: Jack Del Rio

Date Sept. 10 Sept. 18 Sept. 24 Oct. 1 Oct. 8	at at	Opponent Dallas Cowboys Pittsburgh Steelers Indianapolis Colts Washington New York Jets   WEEK 6 - BYE WE	Result W, 24-17 W, 9-0 L, 21-14 L, 36-30 (OT) W, 41-0	Attendance 67,164 67,164 57,041 89,450 66,604
0-+ 00		-		70.005
Oct. 22	at	Houston Texans	L, 27-7	70,035
Oct. 29	at	Philadelphia Eagles	W, 13-6	69,249
Nov. 5		Tennessee Titans	W, 37-7	66,524
Nov. 12		Houston Texans	L, 13-10	65,918
Nov. 20		New York Giants	W, 26-10	67,164
Nov. 26	at	Buffalo Bills	L, 27-24	63,608
Dec. 3	at	Miami Dolphins	W, 24-10	73,160
Dec. 10		Indianapolis Colts	W, 44-17	67,164
Dec. 17	at	Tennessee Titans	L, 24-17	69,143
Dec. 24		New England Patriots	L, 24-21	67,164
Dec. 31	at	Kansas City Chiefs	L, 35-30	77,500





## 2007

Record: 11-5 (.688) · Home: 6-2 (.750) · Away: 5-3 (.625) 2nd AFC South · vs. Division: 2-4 (.333) · vs. Conference: 8-4 (.667) Head Coach: Jack Del Rio

<u>Date</u>		<u>Opponent</u>	<u>Result</u>	Attendance
Sept. 9		Tennessee Titans	L, 13-10	65,437
Sept. 16		Atlanta Falcons ·	W, 13-7	61,821
Sept. 23	at	Denver Broncos	W, 23-14	76,463
-		[WEEK 4 - BYE WEE	K]	
Oct. 7	at	Kansas City Chiefs	W, 17-7	76,917
Oct. 14		Houston Texans ·	W, 37-17	63,715
Oct. 22		Indianapolis Colts	L, 29-7	67,164
Oct. 28	at	Tampa Bay Buccaneers	W, 24-23	65,133
Nov. 4	at	New Orleans Saints	L, 41-24	70,009
Nov. 11	at	Tennessee Titans	W, 28-13	69,143
Nov. 18		San Diego Chargers	W, 24-17	66,732
Nov. 25		Buffalo Bills ·	W, 36-14	64,546
Dec. 2	at	Indianapolis Colts	L, 28-25	57,302
Dec. 9		Carolina Panthers	W, 37-6	66,090
Dec. 16	at	Pittsburgh Steelers	W, 29-22	58,793
Dec. 23		Oakland Raiders	W, 49-11	66,905
Dec. 30	at	Houston Texans	L, 42-28	70,660
		AFC Wild Card gam	<u>ne</u>	
Jan. 5	at	Pittsburgh Steelers	W, 31-29	63,629
		AFC Divisional gam		
Jan. 12	at	New England Patriots	L, 31-20	68,756
		· TV blackout		
		I V Dlackout		

## 2008

**Record:** 5-11 (.313) · **Home:** 2-6 (.250) · **Away:** 3-5 (.375) 4th AFC South · **vs. Division:** 2-4 (.333) · **vs. Conference:** 3-9 (.250) **Head Coach:** Jack Del Rio

Date Sept. 7 Sept. 14 Sept. 21 Sept. 28 Oct. 5	at <b>at</b>	Opponent Tennessee Titans Buffalo Bills Indianapolis Colts Houston Texans Pittsburgh Steelers	Result L, 17-20 L, 20-16 W, 23-21 W, 30-27 (OT) L, 26-21	Attendance 69,143 65,167 <b>65,938</b> <b>64,061</b> 65,908
Oct. 12	at	Denver Broncos	W, 24-17	75,674
		[WEEK 7 - BYE W	'EEK]	
Oct. 26		Cleveland Browns	L, 23-17	64,775
Nov. 2	at	Cincinnati Bengals	L, 21-19	64,238
Nov. 9	at	Detroit Lions	W, 38-14	52,631
Nov. 16		Tennessee Titans	L, 24-14	65,258
Nov. 23		Minnesota Vikings	L, 30-12	65,064
Dec. 1	at	Houston Texans	L, 30-17	70,809
Dec. 7	at	Chicago Bears	L, 23-10	61,736
Dec. 14		Green Bay Packers	W, 20-16	65,457
Dec. 18		Indianapolis Colts	L, 31-24	65,648
Dec. 28	at	Baltimore Ravens	Ĺ, 27-7	71,366

## 2009

Record: 7-9 (.438) · Home: 5-3 (.625) · Away: 2-6 (.250)
4th AFC South · vs. Division: 3-3 (.500) · vs. Conference: 6-6 (.500)
Head Coach: Jack Del Rio

<u>Date</u> Sept. 13	at	Opponent Indianapolis Colts	<u><b>Result</b></u> L, 14-12	Attendance 65,757
Sept. 13	aı	Arizona Cardinals ·	L, 31-17	46,520
Sept. 27	at	Houston Texans	W, 31-24	70,083
Oct. 4		Tennessee Titans ·	W, 37-17	49,014
Oct. 11	at	Seattle Seahawks	L, 41-0	67,228
Oct. 18		St. Louis Rams ·	W, 23-20 (OT)	42,088
		[WEEK 7 - BYE W	EEK]	
Nov. 1	at	Tennessee Titans	L, 30-13	69,143
Nov. 8		Kansas City Chiefs •	W, 24-21	45,546
Nov. 15	at	New York Jets	W, 24-22	76,313
Nov. 22		Buffalo Bills •	W, 18-15	47,757
Nov. 29	at	San Francisco 49ers	L, 20-3	69,732
Dec. 6		Houston Texans •	W, 23-18	42,079
Dec. 13		Miami Dolphins ·	L, 14-10	60,457
Dec. 17		Indianapolis Colts	L, 35-31	63,753
Dec. 27	at	New England Patriots	L, 35-7	68,756
Jan. 3	at	Cleveland Browns	L, 23-17	66,935

· TV blackout

2010

Date Sort 12		Opponent Denver Broncos	Result	Attendance
Sept. 12			W, 24-17	63,636
Sept. 19	at	San Diego Chargers	L, 38-13	62,691
Sept. 26		Philadelphia Eagles	L, 28-3	63,256
Oct. 3		Indianapolis Colts	W, 31-28	63,111
Oct. 10	at	Buffalo Bills	W, 36-26	58,304
Oct. 18		Tennessee Titans	L, 30-3	63,625
Oct. 24	at	Kansas City Chiefs	L, 42-20	69,105
Oct. 31	at	Dallas Cowboys	W, 35-17	81,395
		[WEEK 9 - BYE WEE	K]	
Nov. 14		Houston Texans	W, 31-24	62,340
Nov. 21		Cleveland Browns	W, 24-20	62,254
Nov. 28	at	New York Giants	L, 24-20	78,533
Dec. 5	at	Tennessee Titans	W, 17-6	69,143
Dec. 12		Oakland Raiders	W, 38-31	62,570
Dec. 18	at	Indianapolis Colts	L, 34-24	67,147
Dec. 26		Washington	L, 20-17 (OT)	63,470
Jan. 2	at	Houston Texans	L, 34-17	71,023

## 2011 -

Record: 5-11 (.313) · Home: 4-4 (.500) · Away: 1-7 (.125)
3rd AFC South · vs. Division: 3-3 (.500) · vs. Conference: 4-8 (.333)
Head Coach: Jack Del Rio (3-8, .273)

Date Sept. 11		Opponent Tennessee Titans	<u>Result</u> W. 16-14	Attendance 61.619
	at	New York Jets	L, 32-3	78,834
	at	Carolina Panthers	L, 16-10	71,704
Oct. 2		New Orleans Saints	L, 23-10	62,471
Oct. 9		Cincinnati Bengals	L, 30-20	61,799
Oct. 16	at	Pittsburgh Steelers	L, 17-13	62,934
Oct. 24		Baltimore Ravens	W, 12-7	62,976
Oct. 30	at	Houston Texans	L, 24-14	71,412
		[WEEK 9 - BYE WEEK	]	
Nov. 13	at	Indianapolis Colts	W, 17-3	64,619
Nov. 20	at	Cleveland Browns	L, 14-10	63,498
Nov. 27		Houston Texans	L, 20-13	62,004
			_	
		Head Coach: Mel Tucker (2-3	3, .400)	
Dec. 5		San Diego Chargers	L, 38-14	62,743
Dec. 11		Tampa Bay Buccaneers	W, 41-14	62,562
Dec. 15	at	Atlanta Falcons	L, 41-14	68,856
	at	Tennessee Titans	L, 23-17	69,143
Jan. 1		Indianapolis Colts	W, 19-13	62,481

#### 2012

**Record**: 2-14 (.125) · **Home**: 1-7 (.125) · **Away**: 1-7 (.125) 4th AFC South · **vs. Division**: 2-4 (.333) · **vs. Conference**: 2-10 (.167) **Head Coach**: Mike Mularkey

	rieda obaciii i ince i idanicey					
Date		Opponent	Result	<b>Attendance</b>		
Sept. 9	at	Minnesota Vikings	L, 26-23 (OT)	56,607		
Sept. 16		Houston Texans	L, 27-7	62,907		
Sept. 23	at	Indianapolis Colts	W, 22-17	63,536		
Sept. 30		Cincinnati Bengals	L, 27-10	63,030		
Oct. 7		Chicago Bears	L, 41-3	67,012		
		[WEEK 6 - BYE V				
Oct. 21	at	Oakland Raiders	L, 26-23 (OT)	51,634		
Oct. 28	at	Green Bay Packers	L, 24-15	70,464		
Nov. 4		Detroit Lions	L, 31-14	63,050		
Nov. 8		Indianapolis Colts	L, 27-10	63,272		
Nov. 18	at	Houston Texans	L, 43-37 (OT)	71,676		
Nov. 25		Tennessee Titans	W, 24-19	63,323		
Dec. 2	at	Buffalo Bills	L, 34-18	53,971		
Dec. 9		New York Jets	L, 17-10	67,027		
Dec. 16	at	Miami Dolphins	L, 24-3	53,667		
Dec. 23		New England Patriots	L, 23-16	70,251		
Dec. 30	at	Tennessee Titans	L, 38-20	69,143		

### 2013

Record: 4-12 (.250) · Home: 1-7 (.125) · Away: 3-5 (.375)
3rd AFC South · vs. Division: 3-3 (.500) · vs. Conference: 4-8 (.333)
Head Coach: Gus Bradley

Date	Opponent	Result	Attendance
Sept. 8	Kansas City Chiefs	L, 28-2	59,416





Sept. 15	at	Oakland Raiders	L, 19-9	49,400
Sept. 22	at	Seattle Seahawks	L, 45-17	68,087
Sept. 29		Indianapolis Colts	L, 37-3	59,695
Oct. 6	at	St. Louis Rams	L, 34-20	54,266
Oct. 13	at	Denver Broncos	L, 35-19	76,862
Oct. 20		San Diego Chargers	L, 24-6	59,550
Oct. 27		San Francisco 49ers*	L, 42-10	83,559
		[WEEK 9 - BYE WEEK]	]	
Nov. 10	at	Tennessee Titans	W, 29-27	69,143
Nov. 17		Arizona Cardinals	L, 27-14	59,862
Nov. 24	at	Houston Texans	W, 13-6	71,659
Dec. 1	at	Cleveland Browns	W, 32-28	69,654
Dec. 5		Houston Texans	W, 27-20	60,414
Dec. 15		Buffalo Bills	L, 27-20	60,085
Dec. 22		Tennessee Titans	L, 20-16	60,559
Dec. 29	at	Indianapolis Colts	L, 30-10	66,008
		* Wembley Stadium in London	n. U.K.	

### 2014

**Record:** 3-13 (.188) • **Home:** 3-5 (.375) • **Away:** 0-8 (.000) 3rd AFC South • **vs. Division:** 1-5 (.167) • **vs. Conference:** 2-10 (.167) **Head Coach:** Gus Bradley

Date Sept. 7 Sept. 14 Sept. 21 Sept. 28 Oct. 5 Oct. 12 Oct. 19 Oct. 26 Nov. 2 Nov. 9	at at at at	Opponent Philadelphia Eagles Washington Indianapolis Colts San Diego Chargers Pittsburgh Steelers Tennessee Titans Cleveland Browns Miami Dolphins Cincinnati Bengals Dallas Cowboys* [WEEK 11 - BYE WEEK]	Result L, 34-17 L, 41-10 L, 44-17 L, 33-14 L, 17-9 L, 16-14 W, 24-6 L, 27-13 L, 33-23 L, 31-17	Attendance 69,596 80,037 60,601 56,553 66,198 69,143 61,341 65,633 60,057 83,603
Nov. 23 Nov. 30 Dec. 7 Dec. 14 Dec. 18 Dec. 28	at at at	Indianapolis Colts New York Giants Houston Texans Baltimore Ravens Tennessee Titans Houston Texans	L, 23-3 <b>W, 25-24</b> L, 27-13 L, 20-12 <b>W, 21-13</b> L, 23-17	64,328 64,687 61,070 70,801 61,202 71,777
		* Wembley Stadium in Londor	ı, U.K.	

#### 2015

<u>Date</u>		<u>Opponent</u>	Result	<u>Attendance</u>
Sept. 13		Carolina Panthers	L, 20-9	60,733
Sept. 20		Miami Dolphins	W, 23-20	65,443
Sept. 27	at	New England Patriots	L, 51-17	66,829
Oct. 4	at	Indianapolis Colts	L, 16-13 (OT)	65,609
Oct. 11	at	Tampa Bay Buccaneers	L, 38-17	58,490
Oct. 18		Houston Texans	L, 31-20	58,085
Oct. 25		Buffalo Bills*	W, 34-31	84,021
		[WEEK 8 - BYE WEI	EK]	
Nov. 8	at	New York Jets	L, 28-23	78,160
Nov. 15	at	Baltimore Ravens	W, 22-20	70,837
Nov. 19		Tennessee Titans	W, 19-13	60,121
Nov. 29		San Diego Chargers	L, 31-25	59,477
Dec. 6	at	Tennessee Titans	L, 42-39	57,355
Dec. 13		Indianapolis Colts	W, 51-16	62,372
Dec. 20		Atlanta Falcons	L, 23-17	64,016
Dec. 27	at	New Orleans Saints	L, 38-27	73,064
Jan. 3	at	Houston Texans	L, 30-6	71,899
		* Wembley Stadium in Lor	ndon, U.K.	

### 2016

**Record:** 3-13 (.188)  $\cdot$  **Home:** 2-6 (.250)  $\cdot$  **Away:** 1-7 (.125) 4th AFC South  $\cdot$  **vs. Division:** 2-4 (.333)  $\cdot$  **vs. Conference:** 2-10 (.167)

Head Coach: Gus Bradley (2-12, .143)

<u>Date</u>		Opponent	Result	<u>Attendance</u>
Sept. 11		Green Bay Packers	L, 27-23	63,179
Sept. 18	at	San Diego Chargers	L, 38-14	52,165
Sept. 25		Baltimore Ravens	L, 19-17	60,127
Oct. 2		Indianapolis Colts*	W, 30-27	83,764
		[WEEK 5 - BYE V	VEEK]	
Oct. 16	at	Chicago Bears	W, 17-16	61,054
Oct. 23		Oakland Raiders	L, 33-16	62,614

at	Tennessee Titans	L, 36-22	61,619
at	Kansas City Chiefs	L, 10-14	73,294
	Houston Texans	L, 24-21	62,091
at	Detroit Lions	L, 26-19	61,486
at	Buffalo Bills	L, 28-21	67,849
	Denver Broncos	L, 20-10	63,075
	Minnesota Vikings	L, 25-16	62,701
at	Houston Texans	L, 21-20	71,803
	Head Coach: Doug Marro	ne (1-1, .500)	
	Tennessee Titans	W, 38-17	59,621
at	Indianapolis Colts	L, 24-20	65,160
	* Wembley Stadium in L	ondon, U.K.	
	2017		
	at at at	at Kansas City Chiefs Houston Texans at Detroit Lions at Buffalo Bills Denver Broncos Minnesota Vikings at Houston Texans  Head Coach: Doug Marro Tennessee Titans at Indianapolis Colts * Wembley Stadium in L	at Kansas City Chiefs L, 10-14 Houston Texans L, 24-21 at Detroit Lions L, 26-19 at Buffalo Bills L, 28-21 Denver Broncos L, 20-10 Minnesota Vikings L, 25-16 at Houston Texans L, 21-20  Head Coach: Doug Marrone (1-1, .500) Tennessee Titans W, 38-17 at Indianapolis Colts L, 24-20 * Wembley Stadium in London, U.K.

### 2017

**Record:** 10-6 (.625) · **Home:** 6-2 (.750) · **Away:** 4-4 (.500)
1st AFC South · **vs. Division:** 4-2 (.667) · **vs. Conference:** 9-3 (.750) **Head Coach:** Doug Marrone

<u>Date</u>		Opponent	Result	Attendance
Sept. 10	at	Houston Texans	W, 29-7	71,710
Sept. 17		Tennessee Titans	L, 37-16	61,709
Sept. 24		Baltimore Ravens*	W. 44-7	84,592
Oct. 1	at		L, 23-20 (OT)	77,562
Oct. 8	at	Pittsburgh Steelers	W, 30-9	66,237
Oct. 15	at	Los Angeles Rams	L. 27-17	56,232
Oct. 22	at		W, 27-0	63,104
		[WEEK 8 - BYE W		
Nov. 5		Cincinnati Bengals	W, 23-7	60,720
Nov. 12		Los Angeles Chargers	W, 20-17 (OT)	60,835
Nov. 19	at	Cleveland Browns	W, 19-7	57,003
Nov. 26	at	Arizona Cardinals	L, 27-24	63,891
Dec. 3		Indianapolis Colts	W, 30-10	61,207
Dec. 10		Seattle Seahawks	W, 30-24	64,431
Dec. 17		Houston Texans	W, 45-7	64,701
Dec. 24	at		L, 44-33	70,133
Dec. 24	at		L, 15-10	65,501
Dec. 31	aı	Termessee Titalis	L, 13-10	03,301
		AFC Wild Card Playo	ff game	
Jan. 7		Buffalo Bills	W, 10-7	69,442
Jan. 7		Dullato Ditts	11, 10-7	07,442
		AFC Divisional Playo	ff game	
Jan. 14	at	Pittsburgh Steelers	W. 45-42	64,524
Julii 14	u.	r ittsburgir steeters	11, 40 42	04,024
		AFC Championship	game	
Jan. 21	at	New England Patriots	L. 24-20	65,878
··· - ·	-		_, _ · = 0	- 5,0.0

## 2018

Record: 5-11 (.313) · Home: 3-5 (.375) · Away: 2-6 (.250)
4th AFC South · vs. Division: 1-5 (.167) · vs. Conference: 4-8 (.333)
Head Coach: Doug Marrone

Date Sept. 9 Sept. 16 Sept. 23 Sept. 29 Oct. 7	<b>at</b>	Opponent New York Giants New England Patriots Tennesssee Titans New York Jets Kansas City Chiefs	Result W, 20-15 W, 31-20 L, 9-6 W, 31-12 L, 30-14	Attendance 77,992 68,527 64,015 65,353 75,289
Oct. 14	at	Dallas Cowboys	L, 40-7	90,767
Oct. 21		Houston Texans	L, 20-7	66,534
Oct. 28		Philadelphia Eagles*	L, 24-18	85,870
		[WEEK 9 - BYE WEEK	1	
Nov. 11	at	Indianapolis Colts	L, 29-26	57,473
Nov. 18		Pittsburgh Steelers	L, 20-16	67,683
Nov. 25	at	Buffalo Bills	L, 24-21	57,799
Dec. 2		Indianapolis Colts	W, 6-0	67,030
Dec. 6	at	Tennessee Titans	L, 30-9	60,344
Dec. 16		Washington	L, 16-13	67,577
Dec. 23	at	Miami Dolphins	W, 17-7	65,798
Dec. 30	at	Houston Texans	L, 20-3	71,848

<sup>\*</sup> Wembley Stadium in London, U.K.





#### 2019 -

Record: 6-10 (.375) · Home: 3-5 (.375) · Away: 3-5 (.375) 4th AFC South · vs. Division: 2-4 (.333) · vs. Conference: 6-6 (.500) Head Coach: Doug Marrone

<u>Date</u>	Opponent	Result	Attendance
Sept. 8	Kansas City Chiefs	L, 40-26	60,157
Sept. 15 at	Houston Texans	L, 13-12	71,651
Sept. 19	Tennesssee Titans	W, 20-7	58,613
Sept. 29 at	Denver Broncos	W, 26-24	76,219
Oct. 6 at	Carolina Panthers	L, 34-27	72,762
Oct. 13	New Orleans Saints	L, 13-6	64,341
Oct. 20 at	Cincinnati Bengals	W, 27-17	42,784
Oct. 27	New York Jets	L, 29-15	57,833
Nov. 3	Houston Texans*	L, 26-3	84,771
	[WEEK 10 - BYE W	EEK]	
Nov. 17 at	Indianapolis Colts	L, 33-13	61,986
Nov. 24 at	Tennessee Titans	L, 42-20	60,926
Dec. 1	Tampa Bay Buccaneers	L, 28-11	62,633
Dec. 8	Los Angeles Chargers	L, 45-10	57,866
Dec. 15 at	Oakland Raiders	W, 20-16	52,788
Dec. 22 at	Atlanta Falcons	L, 24-12	70,873
Dec. 29	Indianapolis Colts	W, 38-20	58,472

\* Wembley Stadium in London, U.K.

## **2020 SCHEDULE**

#### Head Coach: Doug Marrone

<u>Date</u>		Opponent	<u>Time</u>	<u>Network</u>
Sept. 13		Indianapolis	1 p.m.	CBS
Sept. 20	at	Tennessee	1 p.m.	CBS
Sept. 24		Miami	8:20 p.m.	NFL Network
Oct. 4	at	Cincinnati	1 p.m.	CBS
Oct. 11	at	Houston	1 p.m.	CBS
Oct. 18		Detroit	1 p.m.	CBS
Nov. 1	at	Los Angeles Chargers	4:05 p.m.	CBS
Nov. 8		Houston	1 p.m.	CBS
Nov. 15	at	Green Bay	1 p.m.	FOX
Nov. 22		Pittsburgh	1 p.m.	CBS
Nov. 29		Cleveland	1 p.m.	CBS
Dec. 6	at	Minnesota	1 p.m.	CBS
Dec. 13		Tennessee	1 p.m.	CBS
Dec. 20	at	Baltimore	1 p.m.	CBS
Dec. 27		Chicago	1 p.m.	FOX
Jan. 3	at	Indianapolis	1 p.m.	CBS

## **2020 SCHEDULE NOTES**

- The Jaguars will play in their 39th prime-time game in the franchise's 26-season history in Week 3 on Thursday Night Football against Miami. Jacksonville has a 18-20 record in such contests, including a 5-7 record on Thursday Night Football. This season marks the second time the Jaguars will play Miami in a prime-time game and the first time the Jaguars will play the Dolphins on Thursday Night Football.
- The Jaguars will play three games in September in 2020, including two games at home and two games against AFC South opponents. During Head Coach **Doug Marrone**'s three-year tenure with the Jaguars, Jacksonville is 7-4 in the month of September, including 4-3 at home.
- The Jaguars will face each team from the AFC North in 2020 for the first time since 2017. Since **Doug Marrone** was named the Jaguars' head coach in January 2017, Jacksonville is 6-1 against the AFC North with a +95-point differential, including the postseason. In franchise history, the Jaguars are 49-35 in regular season games against AFC North opponents, the team's best mark against any division.
- The Jaguars will face each member of the NFC North in 2020 for the first time since the 2016 season. Jacksonville has a 9-16 record against the division with its latest win coming against Chicago (17-16 in 2016 at Soldier Field). The Jaguars will host the Lions on Oct. 18. Jacksonville is slated to make its first trip to Lambeau Field since 2012 to face Green Bay in Week 10, while the Jaguars will make their first trip to U.S. Bank Stadium for a regular season game since the venue opened in 2016 to face the Vikings on Dec. 6. The Bears will visit TIAA Bank Field on Dec. 27 for the first time in eight years in the Jaguars' regular season home finale.
- The Jaguars will make their first-ever trip to the Los Angeles area when they travel to face the Chargers in Week 8, in the first year of play in the 70,240-seat SoFi Stadium. Jacksonville has split the last two games in the series against the Chargers, with its last win coming in a 20-17 overtime thriller in 2017. K Josh Lambo booted the game-tying FG with 3 seconds remaining in regulation and converted on the game-winner with 3:12 left in overtime.

## 2019 QUICK HITS

## - OFFENSE -

- QB **Gardner Minshew II** broke franchise rookie records for single season passing yards (3,271), single game passing yards (374, Week 5 at Carolina) and single season passing TDs (21).
- RB **Leonard Fournette** rushed for 1,152 yards in 2019, joining RB **Fred Taylor** as the only players in team history to register multiple 1,000-yard rushing seasons through their first three years in the NFL.
- WR **DJ Chark Jr.** (1,008 receiving yards) and Fournette (1,152 rushing yards) became the first Jaguars wide receiver/running back duo to each surpass 1,000 yards since WR **Jimmy Smith** and RB **Fred Taylor** accomplished the feat in 2004.
- The Jaguars were one of three teams in the NFL to have three WRs with at least 650 receiving yards. WRs **DJ Chark Jr.** (1,008), **Chris Conley** (775) and **Dede Westbrook** (660) became the first trio of wide receivers in franchise history to record at least 600 receiving yards apiece.

### - DEFENSE -

- DL Calais Campbell was named to his third consecutive Pro Bowl, becoming the sixth Jaguar to earn at least three Pro Bowls with the team. Campbell finished the season with 56 tackles, 10 tackles for loss, 6.5 sacks, two forced fumbles and fumble return for a TD. Campbell was named to the Pro Football Writers of America All-AFC team.
- DE **Josh Allen** led all rookies in the NFL and broke the rookie franchise record with 10.5 sacks. Allen is one of five NFL players over the last 10 seasons to post at least 10.0 sacks and multiple forced fumbles in their rookie season.
- DE **Yannick Ngakoue** registered his fourth consecutive season with at least 8.0 sacks in 2019. Ngakoue was the only player in the NFL with at least 8.0 sacks, multiple forced fumbles and a pick six in 2019.
- CB **A.J. Bouye** started 14 games and made 50 tackles, eight passes defensed and one INT in 2019. Since signing with the Jaguars in 2017, Bouye, Bills CB **Tre'Davious White**, Rams CB **Jalen Ramsey** and Bears CB **Kyle Fuller** are the only cornerbacks with at least 175 tackles and eight INTs during that span.

## - SPECIAL TEAMS -

- P **Logan Cooke** and K **Josh Lambo** became the first teammates to lead the league in net punting average (min. 10 punts) and field goal percentage (min. 15 attempts) in the same year since net punting average first began being tracked in 2000.
- $\cdot$  Cooke posted a 44.5-yard net punting average in 2019, tied for the highest mark in the NFL (min. 10 punts) and tied for the fourth-highest since the stat began being tracked in 2000.
- Lambo was named to the Associated Press All-Pro Second Team, becoming the first placekicker in franchise history to make an Associated Press All-Pro team. Lambo made a franchise single-season record 33 FGs, and his 97.1 percent FG rate was the highest among NFL kickers with at least 15 attempts.



K Josh Lambo made a franchise-record 33 FGs in 2019, including a game-winning FG in Week 4 at Denver.



# **PRESEASON RESULTS**



		—— 1995 ———				2004				20	113—		
Date July 29 Aug. 4 Aug. 10 Aug. 18 Aug. 25	<b>at</b> at	Record: 2-3 (.400)  Opponent Carolina Panthers* Miami Dolphins Detroit Lions St. Louis Rams Denver Broncos	Result L, 20-14 W, 24-21 L, 19-3 L, 27-10 W, 23-17	Date Aug. 14 Aug. 20 Aug. 27 Sept. 2	at <b>at</b>	Tampa Bay Buccaneers Green Bay Packers New England Patriots	Result L, 16-5 W, 14-6 W, 9-7 W, 31-0	<u>Date</u> Aug. 9 Aug. 17 Aug. 24 <b>Aug. 29</b>		Opponen Miami Do New York Philadelp Atlanta F	olphins c Jets ohia Eagle alcons	es	Result L, 27-3 L, 37-13 L, 31-24 W, 20-16
:	* Hall o	of Fame Game (Canton, Oh	nio)			2005					114—		
<u>Date</u> Aug. 2 Aug. 9 <b>Aug. 18</b>	at	Record: 2-2 (.500)  Opponent New York Giants St. Louis Rams San Francisco 49ers	Result L, 24-17 L, 17-10 W, 38-10	Date Aug. 13 Aug. 20 Aug. 25 Sept. 1		Record: 2-2 (.500)  Opponent Miami Dolphins Tampa Bay Buccaneers Atlanta Falcons Dallas Cowboys  2006	Result W, 27-17 W, 20-17 L, 23-7 L, 27-20	Date Aug. 8 Aug. 17 Aug. 24 Aug. 29	at at	Opponen Tampa B Chicago I Detroit L Atlanta F	<b>ay Bucca</b> Bears ions	neers	Result W, 16-10 L, 20-19 L, 13-12 L, 24-14
Date Aug. 3 Aug. 9	at at at		Result W, 23-9 W, 38-16 W, 28-20	Date Aug. 12 Aug. 19 Aug. 26 Aug. 31		Record: 3-1 (.750)  Opponent Miami Dolphins Carolina Panthers Tampa Bay Buccaneers Atlanta Falcons	Result W, 31-26 L, 17-10 W, 29-18 W, 20-17	Date Aug. 14 Aug. 22 Aug. 28 Sept. 3		Opponen Pittsburg New York Detroit L Washing	2-2 (.500)  t  jh Steeler  Giants  ions  ton	rs	Result W, 23-21 L, 22-12 L, 22-17 W, 17-16
Date Aug. 18 Aug. 22	at	Atlanta Falcons  1998  Record: 2-2 (.500)  Opponent	Result L, 30-27 W, 24-10 L, 22-21	Date Aug. 11 Aug. 18 Aug. 23 Aug. 30		Record: 3-1 (.750) Opponent Miami Dolphins Tampa Bay Buccaneers Green Bay Packers Washington 2008	Result L, 18-17 W, 31-19 W, 21-13 W, 31-14	Date Aug. 11 Aug. 20 Aug. 28 Sept. 1		Record: Opponen New York Tampa B Cincinna Atlanta F	Jets ay Buccar <b>ti Bengal</b> !	neers	Result L, 17-13 L, 27-21 <b>W, 26-21</b> L, 17-15
Date Aug. 13 Aug. 21 Aug. 22		Record: 3-1 (.750) Opponent Carolina Panthers New York Giants Kansas City Chiefs	Result W, 35-10 L, 27-20 W, 31-6	Date Aug. 9 Aug. 16 Aug. 23 Aug. 28		Record: 3-1 (.750)  Opponent Atlanta Falcons Miami Dolphins Tampa Bay Buccaneers	Result W, 20-17 L, 19-14 W, 23-17 W, 24-3	Date Aug. 10 Aug. 17 Aug. 24 Aug. 31		Record: 2 Opponen New Eng Tampa B Carolina Atlanta F	2-2 (.500) <u>t</u> land Patr ay Buccar Panthers	iots neers	Result W, 31-24 L, 12-8 L, 24-23 W, 13-7
Date Aug. 4 Aug. 11 Aug. 19 Aug. 24		Pallas Cowboys  2000  Record: 3-1 (.750)  Opponent Carolina Panthers New York Giants Kansas City Chiefs Atlanta Falcons	Result W, 34-14 W, 16-13 W, 28-23 L, 31-20	Date Aug. 17 Aug. 22 Aug. 27 Sept. 3		Record: 1-3 (.250)  Opponent Miami Dolphins Tampa Bay Buccaneers Philadelphia Eagles Washington  2010	Result L, 12-9 L, 24-23 L, 33-32 W, 24-17	Date Aug. 9 Aug. 18 Aug. 25 Aug. 30		Opponen New Orle Minneson Atlanta F Tampa B	eans Saint ta Vikings alcons	ts <b>s</b>	Result L, 24-20 W, 14-10 W, 17-6 W, 25-10
<u>Date</u> <b>Aug. 10</b> Aug. 16	at	Record: 2-2 (.500) Opponent Carolina Panthers New York Giants	Result W, 18-16 L, 27-5	<u>Date</u> Aug. 13 Aug. 21 <b>Aug. 28</b> Sept. 2	at <b>at</b>	Record: 2-2 (.500)  Opponent Philadelphia Eagles Miami Dolphins Tampa Bay Buccaneers Atlanta Falcons	Result L, 28-27 L, 27-26 W, 19-13 W, 13-9	Date Aug. 8 Aug. 15 Aug. 25 Aug. 30	at at	Opponen Baltimor Philadelp	e Ravens ohia Eagle olphins		Result L, 29-0 L, 24-10 L, 22-7 L, 31-12
<b>Aug. 23</b> Aug. 30	at	Kansas City Chiefs Dallas Cowboys	<b>W, 28-23</b> L, 27-17			2011		PRESE	ASON	SERIES	RECO	RDS	(52-45)
<u>Date</u> Aug. 9 Aug. 16 <b>Aug. 23</b> Aug. 29	at <b>at</b>	Tampa Bay Buccaneers	Result L, 23-13 L, 20-0 W, 24-16 L, 28-25	Date Aug. 11 Aug. 19 Aug. 27 Sept. 1	at at	Atlanta Falcons	Result L, 47-12 <b>W, 15-13</b> -, 35-32 (OT) L, 24-17	Opp. ATL BAL BUF CAR CHI CIN	W-L 9-6 0-3 0-1 4-4 1-1 1-0	.600 .000 .000 .500 .500	Opp. MIN N.E. N.O. NYG NYJ PHI	W-L 2-0 2-1 1-1 4-4 0-2 0-4	. <b>W%</b> 1.000 .667 .500 .500 .000
Date Aug. 9 Aug. 15 Aug. 23 Aug. 28	<b>at</b> at	* Champaign, Ill.  2003  Record: 3-1 (.750)  Opponent Minnesota Vikings Miami Dolphins	Result W, 16-14 W, 27-23 L, 10-6 W, 17-15	Date Aug. 10 Aug. 17 Aug. 23 Aug. 30	<b>at</b> at	Record: 3-1 (.750)  Opponent New York Giants	Result W, 32-31 W, 27-24 L, 48-17 W, 24-14	DAL DEN DET G.B. K.C. MIA	2-3 2-0 0-3 2-0 3-1 4-7	.400 1.000 .000 1.000 .750 .364	PIT STL S.F. T.B. WAS	1-0 0-3 2-0 8-5 5-0	.000 1.000 .615





#### **ARIZONA CARDINALS**

**Head Coach:** Kliff Kingsbury (since 2019  $\cdot$  5-10-1, .344) **Stadium:** State Farm Stadium (since 2006  $\cdot$  63,400)



Date	Location	Result	<b>Attendance</b>
Nov. 26, 2017	Arizona	L, 27-24	63,891
Nov. 17, 2013	Jacksonville	L, 27-14	59,862
Sept. 20, 2009	Jacksonville	L, 31-17	46,520
Nov. 27, 2005	Arizona	W, 24-17	37,198
Dec. 10, 2000	Jacksonville	W, 44-10	53,472



Head Coach: Dan Quinn (since 2015 · 43-47, .538) Stadium: Mercedes-Benz Stadium (since 2017 · 71,000)

Regular Season Series: 3-4 (.429) Home Record: 2-1 (.667) Postseason Series: 0-0 (.000) Road Record: 1-3 (.250)

<u>Date</u>	<u>Location</u>	Result	Attendance
Dec. 22, 2019	Atlanta	L, 24-12	70,873
Dec. 20, 2015	Jacksonville	L, 23-17	64,016
Dec. 15, 2011	Atlanta	L, 41-14	68,856
Sept. 16, 2007	Jacksonville	W, 13-7	61,821
Dec. 28, 2003	Atlanta	L, 21-14	70,266
Nov. 7, 1999	Atlanta	W, 30-7	68,466
Dec. 22, 1996	Jacksonville	W, 19-17	71,449

#### **BALTIMORE RAVENS**

Head Coach: John Harbaugh (since 2008 · 118-74. .615) Stadium: M&T Bank Stadium (since 1998 · 71,008)

Home Record: 7-3 (.700) Regular Season Series: 12-9 (.571) Postseason Series: 0-0 (.000) Road Record: 5-6 (.455)

<u>Date</u> Sept. 24, 2017 Sept. 25, 2016	Location London Jacksonville	Result W, 44-7 L, 19-17	Attendance 84,592 60,127
Nov. 15, 2015 Dec. 14, 2014	<b>Baltimore</b> Baltimore	<b>W, 22-20</b> L, 20-12	<b>70,837</b> 70.801
Oct. 24, 2011	Jacksonville	W, 12-7	62,976
Dec. 28, 2008	Baltimore	L, 27-7	71,366
Nov. 13, 2005	Jacksonville	W, 30-3	66,107
Nov. 2, 2003	Baltimore	L, 24-17	69,486
Oct. 20, 2002	Baltimore	L, 17-10	69,173
Nov 25, 2001	Jacksonville	L, 24-21	53,530
Oct. 28, 2001	Baltimore	L, 18-17	69,439
Oct. 8, 2000	Jacksonville	L, 15-10	65,194
Sept. 10, 2000	Baltimore	L, 39-36	68,843
Nov. 28, 1999	Baltimore	W, 30-23	68,428
Nov. 14, 1999	Jacksonville	W, 6-3	67,391
Nov. 1, 1998	Baltimore	W, 45-19	68,915
Sept. 20, 1998	Jacksonville	W, 24-10	67,069
Nov. 30, 1997	Jacksonville	W, 29-27	63,712
Aug. 31, 1997	Baltimore	W, 28-27	61,018
Nov. 24, 1996	Baltimore	W, 28-25 (OT)	57,384
Nov. 10, 1996	Jacksonville	W, 30-27	64,628

- The Jaguars' 44-7 win against Baltimore in 2017 marked the sixth-largest positive point differential in team history and the largest point differential in Jacksonville's six London games.
- · Jacksonville's 28-25 overtime victory against Baltimore (Nov. 24, 1996) was the longest game in team history (three hours, 54 minutes).
- From 1996-2001, the Jaguars posted an 8-4 (.667) record against the Ravens in the AFC Central, winning their first eight contests in the series.
- · Seventeen of the 21 meetings between the Jaguars and Ravens have been decided by one possession, including 10 of 12 since 2000.

#### **BUFFALO BILLS**

Head Coach: Sean McDermott (since 2017 · 25-23, .521) Stadium: Buffalo Bills Stadium (since 1973 · 71,870)

Regular Season Series: 6-9 (.400) Home Record: 3-4 (.429) Postseason Series: 2-0 (1.000) Road Record: 3-5 (.375)



<u>Location</u>	<u>Result</u>	<u>Attendance</u>
Buffalo	L, 24-21	57,799
Jacksonville (WC)	W, 10-7	69,442
Buffalo	L, 28-21	67,849
London	W, 34-31	84,021
Jacksonville	L, 27-20	60,085
Buffalo	L, 34-18	53,971
Buffalo	W, 36-26	58,304
Jacksonville	W, 18-15	47,757
Jacksonville	L, 20-16	65,167
Jacksonville	W, 36-14	64,546
Buffalo	L, 27-24	63,608
Buffalo		72,389
Jacksonville		58,613
Jacksonville	L, 13-10	58,893
Buffalo	L, 17-26	77,635
Buffalo	W, 20-14	41,231
Buffalo (WC)	W, 30-27	70,213
	Buffalo Jacksonville (WC) Buffalo London Jacksonville Buffalo Buffalo Jacksonville Jacksonville Jacksonville Buffalo Buffalo Buffalo Buffalo Jacksonville Jacksonville Buffalo Buffalo Jacksonville Buffalo Buffalo	Buffalo

- $\cdot$  On Jan. 17, 2018, Jacksonville hosted Buffalo in the Jaguars' first home playoff game since 1999 and defeated the Bills, 10-7. The Bills are one of three NFL teams that the Jaquars have defeated but never lost to in the playoffs, joining Miami (1-0) and Pittsburgh (2-0).
- · The Jaguars earned their first victory in the NFL International Series when they defeated the Bills, 34-31, at London's Wembley Stadium on Oct. 25, 2015.
- · Jacksonville has produced 34-plus points on three occasions in the all-time series against Buffalo. The Jaguars have done so at least three times against only two other teams in franchise history (Tennessee - four; Houston - three)
- Jacksonville defeated Buffalo, 30-27, in the AFC Wild Card game on Dec. 28, 1996 at New Era Field, marking the first win of their postseason run to the AFC Championship (lost to New England, 20-6).

#### **CAROLINA PANTHERS**

**Head Coach:** Matt Rhule (since 2020)

Stadium: Bank of America Stadium (since 1996 · 73,778)

Carolina

**Jacksonville** 

Regular Season Series: 3-4 (.429) Postseason Series: 0-0 (.000)		Home Record: 2-1 (.667) Road Record: 1-3 (.250)	
Date	Location	Result	Attendance
Oct. 6, 2019	Carolina	L, 34-27	72,762
Sept. 13, 2015	Jacksonville	Ĺ, 20-9	60,733
Sept. 25, 2011	Carolina	L, 16-10	71,704
Dec. 9, 2007	Jacksonville	W, 37-6	66,090
Sept. 7, 2003	Carolina	L, 24-23	72,134

· In 2015, Jacksonville fell to Carolina, 20-9, in the season opener at TIAA Bank Field. It was the first of 15 consecutive victories for the Panthers, who finished the regular season 15-1 (.938) and advanced to Super Bowl 50 (lost to Denver, 24-10).

W, 22-20

64,261

• The Jaguars' last win against Carolina was on Dec. 9, 2007 (W, 37-6) at home. That game's 31-point margin of victory is the club's fourth-largest since the start of 2007 and third-largest in team history against an NFC team.

#### **CHICAGO BEARS**

Sept. 19, 1999 Sept. 29, 1996

**Head Coach:** Matt Nagy (since 2018 · 20-12, .625) **Stadium:** Soldier Field (since 1926 · 61,500)

Regular Season Series: 3-4 (.429) Home Record: 1-2 (.333) Postseason Series: 0-0 (.000) Road Record: 2-2 (.500)



• The Jaguars host the Bears in 2020 for the first time since 2012 and for only the fourth time in frachise history. Jacksonville last defeated Chicago, 22-3, at TIAA Bank Field on Dec. 12, 2004 behind 242 passing yards from QB Byron Leftwich.





#### **CINCINNATI BENGALS**

Head Coach: Zac Taylor (since 2019 · 2-14, .125) Stadium: Paul Brown Stadium (since 2000 · 65,515)



Regular Season Series: 13-9 (.591)		Home Record: 8-3 (.727)
Postseason Series: 0-0 (.000)		Road Record: 5-6 (.455)
ъ.		B 1:

Date Oct. 10, 2019 Nov. 5, 2017 Nov. 2, 2014 Sept. 30, 2012 Oct. 9, 2011 Nov. 2, 2008 Oct. 9, 2005 Dec. 15, 2002 Dec. 9, 2001 Nov. 11, 2001 Dec. 17, 2000 Sept. 17, 2000 Jan. 2, 2000 Oct. 31, 1999 Nov. 29, 1998 Nov. 8, 1998 Nov. 23, 1997 Oct. 5, 1997 Dec. 1, 1996 Oct. 27, 1996 Nov. 26, 1995	Location Cincinnati Jacksonville Cincinnati Jacksonville Jacksonville Cincinnati Jacksonville Cincinnati Cincinnati Jacksonville Cincinnati	Result W, 27-17 W, 23-7 L, 33-23 L, 27-10 L, 30-20 L, 21-19 W, 23-20 W, 29-15 W, 14-10 W, 30-13 L, 17-14 W, 13-0 W, 24-7 W, 41-10 W, 34-17 W, 24-11 L, 31-26 W, 21-13 W, 30-27 L, 28-21 L, 17-13	Attendance 42,784 60,720 60,057 63,030 61,799 64,775 66,137 42,092 44,920 57,161 50,469 45,653 70,532 49,138 55,432 67,040 55,158 67,128 57,408 45,890 68,249
Nov. 26, 1995 Sept. 10, 1995	Jacksonville Cincinnati	L, 26-21 L, 17-13 L, 24-17	43,870 68,249 48,318

- In 2020, TE Tyler Eifert returns to his former home when the Jaguars travel to Cincinnati, where Jacksonville captured a 27-17 win in 2019 behind 303 total yards from QB **Gardner Minshew II** and four field goals from K **Josh Lambo**.
- Jacksonville's .591 winning percentage against Cincinnati is the team's second-best mark against any opponent in franchise history. The Jaguars' .727 home winning percentage against the Bengals is their best home figure versus any opponent faced at least 10 times at TIAA Bank Field.
- · Prior to losing four consecutive games against Cincinnati since 2008, Jacksonville went 11-2 (.846) against the Bengals from Dec. 1, 1996-Oct. 9, 2005, the best headto-head stretch against any opponent of 10-plus games in franchise history.
- · From Nov. 8, 1998-Sept. 17, 2000, the Jaguars won five consecutive games versus Cincinnati, the third-longest winning streak against any opponent in team history (Baltimore - eight games from 1996-99; Cleveland - six games from 1995-2000).

#### **CLEVELAND BROWNS**

Head Coach: Kevin Stefanski (since 2020) Stadium: FirstEnergy Stadium (since 1999 · 67,431)



Regular Season Series: 12-5 (.706)		Home Record: 5-3 (.625)
Postseason Series: 0-0 (.000)		Road Record: 7-2 (.778)
Date	Location	Result

Date Nov. 19, 2017 Oct. 19, 2014 Dec. 1, 2013 Nov. 20, 2011	Location Cleveland Jacksonville Cleveland Cleveland	Result W, 19-7 W, 24-6 W, 32-28 L, 14-10	Attendance 57,003 61,341 69,654 63,498
Nov. 21, 2010	Jacksonville	W, 24-20	62,254
Jan. 3, 2010	Cleveland	L, 23-17	66,935
Oct. 26, 2008	Jacksonville	L, 23-17	64,775
Dec. 4, 2005	Cleveland	W, 20-14	70,941
Dec. 8, 2002	Jacksonville	L. 21-20	46,267
Dec. 16. 2001	Cleveland	W. 15-10	72.818
Sept. 30, 2001	Jacksonville	L. 23-14	57.875
Dec. 3, 2000	Jacksonville	W. 48-0	51,262
Sept. 3, 2000	Cleveland	W. 27-7	72,418
Dec. 19, 1999	Cleveland	W. 24-14	72,038
Oct. 17, 1999	Jacksonville	W. 24-7	62.047
Dec. 24, 1995	Jacksonville	W, 24-21	66,007
Oct. 22, 1995	Cleveland	W, 23-15	64,405

- · Jacksonville's .708 winning percentage against Cleveland is the best figure against any team faced in franchise history. The Jaguars' .750 road winning percentage versus the Browns is the club's best mark against any opponent in team history (min. five games). Jacksonville has won three consecutive games against Cleveland, include the last two contests at TIAA Bank Field, where the two teams will compete in 2020.
- From Oct. 22, 1995-Dec. 3, 2000, the Jaguars won six consecutive games against the Browns, the second-longest winning streak against any opponent in franchise history, trailing only an eight-game stretch against Baltimore from 1996-99.

#### **DALLAS COWBOYS**

Head Coach: Mike McCarthy (since 2020) Stadium: AT&T Stadium (since 2009 · 80,000)



<u>Date</u>	Location	Result	Attendance
Oct. 14, 2018	Dallas	L, 40-7	90,767
Nov. 9, 2014	London	L, 31-17	83,603
Oct. 31, 2010	Dallas	W, 35-17	81,395
Sept. 10, 2006	Jacksonville	W, 24-17	67,164
Nov. 24, 2002	Dallas	L, 21-29	62,204
Oct. 29, 2000	Dallas	W, 23-17 (OT)	63,554
Oct. 19, 1997	Dallas	L, 26-22	64,464

#### **DENVER BRONCOS**

Head Coach: Vic Fangio (since 2019 · 7-9, .438) Stadium: Empower Field at Mile High (since 2001 · 76,125)

Regular Season Series: 6-5 (.545) Home Record: 3-2 (.600)

Denver (Div.)

Denver



· Denver (twice) is one of only four teams Jacksonville has faced multiple times in the postseason (Buffalo - two times, Pittsburgh - two times, New England - five times). In their first playoff meeting on Jan. 4, 1997, the Jaguars defeated the Broncos, 30-27, in the Divisional round at Empower Field at Mile High. The following season, Denver topped Jacksonville, 42-17, in the Wild Card game on Dec. 27, 1997.

W, 30-27

L. 31-23

75,678

### **DETROIT LIONS**

Jan. 4, 1997

Dec. 3, 1995

Head Coach: Matt Patricia (since 2018 · 9-22-1, .297) Stadium: Ford Field (since 2002 · 64,500)

Regular Season Series: 3-3 (.500) Home Record: 2-1 (.667) Postseason Series: 0-0 (.000) Road Record: 1-2 (.333)

<u>Date</u>	Location	Result	Attendance
Nov. 20, 2016	Detroit	L, 26-19	61,586
Nov. 4, 2012	Jacksonville	L, 31-14	63,050
Nov. 9, 2008	Detroit	W, 38-14	52,631
Nov. 14, 2004	Jacksonville	W, 23-17 (OT)	66,431
Dec. 6, 1998	Jacksonville	W, 37-22	70,717
Dec 17 1995	Detroit	ı ΔΔ-N	70 204

• In 2020, the Jaguars host the Lions for the first time since 2012 with Jacksonville owning a 2-1 record against Detroit at TIAA Bank Field in franchise history.

#### **GREEN BAY PACKERS**

Head Coach: Matt LaFleur (since 2019 · 13-3, .813) Stadium: Lambeau Field (since 1957 · 81,441)

Regular Season Series: 2-4 (.333) Home Record: 1-3 (.250) Postseason Series: 0-0 (.000) Road Record: 1-1 (.500)

<u>Date</u> Sept. 11, 2016	<u>Location</u> Jacksonville	<u>Result</u> L, 27-23	Attendance 63,179
Oct. 28, 2012	Green Bay	L, 24-15	70,464
Dec. 14, 2008	Jacksonville	W, 20-16	65,457
Dec. 19, 2004	Green Bay	W, 28-25	70,437
Dec. 3, 2001	Jacksonville	L, 28-21	66,908
Sept. 24, 1995	Jacksonville	L, 24-14	66,744

• The Jaguars will make their first trip to Lambeau Field since 2012 and their second overall. Jacksonville won their inaugural matchup in Green Bay, a 28-25 victory in 2004, behind 165 rushing yards from RB Fred Taylor.





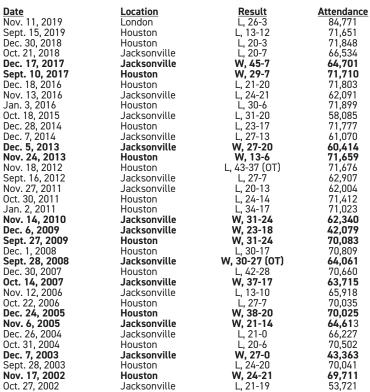


#### **HOUSTON TEXANS**

**Head Coach:** Bill O'Brien (since 2014 · 52-44, .542) **Stadium:** NRG Stadium (since 2002 · 71,995)

 Regular Season Series: 13-23 (.361)
 Home Record: 8-10 (.444)

 Postseason Series: 0-0 (.000)
 Road Record: 5-13 (.278)



• Jacksonville defeated Houston, 45-7, on Dec. 17, 2017, which was their largest point differential (38) in a victory against a divisional opponent. The Jaguars also defeated Baltimore by 37 points, marking the first time in franchise history the team won two games by 35 points or more in the same season.

#### **INDIANAPOLIS COLTS**

**Head Coach:** Frank Reich (since 2018  $\cdot$  17-15, .531) **Stadium:** Lucas Oil Stadium (since 2008  $\cdot$  63,000)

Regular Season Series: 14-24 (.368) Postseason Series: 0-0 (.000) Home Record: 9-10 (.474) Road Record: 5-14 (.263)

Location	Result W 38-20	Attendance 58,472
		61.986
		67,030
		57,473
		61,207
		63,104
		65,160
		83,764
Jacksonville		62,372
Indianapolis		65,609
Indianapolis	L, 23-3	64,328
Jacksonville	L, 44-17	60,601
Indianapolis	Ľ, 30-10	66,008
Jacksonville -	Ĺ, 37-3	59,695
Jacksonville	L, 27-10	63,272
Indianapolis	W, 22-17	63,536
Jacksonville	W, 19-13	62,481
Indianapolis	W, 17-3	64,619
Indianapolis	L, 34-24	67,147
		63,111
		63,753
		65,757
		65,648
		65,938
		57,302
Jacksonville	L, 29-7	67,164
	Jacksonville Indianapolis Jacksonville Indianapolis Jacksonville Indianapolis Indianapolis London Jacksonville Indianapolis Indianapolis Jacksonville Indianapolis Jacksonville Jacksonville Jacksonville Jacksonville Indianapolis Jacksonville Indianapolis Jacksonville Indianapolis Jacksonville Indianapolis	Jacksonville Indianapolis L, 33-13  Jacksonville W, 6-0 Indianapolis L, 29-26  Jacksonville W, 30-10 Indianapolis L, 29-26 Indianapolis W, 27-0 Indianapolis L, 24-20 London W, 30-27 Jacksonville W, 51-16 Indianapolis L, 16-13 (OT) Indianapolis L, 23-3 Jacksonville L, 44-17 Indianapolis L, 30-10 Jacksonville L, 37-3 Jacksonville L, 37-3 Indianapolis W, 19-13 Indianapolis W, 19-13 Indianapolis W, 17-3 Indianapolis L, 34-24 Jacksonville W, 31-28 Jacksonville L, 35-31 Indianapolis L, 31-24 Indianapolis W, 23-21 Indianapolis W, 23-21 Indianapolis L, 28-25

Dec. 10, 2006	Jacksonville	W, 44-17	67,164
Sept. 24, 2006	Indianapolis	L, 21-14	57,041
Dec. 11, 2005	Jacksonville	L, 26-18	67,164
Sept. 18, 2005	Indianapolis	Ĺ, 10-3	56,460
Oct. 24, 2004	Indianapolis	W, 27-24	56,615
Oct. 3, 2004	Jacksonville	L, 24-17	73,114
Nov. 9, 2003	Jacksonville	W, 28-23	45,037
Sept. 21, 2003	Indianapolis	L, 23-13	55,770
Dec. 29, 2002	Indianapolis	L, 20-13	56,755
Sept. 8, 2002	Jacksonville	L, 28-25	56,595
Sept. 25, 2000	Indianapolis	L, 43-14	56,816
Dec. 10, 1995	Jacksonville	1, 41-31	66,099

- The Jaguars posted the seventh shutout in franchise history in Week 13 of the 2018 season when they defeated the Colts, 6-0, at TIAA Bank Field.
- On Oct. 22, 2017, Jacksonville shut out Indianapolis, 27-0, marking the sixth shutout in franchise history and the first since Oct. 8, 2006 (vs. NYJ, 41-0). The game also marked the first shutout loss for Indianapolis in 375 regular season games and the Jaguars' first shutout on the road in 180 away games.
- On Dec. 23, 2015, Jacksonville posted a commanding 51-16 victory against Indianapolis at TIAA Bank Field. The Jaguars snapped the Colts' streak of 16 consecutive wins against divisional opponents, which was an NFL record.
- · Jacksonville's 51 points scored on Dec. 23, 2015 were a regular season singlegame franchise record (W, 62-7 vs. Miami in the Divisional round on Jan. 15, 2000).
- Indianapolis is the only team against which Jacksonville has produced multiple 40-plus-point performances (W, 51-16 on Dec. 23, 2015; W, 44-17 on Dec. 10, 2006).

#### KANSAS CITY CHIEFS

**Head Coach:** Andy Reid (since 2013 · 77-35, .688) **Stadium:** Arrowhead Stadium (since 1972 · 76,416)

Regular Season Series: 6-7 (.462) Home Record: 4-3 (.571) Postseason Series: 0-0 (.000) Road Record: 2-4 (.333)

Date	Location	Result	Attendance
Sept. 8, 2019	Jacksonville	L, 40-26	60,157
Oct. 7, 2018	Kansas City	L, 30-14	75,289
Nov. 6, 2016	Kansas Citý	L, 19-14	73,294
Sept. 8, 2013	Jacksonville	L, 28-2	59,416
Oct. 24, 2010	Kansas City	L, 42-20	69,105
Nov. 8, 2009	Jacksonville	W, 24-21	45,546
Oct. 7, 2007	Kansas City	W, 17-7	76,917
Dec. 31, 2006	Kansas City	L, 35-30	77,500
Oct. 17, 2004	Jacksonville	W. 22-16	66,413
Sept. 15, 2002	Kansas City	W, 23-16	77,934
Dec. 30, 2001	Jacksonvilĺe	L, 30-26	59,396
Sept. 13, 1998	Jacksonville	W, 21-16	69,821
Nov. 9. 1997	Jacksonville	W. 24-10	70,444

#### **LAS VEGAS RAIDERS**

Head Coach: Jon Gruden (since 2018 • 11-21, .344) Coliseum: Allegiant Stadium (since 2020 • 65,000)

 Regular Season Series: 5-4 (.556)
 Home Record: 2-1 (.667)

 Postseason Series: 0-0 (.000)
 Road Record: 3-3 (.500)

<u>Date</u> Dec. 15, 2019	<u>Location</u> Oakland	<u>Result</u> W, 20-16	Attendance 52,788
Oct. 23, 2016	Jacksonville	L, 33-16	62,614
Sept. 15, 2013	Oakland	L, 19-9	49,400
Oct. 21, 2012	Oakland	L, 26-23 (OT)	53,971
Dec. 12, 2010	Jacksonville	W, 38-31	58,304
Dec. 23, 2007	Jacksonville	W. 49-11	64,546
Jan. 2, 2005	Oakland	W, 13-6	41,112
Dec. 21, 1997	Oakland	W, 20-9	40,032
Sept. 15, 1996	Oakland	L, 17-3	46,291

- $\cdot$  On Dec. 15, 2019, the Jaguars tallied a 20-16 win at Oakland. The victory marked the first win for Jacksonville in the Pacific Time Zone in 10 tries and the final game at the Oakland Coliseum before the Raiders' move to Las Vegas.
- On Dec. 23, 2007, the Jaguars defeated the Raiders, 49-11, at TIAA Bank Field, marking the second-most points scored in a single game in regular season franchise history (W, 51-16 vs. Indianapolis on Dec. 13, 2015). Jacksonville's 38-point margin of victory was the third-largest advantage in team history.



#### LOS ANGELES CHARGERS

Head Coach: Anthony Lynn (since 2017 · 26-22, .542) Stadium: SoFi Stadium (since 2020 · 70,240)

Regular Season Series: 3-8 (.273) Postseason Series: 0-0 (.000)

Home Record: 3-4 (.429) Road Record: 0-4 (.000)

Date Dec. 8, 2019 Nov. 12, 2017 Sept. 18, 2016 Nov. 29, 2015 Sept. 28, 2014 Oct. 20, 2013 Dec. 5, 2011 Sept. 19, 2010 Nov. 18, 2007 Oct. 10, 2004 Oct. 5, 2003	Location Jacksonville Jacksonville San Diego Jacksonville San Diego Jacksonville Jacksonville San Diego Jacksonville San Diego Jacksonville San Diego Jacksonville San Diego Jacksonville	Result L, 45-10 W, 20-17 (OT) L, 38-14 L, 31-25 L, 33-14 L, 24-6 L, 38-14 L, 38-13 W, 24-17 L, 34-21	Attendance 57,866 60,835 52,165 59,477 56,553 59,550 62,743 62,691 66,732 52,101 48,954
Oct. 5, 2003	Jacksonville	W, 27-21	48,954

- · The Jaguars will make their first-ever trip to the City of Los Angeles when Jacksonville travels to face the Chargers in 2020. Jacksonville captured its first victory in the Pacific Time Zone in 10 tries when it defeated the Raiders, 20-16, in 2019.
- This year's matchup marks just the Jaguars' second time in franchise history facing the Chargers without former QB **Philip Rivers** on Los Angeles' roster.

#### **LOS ANGELES RAMS**

Head Coach: Sean McVay (since 2017 · 33-15, .688) Stadium: SoFi Stadium (since 2020 · 70,240)



Home Record: 1-1 (.500) Regular Season Series: 1-4 (.200) Postseason Series: 0-0 (.000) Road Record: 0-3 (.000)

Date	Location	Result	Attendance
Oct. 15, 2017	Jacksonville	L, 27-17	56,232
Oct. 6, 2013	St. Louis	L, 34-20	54,266
Oct. 18, 2009	Jacksonville	W, 23-20 (OT)	42,088
Oct. 30, 2005	St. Louis	L, 24-21	65,251
Oct. 20, 1996	St. Louis	L, 17-14	60,066

#### **MIAMI DOLPHINS**

**Head Coach:** Brian Flores (since 2019 · 5-11, .313) **Stadium:** Hard Rock Stadium (since 1987 · 65,798)




Date Dec. 23, 2018	<u>Location</u> Miami	Result W, 17-7	Attendance 65,798
Sept. 20, 2015	Jacksonville	W, 23-20	65,443
Oct. 26, 2014	Jacksonville	L, 27-13	65,633
Dec. 16, 2012	Miami	L, 24-3	53,667
Dec. 13, 2009	Jacksonville	L, 14-10	60,457
Dec. 3, 2006	Miami	W, 24-10	77,500
Oct. 12, 2003	Jacksonville	L, 24-10	66,437
Jan. 15, 2000	Jacksonville	W, 62-7 (Div.)	75,173
Oct. 12, 1998	Jacksonville	W, 28-21	74,051

- · Jacksonville earned its 100th regular season victory in franchise history on Dec. 3, 2006 at Miami, 24-10, marking the club's only win at Sun Life Stadium.
- · On Jan. 15, 2000, Jacksonville defeated the Dolphins, 62-7, in the Divisional round. The Jaguars' 62 points are the most scored in a postseason game in the Super Bowl era (since the 1966 season). The only team to score more points in an NFL playoff game are the Chicago Bears, who defeated the Washington, 73-0, on Dec. 8, 1940 in the NFL Championship game.

#### **MINNESOTA VIKINGS**

Head Coach: Mike Zimmer (since 2014 · 57-38-1, .599) Stadium: U.S. Bank Stadium (since 2016 · 66,655)



Regular Season Series: 1-5 (.167) Postseason Series: 0-0 (.000)

Home Record: 0-2 (.000) Road Record: 1-3 (.250)

Date	Location	Result	Attendance
Dec. 11, 2016	Jacksonville	L, 25-16	62,701
Sept. 9, 2012	Minnesota	L, 26-23 (OT)	56,607
Nov. 23, 2008	Jacksonville	L, 30-12	65,064
Nov. 28, 2004	Minnesota	L, 27-16	64,004

Dec. 23, 2001 Minnesota W. 33-3 Dec. 20, 1998 Minnesota L. 50-10

Jacksonville will make its first regular-season trip to U.S. Bank Stadium since the facility opened in 2016. The Jaguars last defeated the Vikings on Dec. 23, 2011.

#### **NEW ENGLAND PATRIOTS**

Head Coach: Bill Belichick (since 2000 · 237-83, .741) Stadium: Gillette Stadium (since 2002 · 68,878)



Date Sept. 16, 2018 Jan. 21, 2018 Sept. 27, 2015 Dec. 23, 2012 Dec. 27, 2009 Jan. 12, 2008 Dec. 24, 2006 Jan. 7, 2006 Dec. 14, 2003 Jan. 3, 1999 Dec. 7, 1997 Jan. 12, 1997	Location Jacksonville New England (AFC) New England Jacksonville New England (Div.) Jacksonville New England (WC) New England Jacksonville (WC) Jacksonville (WC) Jacksonville (NC) New England Jacksonville (NC) New England (AFC)	Result W, 31-20 L, 24-20 L, 51-17 L, 23-16 L, 35-7 L, 31-20 L, 24-21 L, 28-3 L, 27-13 W, 25-10 L, 26-20 L, 20-6	Attendance 68,527 65,878 66,829 70,251 68,756 68,756 67,164 68,756 68,436 71,139 73,446 60,190
	New England (AFC) New England		

- · The Jaguars defeated the Patriots in the regular season for the first time in franchise history in a 31-20 victory on Sept. 16, 2018 at TIAA Bank Field.
- · New England (five times) is one of only four teams that the Jaguars have faced multiple times in the postseason (Buffalo, Denver, Pittsburgh - twice). Jacksonville, which owns a 1-4 playoff record against the Patriots, earned its only postseason victory against New England in the Wild Card game on Jan. 3, 1999 (W, 25-10).
- The first overtime game in franchise history was on Sept. 22, 1996 when New England defeated Jacksonville, 28-25, at Foxboro Stadium.

### **NEW ORLEANS SAINTS**

Head Coach: Sean Payton (since 2006 · 131-77, .630) Stadium: Mercedes-Benz Superdome (since 1975 · 73,00)



Date	Location	Result	Attendance
Oct. 13, 2019	Jacksonville	L, 13-6	64,341
Dec. 27, 2015	New Orleans	L, 38-27	73,064
Oct. 2, 2011	Jacksonville	L, 23-10	62,471
Nov. 4, 2007	New Orleans	L, 41-24	70,009
Dec. 21, 2003	Jacksonville	W, 20-19	49,207
Nov. 21, 1999	Jacksonville	W, 41-23	69,772
Oct. 6, 1996	New Orleans	L, 17-13	34,231

· In the Jaguars' 41-23 victory against New Orleans on Nov. 21, 1999, QB Mark Brunell threw for 351 yards on just 30 attempts and is the only quarterback in franchise history to throw for at least 350 yards on 30 attempts or fewer.

#### **NEW YORK GIANTS**

Head Coach: Joe Judge (since 2020) Stadium: MetLife Stadium (since 2010 · 82,500)

Regular Season Series: 4-3 (.571) Home Record: 3-0 (1.000) Postseason Series: 0-0 (.000) Road Record: 1-3 (.250)

Date	Location N.Y. Giants Jacksonville N.Y. Giants Jacksonville N.Y. Giants N.Y. Giants	Result	Attendance
Sept. 9, 2018		W, 20-15	77,992
Nov. 30, 2014		W, 25-24	64,687
Nov. 28, 2010		L, 24-20	78,533
Nov. 20, 2006		W, 26-10	67,164
Nov. 3, 2002		L, 24-17	78,337
Dec. 23, 2000		L, 28-25	77,924
Sept. 7, 1997	Jacksonville	W, 40-13	70,581





#### **NEW YORK JETS**

**Head Coach:** Adam Gase (since 2019 · 7-9, .438) **Stadium:** MetLife Stadium (since 2010 · 82,500)



Regular Season Series: 8-6 (	.571)
Postseason Series: 0-1 (.000)	)

Date Oct. 27, 2019	<u>Location</u> Jacksonville	<u>Result</u> W. 29-15	Attendance 57,833
Sept. 30, 2018	Jacksonville	W, 31-12	65,353
Oct. 1, 2017	N.Y. Jets	L, 23-20 (OT)	77,562
Nov. 8, 2015	N.Y. Jets	L, 28-23	78,160
Dec. 9, 2012	Jacksonville	L, 17-10	67,027
Sept. 18, 2011	N.Y. Jets	L, 32-2	78,834
Nov. 15, 2009	N.Y. Jets	W, 24-22	76,313
Oct. 8, 2006	Jacksonville	W, 41-0	66,604
Sept. 25, 2005	N.Y. Jets	W, 26-20 (OT)	77,422
Nov. 23, 2003	N.Y. Jets	L, 13-10	77,614
Sept. 29, 2002	Jacksonville	W, 28-3	55,670
Oct. 11, 1999	N.Y. Jets	W, 16-6	78,216
Jan. 10, 1999	N.Y. Jets (Div.)	L, 34-24	78,817
Oct. 13, 1996	Jacksonville	W. 21-17	65,699

Home Record: 5-1 (.833) Road Record: 3-5 (.375)

- $\cdot$  The Jaguars defeated the Jets, 29-15, in 2019, improving to 5-1 at home against the Jets.
- From Oct. 13, 1996-Nov. 15, 2009, the Jaguars went 6-1 (.857) against the Jets, posting two three-game winning streaks.
- Jacksonville's 41-0 shutout victory against the Jets on Oct. 8, 2006 is one of six shutouts in franchise history, while the 41-point differential marks the second largest point differential in a victory in team history, trailing only a 48-0 victory versus Cleveland in 2000.

#### **PHILADELPHIA EAGLES**

Sept. 17, 1995

**Head Coach:** Doug Pederson (since 2016 · 38-26, .594) **Stadium:** Lincoln Financial Field (since 2003 · 69,696)

N.Y. Jets



49,970

Regular Season Series: 3-3 (.500)	Home Record: 2-2 (.50
Postsasson Sarias: N-0 ( 000)	Poad Pecard: 1-1 (500

Location	Result	Attendance
London	L, 24-18	85,870
Philadelphia	L, 34-17	69,596
Jacksonville	L, 28-3	63,256
Philadelphia	W, 13-6	69,249
Jacksonville	W, 28-25	65,005
Jacksonville	W, 38-21	69,150
	London Philadelphia Jacksonville <b>Philadelphia</b> <b>Jacksonville</b>	London L, 24-18 Philadelphia L, 34-17 Jacksonville L, 28-3 Philadelphia W, 13-6 Jacksonville W, 28-25

#### **PITTSBURGH STEELERS**

Head Coach: Mike Tomlin (since 2007 · 133-74-1, .642)

Stadium: Heinz Field (since 2001 · 68,400)

 Regular Season Series: 12-12 (.500)
 Home Record: 7-7 (.500)

 Postseason Series: 2-0 (1.000)
 Road Record: 5-6 (.455)



		•	
<u>Date</u>	<b>Location</b>	Result	Attendance
Nov. 18, 2018	Jacksonville	L, 20-16	67,684
Jan. 14, 2018	Pittsburgh (Div.)	W, 45-42	64,524
Oct. 8, 2017	Pittsburgh	W, 30-9	66,237
Oct. 5, 2014	Jacksonville	L, 17-9	66,198
Oct. 16, 2011	Pittsburgh	L, 17-13	62,934
Oct. 5, 2008	Jacksonville	L, 26-21	65,908
Jan. 5, 2008	Pittsburgh (WC)	W, 31-29	63,629
Dec. 16, 2007	Pittsburgh	W, 29-22	58,793
Sept. 18, 2006	Jacksonville	W, 9-0	67,164
Oct. 16, 2005	Pittsburgh	W, 23-17 (OT)	63,891
Dec. 5, 2004	Jacksonville	L, 17-16	76,877
Dec. 1, 2002	Jacksonville	L, 25-23	55,260
Nov. 18, 2001	Pittsburgh	L, 20-7	62,644
Sept. 9, 2001	Jacksonville	W, 21-3	63,785
Nov. 19, 2000	Pittsburgh	W, 34-24	50,925
Oct. 1, 2000	Jacksonville	L, 24-13	64,351
Dec. 2, 1999	Jacksonville	W, 20-6	68,806
Oct. 3, 1999	Pittsburgh	W, 17-3	57,308
Dec. 28, 1998	Jacksonville	W, 21-3	74,143
Nov. 22, 1998	Pittsburgh	L, 30-15	59,124
Oct. 26, 1997	Pittsburgh	L, 23-17 (OT)	57,011
Sept. 22, 1997	Pittsburgh	W, 30-21	73,016
Nov. 17, 1996	Pittsburgh	L, 28-3	58,879
Sept. 1, 1996	Jacksonville	W, 24-9	70,210
Oct. 29, 1995	Pittsburgh	L, 24-7	54,516
Oct. 8, 1995	Jacksonville	W, 20-16	72,042

- $\cdot$  Jacksonville defeated Pittsburgh twice in 2017 at Heinz Field (Oct. 8, 30-9; Jan. 14, 45-42), marking just the second time the Steelers have lost twice at home in the same season to the same opponent (also Jacksonville in 2007).
- $\cdot$  Pittsburgh is one of three NFL teams that Jacksonville has defeated but never lost to in the playoffs, joining Buffalo (1-0) and Miami (1-0).

#### **SAN FRANCISCO 49ERS**

**Head Coach:** Kyle Shanahan (since 2017 · 23-25, .479) **Stadium:** Levi's Stadium (since 2014 · 68,500)

Date	Location	Result	Attendance
Dec. 24, 2017	San Francisco	L, 44-33	70,133
Oct. 27, 2013	London	L, 42-10	83,559
Nov. 29, 2009	San Francisco	Ĺ, 20-3	69,732
Dec. 18, 2005	Jacksonville	W. 10-9	64.764
Sept. 12, 1999	Jacksonville	W, 41-3	68,678

#### **SEATTLE SEAHAWKS**

**Head Coach:** Pete Carroll (since 2010  $\cdot$  100-59-1, .628) **Stadium:** CenturyLink Field (since 2002  $\cdot$  68,740)

Regular Season Series: 3-5 (.375)	Home Record: 3-2 (.600)
Postseason Series: 0-0 (.000)	Road Record: 0-3 (.000)

<u>Date</u> Dec. 10, 2017	<u>Location</u> Jacksonville	<u>Result</u> W. 30-24	Attendance 64.431
Sept. 22, 2013	Seattle	L, 45-17	68,087
Oct. 11, 2009	Seattle	Ĺ, 41-0	67,228
Sept. 11, 2005	Jacksonville	W, 26-14	65,204
Oct. 7, 2001	Seattle	L, 24-15	54,524
Nov. 12, 2000	Jacksonville	L, 28-21	68,063
Dec. 15, 1996	Jacksonville	W, 20-13	66,134
Nov. 12, 1995	Jacksonville	L, 47-30	71,290

#### **TAMPA BAY BUCCANEERS**

**Head Coach:** Bruce Arians (since 2019 • 7-9, .438) **Stadium:** Raymond James Stadium (since 1998 • 65,890)

Regular Season Series: 4-3 (.571)	<b>Home Record:</b> 3-1 (.750)
Postseason Series: 0-0 (.000)	Road Record: 1-2 (.333)

Date	Location	Result	Attendance
Dec. 1, 2019	Jacksonville	L. 28-11	62.633
Oct. 11, 2015	Tampa Bay	L, 38-31	58,490
Dec. 11, 2011	Jacksonville	W. 41-14	62,562
Oct. 28, 2007	Tampa Bay	W, 24-23	65,133
Nov. 30, 2003	Jacksonville	W. 17-10	60.543
Nov. 15, 1998	Jacksonville	W, 29-24	72,974
Nov. 19, 1995	Tampa Bay	L. 17-16	71.629

#### **TENNESSEE TITANS**

**Head Coach:** Mike Vrabel (since 2018 • 18-14, .563) **Stadium:** Nissan Stadium (since 1999 • 69,143)

Regular Season Series: 21-29 (.420)	Home Record: 12-13 (.480)
Postseason Series: 0-1 (.000)	Road Record: 9-16 (.360)

Location Tennessee Jacksonville Tennessee Jacksonville Tennessee Jacksonville Jacksonville Tennessee Tennessee Jacksonville Tennessee Jacksonville Tennessee Jacksonville Tennessee Jacksonville Tennessee Jacksonville	L, 42-20 W, 20-7 L, 30-9 L, 9-6 L, 15-10 L, 37-16 W, 38-17 L, 36-22 L, 42-39 W, 19-13 W, 21-13 L, 16-14 L, 20-16 W, 29-27 L, 38-20 W, 24-19	Attendance 60,926 58,613 60,344 64,015 65,501 61,709 59,621 61,619 57,355 60,121 61,202 69,143 60,559 69,143 63,323
Jacksonville Tennessee Jacksonville	<b>W</b> , <b>24-19</b> L, 23-17 <b>W, 16-14</b>	<b>63,323</b> 69,143 <b>61,619</b>
	Tennessee Jacksonville Tennessee Jacksonville Tennessee Jacksonville Jacksonville Tennessee Tennessee Jacksonville Jacksonville Tennessee Jacksonville Tennessee Jacksonville Tennessee Jacksonville Tennessee	Tennessee         L, 42-20           Jacksonville         W, 20-7           Tennessee         L, 30-9           Jacksonville         L, 9-6           Tennessee         L, 15-10           Jacksonville         W, 38-17           Tennessee         L, 36-22           Tennessee         L, 42-39           Jacksonville         W, 19-13           Jacksonville         W, 21-13           Tennessee         L, 16-14           Jacksonville         L, 20-16           Tennessee         L, 38-20           Jacksonville         W, 24-19           Tennessee         L, 38-20           Jacksonville         L, 23-17






Dec. 5, 2010	Tennessee	W, 17-6	69,143
Oct. 18, 2010	Jacksonville	L, 30-3	63,625
Nov. 1, 2009	Tennessee	L, 30-13	69,143
Oct. 4, 2009	Jacksonville	W, 37-17	49,014
Nov. 16, 2008	Jacksonville	L, 24-14	65,258
Sept. 7, 2008	Tennessee	L, 17-10	69,143
Nov. 11, 2007	Tennessee	W, 28-13	69,143
Sept. 9, 2007	Jacksonville	L, 13-10	65,437
Dec. 17, 2006	Tennessee	L, 24-17	69,143
Nov. 5, 2006	Jacksonville	W, 37-7	66,524
Jan. 1, 2006	Jacksonville	W, 40-13	65,485
Nov. 20, 2005	Tennessee	W, 31-28	69,149
Nov. 21, 2004	Jacksonville	L, 18-15	69,703
Sept. 26, 2004	Tennessee	W, 15-12	68,932
Nov. 16, 2003	Tennessee	L, 10-3	68,809
Oct. 26, 2003	Jacksonville	L, 30-17	55,918
Dec. 22, 2002	Jacksonville	L, 28-10	51,033
Oct. 13, 2002	Tennessee	L, 23-14	68,804
Nov. 4, 2001	Tennessee	L, 28-24	68,798
Sept. 23, 2001	Jacksonville	W, 13-6	65,994
Nov. 26, 2000	<u>J</u> acksonville	W, 16-13	65,454
Oct. 16, 2000	Tennessee	L, 27-13	68,498
Jan. 23, 2000	<u>J</u> acksonville (AFC)	L, 33-14	75,206
Dec. 26, 1999	Tennessee	L, 41-14	66,641
Sept. 26, 1999	Jacksonville	L, 20-19	61,502
Dec. 13, 1998	<u>J</u> acksonville	L, 16-13	65,657
Sept. 27, 1998	Tennessee	W, 27-22	34,656
Nov. 16, 1997	Jacksonville	W, 17-9	70,070
Nov. 2, 1997	Tennessee	W, 30-24	27,208
Dec. 8, 1996	Houston	W, 23-17	20,196
Sept. 8, 1996	Jacksonville	L, 34-27	66,468
Oct. 1, 1995	Houston	W, 17-16	36,346
Sept. 3, 1995	Jacksonville	L, 10-3	72,363
	1.04	0.00	

- $\cdot$  Jacksonville has totaled 21 victories in the all-time series against Tennessee, which are the most wins against any opponent faced in franchise history.
- Jacksonville's first game in franchise history was against the Houston Oilers on Sept. 3, 1995 (L, 10-3). The club's first win came versus Houston on Oct. 1, 1995 (W, 17-16).
- $\cdot$  Jacksonville's 150th win in franchise history came against the Titans on Nov. 19, 2015 (W, 19-13) at TIAA Bank Field.

#### **WASHINGTON FOOTBALL TEAM**

**Head Coach:** Ron Rivera (since 2020) **Stadium:** FedEx Field (since 1997 • 79,000)

Regular Season Series: 1-6 (.143)Home Record: 1-3 (.250)Postseason Series: 0-0 (.000)Road Record: 0-3 (.000)



POSTSEASON MATCHUPS								
Opponent	W-L	<b>W</b> %	PF Avg.	PA Avg.	Home	Away	Last	
Buffalo	2-0	100.0	20.0	15.0	1-0	1-0	2017	
Denver	1-1	.500	23.5	34.5	0-0	1-1	1997	
Miami	1-0	100.0	62.0	7.0	1-0	0-0	1999	
New England	1-4	.200	14.8	22.6	1-0	0-4	2017	
N.Y. Jets	0-1	.000	24.0	34.0	0-0	0-1	1998	
Pittsburgh	2-0	100.0	38.0	35.5	0-0	2-0	2017	
Tennessee	0-1	.000	14.0	33.0	0-1	0-1	1999	
	7-7	.500	24.1	25.5	3-1	4-6		

AFC OPPONENTS							
			FC NORTH				
Opponent Cleveland Cincinnati Baltimore Pittsburgh	W-L 12-5 13-9 12-9 12-12 <b>49-35</b>	<u>W%</u> .706 .591 .571 .500	PF Avg. 22.5 22.5 22.6 18.3 21.3	PA Avg. 14.9 18.0 19.1 16.8 17.3	Home 5-3 8-3 7-3 7-6 27-15	Away 7-2 5-6 5-6 5-6 22-20	<u>Last</u> 2017 2019 2017 2018
		A	AFC EAST				
Opponent N.Y. Jets Miami Buffalo New England	W-L 8-6 4-4 6-9 1-7 <b>19-26</b>	<u>W%</u> .571 .500 .400 .125	PF Avg. 20.9 16.0 21.3 18.8 19.8	PA Avg. 16.8 18.4 22.5 29.3 21.2	Home 5-1 2-3 3-4 1-3	Away 3-5 2-1 3-5 0-4 8-15	<u>Last</u> 2019 2018 2018 2018
		A	FC SOUTH	ł			
Opponent Tennessee Indianapolis Houston	W-L 21-29 14-24 13-23 48-76	.420 .368 .361	PF Avg. 18.9 20.5 19.3	PA Avg. 20.9 23.4 21.8 21.9	Home 12-13 9-10 8-10 <b>29-33</b>	Away 9-16 5-14 5-13 <b>19-43</b>	<u>Last</u> 2019 2019 2019
		A	FC WEST				
Opponent Kansas City Denver Las Vegas Raiders L.A. Chargers	W-L 6-7 6-5 5-4 3-8 20-24	.462 .545 .556 .273	PF Avg. 20.2 19.5 21.2 17.1 19.5	PA Avg. 23.8 22.3 18.7 30.5 24.1	Home 4-3 3-2 2-1 3-4 12-10	2-4 3-3 3-3 0-4 <b>8-14</b>	2019 2019 2019 2019 2019

		NFC	<u>oppone</u>	NTS			
		N	FC NORTH	l			
Opponent Detroit Green Bay Chicago Minnesota	W-L 3-3 2-4 3-4 1-5 <b>9-16</b>	<u>W%</u> .500 .333 .429 .167	PF Avg. 21.8 20.2 16.6 18.3 19.1	PA Avg. 25.7 24.0 24.1 26.8 25.1	Home 2-1 1-3 1-2 0-2 4-8	Away 1-2 1-1 2-2 1-3 <b>5-8</b>	<u>Last</u> 2016 2016 2016 2016
		1	NFC EAST				
Opponent Philadelphia N.Y. Giants Dallas Washington	W-L 3-3 4-3 3-4 1-6 11-16	<u>W%</u> .500 .571 .429 .143	PF Avg. 19.5 24.7 21.0 17.7 <b>20.8</b>	PA Avg. 23.0 19.7 23.8 25.6 23.1	Home 2-2 3-0 1-2 1-2 <b>7-6</b>	Away 1-1 1-3 2-3 0-3 4-10	Last 2018 2018 2018 2018 2018
		N	FC SOUTH	ł			
Opponent Tampa Bay Atlanta Carolina New Orleans	W-L 4-3 3-4 3-4 2-5 12-16	.571 .429 .429 .286	PF Avg. 24.1 17.0 21.7 20.1 <b>20.8</b>	PA Avg. 22.0 20.0 19.2 24.9 21.5	Home 3-1 2-1 2-1 2-2 <b>9-5</b>	Away 1-2 1-3 1-3 0-3 <b>3-11</b>	2019 2019 2019 2019 2019
		N	IFC WEST				
Opponent Arizona San Francisco Seattle L.A. Rams	W-L 2-3 2-3 3-5 1-4 8-15	.400 .400 .375 .200	PF Avg. 24.6 19.4 19.9 19.0 20.6	PA Avg. 22.4 23.6 29.5 24.4 25.6	Home 1-2 2-1 3-2 1-1 <b>7-6</b>	Away 1-1 0-2 0-3 0-3 1-9	Last 2017 2017 2017 2017





HEAD C	COACH:	TOM	COUGH	LIN
--------	--------	-----	-------	-----

DATE Sept. 3 Sep. 10 Sep. 17 Sep. 24 Oct. 1 Oct. 8 Oct. 15 Oct. 22 Nov. 12 Nov. 19 Nov. 26 Dec. 3 Dec. 10 Dec. 17 Dec. 24	at at at at at at at at at	OPPO Housi N.Y. J Greer Housi Pittsk Chica Cleve Pittsk Seatt Tamp Cincir Denve Indian Detro Cleve	ton nnati lets n Bay ton burgh le la Ba nnati er napo it	h h n y	L, L, W, W, L,	SULT 3-10 17-24 10-27 14-24 17-16 20-16 27-30 23-15 7-24 30-47 16-17 13-17 23-31 31-41 0-44 24-21	2 6 3 7 7 6 6 5 7 8	ATT.  2,363  8,318  4,9,970  6,744  6,346  2,042  2,020  4,405  4,405  1,290  1,629  8,249  1,629  8,249  1,6099  1,6099  1,6007
TOTAL FIRST DOWNS Rushing Passing Penalty 3rd Down: Made/Att. 3rd Down Pct. 4th Down Pct. 4th Down Pct. 4th Down Pct. 70TAL NET YARDS Average Per Game Total Plays Average Per Game Total Rushes NET YARDS PASSING Average Per Game Sacked/Yards Lost Gross Yards Att./Comp. Completion Pct. Had Intercepted PUNTS/AVERAGE NET PUNTING AVG. PENALTIES/YARDS FUMBLES/BALL LOST TOUCHDOWNS Rushing Passing			744 33 66 4 4 4 22 4 4 4 4 22 5 5 7 3 3 4 9 9 5 5 8 2 2 3 3 2 1 2 2 3 3 4 9 5 6 6 6 6 6 6 6 6 6 6 6 6 6 6 6 6 6 6	EUARS 283 100 129 /205 16.1 10.0 8:37 495 80.9 4.7 705 06.6 4.7 74.4 15/275 15.6 15 16.8 1790 18.8 18.8 19.8	100 11 1 1 3 3 5 5 5 5 5 5 5 6 1 1 1 3 5 5 5 5 6 1 1 1 1 1 1 1 1 1 1 1 1 1 1 1	DPP. 320 320 1121 177 22 7/222 48.2 66.2.5 61:23 63.515 63.44.7 63.03 65.4 63.55 64.7 7/72 619.5 7/72 13 62.958 7/30 42.0 36.1 2/958 2/11 46 17 28 1		
BY PERIO Jaguars Opponents		1 64 75	<u>2</u> 67 138		3 28 91	4 116 100	<u>OT</u> 0 0	PTS 275 404
SCORING Hollis Jackson Smith Brunell Givins Stewart Tillman Dunbar Mitchell Christophel Howard Jordan Vashingto Jaguars Opponents	0 5 4 3 3 2 2 2 rson 1 1 1 on 1	0 0 4 0 2 0 2 0 1 0 0 0 0	PA 0 5 3 0 3 1 3 0 2 0 1 1 0 19 28	RT 0 0 2 0 0 0 0 0 0 0 1 3 1	PAT 27/2 27/2 27/2 45/4	8 20 <i>/</i>	0 0 0 0 0 0 0 0 0	87 32 30 30 18 18 18 12 12 16 6 6 16 17 18 19 10 11 12 11 12 16 16 16 16 17 18 18 19 10 10 10 10 10 10 10 10 10 10

## RECORD: 4-12 (.250)

REU	JORD:	4-12	(.250)		
RUSHING Stewart Brunell Dunbar Maston Jordan Beuerlein Cobb Johnson Christopherson Howard Jaguars Opponents	NO 137 67 110 41 21 5 9 3 16 1 410 504	YDS 525 480 361 186 62 32 18 17 16 8 1,705 2,003	AVG 3.8 7.2 3.3 4.5 3.0 6.4 2.0 5.7 1.0 8.0 4.2 4.0	LG 22 27t 26 21 10 13 5 7 10 8 27t 86t	TD 2 4 2 0 0 0 0 0 1 0 <b>9</b>
RECEIVING Jackson Mitchell Tillman Givins Howard J. Smith Stewart Maston Griffith Marsh Jordan Keith Dunbar Laro Christopherson Jaguars Opponents	NO 53 41 30 29 26 22 21 18 16 7 5 3 2 1 1 275 304	YDS 589 527 368 280 276 288 190 131 243 127 89 20 11 6 -1 3,144 3,584	AVG 11.1 12.9 12.3 9.7 10.6 13.1 9.0 7.3 15.2 18.1 17.8 6.7 5.5 6.0 -1.0 11.4 11.8	LG 45 35 28 18 24 33 38 19 34 71t 9 8 6 -1 71t 68t	TD 5 2 3 3 1 3 1 0 0 0 1 0 0 0 1 9 28
INTERCEPTIONS Colon Williams Goganious Washington Carrington Smeenge Grow Clark Dumas Jaguars Opponents	NO 3 2 2 1 1 1 1 1 1 1 1 1 1 1 1 1 1 1 1 1	YDS 46 19 11 48 17 12 2 0 0 155 178	AVG 15.3 9.5 5.5 48.0 17.0 12.0 2.0 0.0 0.0 11.9 11.9	LG 41 16 6 48t 17 12 2 0 0 48t 45	TD 0 0 0 1 0 0 0 0 0
PUNTING NO Barker 82 Jaguars 82 Opponents 61	<u>YDS</u> 3,591 <b>3,591</b> <b>2,564</b>	43.8 <b>43.8</b>	NET TB 38.6 5 38.6 5 36.1 6	IN LG 19 63 19 63 30 58	<u>B</u> 0 0 1
PUNT RET. Howard Givins Tillman Jackson Jaguars Opponents	24 2 2 1 <b>29</b>	8 24 0 - 0 6 0 - 8 24	AVG 10.3 7 -3.5 6 3.0 2 -2.0 43 8.4 7.2	LG 40 -1 9 -2 40 25	TD 0 0 0 0 0 0
KICKOFF RET. J. Smith Jackson Marsh Howard Dunbar Jordan Griffith Maston Jaguars Opponents	NO 24 19 15 10 2 2 1 1 74 54	YDS 540 404 323 178 32 41 9 5 1,532 1,278	AVG 22.5 21.3 21.5 17.8 16.0 20.5 9.0 5.0 20.7 23.7	LG 89t 47 39 24 21 21 9 5 <b>94t</b> <b>95t</b>	TD 1 0 0 0 0 0 0 0 1 1

2-POINT CONVERSIONS: W. Jackson Jaguars 1-3; Opponents 0-1

## STANDINGS: 5th, AFC CENTRAL

FGs	1-19	20-29	30-39	40-49	50+
Hollis	0/0	7/9	7/8	4/7	2/3
Jaguars	0/0	7/9	7/8	4/7	2/3
Opponents	2/2	10/10	9/9	5/8	1/2

Hollis: (36N, 26G), (29G), (34G), (), (22G), (53G, 32G), (47N, 49G, 40G, 54N), (31G), (), (26G, 50G, 29G), (22G), (41N, 47B, 36G, 39G), (47G), (27B, 37G), (27N), (42G, 21G, 34G)

**Opponents:** (196), (42G, 48N), (21G, 48G), (47N, 49G), (29G, 53G, 32G, 52N), (41G, 19G, 22G), (25G, 21G, 20G), (36G, 29G, 21G), (36G), (25G), (33G), (31G), (38G), (22G, 44G), (38G, 39G, 33G), (40N)

**SACKS:** Smeenge 4.0, Davey 3.0, Lageman 3.0, Logan 3.0, Mayfield 1.5, Pritchett 1.5, Frase 1.0 **Jaguars 17; Opponents 57** 

**TACKLES (Solo-Assists-Total):** Schwartz (88-73-161), Goganious (59-73-132), Pritchett (50-51-101), Colon (58-22-80), J. Williams (49-30-79), Davey (39-36-75), Smeenge (40-33-73), V. Clark (59-10-69), Washington (57-8-65), Lageman (35-20-55), Dumas (36-18-54), M. Williams (26-23-49), T. Davis (30-11-41), Thomas (32-7-39), Mayfield (18-16-34), McManus (15-16-31), Frase (16-13-29), Carrington (14-4-18), Logan (10-6-16), Grow (4-5-9), Stephens (3-6-9), Carter (3-5-8), Sheppard (6-1-7), Hall (5-1-6), Green (4-2-6), R. Clark (1-4-5), Miller (0-2-2), Thompson (0-2-2)

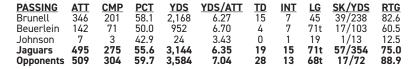
#### **USUAL STARTING LINEUP**

#### OFFENSE

QB	Mark Brunell (10) Steve Beuerlein (6)
RB	James Stewart (8) Vaughn Dunbar (6)
FB	Le'Shai Maston (10)
WR	Ernest Givins (9) Jimmy Smith (4)
WR	Willie Jackson (10)
LT	Desmond Howard (6)
LG	Tony Boselli (12) Shawn Bouwens (9)
	Jeff Novak (7)
С	Dave Widell (16)
RG	Tom Myslinski (9)
	Ben Coleman (5)
RT	Brian DeMarco (16)
TE	Rich Griffith (15)

# Pete Mitchell (5) **DEFENSE**

	DEFENSE
LE	Joel Smeenge (11)
LT	Kelvin Pritchett (16)
RT	Don Davey (12)
RE	Jeff Lageman (11)
	Paul Frase (5)
SLB	Keith Goganious (10)
	James Williams (6)
MLB	Bryan Schwartz (9)
	Keith Goganious (5)
WLB	Mark Williams (10)
	Joel Smeenge (4)
LCB	Vinnie Clark (16)
RCB	Mickey Washington (16)
LS	Harry Colon (11)
	Travis Davis (5)
RS	Mike Dumas (8)
	Harry Colon (5)
	-







HEAD	CUVI	PU.	TOM	COLLC	LII IN
TE/AU	LUAI	ип:	I LI IVI		ITLIN

DATE		OPPONENT	RESULT	ATT.
Sept. 1		Pittsburgh	W, 24-9	70,210
Sept. 8		Houston	L, 27-34	66,468
Sept. 15	at	Oakland	L, 3-17	46,291
Sept. 22	at	New England	L, 25-28 (OT)	59,446
Sept. 29		Carolina	W, 24-14	71,537
Oct. 6	at	New Orleans	L, 13-17	34,231
Oct. 13		N.Y. Jets	W, 21-17	65,699
Oct. 20	at	St. Louis	L, 14-17	60,066
Oct. 27	at	Cincinnati	L, 21-28	45,890
Nov. 10		Baltimore	W, 30-27	64,628
Nov. 17	at	Pittsburgh	L, 3-28	58,879
Nov. 24	at	Baltimore	W, 28-25 (OT)	57,384
Dec. 1		Cincinnati	W, 30-27	57,408
Dec. 8	at	Houston	W, 23-17	20,196
Dec. 15		Seattle	W, 20-13	66,134
Dec. 22		Atlanta	W, 19-17	71,449
Dec. 28	at	Buffalo	W, 30-27	70,213
Jan. 4	at	Denver	W, 30-27	75,678
Jan. 12	at	New England	L, 6-20	60,190
			<b>JAGUARS</b>	OPP.
<b>TOTAL FI</b>	RST	DOWNS	325	316
Rushing	g		90	110
Passing	1		208	181
Penalty	,		27	25
3rd Dov	vn: N	1ade/Att.	87/208	93/211

	<u>JAGUARS</u>	<u> UPP.</u>
TOTAL FIRST DOWNS	325	316
Rushing	90	110
Passing	208	181
Penalty	27	25
3rd Down: Made/Att.	87/208	93/211
3rd Down Pct.	41.8	44.1
4th Down: Made/Att.	5/8	3/8
4th Down Pct.	62.5	37.5
POSSESSION AVG.	31:18	28:42
TOTAL NET YARDS	5,760	5,095
Average Per Game	360.0	318.4
Total Plays	1.038	993
Average Per Play	5.5	5.1
NET YARDS RUSHING	1,650	1781
Average Per Game	103.1	111.3
Total Řushes	431	447
NET YARDS PASSING	4,110	3,314
Average Per Game	256.9	207.1
Sacked/Yards Lost	50/257	37/237
Gross Yards	4,367	3,551
Att./Comp.	557/353	509/291
Completion Pct.	63.4	57.2
Had Intercepted	20	13
PUNTS/AVERAGE	69/43.7	71/42.0
NET PUNTING AVG.	69/35.6	71/34.5
PENALTIES/YARDS	127/1006	97/800
FUMBLES/BALL LOST	29/10	26/14
TOUCHDOWNS	33	37
Rushing	13	9
Passing	19	24
Returns	1	4
BY PERIODS 1 2	3 4	OT PTS

Retuilis								4
BY PERIODS Jaguars Opponents		<u>1</u> 58 70	<u>2</u> 80 11	)	<u>3</u> 80 65	<u>4</u> 94 80	<u>0T</u> 3 3	PTS 325 335
SCORING Hollis Stewart Smith Brunell McCardell Jackson Means Rison Mitchell Washington Jaguars Opponents	TD 0 10 7 3 3 3 2 1 1 33 37	RU 0 8 0 3 0 0 2 0 0 0 13 9	PA 0 2 7 0 3 3 1 2 1 0 19 24	RT 0 0 0 0 0 0 0 1 1 4	PAT 27/27 27/27 27/27 33/35		0 0 0 0 0 0 0	TP 117 60 42 22 22 20 18 12 6 6 325 335

## RECORD: 9-7 (.563)

				•					
RUSHING Stewart Means Brunell Maston Jackson Jaguars Opponents		NO 190 152 80 8 1 431 447	YD 723 500 396 22 2 1,65 1,78	3 7 6 5 <b>0</b>	A\ 3. 3. 5. 2. 2. 4.	8 3 0 8 0	2 34 35 33 7 2 35 76		TD 8 2 3 0 0 13 9
RECEIVING McCardell Smith Mitchell Rison Jackson Stewart Brown Means Maston Griffith Hallock Jaguars Opponents		NO 85 83 52 34 33 30 17 7 6 5 1 353 291	YD 1,12 1,24 579 456 486 17' 14 45 54 53 5 4,36 3,58	29 44 5 8 6 7 1	5.	3.3 .0 .1 .5 .7 9 3 4 0	52 62 30 61: 58 21: 16 11: 17 18 5 <b>62</b> <b>63</b>	t	TD 3 7 1 2 3 2 0 1 0 0 0 1 9 24
INTERCEPTI Hudson Hardy Thomas Davis Brackens Hall Clark Washington Beasley Jaguars Opponents	<u>ONS</u>	NO 2 2 2 2 2 1 1 1 1 1 1 1 1 1 1 1 1 1 2 0	YD 25 19 7 0 27 20 15 1 0 114 37	4	A\ 12 9. 3. 0. 27 20 15 1. 0. <b>8.</b>	5.5 5.5 5.0 1.0 1.0 0.0 0.0	21 13 8 0 27 20 15 1 0 <b>27</b> <b>92</b>	,	TD 0 0 0 0 0 0 0 0 0 0 0 0 0
PUNTING Barker Jaguars Opponents	NO 69 <b>69</b> 71	<u>YDS</u> 3,016 <b>3,016</b> <b>2,979</b>		7 3 <b>7 3</b>	5.6 <b>5.6</b> <b>4.5</b>	TB 8 8 9	<u>IN</u> 16 <b>16</b> <b>19</b>	<u>LG</u> 62 <b>62</b> <b>70</b>	<b>B</b> 0 <b>0</b> <b>0</b>
PUNT RET. Hudson McCardell Thomas Jaguars Opponents		NO 32 1 1 34 44	FC 12 1 0 13 7	YDS 348 2 1 351 400	3 I	AVG 10.9 2.0 1.0 <b>10.3</b> <b>9.1</b>	6	<u>.G</u> 50 2 1 <b>50</b>	TD 0 0 0 0 0
KICKOFF RE Jordan Brooks Bullard Jackson Bell Griffith Maston Jaguars Opponents	<u>T.</u>	NO 26 17 7 6 2 2 67 71	YD 555 41: 15' 14' 11' 24 49 1,46	3 2 7 9 9	AV 21 24 22 21 19 12 24 <b>21</b> <b>23</b>	.3 .4 .3 .8 .0 .5	LG 73 36 36 27 28 16 29 73 62		TD 0 0 0 0 0 0 0 0

**2-POINT CONVERSIONS:** Brunell 2, McCardell 2, Jackson Jaguars **5-6, Opponents 1-2** 

## STANDINGS: 5th, AFC CENTRAL

F	<u>Gs</u>	<u>1-19</u>	20-29	<u>30-39</u>	40-49	50+
Н	lollis	2/2	9/9	12/14	5/8	2/3
J	aguars	2/2	9/9	12/14	5/8	2/3
0	pponents	0/0	16/16	5/7	5/10	0/1

Hollis: (526), (386, 376, 31N), (336), (42N, 276), (536), (48N, 366, 196), (356,406), (), (), (236, 336, 246), (406), (296, 41N, 346), (256, 466, 406, 396, 396, 206), (51N, 346, 386, 316), (366, 196, 396), (236, 266, 226, 426)

**Opponents:** (486, 29G, 23G), (32G, 29G), (32G), (23G, 30G, 29G, 44N, 41G, 40G), (45N), (27G), (20G, 36N), (25G), (), (21G, 21G), (51N), (21G, 29G, 41G, 33G, 49N), (42B, 22G, 34G), (44N, 27G), (27G, 24G), (46G, 30N)

**SACKS:** Simmons 7.5, Brackens 7.0, Hardy 5.5, Smeenge 5.0, Lageman 4.5, Pritchett 2.0, Beasley 1.0, Jurkovic 1.0, Robinson 1.0, Davey 0.5, T. Davis 0.5, Hudson 0.5

Jaguars 37, Opponents 50

**TACKLES (Solo-Assists-Total):** Robinson (67-98-165), Hardy (65-65-130), McManus (57-62-119), Washington (65-9-74), Jurkovic (39-33-72), Simmons (25-41-66), Brackens (43-22-65), T. Davis (40-25-65), Hudson (50-14-64), Lageman (46-16-64), Hall (42-18-60), Davey (26-34-60), Smeenge (20-23-43), Schwartz (20-22-42), Pritchett (17-22-39), Thomas (33-3-36), Massey (30-4-34), Beasley (25-6-31), Clark (15-1-16), Boyer (3-4-7), Frase (1-6-7), Logan (4-0-4), Brooks (4-0-4), Bell (2-1-3), A. Davis (0-2-2)

#### **USUAL STARTING LINEUP**

#### OFFENSE

QB RB	Mark Brunell (16) James Stewart (11)
	Natrone Means (4)
FB	Le'Shai Maston (8)
WR	Keenan McCardell (15)
WR	Andre Rison (9)
	Jimmy Smith (7)
TE	Derek Brown (14)
	Pete Mitchell (7)
LT	Tony Boselli (16)
LG	Ben Coleman (16)
С	Dave Widell (14)
RG	Brian DeMarco (9)
	Rich Tylski (7)
RT	Leon Searcy (16)

#### **DEFENSE**

LE	Joel Smeenge (10)
	Jeff Lageman (6)
LT	Don Davey (11)
RT	John Jurkovic (14)
RE	Clyde Simmons (13)
SLB	Kevin Hardy (15)
MLB	Tom McManus (11)
WLB	Eddie Robinson (15)
LCB	Aaron Beasley (5)
	Dave Thomas (5)
	Vinnie Clark (4)
<b>RCB</b>	Mickey Washington (16)
LS	Dana Hall (9)
	Travis Davis (7)
RS	Chris Hudson (16)

**PASSING PCT YDS** YDS/ATT 557 **557** Brunell 353 63.4 4,367 7.84 **7.84** 19 20 **20** 62 **62** 50/257 **50/257** 84.0 19 353 63.4 4.367 84.0 **Jaguars** Opponents 509 37/237





HEAD COACH: TO	M COUGHLIN	RECORD: 11-5 (.688	38) STANDINGS: 2nd, AFC CENTRAL	
DATE OPPONENT Aug. 31 at Baltimore Sept. 7 N.Y. Giants Sept. 22 Pittsburgh Sept. 28 at Washington	RESULT ATT. W, 28-27 61,018 W, 40-13 70,581 W, 30-21 73,016 L, 12-24 74,421	RUSHING         NO         YDS         AVG           Means         244         823         3.4           Stewart         136         555         4.1           Brunell         48         257         5.4           Johnson         10         34         3.4	.4 20 9 Hollis 2/2 12/14 8/9 7/9 2 .1 33 8 Jaguars 2/2 12/14 8/9 7/9 2 .4 15 2 Opponents 1/1 3/3 9/12 4/8 0	5 <u>0+</u> 2/2 2 <b>/2</b> 0/1
Nov. 2 at Tennessee	W, 21-13 67,128 W, 38-21 69,150 L, 22-26 64,464 L, 17-23 (OT) 57,011 W, 30-24 27,208	Hallock     4     21     5.3       Jackson     3     14     4.7       Matthews     1     10     10.0       Shelton     6     4     0.7       Jordan     1     2     2.0       Barker     1     0     0.0	.7 13 0 38N, 27Ġ), (30Ġ, 42Ġ, 25Ġ, 47Ġ), (27N), (38Ġ), (), (20 0.0 10 0 (30Ġ,30Ġ, 37Ġ), (52Ġ), (23Ġ), (21Ġ, 35Ġ, 29Ġ, 25 .7 2 0 (41Ġ, 42Ġ, 31Ġ, 29Ġ, 22Ġ), (44N), (19Ġ, 47Ġ), (19Ġ, 23 .0 2 0	0G), 5G), 3G)
Nov. 9 Kansas City Nov. 16 Tennessee Nov. 23 at Cincinnati Nov. 30 Baltimore Dec. 7 New England	W, 24-10 70,444 W, 17-9 70,070 L, 26-31 55,158 W, 29-27 63,712 L, 20-26 73,446	Jaguars         454         1,720         3.8           Opponents         455         1,734         3.8           RECEIVING         NO         YDS         AVG	.8 33 20 (37G, 21G, 63N), (19G), (33N, 36G, 41N), (45G), (4 .8 30 12 35G), (20G), (), (44G, 41G, 33G, 39G, 32N), (38G, 31 (33G)	1N, IG),
Dec. 21 at Buffalo Dec. 21 at Oakland Dec. 27 at Denver	W, 20-14 41,231 W, 20-9 40,032 <i>L, 17-42</i> 74,481 JAGUARS OPP.	McCardell         85         1,164         13.7           Smith         82         1,324         16.1           Stewart         41         336         8.2           Mitchell         35         380         10.9           Hallock         18         131         7.3	5.1 75 4 Lageman 5.0, Davey 3.0, Pritchett 3.0, Hardy 2.5, Wy 2.5, Davis 2.0, Robinson 2.0, Boyer 1.5, Hamilton 1 0.9 33 4 Kopp 1.0, Tuaolo 1.0, Schwartz 0.5 Jaguars 48, Opponents 40	ynn
TOTAL FIRST DOWNS Rushing Passing Penalty 3rd Down: Made/Att.	308 318 103 107 187 190 18 21 82/209 102/226	Jackson     17     206     12.1       Means     15     104     6.9       Brown     8     84     10.5       Jones     5     87     17.4       Barlow     5     74     14.8	9.9 21 0 TACKLES (Solo-Assists-Total): Schwartz (69-96-16) 9.5 21 1 Robinson (70-91-161), T. Davis (88-28-116), Thom 9.4 26t 2 (75-13-88), Hudson (61-19-80), Hardy (34-39-7) 9.6 Simmons (31-40-71), Figures (60-3-63), Brackens (31-40-71), Figures	nas 73), 36-
3rd Down Pct. 4th Down: Made/Att. 4th Down Pct. POSSESSION AVG. TOTAL NET YARDS	39.2 45.1 5/12 12/23 41.7 52.2 29:40 30:20 5,424 5,238	Hall     1     22     22.0       Moore     1     10     10.0       Jaguars     313     3,922     12.5       Opponents     320     3,835     12.0	2.0 10 0 Smeenge (25-30-55), Davey (16-38-54), Pritchett (27-16-43), Payne (13-19-32), Beas (26-5-31), Tuaolo (12-14-26), Kopp (7-7-14), Hall (11 14), Devine (7-1-0), Jurkovic (4-2-0), White (3-3-14), Pritchett (4-2-0), White (3-3-44), Pritchett (4-2-0), White (4-2-	20- sley 1-3- -6),
Average Per Game Total Plays Average Per Play <b>NET YARDS RUSHING</b> Average Per Game	339.0 327.4 998 1,035 5.4 5.1 <b>1,720 1,734</b> 107.5 108.4	INTERCEPTIONS NO	.6 32 0 (0-1-1) .7 23 0 7.0 23 0 <u>USUAL STARTING LINEUP</u>	ker
Total Rushes  NET YARDS PASSING  Average Per Game  Sacked/Yards Lost  Gross Yards	454 455 <b>3,704 3,504</b> 231.5 219.0 40/218 48/331 3,922 3,835	Kopp     1     9     9.0       Beasley     1     5     5.0       Robinson     1     0     0.0       Jaguars     14     145     10.4       Opponents     9     184     20.4	.0 9 0 OFFENSE .0 5 0 QB Mark Brunell (14) .0 0 0 RB Natrone Means (11)	
Att./Comp. Completion Pct. Had Intercepted PUNTS/AVERAGE NET PUNTING AVG. PENALTIES/YARDS	504/313 532/320 62.1 60.2 9 14 66/44.9 73/41.9 66/38.8 73/34.4 110/914 90/800	Jaguars 65 2,964 44.9 38.8	TB         IN         LG         B           8         27         64         0         WR         Jimmy Smith (16)           8         27         64         0         TE         Pete Mitchell (12)           7         20         72         1         LT         Tony Boselli (12)	
FUMBLES/BALL LOST TOUCHDOWNS Rushing Passing Returns	17/11 26/15 43 39 20 12 20 24 3 3	Barlow         36         16         412         11           Jaguars         36         16         412         11           Opponents         29         7         241         8	AVG         LG         TD           11.4         52         0           11.4         52         0           8.3         25         0           KC         10           FIRST         10           LEON         10           FIRST         10           LEON         16	
Opponents 65 91	3 4 <u>OT PTS</u> 66 100 0 394 58 98 6 318	KICKOFF RET.   NO   YDS   AVG	10.4 38 0 10.4 38 0 10.7 92t 1 10.8.6 39 0 10.5 12 0 LE Jeff Lageman (16) 10.5 LT Renaldo Wynn (8)	
SCORING         TD         RU         PA         RT           Hollis         0         0         0         0           Means         9         9         0         0           Stewart         9         8         1         0           McCardell         5         0         5         0           Mitchell         4         0         4         0	PAT FG S TP 41/41 31/36 0 134 0 54 0 54 0 30 0 24	Davis         1         9         9.0           Hallock         1         6         6.0           Moore         1         36         36.0           Parker         1         9         9.0           Jaguars         58         1,233         21.3           Opponents         77         1,730         22.5	.0 6 0 RT Don Davey (10) 6.0 36 0 Seth Payne (5) .0 9 0 RE Clyde Simmons (13) 1.3 92t 1 SLB Kevin Hardy (11)	
Smith     4     0     4     0       Jackson     2     0     2     0       Brunell     2     0     0     0       Hudson     2     0     0     2       Jones     2     0     2     0       Barlow     1     0     0     1       Brown     1     0     1     0       Hallock     1     0     1     0       Johnson     1     1     0     0       Jaguars     43     20     20     3	0 24 0 14 0 12 0 12 0 12 0 12 0 6 0 6 0 6 0 6 0 6 0 41/41 31/36 0 394 31/32 17/25 0 318	2-POINT CONVERSIONS: Jackson Jaguars 1-2, Opponents 1-6	WLB Eddie Robinson (13) LCB Dave Thomas (9) Aaron Beasley (7) RCB Deon Figures (9) Dave Thomas (7) LS Travis Davis (16) RS Chris Hudson (16)	
	PASSING Brunell AT Matthews Johnson Barker Jaguars Opponents 53	5     264     60.7     3,281     7.54     18       0     26     65.0     275     6.88     0       3     22     78.6     344     12.29     2       1     100.0     22     22.0     0       4     313     62.1     3,922     7.78     20	8     7     75     33/189     91.2       0     0     43     1/0     84.9       2     2     40     6/29     111.9       0     0     22     0/0     118.8       0     9     75     40/218     92.0	





HEAD	COACH:	TOM	COUGHLIN

DATE Sept. 6 Sept. 13 Sept. 20 Sept. 27 Oct. 12 Oct. 18 Oct. 25 Nov. 1 Nov. 8 Nov. 15 Nov. 22 Nov. 29 Dec. 6 Dec. 13	at at at at at at at	OPPONENT Chicago Kansas City Baltimore Tennessee Miami Buffalo Denver Baltimore Cincinnati Tampa Bay Pittsburgh Cincinnati Detroit Tennessee	RESULT W, 24-23 W, 21-16 W, 24-10 W, 27-22 W, 28-21 L, 16-17 L, 24-37 W, 45-19 W, 24-11 W, 29-24 L, 15-30 W, 34-17 W, 37-22 L, 13-16	ATT. 55,614 69,821 67,069 34,656 74,051 77,635 75,217 68,915 67,040 72,974 59,124 55,432 70,717 65,657
	at at			

Jaguars Opponents		00 42	12 13		81 53		0	392 338
<b>SCORING</b>	TD	RU	<u>PA</u>	<u>RT</u>	<u>PAT</u>	<u>FĢ</u>	<u><b>S</b></u>	TP
Hollis	0	0	0	0	45/45	21/26		108
Taylor	17	14	3	0			0	102
Smith	8	0	8	0			0	48
McCardell	6	0	6	0			0	38
Jones	4	0	4	0			0	24
Stewart	3	2	1	0			0	18
Mitchell	2	0	2	0			0	12
Banks	1	1	0	0			0	6
Barlow	1	0	0	1			0	6
Beasley	1	0	0	1			0	6
Darius	1	0	0	1			0	6
Quinn	1	1	0	0			0	6
Shelton	1	1	0	0			0	6
Whitted	1	0	0	1			0	6
Jaguars	47	19	24	4	45/45	21/26	0	392
Opponents	36	9	23	4	30/30	30/35	0	338

## **RECORD: 11-5 (.688)**

RUSHING Taylor Stewart Brunell Banks Jones Shelton Quinn Howard Whitted Martin Jaguars Opponents		NO 264 53 49 26 39 30 11 7 3 5 487 450	YDS 1,223 217 192 140 121 95 77 16 13 8 2,102 2,000	44 33 55 33 77 22 44 11	/G .6 .1 .9 .4 .1 .2 .0 .3 .6 .3	LG 77t 30 18 51 21 16 17 5 16 6 <b>77t</b> <b>61</b>	TD 14 2 0 1 0 1 1 0 0 0 1 9
RECEIVING Smith McCardell Taylor Mitchell Barlow Shelton Jones Stewart Banks Whitted Jones Moore Crockett Howard Jaguars Opponents		NO 78 64 44 38 11 10 8 6 4 2 1 1 1 1 269 325	YDS 1,182 892 421 363 168 79 90 42 20 61 9 9 4 3 3,343 3,768	15 13 9 9 15 7, 11 7, 5 30 9 9 4 3	/G 5.2 5.9 6 6 6 6.3 9 7 .0 0 0 0 0 0 0 0 0 0 0 0 0 0 0 0 0 0	LG 72t 67t 78t 38 31 19 31t 19 10 55 9 9 4 3 <b>78t</b> 7 <b>9</b>	TD 8 6 3 2 0 0 4 1 0 0 0 0 0 24 23
INTERCEPT Beasley Hudson Hardy Davis Devine Figures Thomas Jaguars Opponents	<u>IONS</u>	NO 3 3 2 2 1 1 1 1 13 12	YDS 35 10 40 34 0 0 0 119 216	11 3 20 17 0 0 0 <b>9</b>	/G .7 .3 .0 .0 .0 .0 .0 .0 .0	LG 34 8 24 34 0 0 0 34 78t	TD 0 0 0 0 0 0 0 0 0
PUNTING Barker Jaguars Opponents	NO 85 <b>85</b> <b>78</b>	YDS 3,824 3,824 3,395	AVG 45.0 <b>45.0</b> <b>43.5</b>	NET 38.5 38.5 34.0	TB 11 11 8	IN LG 28 65 28 65 17 67	0 <b>0</b>
PUNT RET. Barlow Logan Jaguars Opponents		43 2 <b>45</b>	14 5 0 14 5	<u>/DS</u> 555 26 <b>581</b> <b>332</b>	AVG 12.9 13.0 <b>12.9</b> <b>8.3</b>	<u>LG</u> 85t 17 <b>85t</b> <b>25</b>	TD 1 0 1 0
Barlow Logan Banks Jones Mitchell Fordham Jones McCardell Sadowski Moore Jaguars Opponents	ET.	NO 30 18 5 2 2 1 1 1 1 0 61 76	YDS 747 414 133 -1 27 0 21 15 0 10 1,366 1,858	23 28 -: 13 0 21 15 0	/G 5.9 5.6 5.5 5.0 5.0 5.0 5.0	LG 91 53 65 0 14 0 21 15 0 10 <b>91</b> <b>88</b> t	TD 0 0 0 0 0 0 0 0 0 0 0
2-POINT CO	NVE	RSION	S: McC	ardell			

## STANDINGS: 1st, AFC CENTRAL

<u>FGs</u>	1-19	20-29	30-39	40-49	50+
Hollis	1/1	8/10	8/9	4/5	0/1
Jaguars	1/1	8/10	8/9	4/5	0/1
Opponents	1/1	7/7	12/12	7/11	3/4

Hollis: (23G) (37N, 21N) (34G, 25B) (18G, 36G) (45N) (35G, 23G, 27G) (45G, 51N) (33G) (39G) (31G, 27G, 34G) () (23G, 47G) (44G, 43G, 30G) (21G, 29G) (25G) ()

**Opponents:** (45G, 35G, 42N, 19G) (36G, 43G, 29G) (25G) (34G, 32G, 32G) (54N) (24G) (31G, 63G, 32G) () (50G) (34G) (38G, 29G, 41G) (42N, 30G) (47N, 34G, 24G, 45G) (28G, 30G, 41G) (48G, 53G, 44G) (47N, 24G)

**SACKS:** Smeenge 7.5, Paup 6.5, Brackens 3.5, Pritchett 3.0, White 3.0, Smith 2.0, Hardy 1.5, Boyer 1.0, Wynn 1.0, Davis 0.5, Jurkovic 0.5 **Jaguars 30, Opponents 39** 

**TACKLES (Solo-Assists-Total):** Hardy (100-86-186), Schwartz (49-64-113), Paup (56-50-106), Darius (61-44-105), Beasley (70-16-86), Thomas (51-18-69), Smeenge (24-42-66), T. Davis (44-20-64), Hudson (44-20-64), Jurkovic (23-38-61), Wynn (25-33-58), McManus (17-32-49), Brackens (26-22-48), Figures (37-9-46), White (18-20-38), Pritchett (23-14-37), Logan (16-13-29), Boyer (11-15-26), F. Smith (9-17-26), Curry (4-11-15), Payne (5-8-13), Mason (5-4-9), Hamilton (2-3-5), Settles (3-1-4), McElmurry (2-1-3), Threats (1-1-2), Devine (1-0-1)

#### **USUAL STARTING LINEUP**

## OFFENSE

QБ	Mark Drunett (14)
RB	Fred Taylor (12)
FB	Daimon Shelton (8)
WR	Keenan McCardell (1
WR	Jimmy Smith (15)
TE	Pete Mitchell (16)
	Damon Jones (7)
LT	Tony Boselli (15)
LG	Ben Coleman (15)
С	Quentin Neujahr (16)
RG	Brian DeMarco (8)
	Rich Tylski (7)
RT	Leon Searcy (15)
	•

#### **DEFENSE**

LE LT	Joel Smeenge (14) John Jurkovic (9)
RT	Kelvin Pritchett (5) John Jurkovic (7)
RF	Kelvin Pritchett (4) Renaldo Wynn (4) Tony Brackens (8)
	Renaldo Wynn (7)
SLB	Bryce Paup (16)
MLB	
	Tom McManus (4)
WLB	Kevin Hardy (16)
LCB	Aaron Beasley (15)
RCB	Dave Thomas (12)
	Deon Figures (4)
LS	Donovin Darius (13)
RS	Chris Hudson (13)

PASSING	ATT	CMP	PCT	YDS	YDS/ATT	TD	INT	LG	SK/YDS	RTG
Brunell	354	208	58.8	2,601	7.35	20	9	78t	28/172	89.9
Quinn	64	34	53.1	387	6.05	2	3	64	9/49	62.4
Martin	45	27	60.0	355	7.89	2	0	67t	2/10	99.8
Jaguars	463	269	58.1	3,343	7.22	24	12	78t	39/231	87.1
Onnonents	577	325	56.3	3.768	6.53	23	13	79t	30/209	80.1

Jaguars 1-2, Opponents 1-6





HEVU	CUVCI	1: TOM	CUIL	HI IN
HLAU	LUALI	1- 111141	ишис	

DATE		<b>OPPONENT</b>	<b>RESULT</b>	ATT.
Sept. 12		San Francisco	W, 41-3	68,678
Sept. 19	at	Carolina	W, 22-20	64,261
Sept. 26		Tennessee	L, 19-20	61,502
Oct. 3	at	Pittsburgh	W, 17-3	57,308
Oct. 11	at	N.Y. Jets	W, 16-6	78,216
Oct. 17		Cleveland	W. 24-7	62,047
Oct. 31	at	Cincinnati	W, 41-10	49,138
Nov. 7	at	Atlanta	W. 30-7	68,466
Nov. 14		Baltimore	W. 6-3	67,391
Nov. 21		New Orleans	W, 41-23	69,772
Nov. 28	at	Baltimore	W. 30-23	68,428
Dec. 2		Pittsburgh	W. 20-6	68,806
Dec. 13		Denver	W, 27-24	71,357
Dec. 19	at	Cleveland	W. 24-14	72.038
Dec. 26	at	Tennessee	L, 14-41	66.641
Jan. 2		Cincinnati	W, 24-7	70,532
Jan. 15		Miami	W. 62-7	75.173
Jan. 23		Tennessee	L, 14-33	75,206

Jan. 23	Tenn	essee	L, 1	4-33	75	,206
Rushing Passing Passing Passing Penalty 3rd Down 3rd Down 4th Down POSSESSIO TOTAL NET Avg. Per ( Total Play Avg. Per ( Total Passing Roman Completic Had Inter PUNTS/AVI NET PUNTI PENALTIES FUMBLES/I TOUCHDOW Rushing Passing Returns	: Made/A Pct. : Made/A Same /s Flay : RUSHIN Game hes is PASSIN Game ards Losi ds D. Don Pct. coepted ERAGE NG AVG. /YARDS BALL LOS VNS	NG G t	33.11.11.12.29.2/.44.55/.55/.55/.55/.31.13.13.53.53.55/.57.87.8/.78/.78/.78/.78/.78/.78/.78/.78/.	JARS 31 16 99 94 91 (230 0.0 0.5 586 9.1 0.7 14 495 8.4 (221 716 320 9.8 1 41.8 36.9 (755 566 6	22 57 11 72/ 33.55/ 27 94 1,4 27 94 1,4 1,7 96/ 96/ 93.1	PP. 48 72 59 17 /215 3.5 /20 5:03 334 70.9 51 6444 0.3 73 263 /291 5.9 19 /41.4 /34.5 //128 /41 6 18 0
BY PERIODS Jaguars Opponents	<u>S</u> <u>1</u> 61 44	<u>2</u> 109 81	3 103 40	<u>4</u> 123 52	<u>OT</u> 0 0	PTS 396 217
SCORING Hollis J. Stewart J. Smith F. Taylor McCardell Jones Beasley	TD RU 0 0 13 13 6 0 6 6 5 0 4 0 2 0	PA RT 0 0 0 0 6 0 0 0 5 0 4 0 0 2	<b>PAT</b> 37/37	<b>FG</b> 31/3	\$ 5 38 0 0 0 0 0 0	TP 130 78 38 36 32 24 12

DFI	מחי	<b>n</b> - 1	14-2	1	lQ1
KEI	JЦК	ш. Т	14°Z	٠١.	10/

		OILD.	17 4	1.000	•	
RUSHING J. Stewart Taylor Brunell Banks Howard Mack Fiedler Whitted Barker Shelton Jaguars Opponents		NO 249 159 47 23 13 7 13 1 1 1 514 373	YDS 931 732 208 82 55 40 26 9 6 2 2,091	AVG 3.7 4.6 4.4 3.6 4.2 5.7 2.0 9.0 6.0 2.0 4.1 3.9	LG 44t 52 15 21 22 19 15 9 6 2 <b>52</b>	TD 13 6 1 0 0 0 0 0 0 0 0 20 6
RECEIVING J. Smith McCardell Brady J. Stewart Jones Barlow Banks Shelton Taylor Howard Wiegert Jaguars Opponents		NO 116 78 32 21 19 16 14 12 10 1 1 320 291	YDS 1,636 891 346 108 221 202 137 87 83 8 -3 3,716 3,263	AVG 14.1 11.4 10.8 5.1 11.6 12.6 9.8 7.3 8.0 -3.0 11.6 11.2	LG 62 49 30 19 31 31 38 13 41 8 -3 62 65t	TD 6 5 1 0 4 0 0 0 0 0 16 18
INTERCEPTION Beasley Darius Thomas Brackens Bryant McElmurry Marts Boyer Jaguars Opponents	<u>ONS</u>	NO 6 4 2 2 2 1 1 1 1 1 19	YDS 200 37 36 16 0 26 10 5 330 149	AVG 33.3 9.3 18.0 8.0 0.0 26.0 10.0 5.0 17.4 13.5	LG 93t 29 36 16t 0 26 10 5 93t 43	TD 2 0 0 1 0 0 0 0 0 0 0 0 0
PUNTING Barker Jaguars Opponents	NO 78 <b>78</b> <b>96</b>	YDS 3,260 <b>3,260</b> <b>3,976</b>	41.8	NET TE 36.9 6 36.9 6 34.5 10	32 83 <b>32 83</b>	0 <b>0</b>
PUNT RET. Barlow McCardell Logan Jaguars Opponents		38 6 1	17 4 0 21 4	DS     AV       14     10.9       41     6.8       7     7.0       62     10.       259     7.0	74t 19 7 <b>3 74t</b>	TD 1 0 0 1 0
KICKOFF RE Barlow Whitted Mack Banks Jackson McCardell Chamblin Logan Shelton Jones Jaguars Opponents		NO 19 8 6 5 3 2 1 1 0 46 64	YDS 396 187 112 78 58 19 6 25 0 0 881 1,474	23.4 18.7 15.6 19.3 9.5 6.0 25.0 0.0  19.2 23.0	LG 56 98t 32 20 23 10 6 25 0  98t 66	TD 0 1 0 0 0 0 0 0 0 0 1 0
<b>2-POINT CO</b> Smith	NVE	RSION	S: Brad	dy, Brune	ll, McCar	dell,

## STANDINGS: 1st, AFC CENTRAL

<u>FGs</u>	<u>1-19</u>	20-29	<u> 30-39</u>	40-49	<u>50+</u>
Hollis	0/0	12/13	8/9	10/15	1/1
Jaguars	0/0	12/13	8/9	10/15	1/1
Opponents	U/O	3/3	5/6	8/8	1/1
	Hollis	Hollis 0/0 Jaguars 0/0	Hollis 0/0 12/13  Jaguars 0/0 12/13	Hollis 0/0 12/13 8/9  Jaguars 0/0 12/13 8/9	Hollis 0/0 12/13 8/9 10/15  Jaguars 0/0 12/13 8/9 10/15

Hollis: (41G,32G,50G,42G) (36G,40G,31G,49N) (42G) (27G,41G) (32G,44G,21G) (20G,36G,24G) (43G,21G) (27G,48B,24G,34G) (28G,28G,41N) (45G,32G) () (25G,32G) (49G,23G) (49N,41G,48N) () (34N,27G,28N)

**Opponents:** (42G) () (44G,48G) (48G) (33G,42G) () (29G) () (23G) (52G,39N) (46G,31G,33G) (40G,38G) (40G) () (30G,20G) ()

**SACKS:** Brackens 12.0, Hardy 10.5, Walker 10.0, Smeenge 5.0, Boyer 4.0, Lake 3.5, L. Smith 3.0, Marts 2.0, Beasley 1.5, Payne 1.5, Wynn 1.5, Paup 1.0, Curry 0.5 **Jaguars 57, Opponents 36** 

TACKLES (Solo-Assists-Total): Hardy (87-66-153), Darius (68-47-115), Marts (66-46-112), Bryant (64-14-78), Brackens (47-29-76), Lake (56-15-71), Walker (34-37-71), Beasley (55-12-67), Payne (20-40-60), Smeenge (28-28-56), Paup (23-29-52), Boyer (23-20-43), Wynn (9-28-37), McElmurry (21-7-28), L. Smith (10-14-24), Thomas (12-3-15), Curry (4-6-10), McManus (5-4-9), Leroy (2-6-8), R. Stewart (3-5-8), Upshaw (4-4-8), Schwartz (3-3-6)

#### **USUAL STARTING LINEUP**

#### OFFENSE

QВ	Mark Brunell (15)
RB	Fred Taylor (9)
	James Štewart (7)
FB	Daimon Shelton (9)
WR	Keenan McCardell (15)
WR	Jimmy Smith (16)
TE	Kyle Brady (12)
	Damon Jones (8)
LT	Tony Boselli (16)
LG	Ben Coleman (12)
С	John Wade (16)
RG	Zach Wiegert (12)
	Rich Tylski (8)
RT	Leon Searcy (16)

#### DEFENSE

LE	Renaldo Wynn (10)
	Joel Smeenge (7)
LT	Gary Walker (16)
RT	Seth Payne (16)
RE	Tony Brackens (15)
SLB	Bryce Paup (14)
MLB	Lonnie Marts (16)
WLB	Kevin Hardy (16)
LCB	Fernando Bryant (16)
RCB	Aaron Beasley (16)
SS	Donovin Darius (16)
FS	Carnell Lake (16)

<u>PASSING</u>	<u>ATT</u>	<u>CMP</u>	<u>PCT</u>	<u>YDS</u>	YDS/ATT	<u>TD</u>	INT	<u>LG</u>	SK/YDS	RTG
Brunell	441	259	58.7	3,060	6.94	14	9	62	29/174	82.0
Fiedler	94	61	64.9	656	6.98	2	2	25t	7/47	83.5
Jaguars	535	320	59.8	3,716	6.95	16	11	62	36/221	82.3
Opponents	521	291	55.9	3,263	6.26	18	19	65t	57/373	71.0

Jaguars 4-5, Opponents 0-2

37/37 31/38 3 396



Brady

Brunell Barlow Brackens Craft

Whitted

Jaguars

Team Smeenge 0 0 0

42 20 16 6

Opponents 24 6 18 0 22/22 17/18 0 217

0 0 0 0



HEAD			TO14		
HF VII	I.IIV	I.H•	ши	COUGHLI	N.
1111 /A11	1411111	1411-	1 1 1 1 1 1 1 1	141111111111	

DATE Sept. 3 Sept. 10 Sept. 17 Sept. 25 Oct. 1 Oct. 8 Oct. 16 Oct. 22 Oct. 29 Nov. 12 Nov. 19 Nov. 26 Dec. 3 Dec. 10 Dec. 17 Dec. 23	at at at at at at	Cleve Baltir Cinci India Pittsk Baltir Tenne Wash Dalla Seatt Pittsl Tenne Cleve Arizo Cincin	nore nnati napolis ourgh more essee nington s le ourgh essee eland na	W, L, L, L, L, W, 23 L, W, W, W, W, L,	SULT 27-7 36-39 13-0 14-43 13-24 10-15 13-27 16-35 -17 (OT 21-28 34-24 48-0 44-10 14-17 25-28	72 68 45 68 68 69 68 50 65 65 50 65 51	ATT. 2,418 3,843 5,653 6,816 4,351 5,194 8,3498 8,7061 8,554 8,063 8,554 1,262 8,472 0,469 7,924
TOTAL FI Rushing Passing Penalty Third D Third D Fourth POSSESS TOTAL NI Averag Total PI Averag NET YAR Averag Sacked Gross \ Attemp Comple Had Int PUNTS/A NET YUN PENALTII FUMBLES TOUCHOO Rushing Returns	g g y own: own Down BET Y/ e per lays e Per ushe: DS P/ e per ('ards tts/Co' 'ards tts/Co' 'ards tts/Co' 'ards ('ards)	Made Pct. n: Madn Pct. AVG. ARDS Game Play USHIN Games Gameds Lost Domplet Pct. Dted AGE ARDS ARDS LLS LUSHIN	/Att. e/Att.  IG  G t ions	10 55 3 55 3 1 2 1 2 54 3 3 5 54 79 79 79 79 79 79 79	EUARS 318 109 1193 16 00/235 42.6 42.6 47.1 48.1 55.7 11:32 690 55.8 0.53 0.032 27.0 4481 16,658 28.6 7,947 5,7333 11.1 15 7,744.9 7,747 18 22 0	744 3 4 5 228 4, 4, 30 5 1, 111 40 400 33, 458 5 5 900, 906 966	PP. 152 85 44 44 23 /203 6.5 /8 0.0 0.3 3:28 845 02.8 334 35.2 685 05.3 136 160 97.5 /247 407 86.3 12 /42.5 /814 //18 39 142.5 /814 //18 39 142.5 /814 //18 39 142.5 /814 /814 /815 /816 /816 /816 /817 /817 /818 /
BY PERIO Jaguars Opponent		<u>1</u> 69 59	2 142 88	<u>3</u> 74 61	<u>4</u> 76 119	<u>OT</u> 6 0	PTS 367 327
SCORING Hollis F. Taylor J. Smith McCardel	1	<b>D RU</b> 0 0 4 12 8 0 5 0	PA RT 0 0 0 2 0 8 0 5 0	9 <b>A1</b> 33/3			<b>TP</b> 105 84 48 30

0

0

Ō

0

3

0 Ŏ 0

0 0 0

Ó Ō

0

1

Jaguars 40 18 22 0 Opponents 39 14 23 2

20

18

6

6

6

6

0 12

0

38/38 29/33 0 367 36/36 17/24 1 327

## RECORD: 7-9 (.438)

RUSHING F. Taylor Brunell Mack A. Johnson Stith Howard Soward J. Williams Shelton Dukes Quinn Martin Jaguars Opponents	NO 292 48 54 28 20 21 3 2 2 2 2 7 481 436	YDS 1,399 236 145 112 55 52 28 8 3 2 -2 -6 2,032 1,685	AVG 4.8 4.9 2.7 4.0 2.8 2.5 9.3 4.0 1.5 1.0 -0.9 4.2 3.9	LG 71 16 14 19 12 9t 20 4 2 2 -1 2 71 45t	TD 12 2 1 1 1 1 0 0 0 0 0 18 14
RECEIVING McCardell J. Smith Brady F. Taylor Soward Whitted A. Johnson Shelton Howard Barlow Jones Jaguars Opponents	NO 94 91 64 36 14 13 12 4 3 1 1 3 33 258	YDS 1,207 1,213 729 240 154 137 153 48 26 28 12 3,947 3,407	AVG 12.8 13.3 11.4 6.7 11.0 10.5 12.8 12.0 8.7 28.0 12.0 11.9 13.2	LG 67t 65t 36 19 45 37t 48 16 13 28 12 67t 77t	TD 5 8 3 2 1 3 0 0 0 0 2 2 2 2 2 3
INTERCEPTIO R. Stewart Darius Logan Beasley Boyer Nickerson Brackens Bryant Hardy Jaguars Opponents	NS NO 2 2 2 1 1 1 1 1 1 1 1 1 1 1	YDS 37 26 14 39 12 10 7 0 0 145 149	AVG 18.5 13.0 7.0 39.0 12.0 10.0 7.0 0.0 0.0 12.1 13.5	LG 24 21 14 39 12 10 7 0 0 39 43	TD 0 0 0 0 0 0 0 0 0 0 0 0
Barker Lindsey <b>Jaguars</b>	NO YDS 76 3,19 3 117 79 3,31 90 3,82	4 42.0 39.0 1 41.9	NET 15 34.4 5 32.3 1 34.3 6 37.0 8	29 65 0 46 <b>29 65</b>	B 0 0 0 0
PUNT RET. Barlow Soward McCardell Jaguars Opponents	NO 29 14 3 46 38	14 2 5 1 0 2 19 3	DS AV 00 6.9 08 7.5 25 8.3 33 7.2 78 12.	21 7 18 8 22 2 <b>22</b>	TD 0 0 0 0 0
KICKOFF RET Stith Barlow Mack Soward Whitted J. Williams Fordham Leroy Jaguars Opponents	NO 33 11 6 4 4 2 1 1 6 <b>2</b> 73	YDS 785 224 104 93 67 50 0 1,323 1,523	AVG 23.8 20.4 17.3 23.3 16.8 25.0 0.0 0.0 21.3 20.9	LG 47 27 35 28 20 30 0 0	TD 0 0 0 0 0 0 0 0 0
2-POINT CON	VERSIO		У		

## STANDINGS: 4th, AFC CENTRAL

<u>FGs</u>	<u>1-19</u>	20-29	<u>30-39</u>	<u>40-49</u>	50+
Hollis	0/0	6/7	8/8	7/8	3/3
Lindsey	2/2	0/0	1/3	2/2	0/0
Jaguars	2/2	6/7	9/11	9/10	3/3
Opponents	2/2	6/7	4/5	5/10	0/0

Hollis: (50G,25G) (36G, 45G, 48G, 34G, 48G) () () () () (23G, 45G) (23G,33G, 51G) (42G, 49B) () (36G, 33G) (27G, 20G, 38G) (40G, 24G) (36G, 50G, 40G) (28N) (36G) Lindsey: (30G, 33N, 19G) () (19G, 48G) (49G, 31N)

**Opponents:** () (44G) (44N, 47N) (41G, 22G) (19G) (47G, 32G, 43G, 21G, 24G) (26G, 44N, 28G) () (19G) () (40G, 42N) (30G, 38G, 28N) () (47N, 32G) (27G) (39N)

**SACKS:** Brackens 7.5, Smeenge 6.0, Beasley 5.0, Walker 5.0, Boyer 3.5, Wynn 3.5, Hardy 3.0, Payne 2.0, Darius 1.0, Logan 1.0, Nickerson 1.0, Spicer 1.0, Meier 0.5 Jaguars 40, Opponents 54

TACKLES (Solo-Assists-Total): Hardy (88-61-149), Darius (80-32-112), Slaughter (45-63-108), Brackens (47-31-78), Nickerson (34-41-75), Payne (32-42-74), Walker (30-38-68), Logan (50-11-61), Bryant (42-15-57), Wynn (26-29-55), Beasley (45-8-53), Boyer (21-24-45), R. Stewart (28-11-39), Smeenge (13-18-31), L. Smith (11-19-30), Craft (24-5-29), Storz (10-15-25), K. Thomas (17-3-20), Meier (11-6-17), Marts (5-9-14), Leroy (5-8-13), Clark (3-3-6), Spicer (2-2-4), Swift (0-1-1)

#### **USUAL STARTING LINEUP**

#### **OFFENSE**

QB	Mark Brunell (16)
RB	Fred Taylor (13)
FB	Daimon Shelton (9)
WR	Keenan McCardell (16)
WR	Jimmy Smith (14)
TE	Kyle Brady (16)
LT	Tony Boselli (16)
LG	Brad Meester (16)
С	Jeff Smith (12)
RG	Brenden Stai (16)
RT	Zach Wiegert (8)
	Todd Fordham (8)

#### **DEFENSE**

LE LT	Renaldo Wynn (14) Gary Walker (14)
RT	Seth Payne (16)
RE	Tony Brackens (16)
SLB	Kevin Hardy (6)
	Lonnie Marts (2)
MLB	T.J. Slaughter (7)
	Hardy Nickerson (4)
WLB	Kevin Hardy (10)
	Brant Boyer (4)
LCB	Fernando Bryant (14
RCB	Aaron Beasley (14)
SS	Donovin Darius (16)
FS	Rayna Stewart (9)
	Mike Logan (7)

PASSING	ATT	CMP	PCT	YDS	YDS/ATT	TD	INT	LG	SK/YDS	RTG
Brunell	512	311	60.7	3,640	7.1	20	14	67t	54/289	84.0
Martin	33	22	66.7	307	9.30	2	1	65t	0/0	104.0
Jaguars	545	333	61.1	3,947	7.24	22	15	67t	54/289	85.2
Opponents	458	258	56.3	3,407	7.44	23	12	77t	40/247	85.8

Jaguars 1-1, Opponents 2-3



Brady Lindsey

Whitted

Brunell

Howard

Mack

Stith

Soward

A. Johnson



HEVD	COACH:	TNM	CULICI	11 IN
TE/AU	LUALA.	ILLIM		ILIN

DATE Sept. 9		OPPONENT Pittsburgh	RESULT W, 21-3	ATT. 63,785
Sept. 23		Tennessee	W, 13-6	65,994
Sept. 30		Cleveland •	L, 14-23	57,875
Oct. 7	at	Seattle	L, 15-24	54,524
Oct. 18		Buffalo •	L, 10-13	58,893
Oct. 28	at	Baltimore	L, 17-18	69,439
Nov. 4	at	Tennessee	L, 24-28	68,798
Nov. 11		Cincinnati	W, 30-13	57,161
Nov. 18	at	Pittsburgh	L, 7-20	62,644
Nov. 25		Baltimore	L, 21-24	53,530
Dec. 3		Green Bay	L, 21-28	66,908
Dec. 9	at	Cincinnati	W, 14-10	44,920
Dec. 16	at	Cleveland	W, 15-10	72,818
Dec. 23 Dec. 30	at	Minnesota Kansas City •	<b>W, 33-3</b> L, 26-30	<b>64,150</b> 59,396
Jan. 6	at	Chicago	L, 13-33	66,944

#### TV blackout

Rushing Penalty Third Dow Fourth Do	88 18 27 70/ 35 33/ 25 28. 4,8 330 55 1,6 60 1 82/ 97/ 29, 3	39 5 5 5 5 5 5 5 5 5 5 5 5 5 5 5 5 5 5 5	9PP 300 89 193 18 87/22 38.3 5/18 27.8 31:5' 5,07' 316.' 1,00.' 4.8 43/25 3,75' 544/3 65.1 12 83/40 83.35 96/83 28/1 30	27 3 9 9 17 7 7 1,5 1,5 1,0		
BY PERIODS Jaguars Opponents	5 <u>1</u> 49 43	<u>2</u> 83 89	<u>3</u> 90 75	<u>4</u> 72 79	0 2	<u>TS</u> 94 86
SCORING Hollis Mack J. Smith McCardell Joseph Brady Battles Beasley Brunell D. Jones Moreau Brackens Holmes Jaguars Opponents	TD RU 0 0 0 10 9 8 0 6 0 3 0 2 0 1 0 1 1 0 0 1 1 1 0 0 0 34 11 30 15	PA RT 0 0 1 0 8 0 6 0 2 1 2 0 0 1 0 0 1 0 0 0 0 0 0 0 20 3 13 2	PAT 29/31 1/1 30/32 28/28	0/ : <b>18/</b>	28 0 8 0 4 0 3 0 1 0 1 0 0 0 0 0 0 1 0 0 2 2 2	P 33 60 88 8 8 2 6 6 6 6 6 6 6 6 7 9 4 6 8 8 6

### RECORD: 6-10 (.375)

	KEI	JUKU:	0.1	U (	، د.	וכו			
RUSHING Mack Joseph Brunell Taylor Quinn Moreau Gibson Whitted Hanson Smith Jaguars Opponents		NO 213 68 39 30 8 8 2 1 2 1 372 469	YD 87 29 22 11 42 27 15 4 0 -3 1,6(	7 4 4 6 2 7 9	4. 4. 5. 3. 5. 3. 9. 4. 03	1 3 7 9 3 4 5 0 0 .0	LG 54 27 38 24 27 14 18 4 0 -3 <b>54</b>		7D 9 0 1 0 0 1 0 0 0 1 1 1 5
RECEIVING Smith McCardell Brady Mack Dawkins Joseph Jones Washington Whitted Gibson F. Taylor Jaguars Opponents		NO 112 93 36 23 20 18 8 5 2 2 2 321 354	YD 1,3' 1,1' 38 16 23 18 14 36 15 13 3,6' 3,7'	73 10 6 5 4 3 0 5 7	AN 12 11 10 7. 11 10 17 7. 8. 6. 6. 11	.3 .9 .7 .7 .2 .5 .5 .5 .5 .4	LG 351 45 201 25 28 291 40 12 10 9 11 45	t	TD 8 6 2 1 0 2 1 0 0 0 0 0 0 2 13
INTERCEPTI Nickerson Beasley Battles Craft Darius McCree Jaguars Opponents	ONS	NO 3 3 2 2 1 1 1 12 14	YD 4 0 26 4 39 10 <b>83</b> 29	3 3 3	A\ 1. 0. 13 2. 39 10 <b>6.</b> <b>21</b>	3 0 .0 0 .0 .0	26 4 39 10 39		TD 0 0 0 0 0 0 0 <b>0</b>
PUNTING Hanson Jaguars Opponents	NO 82 82 83	YDS 3,577 <b>3,577</b> <b>3,35</b> 9	43.	6 3 6 3	7.1 7.1 <b>7.1</b> <b>5.0</b>	TB 12 12 6	<u>IN</u> 24 <b>24</b> <b>31</b>	<u>LG</u> 59 <b>59</b> <b>68</b>	<u>B</u> 0 0 0
PUNT RET. Gibson Jaguars Opponents		NO 38 <b>38</b> <b>38</b>	FC 22 22 15	333 333 295	3	8.8 <b>8.8</b> <b>7.8</b>	2	. <u>G</u> 24 24 33	TD 0 0 0
KICKOFF RE Gibson Joseph Ross Mack Meier Boyd Price Spicer Jaguars Opponents	<u>T.</u>	NO 26 17 8 2 2 1 1 1 58 65	YD 51 42 15 49 14 0 48 <b>1,1</b> 6 <b>1,2</b> 6	1 8 0 7 4	AV 19 25 18 24 7. 0. 4. 8. 20	.7 .2 .8 .5 0 0 0	26 35 95 26 31 8 0 4 8 <b>95</b> 49	t	TD 0 1 0 0 0 0 0 0 1 0

2-POINT CONVERSIONS: McCardell Jaguars 1-2, Opponents 0-2

## STANDINGS: 5th, AFC CENTRAL

FGs	1-19	20-29	30-39	40-49	50+
Hollis	0/0	4/5	8/11	6/11	0/1
Jaguars	0/0	4/5	8/11	6/11	0/1
Opponents	0/0	11/12	4/5	10/15	1/3

Hollis: (22N) (35G, 37N, 39G) (42N) (32G, 48G 52N 48G) (41G) (40G) (38G) () (47N) (38N) (34G, 30G, 42N) (44N) (43G, 46G, 37G) (39G, 23G 21G, 21G) (28G, 42N) (36B)

**Opponents:** (41G) (47N, 22G, 43G) (35G, 28G, 30G) (40N, 25G) (41N, 39N, 30G, 46G) (49G, 28G) (51N, 46N) (26G, 52G) (48G, 28G) (41G, 41N) (52N, 29B) (47G) (29G) (32G) (47G, 40G, 29G) (47G, 23G, 25G, 22G)

SACKS: Brackens 11.0, Walker 7.5, Hardy 5.5, Payne 5.0, Wynn 5.0, K. Thomas 3.0, Spicer 2.0, Battles 1.0, McCree 1.0, Slaughter 1.0, Westmoreland 1.0 Jaguars 43, Opponents 63

TACKLES (Solo-Assists-Total): Nickerson (102-128-230), Darius (74-25-99), Hardy (61-37-98), Slaughter (50-42-92), Payne (46-40-86), Wynn (40-35-75), Walker (42-31-73), Brackens (41-30-71), Battles (50-14-64), Stroud (24-38-62), McCree (36-22-58), Bryant (50-6-56), Craft (48-8-56), Clark (20-28-48), K. Thomas (42-5-47), E. Thomas (15-29-44), Beasley (36-6-42), Spicer (22-19-41), Westmoreland (17-19-36), Meier (12-9-21), Posey (5-8-13), Tuipala (7-5-12), Wheeler (10-1-11), L. Smith (3-5-8), Boyd (2-2-4)

#### **USUAL STARTING LINEUP**

#### **OFFENSE**

QB RB FB	Mark Brunell (15) Stacey Mack (11) Patrick Washington (6)
WR	Keenan McCardell (16
WR	Jimmy Smith (16)
TE	Kyle Brady (16)
LT	Todd Fordham (12)
	Tony Boselli (3)
LG	Brad Meester (16)
С	Jeff Smith (16)
RG	Zach Wiegert (16)
RT	Maurice Williams (16)

## DEFENSE

LE LT RT RE SLB	Renaldo Wynn (16) Gary Walker (16) Seth Payne (16) Tony Brackens (12) Kevin Hardy (9) Jeff Posey (5)
MLB	Hardy Nickerson (14)
	T.J. Slaughter (6)
	Edward Thomas (4)
LCB	Fernando Bryant (9)
	Jason Craft (4)
RCB	Aaron Beasley (12)
SS	Donovin Darius (11)
FS	Ainsley Battles (5) Marlon McCree (10) Ainsley Battles (6)

PASSING	ATT	CMP	PCT	YDS	YDS/ATT	TD	INT	LG	SK/YDS	RTG
Brunell	473	289	61.1	3,309	7.00	19	13	44	57/387	84.1
Quinn	61	32	52.5	361	5.92	1	1	45	6/43	69.1
Jaguars	534	321	60.1	3,670	6.87	20	14	45	63/430	82.4
Opponents	544	354	65.1	3.757	6.91	13	12	63	43/298	83.9





HEVD	COACH:	TNM	CULICH	II IN
TE/AU	1411/214[1]	I I I I IVI	141111111	II IN

DATE Sept. 8 Sept. 15 Sept. 29 Oct. 6	at	OPPONENT Indianapolis Kansas City N.Y. Jets	RESULT L, 25-28 W, 23-16 W, 28-3	ATT. 56,595 77,934 55,670
		Philadelphia	W, 28-25	65,005
Oct. 13	at	Tennessee	L, 14-23	68,804
Oct. 20	at	Baltimore	L, 10-17	69,173
Oct. 27		Houston	L, 19-21	53,721
Nov. 3	at	N.Y. Giants	L, 17-24	78,337
Nov. 10		Washington	W, 26-7	66,665
Nov. 17	at	Houston	W, 24-21	69,711
Nov. 24	at	Dallas	L, 19-21	62,204
Dec. 1		Pittsburgh	L, 23-25	55,260
Dec. 8		Cleveland	L, 20-21	46,267
Dec. 15 Dec. 22 Dec. 29	<b>at</b> at	Cincinnati Tennessee · Indianapolis	<b>W, 29-15</b> L, 10-28 L. 13-20	<b>42,092</b> 51,033 56.755
Dec. 27	al	mulanapolis	L, 13-20	30,733

· TV blackout

TOTAL FIRS Rushing Passing Penalty Third Dow Fourth Dov Fourth Dov Fourth Dov Fourth Dov POSSESSIG TOTAL NET Average p Total Plays Average p Total Rush NET YARDS Average p Sacked/Ya Gross Yard Attempts/ Completio Had Interce PUNTS/AVE NET PUNTIN PENALTIES/ FUMBLES/B TOUCHDOW Rushing Passing Returns	69 28: 4,8 30:5 5,5 2,0 13:1 56 2,7 17:42/ 3,0,0 462,58 81/4 81/*	75 15 64 4207 .3 126 62 13 11 18 19 10 10 10 10 10 10 10 10 10 10	833 3 3 5 5 3 3 5 1 1 2 2 3 3 6 3 3 5 5 1 1 6 6 5 6 6 5 9 6 6 5 9 6 6 2 1 1	OPP. 324 112 188 24 83/212 39.2 11/20 55.0 31:21 5,335 333.4 1,042 5.1 2,071 129.4 487 3,264 204.0 36/224 3,488 519/314 60.5 14 65/32.1 96/717 20/13 35 24		
BY PERIODS Jaguars Opponents	1 41 47	<u>2</u> 102 100	<u>3</u> 72 74	<u>4</u> 113 94	<u>OT</u> 0 0	PTS 328 315
SCORING Mack Taylor Smith Seder Epstein Brady Boyd Garrard Johnson Lockett Mitchell Shaw Cunningham Meier Jaguars Opponents	TD RU 9 9 9 9 8 7 0 0 0 0 0 0 4 0 0 0 2 2 2 2 0 2 0 2 0 0 0 0 0 38 14	PA RT 0 0 0 7 0 0 0 0 4 0 0 0 2 0 2 0 2 0 1 1 0 0 0 1 119 2	PAT  11/11 13/13  7/7  2/2  33/33 32/32	5/ 1/ 19/	0 0 0 12 0 7 9 0 0 5 0 0 0 0 0 0 1 1 1 0 0 0 0 0 0 0 0	54 52 44 35 28 24 22 12 12 12 12 5 2

DEC	ODD.	C 10	1 2	7F\
KŁL	ики:	6-10	1.4	ובו

	KŁL	UKU	: 6-I	U (	.37	(5)			
RUSHING Taylor Mack Brunell Garrard Smith Johnson Jaguars Opponents		NO 287 98 43 25 1 1 <b>455</b> <b>487</b>	YE 1,3 43 20 13 2 -9 20 20	14 86 17 89 89	4. 4. 4. 5. 2. -0. 4.	6 4 8 6 0 .9	23 27 41 2 -9 63	t 3 7 t	TD 8 9 0 2 0 0 19 14
RECEIVING J. Smith Taylor Shaw Brady Mitchell Mack Johnson Lockett Luzar Washington Jaguars Opponents		NO 80 49 44 43 25 11 9 5 1 1 268 314	YD 1,0 40 52 46 24 7 18 7 5 5 3,0 3,4	27 18 25 1 16 9 37 6 1 19	AV 12 8. 11 10 9. 7. 20 15 5. 11	.8 3 .9 .7 8 2 .8 .2 0	42 42 42 45 12 79 35 5 <b>79</b>	t t	TD 7 0 1 4 2 0 2 2 0 0 18 19
INTERCEPTI McCree Craft Bryant Ayodele Clark Battles Darius Jaguars Opponents	<u>ONS</u>	NO 6 3 1 1 1 1 1 1 1 1 14 9	YE 12 0 20 22 7 6 3 19	19 16 22 13	21 0. 26 22 7. 6. 3. 13	.5 0 .0 .0 .0 0 0	53 0 26 22 7 6 3 53	3	TD 0 0 0 0 0 0 0 0 <b>0</b>
PUNTING Hanson Jaguars Opponents	NO 81 81 65	<u>YDS</u> 3,583 <b>3,58</b> 3 <b>2,51</b> 3	3 44.	.2 .2 .3	NET 37.6 <b>37.6</b> <b>37.6</b> <b>32.1</b>	TB 10 10 6	<u>IN</u> 27 <b>27</b> <b>19</b>	<u>LG</u> 64 <b>64</b> <b>65</b>	B 0 0 1
PUNT RET. Shaw Charlton Craft Gibson Jaguars Opponents		NO 25 1 1 1 28 39	FC 17 0 0 0 17 11	YD 31 0 1 0 31 33	0 <b>1</b>	AVG 12.4 0.0 1.0 0.0 11.1 8.7	6	<u>.G</u> 99t 0 1 0 9 <b>9t</b>	TD 1 0 0 0 1 0
KICKOFF RE Joseph Mack Charlton Washington Shaw Lockett Luzar Redmond Spicer Tuipala Jaguars Opponents	Τ.	NO 27 13 10 5 3 1 1 1 1 62 73	YD 566 233 233 55 -2 0 0 31,3 1,3	23 34 36 5 3 2 1 2 2 2 3	20 19 23 7. 17 -2. 0. 32 12 3. <b>21</b>	.8 .5 .6 0 .7 .0 0 .0 .0	11 22 -2 0 32 12 32 47 66		TD 0 0 0 0 0 0 0 0 0 0 0

**2-POINT CONVERSIONS:** Taylor 2, Smith **Jaguars 3-5, Opponents 2-3** 

## STANDINGS: 5th, AFC SOUTH

<u>FGs</u>	1-19	20-29	30-39	40-49	50+
Seder	0/0	4/4	2/3	2/4	0/1
Epstein	0/0	3/3	2/3	0/2	0/1
Boyd	0/0	3/3	2/2	0/0	0/0
Cunningham	0/0	1/1	0/0	0/0	0/0
Jaguars	0/0	11/11	6/8	2/6	0/2
Opponents	2/2	7/7	7/12	5/11	2/2

**Opponents:** (33B) (25G, 38G, 39G) (46G) (31G) (40G, 26G, 33G, 32N) (46N, 30G) (45N, 43G, 45G) (41N, 37N, 27G) (49N) () (33N) (25G, 29G, 30G, 46G, 33G, 50G) (42N, 36B) (51G, 18G, 25G) (46N) (19G, 27G)

SACKS: Henderson 6.5, Stroud 6.5, Coleman 5.0, Spicer 4.0, Ayodele 3.0, Clark 2.0, Meier 2.0, Brackens 1.0, Charlton 1.0, Darius 1.0, McCree 1.0, Rainer 1.0, L. Smith 1.0, Westmoreland 1.0

Jaguars 36, Opponents 42

TACKLES (Solo-Assists-Total): Rainer (87-101-188), Clark (73-79-152), Darius (74-42-116), Ayodele (51-57-108, Slaughter (47-59-106), McCree (63-22-85), Stroud (40-39-79), Henderson (59-20-79), Bryant (61-6-67), Craft (55-11-66), Westmoreland (26-38-65), Coleman (27-27-54), Spicer (28-17-45), Smith (16-20-36), Meier (20-12-32), Battles (19-6-25), Thomas (23-1-24), Charlton (22-2-24), Brackens (8-8-16), Tuipala (1-4-5), Boyd (3-1-4), Bean (1-0-1), Colinet (1-0-1), Combs (0-1-1), Mills (0-1-1)

#### **USUAL STARTING LINEUP**

#### OFFENSE

WR	Jimmy Smith (16)
LT	Zach Wiegert (5)
	Mike Pearson (11)
LG	Brad Meester (16)
С	John Wade (16)
RG	Chris Naeole (16)
RT	Maurice Williams (5)
	Todd Fordham (9)
TE	Kyle Brady (16)
WR	Patrick Johnson (6)
	Bobby Shaw (10)
QB	Mark Brunell (15)
RB	Fred Taylor (16)
FB/T	E Pete Mitchell (11)
	Patrick Washington (3)

#### **DEFENSE**

LE	Marco Coleman (16)
DT	Marcus Stroud (16)
DT	John Henderson (13)
RE	Tony Brackens (5)
	Rob Meier (7)
	Paul Spicer (4)
SLB	Danny Clark (12)
MLB	Wali Rainer (14)
WLB	T.J. Slaughter (11)
LCB	Fernando Bryant (16)
RCB	Jason Craft (16)
SS	Donovin Darius (16)
FS	Marlon McCree (16)

PASSING	ATT	CMP	PCT	YDS	YDS/ATT	TD	INT	LG	SK/YDS	RTG
Brunell	416	245	58.9	2,788	6.70	17	7	79t	34/210	85.7
Garrard	46	23	50.0	231	5.02	1	2	22	7/40	53.8
Johnson	0	0	0.00	0	0.00	0	0	0	1/7	0.0
Jaguars	462	268	58.0	3,019	6.53	18	9	79t	42/257	82.5
Opponents	519	314	60.5	3,488	6.72	19	14	60t	36/224	81.5





2003	SIA		163	
HEAD COA	CH: JACK DEL	RIO		_

Nov. 9         Indianapolis · W, 28-23         45,037           Nov. 16         at Tennessee L, 3-10         68,809           Nov. 23         at N.Y. Jets L, 10-13         77,614           Nov. 30         Tampa Bay Houston · W, 27-10         60,543           Dec. 7         Houston · W, 27-0         43,363           Dec. 14         at New England L, 13-27         68,436           Dec. 21         New Orleans · W, 20-19         49,207           Dec. 28         at Atlanta L, 14-21         70,266
TOTAL FIRST DOWNS 305 276
Rushing 118 84 Passing 163 172
Penalty 24 20 Third Down: Made/Att. 80/216 92/218 Third Down: Pet 270 4/2 2
Third Down Pct. 37.0 42.2 Fourth Down: Made/Att. 13/26 7/14 Fourth Down Pct. 50.0 50.0
POSSESSION AVG. 30:09 29:51 TOTAL NET YARDS 5,358 4,657
Average per Game 334.9 291.1 Total Plays 1,024 976
Average Per Play 5.2 4.8 NET YARDS RUSHING 2,073 1,406
Average per Game 129.6 87.9 Total Rushes 481 442
NET YARDS PASSING         3,285         3,251           Average per Game         205.3         203.2
Sacked/Yards Lost 28/136 24/134 Gross Yards 3,421 3,385
Atts/Completions 515/303 510/303 Completion Pct. 58.8 59.4
Had Intercepted 17 15 PUNTS/AVERAGE 69/41.3 75/41.0
NET PUNTING AVE. 69/33.5 75/34.1 PENALTIES/YARDS 108/895 103/881 FUMBLES/BALLS LOST 27/14 26/12
FUMBLES/BALLS LOST         27/14         26/12           TOUCHDOWNS         31         37           Rushing         13         12
Passing 17 23 Returns 1 2
BY PERIODS 1 2 3 4 OT PTS
Opponents 85 81 57 108 0 331
SCORING         TD         RU         PA         RT         PAT         FG         S         TP           Marler         0         0         0         0         30/30         20/33         0         90
Taylor 7 6 1 0 0 42 Smith 4 0 4 0 0 24
T. Edwards 3 0 3 0 0 18 Toefield 3 2 1 0 0 18
Hatchette 2 0 2 0 0 12 Leftwich 2 2 0 0 0 12
Wrighster 2 0 2 0 0 12 Allen 1 0 1 0 0 6
Ayodele 1 0 0 1 0 6 Brady 1 0 1 0 0 6
Brunell 1 1 0 0 0 6 M. Edwards 1 1 0 0 0 6
FMa'afala 1 1 0 0 0 6 Johnson 1 0 1 0 0 6
Lewis 1 0 1 0 0 6  Jaguars 31 13 17 1 30/30 20/33 0 27/6
Opp. 37 12 23 2 33/34 24/27 1 331  PASSING Leftwich 4

RUSHING Taylor Toefield Fuamatu-Ma'afal Leftwich Brunell M. Edwards Allen Lewis T. Edwards Jaguars Opponents RECEIVING Smith Taylor T. Edwards Brady Johnson Hankton Hatchette Toefield Wrighster Stokes Allen Lewis Redmond Luzar Fuamatu-Ma'afal Jaguars Opponents INTERCEPTIONS Peterson Craft Ayodele Mathis Cooper Brackens Darius Trapp Spicer Bryant Jaguars Opponents PUNTING Royals Hanson Jaguars Opponents POPponents PT FT	25 8 7 4 1 3 481 442 NO 544 8 35 31 29 17 15 14 13 6 4 3 3 3 1 1 3 1 3 3 3 3 3 3 3 3 3 3 3 3		AVG 4.6 4.0 4.1 4.3 2.4 1.9 2.0 6.0 -3.0 4.3 3.2 AVG 14.9 7.7 13.9 7.7 14.9 9.8 13.5 7.5 11.5 8.9 10.0 22.3 10.0 22.3 10.0 2.0 4.0 4.0 4.0 4.0 4.0 4.0 4.0 5.2 11.6 NET 34.8 5 33.5 7	LG 62 318 18 12 3 6 6 4 62 29 t LG 67 60t t 84 2 2 2 5 16 30 22 1 31 10 12 4 4 4 2 0 12 2 1 2 8 4 1 6 2 9 1 2 1 3 0 12 4 4 4 2 0 2 1 5 2 1 1 3 0 12 4 4 4 2 0 2 1 2 1 3 1 3 1 2 4 4 4 2 0 2 1 2 1 3 1 3 1 2 4 4 4 2 0 2 1 1 3 1 3 1 2 4 1 3 1 3 1 3 1 3 1 3 1 3 1 3 1 3 1 3 1	<u>TD</u> 6212110000 <b>132</b>
PUNT RET. Allen Lewis Mathis Jaguars Opponents KICKOFF RET. Allen Toefield Lewis M. Edwards Redmond T. Edwards Brady Mathis Jaguars Opponents 2-POINT CONV 1-3	27 5 2 <b>34</b> <b>40</b> <b>NO</b> 41 14 6 2 1 1 1 1 6 <b>7</b> 58	15 32 0 43 3 3 42 <b>YDS</b> 831 272 111 44 21 20 10 7 <b>1,316</b>	AVG 24 12.0 5 9.0 7 3.5 76 11.1 10.5 AVG 20.3 19.4 18.5 22.0 21.0 20.0 10.0 7.0 19.6 21.2 uars 0-1,	LG 52 14 6 52 40 LG 61 35 26 24 21 20 10 7 61 58 Oppone	TD 0 0 0 0 0 0 0 0 0 0 0 0 0 0 0 0 0 0 0

RECORD: 5-11 (.313)

STANDINGS: 3rd, A	416	20014
-------------------	-----	-------

<u>FGs</u>	<u>1-19</u>	<b>20-29</b>	<b>30-39</b>	<u><b>40-49</b></u> 5/12	<b>50+</b>
Marler	0/0	10/11	4/8		1/2
Jaguars	0/0	10/11	4/8	5/12	1/2
Opponents	0/0	8/8	9/9	6/8	1/2

Marler: (40G, 55B) (48N, 44G) (46N, 49G, 41N, 37G) (29G, 20G) (53G, 27G) (20G, 31N) (49G) (24G) () (44N, 39G) (36N, 23G) (46N, 28G, 41N) (35G, 41N, 28G) (24G, 23G, 34N) (43G, 35G, 21B) (30B)

**Opponents:** (49G) (27G) (46G, 36G, 29G) (48G, 50N) () (51G) (43G, 43G, 33G) (23G, 32G, 23G) (27G, 26G, 27G) (33G, 48N) (36G, 35G) (47G, 45N) () (22G, 31G) (33G, 38G) ()

SACKS: Brackens 6.0, Stroud 4.5, Douglas 3.5, Henderson 3.5, Meier 1.5, Ayodele 1.0, Barnes 1.0, Peterson 1.0, Slaughter 1.0, Thomas 1.0 Jaguars 24, Opponents 28

**TACKLES (Solo-Assists-Total):** Peterson (87-80-167), Ayodele (97-53-150), Darius (65-53-118), Stroud (82-19-101), Mathis (72-19-91), Henderson (60-17-77), Cooper (37-37-74), Clark (38-35-73), Bryant (59-12-71), Brackens (41-12-53), Spicer (24-13-37), Douglas (27-4-31), Craft (25-5-30), Meier (25-5-30), Slaughter (14-11-25), Barnes (13-2-15), Thomas (7-5-12), A. Mitchell (7-3-10), K. Mitchell (3-7-10), Trapp (3-2-5), Leonard (4-0-4), McCree (0-2-2), Franklin (1-0-1), Adams (0-1-1)

#### **USUAL STARTING LINEUP**

#### **OFFENSE**

QB	Byron Leftwich (13)
-	Mark Brunell (3)
RB	Fred Taylor (16)
FB	Marc Edwards (16)
WR	Jimmy Smith (12)
	Matthew Hatchette (4)
WR	Troy Edwards (11)
	J.J. Stokes (3)
TE	Kyle Brady (15)
LT	Mike Pearson (16)
LG	Vince Manuwai (14)
	Jamar Nesbit (2)
С	Brad Meester (16)
RG	Chris Naeole (16)
RT	Maurice Williams (16)

#### DEFENSE

LE DT DT RE OLB	Tony Brackens (15) Marcus Stroud (16) John Henderson (16) Hugh Douglas (16) Akin Ayodele (16)
MLB	Mike Peterson (16)
OI B	Danny Clark (9)
OLD	T.J. Slaughter (3) Keith Mitchell (2)
LCB	Fernando Bryant (16)
RCB	Rashean Mathis (10)
FS	Jason Craft (6) Deke Cooper (10)
SS	Rashean Mathis (6) Donovin Darius (16)

PASSING	ATT	CMP	PCT	YDS	YDS/ATT	TD	INT	LG	SK/YDS	RTG
Leftwich	418	239	57.2	2,819	6.74	14	16	84t	19/90	73.0
Brunell	82	54	65.9	484	5.90	2	0	65t	9/46	89.7
Garrard	12	9	75.0	86	7.17	1	0	28	0/0	122.2
Toefield	2	1	50.0	32	16.00	0	0	32	0/0	95.8
Royals	1	0	0.00	0	0.00	0	1	0	0/0	0.0
Jaguars Opponents	515 510	303	58.8 59.4	3,421 3,385	6.64 6.64	17 23	17 15	84t 75t	28/136 24/134	76.0 82.0





- 0		7			` '		•	
Н	EAD I	COAC	CH: J	ACK I	DEL R	10		

<u>RESULT</u>

ATT.

**OPPONENT** 

DATE

Sept. 12	at	Buffa		1	W, 1	3-10	72	,389
Sept. 19		Denv			W, '	7-6	69	,127
Sept. 26	at	Tenn			W. 1	5-12	68	,932
Oct. 3	o.t	India	'		L, 17 L, 21	'-24 24		3,114
Oct. 10 <b>Oct. 17</b>	at	San I <b>Kans</b>			W, 2			2,101 <b>,413</b>
Oct. 17	at	India			W, 2	7-24		,615
Oct. 31	at	Hous			Ĺ, 6	-20	70	,502
Nov. 14		Detro			W, 23-1		66	,431
Nov. 21		Tenn			L, 15			7,703
Nov. 28 Dec. 5	at	Minn Pittsl			L, 16 L, 16			4,004 5,877
Dec. 12		Chica			W. 2	2-3		,572
Dec. 19	at	Gree		,	W, 2 W, 2	3-25		,437
Dec. 26		Hous			L, 0	-21	66	5,227
Jan. 2	at	Oakla			W, 1	3-6	41	,112
			· TV I	otac	Kout <b>JAGU</b>	ARS	ΩI	PP.
TOTAL FI	RST	DOWN	IS		27			90
Rushing					88			33
Passing					16			81
Penalty			/		31	)		26
Third D			/Att.		80/2			205
Third D Fourth			ο / Λ++		36 10/			1.0 ′10
Fourth			C/ALL	•	55			0.0
POSSESS					30:			:32
TOTAL N					5,0		5,1	134
Average		Game			313			0.9
Total Pl Average		Dlav			99 5.			72 .3
NET YARI			IG		1.8			.3 <b>777</b>
Average					115			1.1
Total Ři					44			38
NET YARI					3,1			357
Average					197			9.8
Sacked, Gross Y			L		32/ 3,3	156 15		'217 574
Attemp			ions		513/	305		/306
Comple					59			1.6
Had Int					1		_ 1	6
PUNTS/A					84/4		74/	44.1
NET PUN PENALTIE					84/3 109/	0.0 0.0	/4/ 110	35.1 /966
FUMBLES			OST		23/	11	30	/12
TOUCHDO					20			1
Rushing					9			7
Passing					1'			8
Returns			_		0			6
BY PERIO	<u>DS</u>	<u>1</u> 35	<u>2</u> 75		<u>3</u> 56		<u>)T</u> 6	PTS 261
Jaguars Opponent	s	61	86		34		0	280
SCORING		D RU		RT	PAT	FG	<u>s</u>	TP
Scobee		<u>0 0</u>	0	0	21/21	2 <del>4/</del> 31	0	93
J. Smith		6 0	6	0	,	,	0	36
G. Jones	;	3 3 2	0	0			0	18
Taylor			1	0			0	18
Wilford Hankton		2 0 2 0	2	0			0	14 12
Leftwich	:	2 2	0	0			0	12
R. William		1 0	1	Ö			Ö	10
B. Jones		1 0	1	0			0	8
Brady		1 0	1	0			0	6
T. Edward		1 0	1	0			0	6
FuMafala Garrard		1 1 1 1	0	0			0	6
Toefield		1 0	1	0			0	6
Wrighster		1 0	i	0			0	6
Favors	1	0 0	0	0			1	2
D. Smith		0 0	0	0	01/01	0//01	1	2
Jaguars		6 9	17	0	21/21	24/31	2	261
	e 2							
Opponent	s 3	81 7	18	0	27/28	21/28	U	280

RECORD: 9-7 (.563)
--------------------

141					
RUSHING Taylor Toefield G. Jones Leftwich Garrard Fuamatu-Ma'afa T. Edwards Jaguars Opponents	NO 260 51 62 39 12 ala 20 2 446 438	YDS 1,224 169 162 148 76 69 2 1,850 1,777	AVG 4.7 3.3 2.6 3.8 6.3 3.5 1.0 4.1 4.1	LG 46 16 12 17 12 10 2 46 47	TD 2 0 3 2 1 1 0 9 7
RECEIVING Smith T. Edwards Taylor Toefield Williams Wilford Yoder Brady Wrighster Hankton M. Edwards B. Jones Fuamatu-Ma'afa G. Jones Allen Lewis Leftwich Jaguars Opponents	NO 744 50 36 28 277 199 144 140 99 7 6 6 ala 4 3 2 1 1 305 306	YDS 1,172 533 345 151 268 271 157 103 69 81 41 84 19 13 8 4 -7 3,315 3,574	15.8 10.7 9.6 5.4 9.9 14.3 11.2 7.4 6.9 9.0 5.9 14.5 4.8 4.3 4.0 -7.0 10.9 11.7	LG 65 36 64t 16 26 46 56 21 12 14t 15 26t 8 9 5 4 -7 65 54	TD 6 1 1 1 2 0 1 1 2 0 0 0 0 0 0 17 18
INTERCEPTION Darius Mathis Grant Washington Cooper D. Smith Jaguars Opponents	S NO 5 5 2 2 1 1 16 11	YDS 80 42 4 0 0 126 163	AVG 16.0 8.4 2.0 0.0 0.0 7.9 14.8	LG 37 21 4 0 0 0 37 43t	TD 0 0 0 0 0 0 0 0
PUNTING NO Hanson 84 Jaguars 84 Opponents 74	3,592 3, <b>592</b>	42.8 3 42.8 3	NET TB 35.5 9 85.5 9 85.1 13	IN LG 28 69 28 69 19 80	0 <b>0</b>
PUNT RET. Lewis Allen T. Edwards Mathis Jaguars Opponents	23 15 3 1 <b>42</b>	FC 7 22 2 14 1 26 0 8 10 40 13 42	7 9.9 4 9.6 5 8.7 8.0 <b>5 9.6</b>	50 32 14 8 <b>50</b>	TD 0 0 0 0 0 0 2
KICKOFF RET. Lewis T. Edwards Allen G. Jones Toefield Brady M. Edwards Jaguars Opponents	NO 21 15 11 5 3 1 1 5 <b>7</b>	YDS 386 335 210 90 43 15 8 1,087 995	AVG 18.4 22.3 19.1 18.0 14.3 15.0 8.0 19.1 19.9	LG 26 45 25 23 19 15 8 45 52	TD 0 0 0 0 0 0 0 0
2-POINT CON\ Wilford	/ERSION	IS: R. W	illiams 2	2, B. Jo	nes,

## STANDINGS: 2ND, AFC SOUTH

<u>FGs</u>	<u>1-19</u>	20-29	<u>30-39</u>	<u>40-49</u>	50+
Scobee	0/0	10/10	8/11	5/7	1/3
Jaguars	0/0	10/10	8/11	5/7	1/3
Opponents	0/0	9/9	7/10	5/8	0/1

**Scobee:** (25G, 27G) ( ) ( ) (35N, 48G, 42G, 22G) ( ) (51N) (26G, 32G, 26G, 53G) (44G, 49N, 36G) (31G) (35G, 48G, 44N) (33G, 32G, 42G) (32N, 20G, 29G, 36G, 60N) (30G, 25G) ( ) (31N) (26G, 22G)

**Opponents:** (42N, 25G) (44G, 22G, 51N) (26G, 40G) (46G) (21G, 28G) (31G, 42N) (34G) (38G, 21G) (32N, 21G) (41G) (25G, 33G) (37G) (47N, 42G) (35G, 31N) (34B) (35G, 27G)

SACKS: Favors 5.5, Henderson 5.5, Peterson 5.0, Stroud 4.5, McCray 3.5, Gildon 3.0, Ayodele 2.0, D. Smith 2.0, Barnes 1.0, Cooper 1.0, Grant 1.0, Patterson 1.0, Meier 0.5, Ransom 0.5

Jaguars 37, Opponents 32

**TACKLES (Solo-Assists-Total):** Peterson (102-76-178), Ayodele (82-49-131), Darius (78-47-125), Henderson (78-20-98), Washington (65-21-86), Grant (63-21-84), Stroud (63-17-80), D. Smith (43-35-78), Mathis (54-17-71), Favors (27-12-39), Cooper (23-12-35), Meier (21-12-33), McCray (21-6-27), Bolden (22-3-25), Hendricks (13-10-23), Gildon (16-3-19), Thomas (14-2-16), Ransom (9-7-16), Barnes (5-5-10), Patterson (2-6-8), Spicer (5-2-7), Blade (4-1-5), Green (2-0-0), Maddox (1-0-1)

#### **USUAL STARTING LINEUP**

#### **OFFENSE**

QB	Byron Leftwich (14)
RB	Fred Taylor (14)
FB	Marc Edwards (5)
WR WR TE	Greg Jones (3) Jimmy Smith (16) Reggie Williams (15) Kyle Brady (8) Todd Yoder (8)
LT	George Wrighster (3) Ephraim Salaam (12) Mike Pearson (4)
LG	Vince Manuwai (16)
C	Brad Meester (16)
RG	Chris Naeole (16)
RT	Maurice Williams (16)

#### DEFENSE

LE	Rob Meier (8) Bobby McCray (7)
	Paul Spicer (2)
DT	Marcus Stroud (16)
DT	John Henderson (16)
RE	Greg Favors (11)
	Lionel Barnes (3)
OLB	Akin Ayodele (16)
MLB	Mike Peterson (16)
OLB	Daryl Smith (13)
LCB	Rashean Mathis (16)
RCB	Dewayne Washington (16)
FS	Deon Grant (16)
SS	Donovin Darius (16)

PASSING	ALL	CMP	PUI	<u> 105</u>	105/AII	Iυ	<u>INI</u>	LG	3K/YUS	RIG
Leftwich	441	267	60.5	2,941	6.67	15	10	65	25/114	82.2
Garrard	72	38	52.8	374	5.19	2	1	36t	6/35	71.2
Toefield	0	0	0.00	0	0.00	0	0	0	1/7	0.0
Jaguars	513	305	59.5	3,315	6.46	17	11	65	32/156	80.7
Opponents	497	306	61.6	3,574	7.19	18	16	54	37/217	82.0

Jaguars 4-4, Opponents 2-3





HEAD COACH: J	ACK DEL RIO	RI	ECORD: 12	?-4 (.750)		STANDINGS: 2nd, AFC SOUTH	_
DATE Sept. 11 Sept. 18 Sept. 18 Sept. 25 Sept. 25 Sept. 25 Sept. 25 Sept. 25 Sept. 26 Sept. 27 Sept. 27 Sept. 28 Sept. 2	RESULT 65,204 L, 3-10 56,460 W, 26-20 (OT) 77,422 L, 7-20 66,045	RUSHING Taylor G. Jones Garrard Pearman	194 7 151 5 31 1	DS         AVG           87         4.1           75         3.8           72         5.5           49         3.8	LG TD 71t 3 27 4 28 3 45 1	Scobee 0/0 9/9 7/8 5/10 Jaguars 0/0 9/9 7/8 5/10	50+ 2/3 2/3 1/1
Oct. 9 Cincinnati	W, 23-20 66,137 W, 23-17 (OT) 63,891 L, 21-24 65,251 W, 21-14 64,613 W, 30-3 66,107	Toefield Leftwich M. Jones Wimbush Williams	36 1 31 6 12 5	42 3.9 67 2.2 51 4.3 12 4.0 3 1.5	32t 4 9 2 25 0 7 1 10 0	Scobee: (23G, 41G, 43N, 29G, 41G) (42N, 28G) (; 40G) () (32G, 51G, 53G) (23G) (49N, 44N) () (48G, 26G) (31G) (30G, 38N) (24G, 29G) (27G) (52N, 3(40N, 26G) (46G, 38G)	33G,
Nov. 20 at Tennessee Nov. 27 at Arizona Dec. 4 at Cleveland Dec. 11 Indianapolis Dec. 18 San Francisco	W, 31-28 69,149 W, 24-17 37,198 W, 20-14 70,941 L, 18-26 67,164	Gray Jaguars Opponents	3 <b>502</b> 1, <b>434</b> 1,	1 0.3 959 3.9 709 3.9 DS AVG	3 0 71t 18 51 4 LG TD	Opponents: ( ) (41G) (35G, 25G) (41N, 46B, 33G, 4 (31G, 48G) (29G, 46N) (41G) ( ) (41G) ( ) (43N, 4 (34N) (40G, 34G, 38G, 46G) (35G, 47G, 33G) (37G, 938N, 48N) ( )	42G)
Dec. 24 at Houston Jan. 1 Tennessee Jan. 7 at New England	W, 38-20 70,025 W, 40-13 65,485	Smith	70 1, 41 6 36 4 35 4	023 14.6 81 16.6 32 12.0 45 12.7 40 7.5	45t 6 39 7 42 5 41 0 19 0	SACKS: Hayward 8.5, Spicer 7.5, Peterson 6.0, M 6.0, McCray 5.5, D. Smith 4.0, Henderson 3.0, Ayo 2.5, Grant 1.5, Stroud 1.0, Maddox 1.0, Cousin 0.5 Jaguars 47, Opponents 32	
TOTAL FIRST DOWNS Rushing Passing Penalty Third Down: Made /Att. Third Down Pct. Fourth Down: Made/Att. Fourth Down Pct.	301 273 97 79 170 158 34 36 93/225 67/205 41.3 32.7 4/10 4/14 40.0 28.6	Brady Wrighster Taylor G. Jones Wimbush B. Jones Toefield Hankton	18 1 13 1 13 8 10 6 5 2 3 4 3 3	57 8.7 20 9.2 33 6.4 65 6.5 26 5.2 49 16.3 17 5.7 15 5.0	33 1 27 2 13 0 10 0 6 0 41 0 11 0 8 0	TACKLES (Solo-Assists-Total): Peterson (104-86-1 D. Smith (68-49-117), Ayodele (62-38-100), Grant 21-90), Henderson (62-21-83), Cooper (52-28-Wright (50-28-78), Mathis (46-24-70), Stroud (42-66), Spicer (43-13-56), Cousin (31-25-56), Hayw (39-10-49), Meier (35-12-47), Sensabaugh (21-10-McCray (20-3-23), Wiley (7-4-11), Darius (6-2-7), Gilbert (4-3-7), Favors (1-4-11)	(69- -80), 2-24- vard -31), 2-8), 4-5),
POSSESSION AVG. TOTAL NET YARDS Average per Game Total Plays Average Per Play	<b>31:33 28:27 5,149 4,655</b> 321.8 290.9 1,021 963 5.0 4.8	Manuwai Jaguars Opponents INTERCEPTION	283 3, 285 3,	-1 -1.0 352 11.8 223 11.3 DS AVG	-1 0 45t 21 83t 22 LG TD	Richardson (3-1-4), Maddox (3-1-4), Starks (3- Winborn (2-0-2), Roberson (1-1-2), Davis (1-0 Sorensen (1-0-1), Chase (0-1-1)	
NET YARDS RUSHING Average per Game	<b>1,959 1,709</b> 122.4 106.8	Mathis Cousin	5 4	79 15.8 18 4.5	41t 1 14 0	OFFENSE	
Total Rushes NET YARDS PASSING Average per Game Sacked/Yards Lost Gross Yards Attempts/Completions Completion Pct. Had Intercepted	<b>3,190 2,946</b> 199.4 184.1 32/162 47/277 3,352 3,223 487/283 482/285 58.1 59.1 6 19	Peterson Grant Wright Cooper Smith Jaguars Opponents	3 2 2 1 1 1 19 1	54 18.0 29 9.7 4 2.0 0 0.0 0 0.0 84 9.7 70 15.0	26t 1 29 0 4 0 0 0 0 0 41t 2 37 0	QB Byron Leftwich (11) David Garrard (5) RB Fred Taylor (11) LaBrandon Toefield (2) FB Greg Jones (13) WR Jimmy Smith (16) WR Reggie Williams (7)	
PUNTS/AVERAGE NET PUNTING AVERAGE PENALTIES/YARDS FUMBLES/BALLS LOST TOUCHDOWNS	83/42.4 88/42.8 83/36.9 88/36.7 121/1006 130/105 27/11 21/9 42 30	Opponents 8	2 3,517 42 2 3,517 42 8 3,763 42		22 75 1	Ernest Wilford (8)  TE Kyle Brady (14)  George Wrighster (6)  LT Khalif Barnes (12)  Mike Pearson (2)  Ephraim Salaam (2)	
Rushing Passing Returns  BY PERIODS 1 2 Jaguars 67 70	18 4 21 22 3 4 3 4 3 4 0T PTS 113 99 12 361	PUNT RET. Pearman Owens Mathis Jaguars Opponents	NO FC 49 15 3 0 1 0 53 15 29 15	YDS AVG 410 8.4 6 2.0 -1 -1.0 415 7.8 236 8.1	24 0 6 0 -1 0	LG Vince Manuwai (16) C Brad Meester (12) Dennis Norman (4) RG Chris Naeole (15) RT Maurice Williams (16)	
Opponents         30         117           SCORING Scobee         TD RU O O O O O O O O O O O O O O O O O O	36 86 0 265  PAT FG S TP 38/39 23/30 0 107 0 42 0 36 0 30 0 24 0 24 0 20 0 18 0 12 0 12 0 12 0 6 0 6 0 6 0 6 38/39 23/30 0 381	KICKOFF RET. Wimbush Pearman Alexis Brady G. Jones Jaguars Opponents 2-POINT CONV Jaguars 1-1, 0	39 9 8 1 1 3 1 3 50 1, 56 1,		LG 91t 1 34 0 31 0 24 0 0 0 91t 1 85 0	DEFENSE  LE Reggie Hayward (15) DT Marcus Stroud (16) DT John Henderson (15) RE Paul Spicer (14) OLB Akin Ayodele (11) MLB Mike Peterson (16) OLB Daryl Smith (16) LCB Rashean Mathis (16) RCB Kenny Wright (16) DB Terry Cousin (5) FS Deon Grant (16) SS Donovin Darius (2) Deke Cooper (12) Gerald Sensabaugh (2)	
Jaguars 42 18 21 3 Opponents 30 4 22 4	29/30 20/27 0 269  PASSING Leftwich 3 Garrard 1 Gray M. Jones	CMP PCT 175 57.9 58 98 58.3 4 8 57.1 3 2 66.7 283 58.1	2,123 7. 1,117 6 100 7. 12 4 3,352 6.	.03 15 .65 4 .14 2 .00 0	5 45t 23 1 37 8 0 26 0 6 6 45t 32	K/YDS RTG 3/110 89.3 8/45 83.9 1/7 119.0 0/0 74.3 2/162 88.4 7/277 78.0	

**RESULT** 

W, 24-17 W, 9-0

L. 14-21

L, 30-36 (OT)

W, 41-0

L, 7-27

W, 13-6

W. 37-7

L, 10-13

W, 26-10

L, 24-27

W, 24-10

W, 44-17

L, 17-24

L, 21-24

L, 30-35

**JAGUARS** 

127

147

85/217

39.2

50.0

32:11

5.423

338.9

989

5.5

2.541

158.8

513

2.882

180.1

30/178

3.060

446/266

59.6

14

73/40.0

73/33.4 97/806

16/9

42

23

17

107

41/41 26/32 0

31/31 17/24 0 274

<u>3</u>

ATT.

67,164 67,164

57,041

89,450

66,604

70,035

69,249

**66,524** 65,918

67,164

63,608

73,160

67,164

69,143

67,164

77,500

<u>OPP.</u>

259

94

143

63/227

36.6

4/14

28.6

27:49

4,538

283.6

978

4.6

1.460

91.3

420

3,078

192.4

35/200

3.278

523/294

56.2

20

90/41.4

90/35.8

80/684

12/4

32

14

12

6

<u>S</u> 0

0 96

0 24

0 24

371

36

18

12

12

12

6

371

Collier

M. Owens

Toefield

Jaguars

Opponents



HEVD	CUV	LH-	<b>JACK</b>	NFI	DIU
TE/AU	$\mathbf{L}_{\mathbf{L}}\mathbf{L}_{\mathbf{L}}\mathbf{L}_{\mathbf{L}}$	леп:		UEL	КШ

**OPPONENT** 

Indianapolis

Washington

Philadelphia

Tennessee

N.Y. Giants

Indianapolis

New England

Kansas City

Tennessee

Houston

Buffalo

Miami

N.Y. Jets

Houston

Dallas Pittsburgh

DATE

Oct. 1

Oct. 8

Oct. 22

Oct. 29

Nov. 5

Nov. 12

Nov. 20

Nov. 26

Dec. 10

Dec. 17

Dec. 24

Dec. 31

Rushing

Passing

Penalty

Dec. 3

Sept. 10

**Sept. 18** Sept. 24

at

at

at

at

at

**TOTAL FIRST DOWNS** 

Third Down Pct.

Fourth Down Pct.

Average per Game

Average Per Play

**NET YARDS RUSHING** 

Average per Game

**NET YARDS PASSING** 

Att./Completions

Completion Pct.

Had Intercepted

**PUNTS/AVERAGE** 

**NET PUNTING AVE.** 

PENALTIES/YARDS

**TOUCHDOWNS** 

Rushing

Passing

Returns

**BY PERIODS** 

Jaguars

Opponents

**SCORING** 

Jones-Drew

R. Williams

Wrighster

Leftwich

Wilford

Pearman

Lewis

Starks

**Jaguars** 

Scobee

Taylor M. Jones

Grav

**FUMBLES/BALLS LOST** 

72

61

TD RU

13

0 4 0

0 3

2

Ō

0

1

0 0

42 23 17

Opponents 32 14 12 6

0 0 0

16

112

PA

4 0

0 0

2 0

0

0

0

n

2

Average per Game Sacked/Yards Lost

POSSESSION AVG.

**TOTAL NET YARDS** 

Total Plays

Total Rushes

**Gross Yards** 

Third Down: Made /Att.

Fourth Down: Made/Att.

RUSHING Taylor Jones-Drew Garrard Pearman Leftwich R. Williams Gray Toefield Alexis Wimbush M. Jones Jaguars Opponents		NO 231 166 47 19 25 7 2 10 3 1 2 513 420	2	YDS 1,146 941 250 89 41 33 26 22 5 3 -15 2,541	I	5. 5. 4. 1. 37. 5. 3.	0 7 3 7 6 7 .0 2 7 0 5	76 74 20 12 7 10 17 12 3 3 -6 40	t	TD 5 13 0 1 2 0 0 0 0 0 0 0 2 3	3
RECEIVING R. Williams Jones-Drew M. Jones Wrighster Wilford Taylor Lewis Hankton Brady Wimbush Pearman Jaguars Opponents		NO 52 46 41 39 36 23 13 5 4 2 266 294		YDS 616 436 643 353 524 242 126 48 37 23 12 3,060	)	11 9. 15 9. 14 10 9. 7. 6. 11	.8 5 .7 1 .6 .5 7 6 4 8 0 <b>.5</b>	LG 48 51 49 23 41 36 31 15 13 9 7 <b>51</b> 68	t :	TD 42 43 21 10 00 01 17 12	,
INTERCEPTION Mathis Grant Sensabaugh Starks Cousin Peterson Greisen D. Smith B. Williams Webb Ingram Jaguars Opponents	<u>ONS</u>	NO 8 2 2 1 1 1 1 1 1 1 1 20 14		YDS 146 25 8 55 16 15 6 4 1 0 280 222		18 12 4. 55 16 15 6. 4. 1. 0. 14	.3 .5 .0 .0 .0 .0 .0 .0	55 24 8 55 16 15 6 4 4 1 0 <b>55</b> 83	t	TD 0 0 0 1 0 0 0 0 0 0 0 0 0 0 0 0 0 0 0	<u>)</u>
PUNTING Hanson Jaguars Opponents	NO 72 <b>73</b> <b>90</b>	<u>YD</u> 92,92 2,82 2,82 3,72	0 2 <b>0</b>	<u>AVG</u> 40.6 <b>40.0</b> <b>41.4</b>		.4 . <b>4</b>	TB 7 7 7	<u>IN</u> 20 <b>20</b> <b>25</b>	<u>LG</u> 58 <b>58</b> <b>73</b>	<u>B</u> 1 1 2	
PUNT RET. Pearman C. Owens Mathis Jones-Drew Toefield Jaguars Opponents	-	NO 32 9 2 1 1 45 29	FC 16 5 1 0 0 22 16	2	YDS 283 56 9 13 0 361 343		8.8 6.2 4.5 13.0 0.0 8.0 11.8		<u>.G</u> 29 13 9 13 0 <b>29</b> <b>32</b> t	0 0 0 0 0 0 0 0	<u> </u>
MICKOFF RE Jones-Drew Wimbush Brady Pearman	<u>T.</u>	NO 31 8 4 3		YDS 860 181 18 56		27 22 4. 18	.7 .6 5	93 33 9 22	t }	1 0 0 0	)

RECORD: 8-8 (.500)

STANDINGS: 3rd, Af	C	SUUTH
--------------------	---	-------

<u>FGs</u>	<u>1-19</u>	<u> 20-29</u>	<u>30-39</u>	<u>40-49</u>	<u>50+</u>
Scobee	0/0	5/6	7/7	14/18	0/1
Jaguars	0/0	5/6	7/7	14/18	0/1
Opponents.	0/0	7/7	3/6	7/10	0/1

**Scobee:** (35G, 49N) (31G, 32G, 42G) (24N, 49N) (46G, 43G, 41G) (43G, 40G) ( ) (40G, 27G) (47G, 21G, 39G) (44G) (39G, 24G, 23G, 48G) (42N, 27G) (48G) (48N, 48G, 34G, 46G) (43G) (53N) (33G)

**Opponents:** (32G, 36N) ( ) ( ) (44G, 37G, 37G) ( ) (38N, 43G, 21G) (25G, 28G) ( ) (25G, 32N, 52N, 28G) (40G) (21G, 42G) (42N, 42G) (41G) (44N, 27G) (48G, 49N) ( )

**SACKS:** McCray 10, Meier 5, Henderson 3.5, Spicer 3, Smith 3, Stroud 2.5, Hawkins 2, Pettway 2, Ingram 1.5, McDaniel 1, Gilbert 1, Stanley 0.5 **Jaguars 35, Opponents 30** 

**TACKLES (Solo-Assists-Total):** Smith (107-63-170), Ingram (67-50-117), Grant (61-24-85), Greisen (48-34-82), Mathis (54-17-71), Henderson (52-12-64), Williams (47-16-63), Darius (47-13-60), Spicer (47-12-59), McCray (42-7-49), Sensabaugh (33-14-47), Peterson (27-20-47), Meier (37-8-45), Cousin (30-12-42), Stroud (31-3-34), Starks (14-13-27), McDaniel (15-6-21), Wiley (14-5-19), Webb (13-3-16), Gilbert (12-4-16), Hawkins (7-1-8), Iwuh (4-3-7), Pettway (5-0-5), Fudge (5-0-5), Stanley (3-1-4), Cordova (3-0-3), Sorensen (2-0-2), Hayward (1-1-0)

#### **USUAL STARTING LINEUP**

#### **OFFENSE**

QB	Byron Leftwich (6)
RB FB WR	David Garrard (10) Fred Taylor (15) Derrick Wimbush (6) Reggie Williams (14)
WR	Ernest Wilford (12)
TE	Matt Jones (4) Kyle Brady (14) George Wrighster (10)
LT LG C RG RT	Marcedes Lewis (3) Khalif Barnes (15) Vince Manuwai (16) Brad Meester (16) Chris Naeole (16) Maurice Williams (16)

### DEFENSE

DE	Reggie Hayward (1)
DT	Bobby McCray (12) Marcus Stroud (11)
DT DE	Rob Meier (8) John Henderson (16) Paul Spicer (16)
OLB	Nick Greisen (10)
MLB OLB LCB RCB DB FS	Clint Ingram (11) Mike Peterson (5) Daryl Smith (16) Rashean Mathis (16) Brian Williams (15) Terry Cousin (4) Deon Grant (16)
SS	Donovin Darius (10) Gerald Sensabaugh (7)

<b>PASSING</b>	ATT	CMP	PCT	YDS	YDS/ATT	TD	INT	LG	SK/YDS	RTG
Garrard	241	145	60.2	1,735	7.20	10	9	49	20/119	80.5
Leftwich	183	108	59.0	1,159	6.33	7	5	51t	9/48	79.0
Gray	22	13	59.1	166	7.55	0	0	32	1/11	82.8
M. Jones	0	0		0		0	0		0/0	
Jaguars	446	266	59.6	3,060	6.86	17	14	51t	30/178	80.0
Opponents	523	294	56.2	3,278	6.27	12	20	68t	35/200	66.8

8

4

1,136

2-POINT CONVERSIONS: Jaguars 0-1, Opponents 0-0

49

60

8.0

4.0

9.0

23.2

Ŏ

0

U

0

93t





HEAD COACH:	RECORD: 11-5 (.688)						STANDINGS: 2nd, AFC SOUTH							
DATE OPPONENT Tennessee	<u><b>RESULT</b></u> L, 10-13	<b>ATT.</b> 65,437	RUSHING Taylor	<u>NO</u> 223	<u>YDS</u> 1,202	<u>AVG</u> 5.4	<u>LG</u> 80t	<u>TD</u> 5	<u>FGs</u> Scobee	<u>1-19</u>	20-29 6/6	30-39 3/3	40-49 3/4	<u><b>50+</b></u> 0/0
Sept. 16 Atlanta •	W, 13-7	61,821	Jones-Drew	167	768	4.6	57t	9	Carney	2/2	3/3	3/3	1/3	0/0
Sept. 23 at Denver Oct. 7 at Kansas City	W, 23-14 W, 17-7	76,463 76,917	Garrard G. Jones	49 42	185 119	3.8 2.8	19 11	1 2	Jaguars	2/2 0/0		6/6 7/8	4/7 6/8	0/0 0/1
Oct. 7 at Kansas City Oct. 14 Houston •	W, 17-7 W, 37-17	63,715	Gray	19	57	2.o 3.	15	0	Opponents	0/0	3/6	1/0	0/0	0/1
Oct. 22 Indianapolis	L. 7-29	67,164	Northcutt	6	27	4.5	8	0	Scobee: (22G					
Oct. 28 at Tampa Bay Nov. 4 at New Orleans	<b>W, 24-23</b> L, 24-41	<b>65,133</b> 70,009	Toefield R. Williams	13 1	27 8	2.1 8.0	7 8	1 0	22G, 23G, 200	G) (46N	i, 47G) (210	6, 20G, 33	3G) (36G)	()()
Nov. 11 at Tennessee	W, 28-13	69,143	Podlesh	2	-2	-1.0	0	Ō	Jaguars: (22					
Nov. 18 San Diego Nov. 25 Buffalo •	W, 24-17 W, 36-14	66,732 64,546	Jaguars Opponents	522 390	2,391 1,605		80t 42	18 12	(42N, 37G) ( ) 20G) (46N, 47					6, 23G,
Dec. 2 at Indianapolis	L, 25-28	57,302		370	r						,			
Dec. 9 Carolina	W, 37-6	66,090	RECEIVING	<u>NO</u> 45	<u>YDS</u> 518	<u>AVG</u> 11.5	<u>LG</u> 35	<u>TD</u>	Opponents: ( 33G) (36G, 20					
Dec. 16 at Pittsburgh Dec. 23 Oakland	W, 29-22 W, 49-11	58,793 66,905	Wilford Northcutt	45 44	601	13.7	55t	3 4	(36G, 49G) (2					, 346)
Dec. 30 at Houston	L, 28-42	70,660	Jones-Drew	40	407	10.2	43	0						
Jan. 5 at Pittsburgh Jan. 12 at New Englan	W, 31-29 d L, 20-31	63,629 68,756	R. Williams Lewis	38 37	629 391	16.6 10.6	80t 25	10 2	SACKS: Spice McCray 3, St					
· TV bla	ickout		M. Jones	24	317	13.2	48	4	1.5, Cousin 1	, Durar				
TOTAL FIRST DOWNS	JAGUARS 328	<u>OPP.</u> 286	Wrighster G. Jones	17 11	123 99	7.2 9.0	36 27	1 2	Pettway 1, TE Jaguars 37, 0		nte 31			
Rushing	127	92	Estandia	9	136	15.1	30	0	Jaguai 3 37, V	oppone	111.5 51			
Passing	180	181 13	Taylor	9 8	58 81	6.4	18	0 1	TACKLES (S					
Penalty Third Down: Made/Att.	21 100/219	80/201	Angulo Broussard	4	126	10.1 31.5	22 56	i	Smith (79-38 25-82), Dura					
Third Down Pct.	45.7	39.8	Smolko	1	5	5.0	5	0	Mathis (47-2)	0-67), (	Cousin (41	-24-65), I	ngram (	41-24-
Fourth Down: Made/Att. Fourth Down Pct.	19/33 57.6	11/23 47.8	Toefield <b>Jaguars</b>	1 <b>288</b>	4 3,495	4.0 <b>12.1</b>	4 <b>80</b> t	0 <b>28</b>	65), Spicer ( (21-16-37), S					
POSSESSION AVG.	32:08	27:52	Opponents	319	3,660		58t	20	McCray (19-	5-24),	Glenn (13	-6-19), Iv	wuh (10	-7-17),
TOTAL NET YARDS Average per Game	<b>5,719</b> 357.4	<b>5,021</b> 313.4	INTERCEPTION	חוג אח	YDS	AVG	LG	TD	Starks (11-5- Mincey (7-5-					
Total Plays	1,022	970	Nelson	5	76	15.2	37	0	Sensabaugh	(4-4-8)	, Pettway I	4-3-7), T	hompsor	1 (6-0-
Average Per Play	5.6	5.2 <b>1,605</b>	Knight	4 3	31 10	7.8 3.3	15 6	0 0	6), Thomas (2	2-3-5), 1	McDaniel (4	4-0-4), Or	r (2-1-3)	
NET YARDS RUSHING Average per Game	<b>2,391</b> 149.4	100.3	B. Williams Ingram	3 1	39	39.0	o 39t	1		HISHA	L STARTIN	G I INFIII	D	
Total Rushes	522	390	Glenn	1	28	28.0	28t	1		OJOA			_	
NET YARDS PASSING Average per Game	<b>3,328</b> 208.0	<b>3,416</b> 213.5	Mathis Peterson	1 1	23 12	23.0 12.0	23 12	0 0			OFFENS	E		
Sacked/Yards Lost	31/167	37/244	Cousin	1	9	9.0	9	0		QB	David Ga		)	
Gross Yards Att./Completions	3,495 469/288	3,660 543/319	Starks Durant	1 1	7 2	7.0 2.0	7 2	0 0		RB	Quinn Graph Fred Tayl			
Completion Pct.	61.4	58.7	Fudge	i	0	0.0	0	0		FB	Greg Jon	es (11)	,	
Had Intercepted PUNTS/AVERAGE	8 <b>54/41.6</b>	20 <b>66/43.5</b>	Jaguars	20 8	237 215	11.9 26.9	39t 75t	2 1		WR WR	Ernest W Dennis N			
NET PUNTING AVE.	54/36.9	66/37.6	Opponents			20.7	/31	•			Reggie W	/illiams (	6)	
PENALTIES/YARDS FUMBLES/BALLS LOST	76/594 18/13	82/636 20/10		NO YDS 54 2,249		NET TB 2	<u>IN</u> Lo	<b>G B</b> 6 0		TE TE	Marcedes George V			
TOUCHDOWNS	50	35	Jaguars	54 2.24	9 41.6	36.9 2				LT	Khalif Ba	rnes (14)		
Rushing	18 28	12 20	Opponents	66 2,86	8 43.5	37.3 4	24 7	0 0		LG C	Vince Ma Brad Mee			
Passing Returns	28 4	3	PUNT RET.	NO	FC Y	DS AVG	LG	TD			Dennis N	orman (5		
BY PERIODS 1 2	2 4	OT PTS	Northcutt	26	13 2	9.2	37			RG	Chris Nac Maurice \		(10)	
Jaguars 92 108 Opponents 47 104	76 135 67 86	0 411 0 304	Jones-Drew Hawkins	3 1		28 9.3 0 0.0	17 0	0 0		RT	Tony Pas		(10)	
SCORING TD RU PA RT			Nkang	1	0	0.0	0	0				_		
Scobee 0 0 0 0		13 0 62	C. Owens Starks	1 0		0 0.0 56	0 56	0 0			DEFENS		>	
Jones-Drew 10 9 0 1 Williams 10 0 10 0		0 60 0 60	Jaguars	32	14 3	324 10.1	56	0		LE	Reggie H Bobby Mo		10)	
Carney 0 0 0 0	,	1 0 47	Opponents	28	4 2	218 7.8	24	0		DT	Marcus S	troud (9)		
Taylor 5 5 0 0 G. Jones 4 2 2 0		0 30 0 24	KICKOFF RET		YDS	AVG	LG	TD		DT	Rob Meie John Her		15)	
M. Jones 4 0 4 0		0 24	Jones-Drew C. Owens	31 5	811 94	26.2 18.8	100t 31	1 0		RE	Paul Spic	er (12)	13)	
Northcutt 4 0 4 0 Wilford 3 0 3 0		0 24 0 18	Starks	5	81	16.2	22	0		OLB	Clint Ingr Justin Du			
Lewis 2 0 2 0		0 10	Toefield	3	57	19.0	26	0		MLB	Mike Pete		)	
Garrard 1 1 0 0		0 8	Wrighster Broussard	2 1	35 20	17.5 20.0	29 20	0 0		OLB	Daryl Sm			
Angulo 1 0 1 0 Broussard 1 0 1 0		0 6 0 6	Landri	1	0	0.0	0	0		LCB RCB	Rashean Brian Wil			
Glenn 1 0 0 1		0 6	Smolko <b>Jaguars</b>	1 <b>49</b>	12 <b>1,110</b>	12.0 <b>22.7</b>	12 <b>100</b> t	0 <b>1</b>			Aaron Gle	enn (4)		
Ingram 1 0 0 1 D. Smith 1 0 0 1		0 6 0 6	Opponents	67	1,323		104t	2		FS SS	Reggie N Sammy k			
Toefield 1 1 0 0		0 6	2-POINT CON	IVERSION	IS: Garra	ard				55	Gerald Se			
Wrighster 1 0 1 0 0 6  Jaguars 50 18 28 4 46/48 21/24 0 411  Jaguars 1-2, Opponents 3-3														
Opponents 35 12 20 3														
		ASSING AT			YDS/A		<u>INT</u>		SK/YDS RTG					
		arrard 32 ray 14			7.72 6.85		3 5	59t 80t	21/99 102.2 10/68 85.6					
	J	aguars 46	9 288 61.	4 3,495	7.45	5 28	8	80t	31/167 97.1					
	0	pponents 54	3 319 58.	7 3,660	6.74	4 20	20	bgt	37/244 76.1				_	



**HEAD COACH: JACK DEL RIO** 

DATE Sept. 7 Sept. 14 Sept. 21 Sept. 28 Oct. 5 Oct. 12 Oct. 26 Nov. 2 Nov. 9 Nov. 16 Nov. 23 Dec. 1 Dec. 7 Dec. 14 Dec. 18 Dec. 28	at	Tenne Buffal Indian House Pittsb Denve Cleve Cincir Detro Tenne Minne House Chica Greer Indian	napolis ton ourgh er land nati it essee esota ton go napolis	U, U, W, W, 30 W, U,	SULT 10-17 16-20 23-21 -27 (01 21-26 24-17 21-23 19-21 38-14 14-24 12-30 17-30 10-23 20-16 24-31 7-27	6 6 6 6 6 6 6 6 6 6 6 6 6 6 6 6 6 6 6	ATT. 69,143 65,167 65,938 64,061 65,908 75,674 64,775 64,238 52,631 65,258 65,064 70,809 61,736 65,457 65,648 71,366		
					GUARS 312 107 183 22 //213 40.8 4/24 58.3 19.1 ,005 ,005 ,774 10.9 426 ,332 ,08.3 //288 ,620 7/335 52.4 13 /43.3 /43.3 /43.3 /36.9 4/813 37 17	2	PP. 189 98 66 25 /200 1.0 /11 5.5 5.5 5.5 5.7 709 0.68 128 24.1 /191 777 777 3.9 13 /43.0 /36.8 /48 /48 /48 /48 /48 /48 /48 /4		
BY PERIO Jaguars Opponents		<u>1</u> 58 101	<u>2</u> 88 102	<u>3</u> 62 50	<u>4</u> 91 114	<u>OT</u> 3 0	PTS 302 367		
SCORING Scobee Jones-Dre Owens Williams Garrard M. Jones Lewis Mathis Northcutt G. Jones Pearman Porter Taylor Williamso Jaguars Opponents	(ew 1)	0 0 4 12 3 2 3 0 2 2 0 2 0 2 0 1 0 1 0 1 0 1 0	PA R1 0 0 0 2 0 0 1 3 0 0 0 2 0 2 0 2 0 2 0 1 0 1 0 1 0 15 3 25 2	33/3 33/3 40/4	3 19/: 3 19/:	25 0 0 0 0 0 0 0 0 0 0 0 0 0 0 0 0 0 0 0	TP 90 84 18 12 12 12 12 12 6 6 6 6 6 302 367		

RECORD: 5	-11 (.313)
-----------	------------

IVL	COIVD.	יוו ע.	1.010/		
RUSHING Jones-Drew Taylor Garrard Owens G. Jones Northcutt Washington Williamson Williamso Lemon Jaguars Opponents	NO 197 143 73 2 2 1 4 1 1 2 426 428	YDS 824 556 322 43 13 9 1 0 -3 1,774 1,709	AVG 4.2 3.9 4.4 21.5 6.5 9.0 2.3 1.0 0.0 -1.5 4.2 4.0	46t 34 24 41t 13 9 6 1 0 -1 46t 40t	TD 12 1 2 2 0 0 0 0 0 0 17 14
RECEIVING M. Jones Jones-Drew Northcutt Lewis Williams Walker Taylor G. Jones Porter Estandia Angulo Williamson Wrighster Owens Pearman Washington Garrard Jaguars Opponents	NO 65 62 44 41 37 16 16 13 11 10 8 5 2 2 1 1 1 335 297	YDS 761 565 545 489 364 217 98 116 181 113 63 30 35 17 23 9 -6 3,620 3,777	AVG 11.7 9.1 12.4 11.9 9.8 13.6 6.1 8.9 16.5 11.3 7.9 6.0 17.5 8.5 23.0 9.0 -6.0 10.8 12.7	LG 35 26 41 30t 32 32 17 22 33 23 17 10t 27 10 23t 9 -6 41 56t	TD 2 2 2 2 2 3 0 0 1 1 0 0 1 0 0 1 0 0 1 0 0 1 0 0 1 0 0 0 1 0 0 0 0 1 0
INTERCEPTIONS Mathis Sensabaugh Williams Nelson Harvey Jaguars Opponents	NO 4 4 2 2 1 13 13	YDS 151 38 31 0 0 220 181	AVG 37.8 9.5 15.5 0.0 0.0 16.9 13.9	LG 72t 23 27 0 0 <b>72t</b> 42	TD 2 0 0 0 0 2 1
PUNTINGNOWeatherford21Podlesh46Jaguars67Opponents67	YDS 915 1,989 <b>2,904</b> <b>2,878</b>	43.6 43.2 <b>43.3</b>	NET TB 37.7 3 36.6 5 36.9 8 36.8 7	IN LG 2 57 12 60 14 60 25 61	0 0 <b>0</b>
PUNT RET. Witherspoon Jones-Drew Northcutt Jaguars Opponents	17 7 5 <b>29</b>	FC YE 19 19 19 19 19 19 19 19 19 19 19 19 19	72 11.3 9 9.9 4 2.8 75 <b>9.5</b>	LG 38 15 9 38 28	TD 0 0 0 0
KICKOFF RET. Witherspoon Jones-Drew Williamson G. Jones Owens Reyes Jaguars Opponents	NO 52 13 4 2 2 1 74 51	YDS 1,,250 281 84 19 30 14 1,678 1,015	AVG 24.0 21.6 21.0 9.5 15.0 14.0 22.7 19.9	LG 51 33 26 10 20 14 51 52	TD 0 0 0 0 0 0 0
2-POINT CONVE	RSIONS	S: Jagua	rs 0-2, Op	ponents	s O-1

PASSING	ATT	CMP	PCT	YDS	YDS/ATT	TD	INT	LG	SK/YDS	RTG
Garrard	535	335	62.6	3,620	6.77	15	13	41	42/288	81.7
Lemon	2	0	0.0	0	0.00	0	0	0	0/0	39.6
Jaguars Opponents	537 445	335 297	62.4 63.9	3,620	6.74 8 12	15 25	13 13	41 56t	42/288 29/191	81.4 95.4

### STANDINGS: 4th, AFC SOUTH

FGs	1-19	20-29	30-39	40-49	50+
Scobee	0/0	7/7	3/6	5/7	4/5
Jaguars	0/0	7/7	3/6	5/7	4/5
Opponents	0/0	9/9	10/12	6/7	2/2

**Scobee:** (37N, 27G) (28G, 50G, 39G) (26G, 21G, 51G) (46G, 40G, 37G) () (48G) (38B, 53G) (52G, 26G) (34G) () (21G, 46N, 38N) (43N, 29G) (42G) (51N) (44G) ()

**Opponents:** (476) (21G, 45G) ( ) (27G, 47G) (38G, 23G) (39G) (32G, 20G, 42G) ( ) (33B) (32G) (54G, 32G, 22G) (38G, 50G, 20G) (22G, 36G, 35G) (22G, 23G, 38G) (30N, 45G) (32G, 48N, 41G)

SACKS: Hayward 4.5, Harvey 3.5, Spicer 3.5, Groves 2.5, Smith 2.5, Henderson 2.0, Ingram 2.0, Landri 2.0, Meier 2.0, Kennedy 1.0, Mathis 1.0, Mincey 1.0, Peterson 1.0, McDaniel 0.5

Jaguars 29, Opponents 42

**TACKLES (Solo-Assists-Total):** Peterson (88-51-139), Smith (89-41-130), Durant (81-32-113), B. Williams (78-11-90), Sensabaugh (70-12-82), Ingram (38-34-72), Nelson (45-19-64), Henderson (37-16-53), Spicer (34-16-50), Meier (31-14-45), Harvey (23-12-35), Mathis (33-0-33), Hayward (24-7-31), Florence (24-2-26), Landri (12-11-23), McDaniel (15-7-22), Prioleau (15-3-18), Groves (12-5-17), T. Williams (15-0-15), Kennedy (4-4-8), Witherspoon (7-0-7), Mincey (3-3-6), Iwuh (0-2-2)

#### **USUAL STARTING LINEUP**

#### OFFFNSF

	UFFENSE
QB RB	David Garrard (16) Fred Taylor (13)
	Maurice Jones-Drew (3)
FB	Greg Jones (7)
WR	Reggie Williams (11) Jerry Porter (6)
WR	Matt Jones (10)
	Troy Williamson (2)
TE	Marcedes Lewis (15)
TE	Richard Angulo (7)
	Greg Estandia (2)
LT	Khalif Barnes (16)
LG	Vince Manuwai (1)
	Uche Nwaneri (15)
С	Brad Meester (10)
	Dennis Norman (6)
RG	Maurice Williams (1)
	Milford Brown (4)
	Tutan Reyes (3)
	Dennis Norman (8)

Tony Pashos (16)

	DEFENSE
DE	Paul Spicer (10)
DT	Derrick Harvey (9) John Henderson (14)
DT DE OLB	Tony McDaniel (3) Rob Meier (15) Reggie Hayward (13) Daryl Smith (8)
MLB	Clint Ingram (8) Mike Peterson (10) Daryl Smith (6)
OLB	Clint Ingram (4) Justin Durant (12)
СВ	Rashean Mathis (12)
СВ	William James (1) Drayton Florence (8) Brian Williams (11)
FS	Reggie Nelson (13) Gerald Sensabaugh (3)
SS	Brian Williams (5) Gerald Sensabaugh (10)





HEAD	COACII.	IACV	DEC	DIO
TE/AU	COACH:	JALK	UEL	KIU

DATE Sept. 13 Sept. 20	at	OPPONENT Indianapolis Arizona •	RESULT L, 12-14 L. 17-31	<u>ATT.</u> 65,757 46.520
Sept. 27	at	Houston	W. 31-24	70,083
Oct. 4		Tennessee •	W, 37-17	49,014
Oct. 11	at	Seattle	Ĺ, 0-41	67,228
Oct. 18		St. Louis · \	N, 23-20 (OT)	42,088
Nov. 1	at	Tennessee	L, 13-30	69,143
Nov. 8		Kansas City •	W, 24-21	45,546
Nov. 15	at	N.Y. Jets	W, 24-22	76,313
Nov. 22		Buffalo •	W, 18-15	47,757
Nov. 29	at	San Francisco	L, 3-20	69,732
Dec. 6		Houston •	W, 23-18	42,079
Dec. 13		Miami •	L, 10-14	60,457
Dec. 17		Indianapolis	L, 31-35	63,753
Dec. 27	at	New England	L, 7-35	68,756
Jan. 3	at	Cleveland	L, 17-23	66,935

TV Blackout

TOTAL FIRST DOWNS Rushing Passing Penalty 3rd Down: Made/Att 3rd Down Pct. 4th Down: Made/Att 4th Down Pct. POSSESSION AVG. TOTAL NET YARDS Avg. Per Game Total Plays Avg. Per Play Net Yards Rushing Avg. Per Game Total Rushes NET YARDS PASSING Avg. Per Game Sacked/Yards Lost Gross Yards Attempts/Completions Completion Pct. Had Intercepted PUNTS/AVERAGE NET PUNTING AVG. PENALTIES/YARDS FUMBLES/BALL LOST TOUCHDOWNS Rushing Passing Returns	JAGUARS 300 114 170 16 102/226 45.1% 12/21 57.1% 30:08 5,385 336.6 1010 5.3 2,029 126.8 447 3,356 209.8 44/243 3,599 519/315 60.7% 10 72/41.9 72/38.3 70/542 26/13 34 19 15 0	OPP. 307 100 191 16 94/209 45.0% 12/17 70.6% 29:52 5,637 352.3 982 5.7 1,863 116.4 458 3,774 235.9 14/79 3,853 510/345 67.6% 15 62/44.9 62/39.5 64/498 22/10 44 12 28 4
BY PERIODS         1         2           Jaguars         48         113           Opponents         69         157	3 4 46 80 75 79	OT PTS 3 290 0 380
SCORING         TD         RU         PA         RT           Jones-Drew         16         15         1         0           Scobee         0         0         0         0           Sims-Walker         7         0         7         0           Garrard         3         3         0         0           Lewis         2         0         2         0           Miller         2         0         2         0           Hughes         1         0         1         0           Jennings         1         1         0         0           Thomas         1         0         1         0           Wilford         1         0         1         0           Jaguars         34         19         15         0           Opponents         44         12         28         4	PAT 0/0 0/0 0/0 0/0 0/0 0/0 0/0 0/0 0/0 0/	0 0 96 0 84 0 0 42 0 0 12 0 0 12 0 0 6 0 0 6 0 0 6 0 0 6 0 0 6

D	F	C	Π	D	П	۱-	7	-9	ı	1.	7	Q	١
ĸ	L	и	Ц	ĸ	ш	ı.,		-2	•	-4	a	0	•

I.	FPOKD	د ۱ .	1.430/		
RUSHING Jones-Drew Garrard Jennings M. Thomas G. Jones Miller Owens Jaguars Opponents	NO 312 77 39 12 4 1 2 447 458	YDS 1,391 323 202 86 23 3 1 2,029 1,863	AVG 4.5 4.2 5.2 7.2 5.8 3.0 0.5 4.5 4.1	LG 80t 30 28t 22 11 3 80t 89t	TD 15 3 1 0 0 0 19 12
RECEIVING Sims-Walker Jones-Drew Holt M. Thomas Lewis Miller Jennings Wilford Dillard Hughes G. Jones Williamson Potter Jaguars Opponents	NO 63 53 51 48 32 21 16 11 6 5 3 1 315 345	YDS 869 374 722 453 518 212 101 123 106 70 14 34 3 3,599 3,853	AVG 13.8 7.1 14.2 9.4 16.2 10.1 6.3 11.2 17.7 14.0 2.8 11.3 3.0 11.4 11.2	LG 61t 19 63 28 47 62 14 30 33 35t 9 13 3 63 98t	TD 7 1 0 1 2 2 0 1 0 1 0 0 1 0 1 2 2 2 0 1 0 1
INTERCEPTION D. Cox Mathis A. Smith G. Alexander Groves Durant Considine D. Smith Jaguars Opponents	NO 4 3 2 2 1 1 1 1 1 1 1 1 1 1 1 1 1 1 1 1 1	YDS 6 46 34 23 37 27 25 10 208 234	AVG 1.5 15.3 17.0 11.5 37.0 27.0 25.0 10.0 13.9 23.4	LG 6 29 30 22 37 27 25 10 37 56	TD 0 0 0 0 0 0 0 0 0 0
PUNTING No Podlesh 7: Jaguars 7: Opponents 6:	3,017 <b>3,017</b>	41.9	NET TB 38.3 5 38.3 5 39.5 5	IN LG 23 64 23 64 21 70	0 <b>0</b>
PUNT RET. M. Thomas Witherspoon Jones-Drew Hughes Middleton Starks Jaguars Opponents	NO 14 7 2 2 1 1 27 38	4 1 3 0 0 0 0 0 7 2	DS         AVG           18         8.4           78         11.1           19         9.5           18         9.0           0         0.0           0         0.0           333         8.6           59         4.2	LG 44 42 12 11 0 0 44 13	TD 0 0 0 0 0 0 0 0
MICKOFF RET. M. Thomas Witherspoon Jones-Drew Jennings Owens Underwood Miller Ellison Wilford Jaguars Opponents	NO 26 24 4 3 3 2 2 1 1 66 47	YDS 644 568 102 56 49 38 19 16 0 1,492 1,069	AVG 24.8 23.7 25.5 18.7 16.3 19.0 9.5 16.0 0.0 22.6 22.7	LG 43 42 30 24 29 24 16 16 0 43 93t	TD 0 0 0 0 0 0 0 0 0 0 0

**2-POINT CONVERSIONS:** Garrard **Jaguars 1-3, Opponents 2-6** 

### STANDINGS: 4th, AFC SOUTH

FGs	1-19	20-29	30-39	40-49	50+
Scobee	0/0	7/8	4/4	3/7	4/9
Jaguars	0/0	7/8	4/4	3/7	4/9
Opponents	0/0	12/12	4/5	7/8	1/3
Opponents	0/0	12/12	4/5	7/8	

**Scobee:** (24G, 46G, 63N) (30G, 46B) (52G) (22G, 50G, 55N, 33G) () (58N, 36G) () (53N, 27G) (49N, 21G) (29G) (40N, 32G, 21N) (51G, 46G, 24G) (25G) (50G, 57N) () (47G, 43N)

**Opponents:** (52N) (45G, 48N) (27G) (29G) (47G, 27G) (52G, 27G) (48G, 25G, 45G) (45G, 21G, 56N) (32G, 37G, 40G) (26G, 28G, 22G) (46G, 27G) (32G) (38N) () () (27G, 21G, 33G)

**SACKS:** Henderson 3.0, Harvey 2.0, Knighton 1.5, D. Smith 1.5, Ingram 1.0, Stanley 1.0, Hayward 1.0, Durant 1.0, Ellison 1.0, Landri 1.0 Jaguars 14.0, Opponents 44.0

**TACKLES (Solo-Assists-Total):** D. Smith (101-49-150), Durant (90-45-135), Ingram (47-30-77), Nelson (60-17-77), Cox (56-20-76), Harvey (37-32-69), Henderson (27-33-60), Alexander (39-19-58), Allen (35-23-58), Knighton (29-24-53), Mathis (28-12-40), Iwuh (26-12-38), Considine (24-12-36), Brackenridge (23-11-34), Groves (22-12-34), Ellison (16-12-28), A. Smith (21-7-28), Stanley (17-7-24), Landri (8-7-15), Russell (6-8-14), Ju. Williams (6-4-10), B. Smith (4-5-9), Starks (4-3-7), Middleton (7-0-7), Navarre (3-2-5), Hayward (2-1-3), Harrington (1-0-1), Peterson (0-1-1)

#### **USUAL STARTING LINEUP**

#### **OFFENSE**

QB	David Garrard (16)
RB	Maurice Jones-Drew (16)
FB	Greg Jones (7)
WR	Mike Sims-Walker (14)
	Mike Thomas (4)
WR	Torry Holt (12)
TE	Marcedes Lewis (15)
	Ernest Wilford (7)
LT	Eugene Monroe (13)
	Tra Thomas (3)
LG	Vince Manuwai (16)
С	Brad Meester (16)
RG	Uche Nwaneri (13)
	Maurice Williams (3)
RT	Eben Britton (15)
	Maurice Williams (1)

#### **DEFENSE**

DE DT	Derrick Harvey (16) John Henderson (15)
וט	Atiyyah Ellison (2)
DT	Terrance Knighton (16)
DE	Quentin Groves (7)
	Atiyyah Ellison (4)
OLB	Daryl Smith (16)
MLB	Justin Durant (13)
OLB	Clint Ingram (12)
CB	Rashean Mathis (10)
	Tryon Brackenridge (5)
CB	Derek Cox (16)
FS	Reggie Nelson (14)
	Anthony Smith (2)
SS	Sean Considine (6)
	Gerald Alexander (10)

**PASSING CMP** YDS/ATT <u>INT</u> LG 7.0 0.7 63 2 3,597 Garrard 516 314 60.9 15 10 42/236 83.5 McCown 3 33.3 0 0 2/7 42.4 3,599 519 315 60.7 6.9 15 10 63 44/243 83.2 Opponents 510 345 3,853 98t





HFAN	COACH:	TVCK	NFI	DIU
111 /411	1411/A1411_	41/4141		1/1111

DATE Sept. 12 Sept. 19 Sept. 26 Oct. 3

Oct. 10 Oct. 18 Oct. 24 Oct. 31 Nov. 14

**Nov. 21** Nov. 28

Dec. 5 Dec. 12

Dec. 18 Dec. 26

Jan. 2

	<u>OPPONENT</u>	RESULT	ATT.
	Denver	W, 24-17	63,636
at	San Diego	L, 13-38	62,691
	Philadelphia	L, 3-28	63,256
	Indianapolis	W, 31-28	63,111
at	Buffalo	W, 36-26	58,304
	Tennessee	L, 3-30	63,625
at	Kansas City	L, 20-42	69,105
at	Dallas	W, 35-17	81,395
	Houston	W, 31-24	62,340
	Cleveland	W, 24-20	62,254
at	N.Y. Giants	L, 20-24	78,533
at	Tennessee	W, 17-6	69,143
	Oakland	W, 38-31	62,570
at	Indianapolis	L, 24-34	67,147
	Washington .	L. 17-20 (OT)	63,470

L, 17-34

**JAGUARS** 

71,023

<u>OPP.</u>

TOTAL FIRST DOWNS	330	316
Rushing	148	98
Passing	161	197
Penalty	21	21
3rd Down: Made/Att	81/203	78/189
3rd Down Pct.	39.9%	41,3%
4th Down: Made/Att	16/25	8/18
4th Down Pct.	64.0%	44.4%
POSSESSION AVG.	31:43	28:17
TOTAL NET YARDS	5,460	5,949
Avg. Per Game	341.3	371.8
Total Plays	1019	948
Avg. Per Play	5.4	6.3
Net Yards Rushing	2,395	1,945
Avg. Per Game	149.7	121.6
Total Rushes	512	416
NET YARDS PASSING	3,065	4,004
Avg. Per Game	191.6	250.3
Sacked/Yards Lost	38/291	26/189
Gross Yards	3,356	4,193
Attempts/Completions	469/291	506/329
Completion Pct.	62.0%	65.0%
Had Intercepted	21	13
PUNTS/AVERAGE	57/43.8	64/42.4
NET PUNTING AVG.	57/39.2	64/36.5
PENALTIES/YARDS	83/675	85/748
FUMBLES/BALL LOST	23/12	12/5
TOUCHDOWNS	41	50
Rushing	14	19
Passing	26	28
Returns	1	3

Houston

Opponents		38	92	2	102	134	3	419
Scobee	<b>TD</b>	<b>RU</b> 0	<b>PA</b> 0	<b>RT</b>	<b>PAT</b> 41/41	<u>FG</u> 22/28	<u>S</u>	<u>TP</u> 107
Lewis Jones-Drew	10 7	0 5	10 2	0 0	0/0 0/0	0/0 0/0	0 0	60 42
Sims-Walker Garrard	7 5	0 5	7 0	0	0/0 0/0	0/0 0/0	0	42 30
Thomas Jennings	5	0	4	1	0/0 0/0	0/0 0/0	0	30 24
J. Hill Miller	1	0	1	0	0/0 0/0	0/0 0/0	0	6
Osgood Jaguars Opponents	1 41 50	0 14 19	1 26 28	0 1 3	0/0 <b>41/41</b> <b>48/48</b>	0/0 <b>22/28</b> <b>23/25</b>	0	353 419
оррошение				•	,	,	•	

### **RECORD: 8-8 (.500)**

KE	LUKU:	0.0 /	2007		
RUSHING Jones-Drew Jennings Garrard Karim M. Thomas Edwards Miller Bouman G. Jones McCown Jaguars Opponents	NO 2999 84 666 35 12 9 2 2 2 1 512 416	YDS 1,324 459 279 160 114 34 9 8 4 4 2,395 1,945	AVG 4.4 5.5 4.2 4.6 9.5 3.8 4.5 4.0 2.0 4.0 4.7	LG 37 74t 25t 15 33 14 8 6 3 4 74t 70	TD 5 4 5 0 0 0 0 0 14 19
RECEIVING M. Thomas Lewis Sims-Walker Jones-Drew Jennings Miller J. Hill G. Jones Underwood Osgood Potter Karim Bolen Wilford Jaguars Opponents	NO 66 58 43 34 26 20 11 11 8 6 3 3 1 1 291 329	YDS 820 700 562 317 223 216 248 47 111 60 24 10 15 3 3,356 4,193	AVG 12.4 12.1 13.1 9.3 8.6 10.8 22.5 4.3 13.9 10.0 8.0 3.3 15.0 3.0 11.5 12.7	EG 50t 42t 39 75 25 52t 48t 12 22 24t 10 7 15 3 75 67t	TD 4 10 7 2 0 1 1 0 0 0 0 0 26 28
INTERCEPTIONS D. Cox A. Smith Mathis Greene D. Smith Carey Middleton D. Jones Considine Knighton Jaguars Opponents	5 NO 4 1 1 1 1 1 1 1 1 1 1 1 1 1 1 1 1 1 1	YDS 14 47 24 8 8 7 2 0 -2 -3 105 263	AVG 3.5 47.0 24.0 8.0 8.0 7.0 2.0 0.0 -2.0 -3.0 8.1 12.5	LG 14 47 24 8 8 7 2 0 -2 -3 47 38	TD 0 0 0 0 0 0 0 0 0 0 0
PUNTING NO Podlesh 57 Jaguars 57 Opponents 64	YDS 2,496 <b>2,496</b> <b>2,714</b>	43.8 3 43.8 3	Fig. 18 7 9.2 7 9.2 7 6.5 1	IN LG 26 63 26 63 16 66	B 0 0 1
PUNT RET. M. Thomas Brackenridge Osgood Mathis Jaguars Opponents	34 1 1 0 36	FC YD9 7 358 0 1 0 0 1 0 8 359 15 123	10.5 1.0 0.0  7 10.0	LG 78t 1 0  78t 13	TD 1 0 0 0 1 0
KICKOFF RET. Karim Underwood Bolen J. Hill Miller Owens Potter Wilford Jaguars Opponents	NO 50 24 1 1 1 1 1 80 59	YDS 1,248 561 5 30 22 22 15 0 1,903 1,266	AVG 25.0 23.4 5.0 30.0 22.0 22.0 15.0 0.0 23.8 21.5	LG 65 53 5 30 22 22 15 0 65 46	TD 0 0 0 0 0 0 0 0 0

### STANDINGS: 2ND, AFC SOUTH

<u>FGs</u>	<u>1-19</u>	<u> 20-29</u>	<u>30-39</u>	<u>40-49</u>	<u>50+</u>
Scobee	2/2	3/3	6/7	9/14	2/2
Jaguars	2/2	3/3	6/7	9/14	2/2
Opponents	0/0	9/9	10/10	3/3	1/3

Scobee: (45G) (44G, 48G) (51G) (59G) (49G, 49G, 34G, 40G, 46G) (33G) (35G, 18G) ( ) (38G, 39N, 43N) (47G) (22G, 42G) (26G, 49B, 48N) (19G) (22G) (44N, 34G) (39G, 46N)

**Opponents:** (54 G) (41G) ( ) ( ) (29G, 22G) (26G, 33G, 36G) () (34G) (24G) (51N, 38G, 51N, 41G) (22G, 29G, 28G) (37G, 30G) (26G) (34G, 37G) (48G, 31G) (26G, 33G)

SACKS: Mincey 5.0, Kampman 4.0, Knighton 4.0, Alualu 3.5, D. Smith 3.5, Harvey 2.5, Hart 1.5, Considine 1.0, Middleton 1.0
Jaguars 26.0, Opponents 38.0

**TACKLES (Solo-Assists-Total):** D. Smith (109-47-156), Morrison (87-54-141), Durant (71-28-99), Knighton (52-32-84), Alualu (50-27-77), Greene (44-33-77), Mincey (41-28-69), Mathis (36-23-59), Kampman (34-21-55), Allen (38-16-54), Considine (33-19-52), D. Cox (36-16-52), Carey (29-22-51), Middleton (26-16-42), Harvey (16-18-34), Lane (20-13-33), D. Jones (22-5-27), Douzable (13-14-27), A. Smith (13-3-16), G. Alexander (6-9-15), Hart (9-4-13), Mosley (2-4-6), Brackenridge (4-0-4), Cohen (3-0-3), Morgan (2-1-3), Hamlin (2-1-3), Bowen (1-0-1)

#### **USUAL STARTING LINEUP**

#### **OFFENSE**

QB RB	David Garrard (14) Maurice Jones-Drew (14) Rashad Jennings (3)
FB WR	Greg Jones (13) Mike Sims-Walker (13) Kassim Osgood (3)
WR	Mike Thomas (11)
TE	Marcedes Lewis (16) Zach Miller (5)
LT	Eugene Monroe (15)
LG	Vince Manuwai (11) Justin Smiley (5)
С	Brad Meester (16)
RG RT	Uche Nwaneri (16) Jordan Black (9) Eben Britton (7)

#### DEFENSE

DE	Aaron Kampman (8) Jeremy Mincey (8)
DT DT DE	Terrance Knighton (16) Tyson Alualu (16) Austen Lane (9)
OLB	Derrick Harvey (7) Daryl Smith (16)
MLB OLB	Kirk Morrison (16) Justin Durant (9)
CB CB	Russell Allen (4) Rashean Mathis (16) Derek Cox (11)
FS	David Jones (5) Don Carey (10)
SS	Gerald Alexander (3) Sean Considine (3) Courtney Greene (11) Anthony Smith (3)
	Anthony Similir (3)

#### SK/YDS **PASSING** <u>ATT</u> **CMP** PCT **YDS** YDS/ATT <u>INT</u> <u>LG</u> 75 7.5 Garrard 366 266 64.5 2,734 23 15 33/253 90.8 5.7 44 Edwards 49 26 53.1 280 1 3 4/32 51.4 29 2 2 68.5 Bouman 34 18 52.9 222 6.5 1/6 0 0 25 McCown 19 11 57.9 120 6.3 0/0 76.6 Jones-Drew 1 0 0.0 0 0.0 0 0 0/0 0.0 469 291 3,356 75 38/291 Jaguars 62.0 7.2 26 21 83.4 Opponents 506 329 65.0 4,193 13 67t 26/189 98.5

2-POINT CONVERSIONS: Jaguars 0-0, Opponents 1-2



**BY PERIODS** 

Jaguars

43

129

86

95 107 353



### HEAD COACH: JACK DEL RIO (11 GAMES), **MEL TUCKER (5 GAMES)**

DATE Sept. 11 Sept. 19 Sept. 26 Oct. 2 Oct. 9 Oct. 16 Oct. 24 Oct. 30 Nov. 13 Nov. 20 Nov. 27 Dec. 5 Dec. 11 Dec. 15 Dec. 24 Jan. 1	at New Orleans Tiennessee  at N.Y. Jets at Carolina New Orleans Cincinnati at Pittsburgh Baltimore at Houston at Indianapolis at Cleveland Houston San Diego Tampa Bay at Atlanta at Tennessee Indianapolis				W, 1 L, 1 L, 1 L, 2 L, 1 W, 2 L, 1 L, 1 W, 4 L, 1 L, 1	SULT 16-14 3-32 0-16 0-23 20-30 3-17 12-7 4-24 17-3 0-14 3-20 4-38 41-14 4-41 7-23 19-13	66 66 66 66 66 66	ATT. 61,619 78,834 71,704 62,471 61,799 62,934 62,976 71,412 64,619 63,498 62,004 62,743 62,562 68,856 69,143 62,481	
				251 268 103 73 122 175 26 20 81/241 79/2 33.6% 36.2 6/17 4/5 35.3% 44.4 30:02 29:5 4,149 5,00 259.3 313. 1,002 975 4.1 5.1 1,970 1,66 123.1 104. 489 435 2,179 3,34 136.2 208. 44/331 31/2 2,510 3,55 15 17 99/41.9 89/45 77/680 27/8 21/7 25 37 9 14 12 21			,667 04.2 435 341 08.8 /213 ,554 3/326 3.5% 17 /43.3 /39.4 5/895 111 37		
BY PERIO Jaguars Opponent		1 44 83	2 10 10	0	<u>3</u> 33 64	<u>4</u> 66 79	<u>OT</u> 0 0	PTS 243 329	
SCORING Scobee Jones-Dre Hill West Cloherty Collins Dillard Jones Miller Potter Shorts Thomas Youboty Jaguars Opponent	ew 1	D RU 0 1 8 3 0 2 0 1 0 1 0 1 0 1 0 1 0 1 0 1 0 1 0 1 0 1	PA 0 3 3 2 0 0 1 0 1 0 1 0 1 0 1 2 1	RT 0 0 0 0 1 1 0 0 0 1 4 2	PAT 24/24 0/0 0/0 0/0 0/0 0/0 0/0 0/0 0/0 0/0 0/	0/ 0/ 0/ 0/ 0/ 0/ 0/ 0/ 0/ 0/ 4 23/	25 0 0 0 0 0 0 0 0 0 0 0 0 0 0 0 0 0 0 0	93 66 18 12 6 6 6 6 6 6 6 6 6 6 7	

DEC	חחחי	: 5-1	1 /	21	21
KEL	1UKU	: 21	١ ١.	.ai	J)

	KLUUKD.	וו ע	1.010/		
RUSHING Jones-Drew Karim Gabbert Harris Owens McCown Bolen Thomas Jones Turk Harris Jaguars Opponents	NO 343 63 48 9 10 7 2 3 2 1 1 489 435	YDS 1,606 130 98 42 39 23 14 11 7 0 0 1,970	AVG 4.7 2.1 2.0 4.7 3.9 3.3 7.0 3.7 3.5 0.0 0.0 4.0 3.8	LG 566 144 1224 9910 1260 005668	TD 8 0 0 0 0 0 0 0 0 0 9 14
RECEIVING M.Thomas Jones-Drew Lewis Dillard Hill Karim West Potter Osgood Cloherty Miller Jones Price Shorts Bolen Owens Whimper Sims-Walker D.Harris Team Opponents	NO 444 433 399 255 144 135 554 444 42 22 22 11 11 240 326	YDS 415 374 460 292 367 120 163 50 42 57 42 19 39 30 6 2 17 11 4 <b>2,510</b> <b>3,554</b>	AVG 9.4 8.7 11.8 10.1 14.7 8.6 12.5 10.0 8.4 14.3 10.5 4.8 19.5 15.0 3.0 1.0 17.0 11.0 4.0 10.5	25 74t 20 23t 22 19 21 14t 10 21 25 4 6 17 11 4 74t 80t	TD 1 3 0 1 3 0 2 0 0 0 0 1 0 0 0 0 0 0 0 0 0 0 0 0 0
INTERCEPTIC Landry Lowery Trent Coleman Posluszny Rutland Smith Middleton Mincey Allen Mathis Youboty Jaguars Opponents	ONS NO 2 2 2 2 2 1 1 1 1 1 1 1 1 17 15	YDS 28 26 17 5 2 37 25 11 5 3 1 0 160 177	AVG 14.0 13.0 8.5 2.5 1.0 37.0 25.0 11.0 5.0 3.0 1.0 0.0 <b>9.4</b>	28 30 22 8 2 25 25 25 11 5 3 1 0 <b>30</b> 37	TD 0 0 0 0 0 0 0 0 0 0 0 0 0 0 0 0 0 0 0
PUNTING Harris Turk Jaguars Opponents	NO YDS 72 3075 27 1072 99 4147 89 3852	41.9	NET TB 37.9 5 32.8 5 36.5 10 39.4 10	IN LG 13 55 7 65 20 65 25 71	<b>B</b> 0 0 <b>0</b> <b>1</b>
PUNT RET. M.Thomas C.Shorts J.Dillard R.Mathis Jaguars Opponents	19 12 3 0 34	5 8 6 5 6 1 2 (	OS         AVG           8         4.6           0         4.2           0         3.3           0         0.0           48         4.4           33         6.9	LG 28 27 5 0 <b>28</b> 42	TD 0 0 0 0 0
MICKOFF RE D.Karim D.Harris C.Shorts M.Owens Z.Potter Jaguars Opponents 2-POINT COI	27 14 4 1 1 <b>47</b> <b>26</b>	YDS 652 308 82 13 0 1055 632 5: Jagua	AVG 24.1 22.0 20.5 13.0 0.0 22.4 24.3 rs 0-0, Op	LG 37 35 23 13 0 <b>37</b> 46 ponents	TD 0 0 0 0 0 0 0 0

**CMP** 

210 30

240

326

50.8 53.6

51.2

63.5

<u>ATT</u>

413

469

**PASSING** 

Gabbert

**Jaguars** 

L. McCown 56

Opponents 513

**YDS** 

2,214 296

2,510

3,554

YDS/ATT

5.4 5.3

5.4

6.9

12

n

12

11

٨.

15

74t 26

74t

80t

SK/YDS

40/293 4/38

44/331

31/213

65.4

39.0

62.2

83.7

### STANDINGS: 3RD, AFC SOUTH

FGs	1-19	20-29	30-39	40-49	50+
Scobee	1/1	5/5	5/5	7/8	5/6
Jaguars	1/1	5/5	5/5	7/8	5/6
Opponents	0/0	5/5	10/11	4/6	3/7

**Scobee:** (48G, 21G, 45G) (55G) (53G) (31G) (19G, 20G) (46G, 45G) (54G, 54G, 22G, 51G) () (44G, 45N) (42G) (21G, 55N, 35G) () () () (39G) (25G, 32G, 47G, 39G)

**Opponents:** (67N) (38G, 45G, 23G) (35G, 32G) (53N, 38G, 39G, 21G, 50N) (47G) (21G, 46N) (52N) (46N, 39G) (42G) (38N) (53G, 33G) (29G) () (33G, 31G) (51G, 51G, 35G) (48G, 20G)

**SACKS:** Mincey 8.0, Roth 3.5, D. Smith 3.5, Alualu 2.5, Chick 2.5, Coleman 2.0, Posluszny 2.0, Douzable 1.0, Lane 1.0, Lowery 1.0, Mosley 1.0, Session 1.0, Allen 0.5, Collins 0.5, Landry 0.5, Selvie 0.5 Jaguars 31.0, Opponents 44.0

TACKLES (Solo-Assists-Total): Posluszny (132-60-192), D. Smith (125-41-166), Landry (69-46-115), Mincey (61-40-101), Alualu (43-38-81), Allen (51-25-76), Knighton (38-23-61), Douzable (35-26-61), Mosley (30-20-50), Lowery (31-16-47), Session (35-9-44), Coleman (32-12-44), Roth (29-14-43), Mathis (27-9-36), Middleton (22-11-33), Youboty (24-5-29), Prosinski (7-12-19), Rutland (10-8-18), Lane (7-9-16), Cox (12-4-16), Collins (7-8-15), Owusu-Ansah (9-5-14), Chick (8-1-9), Trent (4-4-8), Greene (5-2-7), Selvie (3-1-4), Kampman (1-1-2), Franklin (0-3-3), D. Jones (1-0-1), Brown (1-0-1)

#### **USUAL STARTING LINEUP**

#### **OFFENSE**

QB	Blaine Gabbert (14)
RB	Maurice Jones-Drew (16)
FB	Greg Jones (9)
WR	Mike Thomas (13)
WR	Jason Hill (10) Jarett Dillard (5)
TE	Marcedes Lewis (15) Zach Potter (7)
LT	Eugene Monroe (14)
LG	Will Rackley (14)
C	Brad Meester (16)
RG	Uche Nwaneri (16)
RT	Guy Whimper (15)

#### **DEFENSE**

	)E	Jeremy Mincey (16)
	DΤ	Terrance Knighton (13)
		C.J. Mosley (3)
	T	Tyson Alualu (16)
	DΕ	Matt Roth (9)
		Leger Douzable (6)
C	)LB	Daryl Smith (16)
N	1LB	Paul Posluszny (16)
C	)LB	Clint Session (6)
		Russell Allen (6)
C	B	Rashean Mathis (9)
		William Middleton (6)
C	CB	Derek Cox (6)
		Ashton Youboty (5)
F	S	Dwight Lowery (11)
S	SS	Dawan Landry (16)





### **HEAD COACH: MIKE MULARKEY**

DATE Sept. 9 Sept. 16	at	OPPONENT Minnesota Houston	RESULT L, 23-26 (OT) L, 7-27	<u>ATT.</u> 56,607 62,907
Sept. 23	at	Indianapolis	W, 22-17	63,536
Sept. 30		Cincinnati	L, 10-27	63,030
Oct. 7		Chicago	L, 3-41	67,012
Oct. 21	at	Oakland	L, 23-26 (OT)	51,634
Oct. 28	at	Green Bay	L, 15-24	70,464
Nov. 4		Detroit	L, 14-31	63,050
Nov. 8		Indianapolis	L, 10-27	63,272
Nov. 18	at	Houston	L, 37-43 (OT)	71,676
Nov. 25		Tennessee	W, 24-19	63,323
Dec. 2	at	Buffalo	L, 18-34	53,971
Dec. 9		N.Y. Jets	L, 10-17	67,027
Dec. 16	at	Miami	L, 3-24	53,667
Dec. 23		New England	L, 16-23	70,251
Dec. 30	at	Tennessee	L, 20-38	69,143
			LACULADO	000

<u>JAGUARS</u>	<u> 0PP.</u>
269	364
76	133
157	194
36	37
64/216	89/215
29.6%	41.4%
8/26	4/9
30.8%	44.4%
27:29	32:31
4788	6088
299.3	380.5
994	1100
4.8	5.5
1369	2256
85.6	141.0
358	545
3419	3832
213.7	239.5
50/327	20/128
3746	3960
586/328	535/341
56.0%	63.7%
17	12
92/47.3	68/46.0
40.4	39.8
101/955	101/820
20/9	17/11
26	48
5	19
20	21
1	8
	269 76 157 36 64/216 29.6% 8/26 30.8% 27:29 4788 299.3 994 4.8 1369 85.6 358 3419 213.7 50/327 3746 586/328 56.0% 17 92/47.3 40.4 101/955 20/9 26 5

Opponents	6	66	13	4	87	142 1	5	444
SCORING Scobee Shorts Blackmon Lewis Jennings	<b>TD</b> 0 7 5 4 2	<b>RU</b> 0 0 0 0 0	<b>PA</b> 0 7 5 4 0	<b>RT</b> 0 0 0 0	PAT 18/19 0/0 0/0 0/0 0/0	<b>FG</b> 25/28 0/0 0/0 0/0 0/0	<u>\$</u> 0 0 1 0	TP 93 42 32 24 14
Jones-Drew Owens Harris Whimper Henne	2 1 1 1	1 1 0 0	1 0 0 1	0 0 1 0 0	0/0 0/0 0/0 0/0 0/0 0/0	0/0 0/0 0/0 0/0 0/0 0/0	0 1 0 0 0	12 8 6 6
Shipley Spurlock Jaguars Opponents	1 1 26 48	0 0 5 19	1 1 20 21	0 0 1 8	0/0 0/0 18/19 46/46	0/0 0/0 <b>25/28</b> <b>36/43</b>	0 0 <b>3</b> 1	6 6 <b>255</b> 444

43

255

### **RECORD: 2-14 (.125)**

		00110							
RUSHING Jones-Drew Jennings Owens Parmele Murphy Toston Henne Gabbert Blackmon Jones Todman Thomas Shorts Jaguars Opponents		NO 86 101 42 40 23 17 19 18 2 5 3 1 1 1 358 545	YDS 414 283 209 143 92 74 64 56 23 8 8 -1 -4 1369 2256		4. 2. 5. 3. 4. 4. 3. 3. 11 14. 4. 4. 4. 4. 4. 4. 4. 4. 4. 4. 4. 4. 4	8800604441.567.008	LG 591 21 32: 28 14 15 10 12 4 6 -1 -4 <b>591</b>	t	TD 1 2 1 0 0 0 0 1 0 0 0 0 0 0 0 0 0 0 0 0
RECEIVING Blackmon Shorts Lewis Robinson Shipley Jennings Spurlock Jones-Drew Thomas Jones Elliott Owens Parmele Toston Clemons Whimper Potter Stanback Ta'ufo'ou Todman Henne Jaguars Opponents		NO 644 555 522 4423 1914 1433 111 108 733 322 111 11328 341	YDS 865 979 540 252 244 130 64 108 113 60 41 41 11 6 6 5 0 -6 3746 3960		13 17 10 10 10 6. 8. 6. 6. 5. 10 14 8. 13 5. 3. 6. 5. 0. -6. 11	.5 .8 .4 .5 .6 .6 .6 .6 .7 .7 .5 .0 .0 .0 .0 .0 .0 .0 .0 .0 .0 .0 .0 .0	LG 8118801 266 322 366 222 133 226 211 177 100 4 6 5 0 -68 81 59		TD 5 7 4 0 1 0 0 0 0 0 0 0 0 0 0 0 0 0 20 21
INTERCEPTION Cox Posluszny Landry Lowery Bosworth Prosinski Harris Jaguars Opponents	<u>NS</u>	NO 4 3 1 1 1 1 1 1 1 12	YDS 18 20 47 21 10 6 0 122 400		4. 6. 47 21 10 6. 0. <b>10</b> <b>23</b>	5 7 .0 .0 .0 .0 0	LG 16 13 21 21 10 4 0 <b>21</b> <b>79</b>		TD 0 0 0 0 0 0 0 <b>0</b> 5
PUNTING Anger Jaguars Opponents	NO 91 91 67	YDS 4353 4353 3131	AVG 47.8 47.3 46.0	NE 40 <b>40</b> <b>40</b>	.8 <b>.8</b>	TB 5 5 7	1N 31 31 20	<u>LG</u> 73 <b>73</b> <b>65</b>	<u>B</u> 1 1
PUNT RET. Shipley Thomas Spurlock Cosby Ross Jones-Drew Jaguars Opponents		NO 10 8 6 5 3 2 34 40	1 1 4 4 3 0 <b>13</b>	75 56 51 46 16 4 <b>248</b> <b>495</b>		7.5 7.0 8.5 9.2 5.3 2.0 7.3 12.4	1 1 2 1	.6 5 8 8 5 6 4 <b>28</b> 1 <b>t</b>	TD 0 0 0 0 0 0 0 <b>0</b>
KICKOFF RET. Jennings Parmele Spurlock Shipley Murphy Cosby Todman Toston Thomas Potter Selvie Jaguars Opponents		NO 10 10 6 6 5 5 4 3 2 1 1 <b>53</b> 39	YDS 241 233 118 117 118 99 78 65 34 11 0		24 23 19 19 23 19 21 17 11 0. 21 25	.1 .3 .7 .5 .6 .8 .5 .7 .0 .0	29 38 24 24 32 32 24 25 20 11 0 <b>38</b> 55		TD 0 0 0 0 0 0 0 0 0 0

## STANDINGS: 4TH, AFC SOUTH

<u>FGs</u>	1-19	20-29	<u> 30-39</u>	40-49	<del>50+</del>
Scobee	1/1	4/4	8/8	11/13	1/2
Team	1/1	4/4	8/8	11/13	1/2
Opponents	0/0	7/7	17/19	9/12	3/5
	.,	,	,	,	

Scobee: (19G, 26G, 47G) () (44G, 47G, 26G) (21G) (31G) (50G, 40G, 45G) (38G, 22G, 32G) (44N, 40G) (43G, 40G, 33G) (41G) (36G) (31G, 55N) (37G) (41G, 43N, 35G, 42G) ()

**Opponents:** (20G, 42G, 55G, 38G) (31G, 37G) (36N, 37G) (35G, 35G) (32G, 31G) (21G, 33G, 31G, 64N, 40G) (32N, 25G) (47N, 42G) (31G, 41G) (42G, 50N, 27G, 47N, 25G) (38G, 42N, 40G, 39G, 33G) (29G, 50G) (44G) (53G, 30G, 31G) (25G, 49G, 38G) (48G)

**SACKS:** T. Alualu 3.5, J. Mincey 3.0, C. Mosley 2.5, T. Knighton 2.0, P. Posluszny 2.0, A. Lane 2.0, J. Babin 1.5, M. Harris 1.0, A. Branch 1.0, G. Selvie 1.0, R. Allen 0.5 **Jaguars 20.0, Opponents 50.0** 

**TACKLES (Solo-Assists-Total):** Posluszny (152-79-231), Allen (137-64-201), Landry (90-86-176), Alualu (36-46-82), Mosley (44-36-80), Mincey (43-31-74), Prosinski (44-22-66), Ross (45-20-65), Harris (44-18-62), Knighton (31-30-61), Cox (49-10-59), Lane (27-27-54), Bosworth (32-21-53), Lowery (28-25-53), Stanford (15-21-36), Selvie (13-17-30), Mathis (15-9-24), Branch (9-11-20), Middleton (10-8-18), Babin (8-9-17), D'A. Smith (8-4-12), D. Smith (4-6-10), Rutland (4-6-10), Chick (2-6-8), Pendleton (2-2-4), Morgan (2-0-2)

#### **USUAL STARTING LINEUP**

#### OFFENSE

	OFFENSE
QB	Blaine Gabbert (9) Chad Henne (6)
RB	Maurice Jones-Drew (5) Rashad Jennings (5)
FB WR	Greg Jones (4) Justin Blackmon (15)
WR	Cecil Shorts III (9)
TE LT LG	Laurent Robinson (4) Marcedes Lewis (15) Eugene Monroe (16) Mike Brewster (7) Eben Britton (5)
C RG RT	Austin Pasztor (3) Brad Meester (16) Uche Nwaneri (15) Cameron Bradfield (12) Guy Whimper (4)

#### **DEFENSE**

DE	Jeremy Mincey (11)
	Jason Babin (4)
DT	Tyson Alualu (15)
DT	C.J. Mosley (12)
	Terrance Knighton (4)
DE	Austin Lane (7)
	Jeremy Mincey (5)
OLB	Kyle Bosworth (5)
	Julian Stanford (6)
MLB	Paul Posluszny (16)
OLB	Russell Allen (16)
CB	Derek Cox (11)
	William Middleton (3)
CB	Aaron Ross (6)
	Rashean Mathis (4)
	Mike Harris (4)
FS	Dwight Lowery (9)
	Chris Prosinski (7)
SS	Dawan Landry (16)

**RTG** 72.2 **PASSING** YDS/ATT 2,084 81t Henne 308 166 53.9 6.8 11 11 28/169 6.0 22/158 77.3 Gabbert 278 162 58.3 1,662 9 6 80t 586 328 56.0 3,746 6.4 20 17 81t 50/327 74.7 Opponents 535 3,960 12 20/128 89.8

2-POINT CONVERSIONS: Jaguars 3-7, Opponents: 1-1



BY PERIODS Jaguars



## **HEAD COACH: GUS BRADLEY**

DATE Sept. 8 Sept. 15 Sept. 22 Sept. 29 Oct. 6	at at	OPPONENT Kansas City Oakland Seattle Indianapolis St. Louis	RESULT L, 2-28 L, 9-19 L, 17-45 L, 3-37 L, 20-34	<b>ATT.</b> 59,416 49,400 68,087 59,695 54,266
Oct. 13 Oct. 20 Oct. 27 <b>Nov. 10</b> Nov. 17	at at	Denver San Diego S.F. (London) <b>Tennessee</b> Arizona	L, 19-35 L, 6-24 L, 10-42 <b>W, 29-27</b> L, 14-27	76,862 59,550 83,559 <b>69,143</b> 59,862
Nov. 24 Dec. 1 Dec. 5 Dec. 15 Dec. 22 Dec. 29	at at	Houston Cleveland Houston Buffalo Tennessee Indianapolis	W, 13-6 W, 32-28 W, 27-20 L, 20-27 L, 16-20 L, 10-30	<b>71,659 69,654 60,414 60,085 60,559 66,008</b>

<sup>\*</sup> Wembley Stadium in London, U.K.

Rushing Passing Penalty 3rd Down: 3rd Down: 4th Down: 4th Down F POSSESSION TOTAL NET Y Avg. Per G Total Plays Avg. Per G Total Rush NET YARDS I Avg. Per G Sacked/Ya Gross Yard Attempts/C Completior Had Interce PUNTS/AVE NET PUNTIN PENALTIES/	assing analty d Down: Made/Att d Down: Made/Att h Down: Made/Att h Down Pct. h Down Pct. SESSION AVG. AL NET YARDS yg. Per Game otal Plays yg. Per Play YARDS RUSHING yg. Per Game otal Rushes YARDS PASSING yg. Per				ARS 11 1 16 4 2225 17 (30) 33% 222 01 33.8 220 6 6 6 8 8 8 4 1 33.10 5 5 1 4 5 7 7 7 6 6 6 6 6 6 6 6 6 6 6 6 6 6 6 6	1 2 966 422 424 424 425 431 1 4, 5551 644 766, 3 87, 27	353 121 200 32 96/226 42.5% 9/12 75.0% 32:38 6,070 379.4 1,089 5.6 2,108 131.8 507 3,962 247.6 31/225 4,187 551/354 64.2% 11 76/43.0 38.8 87/729 27/10 53 20 29 4	
BY PERIODS Jaguars Opponents	<u>1</u> 70 107	<u>2</u> 66 13		<u>3</u> 50 102	<u>4</u> 61 101	<u>OT</u> 0 0	PTS 247 449	
SCORING Scobee Jones-Drew M. Lewis C. Shorts Todman Harbor M. Brown Noble J. Blackmon Sanders K. Taylor W. Blackmon Posluszny J. Thomas Jaguars Opponents	0 0 5 5 4 0 3 0 3 2 2 0 2 0 1 0 1 0 1 0	PA 0 0 4 3 1 2 2 1 1 1 1 0 0 0 16 29	RT 0 0 0 0 0 0 0 0 0 1 1 0 2 4	PAT 22/23 23/22 0/0 0/0 0/0 0/0 0/0 0/0 0/0 0/0 0/0		25 0 0 0 0 0 0 0 0 0 0 0 0 0 0 0 0 0 0 0	TP 91 30 24 18 18 12 12 6 6 6 6 6 6 6 2 247 449	

RE	CU	RN-	<b>4</b> -1	12	(.25	$\Pi$
IVL	. 44	IV III -	_	_	<b>1-2-4</b> 1	ш,

RUSHING Jones-Drew Todman Henne Robinson Gabbert Forsett Sanders Ta'ufo'ou Anger Blackmon Burton Jaguars Opponents	NO 234 76 27 20 9 6 2 1 1 1 1 378 507	YDS 803 256 77 66 32 31 4 1 0 -1 -9 1260 2108	3.4 3.4 2.9 3.3 3.6 5.2 2.0 1.0 0.0 -1.0 -9.0 3.3 4.2	LG 48 33 14 24 7 10 4 1 0 -1 -9 48 50	TD 5 2 0 0 0 0 0 0 0 0 7 20
RECEIVING Shorts Sanders Jones-Drew M. Brown J. Blackmon Lewis Harbor Taylor Forsett Todman Ta'ufo'ou Burton Reisner Ebert Noble Thomas Meester Jaguars Opponents	NO 666 51 43 32 29 25 24 19 15 14 10 8 5 3 2 2 1 349 354	YDS 777 484 314 446 415 359 292 189 82 116 40 76 40 18 63 31 9 3751 4187	AVG 11.8 9.5 7.3 13.9 14.4 12.2 9.9 5.5 8.0 6.0 31.5 15.5 9.0 10.7 11.8	LG 59 51 17 43 67t 41 31 17 14 30 11 22 16 8 62t 18 9 67t 95t	TD 3 1 0 2 1 4 2 1 0 0 0 0 0 0 1 0 0 1 0 0 1 0 0 0 1 0 0 0 0 0 0 0 0 0 0 0 0 0
INTERCEPTIONS Posluszny Hayes Gratz Ball Cyprien R. Davis W. Blackmon Jaguars Opponents	NO 2 2 2 2 1 1 1 1 1 1 1 2 1	YDS 69 39 20 8 27 8 1 172 355	AVG 34.5 19.5 10.0 4.0 27.0 8.0 1.0 15.6 16.9	LG 59t 28 17 8 27 8 1 59t 82t	TD 1 0 0 0 0 0 0 1 3
PUNTING NO		AVG	NET TB		_
Anger 95  Jaguars 95  Opponents 75	4338 <b>4338</b> <b>3268</b>	45.7 45.7 43.0	40.5 8 40.5 8 39.3 7	IN LG 31 61 31 61 19 65	<u>B</u> 0 <b>0</b> 1
Jaguars 95	4338 3268 NO 25 5 30	45.7 43.0 FC YI 16 1.5 5 1.2	40.5 8 <b>40.5</b> 8	31 61 31 61	0 <b>0</b>
Jaguars 95 Opponents 75 PUNT RET. Sanders W. Blackmon Jaguars	4338 3268 NO 25 5 30	45.7 43.0 FC YI 16 1.5 5 1.2	40.5 8 40.5 8 39.3 7 0S AVG 40 5.6 2 0.4 42 4.7	31 61 31 61 19 65 LG 17 5 17	0 0 1 <u>TD</u> 0 0

### STANDINGS: 3rd, AFC SOUTH

<u>FGs</u>	1-19	20-29	30-39	40-49	50+
J.Scobee	0/0	3/3	12/12	4/5	4/5
Jaguars Opponents	0/0 0/0	3/3 10/10	12/12 9/10	4/5 6/6	4/5 1/3
Opponents	0,0	10, 10	7,10	0,0	.,0

**Scobee:** () (276) (33G) (53G) (48G, 34G) (50G, 30G) (30G, 23G) (38G) (32G, 44G) (60N) (30G, 49N, 53G) (44G, 36G, 25G) (40G, 39G) (32G, 55G) (36G) (37G)

**Opponents:** () (35N, 46G, 30G, 29G, 29G) (21G) (22G, 46G, 28G) (32G, 37G) () (20G) () (39G, 37G) (21G, 32G) (49G, 20G) (53N) (34G, 31G) (42G, 54N, 40G) (45G, 52G) (23G, 26G, 39G)

**SACKS:** J. Babin 7.5, A. Branch 6.0, S. Marks 4.0, P. Posluszny 3.0, J. Mincey 2.0, T. Alualu 1.5, J. Cyprien 1.0, G. Hayes 1.0, R. Allen 1.0, W. Blackmon 1.0, W. Guy 1.0, R. Davis 1.0, A Jones 0.5, B. Deaderick 0.5 **Jaguars 31.0, Opponents 50.0** 

TACKLES (Solo-Assists-Total): P. Posluszny (121, 40, 161), J. Cyprien (82, 16, 98), G. Hayes (59, 16, 78), R. Allen (45, 18, 63), J. Evans (43, 11, 54), A. Ball (41, 6, 47), T. Alualu (34, 10, 44), J. Babin (30, 10, 40), W. Blackmon (30, 10, 40), A. Branch (30, 7, 37), M. Harris (28, 6, 34), S. Marks (28, 5, 33), D. Gratz (26, 6, 32), R. Miller (20, 5, 25), W. Guy (18, 6, 24), J. Thomas (12, 5, 17), J. Mincey (7, 7, 14), B. Deaderick (8, 1, 9), A. Jones (8, 1, 9), L. Reynolds (7, 2, 9), C. Pronsinski (5, 2, 7), J. Lotulelei (5, 2, 7), D. Lowery (4, 2, 6), D. McCray (3, 2, 5), R. Davis (4, 0, 4), K. Love (1, 3, 4), J. Miller (2, 0, 2), D. Nevis (1, 1, 2)

#### **USUAL STARTING LINEUP**

#### **OFFENSE**

Chad Henne (13) Blaine Gabbert (3)
Maurice Jones-Drew (15) Will Ta'ufo'ou (7)
Clay Harbor, TE (4)
Cecil Shorts III (13)
Mike Brown (6) Justin Blackmon (4)
Marcedes Lewis (11)
Cameron Bradfield (11)
Will Rackley (11)
Brad Meester (16)
Uche Nwaneri (16)
Austin Pasztor (12)

#### **DEFENSE**

Tyson Alualu (16) Roy Miller (14)
Sen'Derrick Marks (16)
Jason Babin (16)
Geno Hayes (14)
Paul Posluszny (15)
Russell Allen (12)
Dwayne Gratz (8)
Will Blackmon (8)
Alan Ball (15)
Josh Evans (11)
Johnathan Cyprien (15)

<u>PASSING</u>	ATT	CMP	PCT	YDS	YDS/ATT	TD	<u>INT</u>	LG	SK/YDS	RTG
C.Henne	503	305	60.6	3,241	6.4	13	14	62t	38/243	76.5
B.Gabbert	86	42	48.8	481	5.6	1	7	67t	12/67	36.0
A.Sanders	1	1	100.0	21	21.0	1	0	21t	0/0	158.3
M.Jones-Dre	ew1	1	100.0	8	8.0	1	0	8t	0/0	139.6
D.Robinson	1	0	0.0	0	0.0	0	0	0	0/0	39.6
Jaguars	592	349	59.0	3,751	6.3	16	21	67t	50/310	71.9
Opponents	551	354	64.2	4,187	7.6	29	11	95t	31/225	96.5





HEAD COACH: G	US BRADLEY	1	RE	CORD	CORD: 3-13 (.231) STANDINGS: 3rd, AFC SO				NGS: 3rd, AFC SOUTH	
DATE Sept. 7 at Philadelphia Sept. 14 at Washington Sept. 21 Indianapolis	RESULT L, 17-34 L, 10-41 L, 17-44	<b>ATT.</b> 69,596 80,037 60,601	RUSHING D. Robinson Bortles Gerhart	NO 135 56 101	<b>YDS</b> 582 419 326	<b>AVG</b> 4.3 7.5 3.2	<u>LG</u> 41 34 23	TD 4 0 2	Scobee 0  Jaguars 0	-19 20-29 30-39 40-49 50+ / 0 3/3 7/8 7/9 3/6 / 0 3/3 7/8 7/9 3/6 / 0 11/11 8/8 9/11 3/5
Sept. 28         at Oct. 5         San Diego Pittsburgh           Oct. 12         at Tennessee           Oct. 19         Cleveland Miami	L, 14-33 L, 9-17 L, 14-16 <b>W, 24-6</b> L, 13-27	56,553 66,198 69,143 <b>61,341</b> 65,633	Todman Johnson Henne Lee <b>Jaguars</b>	32 29 4 3 <b>360</b>	186 86 25 9 <b>1633</b>	5.8 3.0 6.3 3.0 <b>4.5</b>	62t 20 12 5 <b>62t</b>	1 2 0 0 <b>9</b>	(55B), (30G), (48I	N, 36B), (36G), (41G), (43G, 35G, 36G), B, 30G, 40G), (25G), (), (28G), (28G, (53G, 45G, 53G, 42N, 45G), (), (53G,
Nov. 2 at Cincinnati Nov. 9 Dallas* Nov. 23 at Indianapolis Nov. 30 N.Y. Giants Dec. 7 Houston	L, 23-33 L, 17-31 L, 3-23 <b>W, 25-24</b> L, 13-27	60,057 83,603 64,328 <b>64,687</b> 61,070	Opponents  RECEIVING Shorts Hurns	<b>NO</b> 53 51	2033 <u>YDS</u> 557 677	<b>AVG</b> 10.5 13.3	<b>LG</b> 53 63t	15 TD 1 6	(33G, 34G, 23G, 22G), (43G, 29G),	28G), (36G, 42G), (48G, 43G, 25G), 37G), (24G), (25G, 21G, 42G), (40G, (31G), (54G, 48N), (46G, 20G, 32G), 44G), (22G, 54N, 54N, 33G), (50G,
Dec. 14 at Baltimore Dec. 18 Tennessee Dec. 28 at Houston * Wembley Stadium	<b>JAGUARS</b>	<u>OPP.</u>	A. Robinson Lee Harbor Todman D. Robinson	48 37 26 25 23	548 422 289 198 124	11.4 11.4 11.1 7.9 5.4	54 37 59 26 19	2 1 1 1 0	Branch 3, A. Jone	s 8.5, C. Clemons 8, R. Davis 6.5, A. s 3, C. Smith 3, T. Alualu 2, G. Hayes T. Smith 2, W. Blackmon 1, R. Bryant and 1, R. Miller 1
TOTAL FIRST DOWNS Rushing Passing Penalty 3rd Down: Made/Att		330 107 200 23 101/236	Gerhart Lewis Brown Ta'ufo'ou Sanders	20 18 7 7 6	186 206 88 81 55	9.3 11.4 12.6 11.6 9.2	26 63t 17 26 24	0 2 0 0	T. Smith (68, 31,	ponents 71.0 ssists-Total): J. Cyprien (77, 34, 111), 99), J. Evans (62, 28, 90), J. Thomas sluszny (47, 22, 69), D. Gratz (39, 16,
3rd Down Pct. 4th Down: Made/Att 4th Down Pct. POSSESSION AVG. TOTAL NET YARDS	31.9 7/19 36.8 <b>27:11</b> <b>4634</b>	42.8 4/10 40.0 <b>32:49</b> <b>5932</b>	Jacobs Jensen Johnson <b>Jaguars</b> <b>Opponents</b>	2 1 1 <b>325</b> <b>355</b>	16 8 -4 <b>3451</b> <b>4174</b>	8.0 8.0 -4.0 <b>10.6</b> <b>11.8</b>	14 8 -4 <b>63t</b> <b>73t</b>	1 0 0 <b>15</b> <b>24</b>	55), G. Hayes (34 Marks (34, 10, 44 (27, 9, 36), R. Mill W. Blackmon (21,	4, 17, 51), D. McCray (40, 7, 47), S. s), A. Jones (23, 16, 39), C. Clemons er (21, 10, 31), T. Alualu (13, 17, 30), 7, 28), A. Colvin (21, 4, 25), Z. Hood ant (15, 8, 23), A. Ball (18, 4, 22), A.
Avg. Per Game Total Plays Avg. Per Play NET YARDS RUSHING Avg. Per Game Total Rushes	289.6 988 4.7 <b>1633</b> 102.1 360	370.8 1085 5.5 <b>2033</b> 127.1 499	INTERCEPTION Thomas Gratz T. Smith Ball	S NO 2 1 1	YDS 10 55 15 0	<b>AVG</b> 5.0 55.0 15.0 0.0	<b>LG</b> 10 55t 15 0	<b>TD</b> 0 1 0 0	14), W. Guy (10, 4,	, R. Davis (12, 3, 15), S. Martin (11, 3, 14), L. Reynolds (9, 4, 13), D. Watson th (3, 2, 5), J. George (2, 1, 3), C.
NET YARDS PASSING Avg. Per Game Sacked/Yards Lost	<b>3001</b> 187.6 71/450	<b>3899</b> 243.7 45/275	Martin  Jaguars  Opponents	1 6 18	80 346	0.0 13.3 19.2	0 55t 81t	0 1 4	<u>USL</u>	JAL STARTING LINEUP  OFFENSE
Gross Yards Att./Completions Completion Pct. Had Intercepted PUNTS/AVERAGE NET PUNTING AVG.	3451 557/325 58.3 18 <b>96/46.5</b>	4174 541/355 65.6 6 75/47.5 75/41.5	PUNTING NO Anger 94 Jaguars 94	YDS 4464 4464	AVG 47.5 46.5	NET TB 39.6 10	<u>IN</u> <u>LG</u> 25 69 <b>25 69</b>	<u>B</u> 2	QB RB FB WF	Chad Henne (3) Denard Robinson (8) Toby Gerhart (6) Will Ta'ufo'ou (4)
PENALTIES/YARDS FUMBLES/BALL LOST TOUCHDOWNS Rushing Passing Returns		115/886 22/14 45 15 24 6	PUNT RET. Sanders Brown Jaguars Opponents	32 5	10 2 5 3 <b>15 2</b>	DS         AVG           227         7.1           37         7.4           64         7.1           64         8.9	LG 23 13 <b>23</b> 37	TD 0 0 0 0	WF TE LT	Allen Robinson (7) Marqise Lee (6) Marcedes Lewis (8) Clay Harbor (6) Luke Joeckel (16)
BY PERIODS         1         2           Jaguars         60         59           Opponents         63         148           SCORING         TD RU PA RT	3 4 0 46 84 0 86 115 0 PAT FG	OT PTS O 249 O 412 S TP	KICKOFF RET. Todman Davis Alualu Brown	NO 38 2 1	<u>YDS</u> 972 22 12 11	<b>AVG</b> 25.6 11.0 12.0 11.0	<b>LG</b> 40 15 12 11	TD 0 0 0 0	LG C RG RT	Zane Beadles (16) Luke Bowanko (14) Brandon Linder (15) Austin Pasztor (8) Sam Young (6)
Scobee 0 0 0 0 0 0 Hurns 6 0 6 0 0 0 0 0 0 0 0 0 0 0 0 0 0 0 0		0 36 0 24 0 14 0 12 0 12 0 12 0 12 0 6 0 6 0 6 0 6 0 6 0 6	Sanders Jaguars Opponents 2-POINT CONVI Jaguars: 1-4, O	1 43 22 ERSION	16 <b>1033</b> <b>516</b> <b>S:</b> Allen	16.0 <b>24.0</b> <b>23.5</b>	16 <b>40</b> <b>50</b>	0 0	LDI DT DT LEC OLI ML OLI ECI RC FS SS	Roy Miller (14) Sen'Derrick Marks (16) Chris Clemons (16) Geno Hayes (11) B. J.T. Thomas (9) Paul Posluszny (7) Telvin Smith (4) Will Blackmon, CB (4) Demetrius McCray (12)

PASSING	ATT	CMP	PCT	YDS	YDS/ATT	TD	INT	LG	SK/YDS	RTG
Bortles	475	280	58.9	2,908	6.12	11	17	63t	55/345	69.5
Henne	78	42	53.8	492	6.31	3	1	63t	16/105	80.7
Shorts	2	2	100.0	32	16.00	1	0	23t	0/0	158.3
Anger	1	1	100.0	19	19.00	0	0	19	0/0	118.8
D. Řobinson	1	0	0.0	0	0.00	0	0		0/0	39.6
Jaguars	557	325	58.3	3,451	6.20	15	18	63t	71/450	72.0
Opponents	541	355	65.6	4.174	7.72	24	6	73t	45/275	99.1





#### **HEAD COACH: GUS BRADLEY**

DATE Sept. 13 Sept. 20 Sept. 27 Oct. 4 Oct. 11 Oct. 18 Oct. 25 Nov. 8 Nov. 15 Nov. 19 Nov. 29 Dec. 6	at at at at at	OPPONENT Carolina Miami New England Indianapolis Tampa Bay Houston Buffalo* N.Y. Jets Baltimore Tennessee San Diego Tennessee	RESULT L, 9-20 W, 23-20 L, 17-51 L, 13-16 (OT) L, 31-38 L, 20-31 W, 34-31 L, 23-28 W, 22-20 W, 19-13 L, 25-31 L, 39-42	ATT. 60,733 65,443 66,829 65,609 58,490 58,085 84,021 78,160 70,837 60,121 59,477 57,353
	at at at			

<sup>\*</sup> Wembley Stadium in London, U.K.

Rushing Passing Penalty 3rd Down: 3rd Down: 4th Down: 4th Down: 4th Down: Avg. Per G Total Plays Avg. Per G Total Rush NET YARDS Avg. Per G Gross Yarc Attempts/ Completion Had Interc PUNTS/AVE NET PUNTIS/ FUMBLES/B	Passing Penalty 3rd Down: Made/Att 3rd Down Pct. 4th Down: Made/Att 4th Down Pct. POSSESSION AVG. TOTAL NET YARDS AVg. Per Game Total Plays Avg. Per Play NET YARDS RUSHING AVg. Per Game Total Rushes NET YARDS PASSING AVg. Per Game Sacked/Yards Lost Gross Yards Attempts/Completions Completion Pct. Had Intercepted PUNTS/AVERAGE NET PUNTING AVG. PENALTIES/YARDS FUMBLES/BALL LOST TOUCHDOWNS Rushing		33 62 72/355 8/, 5335 27 55; 344 10; 58 144 607 58 31 105 25	UARS 13 69 115 69 7/205 7/15 334 881 8.88 12 5.55 406 88 6320 68 8320 68 88 96 68 97 88 98 98 98 98 98 98 98 98	46.3% 6/12 50.0% 32:26 6000 375.0 1102 5.4 1709 106.8 464 4291 268.2 36/237 4528 602/390 64.8% 9 72/43.5 36.9	362 102 222 38 105/227 46.3% 6/12 50.0% 32:26 6000 375.0 1102 5.4 1709 106.8 464 4291 268.2 36/237 4528 602/390 64.8% 9 72/43.9 36.9 114/989 16/9 51	
BY PERIODS Jaguars Opponents	1 35 83	126 163	<u>3</u> 94 69	1 <u>4</u> 121 130	OT PTS 0 376 3 448	5	
SCORING Myers A. Robinson Hurns Thomas Greene Yeldon Bortles Harbor T. Smith Branch D. Robinson Clemons Walters Lee Jaguars Opponents	TD RU 0 0 0 14 0 10 0 5 0 3 2 2 2 1 0 1 0 1 1 0 1 1 0 1 1 0 0 44 5 51 15	PA RT 0 0 0 14 0 10 0 5 0 2 1 1 0 0 0 1 0 0 1 0 1 0 1 0 1 0 1 0 1 1 0 35 4 29 7	PAT 32/39 32/39 48/48	9 26/	30 0 110 0 84 0 60 0 30 0 18 0 18 0 12 0 8 0 6 0 6 0 6 0 6 0 6 0 6	<b>5</b>	

D		CO	DI	۱.	E.1	11	(.31	יכו	١
ĸ	L	υU	KL	J.	7		۱.۵	וטו	•

	IVE	001/0				0,			
RUSHING Yeldon Bortles D. Robinson Gray Gerhart Lee Pierce Washington Grant Alualu Jaguars Opponents		NO 182 52 67 14 20 5 6 1 6 1 354 464	YD 74 31 26 54 44 38 11 8 2 0 147	0 0 6 1 1 1 1 1 1 1 1 1 1 1 1 1 1 1 1 1		.1 .0 .0 .9 .2 .6 .8 .0 .3	LG 45 28 31 23 6 12 4 8 11 0 45		TD 2 2 1 0 0 0 0 0 0 5 15
RECEIVING A. Robinson Hurns Thomas Yeldon Walters D. Robinson Greene Lewis Lee Harbor Gerhart Pierce Alualu Grant Jacobs Gray Jaguars Opponents		NO 80 64 46 36 32 21 19 16 15 14 3 3 2 2 1 1 1 3 5 3 9	YD 140 103 45 27 36 16 93 22 19 14 23 7 19 13 6 4 442 452	00 81 55 99 84 43 66 11 99 8	11 7. 4. 12 10 7. 2. 9. 6. 4.	7.5 9.1 9.8 9.1 1.7 1.6 7.3 5.5 5.0	LG 9001 8001 344 677 311 166 188 45 300 266 8 6 6 7	t	TD 14 10 5 1 1 0 2 0 1 1 0 0 0 0 0 0 35 29
INTERCEPTI House Posluszny Cyprien T. Smith Jaguars Opponents	<u>IONS</u>	NO 4 3 1 1 9 18	21 25 48 26 12 28	— ; ; ;	5. 8. 48 26 <b>13</b>	.3 .3 3.0 5.0	LG 15 19 48 261 <b>48</b> <b>84</b>	İ	TD 0 0 0 1 1 4
PUNTING Anger Jaguars Opponents	NO 80 <b>80</b> <b>72</b>	<u>YDS</u> 3700 <b>3700</b> <b>3158</b>	46.	3 3 <b>3 3</b>	9.5 <b>9.5</b> <b>9.5</b> <b>6.9</b>	TB 4 4 7	<u>IN</u> 26 <b>26</b> <b>23</b>	<u>LG</u> 63 <b>63</b> <b>63</b>	B 0 0 1
PUNT RET. Greene Walters Marshall Jaguars Opponents		NO 18 8 5 <b>31</b> <b>45</b>	FC 8 7 1 16 22	301 30 30 361 462	ī I	AVG 16.7 3.8 6.0 11.6 10.3	7 1 2 <b>7</b>	<u>G</u> 3t 4 0 <b>3t</b>	TD 1 0 0 1 0
KICKOFF RE Marshall Grant Walters D. Robinson Banyard Jones Jaguars Opponents	Ξ <u>Τ.</u>	NO 13 8 4 2 2 2 31 23	YD 344 229 80 54 21 0 72 55	6 0 1		7.5 7.0 7.0 7.0 7.0 8.3	LG 36 42 28 31 13 0 42 54		TD 0 0 0 0 0 0 0 <b>0</b>
2-POINT CO									

### STANDINGS: 3rd, AFC SOUTH

FGs	1-19	20-29	30-39	40-49	50+
J.Myers	0/0	9/10	8/8	6/8	3/4
Team	0/0	9/10	8/8	6/8	3/4
Opponents	0/0	7/8	8/8	12/14	3/8

**Myers:** (22), 44WR, (27, 58, 28), (40), (20, 32), 53WR, 48WL, (31), (45, 39, 35), (21, 45), 26B, (53), (31, 32, 20, 36), (22, 51, 27, 28), (46), (42), (43, 34)

**Opponents:** (43), 53WL, (47), 43B, (48, 41), 42WL, (46, 20, 46), (54, 32, 27), (35, 45, 47), (41), (31, 38, 26), 58WR, (47, 49), 53WL, (28), (25, 21, 32), (34, 33, 46), (37), 52WL, 28B, (29, 51), 50WL, (51)

**SACKS:** J. Odrick 5.5, A. Branch 4.0, A. Colvin 4.0, R. Miller 4.0, R. Davis 3.5, C. Clemons 3.0, T. Smith 2.5, T. Alualu 2.0, A. Jones 2.0, S. Brown 1.5, D. Skuta 1.5, P. Posluszny 1.0, M. Bennett 0.5, C. Smith 0.5, P. Thompson 0.5

Jaguars 36.0, Opponents 50.0

TACKLES (Solo-Assists-Total): Posluszny (103-30-133), T. Smith (99-29-128), Cyprien (77-30-107), Colvin (60-13-73), House (49-11-60), Evans (36-16-52), Miller (22-18-40), Skuta (31-6-37), Brown (29-7-36), Odrick (23-6-29), Gratz (21-6-27), Alualu (18-8-26), Branch (18-6-24), McCray (17-4-21), Pullard (13-6-19), Armbrister (11-7-18), Jones (8-9-17), Clemons (13-1-14), Sample (8-5-13), C. Smith (8-2-10), Bennett (7-3-10), Marshall (6-4-10), Thompson (6-2-8), Davis (5-2-7), Tripp (5-2-7), Marks (4-2-6)

#### **USUAL STARTING LINEUP**

#### OFFENSE

Blake Bortles (16)
T.J. Yeldon (12)
Denard Robinson (3)
Allen Robinson (16)
Allen Hurns (15)
Julius Thomas (10)
Marcedes Lewis (16)
Luke Joeckel (14)
Zane Beadles (16)
Stefen Wisniewski (16)
A.J. Cann (13)
Brandon Linder (3)
Jermey Parnell (15)

#### DEFENSE

LDE DT	Jared Odrick (16) Tyson Alualu (13)
DT	Roy Miller III (16)
LEO	Andre Branch (9)
	Chris Clemons (7)
WLB	Telvin Smith (14)
MLB	Paul Posluszny (14)
OTTO	Dan Skuta (8)
LCB	Davon House (15)
RCB	Aaron Colvin (15)
DB	Demetrius McCray (3)
FS	Josh Evans (11)
	Sergio Brown (4)
SS	Jonathan Cyprien (14)

**PASSING YDS** <u>INT</u> SK/YDS B.Bortles 355 58.6 35 18 90t 51/320 88.2 606 4,428 7.3 **B.Walters** 0 0.0 0 0.0 0 0 0 0/0 39.6 607 355 58.5 4,428 7.3 35 18 90t 51/320 Team 390 4,528 36/237 Opponents 602 64.8

Jaguars: 1-5, Opponents: 2-3





## HEAD COACH: GUS BRADLEY (14 GAMES), DOUG MARRONE (2 GAMES)

DATE Sept. 11 Sept. 18	at	OPPONENT Green Bay San Diego	RESULT L, 23-27 L, 14-28	<b>ATT.</b> 63,179 52,165
Sept. 25 Oct. 2		Baltimore Indianapolis*	L, 17-19 <b>W. 30-27</b>	60,127 <b>83.764</b>
Oct. 16	at	Chicago	W, 17-16	61,054
Oct. 23		Oakland	L, 16-33	62,614
Oct. 27	at	Tennessee	L, 22-36	61,619
Nov. 6	at	Kansas City	L, 14-19	73,294
Nov. 13		Houston	L, 21-24	62,091
Nov. 20	at	Detroit	L, 19-26	61,486
Nov. 27	at	Buffalo	L, 21-28	67,486
Dec. 4		Denver	L, 10-20	63,075
Dec. 11		Minnesota	L, 16-25	62,701
Dec. 18	at	Houston	L, 20-21	71,803
Dec. 24		Tennessee	W, 38-17	59,621
Jan. 1	at	Indianapolis	L, 20-24	65,160

<sup>\*</sup> Wembley Stadium in London, U.K.

IACHARC

TOTAL FIRS	T D0	14/4/	c			<u>UARS</u> 21		<u>PP.</u> 805
Rushing	יטע ו	VVIN	3			<b>2 1</b> 75		93
Passing					2	07		74
Penalty	Mad	۱ <sub>0</sub> / ۸	++			39 /221		38 /22/
3rd Down: 3rd Down		ie/A				/221 .3%		/224 7.1%
4th Down:		e/A	tt		7,	/16	6	/13
4th Down						.8%		.2%
POSSESSIO TOTAL NET						):09 359		):51 147
Avg. Per G						33 <b>7</b> 34.9		21.7
Total Play	S					052		030
Avg. Per F	lay					5.1		5.0
NET YARDS Avg. Per G			IG			<b>631</b> 01.9		<b>703</b> 06.4
Total Rush						92		46
NET YARDS			G			728		444
Avg. Per G						3.0		15.3
Sacked/Ya Gross Yar		LOS				/197 925		/183 627
Attempts/		plet	ions			/369		/345
Completio						.9%	62	2.6%
Had Interd PUNTS/AVE	epte	d				16 <b>'46.6</b>	02	7 <b>/46.0</b>
NET PUNTII						39.5		42.6
PENALTIES					129	/1178	101	/948
FUMBLES/E		LOS	ST			/13		B/6
TOUCHDOW Rushing	NS					8 <b>4</b> 8		<b>41</b> 17
Passing						24		20
Returns						2		4
DV DED1000			_					
BY PERIODS  Jaguars		<u>1</u> 51	<b>2</b> 90		<u>3</u> 64	<u><b>4</b></u> 113	<u>0T</u>	<u>PTS</u> 318
Opponents		7	13		99	110	-	400
SCORING	_	RU	PA	_	PAT	FG		TP
Myers A. Robinson	0 6	0	0 6	0	29/32	2 27/3	34 O 0	110 38
Bortles	4	3	1	0			0	26
Lee	4	0	3	1			0	24
Thomas	4	0	4	0			0	24
Hurns Ivory	3	0 3	3 0	0			0	18 18
Grant	3 2 2	1	1	0			0	12
Walters	2	0	2	0			0	12
Yeldon	2	1	1	0			0	12
Benn Koyack	1 1	0	1	0			0	6 6
Lewis	i	0	1	0			0	6
Ramsey	1	Ō	Ó	1		_	Ō	6
Jaguars	34	8	24	2	29/3			318
Opponents	41	17	20	4	36/40			400
						<u>P</u>	<u> ASSIN</u>	<u>ig</u> at

### RECORD: 3-13 (.188)

RUSHING Yeldon Ivory Bortles Grant D. Robinson Lee Hill Banyard Richardson Wynn Walters Henne Jaguars Opponents	NO 130 117 58 32 41 6 2 2 2 2 1 1 392 446	YDS 465 439 359 164 144 35 11 7 7 5 4 -2 1,631 1,703	AVG 3.6 3.8 6.2 5.1 3.5 5.8 5.5 3.5 2.5 4.0 -2.0 4.2 3.8	LG 16 42 27 57t 9 11 7 6 7 4 -2 57t 7	TD 1 3 3 1 0 0 0 0 0 0 0 8 17
RECEIVING A. Robinson Lee Yeldon Hurns Thomas Walters Ivory Lewis Koyack Sterling Benn Greene Grant D. Robinson Ellis Bortles Wynn Washington Jaguars Opponents	NO 73 63 50 35 30 24 20 20 19 12 5 4 3 3 1 1 1 369 345	YDS 883 851 312 477 281 231 186 169 161 110 116 32 35 22 11 20 19 9 3,925 3,627	AVG 12.1 13.5 6.2 13.6 9.4 9.6 9.3 8.5 9.2 23.2 6.4 8.8 7.3 3.7 20.0 19.0 9.9 10.6 10.5	LG 42 51 17 42t 24 23 37 17 17 51t 9 15t 11 6 20t 19 9 <b>51t</b>	TD 6 3 1 3 4 2 0 1 1 0 0 1 0 0 24 20
INTERCEPTION Ramsey T. Smith Gipson Ngakoue Posluszny Jaguars Opponents	ONS NO 2 2 1 1 1 1 7 16	YDS 65 0 30 9 0 104 308	AVG 32.5 0.0 30.0 0.0 0.0 14.9 19.3	LG 35 0 30 9 0 35 51t	TD 1 0 0 0 0 1 3
PUNTING Nortman Jaguars Opponents	NO YDS 77 3,586 77 3,586 82 3,77	9 46.6 9 46.6	NET TB 39.5 8 39.5 8 42.6 3	IN LG 27 78 27 78 33 61	B 0 0 1
PUNT RET. Greene Walters Lee Jaguars Opponents	NO 21 17 2 40 31	FC 7E 5 13 16 86 3 3 24 22 19 38	6.2 6 5.1 1.5 <b>5.5</b>	42 14 3 <b>42</b>	TD 0 0 0 0 0
KICKOFF RE Lee Grant Benn Walters D. Robinson C.Smith Jaguars Opponents	T. NO 18 13 2 2 1 1 37 13	YDS 545 268 16 39 13 0 881 273	AVG 30.3 20.6 8.0 19.5 13.0 0.0 23.8 21.0	LG 100t 32 16 23 13 0 100t 53	TD 1 0 0 0 0 0 1 0
2-POINT CON	NVERSION	IS: Jaguar	s 2-2, Op	ponents	1-1

### STANDINGS: 4TH, AFC SOUTH

<u>FGs</u>	<u>1-19</u>	<u>20-29</u>	<u>30-39</u>	40-49	<u>50+</u>
Myers	0/0	7/7	3/4	10/11	
Jaguars	0/0	7/7	3/4	10/11	
Opponents	0/0	10/10	10/10	13/15	5/6

**Myers:** (26G,39G,50G) (54N) (49G,52B) (22G,46G,49G) (30G) (23G,37G,44G) () (54N) (54G, 44G) (27G, 52G) () (47G) (45G,55G,24G,41N,61B) (26G,50G) (29G,48G,56G,50G) (47G,30N,54N,41G)

**Opponents:** (25G, 20G) (25G) (43G,42G,37G,53G) (53G,49G) (36G,24G,36G) (49N,50N,51N) (27G,43G) () (32G,41G) (43G,32G,40G,46G) (39G,45G,43G, 27G) (42G) (48N,45G)

SACKS: Ngakoue 8.0, Jackson 6.5, Fowler Jr. 4.0, Marks 3.5, Alualu 2.5, Posluszny 1.5, Colvin 1.0, Cyprien 1.0, Day 1.0, Odrick 1.0, C. Smith 1.0, T. Smith 1.0, Jack 0.5, Johnson 0.5

Jaguars 33.0, Opponents 34.0

**TACKLES (Solo-Assists-Total):** Posluszny (97-36-133), Cyprien (96-30-126), T. Smith (98-20-118), Ramsey (55-10-65), Amukamara (46-3-49), Gipson (34-7-41), Alualu (28-8-36), Jackson (28-5-33), Jones (26-6-32), Fowler (23-9-32), Ngakoue (20-3-23), Marks (18-4-22), Colvin (18-4-22), Jack (16-6-22), Skuta (15-3-18), House (13-3-16), Odrick (9-3-12), Miller (10-0-10), Johnson (5-4-9), Day (6-2-8), Gratz (5-0-5), Thompson (3-2-5), Pullard (3-2-5), C. Smith (4-0-4), Ash (1-3-4), Wilson (2-0-2)

#### **USUAL STARTING LINEUP**

#### OFFENSE

QB RB WR WR	Blake Bortles (16) Yeldon (13) Allen Robinson (16) Allen Hurns (11)
VVI	Margise Lee (6)
TE	Marcedes Lewis (10) Ben Koyack (7)
LT LG C RG RT	Julius Thomas (6) Kelvin Beachum (15) Patrick Omameh (7) Brandon Linder (14) A.J. Cann (16) Jermey Parnell (16)

#### **DEFENSE**

DT	Abry Jones (9)
	Roy Miller III (6)
DT	Malik Jackson (16)
DE	Tyson Alualu (10)
	Jared Odrick (6)
LEO	Yannick Ngakoue (15)
WLB	Telvin Smith (16)
MLB	Paul Posluszny (16)
OTTO	Myles Jack (10)
LCB	Prince Amukamara (12)
RCB	Jalen Ramsey (16)
FS	Tashaun Gipson (16)
SS	Jonathan Cyprien (16)

<u>PASSING</u>	ATT	<u>CMP</u>	PCT	<u>YDS</u>	YDS/ATT	TD	INT	<u>LG</u>	SK/YDS	RTG
Bortles	625	368	58.9	3,905	6.25	23	16	51t	34/197	78.8
Lee	1	1	100.0	20	20.0	1	0	20t	0/0	158.3
Jaguars	626	369	58.9	3925	6.27	24	16	51t	34/197	79.5
Opponents	551	345	62.6	3,627	6.58	20	7	64t	33/183	88.5





HEAD COACH: [	OUG MARRONE	RE	CORD: 10	6 (.625)		STANDINGS: 1ST, AFC SOUTH		
Sept. 10 at Sept. 17 Sept. 24 Oct. 1 at Oct. 25 Oct. 22 at Nov. 15 Nov. 19 Nov. 26 Arizona  OATE  OPPONENT  Houston  Tennessee Baltimore* New York J Pittsburgh L.A. Rams Indianapoli Cincinnati L.A. Charge Nov. 19 at Cleveland Arizona	W, 29-7 71,710 L, 16-37 61,709 W, 44-7 84,592 ets L, 20-23 (OT) 77,562 W, 30-9 66,237 L, 17-27 56,232 s W, 27-0 63,104 W, 23-7 60,720	RUSHING Fournette Ivory Bortles Yeldon Grant Lee Bohanon Henne Jaguars Opponents	NO 268 104 112 38 57 32 49 25 30 24 1 11 5 5 5 5 5 5 5 27 429 186	3.9 2 3.4 2 5.6 3 5.2 8 8.3 7 17.0 1.0 5 -1.0 64.3	LG         TD           90t         9           34         1           28         2           58         2           17         0           3         2           -1         0           90t         18           75t         9	Lambo 0, Myers 0, Team 0, Opponents 0, Myers: (426, 256 (306, 52N, 22G) (3 Lambo: (426, 336)	19 20-29 30-39 40-49 50+ 70 2/2 11/11 4/5 2/2 70 4/4 2/3 5/5 0/3 70 6/6 13/14 9/10 2/5 70 9/9 4/5 6/7 3/3 , 39N, 38G) (43G) (23G, 45G, 29G) 0G) (47G) (54N, 41G, 54N) 1), (32G, 56G, 25G), (34G, 30G), (38G, 13G), (38G, 23G, 39G), (38G, 51G, 32G),	
Dec. 3 Dec. 10 Seattle Dec. 17 Houston Dec. 24 at San Francis Dec. 31 Jan. 14 Jan. 21 TOTAL FIRST DOWNS Rushing Passing Penalty 3rd Down: Made/Att 4th Down Pct. Possession Avg.	W, 30-24 W, 45-7 600 L, 33-44 L, 10-15 W, 10-7 W, 45-42 M in L, 20-24 M in In London, U.K.  JAGUARS 332 101 193 143 38 85/227 37.4% 33.6% 10/13 76.9% 46.2% 31:47 28:13	RECEIVING Lee Cole Hurns Fournette Yeldon Westbrook Lewis Ivory O'Shaughnessy Mickens Bohanon Koyack Grant Strong Robinson Benn Pinkard McCaffrey	NO 56 70 70 42 74 839 48 36 30 22 27 33 24 31 14 6 7' 6 43 3 3 3 3 1 1 1' 1 1 5 1 1 5 1	12.5   17.8   17.8   12.4   2   8.4   4   7.5   9   12.6   8   13.3   9   10.6   7   12.8   3   7.2   13.7   3   12.7   7   17.0   12.0   12.0   12.0   13.0   13	LG TD 45 3 75t 3 500 2 288 1 20 0 299 1 377 5 299 1 299 1 41 2 144 1 21 0 288 0 199 1 177 0 12 0 5 0 4 0	(29G, 34G, 20G), (948G, 57G), (27G), (548G, 57G), (27G), (548G, 57G), (27G), (548G, 57G), (548G, 57G), (548G, 57G), (548G, 57G), (548G, 57G), (548G, 57G), Jones (24-79G), Jon	ponents 24.0 sists-Total): Smith (76-26-102), Jack h 56-16-72), Campbell (47-20-67), Ramsey (52-11-63), Posluszny (42- 3-56), Colvin (37-7-44), Jackson (30- 31), Ngakoue (24-6-30), Dareus (19- 3-21), Smoot (11-4-15), Ankou (8-7-	
Total Net Yards Avg. Per Game Total Plays	5855 4578 365.9 286.1 1078 993	Jaguars Opponents	316 37 289 30		75t 21 74t 17	USU	AL STARTING LINEUP	
Avg. Per Play  NET YARDS RUSHING  Avg. Per Game  Total Rushes  NET YARDS PASSING  Avg. Per Game  Sacked/Yards Lost  Gross Yards  Attempts/Completions  Completion Pct.  Had Intercepted  PUNTS/AVERAGE  NET PUNTING AVG.  PENALTIES/YARDS  FUMBLES/BALL LOST  TOUCHDOWNS  Rushing  Passing  Returns  BY PERIODS  Team  SCORING  Lambo  Fournette  10  Myers  Los  Lee  30  30  30  Cole  Mickens  30  Cole  30  Mickens  Micke	5.4 4.6  2262 1860  141.4 116.3  527 429  3593 2718  224.6 169.9  24/123 55/356  3716 3074  527/316 509/289  60.0% 56.8%  13 21  88/43.6 100/45.6  38.9 112/1050  24/10 25/12  47 29  18 9  21 17  8 3  3 4 0T PTS  104 113 3 268  T PAT FG S TP  10 22/24 19/20 0 79  1 12/050  1 5/17 11/15 0 48  1 20  1 1 32  1 20  1 1 32  1 20  1 20  1 20	INTERCEPTIONS Bouye Gipson Church Ramsey Smith Jaguars Opponents  PUNTING Nortman Jaguars Opponents  PUNT RET. Mickens Lee Westbrook McCaffrey Grant Cole Jaguars Opponents  KICKOFF RET. Grant Cole Mickens Myrick Bohanon Jaguars Opponents  2-POINT CONVE	6 70 4 83 4 5 4 33 3 56 21 29 13 18 9 YDS AV 3835 43. 3835 43. 4555 45.  NO FC 27 19 5 6 1 0 0 1 34 30 30 25  NO YE 19 47 2 20 2 20 1 11 25 55 40 81	11.7 3 20.8 12.8 14 8.5 14 18.7 4 14.0 13.9 6 NET TB 1 38.9 9 6 38.9 9 6 40.7 8  YDS AVC 287 10.6 19 19.0 0 0.0 0 0 325 9.6 228 7.6 13 2.6 15 10.0 10.0 10.0 10.0 10.0 10.0 10.0 10.0	29 65 1 29 65 1 38 70 0 2	QB FB RB WR WR TE LT LG C RG RT DE WLI MLIE SLE LCB FS SS RCE	Allen Hurns (8) Keelan Cole (6) Dede Westbrook (5) Marcedes Lewis (16) Cam Robinson (15) Patrick Omameh (13) Brandon Linder (12) A.J. Cann (15) Jermey Parnell (13)  DEFENSE  Yannick Ngakoue (16) Abry Jones (15) Malik Jackson (16) Calais Campbell (16) B Telvin Smith (16) B Paul Posluszny (11) Myles Jack (16) Jalen Ramsey (16) Tashaun Gipson (16) Barry Church (16)	
Opponents 29 9 17 3		60.2 3687 0.0 0 100.0 29 60.0 3716	YDS/ATT 7.05 0.00 29.00 7.05 6.04	21 1	) ) 29 <b>3 75</b> t	SK/YDS         RTG           24/123         84.7           0/0         39.6           0/0         118.8           24/123         84.4           55/356         68.5		



HEAD COACH: D		RECORD: 5-11 (.313)				STANDINGS: 3rd, AFC SOUTH								
DATE Sept. 9 at Sept. 16 Sept. 23 Sept. 30 Oct. 7 at Kansas City	W, 20-15 77 d W, 31-20 68 L, 6-9 64 W, 31-12 65	7 <b>,992</b> [ 3 <b>,527</b> ] 4,015 [ 5,353 ]	RUSHING Fournette Yeldon Bortles Hyde Kessler	NO 133 104 58 58 19	YDS 439 313 365 189 123	AVG 3.3 4.0 6.3 3.3 6.5	<u>LG</u> 19 21 41 19 21	<b>TD</b> 5 1 0 0	FGs Lambo Forbath Team Opponents	1-19 0/0 0/0 0/0 0/0 0/0	20-29 4/4 2/2 6/6 8/8	30-39 8/8 1/1 9/9 10/10	40-49 3/4 1/1 4/5 7/9	50+ 4/5 0/1 4/6 2/4
Oct. 14 at Dallas Oct. 21 Houston Oct. 28 Philadelphia Nov. 11 at Indianapolis Nov. 18 Pittsburgh Nov. 25 at Buffalo	L, 7-40 90 L, 7-20 66 1* L, 18-24 85 L, 26-29 57 L, 16-20 67	0,767 \ 6,534 ( 5,870 \ 7,473 \ 7,683 (	Westbrook Grant Williams Wilds Charles Bohanon	9 13 8 6 6	98 40 36 15 7	10.9 3.1 4.5 2.5 1.2 0.0	43 8 15 5 0	0 0 0 0 0	Lambo: (39G,3 (),(),(50G,57G, (42N), (30G,37 Forbath: (),(),( G),(25G)	33G,24G /G),(),(),(	), (28G,52 ),()	2N,55G), (	48G,38G,	43G),
Dec. 2 Indianapolis Dec. 6 at Tennessee Dec. 16 Washington Dec. 23 at Miami Dec. 30 at Houston	<b>W, 6-0 67 L,</b> 9-30 <b>67 L,</b> 13-16 <b>67 W,</b> 17-7	7 <b>,030</b>   1 0,344   3 7,577   6 5,798   1,848   <u>1</u>	Paul <b>Jaguars</b>	1 416 434 <u>NO</u> 66	-3 1723 1870 YDS 717	-3.0 <b>4.1</b> <b>4.3</b> <b>AVG</b>	-3 <b>43</b> <b>99</b> t	0 7 16 <u>TD</u> 5	<b>Opponents:</b> 36G,28G),(27G),(44G,48G),6G),(47N),(23G)	G,38G),( (31G),(5 G,24G)	22G,42G 2N),(),(22	2G),(),(33	G,46G,32 G),(46G,3	2G,55 33G,3
* Wembley Stadiur  TOTAL FIRST DOWNS  Rushing Passing Penalty 3rd Down: Made/Att 3rd Down Pct. 4th Down: Made/Att	JAGUARS 277 2 2 8 164 1 21 3 93/230 80/40.4% 37 8/17 3/	PP. 188 88 89 62 37 7/212 17.7% 17.7% 17.2	Yeldon Moncrief Cole O'Shaughnessy Fournette Chark Seferian-Jenkins Paul Hyde Grant	55 48 38 24 22 14	487 668 491 214 185 174 90 98 4	8.9 13.9 12.9 8.9 8.4 12.4 8.2 9.8 1.0	37 80t 35 17 31 38 21 22 6	4 3 1 0 1 0 1 0 0 0	SACKS: C. Cai 3.5, M. Jack 2 Hayden 1.0, B 1.0, A. Jones 1 1.0 Jaguars 37.0, TACKLES (So 134), M. Jack Ramsey (62-3	2.5, D. Fo b. Church 1.0, T. Br 7. <b>Oppone</b> 1. <b>Oppone</b> 1. <b>O-Assis</b> (75-32- 3-65), A.	owler Jr. n 1.0, M. I yan 1.0, N ents <b>52.0</b> ts-Total): 107), C. ( Bouye (	2.0, T. Sn Dareus 1. I. DeLuca T. Smith Campbell 46-8-54),	nith Sr. 1 0, R. Har 1.0, L. Mo sr. (10 (53-19-7 T. Gipso	.0, D. rison :Cray 0-34- 2), J. n Sr.
4th Down Pct. POSSESSION AVG. TOTAL NET YARDS Avg. Per Game Total Plays Avg. Per Play NET YARDS RUSHING Avg. Per Game Total Rushes	30:14 29 4832 49 302.0 31 1005 9 4.8 5 1723 18 107.7 11	9:47 983 11.4 170 5.1 870	Bell Grinnage Greene Bohanon Charles Jaguars Opponents	8 6 6 2 329 312	67 61 60 41 7 <b>3431</b> <b>3354</b>	8.4 10.2 10.0 6.8 3.5 10.4 10.8	16 24 12 12 5 80t 78t	0 0 0 0 0 <b>15</b> <b>17</b>	(44-10-54), D. Jackson (25-7) (23-8-31), A. J Bryan (13-7-2 16), T. Pard Herndon (6-1- Smoot (3-1-4) McCray (1-1-2	7-32), M Jones (2 0), L. Ja on (12-2 7), N. De ), Ankou	Dareus 1-8-29), N cobs (12 2-14), D. Luca (5-2	(23-9-32 '. Ngakou -5-17), J. Fowler -7), Q. Me	), R. Har e (25-3-2 Wilson ( Jr. (8-1-9 eks (4-0-	rison 8), T. 14-2- 9), T. 4), D.
NET YARDS PASSING Avg. Per Game Sacked/Yards Lost Gross Yards Attempts/Completions Completion Pct. Had Intercepted PUNTS/AVERAGE NET PUNTING AVG. PENALTIES/YARDS FUMBLES/BALL LOST TOUCHDOWNS Rushing	194.3 19 53/322 37/ 3431 33 536/329 499 61.4% 62 13 1 86/45.0 79/ 86/41.3 79/ 121/1112 92/ 26/16 15 25 3	74.6 74.6 7241 354 7/312 2.5% 11 14.8.0 14.1.5 17/48.0 17/41.5 18/41.5 18/41.5 18/41.5	INTERCEPTIONS Ramsey Samith Jack Harrison Church Hayden Bouye Gipson Jaguars Opponents  PUNTING Cooke  86	NU 3 2 1 1 1 1 1 1 1 1 1 1 1 1 1			0 33t 32t 14 11 10 9 8 22t 49	TD 0 1 1 0 0 0 0 0 2 1 B 0	!	QB E RB L T TE TE FB TE LT E	OFFENSI Blake Bor Leonard F T.J. Yeldo Donte Mo Keelan Co James O'! Tommy B Ereck Flo Josh Well	tles (12) Fournette n (5) ncrief (14 ble (8) Shaughne bhanon (8 wers (7)	(8) i) essy (8)	
Passing Returns    BY PERIODS   1   2   3   3   3   4   4   4   4   4   4   4	3 <u>3</u> <u>4</u> <u>OT</u> 60 62 0 62 89 0	PTS 245 1 316 1	Westbrook Mickens Greene	3791 NO 1 19 12 2	FC YD 13 26 2 59 1 16	51.5 9 S AVG 6 14.0 7 4.9 6 8.0	29 63 LG 74t 16 8	<b>TD</b> 1 0 0		RG A	Brandon I Tyler Sha A.J. Cann Jermey P	_inder (9) tley (7) (15) arnell (13	3)	
Lambo 0 0 0 0 0 0 Fournette 6 5 1 0 0 0 0 0 0 0 0 0 0 0 0 0 0 0 0 0 0	19/20 19/21 0 0 0 0 3/3 4/5 0 0 0 0 0 0 0 1 1 22/23 23/26 2	76 36 36 38 15 6 6 6 6 6 6 2 2 245 316		0 <b>34</b>	0 1 0 -8 16 33 18 18 YDS 186 149 105 37 9 25 6 7 8 721 374	4 9.8	1 -8 <b>74t 30 LG</b> 47 31 16 9 25 6 7 8 <b>42 30</b>	0 1 0 TD 0 0 0 0 0 0		NT MEDICAL PROPERTY OF THE PRO	Marcell D Abry Jone Malik Jac Calais Ca Felvin Sm Myles Jac D.J. Hayd Jalen Rar A.J. Bouy	areus (10 es (6) kson (10) mpbell (1 ith Sr. (1 ck (16) en (5) nsey (16) e (13) Gipson Sr	6) 6)	
	PASSING         ATT           Bortles         403           Kessler         131           Cooke         1           Westbrook         1           Jaguars         536           Opponents         499	CMP 243 85 1 0 329 312	PCT         YDS           63.0         2718           64.9         709           100.0         4           0.0         0           61.4         3431           62.5         3354	YDS/A 6.7 5.4 4.0 0.0 6.4 6.7	1; 2 0 0 1	3 11 2 2 0 0 0 0 <b>5 13</b>	80 35 4 0 <b>80</b>	t 5	31/173 7 22/149 7 0/0 8 0/0 3 <b>53/322 7</b>	RTG 79.8 77.4 83.3 89.6 89.1				



ПЕУП	CUVCH.	DOLLC	MARRUNE	
HF/AII	THAT H.	111111111111111111111111111111111111111	MAKKIINE	•

DATE Sept. 8		OPPONENT Kansas City	RESULT L, 40-26	<b>ATT.</b> 60,157
Sept. 15	at	Houston	L, 13-12	71,651
Sept. 19		Tennessee	W, 20-7	58,613
Sept. 29	at	Denver	W, 26-24	76,219
Oct. 6	at	Carolina	L, 34-27	72,762
Oct. 13		New Orleans	L, 13-6	64,341
Oct. 20	at	Cincinnati	W, 27-17	42,784
Oct. 27		<b>New York Jets</b>	W, 29-15	57,833
Nov. 3		Houston*	L, 26-3	84,771
Nov. 17	at	Indianapolis	L, 33-13	61,986
Nov. 24	at	Tennessee	L, 42-20	60,926
Dec. 1		Tampa Bay	L, 28-11	62,633
Dec. 8		LAC	L, 45-10	57,866
Dec. 15	at	Oakland	W, 20-16	52,788
Dec. 22	at	Atlanta	L, 24-12	70,873
Dec. 29		Indianapolis	W, 38-20	58,472

<sup>\*</sup> Wembley Stadium in London, U.K.

**TOTAL FIRST DOWNS** 

Rushing

Passing

**JAGUARS** 

298

85

OPP.

340

114

Passing Penalty 3rd Down: Made/Att 3rd Down Pct. 4th Down: Made/Att 4th Down Pct. POSSESSION AVG. TOTAL NET YARDS Avg. Per Game Total Plays Avg. Per Play NET YARDS RUSHING Avg. Per Game Total Rushes NET YARDS PASSING Avg. Per Game	30 76/220 34.5% 12/25 48.0% 30:29 5468 341.8 1020 5.4 1708 106.8 389 3760 235.0	33 79/190 41.6% 5/11 45.5% <b>29:31</b> <b>6007</b> 375.4 999 6.0 <b>2229</b> 139.3 435 <b>3778</b> 236.1
Sacked/Yards Lost Gross Yards Attempts/Completions Completion Pct. Had Intercepted PUNTS/AVERAGE NET PUNTING AVG. PENALTIES/YARDS FUMBLES/BALL LOST TOUCHDOWNS Rushing Passing Returns	42/263 4023 589/364 61.8% 8 75/46.8 44.5 132/1165 21/12 29 3 24 2	47/310 4088 517/327 63.2% 10 69/45.5 42.1 102/883 21/9 47 23 22 2
BY PERIODS         1         2           Jaguars         60         59           Opponents         117         95	3 4 65 116 86 99	OT PTS 0 300 0 397
SCORING         TD         RU         PA         RT           Lambo         0         0         0         0         0           Chark         8         0         8         0           Conley         5         0         5         0           Westbrook         3         0         3         0           Fournette         3         0         3         0           Cole         3         0         3         0           Armstead         2         0         2         0           O'Shaughnessy         2         0         2         0           Campbell         1         0         0         1           O'Leary         1         0         0         1           Jaguars         29         3         24         2           Opponents         47         23         22         2	PAT FG 19/20 33/3 0/0 19/20 33/3 43/45 22/2	1 50 1 32 2 22 0 18 0 18 0 12 0 12 0 6 0 6

#### RECORD: 6-10 (.375)

RUSHING Fournette Minshew Armstead Ozigbo Westbrook Foles Chark Jr. Cole Lee Jaguars Opponents	NO 265 67 35 9 5 4 2 1 1 389 435	YDS 1,152 344 108 27 27 23 20 6 1 1708 1870	AVG 3.3 4.0 6.3 3.3 6.5 10.9 3.1 4.5 2.5 4.4 4.3	LG 19 21 41 19 21 43 8 15 5 81 84t	TD 5 1 1 0 0 0 0 0 0 3 23
RECEIVING Fournette Chark Jr. Westbrook Conley Cole O'Shaughness Armstead Swaim DeValve O'Leary Ozigbo Lee Oliver Board Walker Koyack Davis Jones Jaguars Opponents	NO 76 73 66 47 24 14 13 12 9 3 3 3 2 2 1 1 1 1 3 64 3 3 3	YDS 522 1,008 660 775 361 153 144 65 140 72 23 18 15 31 15 9 7 5 4023 4088	AVG 6.9 13.8 10.0 16.5 15.0 10.9 10.3 5.0 11.7 8.0 7.3 6.0 5.0 15.5 7.5 9.0 7.0 5.0 11.1 12.5	LG 27 69 39 70t 55 35 31 9 20 15 12 8 6 23 9 9 7 7 5 7	TD 0 8 3 5 3 2 2 0 0 1 0 0 0 0 0 0 244 22
INTERCEPTION Herndon Harrison Wilson	NS NO 3 2 2	<u>YDS</u> 0 66 4	AVG 0.0 33.0 2.0	<b>LG</b> 0 35	<b>TD</b> 0 0 0
Bouye Ngakoue Jack Jaguars Opponents	1 1 1 <b>10</b> 8	25 23 14 <b>132</b> <b>52</b>	25.0 23.0 14.0 <b>13.2</b> <b>6.5</b>	4 25 23t 14 <b>35</b> <b>37</b>	0 1 0 <b>1</b> <b>0</b>
Bouye Ngakoue Jack Jaguars Opponents  PUNTING Cooke Jaguars 7	1 1 1 <b>10</b>	25 23 14 <b>132</b> <b>52</b> <b>AVG</b> 46.8	25.0 23.0 14.0 <b>13.2</b>	25 23t 14 <b>35</b>	0 1 0 1 0
Bouye Ngakoue Jack Jaguars Opponents  PUNTING Cooke 7 Jaguars 7	1 1 10 8 8 0 YDS 5 3507 5 3507 9 3141 NO 23 5 3 31	25 23 14 <b>132</b> <b>52</b> <b>AVG</b> 46.8	25.0 23.0 14.0 13.2 6.5 NET TB 244.5 2 44.5 2 42.1 4 VS AVG 22 5.7 1.8 3 4.8 3 4.5 5.0	25 23t 14 <b>35</b> <b>37</b> IN LG 25 66 <b>25</b> 66	0 1 0 1 0 <b>B</b> 0

### STANDINGS: 4th, AFC SOUTH

FGs	1-19	20-29	30-39	40-49	50+
Lambo	0/0	12/12	9/9	8/9	4/5
Team	0/0	12/12	9/9	8/9	4/5
Opponents	0/0	8/8	8/8	4/7	2/4

**Lambo**: (37G, 23G), (40G, 32G), (40G, 48G), (25G, 40G, 34G, 33G), (35G, 38G), (22G, 32G), (21G, 29G, 37G, 26G), (29G, 43G, 24G), (30G), (46N), (49G, 50G), (53G), (26G), (28G, 43G), (40G, 27G), (20G, 53G, 56G)

**Opponents**: (28G, 25G, 46G, 35G), (39G, 22G), (), (33G), (56N, 46N), (47G, 21G), (38G), (), (52G, 58N, 42G), (34N), (), (25G, 37G), (40G), (33G, 34G, 27G, 45N), (42N, 23G), (20G, 50G)

**SACKS:** J. Allen 10.5, Y. Ngakoue 8.0, C. Campbell 6.5, D. Smoot 6.0, A. Jones 2.0, D. Hayden 2.0, L. Jacobs 2.0, T. Bryan 2.0, R. Harrison 2.0, A. Wingard 1.0, N. Goode 1.0, D. Payne 1.0, A. Calitro 1.0, M. Jack 0.5, M. Dareus 0.5

#### Jaguars 46.0, Opponents 42.0

TACKLES (Solo-Assists-Total): J. Wilson (52-21-73), R. Harrison (43-27-70), M. Jack (42-24-66), A. Bouye (50-15-65), D. Payne (35-25-60), C. Campell (37-19-56), T. Herndon (41-13-54), Q. Williams (30-18-48), J. Allen (31-13-44), Y. Ngakoue (36-5-41), D. Hayden (32-9-41), A. Calitro (28-10-38), L. Jacobs (26-10, 36), T. Bryan (18-15-33), A. Jones (15-16-31), N. Goode (20-4-24), A. Wingard (14-5-19), D. Smoot (12-5-17), J. Ramsey (13-4-17), M. Dareus (8-5-13), A. Spence (8-3-11), B. Borders (6-1-7), C. Davis (2-3-5), D. Alexander (3-2-5), L. McCray (3-1-4), D. Russell (3-1-4), P. Nickerson (2-1-3), M. Gilchrist (2-0-2), C. Davis (1-0-1), B. Watson (1-0-1)

#### **USUAL STARTING LINEUP**

#### OFFENSE

QB RB	Gardner Minshew (12) Leonard Fournette (15)
WR	DJ Chark Jr. (14)
WR	Chris Conley (14)
TE	Seth DeValve (6)
WR	Dede Westbrook (11)
LT	Cam Robinson (14)
LG	Andrew Norwell (16)
С	Brandon Linder (16)
RG	A.J. Cann (16)
RT	Jawaan Taylor (16)

#### DEFENSE

DE	Yannick Ngakoue (15)
NT	Abry Jones (15)
DT	Taven Bryan (8)
DE	Calais Campbell (16)
WLB	Quincy Williams (8)
MLB	Myles Jack (11)
CB	D.J. Hayden (8)
LCB	Tre Herndon (14)
RCB	A.J. Bouye (14)
FS	Jarrod Wilson (16)
SS	Ronnie Harrison (14)

PASSING	ATT	<b>CMP</b>	PCT	YDS	YDS/ATT	TD	INT	<u>LG</u>	SK/YDS	RTG
G. Minshew	470	285	3271	60.6%	7.0	21	6	70t	33/ 184	91.2
N. Foles	117	77	736	65.8%	6.3	3	2	39	8/ 60	84.6
L. Cooke	2	2	16	100.0%	8.0	0	0	9	1/ 19	100.0
Jaguars	589	364	4023	61.8%	6.8	24	8	70t	42/263	90.0
Opponents	517	327	4088	63.2%	7.9	22	10	84t	47/310	93.8





### 1996 AFC WILD CARD PLAYOFF

JAGUARS 30, BILLS 27 DECEMBER 28, 1996 · RICH STADIUM

JACKSONVILLE JAGUARS (10-7) 10 **BUFFALO BILLS (10-7)** 

The Jaguars won their first-ever playoff game with a come-from-behind victory over Buffalo and became the first road team to win a postseason game at Rich Stadium. RB Natrone Means rushed for 175 yards and a touchdown, and K Mike Hollis kicked three field goals, the game-winner with 3:07 to play. Buffalo jumped out to a 7-0 lead, but DE Clyde Simmons intercepted QB Jim Kelly and ran 20 yards for a score to tie the game. Simmons also had two sacks. Buffalo took a 27-20 lead early in the fourth quarter, but QB Mark Brunell found WR Jimmy Smith for a 2-yard TD pass to tie the score, and CB Aaron Beasley recovered a fumble prior to

TEAM	QTR	TIME	SCORING PLAY	TEAM STATS	JAX	BUF	
Buf.	1	11:30	Thomas 7 pass from Kelly (Christie kick)	First Downs	18	19	
Jax.	1	6:26	Simmons 20 interception return (Hollis kick)	Total Yards	409	308	
Buf.	1	2:26	Thomas 2 run (Christie kick)	Rushing Yards	184	92	
Jax.	1	0:10	Hollis 27 field goal	Passing Yards	225	216	
Jax.	2	3:45	Means 30 run (Hollis kick)	Att-Comp-Int	33-18-2	36-22-1	
Buf.	2	1:56	Christie 33 field goal	Third Downs	7-17	5-15	
Buf.	3	10:20	Christie 47 field goal	Fourth Downs	1-1	0-1	
Jax.	3	2:45	Hollis 24 field goal	Punts-Avg.	5-50.6	5-43.2	
Buf.	4	14:17	Burris 38 interception return (Christie kick)	Fumbles-Lost	0-0	4-2	
Jax.	4	8:40	Smith 2 pass from Brunell (Hollis kick)	Penalties-Yards	6-42	6-39	
Jax.	4	3:07	Hollis 45 field goal	Possession	33:06	26:54	

Attendance: 70.213 · Temperature: 49 degrees

RUSHING: Jaguars - Means 31-175 (1 TD), Brunell 3-9, Stewart 1-0, Bills - Thomas 14-50 (1 TD), Kelly 4-18,

Holmes 9-10, Tasker 1-9, Tindale 1-5

PASSING: Jaguars - Brunell 33-18-239, 1 TD, 2 INTs, Bills - Kelly 32-21-239, 1 TD, 1 INT, Collins 4-1-7, 0 TD, 0

RECEIVING: Jaguars - Smith 5-58 (1 TD), McCardell 4-76, Mitchell 3-64, Maston 2-21, Jackson 1-11, Brown 1-8, Stewart 1-5, Means 1-(-4), Bills - Early 9-122, Reed 3-32, Tasker 3-30, Johnson 3-27, Thomas 3-24,

SACKS: Jaguars 3 (Simmons 2, Brackens 1), Bills 2 (Covington 1, White 1)

INTERCEPTIONS: Jaguars 1 (Simmons [TD]), Bills 2 (Burris [TD], Smith)

### 1996 AFC DIVISIONAL PLAYOFF

**JAGUARS 30, BRONCOS 27** JANUARY 4, 1997 · MILE HIGH STADIUM

JACKSONVILLE JAGUARS (11-7) 0 13 **DENVER BRONCOS (13-4)** 12 0 15

The Jaguars won their seventh straight game as they shocked the football world with their upset victory over the 13-3 Broncos. After falling behind 12-0, the Jaguars scored on their next six possessions, all on drives of 50 yards and longer, taking a 30-20 lead. Denver had not lost at home all season and had not lost a playoff game at Mile High Stadium since 1984. RB **Natrone Means** rushed for 140 yards, and QB **Mark Brunell** threw TD passes to WR **Keenan McCardell** and WR **Jimmy Smith**. The Jaguars dominated in yards, first downs and time of possession.

TEAM	QTR	TIME	SCORING PLAY	TEAM STATS	JAX	DEN
Den.	1	6:22	Hebron 1 run (Elam kick blocked)	First Downs	22	21
Den.	1	0:33	Sharpe 18 pass from Elway (run failed)	Total Yards	443	351
Jax.	2	11:15	Hollis 46 field goal	Rushing Yards	203	126
Jax.	2	2:58	Means 8 run (Hollis kick)	Passing Yards	240	225
Jax.	2	0:10	Hollis 42 field goal	Att-Comp-Int	29-18-0	8-25-0
Jax.	3	8:51	McCardell 31 pass from Brunell (Hollis kick)	Third Downs	8-15	6-12
Jax.	4	10:51	Hollis 22 field goal	Fourth Downs	0-0	1-1
Den.	4	7:37	Davis 2 run (Davis run)	Punts-Avg.	3-39.7	5-42.6
Jax.	4	3:39	Smith 16 pass from Brunell (Hollis kick)	Fumbles-Lost	0-0	1-0
Den.	4	1:50	McCaffrey 15 pass from Elway (Elam kick)	Penalties-Yards	3-18	8-64
				Possession	32:24	27:36

Attendance: 75,678 · Temperature: 46 degrees

RUSHING: Jaguars - Means 21-140 (1 TD), Brunell 7-44, Stewart 8-19, Broncos - Davis 14-91 (1 TD), Elway 5-30, Hebron 2-5 (1 TD)

PASSING: Jaguars - Brunell 29-18-245, 2 TD, 0 INT, Broncos - Elway 38-25-226, 2 TD, 0 INT

RECEIVING: Jaguars - McCardell 5-59 (1 TD), Means 4-46, Smith 3-71 (1 TD), Jackson 3-35, Mitchell 2-9, Stewart 1-25, Broncos - Davis 7-24, Miller 5-67, McCaffrey 5-54 (1 TD), Craver 3-17, Sharpe 2-31 (1 TD), Carswell 2-18, R.Smith 1-15

SACKS: Jaguars 1 (Robinson 1), Broncos 2 (Aldridge 1, Williams 1)

INTERCEPTIONS: Jaguars 0, Broncos 0

### 1996 AFC CHAMPIONSHIP

PATRIOTS 20, JAGUARS 6 JANUARY 12, 1997 · FOXBORO STADIUM

**JACKSONVILLE JAGUARS (11-8)** 0 **NEW ENGLAND PATRIOTS (13-5)** 

In just their second season, the Jaguars' saw their hopes of reaching the Super Bowl end in the AFC Championship game on a cold night in New England. The game began ominously for Jacksonville on its first series, when P Bryan Barker fielded a high snap and was tackled at the Jaguars' four-yard line. The Patriots scored a touchdown two plays later. Mistakes haunted the Jaguars throughout the game, with a total of four turnovers - three on their last four possessions - including an end zone interception and a fumble that was returned for a touchdown.

TEAM	QTR	TIME	SCORING PLAY	TEAM STATS	JAX	NE
NE	1	12:34	Martin 1 run (Vinatieri kick)	First Downs	18	13
Jax.	2	10:33	Hollis 32 field goal	Total Yards	289	234
NE	2	7:23	Vinatieri 29 field goal	Rushing Yards	101	73
NE	2	0:00	Vinatieri 20 field goal	Passing Yards	188	161
Jax.	3	2:37	Hollis 28 field goal	Att-Comp-Int	38-20-2	33-20-1
NE	4	2:24	Smith 47 fumble return (Vinatieri kick)	Third Downs	5-14	2-13
				Fourth Downs	0-2	1-2
				Punts-Avg.	5-36.4	6-39.7
				Fumbles-Lost	3-2	2-1
				Penalties-Yards	4-23	2-5
				Possession	34:43	25:17

Attendance: 60,190 · Temperature: 27 degrees

RUSHING: Jaguars - Means 19-43, Stewart 7-40, Brunell 6-34, Barker 1-(-16), Patriots - Martin 19-59 (1 TD),

Meggett 3-9, Bledsoe 1-4, Byars 1-1

PASSING: Jaguars - Brunell 38-20-190, 0 TD, 2 INTs, Patriots - Bledsoe 33-20-178, 0 TD,1 INT RECEIVING: Jaguars - Mitchell 7-63, McCardell 6-62, Smith 3-45, Stewart 2-8, Brown 1-10, Barlow 1-2,

Patriots - Glenn 5-33, Jefferson 4-91, Byars 4-16, Martin 3-18, Meggett 3-15, Coates 1-5

SACKS: Jaguars 2 (Davey 1, Simmons 0.5, Robinson 0.5), Patriots 1 (Slade 1)

INTERCEPTIONS: Jaguars 1 (Beasley), Patriots 2 (Bruschi, Clay)

DECEMBER 27, 1997 · MILE HIGH STADIUM

JACKSONVILLE JAGUARS (11-6) 0 7 10 0 **DENVER BRONCOS (13-4)** 14 7 0 21

The Jaguars returned to the site of their historic playoff upset over Denver a year earlier, but the outcome was not to be the same. The Broncos took a 21-0 lead early in the second quarter; however, the Jaguars closed the gap to 21-17 in the third quarter with a blocked punt returned for a touchdown and looked to make a rally. On the next series the defense forced a fumble, but the Jaguars could not capitalize as a fumbled snap at the Denver 16-yard line ended the Jaguars' momentum. The Broncos rolled up 511 yards on offense, 310 of them on the ground, and scored five rushing touchdowns in the game. The Jaguars held the ball for just 19:01, their lowest time of possession ever.

TEAM	QTR	TIME	SCORING PLAY	TEAM STATS	JAX	DEN
Den.	1	7:39	Davis 2 run (Elam kick)	First Downs	14	28
Den.	1	2:37	Smith 43 pass from Elway (Elam kick)	Total Yards	237	511
Den.	2	10:46	Davis 5 run (Elam kick)	Rushing Yards	50	310
Jax.	2	5:09	Means 1 run (Hollis kick)	Passing Yards	187	201
Jax.	3	13:33	Hollis 38 field goal	Att-Comp-Int	32-18-1	24-16-0
Jax.	3	9:16	Davis 29 blocked punt return (Hollis kick)	Third Downs	3-10	12-16
Den.	4	13:21	Loville 25 run (Elam kick)	Fourth Downs	0-1	1-1
Den.	4	3:43	Loville 8 run (Elam kick)	Punts-Avg.	4-29.5	3-33.0
Den.	4	1:11	Hebron 6 run (Elam kick)	Fumbles-Lost	1-1	3-2
				Penalties-Yards	9-54	9-94
				Possession	19:01	40:59

Attendance: 74,481 · Temperature: 27 degrees

RUSHING: Jaguars - Means 10-40 (1 TD), Stewart 1-6, Brunell 3-4, Broncos - Davis 31-184 (2 TD), Loville 11-103 (2 TD), Hebron 6-23 (1 TD), Elway 1-0

PASSING: Jaguars - Brunell 32-18-203, 0 TD, 1 INT, Broncos - Elway 24-16-223, 1 TD, 0 INT

RECEIVING: Jaguars - McCardell 6-55, Smith 6-55, Stewart 3-46, Jones 1-37, Mitchell 1-7, Means 1-3, Broncos

- Davis 4-11, Smith 3-99 (1 TD), McCaffrey 2-33, Green 2-32, Sharpe 2-29, Griffith 2-9, Loville 1-10

SACKS: Jaguars 3 (Simmons 2, Hudson 1), Broncos 3 (Gordon 1, Price 1, Tanuvasa 1) INTERCEPTIONS: Jaguars 0, Broncos 1 (Gordon)





### 1998 AFC WILD CARD PLAYOFF

JAGUARS 25, PATRIOTS 10 JANUARY 3, 1999 · ALLTEL STADIUM

NEW ENGLAND PATRIOTS (9-8) 0 0 7 3 - 10 JACKSONVILLE JAGUARS (12-5) 6 6 0 13 - 25

The Jaguars hosted their first-ever home playoff game and defeated the Patriots to advance to the divisional playoffs. QB Mark Brunell returned as the starter after missing nearly three games with a high-ankle sprain. For the Patriots, QB Scott Zolak started for the injured QB Drew Bledsoe. The Patriots did not score on their eight first-half possessions. The Jaguars took advantage and scored on two K Mike Hollis field goals and a 13-yard run by RB Fred Taylor. New England scored 10 points before the Jaguars bounced back with 13 in the fourth quarter. Taylor's 162 yards rushing were the second-most in a postseason game in Jaguars' history, and his 33 attempts were the most. Hollis' four field goals without a miss extended his streak of consecutive field goals in the postseason to 12 and broke his postseason single-game record.

TEAM	QTR	TIME	SCORING PLAY	TEAM STATS	NE	JAX
Jax.	1	8:57	Hollis 35 field goal	First Downs	14	17
Jax.	1	2:01	Hollis 24 field goal	Total Yards	206	308
Jax.	2	5:58	Taylor 13 run (2-point run failed)	Rushing Yards	35	160
N.E.	3	4:27	Edwards 1 run (Vinatieri kick)	Passing Yards	171	148
N.E.	4	14:48	Vinatieri 27 field goal	Att-Comp-Int	44-21-1	34-14-0
Jax.	4	12:24	Smith 37 pass from Brunell (Hollis kick)	Third Downs	5-15	7-18
Jax.	4	5:52	Hollis 34 field goal	Fourth Downs	0-1	0-1
Jax.	4	1:44	Hollis 21 field goal	Punts-Avg.	8-47.3	6-44.8
				Fumbles-Lost	4-2	2-0
				Penalties-Yards	6-50	4-35
				Possession	28:00	32:00

Attendance: 71,139 · Temperature: 60 degrees

RUSHING: Jaguars - Taylor 33-162 (1 TD), Brunell 4- (-2), Patriots - Edwards 17-28 (1 TD), Shaw 1-4, Carter 1-3

PASSING: Jaguars - Brunell 34-14-161, 1 TD, 0 INT, Patriots - Zolak 44-21-190, 0 TD, 1 INT

RECEIVING: Jaguars - McCardell 6-72, Smith 5-56 (1 TD), Mitchell 1-22, D. Jones 1-8, Shelton 1-3, Patriots - Brown 4-46, Jefferson 4-30, Simmons 3-42, Edwards 3-33, Cullors 2-17, Coates 2-10, Carter 2-3, Purnell 1-9

SACKS: Jaguars 2 (Smeenge 1, Brackens 1), Patriots 2 (Spires 2)

INTERCEPTIONS: Jaguars 1 (Hudson), Patriots 0

#### 1998 AFC WILD CARD PLAYOFF

JETS 34, JAGUARS 24 JANUARY 10, 1999 · GIANTS STADIUM

JACKSONVILLE JAGUARS (12-6) 0 7 7 10 - 24 NEW YORK JETS (13-4) 7 10 14 3 - 34

The Jaguars' season ended in 26 degree temperatures in New York, with the Jets jumping out to a 17-0 lead and coasting to the win. Jacksonville's only first-half score was a 52-yard pass from QB Mark Brunell to WR Jimmy Smith on the final play. The Jaguars couldn't stop New York's WR Keyshawn Johnson, who scored both rushing and receiving and also intercepted a pass. With the score 31-24 late in the fourth quarter, Brunell, who threw three TDs and three interceptions, had a chance to tie the game late after a S Donovin Darius interception of QB Vinny Testaverde in the end zone. But the Jaguars went 3-and-out and the Jets added a field goal for their final points. Smith caught two TD passes and became the first Jaguar to have 100 receiving yards in a playoff game.

TEAM	QTR	TIME	SCORING PLAY	TEAM STATS	JAX	NYJ	
NYJ	1	10:26	Johnson 21 pass from Testaverde (Hall kick)	First Downs	14	29	
NYJ	2	10:35	Hall 52 field goal	Total Yards	251	429	
NYJ	2	0:33	Johnson 10 run (Hall kick)	Rushing Yards	95	151	
Jax.	2	0:00	Smith 52 pass from Brunell (Hollis kick)	Passing Yards	156	278	
NYJ	3	9:13	Martin 1 run (Hall kick)	Att-Comp-Int	31-12-3	36-24-1	
Jax .	3	8:08	McCardell 3 pass from Brunell (Hollis kick)	Third Downs	4-12	10-14	
NYJ	3	2:16	Martin 1 run (Hall kick)	Fourth Downs	1-2	0-0	
Jax.	4	9:58	Smith 19 pass from Brunell (Hollis kick)	Punts-Avg.	3-37.0	2-34.5	
Jax.	4	6:38	Hollis 37 field goal	Fumbles-Lost	1-1	2-2	
NYJ	4	0:24	Hall 30 field goal	Penalties-Yards	3-25	5-38	
				Possession	20:44	39:16	

Attendance: 78,817 · Temperature: 26 degrees

RUSHING: Jaguars - Taylor 20-86, Brunell 2-9, Jets - Martin 36-124 (2 TD), Johnson 2-28 (1 TD), Testaverde 1-(-1)

PASSING: Jaguars - Brunell 31-12-156, 3 TDs, 3 INTs, Jets - Testaverde 36-24-284, 1 TD, 1 INT

**RECEIVING:** Jaguars - Smith 5-104 (2 TD), McCardell 4-32 (1 TD), Mitchell 2-13, Banks 1-7, Jets - Johnson 9-121 (1 TD), Martin 6-58, Chrebet 4-45, Byars 2-11, Ward 1-18, Brady 1-17, Meggett 1-14

9-121 (1 ID), Martin 6-58, Chrebet 4-45, Byars 2-11, Ward 1-18, Brady 1-17, Meggett 1-14

SACKS: Jaguars 1 (Hardy 1, Curry 1), Jets 0

INTERCEPTIONS: Jaguars 1 (Darius), Jets 3 (Brown, Johnson, Smith)

### 1999 AFC DIVISIONAL PLAYOFF

JAGUARS 62, DOLPHINS 7 JANUARY 15, 2000 · ALLTEL STADIUM

MIAMI DOLPHINS (10-8) 0 7 0 0 — 7 JACKSONVILLE JAGUARS (15-2) 24 17 14 7 — 62

Scoring on their first five possessions, the Jaguars advanced to their second AFC Championship game in four seasons with a record-setting defeat of Miami, in what would be QB **Dan Marino's** final game. The 62 points scored were the second-most in NFL postseason history and the most scored in an AFC playoff game, and the 55-point margin of victory was the second-largest in NFL postseason history. QB **Mark Brunell** returned to action after missing the season finale with a knee injury. RB **Fred Taylor** ran 90 yards for a touchdown, the longest in NFL postseason history. QB **Jay Fiedler** connected with WR **Jimmy Smith** for a 70-yard touchdown to take a 48-7 lead. The Jaguars scored twice more in the game, on a touchdown catch by WR **Alvis Whitted** and a five-yard run by RB **Chris Howard**. The 62 points scored were the Jaguars' most ever.

TEAM	QTR	TIME	SCORING PLAY	TEAM STATS	MIA	JAX
Jax.	1	10:32	Smith 8 pass from Brunell (Hollis kick)	First Downs	10	21
Jax.	1	6:19	Hollis 45 field goal	Total Yards	131	520
Jax.	1	3:46	Taylor 90 run (Hollis kick)	Rushing Yards	21	257
Jax.	1	3:21	Brackens 16 fumble return (Hollis kick)	Passing Yards	110	263
Jax.	2	14:48	Taylor 39 pass from Brunell (Hollis kick)	Att-Comp-Int	41-16-2	20-12-1
Jax.	2	12:05	Stewart 25 run (Hollis kick)	Third Downs	2-13	8-16
Jax.	2	1:51	Hollis 28 field goal	Fourth Downs	0-2	0-0
Mia.	2	0:03	Gadsden 20 pass from Marino (Mare kick)	Punts-Avg.	9-39.6	5-39.0
Jax.	3	12:03	Smith 70 pass from Fiedler (Hollis kick)	Fumbles-Lost	6-5	1-1
Jax.	3	6:19	Whitted 38 pass from Fiedler (Hollis kick)	Penalties-Yards	9-88	7-51
Jax.	4	10:37	Howard 5 run (Hollis kick)	Possession	24:37	35:23

Attendance: 75,173 · Temperature: 57 degrees

RUSHING: Jaguars - Taylor 18-135 (1 TD), Stewart 11-62 (1 TD), Howard 15-54 (1 TD), Brunell 1-6, Shelton 1-0, Dolphins - Denson 6-10, Pritchett 2-10, Johnson 8-9, Hutton 1-(-8), Marino 1-0

PASSING: Jaguars - Brunell 9-5-105, 2 TDs, 0 INT; Fiedler 11-7-172, 2 TDs, 1 INT; Quinn 0-0-0, Dolphins - Marino 25-11-95, 1 TD, 2 INTs; Huard 16-5-46, 0 TD, 0 INT

RECEIVING: Jaguars - Smith 5-136 (2 TD), McCardell 4-52, Taylor 1-39 (1 TD), Whitted 1-38 (1 TD), Shelton 1-12, Dolphins - Gadsden 6-62 (1 TD), Konrad 3-30, McDuffie 2-19, Pritchett 2-7, Johnson 2-11, Drayton 1-2 SACKS: Jaguars 5 (Walker 2, Brackens 1, Leroy 1, Marts 1), Dolphins 2 (Bowens 1, Mixon 1)

INTERCEPTIONS: Jaguars 1 (Beasley), Dolphins 1 (Jackson)

### 1999 AFC CHAMPIONSHIP

TITANS 33, JAGUARS 14 JANUARY 23, 2000 · ALLTEL STADIUM

TENNESSEE TITANS (16-3) 7 3 16 7 - 33 JACKSONVILLE JAGUARS (15-3) 7 7 0 0 - 14

The Jaguars' season came to a sudden end, as Tennessee defeated Jacksonville for the third time in the season. A record crowd of 75,206 saw the Jaguars get off to a fast start, with TE **Kyle Brady** scoring a touchdown on a seven-yard pass from QB **Mark Brunell**. The Titans responded with a nine-yard touchdown catch by WR **Yancey Thigpen**. Then the Jaguars took a 14-7 lead on a 33-yard TD run by RB **James Stewart**. But WR **Reggie Barlow** fumbled a punt that was recovered by the Titans and converted into a 34-yard field goal. The second half was all Tennessee, as the Titans scored 23 unanswered points and shut out the Jaguars. The Titans got a one-yard touchdown run by **Steve McNair**. Then came a safety of **Mark Brunell**, and on the free kick WR **Derrick Mason** returned the ball 80 yards for a touchdown. The Jaguars could not recover, as they had three turnovers in the last 16 minutes of the game. Tennessee scored once in the fourth quarter for the 33-14 final score.

TEAM	QTR	TIME	SCORING PLAY	TEAM STATS	TEN	JAX
Jax.	1	11:20	Brady 7 pass from Brunell (Hollis kick)	First Downs	17	20
Ten.	1	5:30	Thigpen 9 pass from McNair (Hollis kick)	Total Yards	289	360
Jax.	2	4:36	Stewart 33 run (Hollis kick)	Rushing Yards	177	144
Ten.	2	0:20	Del Greco 34 field goal	Passing Yards	112	216
Ten.	3	9:24	McNair 1 run (Del Greco kick)	Att-Comp-Int	23-14-1	38-14-2
Ten.	3	5:13	Brunell sacked by Evans and Fisk for safety	Third Downs	3-10	3-10
Ten.	3	4:56	Mason 80 free kick return (Del Greco kick)	Fourth Downs	0-0	0-2
Ten.	4	6:59	McNair 1 run (Del Greco kick)	Punts-Avg.	5-39.8	3-45.3
				Fumbles-Lost	5-3	5-4
				Penalties-Yards	5-39	9-100
				Possession	31.36	28.27

Attendance: 75,206 · Temperature: 68 degrees

RUSHING: Jaguars - Taylor 19-110, Stewart 3-35 (1 TD), Brunell 1-(-1), Titans - McNair 9-91 (2 TD), George 25-86

PASSING: Jaguars - Brunell 38-19-226, 1 TD, 2 INTs, Titans - McNair 23-14-112, 1 TD, 1 INT

RECEIVING: Jaguars - McCardell 6-67, Smith 5-92, Brady 5-44 (1 TD), Taylor 2-16, Jones 1-7, Titans - Harris

3-33, George 3-19, Byrd 2-19, Thigpen 2-16 (1 TD), Wycheck 2-12, Dyson 1-12, Neal 1-1 SACKS: Jaguars 1 (Brackens 1), Titans 3 (Bishop 1, Holmes 1, Evans 0.5, Fisk 0.5)

INTERCEPTIONS: Jaguars 1 (Bryant), Titans 2 (Mitchell, Robertson)





### 2005 AFC WILD CARD PLAYOFF

PATRIOTS 28, JAGUARS 3 JANUARY 7, 2006 · GILLETTE STADIUM

JACKSONVILLE JAGUARS (12-5) NEW ENGLAND PATRIOTS (11-6)

The Jaguars returned to the postseason for the first time since 1999 but saw their season end at New England with a 28-3 loss to the Patriots. The Patriots began the scoring with a six-play, 37-yard drive that was capped off with an 11-yard touchdown pass from QB **Tom Brady** to WR **Troy Brown**. The Jaguars next drive was thwarted after 33 yards when RB **Alvin Pearman** lost a fumble at the Patriots' 44-yard line. After two punts, the Jaguars scored their only points on a K Josh Scobee 36-yard field goal with 1:05 remaining in the half. The Patriots erupted with back-to-back touchdown drives to start the second half. Each drive ended with Brady touchdown passes, the first to WR David Givens for three yards and the second for 63 yards to TE Benjamin Watson. On the Jaguars ensuing drive, QB Byron Leftwich was intercepted on fourth-and-five by DB Asante Samuel, who returned the pick 73 yards for a touchdown.

TEAM	QTR	TIME	SCORING PLAY	TEAM STATS	JAX	NE
N.E.	2	12:08	Brown 11 pass from Brady (Vinatieri kick)	First Downs	15	17
Jax.	2	1:05	Scobee 36 field goal	Total Yards	292	307
N.E.	3	7:13	Givens 3 pass from Brady (Vinatieri kick)	Rushing Yards	87	118
N.E.	3	3:03	Watson 63 pass from Brady (Vinatieri kick)	Passing Yards	205	189
N.E.	4	14:46	Samuel 73 interception return (Vinatieri kick)	Att-Comp-Int	39-21-1	27-15-0
				Third Downs	1-12	7-14
				Fourth Downs	1-4	0-1
				Punts-Avg.	5-41.8	5-39.2
				Fumbles-Lost	2-1	4-0
				Penalties-Yards	8-40	4-32
				Possession	29:34	30:28

Attendance: 68,756 · Temperature: 24 degrees

RUSHING: Jaguars - Leftwich 3-26, Taylor 8-24, G. Jones 2-15, Garrard 2-14, Pearman 2-8, Patriots - Faulk 6-51, Dillon 17-40, Davis 1-13, Brady 2-9, Pass 1-6, Cassel 1-(-1)

PASSING: Jaguars - Leftwich 31-18-179, 0 TDs. 1 INT: Garrard 8-3-68, 0 TDs. 0 INTs, Patriots - Brady 27-15-201. 3 TDs. 0 INTs

RECEIVING: Jaguars - M. Jones 6-94, Williams 4-56, Wilford 4-53, J. Smith 3-30, Taylor 3-13, Brady 1-1, Patriots - Watson 5-91 (1 TD), Faulk 4-45, Branch 2-3, Dillon 1-12, Brown 1-11 (1 TD), Givens 1-3 (1 TD), Davis

SACKS: Jaguars 4 (Smith 1, Peterson 1, Hayward 1, Meier 1), Patriots 6 (McGinest 4.5, Colvin 1, Seymour 0.5)

INTERCEPTIONS: Jaguars 0, Patriots 1 (Samuel [TD])

### 2007 AFC WILD CARD PLAYOFF

**JAGUARS 31, STEELERS 29** JANUARY 5, 2008 · HEINZ FIELD

**JACKSONVILLE JAGUARS (12-5)** PITTSBURGH STEELERS (10-7)

The Jaguars got their first playoff win since the 1999 season and their first under head coach **Jack Del Rio** with a 31-29 victory, marking the first team to win twice in Pittsburgh in one season. The Jaguars held an 18-point lead at the start of the fourth quarter but trailed by one with six minutes to play. The Jaguars forced the Steelers to punt and QB **David Garrard** ran for 32 yards on fourth-and-2 with less than two minutes remaining. Four plays later K **Josh Scobee** hit the game-winning field goal from 25 yards. DE **Bobby McCray** sacked QB **Ben Roethlisberger** on the Steelers' next play and forced a fumble that was recovered by DT **Derek Landri** to seal the

TEAN	TEAM QTR TIME		SCORING PLAY	TEAM STATS	JAX	PIT	
Pit.	1	10:03	Davenport 1 run (Reed kick)	First Downs	14	24	
Jax.	1	9:39	Taylor 1 run (Scobee kick)	Total Yards	239	340	
Jax.	2	10:19	Mathis 63 int. (Scobee kick)	Rushing Yards	135	43	
Jax.	2	8:34	Jones-Drew 43 pass from Garrard (Scobee kick)	Passing Yards	104	297	
Pit.	3	9:24	Reed 28 field goal	Att-Comp-Int	21-9-2	42-29-3	
Jax.	3	4:39	Jones-Drew 10 run (Scobee kick)	Third Downs	4-11	7-14	
Pit.	4	14:53	Holmes 37 pass from Roethlisberger(Reed kick)	Fourth Downs	1-1	1-1	
Pit.	4	10:25	Miller 14 pass from Roethlisberger(Reed kick)	Punts-Avg.	4-50.0	4-44.3	
Pit.	4	6:21	Davenport 1 run (pass failed)	Fumbles-Lost	0-0	1-1	
Jax.	4	0:37	Scobee 25 field goal	Penalties-Yards	6-40	5-50	
				Possession	27:01	32:59	

Attendance: 63,629 · Temperature: 39 degrees

RUSHING: Jaguars - Garrard 5-58, Taylor 16-48 (1 TD), Jones-Drew 8-29 (1 TD), Steelers - Davenport 16-25 (2 TDs), Roethlisberger 4-13, Davis 3-3, Russell 3-2

PASSING: Jaguars - Garrard 21-9-140, 1 TD, 2 INTs, Steelers - Roethlisberger 42-29-337, 2 TDs, 3 INTs

RECEIVING: Jaguars - Wilford 2-39, Williams 2-23, Lewis 2-16, Jones-Drew 1-43 (1 TD), Northcutt 1-17, Taylor 1-2, Steelers - Ward 10-135, Miller 8-85 (1 TD), Holmes 3-49 (1 TD), Davenport 2-23, Davis 2-14, Wilson 1-10, Washington 1-8, Spaeth 1-7, Russell 1-6

SACKS: Jaguars 6 (Mincey 1, McCray 1, Meier 1, Landri 1, Henderson 1, Spicer 1), Steelers 4 (Woodley 2, Harrison 1.5, Farrior 0.5)

INTERCEPTIONS: Jaguars 3 (Mathis 2 [TD], Landri), Steelers 2 (Farrior, Taylor)

### 2007 AFC DIVISIONAL PLAYOFF

PATRIOTS 31, JAGUARS 20 JANUARY 12, 2008 · GILLETTE STADIUM

**JACKSONVILLE JAGUARS (12-6) NEW ENGLAND PATRIOTS (17-0)** 

The Jaguars ended their playoff run with a 31-20 loss to the Patriots at Gillette Stadium. The undefeated Patriots improved to 17-0 with the win. The Jaguars finished the first half with a 14-14 tie, but were outscored 14-3 in the third quarter by the Patriots. QB David Garrard led the Jaguars with two touchdowns but two costly drops in the endzone in the second half led to two Jaguars field goal.

TEAM	QTR	TIME	SCORING PLAY	TEAM STATS	JAX	NE
Jax.	1	10:50	M.Jones 8 pass from Garrard (Scobee kick)	First Downs	22	24
N.E.	1	5:01	Watson 3 pass from Brady (Gostkowski kick)	Total Yards	350	403
N.E.	2	14:57	Maroney 1 run (Gostkowski kick)	Rushing Yards	80	145
Jax.	2	7:46	Wilford 6 pass from Garrard (Scobee kick)	Passing Yards	270	258
N.E.	3	8:49	Welker 6 pass from Brady (Gostkowski kick)	Att-Comp-Int	33-22-1	28-26-0
Jax.	3	4:04	Scobee 39 field goad	Third Downs	4-10	6-10
N.E.	3	0:49	Watson 9 pass from Brady (Gostkowski kick)	Fourth Downs	2-3	1-1
Jax.	4	9:44	Scobee 25 field goal	Punts-Avg.	1-50.0	1-30.0
N.E.	4	6:39	Gostkowski 35 field goal	Fumbles-Lost	2-1	0-0
				Penalties-Yards	5-42	6-74
				Possession	27.18	32-42

Attendance: 68,756 · Temperature: 37 degrees

RUSHING: Jaguars - Taylor 13-47, Jones-Drew 6-19, Garrard 3-14, Patriots - Maroney 22-122 (1 TD), Welker

1-13, Faulk 4-9, Brady 2-1

PASSING: Jaguars - Garrard 33-22-278, 2 TDs, 1 INT, Patriots - Brady 28-26-262, 3 TDs, 0 INTs

RECEIVING: Jaguars - Jones-Drew 6-49, Lewis 4-74, Northcutt 4-42, M. Jones 3-48 (1 TD), Wilford 2-21 (1 TD), Williams 1-25, G. Jones 1-12, Smolko 1-7, Patriots - Welker 9-54 (1 TD), Faulk 5-36, Stallworth 3-68, Gaffney 3-26, Maroney 2-40, Watson 2-12 (2 TDs), Moss 1-14, Brady 1-12

SACKS: Jaguars 1 (Henderson 1), Patriots 1 (Warren 1)

INTERCEPTIONS: Jaguars 0, Patriots 1 (Harrison)

### 2017 AFC WILD CARD PLAYOFF

JANUARY 7. 2018 · EVERBANK FIELD

**BUFFALO BILLS (9-8) JACKSONVILLE JAGUARS (11-6)** 10

Playing in their first postseason game since the 2007 season – and their first at home since the 1999 season – the Jaguars won a gritty AFC Wild Card playoff game on the strength of their stingy defense. In a game that featured 17 punts, field position was key. The first three possessions by each team ended with a punt before the Jaguars got the first turnover of the day on CB Aaron Colvin's interception of QB Tyrod Taylor at the Buffalo 35 early in the second quarter. Unable to capitalize, Jacksonville punted again and Buffalo then put together its longest drive of the day, covering 71 yards in 18 plays and eating up 8:06 with K **Stephen Hauschka's** 31-yard field goal giving the Bills a 3-0 lead. On that drive the Bills had a 4th-and-1 from the 3-yard line but a neutral zone infraction gave them 1st-and-goal at the one. The Jacksonville defense, with the help of an offensive pass interference penalty, backed the Bills up to the 13 to force the field goal. The Jaguars' last possession of the quarter covered 27 yards in 6 plays with K **Josh Lambo** kicking a 44-yard field goal to tie it at the half. The Jaguars' best drive of the day came in the 3rd quarter when they methodically marched 86 yards in 15 plays – 12 runs and 3 passes – and used up 8:52, with QB **Blake Bortles** throwing a 1-yard touchdown pass to the back of the end zone to TE Ben Koyack on 4th-and-goal.

TEAM Q	TR T	IME	SCORING PLAY	TEAM STATS	BUF	JAX
Buf	2	1:49	S. Hauschka 31 yd. Field Goal	First Downs	20	15
Jax.	2	0:02	Lambo 44 yd. Field Goal	Total Yards	263	230
Jax	3	0:42	Koyack 1 yd. pass from Bortles (Lambo)	Rushing Yards	130	155
				Passing Yards	133	75
				Att-Comp-Int	40-18-2	23-12-0
				Third Downs	7-18	2-12
				Fourth Downs	1-1	1-1
				Punts-Avg.	8-43.4	9-44.3
				Fumbles-Lost	1-0	3-0
				Penalties-Yards	5-52	5-34
				Possession	32:37	27:23

Attendance: 69,442 · Temperature: 53 degrees

RUSHING: Jaguars - B. Bortles 10-88, L. Fournette 21-57, M. Lee 1-5, C. Grant 1-3, C. Ivory 1-2 Bills - L. McCoy 19-75, T. Taylor 7-27, M. Tolbert 4-15, D. Thompson 1-9, N. Peterman 1-4

PASSING: Jaguars - Bortles 12-23-87 (TD) Bills - Taylor 17-37-134 (INT); Peterman 1-3-14 (INT)

RECEIVING: Jaguars - D. Westbrook 5-48, L. Fournette 3-21, M. Lewis 3-17, B. Koyack 1-1 Bills - L. McCoy 6-44, C. Clay 3-15, D. Thompson 2-23, N. O'Leary 2-22, Z. Jones 2-20, M. Tolbert 1-10, K. Benjamin 1-9, L.

SACKS: Jaguars - 2.0 (M. Jackson, M. Jack) Bills - 2.0 (L. Alexander, L. Johnson)

INTERCEPTIONS: Jaguars 2 (A. Colvin, J. Ramsey), Bills 0





### 2017 AFC DIVISIONAL PLAYOFF

JAGUARS 45, STEELERS 42 JANUARY 14, 2018 · HEINZ FIELD

JACKSONVILLE JAGUARS (12-6) 14 PITTSBURGH STEELERS (13-4) 14

The Jaguars advanced to the AFC Championship game with a thrilling 45-42 win in Pittsburgh after storming out to an early 21-0 lead. In a game which saw Jacksonville lead by 14 points five times, the Steelers kept coming back as QB **Ben Roethlisberger** threw for 469 yards and five touchdowns, including 311 yards and 3 TDs in the second half. The Jaguars converted a 4th-and-1 to cap their first drive with a touchdown, a 1-yard run by RB Leonard Fournette, before extending the lead to 14-0 on Fournette's 17-yard run. The Steelers went for it on 4th-and-1 on their ensuing drive and were stopped at the Jacksonville 25. The Jaguars then marched 75 yards in 11 plays with RB T.J. Yeldon giving them a 21-0 lead on a 4-yard run. LB Telvin Smith scored the Jaguars' next points, running 50 yards with a fumble forced when DE Yannick Ngakoue sacked Roethlisberger. Roethlisberger's touchdown passes of 23 yards to WR Antonio Brown and 36 yards to WR Martavis Bryant made it 28-14 at the half. The Steelers got within 7 on their initial drive of the third quarter, marching 77 yards in 10 plays with RB Le'Veon Bell catching a 19yard scoring pass. In the fourth quarter Fournette's 3-yard touchdown run made it a 14-point game again at 35-21, but Pittsburgh responded with touchdowns on its final three possessions. They trailed by 7 at 42-35 with 2:18 remaining, but the Jaguars then recovered the onside kick to set up K Josh Lambo's 45-yard field goal which made it 45-35 with 1:45 left. Pittsburgh then drove 75 yards in 10 plays and scored on the game's final play.

TEAM QTR TIME		TIME	SCORING PLAY	TEAM STATS	JAX	PIT	
Jax	1	10:40	Fournette 1 yd. run (Lambo kick)	First Downs	22	28	
Jax	1	5:26	Fournette 18 yd. run (Lambo)	Total Yards	378	545	
Jax	2	11:31	Yeldon 4 yd. run (Lambo)	Rushing Yards	164	83	
Pit	2	8:20	Brown 23 yd. pass from Roethlisberger (Boswell)	Passing Yards	214	462	
Jax	2	2:20	Smith 50 yd. fumble return (Lambo)	Att-Comp-Int	26-14-0	58-37-1	
Pit	2	0:25	Bryant 36 yd. pass from Roethlisberger (Boswell)	Third Downs	8-14	7-16	
Pit	3	9:09	Bell 19 yd. pass from Roethlisberger (Boswell)	Fourth Downs	1-1	4-6	
Jax	4	10:34	Fournette 3 yd. run (Lambo kick)	Punts-Avg.	4-32.8	2-39.5	
Pit	4	9:05	Brown 43 yd. pass from Roethlisberger (Boswell)	Fumbles-Lost	1-0	1-1	
Jax	4	4:19	Bohanon 14 yd. pass from Bortles (Lambo)	Penalties-Yards	3-40	3-45	
Pit	4	2:18	Bell 8 yd. run (Boswell kick)	Possession	28:50	31:10	
Jax	4	1:45	Lambo 45 yd. Field Goal				
Pit	/	∩.∩1	Smith-Schuster (, vrl. pass from Roethlishemer (Roswell)				

Attendance: 64,524 · Temperature: 18 degrees

RUSHING: Jaguars - L. Fournette 25-109, B. Bortles 5-35, T. Yeldon 5-20 Steelers - L. Bell 16-67, B. Roethlisberger 2-16

PASSING: Jaguars - Bortles 14-26-214 (TD) Steelers - Roethlisberger 37-58-469 (5 TDs, INT)

RECEIVING: Jaguars - T. Yeldon 3-57, M. Lee 3-28, L. Fournette 2-10, K. Cole 1-45, B. Koyack 1-21, J.

O'Shaughnessy 1-19, T. Bohanon 1-14, A. Hurns 1-12, D. Westbrook 1-8 Steelers - V. McDonald 10-112, L. Bell

9-88, A. Brown 7-132, E. Rogers 5-42, J. Smith-Schuster 3-5, M. Bryant 2-78, J. James 1-12

SACKS: Jaguars - 2.0 (M. Dareus 1.0, Y. Ngakoue 1.0) Steelers - 0

INTERCEPTIONS: Jaguars - 1 (M. Jack) Steelers - 0

JAGUARS ALL-TIME PLAYOFF LEADERS				
<u>Category</u>	Player	Number	<u>Games</u>	
Pass Attempts	Mark Brunell	244	8	
Passing Yards	Mark Burnell	1,525	8	
Passing TDs	Mark Brunell	10	8	
Rushing Attempts	Fred Taylor	127	7	
Rushing Yards	Fred Taylor	612	7	
Rushing TDs	Leonard Fournette	4	3	
Receptions	Keenan McCardell	41	8	
Receiving Yards	Jimmy Smith	647	9	
Receiving TDs	Jimmy Smith	7	9	
Tackles	Kevin Hardy	72	8	
Solo Tackles	Kevin Hardy	58	8	
Sacks	Tony Brackens	4	7	
Interceptions	Aaron Beasley	3	8	
Passes Defensed	Aaron Beasley	7	8	
Forced Fumbles	Tony Brackens	3	7	
	Kevin Hardy	3	8	
Points	Mike Hollis	70	8	

#### POSTSEASON NOTE TO KNOW

Despite appearing in just three postseason contests, RB Leonard Fournette holds the team record for career rushing TDs in the playoffs (four) and scrimmage TDs in a single postseason game (three).

### 2017 AFC CHAMPIONSHIP

PATRIOTS 24, JAGUARS 20 JANUARY 21, 2018 • GILLETTE STADIUM

JACKSONVILLE JAGUARS (12-7) NEW ENGLAND PATRIOTS (15-3) 3 0 14

The Jaguars led for most of the game including a 10-point lead in the fourth quarter, but two touchdown passes from QB Tom Brady to WR Danny Amendola in the final nine minutes gave the Patriots their third Super Bowl berth in four years. New England scored on its opening series with K **Stephen Gostkowski's** 31-yard field goal capping a 10-play drive. After punting on their initial series, the Jaguars put together back-to-back long touchdown drives, marching 76 yards in 7 plays and 77 in 10 to go up 14-3 on a QB Blake Bortles to TE Marcedes Lewis 4-yard pass and a RB Leonard Fournette 4-yard run. Near the end of the half the Patriots drove 85 yards in 6 plays to make it 14-10 on RB James White's 1-yard touchdown run. The Jaguars got the ball to start the second half and they extended their lead to 17-10 with K Josh Lambo's 54-yard field goal capping a 9-play drive. They added to the lead at 20-10 with another Lambo field goal - this time from 43 yards - at the start of the fourth quarter. Brady converted a 3rd-and-18 pass to Amendola and the duo then combined for a 14-yard completion to set up Amendola's 9-yard touchdown catch at the back of the end zone. Brady and Amendola teamed up again on a 4-yard touchdown pass with 2:48 left. The Jaguars' final drive ended with a failed 4th-and-15 at the New England 43, and New England then got one first down and ran out the clock.

TEAM	QTR	TIME	SCORING PLAY	TEAM STATS	JAX	NE	
N.E.	1	9:21	Gostkowski 31 yd. Field Goal	First Downs	22	22	
Jax	2	14:15	Lewis 4 yd. pass from Bortles (Lambo kick)	Total Yards	374	344	
Jax	2	7:06	Fournette 4 yd. run (Lambo)	Rushing Yards	101	46	
N.E.	2	0:55	White 1 yd. run (Gostkowski)	Passing Yards	273	298	
Jax	3	10:23	Lambo 54 yd. Field Goal	Att-Comp-Int	36-23-0	39-27-0	
Jax	4	14:52	Lambo 43 yd. Field Goal	Third Downs	6-15	3-12	
N.E.	4	8:44	Amendola 9 yd. pass from Brady (Gostkowski)	Fourth Downs	0-1	1-1	
N.E.	4	2:48	Amendola 4 yd. pass from Brady (Gostkowski)	Punts-Avg.	6-42.5	6-41.7	
				Fumbles-Lost	1-0	1-1	
				Penalties-Yards	6-98	1-10	
				Possession	35:08	24.52	

Attendance: 65,878 · Temperature: 48 degrees

RUSHING: Jaguars - L. Fournette 24-76, T. Yeldon 5-25, C. Grant 1-2, B. Bortles 2--2 Patriots - D. Lewis 9-34, R. Burkhead 1-5, J. White 304, D. Amendola 1-3, T. Brady 5-0

PASSING: Jaguars - Bortles 23-36-293 (TD) Patriots - Brady 26-38-290 (2 TDs), Amendola 1-1-20 RECEIVING: Jaguars - A. Hurns 6-80, M. Lee 4-41, C. Grant 3-59, K. Cole 2-37, L. Fournette 2-13, T. Yeldon 2-6.

D. Westbrook 1-29, T. Bohanon 1-20, M. Lewis 1-4, J. O'Shaughnessy 1-4 Patriots - D. Amendola 7-84, D. Lewis 7-32. B. Cooks 6-100. J. White 3-22. C. Hogan 2-20. P. Dorsett 1-31. R. Gronkowski 1-21

SACKS: Jaguars - 3.0 (D. Fowler 2.0, M. Dareus 1.0) Patriots - 3.0 (K. Van Noy 1.0, T. Flowers 1.0, P. Chung 1.0)

INTERCEPTIONS: Jaguars 0, Patriots 0

### OVERALL PLAYOFF APPEARANCES



Seasons the Jaguars made the NFL Playoffs: 7 (1996, 1997, 1998, 1999, 2005, 2007 and 2017)

Total games in the NFL Playoffs: 14 (7-7)

Appearances in the AFC WILD CARD ROUND: 6 (4-2)



DAIL	OPPONENT	RESULI	SCORE
12/28/1996	at Buffalo	WIN	30-27
12/27/1997	at Denver	LOSS	17-42
1/03/1999	vs. NEW ENGLA	NDWIN	25-10
1/07/2006	at New England	LOSS	3-28
1/05/2008	at Pittsburgh	WIN	31-29
1/07/2018	vs. Buffalo	WIN	10-3

### Appearances in the AFC DIVISIONAL ROUND: 5 (3-2)



DATE	OPPONENT	RESULT	SCORE
1/04/1997	at Denver	WIN	30-27
1/10/1999	at N.Y. Jets	LOSS	24-34
1/15/2000	vs. MIAMI	WIN	62-7
1/12/2008	at New England	LOSS	20-31
1/14/2018	at Pittsburgh	WIN	45-42

Appearances in the AFC CHAMPIONSHIP GAME: 3 (0-3)



DATE	OPPONENT	RESULT	SCORE
1/12/1997	at New England	LOSS	6-20
1/23/2000	vs. TENNESSEE	LOSS	14-33
1/21/2018	at New England	LOSS	20-24



## ATTENDANCE & WEATHER RECORDS



### **ANNUAL ATTENDANCE NUMBERS**

Year	Home Total (Average)	Road Total (Average)	Total (Average)
2019*	504,686 (63,086)	509,989 (63,749)	1,014,675 (63,417)
2018*	554,814 (69,352)	467,619 (58,452)	1,022,433 (63,902)
2017*	514,427 (64,303)	535,141 (66,893)	1,049,568 (65,598)
2016*	517,172 (64,467)	514,067 (64,258)	1,031,239 (64,492)
2015*	514,268 (64,284)	542,243 (67,781)	1,056,511 (66,032)
2014*	524,335 (65,541)	542,292 (67,786)	1,066,627 (66,664)
2013*	503,140 (62,892)	525,079 (65,634)	1,028,219 (64,263)
2012	519,872 (64,984)	490,698 (61,337)	1,010,570 (63,160)
2011	498,655 (62,331)	551,000 (68,875)	1,049,655 (65,603)
2010	504,262 (63,033)	557,341 (69,688)	1,061,603 (66,351)
2009	397,214 (49,652)	553,947 (69,243)	951,161 (59,448)
2008	522,778 (65,347)	531,535 (66,442)	1,054,313 (65,895)
2007	522,261 (65,283)	544,420 (68,053)	1,066,681 (66,668)
2006	534,866 (66,858)	569,186 (71,148)	1,104,052 (69,003)
2005	525,519 (65,690)	512,337 (64,042)	1,037,856 (64,866)
2004	555,464 (69,433)	496,092 (62,012)	1,051,556 (65,722)
2003	449,700 (56,213)	552,556 (69,070)	1,002,256 (62,641)
2002	450,216 (56,277)	525,010 (65,626)	975,226 (60,952)
2001	483,542 (60,443)	504,237 (63,030)	987,779 (61,736)
2000	482,510 (60,314)	509,447 (53,681)	991,957 (61,997)
1999	540,805 (67,601)	524,545 (65,568)	1,065,350 (66,584)
1998	561,472 (70,184)	490,956 (61,370)	1,052,428 (65,777)
1997	557.547 (69.693)	420.543 (52.568)	978.090 (61.130)
1996	533.533 (66.692)	382.383 (47.798)	915,916 (57,245)
1995	554.814 (69.352)	467.619 (58.452)	1.022.433 (63.902)
	55.,5(67,662)	.5.,5 (00,402)	.,522, .50 (00,702)

<sup>\*</sup> Includes home game at Wembley Stadium in London, U.K.

#### **EXTREME CONDITIONS**

#### **WARMEST GAMES**

Rk.	Date		Opponent	Result	Temp.
1.	Sept. 16, 2018		New England Patriots	W, 31-20	97
2.	Sept. 8, 2019		Kansas City Chiefs	L, 40-26	91
3.	Sept. 11, 2016		Green Bay Packers	L, 27-23	90
	Sept. 12, 2010		Denver Broncos	W, 24-17	90
5.	Sept. 26, 2010		Philadelphia Eagles	L, 28-3	89
	Sept. 23, 2018		Tennessee Titans	L, 9-6	89
7.	Oct. 7, 2012		Chicago Bears	L, 41-3	88
	Sept. 16, 2007		Atlanta Falcons	W, 13-7	88
	Sept. 20, 1998	at	Tennessee Titans	W, 27-22	88
	Sept. 6, 1998	at	Chicago Bears	W, 24-23	88
11.	Sept. 29, 2019	at	Denver Broncos	W, 26-24	87
	Sept. 11, 2011		Tennessee Titans	W, 16-14	87
	Oct. 6, 2002		Philadelphia Eagles	W, 28-25	87
	Sept. 29, 2002		New York Jets	W, 28-3	87
	Sept. 8, 1996		Houston Texans	L, 34-27	87
			COLDEST GAMES		

#### COLDEST GAMES

Date		Opponent	Result	Temp.
Dec. 17, 2000	at	Cincinnati Bengals	L, 17-14	9
Dec. 19, 2004	at	Green Bay Packers	W, 28-25	12
Jan. 3, 2010	at	Cleveland Browns	L, 23-17	16
Jan. 14, 2018*	at	Pittsburgh Steelers	W, 45-42	18
Dec. 7, 2008	at	Chicago Bears	L, 23-10	19
Dec. 31, 2017	at	Tennessee Titans	L, 15-10	23
Dec. 23, 2000	at	New York Giants	L, 28-25	23
Jan. 7, 2006	at	New England Patriots	L, 28-3	24
Dec. 14, 2003	at	New England Patriots	L, 27-13	25
Jan. 10, 1999*	at	New York Jets	L, 34-24	26
	Dec. 17, 2000 Dec. 19, 2004 Jan. 3, 2010 Jan. 14, 2018* Dec. 31, 2017 Dec. 23, 2000 Jan. 7, 2006 Dec. 14, 2003	Dec. 17, 2000 at Dec. 19, 2004 at Jan. 3, 2010 at Jan. 14, 2018* at Dec. 31, 2017 at Dec. 23, 2000 at Jan. 7, 2006 at Dec. 14, 2003 at Dec. 14, 2003 at	Dec. 17, 2000 at Cincinnati Bengals Dec. 19, 2004 at Green Bay Packers Jan. 3, 2010 at Cleveland Browns Jan. 14, 2018* at Pittsburgh Steelers Dec. 7, 2008 at Chicago Bears Dec. 23, 2000 at New York Giants Jan. 7, 2006 at New England Patriots Dec. 14, 2003 at New England Patriots	Dec. 17, 2000         at Cincinnati Bengals         L, 17-14           Dec. 19, 2004         at Green Bay Packers         W, 28-25           Jan. 3, 2010         at Cleveland Browns         L, 23-17           Jan. 14, 2018*         at Pittsburgh Steelers         W, 45-42           Dec. 7, 2008         at Chicago Bears         L, 23-10           Dec. 31, 2017         at Tennessee Titans         L, 15-10           Dec. 23, 2000         at New York Giants         L, 28-25           Jan. 7, 2006         at New England Patriots         L, 28-3           Dec. 14, 2003         at New England Patriots         L, 27-13

<sup>\*</sup> Postseason game (All degrees in Fahrenheit)

### SINGLE-GAME ATTENDANCE RECORDS

The Jaguars have played at TIAA Bank Field, previously known as EverBank Field (2010-17), Jacksonville Municipal Stadium (1995-96, 2007-09) and Alltel Stadium (1997-2006), since the franchise's inaugural season in 1995. The stadium originally opened with a seating capacity of 73,000, which later expanded to 76,867. Since 2014, the Jaguars removed more than 12,000 seats as part of renovations to install a pool deck, end zone cabanas and upgraded club suites. The largest crowd ever at TIAA Bank Field was 85,413 for an NCAA football game between Florida State and Alabama on Sept. 29, 2007. The current capacity for Jaguars games is 67,164.

#### **HOME ATTENDANCE RECORDS (TIAA Bank Field)**

Rk.	Date	Opponent	Result	Attendance
1.	Dec. 5, 2004	Pittsburgh Steelers	L, 17-16	76,877
2.	Jan. 23, 2000*	Tennessee Titans	L, 33-14	75,206
3.	Jan. 15, 2000*	Miami Dolphins	W, 62-7	75,173
4.	Dec. 28, 1998	Pittsburgh Steelers	W, 21-3	74,143
5.	Oct. 12, 1998	Miami Dolphins	W, 28-21	74,051
6.	Dec. 7, 1997	New England Patriots	L, 26-20	73,446
7.	Oct. 3, 2004	Indianapolis Colts	L, 24-17	73,114
8.	Sept. 22, 1997	Pittsburgh Steelers	W, 30-21	73,016
9.	Sept. 1, 1995	Houston Oilers	L, 10-3	72,363
10.	Nov. 15, 1998	Tampa Bay Buccaneers	W, 29-24	72,974

#### **ROAD ATTENDANCE RECORDS**

Rk.	<u>Date</u>	Opponent	Result	Attendance
1.	Oct. 14, 2018	Dallas Cowboys	L, 40-7	90,767
2.	Oct. 1, 2006	Washington	L, 36-30 (OT)	89,450
3.	Oct. 31, 2010	Dallas Čowboys	W, 35-17	81,395
4.	Sept. 14, 2014	Washington	L, 41-10	80,037
5.	Sept. 19, 2011	New York Jets	L, 32-3	78,834
6.	Jan. 10, 1999*	New York Jets	L, 34-24	78,817
7.	Nov. 28, 2010	New York Giants	L, 24-20	78,533
8.	Nov. 3, 2002	New York Giants	L, 24-17	78,337
9.	Oct. 11, 1999	New York Jets	W, 16-6	78,216
10.	Nov. 8, 2015	New York Jets	L, 28-23	78,160

<sup>\*</sup> Postseason game

#### INTERNATIONAL SERIES CROWDS

In 2007, the NFL International Series commenced with teams playing regular season games at Wembley Stadium in London, U.K. Jacksonville, which has participated in the International Series annually since 2013, has posted three of the top four NFL crowds at Wembley Stadium, including the venue's largest attendance for such an event on Oct. 28, 2018 vs. Philadelphia (85,870).

#### **NFL INTERNATIONAL SERIES ATTENDANCE RECORDS**

Rk.	<u>Date</u>	Matchup/Result	Attendance
1.	Oct. 28, 2018	Philadelphia 24, Jacksonville 18	85,870
2.	Oct. 14, 2018	Seattle 27, Oakland 3	84,922
3.	Nov. 3, 2019	Houston 26, Jacksonville 3	84,771
4.	Sept. 24, 2017	Jacksonville 44, Baltimore 7	84,592
5.	Oct. 30, 2016	Washington 27, Cincinnati 27	84,448
6.	Oct. 1, 2017	New Orleans 20, Miami 0	84,423
7.	Oct. 21, 2018	L.A. Chargers 20, Tennessee 19	84,301
8.	Oct. 25, 2009	New England 35, Tampa Bay 7	84,254
9.	Oct. 25, 2015	Jacksonville 34, Buffalo 31	84,021
10.	Oct. 28, 2012	New England 45, St. Louis 7	84,004



## **PRIME-TIME GAMES**



PRIME TIME BY	UAY	
SUNDAY NIGHT (5-6) Sept. 24, 1995 vs. Green Bay (TNT) Dec. 15, 1996 vs. Seattle (ESPN) Dec. 20, 1998 at Minnesota (ESPN) Nov. 21, 1999 vs. New Orleans (ESPN) Oct. 8, 2000 vs. Baltimore (ESPN) Nov. 19, 2000 at Pittsburgh (ESPN) Nov. 3, 2002 at New York Giants (ESPN) Nov. 30, 2003 vs. Tampa Bay (ESPN) Dec. 5, 2004 vs. Pittsburgh (ESPN) Oct. 9, 2005 vs. Cincinnati (ESPN) Oct. 5, 2008 vs. Pittsburgh (NBC)	L W L W L W L	24-14 20-13 50-10 41-23 15-10 34-24 24-17 17-10 17-16 23-20 26-21
THURSDAY NIGHT (5-7) Dec. 2, 1999 vs. Pittsburgh (ESPN) Oct. 18, 2001 vs. Buffalo (ESPN) Dec. 18, 2008 vs. Indianapolis (NFL Network) Dec. 17, 2009 vs. Indianapolis (NFL Network) Dec. 15, 2011 at Atlanta (NFL Network) Nov. 8, 2012 vs. Indianapolis (NFL Network) Dec. 5, 2013 vs. Houston (NFL Network) Dec. 18, 2014 vs. Tennessee (NFL Network) Nov. 19, 2015 vs. Tennessee (NFL Network) Oct. 27, 2016 at Tennessee (NFL Network) Dec. 6, 2018 at Tennessee (NFL Network) Dec. 19, 2019 vs. Tennessee (NFL Network)	W L L L W W W L L	20-6 13-10 31-24 35-31 41-14 27-10 27-20 21-13 19-13 36-22 30-9 20-7
MONDAY NIGHT (8-7) Sept. 22, 1997 vs. Pittsburgh (ABC) Oct. 12, 1998 vs. Miami (ABC) Dec. 28, 1998 vs. Pittsburgh (ABC) Oct. 11, 1999 at New York Jets (ABC) Dec. 13, 1999 vs. Denver (ABC) Sept. 25, 2000 at Indianapolis (ABC) Oct. 16, 2000 at Tennessee (ABC) Dec. 3, 2001 vs. Green Bay (ABC) Sept. 18, 2006 vs. Pittsburgh (ESPN) Nov. 20, 2006 vs. New York Giants (ESPN) Oct. 22, 2007 vs. Indianapolis (ESPN) Dec. 1, 2008 at Houston (ESPN) Oct. 18, 2010 vs. Tennessee (ESPN) Oct. 24, 2011 vs. Baltimore (ESPN) Dec. 5, 2011 vs. San Diego (ESPN)	W W W W L L W W L L	30-21 28-21 21-3 16-6 27-24 43-14 27-13 28-21 9-0 26-10 29-7 30-17 30-3 12-7 38-14



QB **Gardner Minshew II** threw for two TDs in Jacksonville's most recent primetime game, a 20-7 win against Tennessee.

### **JAGUARS BY PRIME TIME**

Jacksonville has played in 38 nationally-televised prime-time games in the franchise's 25-season history, posting a 18-20 (.474) record in prime-time contests.

In prime-time matchups, the Jaguars have gone 16-12 (.571) at home and 2-8 (.200) on the road. Jacksonville has played nine of its last 12 and 17 of its last 21 prime-time contests at TIAA Bank Field.

The Jaguars own an **8-7** (.533) record on Monday Night Football, a **5-6** (.455) record on Sunday Night Football and a **5-7** (.417) record on Thursday Night Football.

Data		Onnonent	Motwork	Dogult
<u>Date</u>		Opponent Topponent	<u>Network</u> NFL Network	<u><b>Result</b></u> W, 20-7
Sept. 19, 2019	-	Tennessee*		
Dec. 6, 2018	at	Tennessee*	NFL Network	L, 30-9
Oct. 27, 2016	at	Tennessee*	NFL Network	L, 36-22
Nov. 19, 2015		Tennessee*	NFL Network	W, 19-13
Dec. 18, 2014		Tennessee*	NFL Network	W, 21-13
Dec. 5, 2013		Houston*	NFL Network	W, 27-20
Nov. 8, 2012		Indianapolis*	NFL Network	L, 27-10
Dec. 15, 2011	at	Atlanta*	NFL Network	L, 41-14
Dec. 5, 2011		San Diego	ESPN	L, 38-14
Oct. 24, 2011		Baltimore	ESPN	W, 12-7
Oct. 18, 2010		Tennessee	ESPN	L, 30-3
Dec. 17, 2009		Indianapolis*	NFL Network	L, 35-31
Dec. 18, 2008		Indianapolis*	NFL Network	L, 31-24
Dec. 1, 2008	at	Houston	ESPN	L, 30-17
Oct. 5, 2008		Pittsburgh #	NBC	L, 26-21
Oct. 22, 2007		Indianapolis	ESPN	L, 29-4
Nov. 20, 2006		N.Y. Giants	ESPN	W, 26-10
Sept. 18, 2006		Pittsburgh	ESPN	W, 9-0
Oct. 9, 2005		Cincinnati #	ESPN	W, 23-20
Dec. 5, 2004		Pittsburgh #	ESPN	L, 17-16
Nov. 30, 2003		Tampa Bay #	ESPN	W, 17-10
Nov. 3, 2002	at	N.Y. Giants #	ESPN	L, 24-17
Dec. 3, 2001		Green Bay	ABC	L, 28-21
Oct. 18, 2001		Buffalo*	ESPN	L, 13-10
Nov. 19, 2000	at	Pittsburgh #	ESPN	W, 34-24
Oct. 16, 2000	at	Tennessee	ABC	L, 27-13
Oct. 8, 2000		Baltimore #	ESPN	L, 15-10
Sept. 25, 2000	at	Indianapolis	ABC	L, 43-14
Dec. 13, 1999		Denver	ABC	W, 27-24
Dec. 2, 1999		Pittsburgh*	ESPN	W, 20-6
Nov. 21, 1999		New Orleans #	ESPN	W, 41-23
Oct. 11, 1999	at	N.Y. Jets	ABC	W, 16-6
Dec. 28, 1998		Pittsburgh	ABC	W, 21-3
Dec. 20, 1998	at	Minnesota #	ESPN	L, 50-10
Oct. 12, 1998		Miami	ABC	W, 28-21
Sept. 22, 1997		Pittsburgh	ABC	W, 30-21
Dec. 15, 1996		Seattle#	ESPN	W, 20-13
Sept. 24, 1995		Green Bay #	TNT	L, 24-14
		-		

**BOLD:** Monday night game \* Thursday night game # Sunday night game

YEAR	SEASON RECORD	PRIME TIME	NETWORK
1995	4-12	1	TNT
1996	9-7	1	ESPN
1997	11-5	1	ABC
1998	11-5	3	ESPN, ABC (2)
1999	14-2	4	ESPN (2), ABC (2)
2000	7-9	4	ABC (2), ESPN (2)
2001	6-10	2	ESPN, ABC
2002	6-10	1	ESPN
2003	5-11	1	ESPN
2004	9-7	1	ESPN
2005	12-4	1	ESPN
2006	8-8	2	ESPN (2)
2007	11-5	2 1	ESPN
2008	5-11	3	NBC, ESPN, NFL Network
2009	7-9	1	NFL Network
2010	8-8	1	ESPN
2011	5-11	3	ESPN (2), NFL Network
2012	2-14	1	NFL Network
2013	4-12	1	NFL Network
2014	3-13	1	NFL Network
2015	5-11	1	NFL Network
2016	3-13	1	NFL Network
2017	10-6	0	
2018	5-11	1	NFL Network
2019	6-10	1	NFL Network







PROUD PARTNER



BREWED USING THE

ENJOY RESPONSIBLY © 2020 Anheuser-Busch, Bud Light® Beer, St. Louis, MO

## OVERTIME GAMES



LOCATION	W	L	T	WON TOSS	LOST TOSS
HOME	4	1	0	5	0
ROAD	4	8	0	5	7
TOTALS	8	9	0	10	7

#### Sept. 22, 1996 — at New England 28, Jacksonville 25

After spotting New England a 22-0 lead, the Jaguars rallied in the second half, scoring three touchdowns on 51-, 41- and 61-yard completions from QB **Mark Brunell** and a K **Mike Hollis** field goal, to tie the score at 25-25. The Patriots had the only possession in overtime and won on a 40-yard field goal by K Adam Vinatieri.

Nov. 24, 1996 — Jacksonville 28, at Baltimore 25
The Ravens led 25-10 going into the fourth quarter. After a touchdown pass from QB Mark Brunell to TE Pete Mitchell, the defense recovered a fumble at the Ravens' 19-yard line. Brunell found WR Willie Jackson six plays later, and Brunell ran in for the two-point conversion to tie the game at 25-25 with 1:24 remaining. The Jaguars won the toss, but were forced to punt. The Ravens fumbled, and Jacksonville drove down the field, with K **Mike Hollis** winning the game with a 34-yard field goal.

#### Oct. 26, 1997 — at Pittsburgh 23, Jacksonville 17

The Jaguars took a 10-0 lead into the second half, but Pittsburgh came back to take a 14-10 fourth-quarter lead. After a QB Mark Brunell TD pass to TE Pete Mitchell, the Jaguars took a 17-14 lead. The Steelers scored on a 19-yard field goal at the end of the fourth quarter to tie the game 17-17. The Steelers won the toss and scored on a 17-yard shovel pass from QB Kordell Stewart to RB Jerome Bettis.

#### Oct. 29, 2000 - Jacksonville 23, at Dallas 17

The Jaguars ended a five-game losing streak with a 23-17 overtime road victory over the Cowboys, with WR Alvis Whitted scoring on a 37-yard pass from QB Mark Brunell on the first series of overtime for his second touchdown of the game. Brunell threw for three TDs and tied a team record for passing accuracy, as he completed 20 of 24 passes. TE Kyle Brady caught 10 of those passes for 134 yards, as he eclipsed the 100-yard mark for the second straight week.

#### Nov. 14, 2004 - at Jacksonville 23, Detroit 17

The Jaguars continued their dramatic play with a 23-17 overtime win over the Detroit Lions at ALLTEL Stadium. QB **David Garrard** started his first game since 2002 in place of injured QB Byron Leftwich and led the team with 198 yards passing and two touchdowns. WR Jimmy Smith caught the game-winning 36-yard touchdown pass from Garrard in overtime. The Lions erased a 17-3 fourth-quarter lead with two WR **Eddie Drummond** touchdown returns.

#### Sept. 25, 2005 — Jacksonville 26, at New York Jets 20

The Jaguars defeated the New York Jets 26-20 on a game-winning 36-yard touch-down pass from QB **Byron Leftwich** to WR **Jimmy Smith** at the Meadowlands. Both teams began the overtime with interceptions and after forcing the Jets to punt on their third drive, Leftwich threw 36 yards for the game-winner.

Oct. 16, 2005 — Jacksonville 23, at Pittsburgh 17
The Jaguars defeated the Steelers 23-17 in Pittsburgh on a dramatic 41-yard interception return for a touchdown by CB Rashean Mathis in overtime. The Steelers won the toss and WR **Quincy Morgan** returned the kickoff 74 yards. On third down QB **Tommy Maddox** fumbled the snap and DE **Reggie Hayward** recovered the ball. The Jaguars stalled on offense and P Chris Hanson recorded his team record-tying ninth punt of the game. Two plays later Mathis ended the game with his intercep-

#### Oct. 1, 2006 - at Washington 36, Jacksonville 30

Jacksonville erased a 10-point deficit in the fourth quarter to force overtime, but Washington scored on the opening possession of the extra period on a 68-yard touchdown reception by WR **Santana Moss** from QB **Mark Brunell** to claim a 36-30 win at FedExField.

#### Sept. 28, 2008 — at Jacksonville 30, Houston 27

The Jaguars and Texans both scored 10 points in the fourth quarter to force overtime, but the Jaguars won the toss and QB David Garrard drove the Jaguars 51 yards in six plays and K **Josh Scobee** connected on a 37-yard field goal for the

#### Oct. 18, 2009 - at Jacksonville 23, St. Louis 20

The Jaguars won the toss in overtime and never gave the football up in a 23-20 victory over the Rams. Starting from the 20-yard line, QB David Garrard engineered a 13 play, 62-yard drive, which included a mixture of passes and runs to set up the 36-yard game-winning field goal by K Josh Scobee.

#### Dec. 26, 2010 - Washington 20, at Jacksonville 17

The Jaguars got the ball first, but they began at their own 11 following a miscue on the kickoff return. On third down QB **David Garrard's** pass was intercepted by CB Kevin Barnes at Jacksonville's 22, and three plays later K Graham Gano hit the game-winner from 31 yards.

#### Sept. 9, 2012 — at Minnesota 26, Jacksonville 23

After the Jaguars took a 23-20 lead with 20 seconds left, Minnesota took advantage of a short kickoff to start at its 31-yard line with 14 seconds remaining. QB Christian Ponder completed passes for 26 and 6 yards to reach the Jacksonville 37, from where K Blair Walsh booted a 55-yard field goal to tie it at 23-23 as time expired in regulation. In overtime the Vikings used eight plays to go 55 yards, setting up Walsh's fourth field goal from 38 yards. The Vikings defense then held as the Jaguars failed to convert a first down.

#### Oct. 21, 2012 - at Oakland 26, Jacksonville 23

For the second time in six games the Jaguars suffered a heart-breaking overtime loss on the road. In overtime, the Jaguars had the first possession, and on third down QB Chad Henne completed a pass to WR Cecil Shorts who fumbled and the Raiders recovered at the Jacksonville 21. From there, K Sebastian Janikowski kicked a 40-yard field goal to win the game.

#### Nov. 18, 2012 — at Houston 43, Jacksonville 37

In overtime, Houston won the coin toss and took 14 plays to set up K Shayne Graham's third field goal, from 25 yards. The Jaguars responded with an 11-play, 53-yard drive capped by K Josh Scobee's third field goal that followed a 4th-and-10 conversion and a 28-yard run by RB Jalen Parmele to the Houston six. With the score tied at 37-37 CB Derek Cox intercepted QB Matt Schaub on the next series to set the Jaguars up at the Houston 47, but this time the Jaguars' 4th-and-10 conversion failed. Two plays later Schaub hit WR Andre Johnson with a short pass that he took 48 yards for the game-winner 12:59 into the overtime period.

#### Oct. 4, 2015 — at Indianapolis 16, Jacksonville 13

The Jaguars took a 13-10 lead into the second half, but Indianapolis scored a 32-yard field goal during the third quarter to tie the game 13-13. After a punt by both teams in overtime, the Jaguars drove to the Colts' 30-yard line, but K **Jason** Myers missed a 48-yard FG try on fourth-and-eight with 8:18 remaining in the first overtime period. Six plays later, K **Adam Vinatieri** kicked the game-winning 27-yard FG to seal the 16-13 victory.

Oct. 1, 2017 — at New York Jets 23, Jacksonville 20
The Jaguars lost in overtime on the road against the New York Jets. In overtime, both tems punted on their first two possessions. The Jaguars' third series began at their own 3 after a 70-yard punt and a penalty, and when they were forced to punt the ball back to New York, the Jets got possession at the Jaguars 25-yard line fol-lowing another penalty. From there it took just four plays for K **Chandler Catanzaro** to kick a 41-yard game-winner with 32 seconds left in overtime.

#### Nov. 12, 2017 — at Jacksonville 20, Los Angeles Chargers 17

The Jaguars defeated the Los Angeles Chargers 20-17 on a game-winning 30-yard field goal by K **Josh Lambo** at TIAA Bank Field. The Jagurs got first possession but were forced to punt. Taking over at their own 10, the Chargers ran two plays before QB Philip Rivers was intercepted by CB A.J. Bouye, who returned the pick 51 yards to the Los Angeles 2. A taunting penalty backed them up to the 17, from where Lambo kicked the game-winner.



The Jaguars celebrate K Josh Lambo's game-winner versus the Chargers in their most recent overtime contest (Nov. 12, 2017).





					YEARLY 1	EAM OFFEN	SE					
YEAR	Yd/G	Yd/Ply	RnYd/G	Yd/Rsh	PsYd/G	NYd/At	3rdCv%	4thCv%	RZEFF	G2GEFF	ТОР	PS/G
2019	341.8	5.36	106.8	4.39	251.4	5.96	34.5	48.0	40.4	45.5	30:29	18.8
2018	302.0	4.81	107.7	4.14	214.4	5.28	40.4	47.1	44.1	58.8	30:14	15.3
2017	365.9*	5.43	141.4	4.29	232.3	6.52	37.4	76.9*	64.0*	85.7*	31:47	26.1*
2016	334.9	5.1	101.9	4.16	233.0	5.65	35.3	43.8	60.0	79.0	29:09	19.9
2015	348.8	5.51	92.1	4.16	256.8	6.24	35.1	43.3	53.7	72.4	27:52	23.5
2014	289.6	4.69	102.1	4.54	187.6	4.78	31.9	36.8	40.6	66.7	27:11	15.6
2013	293.8	4.61	78.8	3.33	215.1	5.36	31.1	43.3	43.9	50.0	27:22	15.4
2012	299.3	4.82	85.6	3.82	213.7	5.38	29.6	30.8	44.4	66.7	28:01	15.9
2011	259.3	4.14	123.1	4.03	136.2	4.25	33.6	35.3	48.6	50.0	30:01	22.1
2010	341.3	5.36	149.7	4.68	191.6	6.05	39.9	64.0	63.0	77.8	31:48	22.1
2009	336.6	5.33	126.8	4.54	209.8	5.96	45.1*	57.1	51.1	66.7	30:21	18.1
2008	319.1	5.08	110.9	4.16	208.3	5.75	40.8	58.9	55.6	69.2	31:29	18.9
2007	357.4	5.60*	149.4	4.58	208.0	6.66	45.7	57.6	56.9	65.6	32:07	23.9
2006	338.9	5.48	158.8*	4.95*	180.1	6.05	39.2	50.0	57.7	72.0	32:14*	22.3
2005	321.8	5.04	122.4	3.90	199.4	6.15	41.3	40.0	59.2	72.2	31:52	22.6
2004	313.1	5.05	115.6	4.15	197.4	5.80	36.9	55.6	42.2	58.8	30:38	16.3
2003	334.9	5.23	129.6	4.31	205.3	6.05	37.0	50.0	44.4	66.7	30:09	17.3
2002	303.2	5.06	130.6	4.59	172.6	5.48	34.3	69.2	54.9	73.1	28:38	20.5
2001	302.5	4.99	100.0	4.30	202.5	5.43	35.4	24.0	50.0	72.7	28:01	18.4
2000	355.6	5.27	127.0	4.22	228.6	6.11	42.6	35.7	47.4	65.5	31:32	22.9
1999	349.1	5.15	130.7	4.07	218.4	6.12	40.0	50.0	46.0	63.9	31:57	24.8
1998	325.9	5.27	131.4	4.32	194.5	6.20	42.7	50.0			28:59	24.5
1997	339.0	5.43	107.5	3.79	231.5	6.81*	39.2	41.7			29:40	24.6
1996	360.0	5.55	103.1	3.83	256.9*	6.77	41.8	62.5			31:18	20.3
1995	280.9	4.67	106.6	4.16	174.4	5.05	36.1	40.0			28:37	17.2

**BOLD:** Led the NFL \*: Franchise Record

					YEARLY 1	TEAM DEFEN	SE					
YEAR	Yd/G	Yd/Ply	RnYd/G	Yd/Rsh	PsYd/G	NYd/At	3rdCv%	4thCv%	RZEFF	<b>G2GEFF</b>	TOP	PS/G
2019	375.4	6.01	139.3	5.12	236.1	6.70	41.6	41.6	57.1	73.3	29:31	24.8
2018	311.4	5.14	116.9	4.31	197.3	5.81	37.7	25.0	51.1	57.7	29:47	19.8
2017	286.1	4.61	116.3	4.34	170.3*	4.82*	33.6	46.2	39.3	61.5	28:13	16.8
2016	321.7	5.00	106.4	3.82	215.3	5.90	37.1	46.2	55.6	68.8	30:51	25.0
2015	375.0	5.44	106.8	3.68*	268.2	6.73	46.3	50.0	61.4	75.0	32:47	28.0
2014	370.8	5.47	127.1	4.07	243.7	6.65	42.8	40.0	48.2	63.6	32:48	25.8
2013	379.4	5.57	131.8	4.16	247.6	6.81	42.5	75.0	60.0	72.2	32:35	28.1
2012	380.5	5.54	141.0	4.14	239.5	6.90	41.4	44.4	43.0	75.7	33:12	27.8
2011	313.0	5.12	104.2	3.83	208.8	6.14	36.2	44.4	55.8	76.2	29:58	20.6
2010	371.8	6.28	121.6	4.68	250.3	7.53	41.3	44.4	54.4	83.3	28:22	26.2
2009	352.3	5.74	116.4	4.07	235.9	7.20	45.0	70.6	55.8	64.0	30:04	23.8
2008	330.9	5.74	106.8	3.99	224.1	7.26	41.0	45.5	58.5	67.6	28:44	22.9
2007	313.8	5.18	100.3	4.12	213.5	5.89	39.8	47.8	55.6	64.0	27:52*	19.0
2006	283.6	4.64	91.3	3.48	192.4	5.52	36.7	28.6	43.8	61.1	27:52	17.1
2005	290.9	4.83	106.8	3.94	184.1	5.57	32.7	28.6	52.8	73.3	28:44	16.8
2004	320.9	5.28	111.1	4.06	209.8	6.29	41.0	50.0	38.3*	45.5*	29:41	17.5
2003	291.1	4.77	87.9	3.18	203.2	6.09	42.2	50.0	52.3	78.9	29:49	20.7
2002	333.4	5.12	129.4	4.25	204.0	5.88	39.2	55.0	49.1	76.9	31:21	19.7
2001	316.9	4.80	100.7	3.43	216.2	5.89	38.3	27.8*	50.0	65.4	31:58	17.9
2000	302.8	5.19	105.3	3.86	197.5	6.35	36.5	50.0	65.0	72.7	28:28	20.4
1999	270.9*	4.56*	90.3*	3.87	180.6	5.00	33.3*	25.0	50.0	78.6	28:03	13.6*
1998	347.4	5.26	125.0	4.44	222.4	5.86	36.5	50.0			31:01	21.0
1997	327.4	5.06	108.4	3.81	219.0	6.04	45.1	52.2			30:20	19.8
1996	317.8	5.13	111.3	3.98	206.5	6.06	44.1	37.5			28:42	20.8
1995	344.7	5.35	125.2	3.97	219.5	6.68	48.2	62.5			31:23	25.3

**BOLD:** Led the NFL \*: Franchise Record





		YEARLY PASSING	LEADERS	
YEAR	COMPLETIONS	PASS ATTEMPTS	COMPLETION % (MIN. 100 ATT.)	PASSING YARDS
2019	Gardner Minshew II285	Gardner Minshew II470	Nick Foles65.8	Gardner Minshew II3,271
2018	Blake Bortles243	Blake Bortles403	Blake Bortles60.3	Blake Bortles2,718
2017	Blake Bortles315	Blake Bortles523	Blake Bortles60.2	Blake Bortles3,687
2016	Blake Bortles368	Blake Bortles625	Blake Bortles58.9	Blake Bortles3,905
2015	Blake Bortles355	Blake Bortles606	Blake Bortles58.6	Blake Bortles4,428
2014	Blake Bortles280	Blake Bortles475	Blake Bortles58.9	Blake Bortles2,908
2013	Chad Henne305	Chad Henne503	Chad Henne60.6	Chad Henne 3,241
012	Chad Henne 166	Chad Henne308	Blaine Gabbert58.3	Chad Henne2,084
2011	Blaine Gabbert210	Blaine Gabbert413	Blaine Gabbert50.8	Blaine Gabbert2,214
010	David Garrard266	David Garrard366	David Garrard64.5	David Garrard2,734
2009	David Garrard314	David Garrard516	David Garrard60.9	David Garrard3.59'
800	David Garrard335	David Garrard535	David Garrard62.6	David Garrard3,62
007	David Garrard208	David Garrard325	David Garrard64.0	David Garrard2.50
006	David Garrard145	David Garrard241	David Garrard60.2	David Garrard1.73
005	Byron Leftwich175	Byron Leftwich302	David Garrard58.3	Byron Leftwich2,12
004	Byron Leftwich267	Byron Leftwich441	Byron Leftwich60.5	Byron Leftwich2,94
003	Byron Leftwich239	Byron Leftwich	Byron Leftwich57.2	Byron Leftwich2,74
002			Mark Brunell58.9	Mark Brunell2,78
	Mark Brunell245 Mark Brunell289	Mark Brunell416 Mark Brunell473	Mark Brunell61.1	Mark Brunett
2001 2000			Mark Brunell	
999	Mark Brunell	Mark Brunell512	Mark Brunell58.7	Mark Brunell
		Mark Brunell441		Mark Brunell3,06
998	Mark Brunell208	Mark Brunell354	Mark Brunell58.8	Mark Brunell2,60
997	Mark Brunell264	Mark Brunell435	Mark Brunell60.7	Mark Brunell3,28
996	Mark Brunell353	Mark Brunell557	Mark Brunell63.4	Mark Brunell4,36
995	Mark Brunell201	Mark Brunell346	Mark Brunell58.1	Mark Brunell2,16
EAR	PASSING TDs	INTERCEPTIONS	PASSER RATING (MIN. 100 ATT.)	SACKS
019	Gardner Minshew II21	Gardner Minshew II 6	Gardner Minshew II91.2	Gardner Minshew II33
018	Blake Bortles13	Blake Bortles11	Blake Bortles79.8	Blake Bortles3
017	Blake Bortles21	Blake Bortles13	Blake Bortles84.7	Blake Bortles24
016	Blake Bortles23	Blake Bortles16	Blake Bortles78.8	Blake Bortles3
015	Blake Bortles35	Blake Bortles18	Blake Bortles88.2	Blake Bortles5
014	Blake Bortles11	Blake Bortles17	Blake Bortles69.5	Blake Bortles5
013	Chad Henne	Chad Henne14		Chad Henne3
012	Chad Henne11	Chad Henne11	Blaine Gabbert77.3	Chad Henne2
011	Blaine Gabbert12	Blaine Gabbert11		Blaine Gabbert4
010	David Garrard23	David Garrard15	David Garrard90.8	David Garrard3
009	David Garrard	David Garrard10		David Garrard4
007	David Garrard	David Garrard13	David Garrard81.7	David Garrard4
007	David Garrard	Quinn Gray5	David Garrard102.2	
006				David Garrard2
	David Garrard	David Garrard9	David Garrard80.5	David Garrard2
005	Byron Leftwich	Byron Leftwich5	Byron Leftwich89.3	Byron Leftwich2
004	Byron Leftwich	Byron Leftwich	Byron Leftwich82.2	Byron Leftwich2
003	Byron Leftwich14	Byron Leftwich 16		Byron Leftwich1
2002	Mark Brunell17	Mark Brunell7	Mark Brunell85.7	Mark Brunell3
001	Mark Brunell19	Mark Brunell	Mark Brunell84.1	Mark Brunell5
000	Mark Brunell20	Mark Brunell14		Mark Brunell5
999	Mark Brunell14	Mark Brunell9	Mark Brunell82.0	Mark Brunell2
998	Mark Brunell20		Mark Brunell89.9	Mark Brunell2
997	Mark Brunell18	Mark Brunell7	Mark Brunell91.2	Mark Brunell3
996	Mark Brunell19	Mark Brunell20	Mark Brunell84.0	Mark Brunell5
995	Mark Brunell15	Steve Beuerlein/Mark Brunell 7		Mark Brunell3
		BOLD: Led th		
		YEARLY RUSHING	LEAUERS	
EAR	RUSH ATTEMPTS	RUSHING YARDS	YARDS/RUSH ATTEMPT (MIN. 50 ATT.)	RUSHING TDs
2019	Leonard Fournette265	Leonard Fournette1,152	Gardner Minshew II5.1	Leonard Fournette
2018	Leonard Fournette133	Leonard Fournette439	Blake Bortles6.3	Leonard Fournette
017	Leonard Fournette268	Leonard Fournette1,040	Blake Bortles5.7	Leonard Fournette
2016	T.J. Yeldon130	T.J. Yeldon	Blake Bortles6.2	Blake Bortles/Chris Ivory
015	T.J. Yeldon	T.J. Yeldon740	Blake Bortles6.0	Blake Bortles/T.J. Yeldon
2014	Denard Robinson	Denard Robinson582		Denard Robinson
0012		Maurice Janes Drow 902	Maurice Jones Drow 2.4	Maurice Janes Dress

YEAR	RUSH ATTEMPTS	RUSHING YARDS	YARDS/RUSH ATTEMPT (MIN. 50 ATT.)	RUSHING TDs
2019 2018 2017 2016 2015 2014 2013 2012 2011 2009 2009 2006 2005 2004 2003 2002 2001 2000 1999	Leonard Fournette       133         Leonard Fournette       268         T.J. Yeldon       130         T.J. Yeldon       182         Denard Robinson       135         Maurice Jones-Drew       234         Rashad Jennings       101         Maurice Jones-Drew       299         Maurice Jones-Drew       312         Maurice Jones-Drew       197         Fred Taylor       223         Fred Taylor       231         Fred Taylor       240         Fred Taylor       345         Fred Taylor       287         Stacey Mack       213         Fred Taylor       292         James Stewart       249	Leonard Fournette       1,040         T.J. Yeldon       465         T.J. Yeldon       740         Denard Robinson       582         Maurice Jones-Drew       803         Maurice Jones-Drew       1,606         Maurice Jones-Drew       1,324         Maurice Jones-Drew       1,391         Maurice Jones-Drew       824         Fred Taylor       1,202         Fred Taylor       1,146         Fred Taylor       787         Fred Taylor       1,572         Fred Taylor       1,572         Fred Taylor       1,314         Stacey Mack       877         Fred Taylor       1,399         James Stewart       931	Blake Bortles       6.3         Blake Bortles       5.7         Blake Bortles       6.0         Blake Bortles       7.5         Blake Bortles       7.5         Maurice Jones-Drew       4.8         Maurice Jones-Drew       4.7         Rashad Jennings       5.5         Maurice Jones-Drew       4.5         David Garrard       4.4         Fred Taylor       5.7         Fred Taylor       4.1         Fred Taylor       4.7         Fred Taylor       4.6         Elvis Joseph       4.3         Fred Taylor       4.8         Fred Taylor       4.6	Leonard Fournette
2000	Fred Taylor       292         James Stewart       249         Fred Taylor       264         Natrone Means       244	Fred Taylor       1,399         James Stewart       931         Fred Taylor       1,223         Natrone Means       823         James Stewart       723	Fred Taylor       4.8         Fred Taylor       4.6         Fred Taylor       4.6         James Stewart       4.1         Mark Brunell       5.0	Fred Taylor





			YEARLY RECEIVING	G LEADERS	
YEAR	RECEPTIONS		RECEIVING YARDS	YARDS/RECEPTION (MIN. 30 REC)	RECEIVING TDs
2019	Leonard Fournette	76	DJ Chark Jr1,008	Keelan Cole15.0	DJ Chark Jr8
2018	Dede Westbrook	66	Dede Westbrook717 Keelan Cole748	Donte Moncrief13.9	Dede Westbrook5
2017 2016	Marqise LeeAllen Robinson		Allen Robinson	Keelan Cole	Marcedes Lewis
2015	Allen Robinson		Allen Robinson1,400	Allen Robinson	Allen Robinson14
2014	Cecil Shorts III	53	Allen Hurns677	Allen Hurns13.3	Allen Hurns6
2013	Cecil Shorts III		Cecil Shorts III	Mike Brown13.9	Marcedes Lewis 4
2012 2011	Justin Blackmon Mike Thomas		Marcedes Lewis460	Cecil Shorts III	Cecil Shorts III
2010	Mike Thomas		Mike Thomas820	Mike Sims-Walker13.1	Marcedes Lewis10
2009	Mike Sims-Walker		Mike Sims-Walker869	Marcedes Lewis16.2	Mike Sims-Walker7
2008	Matt Jones		Matt Jones	Dennis Northcutt	Reggie Williams3
2007 2006	Ernest WilfordReggie Williams		Reggie Williams	Reggie Williams16.6 Matt Jones15.7	Reggie Williams 10 Matt Jones/Reggie Williams 4
2005	Jimmy Smith		Jimmy Smith1,023	Ernest Wilford16.6	Ernest Wilford7
2004	Jimmy Smith		Jimmy Smith	Jimmy Smith15.8	Jimmy Smith6
2003	Jimmy Smith		Jimmy Smith	Jimmy Smith14.9	Jimmy Smith
2002 2001	Jimmy Smith1		Jimmy Smith	Jimmy Smith	Jimmy Smith 7 Jimmy Smith 8
2000	Keenan McCardell		Jimmy Smith1,213	Jimmy Smith	Jimmy Smith8
1999	Jimmy Smith1		Jimmy Smith	Jimmy Smith14.1	Jimmy Smith 6
1998	Jimmy Smith		Jimmy Smith	Jimmy Smith	Jimmy Smith
1997 1996	Keenan McCardell Keenan McCardell		Jimmy Smith	Jimmy Smith	Keenan McCardell 5 Jimmy Smith 7
1995	Willie Jackson		Willie Jackson	Pete Mitchell12.9	Willie Jackson5
			YEARLY DEFENSIV	E LEADERS	
YEAR	TACKLES		SACKS	SACK YARDS	FORCED FUMBLES
2019	Jarrod Wilson		Josh Allen10.5	Josh Allen74	Yannick Ngakoue4
2018 2017	Telvin Smith		Calais Campbell 16.5	Calais Campbell	Several players tied
2017	Paul Posluszny		Calais Campbell	Yannick Ngakoue45.0	Yannick Ngakoue
2015	Paul Posluszny		Jared Odrick5.5	Aaron Colvin40.0	Andre Branch/Telvin Smith2
2014	Jonathan Cyprien		Sen'Derrick Marks8.5	Chris Clemons53.0	Chris Clemons4
2013	Paul Posluszny		Jason Babin	Jason Babin55.0	Jason Babin3
2012 2011	Paul Posluszny		Tyson Alualu	C.J. Mosley26.5 Jeremy Mincey53.5	Several players tied
2010	Daryl Smith		Jeremy Mincey5.0	Jeremy Mincey35.0	Several players tied
2009	Daryl Smith1	150	John Henderson3.0	John Henderson16.0	Gerald Alexander/Daryl Smith3
2008	Mike Peterson		Reggie Hayward4.5	Reggie Hayward34.5	Reggie Hayward2
2007 2006	Sammy Knight Daryl Smith		Paul Spicer	Paul Spicer48.5 Bobby McCray59.0	Paul Spicer
2005	Mike Peterson		Reggie Hayward8.5	Mike Peterson44.0	Akin Ayodele4
2004	Mike Peterson		Greg Favors/John Henderson5.5	Mike Peterson31.0	Several players tied2
2003	Mike Peterson	147			
2002			Tony Brackens	Tony Brackens35.0	John Henderson3
2001	Wali Rainer	188	John Henderson/Marcus Stroud 6.5	Marcus Stroud54.5	Marcus Stroud3
2001 2000	Wali Rainer	188 230		Marcus Stroud54.5 Tony Brackens74.0	Marcus Stroud
2000 1999	Wali Rainer	188 230 149 153	John Henderson/Marcus Stroud 6.5 Tony Brackens 11.0 Tony Brackens 7.5 Tony Brackens 12.0	Marcus Stroud       54.5         Tony Brackens       74.0         Joel Smeenge       46.0         Tony Brackens       93.5	Marcus Stroud
2000 1999 1998	Wali Rainer	188 230 149 153 186	John Henderson/Marcus Stroud         6.5           Tony Brackens         11.0           Tony Brackens         7.5           Tony Brackens         12.0           Joel Smeenge         7.5	Marcus Stroud       54.5         Tony Brackens       74.0         Joel Smeenge       46.0         Tony Brackens       93.5         Not available	Marcus Stroud       3         Tony Brackens       5         Several players tied       2         Tony Brackens       8         Dave Thomas       3
2000 1999 1998 1997	Wali Rainer	188 230 149 153 186 165	John Henderson/Marcus Stroud      6.5         Tony Brackens      1.0         Tony Brackens      7.5         Tony Brackens      12.0         Joel Smeenge      7.5         Clyde Simmons       8.5	Marcus Stroud       54.5         Tony Brackens       74.0         Joel Smeenge       46.0         Tony Brackens       93.5         Not available         Not available	Marcus Stroud       3         Tony Brackens       5         Several players tied       2         Tony Brackens       8         Dave Thomas       3         Tony Brackens       5
2000 1999 1998	Wali Rainer	188 230 149 153 186 165	John Henderson/Marcus Stroud         6.5           Tony Brackens         11.0           Tony Brackens         7.5           Tony Brackens         12.0           Joel Smeenge         7.5	Marcus Stroud       54.5         Tony Brackens       74.0         Joel Smeenge       46.0         Tony Brackens       93.5         Not available	Marcus Stroud       3         Tony Brackens       5         Several players tied       2         Tony Brackens       8         Dave Thomas       3
2000 1999 1998 1997 1996	Wali Rainer	188 230 149 153 186 165	John Henderson/Marcus Stroud      6.5         Tony Brackens	Marcus Stroud	Marcus Stroud       3         Tony Brackens       5         Several players tied       2         Tony Brackens       8         Dave Thomas       3         Tony Brackens       5         Tony Brackens       5
2000 1999 1998 1997 1996 1995	Wali Rainer	188 230 149 153 186 165 165	John Henderson/Marcus Stroud       6.5         Tony Brackens       11.0         Tony Brackens       7.5         Tony Brackens       12.0         Joel Smeenge       7.5         Clyde Simmons       8.5         Clyde Simmons       7.5         Joel Smeenge       4.0	Marcus Stroud	Marcus Stroud       3         Tony Brackens       5         Several players tied       2         Tony Brackens       8         Dave Thomas       3         Tony Brackens       5         Tony Brackens       5         Joel Smeenge       4         TACKLES FOR LOSS
2000 1999 1998 1997 1996 1995 YEAR 2019 2018	Wali Rainer	188 230 149 153 186 165 165 161	John Henderson/Marcus Stroud       6.5         Tony Brackens       11.0         Tony Brackens       7.5         Tony Brackens       12.0         Joel Smeenge       7.5         Clyde Simmons       8.5         Clyde Simmons       7.5         Joel Smeenge       4.0         INTERCEPTIONS         Tre Herndon       3         Telvin Smith/Jalen Ramsey       2	Marcus Stroud       54.5         Tony Brackens       74.0         Joel Smeenge       46.0         Tony Brackens       93.5         Not available       Not available         Not available       Not available         PASSES DEFENSED         Tre Herndon       13         Jalen Ramsey       9	Marcus Stroud       3         Tony Brackens       5         Several players tied       2         Tony Brackens       8         Dave Thomas       3         Tony Brackens       5         Joel Smeenge       4         TACKLES FOR LOSS         Yannick Ngakoue       13         Calais Campbell       20
2000 1999 1998 1997 1996 1995 YEAR 2019 2018 2017	Wali Rainer	188 230 149 153 186 165 165 161	John Henderson/Marcus Stroud       6.5         Tony Brackens       11.0         Tony Brackens       7.5         Tony Brackens       12.0         Joel Smeenge       7.5         Clyde Simmons       8.5         Clyde Simmons       7.5         Joel Smeenge       4.0         INTERCEPTIONS         Tre Herndon       3         Telvin Smith/Jalen Ramsey       2         A.J. Bouye       6	Marcus Stroud       54.5         Tony Brackens       74.0         Joel Smeenge       46.0         Tony Brackens       93.5         Not available       Not available         Not available       Not available         PASSES DEFENSED         Tre Herndon       13         Jalen Ramsey       9         A.J. Bouye       18	Marcus Stroud       3         Tony Brackens       5         Several players tied       2         Tony Brackens       8         Dave Thomas       3         Tony Brackens       5         Tony Brackens       5         Joel Smeenge       4         TACKLES FOR LOSS         Yannick Ngakoue       13         Calais Campbell       20         Calais Campbell       14
2000 1999 1998 1997 1996 1995 YEAR 2019 2018 2017 2016	Wali Rainer	188 230 149 153 186 165 161 1	John Henderson/Marcus Stroud       6.5         Tony Brackens       11.0         Tony Brackens       7.5         Tony Brackens       12.0         Joel Smeenge       7.5         Clyde Simmons       8.5         Clyde Simmons       7.5         Joel Smeenge       4.0         INTERCEPTIONS         Tre Herndon       3         Telvin Smith/Jalen Ramsey       2         AJ. Bouye       6         Telvin Smith/Jalen Ramsey       2	Marcus Stroud	Marcus Stroud       3         Tony Brackens       5         Several players tied       2         Tony Brackens       8         Dave Thomas       3         Tony Brackens       5         Tony Brackens       5         Joel Smeenge       4         TACKLES FOR LOSS         Yannick Ngakoue       13         Calais Campbell       20         Calais Campbell       14         Telvin Smith       14
2000 1999 1998 1997 1996 1995 YEAR 2019 2018 2017	Wali Rainer	188 230 149 153 186 165 165 161 1	John Henderson/Marcus Stroud       6.5         Tony Brackens       11.0         Tony Brackens       7.5         Tony Brackens       12.0         Joel Smeenge       7.5         Clyde Simmons       8.5         Clyde Simmons       7.5         Joel Smeenge       4.0         INTERCEPTIONS         Tre Herndon       3         Telvin Smith/Jalen Ramsey       2         A.J. Bouye       6	Marcus Stroud       54.5         Tony Brackens       74.0         Joel Smeenge       46.0         Tony Brackens       93.5         Not available       Not available         Not available       Not available         PASSES DEFENSED         Tre Herndon       13         Jalen Ramsey       9         A.J. Bouye       18	Marcus Stroud       3         Tony Brackens       5         Several players tied       2         Tony Brackens       8         Dave Thomas       3         Tony Brackens       5         Tony Brackens       5         Joel Smeenge       4         TACKLES FOR LOSS         Yannick Ngakoue       13         Calais Campbell       20         Calais Campbell       14
2000 1999 1998 1997 1996 1995 YEAR 2019 2018 2017 2016 2015 2014 2013	Wali Rainer	188 230 149 153 186 165 165 161 1 2 1	John Henderson/Marcus Stroud       6.5         Tony Brackens       11.0         Tony Brackens       7.5         Tony Brackens       12.0         Joel Smeenge       7.5         Clyde Simmons       7.5         Joel Smeenge       4.0         INTERCEPTIONS         Tre Herndon       3         Telvin Smith/Jalen Ramsey       2         A.J. Bouye       6         Telvin Smith/Jalen Ramsey       2         Davon House       4         J.T. Thomas       2         Several players tied       2	Marcus Stroud       54.5         Tony Brackens       74.0         Joel Smeenge       46.0         Tony Brackens       93.5         Not available       Not available         Not available       Not available         PASSES DEFENSED       Tre Herndon       13         Jalen Ramsey       9         A.J. Bouye       18         Jalen Ramsey       14         Davon House       23         Dwayne Gratz       8         Alan Ball       14	Marcus Stroud       3         Tony Brackens       5         Several players tied       2         Tony Brackens       8         Dave Thomas       3         Tony Brackens       5         Tony Brackens       5         Joel Smeenge       4         TACKLES FOR LOSS         Yannick Ngakoue       13         Calais Campbell       20         Calais Campbell       14         Telvin Smith       14         Paul Posluszny/Telvin Smith       13         Sen'Derrick Marks       15         Jason Babin/Andre Branch       10
2000 1999 1998 1997 1996 1995 YEAR 2019 2016 2015 2014 2013 2012	Wali Rainer	188 230 149 153 186 165 165 161 1 2 1	John Henderson/Marcus Stroud         6.5           Tony Brackens         11.0           Tony Brackens         7.5           Tony Brackens         12.0           Joel Smeenge         7.5           Clyde Simmons         8.5           Clyde Simmons         7.5           Joel Smeenge         4.0           INTERCEPTIONS           Tre Herndon         3           Telvin Smith/Jalen Ramsey         2           A.J. Bouye         6           Telvin Smith/Jalen Ramsey         2           Davon House         4           J.T. Thomas         2           Several players tied         2           Derek Cox         4	Marcus Stroud	Marcus Stroud       3         Tony Brackens       5         Several players tied       2         Tony Brackens       8         Dave Thomas       3         Tony Brackens       5         Tony Brackens       5         Joel Smeenge       4         TACKLES FOR LOSS         Yannick Ngakoue       13         Calais Campbell       20         Calais Campbell       14         Telvin Smith       14         Paul Posluszny/Telvin Smith       13         Sen'Derrick Marks       15         Jason Babin/Andre Branch       10         Russell Allen       9
2000 1998 1998 1997 1996 1995 YEAR 2019 2018 2016 2015 2014 2013 2012 2011	Wali Rainer	188 230 149 153 186 165 165 161 1 2 1	John Henderson/Marcus Stroud         6.5           Tony Brackens         11.0           Tony Brackens         12.0           Joel Smeenge         7.5           Clyde Simmons         8.5           Clyde Simmons         7.5           Joel Smeenge         4.0           INTERCEPTIONS           Tre Herndon         3           Telvin Smith/Jalen Ramsey         2           A.J. Bouye         6           Telvin Smith/Jalen Ramsey         2           Davon House         4           J.T. Thomas         2           Several players tied         2           Derek Cox         4           Several players tied         2	Marcus Stroud       54.5         Tony Brackens       74.0         Joel Smeenge       46.0         Tony Brackens       93.5         Not available       Not available         Not available       Not available         PASSES DEFENSED         Tre Herndon       13         Jalen Ramsey       9         A.J. Bouye       18         Jalen Ramsey       14         Davon House       23         Dwayne Gratz       8         Alan Ball       14         Derek Cox       11         Drew Coleman/Paul Posluszny       9	Marcus Stroud       3         Tony Brackens       5         Several players tied       2         Tony Brackens       8         Dave Thomas       3         Tony Brackens       5         Tony Brackens       5         Joel Smeenge       4         TACKLES FOR LOSS         Yannick Ngakoue       13         Calais Campbell       20         Calais Campbell       20         Calais Campbell       14         Telvin Smith       14         Paul Posluszny/Telvin Smith       13         Sen Derrick Marks       15         Jason Babin/Andre Branch       10         Russell Allen       9         Jeremy Mincey       10
2000 1999 1998 1997 1996 1995 YEAR 2019 2016 2015 2014 2013 2012	Wali Rainer	188 230 149 153 186 165 165 161 1 1 2 1	John Henderson/Marcus Stroud         6.5           Tony Brackens         11.0           Tony Brackens         7.5           Tony Brackens         12.0           Joel Smeenge         7.5           Clyde Simmons         8.5           Clyde Simmons         7.5           Joel Smeenge         4.0           INTERCEPTIONS           Tre Herndon         3           Telvin Smith/Jalen Ramsey         2           A.J. Bouye         6           Telvin Smith/Jalen Ramsey         2           Davon House         4           J.T. Thomas         2           Several players tied         2           Derek Cox         4	Marcus Stroud	Marcus Stroud       3         Tony Brackens       5         Several players tied       2         Tony Brackens       8         Dave Thomas       3         Tony Brackens       5         Tony Brackens       5         Joel Smeenge       4         TACKLES FOR LOSS         Yannick Ngakoue       13         Calais Campbell       20         Calais Campbell       14         Telvin Smith       14         Paul Posluszny/Telvin Smith       13         Sen'Derrick Marks       15         Jason Babin/Andre Branch       10         Russell Allen       9
2000 1999 1998 1997 1996 1995 YEAR 2019 2018 2017 2016 2015 2014 2013 2012 2011 2010 2009 2008	Wali Rainer	188 230 149 153 186 165 165 161 1 1 2 3 1	John Henderson/Marcus Stroud         6.5           Tony Brackens         11.0           Tony Brackens         12.0           Joel Smeenge         7.5           Clyde Simmons         8.5           Clyde Simmons         7.5           Joel Smeenge         4.0           INTERCEPTIONS           Tre Herndon         3           Telvin Smith/Jalen Ramsey         2           A.J. Bouye         6           Telvin Smith/Jalen Ramsey         2           Davon House         4           J.T. Thomas         2           Several players tied         2           Derek Cox         4           Several players tied         2           Derek Cox         4           Rashean Mathis/Gerald Sensabaugh 4	Marcus Stroud	Marcus Stroud         3           Tony Brackens         5           Several players tied         2           Tony Brackens         8           Dave Thomas         3           Tony Brackens         5           Tony Brackens         5           Joel Smeenge         4           TACKLES FOR LOSS           Yannick Ngakoue         13           Calais Campbell         20           Calais Campbell         14           Telvin Smith         14           Paul Posluszny/Telvin Smith         13           Sen'Derrick Marks         15           Jason Babin/Andre Branch         10           Russell Allen         9           Jeremy Mincey         10           Jeremy Mincey         10           Jeremy Mincey         10           Ferrance Knighton/Daryl Smith         6           Reggie Hayward         11
2000 1998 1997 1996 1995 YEAR 2019 2018 2016 2015 2014 2013 2012 2011 2010 2009 2008 2007	Wali Rainer	188 230 149 153 186 165 165 161 1 2 3 3 1 1	John Henderson/Marcus Stroud         6.5           Tony Brackens         11.0           Tony Brackens         12.0           Joel Smeenge         7.5           Clyde Simmons         8.5           Clyde Simmons         7.5           Joel Smeenge         4.0           INTERCEPTIONS           Tre Herndon         3           Telvin Smith/Jalen Ramsey         2           A.J. Bouye         6           Telvin Smith/Jalen Ramsey         2           Davon House         4           J.T. Thomas         2           Several players tied         2           Derek Cox         4           Several players tied         2           Derek Cox         4           Agshean Mathis/Gerald Sensabaugh 4         Reggie Nelson	Marcus Stroud         54.5           Tony Brackens         74.0           Joel Smeenge         46.0           Tony Brackens         93.5           Not available         Not available           Not available         Not available           PASSES DEFENSED           Tre Herndon         13           Jalen Ramsey         9           A.J. Bouye         18           Jalen Ramsey         14           Davon House         23           Dwayne Gratz         8           Alan Ball         14           Derek Cox         11           Drew Coleman/Paul Posluszny         9           Derek Cox         8           Derek Cox         11           Brian Williams         10           Sammy Knight/Reggie Nelson         11	Marcus Stroud         3           Tony Brackens         5           Several players tied         2           Tony Brackens         8           Dave Thomas         3           Tony Brackens         5           Tony Brackens         5           Joel Smeenge         4           TACKLES FOR LOSS           Yannick Ngakoue         13           Calais Campbell         20           Calais Campbell         14           Telvin Smith         14           Paul Posluszny/Telvin Smith         13           Sen Derrick Marks         15           Jason Babin/Andre Branch         15           Jason Babin/Andre Branch         10           Russell Allen         9           Jeremy Mincey         10           Jeremy Mincey/Daryl Smith         9           Terrance Knighton/Daryl Smith         6           Reggie Hayward         11           Paul Spicer         14
2000 1999 1998 1997 1996 1995 YEAR 2019 2018 2017 2016 2015 2014 2013 2012 2011 2010 2009 2008 2007 2006	Wali Rainer	188 230 149 153 186 165 161 1 2 1 1 1 1 1	John Henderson/Marcus Stroud         6.5           Tony Brackens         11.0           Tony Brackens         7.5           Tony Brackens         12.0           Joel Smeenge         7.5           Clyde Simmons         7.5           Joel Smeenge         4.0           INTERCEPTIONS           Tre Herndon         3           Telvin Smith/Jalen Ramsey         2           A.J. Bouye         6           Telvin Smith/Jalen Ramsey         2           Davon House         4           J.T. Thomas         2           Several players tied         2           Derek Cox         4           Several players tied         2           Derek Cox         4           Asshean Mathis/Gerald Sensabaugh         4           Reggie Nelson         5           Rashean Mathis         8	Marcus Stroud         54.5           Tony Brackens         74.0           Joel Smeenge         46.0           Tony Brackens         93.5           Not available         Not available           Not available         Not available           PASSES DEFENSED         13           Tre Herndon         13           Jalen Ramsey         9           A.J. Bouye         18           Jalen Ramsey         14           Davon House         23           Dwayne Gratz         8           Alan Ball         14           Derek Cox         11           Drew Coleman/Paul Posluszny         9           Derek Cox         8           Derek Cox         11           Brian Williams         10           Sammy Knight/Reggie Nelson         11           Rashean Mathis         21	Marcus Stroud         3           Tony Brackens         5           Several players tied         2           Tony Brackens         8           Dave Thomas         3           Tony Brackens         5           Tony Brackens         5           Joel Smeenge         4           TACKLES FOR LOSS           Yannick Ngakoue         13           Calais Campbell         20           Calais Campbell         14           Telvin Smith         14           Paul Posluszny/Telvin Smith         15           Jason Babin/Andre Branch         10           Russell Allen         9           Jeremy Mincey         10           Jeremy Mincey/Daryl Smith         9           Terrance Knighton/Daryl Smith         6           Reggie Hayward         11           Paul Spicer         14           Bobby McCray         11
2000 1998 1997 1996 1995 YEAR 2019 2018 2016 2015 2014 2013 2012 2011 2010 2009 2008 2007	Wali Rainer	188 230 149 153 186 165 161 1 2 1 1 1 1 1 1 1	John Henderson/Marcus Stroud         6.5           Tony Brackens         11.0           Tony Brackens         12.0           Joel Smeenge         7.5           Clyde Simmons         8.5           Clyde Simmons         7.5           Joel Smeenge         4.0           INTERCEPTIONS           Tre Herndon         3           Telvin Smith/Jalen Ramsey         2           A.J. Bouye         6           Telvin Smith/Jalen Ramsey         2           Davon House         4           J.T. Thomas         2           Several players tied         2           Derek Cox         4           Several players tied         2           Derek Cox         4           Agshean Mathis/Gerald Sensabaugh 4         Reggie Nelson	Marcus Stroud         54.5           Tony Brackens         74.0           Joel Smeenge         46.0           Tony Brackens         93.5           Not available         Not available           Not available         Not available           PASSES DEFENSED           Tre Herndon         13           Jalen Ramsey         9           A.J. Bouye         18           Jalen Ramsey         14           Davon House         23           Dwayne Gratz         8           Alan Ball         14           Derek Cox         11           Drew Coleman/Paul Posluszny         9           Derek Cox         8           Derek Cox         11           Brian Williams         10           Sammy Knight/Reggie Nelson         11	Marcus Stroud         3           Tony Brackens         5           Several players tied         2           Tony Brackens         8           Dave Thomas         3           Tony Brackens         5           Tony Brackens         5           Joel Smeenge         4           TACKLES FOR LOSS           Yannick Ngakoue         13           Calais Campbell         20           Calais Campbell         14           Telvin Smith         14           Paul Posluszny/Telvin Smith         13           Sen'Derrick Marks         15           Jason Babin/Andre Branch         10           Russell Allen         9           Jeremy Mincey         10           Jeremy Mincey/Daryl Smith         6           Reggie Hayward         11           Paul Spicer         14           Bobby McCray         11           Paul Spicer         12
2000 1998 1997 1996 1995 YEAR 2019 2018 2017 2014 2013 2011 2010 2009 2008 2007 2006 2005 2004 2004 2003	Wali Rainer	188 230 149 153 186 165 165 165 165 161 1 1 2 1 2 1 2 1 2 1 2 1	John Henderson/Marcus Stroud         6.5           Tony Brackens         11.0           Tony Brackens         12.0           Joel Smeenge         7.5           Clyde Simmons         8.5           Clyde Simmons         7.5           Joel Smeenge         4.0           INTERCEPTIONS           Tre Herndon         3           Telvin Smith/Jalen Ramsey         2           A.J. Bouye         6           Telvin Smith/Jalen Ramsey         2           Davon House         4           J.T. Thomas         2           Several players tied         2           Derek Cox         4           Several players tied         2           Derek Cox         4           Rashean Mathis/Gerald Sensabaugh 4         Reggie Nelson           Rashean Mathis         8           Rashean Mathis         8           Rashean Mathis         5           Donovin Darius/Rashean Mathis         5           Mike Peterson         3	Marcus Stroud         54.5           Tony Brackens         74.0           Joel Smeenge         46.0           Tony Brackens         93.5           Not available         Not available           Not available         Not available           PASSES DEFENSED           Tre Herndon         13           Jalen Ramsey         9           A.J. Bouye         18           Jalen Ramsey         14           Davon House         23           Dwayne Gratz         8           Alan Ball         14           Derek Cox         11           Drew Coleman/Paul Posluszny         9           Derek Cox         11           Brian Williams         10           Sammy Knight/Reggie Nelson         11           Rashean Mathis         21           Rashean Mathis         21           Rashean Mathis         21           Rashean Mathis         10	Marcus Stroud         3           Tony Brackens         5           Several players tied         2           Tony Brackens         8           Dave Thomas         3           Tony Brackens         5           Tony Brackens         5           Joel Smeenge         4           TACKLES FOR LOSS           Yannick Ngakoue         13           Calais Campbell         20           Calais Campbell         14           Telvin Smith         14           Paul Posluszny/Telvin Smith         13           Sen Derrick Marks         15           Jason Babin/Andre Branch         10           Russell Allen         9           Jeremy Mincey/Daryl Smith         9           Terrance Knighton/Daryl Smith         9           Terrance Knighton/Daryl Smith         11           Paul Spicer         14           Bobby McCray         11           Paul Spicer         12           Mike Peterson/John Henderson         9           Tony Brackens         14
2000 1999 1998 1997 1996 1995 YEAR 2019 2018 2017 2016 2015 2014 2013 2012 2011 2009 2009 2006 2005 2004 2003 2002	Wali Rainer	188 230 149 153 186 165 165 161 1 2 1 1 2 1 1 2 1	John Henderson/Marcus Stroud         6.5           Tony Brackens         11.0           Tony Brackens         7.5           Tony Brackens         12.0           Joel Smeenge         7.5           Clyde Simmons         7.5           Joel Smeenge         4.0           INTERCEPTIONS           Tre Herndon         3           Telvin Smith/Jalen Ramsey         2           A.J. Bouye         6           Telvin Smith/Jalen Ramsey         2           2 Davon House         4           J.T. Thomas         2           2 Several players tied         2           Derek Cox         4           Several players tied         2           Derek Cox         4           Asshean Mathis/Gerald Sensabaugh         4           Reggie Nelson         5           Rashean Mathis         8           Rashean Mathis         8           Rashean Mathis         5           Donovin Darius/Rashean Mathis         5           Mike Peterson         3           Marlon McCree         6	Marcus Stroud	Marcus Stroud         3           Tony Brackens         5           Several players tied         2           Tony Brackens         8           Dave Thomas         3           Tony Brackens         5           Tony Brackens         5           Joel Smeenge         4           TACKLES FOR LOSS           Yannick Ngakoue         13           Calais Campbell         20           Calais Campbell         14           Telvin Smith         14           Paul Posluszny/Telvin Smith         13           Sen'Derrick Marks         15           Jason Babin/Andre Branch         10           Russell Allen         9           Jeremy Mincey         10           Verenny Mincey         10           Jeremy Mincey         10           Jeremy Mincey         10           Jeremy Mincey         11           Paul Spicer         14           Bobby McCray         11           Paul Spicer         12           Mike Peterson/John Henderson         9           Tony Brackens         14
2000 1999 1998 1997 1996 1995 YEAR 2019 2018 2017 2016 2015 2014 2013 2012 2011 2010 2009 2008 2007 2006 2005 2004 2002 2001	Wali Rainer	188 230 149 153 186 165 161 1 2 3 3 1 2 1 2 1	John Henderson/Marcus Stroud         6.5           Tony Brackens         11.0           Tony Brackens         7.5           Tony Brackens         12.0           Joel Smeenge         7.5           Clyde Simmons         7.5           Joel Smeenge         4.0           INTERCEPTIONS           Tre Herndon         3           Telvin Smith/Jalen Ramsey         2           2A.J. Bouye         6           Telvin Smith/Jalen Ramsey         2           2 Davon House         4           J.T. Thomas         2           2 Several players tied         2           Derek Cox         4           A Several players tied         2           Derek Cox         4           Rashean Mathis/Gerald Sensabaugh         4           Reggie Nelson         5           Rashean Mathis         8           Rashean Mathis         5           Donovin Darius/Rashean Mathis         5           Marlon McCree         6           Aaron Beasley/Hardy Nickerson         3	Marcus Stroud	Marcus Stroud         3           Tony Brackens         5           Several players tied         2           Tony Brackens         8           Dave Thomas         3           Tony Brackens         5           Tony Brackens         5           Joel Smeenge         4           TACKLES FOR LOSS           Yannick Ngakoue         13           Calais Campbell         20           Calais Campbell         14           Telvin Smith         14           Paul Posluszny/Telvin Smith         13           Sen'Derrick Marks         15           Jason Babin/Andre Branch         10           Russell Allen         9           Jeremy Mincey         10           Jeremy Mincey         11           Paul Spicer         14           Bobby McCray         11           Paul Spicer         12           Mike Peterson/John Henderson         9           Tony Brackens         14           Marcus Stroud <td< th=""></td<>
2000 1999 1998 1997 1996 1995 YEAR 2019 2018 2017 2016 2015 2014 2013 2012 2011 2009 2009 2006 2005 2004 2003 2002	Wali Rainer	188 230 149 153 186 165 161 1 2 3 1 2 1 2 1 1 2 1	John Henderson/Marcus Stroud         6.5           Tony Brackens         11.0           Tony Brackens         7.5           Tony Brackens         12.0           Joel Smeenge         7.5           Clyde Simmons         7.5           Joel Smeenge         4.0           INTERCEPTIONS           Tre Herndon         3           Telvin Smith/Jalen Ramsey         2           A.J. Bouye         6           Telvin Smith/Jalen Ramsey         2           2 Davon House         4           J.T. Thomas         2           2 Several players tied         2           Derek Cox         4           Several players tied         2           Derek Cox         4           Asshean Mathis/Gerald Sensabaugh         4           Reggie Nelson         5           Rashean Mathis         8           Rashean Mathis         8           Rashean Mathis         5           Donovin Darius/Rashean Mathis         5           Mike Peterson         3           Marlon McCree         6	Marcus Stroud	Marcus Stroud         3           Tony Brackens         5           Several players tied         2           Tony Brackens         8           Dave Thomas         3           Tony Brackens         5           Tony Brackens         5           Joel Smeenge         4           TACKLES FOR LOSS           Yannick Ngakoue         13           Calais Campbell         20           Calais Campbell         14           Telvin Smith         14           Paul Posluszny/Telvin Smith         13           Sen'Derrick Marks         15           Jason Babin/Andre Branch         10           Russell Allen         9           Jeremy Mincey         10           Verenny Mincey         10           Jeremy Mincey         10           Jeremy Mincey         10           Jeremy Mincey         11           Paul Spicer         14           Bobby McCray         11           Paul Spicer         12           Mike Peterson/John Henderson         9           Tony Brackens         14
2000 1999 1998 1997 1996 1995 YEAR 2019 2018 2017 2016 2015 2014 2013 2012 2011 2009 2008 2007 2006 2005 2004 2003 2002 2001 2009 2008	Wali Rainer Hardy Nickerson Kevin Hardy Nickerson Kevin Hardy Kevin Hardy Kevin Hardy Bryan Schwartz Eddie Robinson Bryan Schwartz FUMBLE RECOVERIES  Several players tied Several players tied Several players tied Several players tied Several players tied Several players tied Several players tied Several players tied Several players tied Several players tied Several players tied Several players tied Several players tied Several players tied Several players tied Daryl Smith Several players tied Daryl Smith Several players tied Daryl Smith Several players tied Several players tied Several players tied Several players tied Several players tied Several players tied Several players tied Several players tied Several players tied Several players tied Several players tied Several players tied Ain Ayodele Several players tied Ainsley Battles Larry Smith Fernando Bryant Bryan Schwartz	188 230 149 153 165 165 165 165 165 165 165 165 165 165	John Henderson/Marcus Stroud         6.5           Tony Brackens         11.0           Tony Brackens         7.5           Tony Brackens         12.0           Joel Smeenge         7.5           Clyde Simmons         7.5           Joel Smeenge         4.0           INTERCEPTIONS           Tre Herndon         3           Telvin Smith/Jalen Ramsey         2           2 A.J. Bouye         6           Telvin Smith/Jalen Ramsey         2           2 Davon House         4           J.T. Thomas         2           2 Several players tied         2           Derek Cox         4           Several players tied         2           Derek Cox         4           Rashean Mathis/Gerald Sensabaugh 4         Reggie Nelson           Rashean Mathis         8           Rashean Mathis         8           Rashean Mathis         5           Donovin Darius/Rashean Mathis         5           Mike Peterson         3           Marlon McCree         6           Aaron Beasley/Hardy Nickerson         3           Several players tied         2           Aaron Beasley/Chris Hudson	Marcus Stroud	Marcus Stroud         3           Tony Brackens         5           Several players tied         2           Tony Brackens         8           Dave Thomas         3           Tony Brackens         5           Tony Brackens         5           Joel Smeenge         4           TACKLES FOR LOSS           Yannick Ngakoue         13           Calais Campbell         20           Calais Campbell         14           Telvin Smith         14           Felvin Smith         13           Sen'Derrick Marks         15           Jason Babin/Andre Branch         10           Russell Allen         9           Jeremy Mincey         10           Jeremy Mincey         11           Paul Spicer         14           Bobby McCray         11           Paul Spicer         12           Mike Peterson/John Henderson         9           Tony Brackens         14 </th
2000 1999 1998 1997 1996 1995 YEAR 2019 2018 2017 2016 2013 2012 2011 2010 2009 2008 2007 2006 2005 2004 2000 2001 2000 2001 2000 2001 2000 2001 2000 2001 2000 2001 2	Wali Rainer	1888 2309 1533 1655 1655 1651 1651 1651 1651 1651	John Henderson/Marcus Stroud         6.5           Tony Brackens         11.0           Tony Brackens         7.5           Tony Brackens         12.0           Joel Smeenge         7.5           Clyde Simmons         8.5           Clyde Simmons         7.5           Joel Smeenge         4.0           INTERCEPTIONS           Tre Herndon         3           Telvin Smith/Jalen Ramsey         2           A.J. Bouye         6           Telvin Smith/Jalen Ramsey         2           Davon House         4           J.T. Thomas         2           Several players tied         2           Derek Cox         4           Several players tied         2           Derek Cox         4           Rashean Mathis/Gerald Sensabaugh 4         Reggie Nelson           Testen Mathis         8           Rashean Mathis         5           Donovin Darius/Rashean Mathis         5           Marlon McCree         6           Aaron Beasley/Hardy Nickerson         3           Several players tied         2           Aaron Beasley/Chris Hudson         3           Deon Figures <td< th=""><th>Marcus Stroud</th><th>Marcus Stroud         3           Tony Brackens         5           Several players tied         2           Tony Brackens         8           Dave Thomas         3           Tony Brackens         5           Tony Brackens         5           Joel Smeenge         4           TACKLES FOR LOSS           Yannick Ngakoue         13           Calais Campbell         20           Calais Campbell         14           Telvin Smith         14           Paul Posluszny/Telvin Smith         13           Sen'Derrick Marks         15           Jason Babin/Andre Branch         10           Russell Allen         9           Jeremy Mincey         10           Jeremy Mincey         10</th></td<>	Marcus Stroud	Marcus Stroud         3           Tony Brackens         5           Several players tied         2           Tony Brackens         8           Dave Thomas         3           Tony Brackens         5           Tony Brackens         5           Joel Smeenge         4           TACKLES FOR LOSS           Yannick Ngakoue         13           Calais Campbell         20           Calais Campbell         14           Telvin Smith         14           Paul Posluszny/Telvin Smith         13           Sen'Derrick Marks         15           Jason Babin/Andre Branch         10           Russell Allen         9           Jeremy Mincey         10
2000 1999 1998 1997 1996 1995 YEAR 2019 2018 2017 2016 2015 2014 2013 2012 2011 2009 2008 2007 2006 2005 2004 2003 2002 2001 2009 2008	Wali Rainer Hardy Nickerson Kevin Hardy Nickerson Kevin Hardy Kevin Hardy Kevin Hardy Bryan Schwartz Eddie Robinson Bryan Schwartz FUMBLE RECOVERIES  Several players tied Several players tied Several players tied Several players tied Several players tied Several players tied Several players tied Several players tied Several players tied Several players tied Several players tied Several players tied Several players tied Several players tied Several players tied Daryl Smith Several players tied Daryl Smith Several players tied Daryl Smith Several players tied Several players tied Several players tied Several players tied Several players tied Several players tied Several players tied Several players tied Several players tied Several players tied Several players tied Several players tied Ain Ayodele Several players tied Ainsley Battles Larry Smith Fernando Bryant Bryan Schwartz	1888 230 149 153 1665 165 165 165 165 165 165 165 165 16	John Henderson/Marcus Stroud         6.5           Tony Brackens         11.0           Tony Brackens         7.5           Tony Brackens         12.0           Joel Smeenge         7.5           Clyde Simmons         7.5           Joel Smeenge         4.0           INTERCEPTIONS           Tre Herndon         3           Telvin Smith/Jalen Ramsey         2           2 A.J. Bouye         6           Telvin Smith/Jalen Ramsey         2           2 Davon House         4           J.T. Thomas         2           2 Several players tied         2           Derek Cox         4           Several players tied         2           Derek Cox         4           Rashean Mathis/Gerald Sensabaugh 4         Reggie Nelson           Rashean Mathis         8           Rashean Mathis         8           Rashean Mathis         5           Donovin Darius/Rashean Mathis         5           Mike Peterson         3           Marlon McCree         6           Aaron Beasley/Hardy Nickerson         3           Several players tied         2           Aaron Beasley/Chris Hudson	Marcus Stroud	Marcus Stroud         3           Tony Brackens         5           Several players tied         2           Tony Brackens         8           Dave Thomas         3           Tony Brackens         5           Tony Brackens         5           Joel Smeenge         4           TACKLES FOR LOSS           Yannick Ngakoue         13           Calais Campbell         20           Calais Campbell         14           Telvin Smith         14           Felvin Smith         13           Sen'Derrick Marks         15           Jason Babin/Andre Branch         10           Russell Allen         9           Jeremy Mincey         10           Jeremy Mincey         11           Paul Spicer         14           Bobby McCray         11           Paul Spicer         12           Mike Peterson/John Henderson         9           Tony Brackens         14 </th





			YEARLY KICKIN	G LEADERS			
YEAR	FIELD GOALS MADE		FIELD GOAL ATTEMPTS	FIELD GOAL ATTEMPTS FIELD GOAL % (MIN. 10 ATT.)		LONGEST FG MADE	
2019	Josh Lambo	33	Josh Lambo34	Josh Lambo	97.1	Josh Lambo	56
2018	Josh Lambo		Josh Lambo21			Josh Lambo	
2017	Josh Lambo		Josh Lambo			Josh Lambo	
2016 2015	Jason MyersJason Myers		Jason Myers30 Jason Myers30			Jason Myers	
2013	Josh Scobee		Josh Scobee			Josh Scobee	
2013	Josh Scobee		Josh Scobee25			Josh Scobee	
2012	Josh Scobee	25	Josh Scobee28			Josh Scobee	
2011	Josh Scobee	23	Josh Scobee25			Josh Scobee	
2010 2009	Josh Scobee		Josh Scobee			Josh Scobee	
2007	Josh Scobee		Josh Scobee25			Josh Scobee	
2007	Josh Scobee		Josh Scobee			Josh Scobee	
2006	Josh Scobee		Josh Scobee32			Josh Scobee	
2005	Josh Scobee		Josh Scobee30			Josh Scobee	
2004	Josh Scobee		Josh Scobee31			Josh Scobee	
2003 2002	Seth Marler		Seth Marler			Seth Marler	
2002	Mike Hollis		Mike Hollis			Mike Hollis	
2000	Mike Hollis		Mike Hollis			Mike Hollis	
1999	Mike Hollis	31	Mike Hollis38			Mike Hollis	
1998	Miek Hollis		Miek Hollis26			Mike Hollis	
1997	Mike Hollis		Mike Hollis			Mike Hollis	
1996 1995	Mike Hollis		Mike Hollis			Mike Hollis	
1773		20					33
YEAR	EXTRA-POINTS MADE		EXTRA-POINT ATTEMPTS	EXTRA-POINT % (MIN. 10 /		POINTS	
2019	Josh Lambo	19	Josh Lambo20	Josh Lambo		Josh Lambo	
2018 2017	Josh LamboJosh Lambo		Josh Lambo			Josh Lambo	
2016	Jason Myers		Jason Myers34			Jason Myers	
2015	Jason Myers		Jason Myers39			Jason Myers	
2014	Josh Scobee		Josh Scobee23			Josh Scobee	83
2013	Josh Scobee		Josh Scobee23			Josh Scobee	
2012	Josh Scobee		Josh Scobee19			Josh Scobee	
2011	Josh Scobee		Josh Scobee24			Josh Scobee	
2010 2009	Josh Scobee		Josh Scobee			Josh Scobee	
2007	Josh Scobee		Josh Scobee			Josh Scobee	
2007	Josh Scobee		Josh Scobee27			Josh Scobee	
2006	Josh Scobee	41	Josh Scobee41	Josh Scobee	100.0	Josh Scobee	
2005	Josh Scobee		Josh Scobee39			Josh Scobee	
2004	Josh Scobee		Josh Scobee21			Josh Scobee	
2003 2002	Seth Marler Hayden Epstein	30	Seth Marler30 Hayden Epstein13			Seth Marler	
2001	Mike Hollis	29	Mike Hollis31			Mike Hollis	
2000	Mike Hollis		Mike Hollis33			Mike Hollis	
1999	Mike Hollis		Mike Hollis37			Mike Hollis	
1998	Mike Hollis		Mike Hollis45			Mike Hollis	
1997	Mike Hollis		Mike Hollis41			Mike Hollis	
1996 1995	Mike Hollis		Mike Hollis			Mike Hollis	
			YEARLY PUNTIN	C (EADEDS			
			ILANLI FUNIIN	O LLAULKO			
						4	
YEAR	PUNTS	-	PUNT YARDS	GROSS PUNT AVG. (MIN. 25 F	•	•	•
2019	Logan Cooke		Logan Cooke3,507	Logan Cooke	46.8	Logan Cooke	44.5
2019 2018	Logan Cooke Logan Cooke	86	Logan Cooke	Logan Cooke	46.8 45.0	Logan Cooke	44.5
2019	Logan Cooke	86 87	Logan Cooke3,507	Logan Cooke Logan Cooke Brad Nortman	46.8 45.0 44.1	Logan Cooke	44.5 41.3
2019 2018 2017	Logan Cooke Logan Cooke Brad Nortman	86 87 77	Logan Cooke       3,507         Logan Cooke       3,872         Brad Nortman       3,835	Logan Cooke	46.8 45.0 44.1 46.6	Logan Cooke	44.5 41.3 38.9 39.5
2019 2018 2017 2016 2015 2014	Logan Cooke	86 87 77 80 94	Logan Cooke       3,507         Logan Cooke       3,872         Brad Nortman       3,835         Brad Nortman       3,585         Bryan Anger       3,700         Bryan Anger       4,464	Logan Cooke	46.8 45.0 44.1 46.6 46.3	Logan Cooke	44.5 41.3 38.9 39.5 39.5
2019 2018 2017 2016 2015 2014 2013	Logan Cooke	86 87 77 80 94	Logan Cooke       3,507         Logan Cooke       3,872         Brad Nortman       3,835         Brad Nortman       3,586         Bryan Anger       3,700         Bryan Anger       4,464         Bryan Anger       4,338	Logan Cooke	46.8 45.0 44.1 46.6 46.3 47.5 45.7	Logan Cooke	44.5 38.9 39.5 39.5 39.6 40.5
2019 2018 2017 2016 2015 2014 2013 2012	Logan Cooke	86 87 77 80 94 <b>95</b>	Logan Cooke       3,507         Logan Cooke       3,870         Brad Nortman       3,587         Bryan Anger       3,700         Bryan Anger       4,646         Bryan Anger       4,338         Bryan Anger       4,338         Bryan Anger       4,353	Logan Cooke	46.8 45.0 44.1 46.6 46.3 47.5 47.8	Logan Cooke	44.5 41.3 38.9 39.5 39.5 39.6 40.5
2019 2018 2017 2016 2015 2014 2013 2012 2011	Logan Cooke	86 87 77 80 94 95 91 72	Logan Cooke       3,507         Logan Cooke       3,872         Brad Nortman       3,835         Bryan Anger       3,700         Bryan Anger       4,466         Bryan Anger       4,335         Bryan Anger       4,353         Nick Harris       3,075	Logan Cooke	46.8 45.0 44.1 46.6 46.3 47.5 45.7 47.8	Logan Cooke	44.5 41.3 38.9 39.5 39.5 39.6 40.5 40.9
2019 2018 2017 2016 2015 2014 2013 2012	Logan Cooke	86 87 77 80 94 91 72 57	Logan Cooke       3,507         Logan Cooke       3,870         Brad Nortman       3,587         Bryan Anger       3,700         Bryan Anger       4,646         Bryan Anger       4,338         Bryan Anger       4,338         Bryan Anger       4,353	Logan Cooke Logan Cooke Brad Nortman Brad Nortman Bryan Anger Bryan Anger Bryan Anger Bryan Anger Alger Adam Podlesh	46.8 45.0 44.1 46.6 46.3 47.5 47.8 47.8 43.8	Logan Cooke	44.5 41.3 38.9 39.5 39.5 39.6 40.9 40.9 37.8
2019 2018 2017 2016 2015 2014 2013 2012 2011 2010	Logan Cooke	86 87 77 80 94 95 91 72 57 72	Logan Cooke       3,507         Logan Cooke       3,877         Brad Nortman       3,585         Bryan Anger       3,700         Bryan Anger       4,464         Bryan Anger       4,335         Bryan Anger       4,355         Nick Harris       3,075         Adam Podlesh       2,496         Adam Podlesh       3,017         Adam Podlesh       1,985         Adam Podlesh       1,985	Logan Cooke	46.8 45.0 44.1 46.6 46.3 47.5 47.8 47.8 43.8 43.8 41.9	Logan Cooke Logan Cooke Brad Nortman. Brad Nortman. Bryan Anger Bryan Anger Bryan Anger Bryan Anger Nick Harris Adam Podlesh Adam Podlesh	44.5 41.3 38.9 39.5 39.6 40.5 40.9 37.8 39.2 38.3
2019 2018 2017 2016 2015 2014 2013 2012 2011 2010 2009 2008 2007	Logan Cooke	86 87 77 80 94 95 72 72 72 72	Logan Cooke       3,507         Logan Cooke       3,877         Brad Nortman       3,835         Bryan Anger       3,700         Bryan Anger       4,464         Bryan Anger       4,338         Bryan Anger       4,353         Nick Harris       3,075         Adam Podlesh       2,496         Adam Podlesh       1,986         Adam Podlesh       1,986         Adam Podlesh       2,249         Adam Podlesh       1,249         Adam Podlesh       1,249	Logan Cooke	46.8 45.0 44.1 46.6 46.3 47.5 47.8 42.7 43.8 41.9 43.2	Logan Cooke Logan Cooke Brad Nortman. Brad Nortman. Bryan Anger Bryan Anger Bryan Anger Bryan Anger Mick Harris Adam Podlesh Adam Podlesh Adam Podlesh Adam Podlesh	44.5 41.3 38.9 39.5 39.6 40.5 37.8 37.2 38.3 36.6
2019 2018 2017 2016 2015 2014 2013 2012 2011 2010 2009 2008 2007 2006	Logan Cooke	86 87 77 80 94 95 72 57 72 46 54	Logan Cooke       3,507         Logan Cooke       3,872         Brad Nortman       3,585         Bryan Anger       3,700         Bryan Anger       4,466         Bryan Anger       4,335         Nick Harris       3,075         Adam Podlesh       2,496         Adam Podlesh       1,985         Adam Podlesh       1,985         Adam Podlesh       1,985         Adam Podlesh       2,245         Chris Hanson       2,920	Logan Cooke Logan Cooke Brad Nortman Brad Nortman Bryan Anger Bryan Anger Bryan Anger Bryan Anger Adam Podlesh Adam Podlesh Adam Podlesh Chris Hanson	46.845.044.146.646.347.545.747.842.743.841.740.6	Logan Cooke Logan Cooke Brad Nortman. Brad Nortman. Bryan Anger Bryan Anger Bryan Anger Bryan Anger Adam Podlesh Adam Podlesh Adam Podlesh Adam Podlesh Chris Hanson	
2019 2018 2017 2016 2015 2014 2013 2012 2011 2010 2009 2008 2007 2006 2005	Logan Cooke	86 87 77 80 94 95 72 72 46 54 72 82	Logan Cooke       3,507         Logan Cooke       3,872         Brad Nortman       3,585         Bryan Anger       3,700         Bryan Anger       4,464         Bryan Anger       4,355         Bryan Anger       4,353         Nick Harris       3,075         Adam Podlesh       2,496         Adam Podlesh       1,985         Adam Podlesh       2,249         Adam Podlesh       1,985         Adam Podlesh       2,249         Chris Hanson       2,920         Chris Hanson       3,517	Logan Cooke		Logan Cooke Logan Cooke Brad Nortman. Brad Nortman. Bryan Anger Bryan Anger Bryan Anger Bryan Anger Nick Harris. Adam Podlesh Adam Podlesh Adam Podlesh Chris Hanson. Chris Hanson.	
2019 2018 2017 2016 2015 2014 2013 2012 2011 2010 2009 2008 2007 2006 2005 2004	Logan Cooke	86879494959172577246547282	Logan Cooke       3,507         Logan Cooke       3,872         Brad Nortman       3,585         Bryan Anger       3,700         Bryan Anger       4,464         Bryan Anger       4,335         Bryan Anger       4,355         Nick Harris       3,075         Adam Podlesh       2,494         Adam Podlesh       3,017         Adam Podlesh       3,017         Adam Podlesh       2,249         Chris Hanson       2,245         Chris Hanson       3,517         Chris Hanson       3,517         Chris Hanson       3,517         Chris Hanson       3,517	Logan Cooke		Logan Cooke Logan Cooke Brad Nortman. Brad Nortman. Bryan Anger Bryan Anger Bryan Anger Bryan Anger Mick Harris Adam Podlesh Adam Podlesh Adam Podlesh Chris Hanson Chris Hanson	
2019 2018 2017 2016 2015 2014 2013 2012 2011 2010 2009 2008 2007 2006 2005 2004 2003	Logan Cooke	86879495917257724672828445	Logan Cooke       3,507         Logan Cooke       3,877         Brad Nortman       3,835         Bryan Anger       3,700         Bryan Anger       4,464         Bryan Anger       4,335         Bryan Anger       4,350         Nick Harris       3,075         Adam Podlesh       2,496         Adam Podlesh       1,987         Adam Podlesh       2,249         Chris Hanson       2,920         Chris Hanson       3,517         Mark Royals       1,852	Logan Cooke Logan Cooke Brad Nortman Brad Nortman Bryan Anger Bryan Anger Bryan Anger Bryan Anger Adam Podlesh Adam Podlesh Adam Podlesh Chris Hanson Chris Hanson Mark Royals		Logan Cooke Logan Cooke Brad Nortman. Brad Nortman. Bryan Anger Bryan Anger Bryan Anger Bryan Anger Bryan Anger Bryan Anger Bryan Anger Mick Harris Adam Podlesh Adam Podlesh Adam Podlesh Chris Hanson Chris Hanson Chris Hanson Mark Royals.	
2019 2018 2017 2016 2015 2014 2013 2012 2011 2010 2009 2008 2007 2006 2005 2004	Logan Cooke	86 87 77 80 94 91 72 57 72 46 54 82 84 81	Logan Cooke       3,507         Logan Cooke       3,872         Brad Nortman       3,585         Bryan Anger       3,700         Bryan Anger       4,464         Bryan Anger       4,335         Bryan Anger       4,355         Nick Harris       3,075         Adam Podlesh       2,494         Adam Podlesh       3,017         Adam Podlesh       3,017         Adam Podlesh       2,249         Chris Hanson       2,245         Chris Hanson       3,517         Chris Hanson       3,517         Chris Hanson       3,517         Chris Hanson       3,517	Logan Cooke Logan Cooke Brad Nortman Brad Nortman Bryan Anger Bryan Anger Bryan Anger Nick Harris Adam Podlesh Adam Podlesh Chris Hanson Chris Hanson Mark Royals Chris Hanson		Logan Cooke Logan Cooke Brad Nortman. Brad Nortman. Bryan Anger Bryan Anger Bryan Anger Bryan Anger Mick Harris Adam Podlesh Adam Podlesh Adam Podlesh Chris Hanson Chris Hanson	44.5 41.3 38.9 39.5 39.5 40.5 40.5 37.8 37.2 38.3 36.6 36.9 35.5 34.8 37.6
2019 2018 2017 2016 2015 2014 2013 2012 2011 2009 2008 2007 2006 2005 2004 2003 2001 2001 2000	Logan Cooke	86877780949572724654818182	Logan Cooke       3,507         Logan Cooke       3,872         Brad Nortman       3,585         Bryan Anger       3,700         Bryan Anger       4,464         Bryan Anger       4,338         Bryan Anger       4,355         Nick Harris       3,075         Adam Podlesh       2,494         Adam Podlesh       1,785         Adam Podlesh       2,246         Chris Hanson       3,517         Chris Hanson       3,517         Chris Hanson       3,582         Chris Hanson       3,582         Chris Hanson       3,582         Chris Hanson       3,585         Chris Hanson       3,587         Bryan Barker       3,194	Logan Cooke Logan Cooke Brad Nortman Brad Nortman Bryan Anger Bryan Anger Bryan Anger Bryan Anger Adam Podlesh Adam Podlesh Adam Podlesh Chris Hanson Chris Hanson Chris Hanson Chris Hanson Chris Hanson Chris Hanson Chris Hanson Chris Hanson Chris Hanson Chris Hanson Chris Hanson	46.8 45.0 44.1 46.6 47.3 47.8 47.8 42.7 43.2 41.7 40.6 42.9 42.9 42.8 41.2 44.2 43.6 42.0	Logan Cooke Logan Cooke Brad Nortman. Brad Nortman. Bryan Anger Bryan Anger Bryan Anger Bryan Anger Nick Harris Adam Podlesh Adam Podlesh Adam Podlesh Chris Hanson Chris Hanson Mark Royals Chris Hanson Chris Hanson Chris Hanson Chris Hanson Chris Hanson Bryan Barker	
2019 2018 2017 2016 2015 2014 2013 2011 2010 2009 2008 2007 2006 2005 2004 2003 2002 2001 2000 2009	Logan Cooke	868777809495725772467282848181	Logan Cooke         3,507           Logan Cooke         3,872           Brad Nortman         3,585           Bryan Anger         3,706           Bryan Anger         4,466           Bryan Anger         4,338           Bryan Anger         4,358           Nick Harris         3,075           Adam Podlesh         2,496           Adam Podlesh         1,985           Adam Podlesh         2,245           Chris Hanson         2,926           Chris Hanson         3,517           Chris Hanson         3,517           Chris Hanson         3,582           Chris Hanson         3,583           Chris Hanson         3,517           Bryan Barker         3,194           Bryan Barker         3,260	Logan Cooke Logan Cooke Brad Nortman Brad Nortman Bryan Anger Bryan Anger Bryan Anger Bryan Anger Adam Podlesh Adam Podlesh Chris Hanson	46.8 45.0 44.1 46.6 46.3 47.5 47.8 42.7 43.8 41.9 43.2 41.9 42.9 42.9 42.9 42.9 42.9 42.0 42.0 42.0 42.0 42.0 43.0 44.1	Logan Cooke Logan Cooke Brad Nortman. Brad Nortman. Bryan Anger Bryan Anger Bryan Anger Bryan Anger Bryan Anger Bryan Anger Bryan Anger Bryan Anger Bryan Anger Bryan Anger Bryan Anger Bryan Anger Bryan Anger Bryan Anger Bryan Anger Bryan Anger Bryan Anger Bryan Barker Bryan Barker	44.5 41.3 38.9 39.5 39.5 40.5 40.9 37.8 39.2 38.3 36.6 36.9 35.5 35.5 37.6 37.1 37.1 37.1 37.1
2019 2018 2017 2016 2015 2014 2013 2012 2011 2010 2009 2008 2007 2006 2005 2004 2002 2001 2002 2001 2009 2009 2009 2009	Logan Cooke	86879491927272467246728281818281	Logan Cooke       3,507         Logan Cooke       3,872         Brad Nortman       3,585         Bryan Anger       3,706         Bryan Anger       4,464         Bryan Anger       4,335         Bryan Anger       4,355         Nick Harris       3,075         Adam Podlesh       2,449         Adam Podlesh       1,985         Adam Podlesh       1,926         Chris Hanson       2,926         Chris Hanson       3,517         Chris Hanson       3,593         Chris Hanson       3,557         Bryan Barker       3,194         Bryan Barker       3,266         Bryan Barker       3,266         Bryan Barker       3,824	Logan Cooke Logan Cooke Brad Nortman Brad Nortman Bryan Anger Bryan Anger Bryan Anger Nick Harris Adam Podlesh Adam Podlesh Chris Hanson Chris Hanson Mark Royals Chris Hanson Bryan Barker Bryan Barker Bryan Barker	46.8 45.0 44.1 46.6 46.3 47.5 45.7 47.8 42.7 43.8 41.9 43.2 41.9 42.9 42.9 42.8 41.9 42.9 42.8 41.9 42.9 42.8 41.9 42.8 42.9 42.8 43.6 42.9 43.6 43.6 45.7	Logan Cooke Logan Cooke Brad Nortman. Brad Nortman. Bryan Anger Bryan Anger Bryan Anger Bryan Anger Nick Harris. Adam Podlesh Adam Podlesh Adam Podlesh Chris Hanson Chris Hanson Chris Hanson Chris Hanson Chris Hanson Chris Hanson Chris Hanson Chris Hanson Bryan Barker Bryan Barker Bryan Barker	
2019 2018 2017 2016 2015 2014 2013 2011 2010 2009 2008 2007 2006 2005 2004 2003 2002 2001 2000 2009	Logan Cooke	86877780917272467245458181828183	Logan Cooke         3,507           Logan Cooke         3,872           Brad Nortman         3,585           Bryan Anger         3,706           Bryan Anger         4,466           Bryan Anger         4,338           Bryan Anger         4,358           Nick Harris         3,075           Adam Podlesh         2,496           Adam Podlesh         1,985           Adam Podlesh         2,245           Chris Hanson         2,926           Chris Hanson         3,517           Chris Hanson         3,517           Chris Hanson         3,582           Chris Hanson         3,583           Chris Hanson         3,517           Bryan Barker         3,194           Bryan Barker         3,260	Logan Cooke Logan Cooke Brad Nortman Bryan Anger Bryan Anger Bryan Anger Nick Harris Adam Podlesh Adam Podlesh Chris Hanson		Logan Cooke Logan Cooke Brad Nortman. Brad Nortman. Bryan Anger Bryan Anger Bryan Anger Bryan Anger Bryan Anger Bryan Anger Bryan Anger Bryan Anger Bryan Anger Bryan Anger Bryan Anger Bryan Anger Bryan Anger Bryan Anger Bryan Anger Bryan Anger Bryan Anger Bryan Barker Bryan Barker	





#### YEARLY KICK RETURN LEADERS **YEAR KICK RETURNS** KICK RETURN YARDS KICK RETURN AVG. (MIN. 25 RETURNS) 2019 Michael Walker ...... 18 Michael Walker ......411 Michael Walker ......22.8 2018 D.J. Chark ......7 D.J. Chark ...... 186 D.J. Chark ......26.6 Corey Grant ...... 19 2017 Corey Grant .......473 2016 Margise Lee ...... 18 Marqise Lee ...... 545 Marqise Lee ...... 30.3 Nick Marshall ......346 Nick Marshall ...... 13 Jordan Todman ...... 38 Jordan Todman ...... 972 Jordan Todman ......25.6 2014 Jordan Todman.....27.4 2013 Jordan Todman ...... 712 2012 Rashad Jennings ......241 Rashad Jennings ......24.1 2011 Deji Karim......27 Deji Karim......652 Deji Karim ......24.2 2010 Deji Karim......50 Deji Karim......25.0 Mike Thomas ......26 Mike Thomas ......24.8 2009 Mike Thomas .......644 2008 Brian Witherspoon ...... 52 Brian Witherspoon ...... 1,250 Brian Witherspoon ......24.0 2007 Maurice Jones-Drew ......31 Maurice Jones-Drew ...... 811 Maurice Jones-Drew ......21.6 Maurice Jones-Drew .......26.2 2006 Maurice Jones-Drew ......31 Maurice Jones-Drew ......860 2005 Derrick Wimbush......39 Derrick Wimbush.......955 Maurice Jones-Drew ......27.7 2004 Jermaine Lewis......21 Jermaine Lewis.......386 2003 David Allen ...... 41 David Allen ...... 831 David Allen ...... 20.3 2002 Elvis Joseph ...... 27 Elvis Joseph .......562 Elvis Joseph......20.8 2001 Damon Gibson.......26 Damon Gibson......511 Elvis Joseph .......25.2 2000 Shyrone Stith.......785 1999 Reggie Barlow......19 Reggie Barlow......396 Reggie Barlow......20.8 1998 Reggie Barlow......30 Reggie Barlow......747 Reggie Barlow.....24.9 1997 Willie Jackson ...... 20.4 Willie Jackson......32 Willie Jackson ...... 653 1996 Randy Jordan ...... 553 Randy Jordan.....21.3 Jimmy Smith ...... 24 1995 Jimmy Smith ...... 540

		YEARLY PUNT RETURN LEADERS	
YEAR	PUNT RETURNS	PUNT RETURN YARDS	PUNT RETURN AVG. (MIN. 15 PUNTS)
2019	Dede Westbrook23	Dede Westbrook132	Dede Westbrook5.7
2018	Dede Westbrook	Dede Westbrook266	Dede Westbrook14.0
2017	Jaydon Mickens27	Jaydon Mickens287	
2016	Rashad Greene Sr21	Rashad Greene Sr131	Rashad Greene Sr
2015	Rashad Greene Sr	Rashad Greene301	Rashad Greene Sr16.7
2014	Ace Sanders 32	Ace Sanders	Ace Sanders7.1
2013	Ace Sanders	Ace Sanders	Ace Sanders 5.6
2012	Jordan Shipley10	Jordan Shipley75	Jordan Shipley7.5
2011	Mike Thomas	Mike Thomas	Mike Thomas 4.6
2010	Mike Thomas	Mike Thomas	Mike Thomas 10.5
2009	Mike Thomas	Mike Thomas	Mike Thomas 8.4
2008	Brian Witherspoon	Brian Witherspoon	Brian Witherspoon11.3
2007	Dennis Northcutt	Dennis Northcutt240	Dennis Northcutt
2006	Alvin Pearman32	Alvin Pearman283	Alvin Pearman8.8
2005	Alvin Pearman49	Alvin Pearman410	Alvin Pearman8.4
2004	Jermaine Lewis23	Jermaine Lewis227	Jermaine Lewis9.9
2003	David Allen	David Allen 324	David Allen 12.0
2002	Bobby Shaw	Bobby Shaw310	Bobby Shaw12.4
2001	Damon Gibson	Damon Gibson333	Damon Gibson8.8
2000	Reggie Barlow29	Reggie Barlow200	Reggie Barlow6.9
1999	Reggie Barlow38	Reggie Barlow414	Reggie Barlow10.9
1998	Reggie Barlow43	Reggie Barlow555	Reggie Barlow12.9
1997	Reggie Barlow36	Reggie Barlow412	Reggie Barlow11.4
1996	Chris Hudson32	Chris Hudson348	Chris Hudson 10.9
1995	Desmond Howard	Desmond Howard246	Desmond Howard 10.3





#### WINS / LOSSES **REGULAR SEASON RECORD** MOST CONSECUTIVE HOME WINS MOST CONSECUTIVE HOME LOSSES 12/9/12 through 11/17/13.....7 176-224 9/29/96 through 11/30/97.....13 9/16/12 through 11/8/12.....5 10/17/99 through 9/17/00.....7 Seven streaks tied, last: 10/23/16 through 12/11/16......4 11/5/17 through 9/16/18......6 **HOME RECORD** 12/18/05 through 11/5/06......6 MOST CONSECUTIVE ROAD LOSSES 106-94 9/13/98 through 12/6/98......6 12/29/13 through 11/8/15.....13 MOST CONSECUTIVE ROAD WINS 10/21/12 through 10/13/13.....10 **ROAD RECORD** 10/29/95 through 11/17/96......10 9/19/99 through 12/19/99.....7 70-130 12/29/02 through 12/28/03.....9 11/20/05 through 12/25/05.....4 Three streaks tied, last: 10/27/16 through 1/1/17.......6 12/14/97 through 9/27/98......4 MOST CONSECUTIVE WINS Five streaks tied, last: 10/8/17 through 11/19/17 ......3 POSTSEASON RECORD 10/3/99 through 12/19/99.....11 MOST CONSECUTIVE LOSSES 11/24/96 through 9/22/97.....8 12/14/97 through 10/12/98.....7 12/2/12 through 10/27/13......13 HOME POSTSEASON RECORD 12/18/05 through 9/18/06.....5 10/23/16 through 12/18/16.....9 11/6/05 through 12/4/05.....5 9/6/98 through 10/12/98.....5 **AWAY POSTSEASON RECORD** 9/30/12 through 11/18/12.....7 10/29/95 through 12/17/95.....7 **SCORING** MOST POINTS ALLOWED IN A GAME **MOST POINTS SCORED - SECOND HALF** MOST POINTS SCORED IN A SEASON 9/27/15 at New England ......51 vs. Indianapolis (W, 51-16, 12/13/15).....42 2017......417 12/20/98 at Minnesota.....50 vs. San Francisco (W, 41-3, 9/12/99).....35 2007......411 11/12/95 vs. Seattle......47 vs. Oakland (W, 38-31, 12/12/10) .....31 1999......396 12/8/19 vs. Los Angeles Chargers......45 at Houston (W. 38-20, 12/24/05)......28 1997......394 09/22/13 at Seattle......45 vs. Cleveland (W, 48-0, 12/3/00) ......28 MOST POINTS ALLOWED IN FIRST QUARTER MOST POINTS SCORED IN A GAME FEWEST POINTS SCORED IN A SEASON 11/23/97 at Cincinnati......21 2011......243 12/13/15 vs. Indianapolis......51 9/8/19 vs. Kansas City.....17 12/23/07 vs. Oakland ......49 2018......245 10/15/17 vs. L.A. Rams......17 12/3/00 vs. Cleveland......48 2013......247 12/29/13 at Indianapolis......17 12/17/17 vs. Houston......45 2014......249 11/23/08 vs. Minnesota ......17 11/1/98 at Baltimore......45 11/4/07 at New Orleans......17 **MOST POINTS SCORED - FIRST QUARTER** MOST POINTS ALLOWED IN SECOND QUARTER **FEWEST POINTS SCORED IN A GAME** vs. Philadelphia (W. 38-21, 10/12/97).....21 10/25/98 at Denver .....24 10/11/09 at Seattle......0 at New Orleans (L, 24-41, 11/4/07).....17 10/27/16 at Tennessee.....24 12/26/04 vs. Houston.....0 vs. Tennessee (W, 40-13, 1/1/06).....17 Seven times, last: 11/29/15 vs. San Diego.....21 at Baltimore (L, 36-39, 9/10/00) ......17 12/17/95 at Detroit ......0 9/8/13 vs. Kansas City......2 at Tennessee (W, 30-24, 11/2/97).....17 MOST POINTS ALLOWED IN THIRD QUARTER 15 times, last: 11/3/19 vs. Houston ......3 11/24/19 at Tennessee......28 **MOST POINTS SCORED - SECOND QUARTER** 9/17/17 at Tennessee......17 FEWEST POINTS ALLOWED IN A SEASON vs. Tampa Bay (W, 41-14, 12/11/11) ......28 9/27/15 at New England ......17 1999......217 at Baltimore (W, 45-19, 11/1/98).....28 12/17/06 at Tennessee......17 2017 ......268 vs. Buffalo (W, 34-31, 10/25/15).....27 9/21/03 at Indianapolis......17 vs. Houston (W, 45-7, 12/17/17) ......24 2005......269 at Detroit (W, 38-14, 11/9/08) .....21 MOST POINTS ALLOWED IN FOURTH QUARTER vs. Pittsburgh (W, 21-3, 9/9/01).....21 10/7/12 vs. Chicago......28 12/20/98 at Minnesota.....24 MOST POINTS SCORED - THIRD QUARTER FEWEST POINTS ALLOWED IN A GAME Six times, last: 12/24/17 at San Francisco......21 vs. Seattle (W, 30-24, 12/10/17).....21 vs. Indianapolis (W, 6-0, 12/2/18) ......0 vs. Indianapolis (W, 51-16, 12/13/15).....21 at Indianapolis (W, 27-0, 10/22/17).....0 MOST POINTS IN A GAME, BOTH TEAMS vs. Oakland (W, 38-81, 12/12/10).....21 vs. New York Jets (W, 41-0, 10/8/06) ......0 vs. Cincinnati (W, 30-13, 11/11/01).....21 12/6/15; Jaguars (39) at Tennessee (42) ......81 vs. Pittsburgh (W, 9-0, 9/18/06) ......0 11/18/12; Jaguars (37) at Houston (43) .....80 vs. Cleveland (W. 48-0, 12/3/00) ......21 vs. Houston (W, 27-0, 12/7/03) ......0 12/24/17: Jaguars (33) at San Francisco (44) .......77 vs. Cleveland (W, 48-0, 12/3/00) ......0 MOST POINTS SCORED - FOURTH QUARTER 11/12/95; Jaguars (30) vs. Seattle (47).....77 vs. Cincinnati (W, 13-0, 9/17/00) ......0 at Baltimore (W, 30-23, 11/28/99).....23 **FEWEST POINTS IN A GAME, BOTH TEAMS** MOST POINTS ALLOWED IN A SEASON vs. Indianapolis (W, 51-16, 12/13/15) .....21 vs. Houston (W, 37-17, 10/14/07) ......21 12/2/18; Jaguars (6) vs. Indianapolis (0)....................6 2013......449 at Houston (W, 38-20, 12/24/05).....21 9/18/06; Jaguars (9) vs. Pittsburgh (0).....9 2015......448 vs. Indianapolis (L, 31-41, 12/10/95) .....21 11/14/99; Jaguars (6) vs. Baltimore (3).....9 2012......444 9/18/05; Jaguars (3) at Indianapolis (10)......13 2010 419 **MOST POINTS SCORED - FIRST HALF**



at Baltimore (W, 45-19, 11/1/98)......42 vs. Houston (W, 45-7, 12/17/17) ......31

vs. N.Y. Jets (W, 41-0, 10/8/06)......28

9/17/00; Jaguars (13) vs. Cincinnati (0)......13

9/3/95; Jaguars (3) vs. Houston (10)......13



## SCORING

MOST POINTS IN THE FIRST QUARTER, BOTH TE	AMS
11/4/07; Jaguars (17) at New Orleans (17)	31 28 24
11/2/97; Jaguars (17) at Tennessee (7)	24
MOST POINTS IN THE SECOND QUARTER, BOTH TE	AMS
10/25/15; Jaguars (27) vs. Buffalo (10)	35 35
MOST POINTS IN THE THIRD QUARTER, BOTH TEA	AMS
11/24/19; Jaguars (8) at Tennessee (28)	31 28 28 24
MOST POINTS IN THE FOURTH QUARTER, BOTH TE	AMS
12/6/15; Jaguars (20) at Tennessee (21)	36 35
MOST TOUCHDOWNS SCORED IN A SEASO	ON
2007       2017       1998       2015       1997	47 47 44
MOST TOUCHDOWNS SCORED IN A GAM	E
vs. Indianapolis (W, 51-16, 12/13/15)vs. Oakland (W, 49-11, 12/23/07)	7
MOST TOUCHDOWNS ALLOWED IN A SEAS	ON
2013	
0045	F 4

MOST TOUCHDOWNS ALLOWED IN A GAME
11 times, last: vs. L.A Chargers (L, 45-10, 12/8/19)......6

MOST EXTRA POINTS SCORED IN A SEASON
200746
199845
201041 200641
199741
MOST EXTRA POINTS SCORED IN A GAME
12/23/07 vs. Oakland7
-our times, last: 12/17/17 vs. Houston6
MOST EXTRA POINTS ALLOWED IN A SEASON
201353
2015
2012
199545
MOST EXTRA POINTS ALLOWED IN A GAME
Nine times, last: 12/8/19 at Tennessee6
MOST TWO-POINT CONVERSIONS SCORED IN A SEASON
19965
1999, 2004, 20194
MOST TWO-POINT CONVERSIONS SCORED IN A GAME
11/28/99 at Baltimore2
MOST TWO-POINT CONVERSIONS ALLOWED IN A SEASON
20073
Seven times, last: 20192
MOST TWO-POINT CONVERSIONS ALLOWED IN A GAME
n 25 games1
MOST FIELD GOALS SCORED IN A SEASON
201933
31 199731
201730
199630
MOST FIELD GOALS SCORED IN A GAME
Five times, last: 10/10/10 at Buffalo5
MOST FIELD GOALS ALLOWED IN A SEASON
201638
201236
201431
MOST FIELD GOALS ALLOWED IN A GAME
12/1/02 vs. Pittsburgh6
10/8/00 vs. Baltimore5
9/22/96 at New England5

MOST DEFENSIVE TDS IN A SEASON
2017       7         1999       4         2015       3         2014       3         2011       3         2008       3         2007       3
MOST DEFENSIVE TDS IN A GAME
10/8/17 at Pittsburgh       2         10/25/15 vs. Buffalo       2         11/30/14 vs. New York Giants       2         12/11/11 vs. Tampa Bay       2         9/12/99 vs. San Francisco       2         33 times, last: 12/30/19 vs. Indianapolis       1
MOST OPPONENT DEFENSIVE TDS IN A SEASON
2015       7         2014       5         2012       5         1996       4         2004       4         2013       4
MOST OPPONENT DEFENSIVE TDS IN A GAME
12/17/06 at Tennessee
MOST SPECIAL TEAMS RETURN TDS IN A SEASON
1999
MOST SPECIAL TEAMS RETURN TDS IN A GAME
15 times, last: 12/16/18 vs. Washington1





### **SCORING**

LARGEST MARGIN OF VICTORY		
12/3/00 vs. Cleveland (48-0)	41	
12/23/07 vs. Oakland (49-11)		
LARGEST MARGIN OF DEFEAT		
12/17/95 at Detroit (44-0) 10/11/09 at Seattle (41-0)	41	
12/20/98 at Minnesota (50-10)	38	

LUNGEST SCORING DRIVE (TARDS)	
10/8/17 at Pittsburgh (3 plays, TD)	
10/31/99 at Cincinnati (9 plays, TD)	98
11/11/18 at Indianapolis (5 plays, TD)	97
9/3/00 at Cleveland (15 plays, TD)	
Three times, last: 12/5/17 vs. Cincinnati (15 plays, TD)	96

## LONGEST SCORING DRIVE (PLAYS)

12/16/07 at Pittsburgh (74 yards, TD)	20
Six times, last 10/20/13 vs. San Diego (68 yard	

### **LONGEST SCORING DRIVE (TIME)**

9/21/08 at Indianapolis (18 plays, 82 yds., FG)	12:18
9/23/07 at Denver (18 plays, 80 yds., TD)	11:44
12/2/07 at Indianapolis (16 plays, 84 yds., TD)	11:10
10/7/07 at Kansas City (18 plays, 77 yds., FG)	10:55
09/29/19 at Denver (16 plays, 75 yards, TD)	10:24



### POSSESSION / FIRST DOWNS

HIGHEST TIME OF POSSESSION	N
12/17/06 at Tennessee 10/18/09 vs. St. Louis	44:22 42:12
11/14/04 vs. Detroit	
HIGHEST OPPONENT TIME OF POSSE	SSION
9/16/12 vs. Houston	39:48
LOWEST TIME OF POSSESSION	N
9/16/12 vs. Houston	16:43
12/28/14 at Houston 11/1/09 at Tennessee	20:12 20:17
LOWEST OPPONENT TIME OF POSSI	ESSION
12/17/06 at Tennessee 10/18/09 vs. St. Louis	
11/1//0/ vs Detroit	18.14

MOST FIRST DOWNS - SEASON	
017	
999	
010	
007	
995	325
MOST FIRST DOWNS - GAME	
0/20/96 at St. Louis	36
0/18/09 vs. St. Louis	
2/24/17 at San Francisco	32
hree times, last: 12/24/05 at Houston	30
FEWEST FIRST DOWNS - SEASON	
2011	251
2012	
2014	
2013	
2002	275
FEWEST FIRST DOWNS - GAME	
12/30/18 at Houston	6
12/26/04 vs. Houston	6
9/14/14 at Washington	8
9/19/04 vs. Denver	8
MOST FIRST DOWNS ALLOWED - SEA	SON
2012	
2015	
2013	
2019	
2014	330
MOST FIRST DOWNS ALLOWED - GA	ME
11/18/12 at Houston	
9/27/15 at New England	
9/14/14 at Washington	
11/4/07 at New Orleans	32
10/2/11 vs. New Orleans	
FEWEST FIRST DOWNS ALLOWED - SE	
1999	
2000	
2017	257

FEWEST FIRST DOWNS ALLOWED -	GAME
12/3/00 vs. Cleveland	5 7
MOST FIRST DOWNS, BOTH TEAMS -	- GAME
12/24/17, Jaguars (32) at San Francisco (20 11/18/12, Jaguars (17) at Houston (39) (OT 10/7/18, Jaguars (29) at Kansas City (26) 11/24/96, Jaguars (23) at Baltimore (29) (0 11/21/99, Jaguars (30) vs. New Orleans (20	56 55 OT)52
FEWEST FIRST DOWNS, BOTH TEAMS	S - GAME
11/14/99, Jaguars (9) vs. Baltimore (13) 11/27/11, Jaguars (14) vs. Houston (9) 9/3/95, Jaguars (10) vs. Houston (14)	23
MOST FIRST DOWNS RUSHING - SE	
2010	1/0
2007	127 127 118
2006	127 127 118 116
2006	127118116 GAME1616
2006	127118116 GAME16161515
2006	
2006	






## FIRST DOWNS

MOST FIRST DOWNS PASSING - S	EASON
2015 1996 2016	208
1999 Two times: 2017, 2000	
FEWEST FIRST DOWNS PASSING -	SEASON
2011       2006       1998       2014       1995	147 153 154
MOST FIRST DOWNS PASSING -	GAME
10/20/96 at St. Louis	22
FEWEST FIRST DOWNS PASSING	- GAME
12/26/04 vs. Houston 12/16/18 vs. Washington	2

MOST FIRST DOWNS, FEMALIT	- SLASUN
2016	39
2017	38
2012	36
2005	34
2014	31
MOST FIRST DOWNS, PENAL	ΓY - GAME
12/5/13 vs. Houston	7
12/2/12 at Buffalo	7
11/25/18 at Buffalo	6
11/15/15 at Baltimore	6
FEWEST FIRST DOWNS, PENALT	TY - SEASON
2002	14
2009	16
2000	16
1997	18
2006	19







TOTAL NET YARDS			
MOST NET YARDS GAINED - SEASON	MOST NET YARDS ALLOWED - SEASON	MOST NET YARDS GAINED, BOTH TEAMS - SEASON	
20175,855	20126,088	201511,581	
19965,760	2013	2019 11,475	
2007 5,719	2019	201011,409	
2000 5,690		2009	
1999		2012	
MOST NET YARDS GAINED - GAME	MOST NET YARDS ALLOWED - GAME	MOST NET YARDS GAINED, BOTH TEAMS GAME	
10/20/96 at St. Louis538	11/18/12 at Houston	11/18/12, Jaguars (458) at Houston (653) 1,111 11/4/07, Jaguars (432) at New Orleans (538)970	
9/20/98 vs. Baltimore519	11/4/07 at New Orleans538 12/27/15 at New Orleans537	10/6/19, Jaguars (507) at Carolina (445)952	
10/22/17 at Indianapolis518	9/25/00 at Indianapolis533	12/27/15, Jaguars (412) at New Orleans (537) 949	
10/6/19 at Carolina507	9/21/14 vs Indianapolis	10/7/18, Jaguars (502) at Kansas City (424)926	
9/30/18 vs. N.Y. Jets503			
FEWEST NET YARDS GAINED - SEASON	FEWEST NET YARDS ALLOWED SEASON	FEWEST NET YARDS GAINED, BOTH TEAMS SEASON 2011	
20114,149	1999	2005 9.804	
19954,495	•	2018	
2014	2005 4,655	20019,91	
20134,701		19999,92	
20124,788	2000		
FEWEST NET YARDS GAINED - GAME	FEWEST NET YARDS ALLOWED GAME	FEWEST NET YARDS GAINED, BOTH TEAMS GAMI	
9/16/12 vs. Houston	12/3/00 vs. Cleveland53	10/24/11, Jaguars (205) vs. Baltimore (146)351	
12/30/18 at Houston	12/17/06 at Tennessee98	11/14/99, Jaguars (132) vs. Baltimore (242)374	
12/26/04 vs. Houston	12/7/03 vs. Houston124	9/3/95, Jaguars (146) vs. Houston (240)	
9/3/95 vs. Houston146	10/24/11 vs. Baltimore146	10/3/99, Jaguars (204) at Pittsburgh (216)	
7/ 3/ 73 VS. 110dSt011140	11/5/17 vs. Cincinnati148	12/23/18, Jaguars (244) at Miami (183)427	
	PASSING		
MOST NET VARRE RACCING CEASON	FEWEST NET YARDS PASSING ALLOWED SEASON	MOST ODOSS VADDS DASSING SEASON	
MOST NET YARDS PASSING SEASON 19964.110	FEWEST NET TARDS PASSING ALLOWED SEASON	MOST GROSS YARDS PASSING SEASON	
20154.108	20172,718	20154,428	
20193,760	19992,890	1996	
2016	2,946	20194,023	
19973,704	2006	2000	
·		·	
MOST NET YARDS PASSING GAME	FEWEST NET YARDS PASSING ALLOWED GAME	MOST GROSS YARDS PASSING GAME	
10/20/96 at St. Louis420	12/3/00 vs. Cleveland9	9/22/96 at New England (OT)432	
9/22/96 at New England (OT)413	10/8/06 vs. New York Jets45	10/7/18 at Kansas City430	
10/7/18 at Kansas City401	9/24/17 vs. Baltimore	10/20/96 at St. Louis421 9/30/18 vs. N.Y. Jets388	
12/24/17 at San Francisco	12/7/03 vs. Houston54 12/17/06 at Tennessee57	9/10/00 at Baltimore386	
9/30/18 vs. N.Y. Jets377		7/ 10/ 00 at Dattillore	
FEWEST NET YARDS PASSING SEASON	MOST NET YARDS PASSING, BOTH TEAMS SEASON	FEWEST GROSS YARDS PASSING SEASON	
2011 2,179	2015	20112,510	
2002 2,762	20197,538 19967,414	2002 3,019	
19952,790	2013	2006	
2,882	2012	1995	
20143,001		2004	
FEWEST NET YARDS PASSING GAME	MOST NET YARDS PASSING, BOTH TEAMS GAME	FEWEST GROSS YARDS PASSING GAME	
12/16/18 vs. Washington20	11/18/12, Jaguars (372) at Houston (504)	12/26/04 vs. Houston54	
12/26/04 vs. Houston31	11/4/07, Jaguars (344) at New Orleans (435) 779	12/16/18 vs. Washington57	
9/3/95 vs. Houston45	12/27/15, Jaguars (347) at New Orleans (402) 749	9/3/95 vs. Houston69	
9/16/12 vs. Houston52	9/8/19, Jaguars (347) vs. Kansas City (378) 725	12/8/02 vs. Cleveland73	
9/26/10 vs. Philadelphia52	10/7/18, Jaguars (401) at Kansas City (298) 699	9/16/12 vs. Houston76	
MOST NET YARDS PASSING ALLOWED SEASON	FEWEST NET YARDS PASSING, BOTH TEAMS SEASON	MOST GROSS YARDS PASSING ALLOWED SEASON	
2015	20115,520	201J	
20104,004		20104.193	
20133,962		20134.187	
2014		2014	
2012	20186,222	20194,088	
MOST NET YARDS PASSING ALLOWED GAME	FEWEST NET YARDS PASSING, BOTH TEAMS GAME	MOST GROSS YARDS PASSING ALLOWED GAME	
11/18/12 at Houston504		/ /	
9/25/00 at Indianapolis440		11/4/07 at New Orleans445	
11/4/07 at New Orleans435	12/18/18, Jaguars (20) vs. Washington (136) 156	9/25/00 at Indianapolis440	
12/27/15 at New Orleans402		11/17/13 vs. Arizona419	
11/17/12 vs. Arizona (02	10/2/00 laguage (00) at Ditteburgh (00) 170	12/27/15 at New Orleans (11	





		PASSING	
1005   3.273   3.275	FEWEST GROSS YARDS PASSING ALLOWED SEASON	MOST PASS COMPLETIONS GAME	MOST INTERCEPTIONS THROWN SEASON
1005   3.223   01/10/04 at San Diego   36   1996   2.29   2.20	2017 3.07/		2013. 201921
1999   3.25   10   17   18   18   18   18   19   19   19   19		10/10/04 at San Diego36	·
100   100		10/7/18 at Kansas City33	
### REWEST GROSS YARDS PASSING ALLOWED - GAME  #### FEWEST FASS COMPLETIONS - SEASON  ### 1/17/79 at Part Indianapolis - SEASON  ### 1/17/79 at Part India		10/27/16 at Tennessee33	
FEWEST GROSS YARDS PASSING ALLOWED - GAME 1/3/30 vs. Cleveland 1/3/30 vs. Cleveland 1/3/30 vs. Cleveland 1/3/30 vs. Cleveland 1/3/30 vs. Cleveland 1/3/30 vs. New York Jets			
12/3/10 vs. Circeland   32   2006   2.68   2007   2008   2009	2018		MOST INTERCEPTIONS THROWN GAME
12/3/10 vs. Cleveland	FEWEST GROSS YARDS PASSING ALLOWED GAME		10/20/96 at St. Louis5
97/24/17 vs. Baltimore	12/3/00 vs Claveland 33		Six times, last: 10/7/18 at Kansas City4
10/8/10k vs. New York Jets		2002268	FEWEST INTEROFRICIONS TUROWN CEASON
12/7/03 vs. Houston	·	1998269	FEWEST INTERCEPTIONS THROWN - SEASON
MOST PASSING ATTEMPTS - SEASON		1995275	2005
MOST PASSING ATTEMPTS - SEASON   10/12/02 at Tennessee   10/27 of at Tampa Bay   7   2009   2015   2015   2016   2016   2016   2017   2019		EEWEST DASS COMPLETIONS CAME	2007, 20198
MOST PASSING ATTEMPTS - SEASON   10/28/07 at Tampas Bay.   7   2009   2019   2019   3   3   4   2015   3   3   4   2015   3   2017   2006, 20018   2006			
2015	MOST PASSING ATTEMPTS SEASON		200910
MOST PASS COMPLETIONS, OPPONENT - SEASON   2017   2006, 20017   2007, 2007	2016 626		MOST INTEROSPITIONS TUROWAN OPPONENT. SEASON
2013		-	MUST INTERCEPTIONS THROWN, UPPONENT - SEASON
2019		MOST PASS COMPLETIONS, OPPONENT SEASON	2017
MOST PASSING ATTEMPTS - GAME		2015390	
MOST PASSING ATTEMPTS - GAME   2001   3.54   2004   2004   2004   2004   2004   2004   2004   2004   2004   2004   2004   2005			
MOST PASSING ATTEMPTS - GAME   10/710 at Kansas City			
10/71/0 at Flanessee	MOST PASSING ATTEMPTS GAME		
10/21/16 at Tennessee	10/F/10 -+ 1/ Oits:		200410
10/10/4 at San Diego			LACOT INTERCEPTION OF THE CAME APPROVED TO A LACOT
10/18/15 vs. Houston.   53   1/18/12 at Houston.   43   10/31/9 at Pittsburgh.   10/31/9 at Pi		MOST PASS COMPLETIONS, OPPONENT - GAME	MOST INTERCEPTIONS THROWN, OPPONENT - GAME
10/20/96 at St. Louis   52		11/10/12 at Houston /2	10/9/17 at Dittsburgh
FEWEST PASSING ATTEMPTS - SEASON   2006			
10/31/10 at Dallas   34   2002   446   446   2002   446   446   2002   446   446   2002   446   446   2002   446   446   2002   446   446   2008   446   2008   2005   285   2016   2010   20	10/20/96 at St. Louis52		10/31/10 dt Ddttd5
2006. 466 2007. 2010. 2011 469 2008. 4682 2009. 4682 FEWEST PASSING ATTEMPTS - GAME 10/13/02 at Tennessee. 13 10/8/17 at Pittsburgh. 14 12/8/02 vs. Cleveland. 14 12/8/02 vs. Cleveland. 14 12/8/02 vs. Cleveland. 14 12/9/02 vs. NY. Jets 57 2016. 551 2013 551 2013 551 2014 MOST PASSING ATTEMPTS, OPPONENT - SEASON 2015. 40  MOST PASSING ATTEMPTS, OPPONENT - GAME 11/8/12 at Houston 551 11/18/12 at Houston 551 11/18/	FEWEST PASSING ATTEMPTS SEASON		FELLECT INTEROFPTION OF THROUGH A OPPONIENT. CEACON
2002		10/31/10 at Dallas34	FEWEST INTERCEPTIONS THROWN, UPPONENT - SEASON
1998.		FEWEST PASS COMPLETIONS OPPONENT - SEASON	2014
Three times: 2007, 2010, 2011		·	
The times   Table   The times   Table   Tabl			
10/13/02 at Tennessee			
10/13/02 at Tennessee	FEWEST PASSING ATTEMPTS GAME		
10/8/17 at Pittsburgh.			2013, 2018
12/10/06 vs. Indianapolis		1999291	1400T TIL 4TO 0 104/TD 0 7 100 1
12/8/02 vs. Cleveland			MOST TIMES SACKED - SEASON
1/3/10 at Cleveland		FEWEST PASS COMPLETIONS, OPPONENT - GAME	2017
12/3/00 vs. Cleveland		1/3/10 at Cleveland 7	
1/17/96 at Pittsburgh			
Most Touchdown Passes - Season	<b>MOST PASSING ATTEMPTS, OPPONENT SEASON</b>	11/17/04 at Dittchurgh 7	
MOST TOUCHDOWN PASSES - SEASON   MOST TIMES SACKED - GAME		11/17/70 at Fittsburgil	
MOST TIMES SACKED - GAME   MOST TIMES SACKED - GAME		MOCT TO LICUDOWN DACCEC CEACON	2018
2013		MUST TUUCHDUWN PASSES - SEASUN	MOST TIMES SACKED - GAME
2001		201535	
MOST PASSING ATTEMPTS, OPPONENT - GAME   12/5/13 vs. Houston			9/14/14 at Washington1
Three times: 1998, 2016, 2019   12/14/14 at Baltimore   12/16/01 at Cleveland   12/9/01 at Cleveland   19/9/01 a			1/3/16 at Houston
12/5/13 vs. Houston	MOST PASSING ATTEMPTS, OPPONENT GAME		10/1//1/ -+ D-I+:
10/8/17 at Pittsburgh	12/5/13 vs. Houston58	7111 CC 3111C3. 1770, 2010, 201724	12/16/01 at Cleveland
11/18/12 at Houston	10/8/17 at Pittsburgh55	MOST TOUCHDOWN PASSES - GAME	12/9/01 at Cincinnati
12/2/18 vs. Indianapolis       52         11/10/02 vs. Washington       51         FEWEST PASSING ATTEMPTS, OPPONENT - SEASON         2008       458         2008       465         2005       482         2004       497         2018       497         1/3/10 at Cleveland       11         1/3/10 at Cleveland       11         1/2/30/12 at Tennessee       15         1/1/0/06 at Tennessee       15         1/1/10/06 at Tennessee       15         Three times, last: 10/1/00 vs. Pittsburgh       16	· , · ,		
11/10/02 vs. Washington			
Most touchdown Passes, opponent - Season   2008		Nine times, last: 9/16/18 vs. New England4	MUST TIMES SACKED, UPPUNENT - SEASON
MOST TOUCHDOWN PASSES, OPPONENT - SEASON   2017   1997   2005, 2019   2005, 2019   2005, 2019   2005, 2019   2005, 2019   2005, 2019   2006, 2019   2007, 2019			19995
2000		MOST TOUCHDOWN PASSES, OPPONENT - SEASON	
2008			1007
2004			2005 2010
2018	2005482	Three times: 1995, 2009, 201028	, 2000, 2017
FEWEST PASSING ATTEMPTS, OPPONENT GAME       9/22/13 at Seattle	2004497		MOST TIMES CACKED OPPONISHT CAME
7/2/13 at Seattle	2018499	MOST TOUCHDOWN PASSES, OPPONENT - GAME	MUST TIMES SACKED, UPPUNENT GAME
1/3/10 at Cleveland       11       11/18/12 at Houston       5       10/22/17 at Indianapolis       9/19/19 vs. Tennessee       9/19/19 vs. Tennessee       9/19/19 vs. Tennessee       11/7/99 at Atlanta	FEWEST PASSING ATTEMPTS, OPPONENT GAME	9/22/13 at Seattle	5 9/10/17 at Houston1
17/3/10 at Cleveland			
12/30/12 at Tennessee			9/19/19 vs. Tennessee
Three times, last: 10/1/00 vs. Pittsburgh			11/7/00 at Atlanta
Time times, tast. 16/1/30 v3.1 httsburgh			,
MOST PASS COMPLETIONS SEASON	Ihree times, last: 10/1/00 vs. Pittsburgh16	11 times, tast. 12/0/17 vs. L.A. Unargers	<b>.</b>
	MOST PASS COMPLETIONS SEASON		





FEWEST TIMES SACKED - SEASON		
2017	28 30 31	
FEWEST TIMES SACKED, OPPONENT - SEASON		
2009       1995       2012       2003       2010	17 20 24	

MOST CONSECUTIVE GAMES WITH A PASSING	ΓD
12/18/14 vs. Ten 12/27/15 at N.O	
9/10/95 at Cin 12/10/95 vs. Indianapolis	
11/30/03 vs. T.B 10/24/04 at Ind	.12

**PASSING** 

MOST CONSECUTIVE GAMES WITH A PASSING TD,	OPPONENT
12/16/07 at Pit 11/16/08 vs. Ten	13
9/20/98 vs. Bal 12/20/98 at Minn	13

RUSHING

MOST 300-YARD PASSING GAMES I	BY AN INDIVIDUAL - SEASON
2015 (B. Bortles)	6
1996 (M. Brunell)	6
2016 (B. Bortles)	5
2018 (B. Bortles)	4
2017 (B. Bortles)	4

MOST RUSHING YARDS - SEAS	ON
2006	2,541 2,395 2,391 2,262
MOST RUSHING YARDS - GAM	IE
12/10/06 vs. Indianapolis	269 258 244
FEWEST RUSHING YARDS - SEA	SON
2013	1,369 1,473 1,600
FEWEST RUSHING YARDS - GA	ME
10/2/05 vs. Denver	25 26 29
MOST RUSHING YARDS ALLOWED -	SEASON
2012 2019 2013 2002 2014	2,229 2,108 2,071

1/22/10 at New England (OT)	
MOST RUSHING YARDS ALL	OWED - SEASON
2012	2,229 2,108 2,071
MOST RUSHING YARDS AL	LOWED - GAME
11/1/09 at Tennessee	285 282 264
FEWEST RUSHING YARDS AL	LOWED - SEASON
2003	1,444 1,460

FEWERT BURNING VARRE ALLOWER	
FEWEST RUSHING YARDS ALLOWED - G	AME
10/7/07 at Kansas City 11/20/16 at Detroit	14
11/17/13 vs. Arizona	14
11/20/06 vs. N.Y. Giants Two times, last: 11/18/18 vs. Pittsburgh	25 26
TWO times, tast. Try 10/ 10 vs. Fittsbargir	20
MOST RUSHING YARDS, BOTH TEAMS - S	EASON
2010	
2002	
2017	
19982006	
MOST RUSHING YARDS, BOTH TEAMS -	GAME
11/1/09, Jaguars (217) at Tennessee (305)	
1/2/11, Jaguars (198) at Houston (244)	
10/6/19, Jaguars (149) at Carolina (285) 10/1/17, Jaguars (175) at N.Y. Jets (256)	
10/30/05, Jaguars (221) at St. Louis (200)	
FEWEST RUSHING YARDS, BOTH TEAMS - S	
•	
2015	
2016	. ,
2013	
1996	.,
FEWEST RUSHING YARDS, BOTH TEAMS -	
11/17/13, Jaquars (32) vs. Arizona (14)	46
11/20/16, Jaguars (83) at Detroit (14)	
12/3/01, Jaguars (62) vs. Green Bay (37)	99
11/20/05, Jaguars (49) at Tennessee (63)	
12/2/18, Jaguars (79) vs. Indianapolis (41)	120
MOST RUSHING ATTEMPTS - SEASO	N

FEWEST RUSHING ATTEMPTS -	SEASON
2015	354
2012	
2014	
2001	372
FEWEST RUSHING ATTEMPTS	- GAME
11/17/19 at Indianapolis	0
9/14/14 at Washington	10
MOST RUSHING ATTEMPTS, OPPONE	NT - SEASON
2012	545
2013	
1995	
2014	
2002	487
MOST RUSHING ATTEMPTS, OPPON	ENT GAME
1/3/10 at Cleveland	
11/1/09 at Tennessee	
9/9/07 vs. Tennessee	
9/16/12 vs. Houston	
12/2/12 at Buffalo	
FEWEST RUSHING ATTEMPTS, OPPONE	
1999	
2007	
2010	
2006	
2008	
FEWEST RUSHING ATTEMPTS, OPPOI	NENT - GAME
10/7/07 at Kansas City	
11/18/18 vs. Pittsburgh	
11/7/99 at Atlanta	
10/24/11 vs. Baltimore	
9/11/11 vs. Tennessee	13
10/5/03 vs. San Diego	
HIGHEST RUSHING AVERAGE -	
2006	
2010	
2002	
2007	4.58 4.54





#### RUSHING

LOWEST RUSHING AVERAGE - SEASON	HIGHEST RUSHING AVERAGE, OPPONENT GAME
2013       3.33         1997       3.79         2012       3.82         1996       3.83         2005       3.90	10/6/19 at Carolina (27 att., 285 yds.)
HIGHEST RUSHING AVERAGE - GAME	LOWEST RUSHING AVERAGE, OPPONENT SEASON
11/1/09 at Tennessee (16 att., 217 yds.)	2003       3.18         2001       3.43         2006       3.48         2015       3.68         1997       3.81
LOWEST RUSHING AVERAGE GAME	LOWEST RUSHING AVG., OPPONENT - GAME
10/2/05 vs. Denver (11 att., 12 yds)1.09	11/17/13 vs. Arizona (24 att., 14 yds.)0.58
9/22/97 vs. Pittsburgh (26 att., 40 yds.)	11/20/16 at Detroit (21 att., 14 yds.)
9/22/97 vs. Pittsburgh (26 att., 40 yds.)	11/20/16 at Detroit (21 att., 14 yds.)
9/22/97 vs. Pittsburgh (26 att., 40 yds.)1.54 11/20/05 at Tennessee (30 att., 49 yds.)1.63 10/1/00 vs. Pittsburgh (16 att., 26 yds.)1.63	11/20/16 at Detroit (21 att., 14 yds.)
9/22/97 vs. Pittsburgh (26 att., 40 yds.)	11/20/16 at Detroit (21 att., 14 yds.)

HIGHEST RUSHING AVERAGE, OPPONENT	GAME
10/6/19 at Carolina (27 att., 285 yds.)	10.5
12/6/18 at Tennessee (32 att., 264 yds.)	8.25
10/1/17 at N.Y. Jets (32 att., 256 yds.)	8.00
11/17/19 at Indianapolis (36 att., 264 yds.)	7.33
9/15/13 at Oakland (34 att., 226 yds.)	6.6
LOWEST RUSHING AVERAGE, OPPONENT SE	ASON
2003	3.18
2001	3.43
2006	

LOWEST RUSHING AVG., OPPONENT - GAME	
0153.6	
0033.	
LOWEST RUSHING AVERAGE, OPPONENT SEASON	
7 13/ 13 at Oakland (34 att., 220 yds.)	

	MOST CONSECUTIVE CAMES WITH A ROSHING TE
LOWEST RUSHING AVG., OPPONENT - GAME	11/12/06 vs. HOU - 12/31/06 at K.C8
11/17/13 vs. Arizona (24 att., 14 yds.)	11/21/99 vs. N.O 9/3/00 at CLE
11/8/15 at N.Y. Jets (28 att., 29 yds.)1.04 9/14/03 vs. Buffalo (32 att., 43 yds.)1.34	MOST CONSECUTIVE GAMES WITH A RUSHING TD, OPPONENT
MOST RUSHING TOUCHDOWNS - SEASON	12/20/15 vs. ATL - 10/27/16 at TEN10 11/17/02 vs. WAS - 12/29/02 at IND7
200623	

1998, 2002, 2009	19
MOST RUSHING TOUCHDOWNS, OPPO	ONENT - SEASON
2019	23
2013	20
2010, 2012	19

RECEPTIONS

MOST RUSHING TOUCHDOWNS - GAME	
12/3/00 vs. Cleveland 10/12/97 vs. Philadelphia	5
MOST RUSHING TOUCHDOWNS, OPPONENT - GA	\ME
Six times, last: 11/24/19 at Tennessee	4
MOST 100-YARD RUSHING GAMES, INDIVIDUAL - SEAS	ON
2000 2003, 20101998, 2011	7
MOST CONSECUTIVE GAMES WITH A RUSHING	TD
11/12/06 vs. HOU - 12/31/06 at K.C 11/21/99 vs. N.O 9/3/00 at CLE 11/11/07 at TEN - 12/23/07 vs. OAK 7/8/02 vs. IND - 10/27/02 vs. HOU	8 7
MOST CONSECUTIVE GAMES WITH A RUSHING TD, OPPON	
12/20/15 vs. ATL -  10/27/16 at TEN 11/17/02 vs. WAS - 12/29/02 at IND	10

### MOST RECEPTIONS - SEASON 2016......369 2019......364 2015......355 2013 ......349 MOST RECEPTIONS - GAME 10/20/96 at St. Louis......37 10/10/04 at San Diego ......36 11/17/19 at Indianapolis......33 10/7/18 at Kansas City......33 10/27/16 at Tennessee......33 FEWEST RECEPTIONS - SEASON 2011......240 2006......266 2002......268 1998......269 1995......275 FEWEST RECEPTIONS - GAME 10/13/02 at Tennessee......7 10/28/07 at Tampa Bay......7 10/8/17 at Pittsburgh......8 12/10/06 vs. Indianapolis......8 9/19/04 vs. Denver .....8 MOST RECEPTIONS, OPPONENT - SEASON 9/10/00 at Baltimore......386 2001, 2013......354

MOST RECEPTIONS, OPPONENT - GAME	
11/18/12 at Houston	35 34
Six times, last: 12/2/18 vs. Indianapolis	33
FEWEST RECEPTIONS, OPPONENT - SEASON	
2000     25       2005     26       2017     26       1996     29	35 39
FEWEST RECEPTIONS, OPPONENT - GAME	
1/3/10 at Cleveland 12/3/00 vs. Cleveland 11/17/96 at Pittsburgh Three times, last: 11/25/18 at Buffalo	.7 .7
MOST RECEIVING YARDS - SEASON	
2015	57 23 47
MOST RECEIVING YARDS - GAME	
9/22/96 at New England (0T)	30 21

FEWEST RECEIVING YARDS - SEASON 2011......2,510 2006......3,060 1995......3,144

FEWEST RECEIVING YARDS - GA	AME
12/26/04 vs. Houston	
12/16/18 vs. Washington	
9/3/95 vs. Houston	
12/8/02 vs. Cleveland	
9/16/12 vs. Houston	
MOST RECEIVING YARDS, OPPONENT	- SEASON
2015	4,528
2010	4,193
2013	
2014	
2019	
MOST RECEIVING YARDS, OPPONEN	
11/18/12 at Houston	
11/4/07 at New Orleans	
9/25/00 at Indianapolis	
11/17/13 vs. Arizona 12/27/15 at New Orleans	
FEWEST RECEIVING YARDS, OPPONENT	
2017	
2005 1999	.,
2006	
2018	
FEWEST RECEIVING YARDS, OPPONEI	
12/3/00 vs. Cleveland	
9/24/17 vs. Baltimore	
10/8/06 vs. N.Y. Jets	71
12/7/03 vs. Houston	
9/9/07 at Tennessee	78
MOST RECEIVING TOUCHDOWNS - S	
2015	
2007	
2010	
1998, 2016, 2019	24





	RECEPTIONS
MOST RECEIVING TOUCHDOWNS - GAME	HIGHEST RECEIVING AVERAGE - SEASON
12/6/15 at Tennessee5	1997, 201512.5
Nine times, last: 9/16/18 vs. New England4	1996, 199812.4
	200712.1
MOST RECEIVING TOUCHDOWNS, OPPONENT - SEASON	HIGHEST RECEIVING AVERAGE - GAME
2013, 201529	
1995, 2009, 201028	11/9/97 vs. Kansas City22.1
200825	11/18/12 at Houston21.0
	12/28/98 vs. Pittsburgh19.2
MOST RECEIVING TOUCHDOWNS, OPPONENT - GAME	9/22/96 at New England18.8
9/22/13 at Seattle5	10/22/17 at Indianapolis18.3
11/18/12 at Houston5	
12/26/99 at Tennessee5	HIGHEST RECEIVING AVERAGE, OPPONENT - SEASON
9/10/00 at Baltimore5	200013.2
	2008, 201012.7
	201912.5

HIGHEST RECEIVING AVERAGE, OPPONE	NT - GAME
11/16/97 vs. Tennessee 11/25/18 at Buffalo	
MOST 100-YARD RECEIVING GAMES BY AN INDIVID	UAL - SEASON
MOST 100-YARD RECEIVING GAMES BY AN INDIVID 1999, 2000	12 10

MOST PUNTS - SEASON		
MUST FUNTS - SEASON		
2011       .99         2013       .95         2014       .94         2012       .91         2017       .87		
MOST PUNTS - GAME		
9/8/13 vs. Kansas City11		
11/16/08 vs. Tennessee		
FEWEST PUNTS - SEASON		
200754		
2010		
1997		
2008		
2003		
MOST PUNTING YARDS - SEASON		
20144,464		
20124,353		
20134,338		
20114,147		
20183,872		
HIGHEST PUNTING AVERAGE - SEASON		
201247.3		
2019		
2016		
2014 46.5		
201546.3		
201340.3		
HIGHEST PUNTING AVERAGE - GAME		
9/11/16 vs. Green Bay62.5		
9/21/08 at Indianapolis60.0		
12/29/19 vs. Indianapolis		
12/23/12 vs. New England56.3		
12, 20, 12 13. 11011 Eligidild		

PUNTING / PUNT AND KICKOFF RETURNS	
MOST KICKOFF RETURNS - SEASON	
2010	.80
1995, 2008	
1996, 2003	67
MOST KICKOFF RETURNS - GAME	
12/17/95 at Detroit	
12/1/02 vs. Pittsburgh	
11/12/95 vs. Seattle	8
MOST KICKOFF RETURN YARDS - SEASON	
2010	903
2008	678
1,5	532
2009	492
1996	463
MOST KICKOFF RETURN YARDS - GAME	
10/25/98 at Denver2	223
12/17/95 at Detroit	209
12/26/99 at Tennessee	
9/28/14 at San Diego	
12/3/95 at Denver	181
HIGHEST KICKOFF RETURN AVERAGE - SEASOI	N
20132	5.9
20142	4.0
20192	4.2
20052	
MOST TOUCHDOWNS, KICKOFF RETURN - GAM	E
Eight times, last: 12/18/16 at Houston	1
HIGHEST KICKOFF RETURN AVERAGE - GAME (Min 4 retui	
11/4/07 at New Orleans4	0.5
10/10/10 at Buffalo3	
11/17/13 vs. Arizona3	
9/7/08 at Tennessee3	34.5
9/12/10 vs. Denver3	4.3
MOST TOUCHDOWNS, KICKOFF RETURN, OPPONENT - GA	ME
12/30/07 at Houston	
12/30/07 at Houston Six times, last: 10/15/17 vs. L.A. Rams	∠
SIX UITIES, tast: 10/15/17 VS. L.A. Rams	1

MOST KICKOFF RETURN YARDS, OPPONENT - S	EASON
1998	1,730 1,523 1,327
MOST KICKOFF RETURN YARDS, OPPONENT -	- GAME
12/30/07 at Houston	213 201 196
MOST PUNT RETURNS - SEASON	
2005	46
MOST PUNT RETURNS - GAME	
11/12/17 vs. L.A. Chargers	7 7 7
MOST PUNT RETURN YARDS - SEASON	١
1998	462 415 412
HIGHEST PUNT RETURN AVERAGE - SEAS	ON
1998	11.6 11.4 11.1 <b>MIN. 3)</b> 44.7 29.3
12/16/18 vs. Washington	∠ŏ.U





	INTERCEPTIO	DNS		
MOST INTERCEPTIONS - SEASON	MOST INTERCEPTIONS, OF	PPONENT - GAME	MOST INTERCEPTION RETURN	YARDS - GAME
01721	10/20/96 at St. Louis	5	11/5/06 vs. Tennessee	110
006, 200720	10/7/18 at Kansas City		10/8/17 at Pittsburgh	
799, 200519	9/18/11 at N.Y. Jets		9/12/99 vs. San Francisco	
,	11/21/10 vs. Cleveland		· ·	
MOST INTERCEPTIONS - GAME	9/19/10 at San Diego		MOST INTERCEPTIONS RETURNED	FOR A TD - SEASON
0/8/17 at Pittsburgh5	11/12/06 vs. Houston		1999	
0/31/10 at Dallas4	12/17/95 at Detroit		2005, 2007, 2008, 2017, 2018	
MOST INTERCEPTIONS, OPPONENT - SEASON	MOST INTERCEPTION RETUR	N YARDS - SFASON	MOST INTERCEPTIONS RETURNED	
	1999			
010, 201321 99620	2017		10/8/17 at Pittsburgh	
014, 201518	2006		18 times, last: 10/20/19 at Cincinn	Idli
J14, 201316	2007			
MOST INTERCEPTIONS RETURNED FOR A TD,	OPPONENT - SEASON	MOST INTERCEPTIO	NS RETURNED FOR A TD, OPPONENT - GAME	
2012			mi	
2014, 2015		1. 1.	nessee	
1996, 1998, 2013, 2016			go	
1770, 1770, 2013, 2010			go nessee	
			burgh	
			/7/18 at Kansas City	
			, , , , , o at ransas oity	_
	SACKS			
MOST SACKS - SEASON	MOST SACKS, OPPON	NENT - GAME	MOST SACK YARDS, OPPONE	NT - SEASON
99957	9/14/14 at Washington		2014	
	1/3/16 at Houston		2001	
01755	12/14/14 at Baltimore		1995	
99748	12/16/01 at Cleveland		2011	30
01947	12/9/01 at Cincinnati	8		
00547			2012	32
MOST SACKS - GAME	MOST SACK YARDS	- SEASON	MOST SACK YARDS, OPPON	ENT - GAME
0/22/17 at Indianapolis10.0	1999	373	10/25/98 at Denver	7
/10/17 at Houston10.0	2017	356	9/14/14 at Washington	
/19/19 vs. Tenessee9.0	1997	331	12/14/14 at Washington	
1/7/99 at Atlanta9.0	2019	310	9/7/08 at Tennessee	
	2001	298	1/3/16 at Houston	
MOST SACKS, OPPONENT - SEASON			1/3/16 dt Houstoll	
		C CANE		
01471	MOST SACK YARD			
	10/22/17 at Indianapolis	64		
00163	10/22/17 at Indianapolis 11/7/99 at Atlanta	64 63		
00163 99557	10/22/17 at Indianapolis 11/7/99 at Atlanta 9/19/19 vs. Tennessee	64 63 55		
	10/22/17 at Indianapolis 11/7/99 at Atlanta9/19/19 vs. Tennessee 9/10/17 at Houston			
	10/22/17 at Indianapolis 11/7/99 at Atlanta 9/19/19 vs. Tennessee			
001       63         995       57         000       54	10/22/17 at Indianapolis 11/7/99 at Atlanta9/19/19 vs. Tennessee 9/10/17 at Houston			
001       63         995       57         000       54	10/22/17 at Indianapolis		FEWEST YARDS PENAL	IZED - GAME
	10/22/17 at Indianapolis		FEWEST YARDS PENAL 12/1/02 vs. Pittsburgh	
001	10/22/17 at Indianapolis		12/1/02 vs. Pittsburgh 12/22/96 vs. Atlanta	
	10/22/17 at Indianapolis		12/1/02 vs. Pittsburgh	
	10/22/17 at Indianapolis		12/1/02 vs. Pittsburgh 12/22/96 vs. Atlanta	ew England
001	10/22/17 at Indianapolis		12/1/02 vs. Pittsburgh 12/22/96 vs. Atlanta Three times, last: 12/27/09 at No	ew England
001	10/22/17 at Indianapolis		12/1/02 vs. Pittsburgh 12/22/96 vs. Atlanta Three times, last: 12/27/09 at No MOST PENALTIES, OPPON 2005	ew England
MOST PENALTIES - SEASON	10/22/17 at Indianapolis		12/1/02 vs. Pittsburgh	ew England
MOST PENALTIES - SEASON	10/22/17 at Indianapolis		12/1/02 vs. Pittsburgh 12/22/96 vs. Atlanta Three times, last: 12/27/09 at No MOST PENALTIES, OPPON 2005	ew England
001	10/22/17 at Indianapolis		12/1/02 vs. Pittsburgh	ew England
001	10/22/17 at Indianapolis		12/1/02 vs. Pittsburgh	ew England  NENT - SEASON  DNENT - GAME
001	10/22/17 at Indianapolis		12/1/02 vs. Pittsburgh	ew England  NENT - SEASON  DNENT - GAME
MOST PENALTIES - SEASON   132   157   15	10/22/17 at Indianapolis		12/1/02 vs. Pittsburgh	ew England NENT - SEASON DNENT - GAME
132   133   134   134   135	10/22/17 at Indianapolis		12/1/02 vs. Pittsburgh	ew England NENT - SEASON  DNENT - GAME



## **INDIVIDUAL RECORDS**



#### **SERVICE**

SEASONS
Brad Meester (2000-13) 14  Marcedes Lewis (2006-17) 12  Josh Scobee (2004-14) 11  Fred Taylor (1998-2008) 11  Jimmy Smith (1995-2005) 11  Rashean Mathis (2003-12) 10  Mark Brunell (1995-2003) 9  Donovin Darius (1998-2006) 9  David Garrard (2002-10) 9  Greg Jones (2004-12) 9  Rob Meier (2000-08) 9  Daryl Smith (2004-12) 9  Maurice Williams (2001-09) 9  Kyle Brady (1999-2006) 8  John Henderson (2002-09) 8  Maurice Jones-Drew (2006-13) 8  Vince Manuwai (2003-10) 8  Joe Zelenka (2001-08) 8
DOUGLO
POINTS
Josh Scobee (2004-14)       1,022         Mike Hollis (1995-2001)       764         Maurice Jones-Drew (2006-13)       486         Fred Taylor (1998-2008)       424

GAMES PLAYED	
Brad Meester (2000-13)	
CAMES STADTED	

Rashean Mathis (2003-12)	13
Joe Zelenka (2001-08)	
Daryl Smith (2004-12)	
John Henderson (2002-09)	
GAMES STARTED	
Brad Meester (2000-13)	209
Marcedes Lewis (2006-17)	15'
Jimmy Smith (1995-2005)	150
Fred Taylor (1998-2008)	13
Rashean Mathis (2003-12)	129
Daryl Smith (2004-12)	124
John Henderson (2002-09)	
Mark Brunell (1995-2003)	
Donovin Darius (1998-2006)	11
Kyle Brady (1999-2006)	

CONSECUTIVE GAMES PLAYED	
Joe Zelenka (2001-08)	119
Bryan Barker (1995-2000)	96
Brad Meester (2008-13)	89 88
Marcus Stroud (2001-06) John Henderson (2002-06)	82
Mike Hollis (1995-2000)	82
CONSECUTIVE GAMES STARTED	
D 114 . (O . O 0000 D . ( 000E)	

CONSECUTIVE GAMES STARTED	
Brad Meester (Sept. 3, 2000-Dec. 4, 2005)	92
Brad Meester (Oct. 26, 2008-Dec. 22, 2013)	89
Rashean Mathis (Sept. 7, 2003-Nov. 25, 2007)	74
Blake Bortles (Sept. 28, 2014-Nov. 25, 2018)	72
Vince Manuwai (Nov. 30, 2003-Dec. 23, 2007)	68
Marcus Stroud (Sept. 8, 2002-Oct. 1, 2006)	68
Tyson Alualu (Sept. 12, 2011-Dec. 29, 2013)	64
Maurice Williams (Sept. 7, 2003-Dec. 31, 2006)	64
Chris Naeole (Sept. 8, 2002-Dec. 24, 2005)	63
Uche Nwaneri (Oct. 4, 2009-Dec. 23, 2012)	60

#### **SCORING**

POINTS	
Josh Scobee (2004-14)	764 486 424 418 273 268 228 200

#### **CONSECUTIVE GAMES SCORING TD**

Maurice Jones-Drew (Nov. 12-Dec. 31, 2006)	8
Fred Taylor (Sept. 20-Nov. 22, 1998)	8
Allen Hurns (Sept. 27-Nov. 15, 2015)	7
Fred Taylor (Nov. 12-Dec. 23, 2000)	7
LEONARD FOURNETTE (Sept. 10-Oct. 15, 2017)	6
Allen Robinson (Nov. 29-Dec. 27, 2015)	5
Maurice Jones-Drew (Oct. 18-Nov. 22, 2009)	
Maurice Jones-Drew (Nov. 4-Dec. 2, 2007)	5

#### CONSECUTIVE GAMES SCORING FG

Josh Scobee (Nov. 14, 2010-Oct. 24, 2011)	15
JOSH LAMBO (Oct. 22 - Sept. 30, 2018)	14
Josh Scobee (Oct. 29, 2006-Dec. 16, 2007)	13
Mike Hollis (Sept. 12-Nov. 21, 1999)	10
Josh Scobee (Nov. 24, 2013-Sept. 21, 2014)	9
Josh Scobee (Sept. 15-Nov. 10, 2013)	8
Josh Scobee (Jan. 3-Oct. 24, 2010)	8
Josh Scobee (Nov. 13, 2005-Jan. 1, 2006)	8
Seth Marler (Sept. 7-Nov. 2, 2003)	8
Mike Hollis (Dec. 24, 1995-Oct. 13, 1996)	
, , , , , , , , , , , , , , , , , , , ,	

#### **EXTRA-POINT PERCENTAGE (MIN. 25 XPA)**

JOSH LAMBO (2017-19)	93.8
John Carney (2007)	95.2
Josh Scobee (2004-14)	98.4
Mike Hollis (1995-2001)	98.8
Seth Marler (2003)	

#### **CONSECUTIVE GAMES SCORING**

Mike Hollis (Dec. 24, 1995-Sept. 10, 2000)	67
Josh Scobee (Jan. 2, 2005-Oct. 4, 2009)	
Josh Scobee (Oct. 18, 2009-Oct. 28, 2012)	
Jason Myers (Sept. 13, 2015-Oct. 15, 2017)	
Josh Scobee (Sept. 15, 2013-Dec. 28, 2014)	
Mike Hollis (Oct. 16, 2000-Dec. 30, 2001)	25
JOSH LAMBO (Oct. 22, 2015 - Nov. 25, 2018)	0.4
JUSH LAMBU (UCL. 22, 2015 - NOV. 25, 2016)	21
Seth Marler (Sept. 7, 2003-Dec. 28, 2003)	
	16
Seth Marler (Sept. 7, 2003-Dec. 28, 2003)	16 14
Seth Marler (Sept. 7, 2003-Dec. 28, 2003) Josh Scobee (Sept. 12-Dec. 19, 2004)	16 14 14

# Josh Scobee (2004-14) 235 Mike Hollis (1995-2001) 175 JOSH LAMBO (2017-19) 71 Jason Myers (2015-17) 64

# JOSH LAMBO (2017-19) 94.7 Jason Myers (2015-17) 81.0 Josh Scobee (2004-14) 80.8 Mike Hollis (1995-2001) 80.6

Seth Marter (2003) ......20
FIELD GOAL PERCENTAGE (MIN. 25 FGA)

#### EXTRA POINTS MADE

317
239
76
60
30
20

#### TOUCHDOWNS

Maurice Jones-Drew (2006-13)	8
Fred Taylor (1998-2008)	
Jimmy Smith (1995-2005)	
James Stewart (1995-99)	
Marcedes Lewis (2006-17)	33
Keenan McCardell (1996-2001)	30
Allen Robinson (2014-17)	22
Allen Hurns (2014-17)	2
Stacey Mack (1999-2002)	20
LEONARD FOURNETTE (2017-19)	19
Reagie Williams (2004-08)	18

#### **CONSECUTIVE FIELD GOALS MADE**

JOSH LAMBO (DEC. 2, 2018-NOV. 3, 2019)	24
JOSH LAMBO (NOV. 19, 2017-NOV. 11, 2018)	24
Josh Scobee (Nov. 27, 2011-Nov. 4, 2012)	20
Mike Hollis (Nov. 1, 1998-Sept. 19, 1999)	20
Jason Myers (Nov. 15, 2015-Sept. 11, 2016)	16
Mike Hollis (Oct. 12-Nov. 30, 1997)	16
Josh Scobee (Sept. 11-Nov. 13, 2011)	15
Josh Scobee (Oct. 1-Nov. 26, 2006)	15
Josh Scobee (Dec. 23, 2012-Nov. 10, 2013)	14
Josh Scobee (Sept. 12-Nov. 14, 2010)	14

### LONGEST FIELD GOALS

Josh Scobee (Oct. 3, 2010 vs. IND)	.59
Jason Myers (Sept. 20, 2015 vs. MIA)	.58
JOSH LAMBO (OCT. 28, 2018 VS. PHI)	
JOSH LAMBO (DEC. 29, 2019 VS. IND)	
JOSH LAMBO (NOV. 5, 2017 VS. CIN)	56
Jason Myers (Dec. 24, 2016 vs. TEN)	.56
JOSH LAMBO (Nov. 11, 2018 AT IND)	
Josh Scobee (Dec. 15, 2013 vs. BUF)	
Josh Scobee (Sept. 18, 2011 at NYJ)	.55

### **CONSECUTIVE EXTRA POINTS MADE**

MIKE HOLLIS (UCT. 22, 1995-Dec. 9, 2001)	ZZL
Josh Scobee (Nov. 8, 2009-Jan. 1, 2012)	82
Josh Scobee (Sept. 12, 2004-Jan. 1, 2006)	59
Josh Scobee (Dec. 16, 2007-Nov. 1, 2009)	58
Josh Scobee (Sept. 10, 2006-Dec. 16, 2007)	55
Josh Scobee (Sept. 16, 2012-Dec. 22, 2013)	
Seth Marler (Sept. 7-Dec. 28, 2003)	






# PASSING YARDS Mark Brunell (1995-2003) 25,698 Blake Bortles (2014-18) 17,646 David Garrard (2002-10) 16,003 Byron Leftwich (2003-06) 9,042 Chad Henne (2012-17) 5,817 Blaine Gabbert (2011-13) 4,357 GARDNER MINSHEW II (2019) 3,271 Quinn Gray (2005-07) 1,252

CONSECUTIVE	DACC	COMDI	ETIONS
CONSECUTIVE	PAJJ	COMPL	E I IUN.

David Garrard (Nov. 14-21, 2010)	17
Byron Leftwich (Oct. 17-24, 2004)	15
GARDNER MINSHEW II (SEPT. 8, 2019)	13
Mark Brunell (Sept. 7, 2003 at Car.)	13
Mark Brunell (Oct. 6, 1996 at N.O.)	13



#### **LONGEST PASS COMPLETIONS**

Blake Bortles (Dec. 27, 2015 at N.O.)	90t
Byron Leftwich (Sept. 28, 2003 at HOU)	84t
Chad Henne (Nov. 18, 2012 at HOU)	81t
Blake Bortles (Nov. 11, 2018 at IND)	80
Blake Bortles (Dec. 13, 2015 vs. IND)	80t
Blaine Gabbert (Sept. 23, 2012 at IND)	80t
Quinn Gray (Nov. 4, 2007 at N.O.)	80t
Mark Brunell (Sept. 15, 2002 at K.C.)	79t
Mark Brunell (Nov. 1, 1998 at BAL)	78t
Blake Bortles (Dec. 10, 2017 vs. SEA)	75t
David Garrard (Nov. 21, 2010 vs. CLE)	75
Mark Brunell (Nov. 9, 1997 vs. K.C.)	75

#### AVG. GAIN PER ATTEMPT (MIN. 200 ATTEMPTS)

Mark Brunell (1995-2003)	7.1
David Garrard (2002-10) Byron Leftwich (2003-06) Blake Bortles (2014-18)	7.0 6.7
Chad Henne (2012-17)	

# PASSING

PASS ATTEMPTS	
Mark Brunell (1995-2003)	3,616
Blake Bortles (2014-18)	
David Garrard (2002-10)	2,281
Byron Leftwich (2003-06)	1,344
Chad Henne (2012-17)	891
Blaine Gabbert (2011-13)	777
GARDNER MINSHEW II (2019)	470
Quinn Gray (2005-07)	180
TOUCHDOWN DACCEC	

#### TOUCHDOWN PASSES

Mark Brunell (1995-2003)	144
Blake Bortles (2014-18)	103
David Garrard (2002-10)	89
Byron Leftwich (2003-06)	51
Chad Henne (2012-17)	27
Blaine Gabbert (2011-13)	
GARDNER MINSHEW II (2019)	21
Quinn Gray (2005-07)	12

#### INTERCEPTIONS THROWN

Mark Brunell (1995-2003)	86
Blake Bortles (2014-18)	75
David Garrard (2002-10)	54
Byron Leftwich (2003-06)	
Chad Henne (2012-17)	26
Blaine Gabbert (2011-13)	

#### INTERCEPTION % (MIN. 125 ATTEMPTS)

GARDNER MINSHEW II (2019)	1.3
Cody Kessler (2018)	1.5
David Garrard (2002-10)	2.4
Mark Brunell (1995-2003)	2.4
Byron Leftwich (2003-06)	2.7
Quinn Gray (2005-07)	2.8
Blake Bortles (2014-18)	
Chad Henne (2012-17)	

#### LONGEST PASSING TOUCHDOWNS

Blake Bortles (Dec. 27, 2015 at N.O.)	90
Byron Leftwich (Sept. 28, 2003 at HOU)	84
Chad Henne (Nov. 18, 2012 at HOU)	81
Blake Bortles (Nov. 11, 2018 at IND)	80
Blake Bortles (Dec. 13, 2015 vs. IND)	80
Blaine Gabbert (Sept. 23, 2012 at IND)	80
Quinn Gray (Nov. 4, 2007 at N.O.)	80
Mark Brunell (Sept. 15, 2002 at K.C.)	79
Mark Brunell (Nov. 1, 1998 at BAL)	78
Blake Bortles (Dec. 10, 2017 vs. SEA)	

#### **300-YARD PASSING GAMES**

Mark Brunell (1995-2003)	22
Blake Bortles (2014-18)	20
David Garrard (2002-10)	6
Chad Henne (2012-17)	5
Byron Leftwich (2003-06)	4
GARDNER MINSHEW II (2019)	2
Quinn Gray (2003-07)	

#### **400-YARD PASSING GAMES**

4ark	Brunell	(1995-2003)	 	
3lake	Bortles	(2014-18)	 	

#### PASS COMPLETIONS

Mark Brunell (1995-2003)	2 18
Blake Bortles (2014-18)	
David Garrard (2002-10)	
Byron Leftwich (2003-06)	
Chad Henne (2012-17)	51
Blaine Gabbert (2011-13)	41
<b>GARDNER MINSHEW II (2019)</b>	28
Quinn Gray (2005-07)	10

#### **CONSECUTIVE GAMES WITH TD PASS**

Blake Bortles (Sept. 13-Dec. 27, 2015)	15
Mark Brunell (Oct. 7, 2001-Sept. 15, 2002)	
Byron Leftwich (Nov. 30, 2003-Oct. 24, 2004)	12
Blake Bortles (Sept. 11-Nov. 27, 2016)	11
Mark Brunell (Oct. 22, 2000-Sept. 1, 2001)	10
David Garrard (Dec. 17, 2006-Oct. 14, 2007)	8
Byron Leftwich (Sept. 25-Nov. 20, 2005)	8
Mark Brunell (Oct. 19-Dec. 7, 1997)	8
Mark Brunell (Sept. 17-Nov. 12, 1995)	8

#### **CONSECUTIVE GAMES WITH NO INTS**

David Garrard (Sept. 9-Nov. 25, 2007)	8
David Garrard (Dec. 11, 2005-Nov. 5, 2006)	
Mark Brunell (Oct. 11-Nov. 14, 1999)	5
Mark Brunell (Dec. 1, 1996-Sept. 22, 1997)	5

#### **CONSECUTIVE PASSES WITH NO INTs**

David Garrard (Sept. 9-Nov. 25, 2007)	209
David Garrard (Dec. 4, 2005-Nov. 12, 2006)	175
Mark Brunell (Nov. 24, 1996-Sept. 28, 1997)	172
GARDNER MINSHEW II (SEPT. 8-OCT. 13, 2019)	
David Garrard (Nov. 22-Dec. 17, 2009)	

#### PASSER RATING (MIN. 200 ATTEMPTS)

GARDNER MINSHEW II (2019)	91.2
David Garrard (2002-10)	85.8
Mark Brunell (1995-2003)	85.4
Blake Bortles (2014-18)	80.6
Byron Leftwich (2003-06)	80.5
Chad Henne (2012-17)	75.4

#### **COMPLETION % (MIN. 200 ATTEMPTS)**

David Garrard (2002-10)	61.6
<b>GARDNER MINSHEW II (2019)</b>	
Mark Brunell (1995-2003)	
Blake Bortles (2014-18)	59.3
Byron Leftwich (2003-06)	58.7
Chad Henne (2012-17)	
Blaine Gabbert (2011-13)	53.3








#### RUSHING

RUSHING YARDS	
Fred Taylor (1998-2008)	11,271
Maurice Jones-Drew (2006-13)	8,071
James Stewart (1995-99)	2,951
LEONARD FOURNETTE (2017-19)	
Mark Brunell (1995-2003)	2,219
T.J. Yeldon (2015-18)	1,872
Blake Bortles (2014-18)	
David Garrard (2002-10)	1,746
Stacey Mack (1999-2002)	1,498
Natrone Means (1996-97)	1,330

#### CONSECUTIVE GAMES WITH RUSHING TD

Maurice Jones-Drew (Nov. 12-Dec. 31, 2006)	8
Maurice Jones-Drew (Oct. 18-Nov. 22, 2009)	5
Maurice Jones-Drew (Nov. 11-Dec. 2, 2007)	4
Fred Taylor (Dec. 3-23, 2000)	
Fred Taylor (Dec. 13, 1999-Jan. 2, 2000)	
James Stewart (Nov. 21-Dec. 13, 1999)	
Fred Taylor (Nov. 1-22, 1998)	
Natrone Means (Nov. 9-30, 1997)	



RUSHING ATTEMPTS	
Fred Taylor (1998-2008)	2,428
Maurice Jones-Drew (2006-13)	1,804
James Stewart (1995-99)	765
LEONARD FOURNETTE (2017-19)	666
T.J. Yeldon (2015-18)	465
Mark Brunell (1995-2003)	429
Natrone Means (1996-97)	396
David Garrard (2002-10)	380
Stacey Mack (1999-2002)	372
Blake BortLes (2014-18)	281
Greg Jones (2004-12)	270

#### RUSHING AVERAGE (MIN. 100 ATTEMPTS)

Blake Bortles (2014-18)	6.32
Mark Brunell (1995-2003)	5.17
Fred Taylor (1998-2008)	4.64
David Garrard (2002-10)	
Maurice Jones-Drew (2006-13)	4.47
Rashad Jennings (2009-12)	4.21
Jordan Todman (2012-14)	4.05
T.J. Yeldon (2015-18)	
Stacev Mack (1999-2002)	

#### LONGEST RUNS FROM SCRIMMAGE

LEONARD FOURNETTE (OCT 8, 2017 at PIT)	. 90 <sup>.</sup>
LEONARD FOURNETTE (SEPT. 29, 2019 at DEN)	81
Maurice Jones-Drew (Nov. 1, 2009 at TEN)	80
Fred Taylor (Dec. 9, 2007 vs. CAR)	80
Maurice Jones-Drew (Nov. 1, 2009 at TEN)	79
Fred Taylor (Oct. 12, 1998 vs. MIA)	77
Fred Taylor (Oct. 14, 2007 vs. HOU)	76
Fred Taylor (Dec. 10, 2006 vs. IND)	76
LEONARD FOURNETTE (Oct. 15, 2017 vs. LAR)	. 75

#### LONGEST RUSHING TDs

LEONARD FOURNETTE (OCT. 8, 2017 at PIT)	90
Maurice Jones-Drew (Nov. 1, 2009 at TEN)	
Fred Taylor (Dec. 9, 2007 vs. CAR)	
Fred Taylor (Oct. 12, 1998 vs. MIA)	77
LEONADD EQUIDNETTE (Oct. 15, 2017 vc. LAD)	75

Maurice Jones-Drew (2006-13)	68
Fred Taylor (1998-2008)	62
James Stewart (1995-99)	33
Stacey Mack (1999-2002)	19
LEONARD FOURNETTE (2017-19)	17
David Garrard (2002-10)	15
Mark Brunell (1995-2003)	14
Natrone Means (1004-07)	1 '

Greg Jones (2004-12)......10

**RUSHING TOUCHDOWNS** 

#### 

100-YARD RUSHING GAMES	
Fred Taylor (1998-2008)	48
Maurice Jones-Drew (2006-13)	
I FONARD FOURNETTE (2017-19)	5

#### **CONSECUTIVE 100-YARD GAMES**

Fred Taylor (Oct. 16-Dec. 17, 2000)	9
Maurice Jones-Drew (Oct. 31-Dec. 12, 2010)	
Fred Taylor (Nov. 25-Dec. 23, 2007)	5
Maurice Jones-Drew (Dec. 15, 2011-Jan. 1, 2012)	3
Fred Taylor (Nov. 14-28, 2004)	3
Fred Taylor (Nov. 23-Dec. 7, 2003)	3
Stacey Mack (Dec. 16-30, 2001)	3



#### RECEIVING

#### RECEPTIONS

Jimmy Smith (1995-2005)	862
Keenan McCardell (1996-2001)	
Marcedes Lewis (2006-17)	375
Maurice Jones-Drew (2006-13)	335
Fred Taylor (1998-2008)	286
Kyle Brady (1999-2006)	241
Allen Robinson (2014-17)	202
Pete Mitchell (1995-2002)	191
Reggie Williams (2004-08)	189
Allen Hurns (2014-17)	

#### CONSECUTIVE GAMES WITH RECEPTION

LEONARD FOURNETTE (Sept. 10, 2017 - Dec. 22, 2019)	
Allen Hurns (Sept. 7, 2014-Oct. 27, 2016)	38
Allen Robinson (Sept. 7, 2014-Sept. 10, 2017)	43
Keenan McCardell (Sept. 1, 1996-Dec. 13, 1998)	45
Keenan McCardell (Dec. 28, 1998-Jan. 6, 2002)	
Maurice Jones-Drew (Dec. 10, 2006-Dec. 19, 2010)	65
Jimmy Smith (Sept. 9, 2001-Jan. 1, 2006)	76
Jimmy Smith (Oct. 29, 1995-Dec. 17, 2000)	86

#### RECEIVING YARDS

Jimmy Smith (1995-2005)	12,287
Keenan McCardell (1996-2001)	
Marcedes Lewis (2006-16)	4,502
Maurice Jones-Drew (2006-13)	2,873
Allen Robinson (2014-17)	2,848
Allen Hurns (2014-17)	2,631
Kyle Brady (1999-2006)	2,500
Fred Taylor (1998-2008)	2,361
Cecil Shorts III (2011-14)	2,343
Reggie Williams (2004-08)	2,322
Marqise Lee (2014-19)	2,184

#### CONSECUTIVE GAMES WITH RECEIVING TD

Allen Hurns (Sept. 27-Nov. 15, 2015)	7
Allen Robinson (Nov. 29-Dec. 27, 2015)	
Julius Thomas (Nov. 19-Dec. 13, 2015)	4
Marcedes Lewis (Dec. 1-22, 2013)	4
Cecil Shorts III (Nov. 8-Dec. 2, 2012)	4
Reggie Williams (Dec. 9-30, 2007)	4

#### RECEIVING TOUCHDOWNS

Jimmy Smith (1995-2005)	67
Marcedes Lewis (2006-17)	
Keenan McCardell (1996-2001)	30
Allen Robinson (2014-17)	22
Allen Hurns (2014-17)	21
Reggie Williams (2004-08)	18
Ernest Wilford (2004-10)	15
Matt Jones (2005-08)	15
Mike Sims-Walker (2008-11)	14
Kyle Brady (1999-2006)	13

#### YARDS PER RECEPTION (MIN. 100 RECEPTIONS)

KEELAN COLE (2017-19)	15.38
Jimmy Smith (1995-2005)	14.25
Allen Hurns (2014-17)	14.12
Allen Robinson (2014-17)	
Ernest Wilford (2004-10)	13.86
Mike Sims-Walker (2008-11)	13.49
Cecil Shorts III (2011-14)	13.31









40

200-YARD RECEIVING GAMES
Jimmy Smith (1995-2005)
100-YARD RECEIVING GAMES
Jimmy Smith (1995-2005)
LONGEST RECEPTIONS
Allen Robinson (Dec. 27, 2015 at N.O.)

CONSECUTIVE 100-YARD GAMES	
Jimmy Smith (Oct. 24-Nov. 14, 2004)	
LONGEST RECEIVING TDs	
Allen Robinson (Dec. 27, 2015 at N.O.)	84 87 80 80 79

#### YARDAGE **SCRIMMAGE YARDS** Fred Taylor (1998-2008) ......13,632 Keenan McCardell (1996-2001) ......6,393 Marcedes Lewis (2006-17) ......4,502 T.J. Yeldon (2015-18)......3,174 Allen Robinson (2014-17) ......2,848 Allen Hurns (2014-17)......2,631

ALL-PURPOSE YARDS	
Fred Taylor (1998-2008)	13,64
Maurice Jones-Drew (2006-13)	13,11
Jimmy Smith (1995-2005)	12,87
Keenan McCardell (1996-2001)	6,49
Marcedes Lewis (2006-17)	4,50
James Stewart (1995-99)	3,80
Reggie Barlow (1996-2000)	3,68
LEONARD FOURNETTE (2017-19)	3,640
Mike Thomas (2009-12)	3,27
T.J. Yeldon (2015-18)	3,17
Allen Robinson (2014-17)	2,84

#### **PUNTING**

PUNT YARDS

PUNIS	
Bryan Barker (1995-2000) Chris Hanson (2001-06) Bryan Anger (2012-15) Adam Podlesh (2007-10) Brad Nortman (2016-17) LOGAN COOKE (2018-19)	.424 .360 .229 .164
LONGEST PUNTS	
Bryan Barker (Oct. 11, 1999 at NYJ)	78 76 74 73 <b>72</b> 69 69

Bryan Barker (1995-2000)	18,190 16,855 9,751 7,424
INSIDE THE 20	
Bryan Barker (1995-2000)	151
Chris Hanson (2001-06)	136
Bryan Anger (2011-15)	113
Adam Podlesh (2007-10)	
LOGAN COOKE (2018-19)	
GROSS AVERAGE (MIN. 100 PUI	NTS)
Bryan Anger (2012-15)	46.8
LOGAN COOKE (2018-19)	
Brad Nortman (2016-17)	
Bryan Barker (1995-2000)	
Chris Hanson (2001-06)	

NET AVERAGE (MIN. 100 PUNTS)			
LOGAN COOKE (2018-19)			
FEWEST TOUCHBACKS (MIN. 100 PUNTS)			
FEWEST TOUCHBACKS (MIN. 100 F	PUNTS)		
FEWEST TOUCHBACKS (MIN. 100 F LOGAN COOKE (2018-19)			
	9		
LOGAN COOKE (2018-19)	<b>9</b> 17		
LOGAN COOKE (2018-19) Brad Nortman (2016-17)			





#### RETURNS

KICKOFF RETURNS	
Maurice Jones-Drew (2006-13)	79
Deji Karim (2010-11)	77
Brian Witherspoon (2008-09)	76
Reggie Barlow (1996-2000)	70
Jordan Todman (2012-14)	68
Willie Jackson (1995-97)	58
David Allen (2003-04)	52
Derrick Wimbush (2005-06)	
Elvis Joseph (2001-02)	
Corey Grant (2015-18)	

#### LONGEST KICKOFF RETURNS

Margise Lee (Dec. 18, 2016 at HOU)	1001
Maurice Jones-Drew (Nov. 4, 2007 at N.O.)	1001
Alvis Whitted (Dec. 26, 1999 at TEN)	981
Elvis Joseph (Nov. 18, 2001 at PIT)	951
Maurice Jones-Drew (Dec. 10, 2006 vs. IND)	931
Reggie Barlow (Dec. 7, 1997 vs. N.E.)	921

#### **PUNT RETURNS**

I OITI ILLI OITIG	
Reggie Barlow (1996-2000)	146
Alvin Pearman (2005-08)	81
Mike Thomas (2009-12)	75
Ace Sanders (2013-14)	57
DEDE WESTBROOK (2017-19)	43
David Allen (2003-04)	42
Rashad Greene Sr. (2015-18)	41
Jaydon Mickens (2017-18)	39
Damon Gibson (2001-02)	39
Chris Hudson (1995-98)	32



#### KICKOFF RETURN YARDS

Maurice Jones-Drew (2006-12)	2,054
Deji Karim (2010-11)	1,900
Brian Witherspoon (2008-09)	1,818
Jordan Todman (2012-14)	1,762
Reggie Barlow (1996-2000)	1,634
Willie Jackson (1995-97)	1,206
Derrick Wimbush (2005-06)	1,136
David Allen (2003-04)	1,041
Elvis Joseph (2001-02)	990
Corey Grant (2015-18)	967

#### KICK RETURN AVERAGE (MIN. 50 RETURNS)

Maurice Jones-Drew (2006-13)	26.00
Jordan Todman (2012-14)	
Deji Karim (2010-11)	24.68
Brian Witherspoon (2008-09)	23.92
Reggie Barlow (1996-2000)	23.34
Willie Jackson (1995-97)	20.79

#### **PUNT RETURN AVERAGE (MIN. 25 RETURNS)**

Bobby Shaw (2002)	
David Allen (2003-04) Rashad Greene Sr. (2015-18)	
Chris Hudson (1995-98)	
Reggie Barlow (1996-2000)	10.83
Jermaine Lewis (2003-04)	
DEDE WESTBROOK (2017-19)	9.70
Jaydon Mickens (2017-18)	8.87
Alvin Pearman (2005-08)	8.56
Damon Gibson (2001-02)	8.54

#### **PUNT RETURN TOUCHDOWNS**

Reggie Barlow (1996-2000)	2
DEDE WESTBROOK (2017-19)	
Jaydon Mickens (2017-18)	1
Rashad Greene Sr. (2015-18)	1
Mike Thomas (2009-12)	1
Bobby Shaw (2002)	
	_

#### **KICKOFF RETURN TOUCHDOWNS**

Maurice Jones-Drew (2006-11)	4
Margise Lee (2014-2019)	1
Derrick Wimbush (2005-06)	1
Jimmy Smith (1995-2005)	
Elvis Joseph (2001-02)	1
Alvis Whitted (1998-2001)	1
Reggie Barlow (1996-2000)	1



#### **PUNT RETURN YARDS**

Reggie Barlow (1996-2000)	1,581
Alvin Pearman (2005-08)	693
Mike Thomas (2009-12)	620
David Allen (2003-04)	468
Rashad Greene Sr. (2015-18)	448
DEDE WESTBROOK (2017-19)	417
Ace Sanders (2013-14)	367
Chris Hudson (1995-98)	348
Jaydon Mickens (2017-18)	346
Damon Gibson (2001-02)	333

#### LONGEST PUNT RETURNS

Reggie Barlow (Sept. 13, 1998 vs. K.C.)	85t
Mike Thomas (Dec. 19, 2010 at IND)	78t
<b>DEDE WESTBROOK (DEC. 16, 2018 VS. WAS)</b>	74t
Reggie Barlow (Nov. 21, 1999 vs. N.O.)	74t
Rashad Greene Sr. (Dec. 13, 2015 vs. IND)	73t
Jaydon Mickens (Dec. 10, 2017 vs. SEA)	72
Bobby Shaw (Oct. 6, 2002 vs. PHI)	69t

#### DEFENSE

#### **INTERCEPTIONS**

Rashean Mathis (2003-12)	30
Aaron Beasley (1996-2001)	15
Donovin Darius (1998-2006)	14
Derek Cox (2009-12)	12
Paul Posluszny (2011-17)	11
Jalen Ramsey (2016-19)	9
Telvin Smith Sr. (2014-18)	9
A.J. Bouye (2017-19)	8
Mike Peterson (2003-08)	8
Chris Hudson (1995-98)	8

#### LONGEST INTERCEPTION RETURNS

Aaron Beasley (Sept. 12, 1999 vs. S.F.)	93t
Rashean Mathis (Oct. 5, 2008 vs. PIT)	72t
Tashaun Gipson Sr. (Sept. 10, 2017 at HOU).	67
Rashean Mathis (Sept. 21, 2008 at IND)	61t
Paul Posluszny (Oct. 13, 2013 at DEN)	59t

#### INTs RETURNED FOR TOUCHDOWN

Rashean Mathis (2003-12)
Telvin Smith Sr. (2014-18)
Apron Populary (1004, 2001)

#### **CONSECUTIVE GAMES WITH INT**

Brian Williams (Oct. 14-Nov. 11, 2007)	3
Rashean Mathis (Jan. 1 - Sept. 18, 2006)	3
Barry Church (Dec. 17 - 24, 2017)	2
A.J. Bouye (Nov. 12 - 19, 2017)	
A.J. Bouye (Sept. 24 - Oct. 1, 2017)	
Jalen Ramsey (Dec. 3-10, 2017)	2
Jalen Ramsey (Dec. 18-24, 2016)	2
Geno Hayes (Dec. 5-15, 2013)	
Derek Cox (Oct. 7-21, 2012)	2
Morgan Trent (Dec. 24, 2011-Jan. 1, 2012)	2
Rashean Mathis (Dec. 31, 2006-Sept. 9, 2007)	2
Gerald Sensabaugh (Dec. 3-10, 2006)	2
Rashean Mathis (Sept. 10-18, 2006)	2
Rashean Mathis (Oct. 16-30, 2005)	2
Donovin Darius (Nov. 21-28, 2004)	2
Mike Peterson (Nov. 23-30, 2003)	2
Marlon McCree (Dec. 1-8, 2002)	2
Marlon McCree (Nov. 10-17, 2002)	2
Donovin Darius (Oct. 31-Nov. 7, 1999)	2
Chris Hudson (Sept. 20-27, 1998)	
Chris Hudson (Nov. 2-9, 1997)	2
(N 0/ D 0 100E)	_







#### DEFENSE

**TACKLES** 

SACKS	
Tony Brackens (1996-2003) <b>YANNICK NGAKOUE (2016-19)</b>	
Joel Smeenge (1995-2000)	34.0 31.5 29.0 28.5
CONSECUTIVE GAMES WITH S	SACK

# Daryl Smith (2004-12) 1,089 Paul Posluszny (2011-17) 973 Donovin Darius (1998-2006) 858 Mike Peterson (2003-08) 837 Kevin Hardy (1996-2001) 789 Telvin Smith (2014-18) 580 John Henderson (2002-09) 563 Rashean Mathis (2003-12) 554




Tony Brackens (Nov. 11-Dec. 30, 2001) ......8 Seven players, last: JOSH ALLEN (OCT. 6-27, 2019) ..... 4

#### **TAKEAWAYS**

Rashean Mathis (2003-12)	35
Donovin Darius (1998-2006)	
Tony Brackens (1996-2003)	
Aaron Beasley (1996-2001)	

#### **FUMBLES**



FUMBLES	
Mark Brunell (1995-2003)	46 26 26
FUMBLES LOST	
David Garrard (2002-10)	19 18

# Byron Leftwich (2003-06) ......10 LONGEST FUMBLE RECOVERY RETURNS

Maurice Jones-Drew (2006-13) ......10

Aaron Beasley (Nov. 8, 1998 vs. CIN)	90
Donovin Darius (Nov. 1, 1998 at BAL)	83
MYLES JACK (OCT. 1, 2017 AT N.Y. JETS)	81
Daryl Smith (Oct. 14, 2007 vs. HOU)	77
YANNICK NGAKOUE (DEC. 31, 2017 at TEN)	67
Ainsley Battles (Dec. 3, 2001 vs. G.B.)	60

#### FORCED FUMBLES

Tony Brackens (1996-2003)	2'
YANNICK NGAKOUE (2016-19)	14
Daryl Smith (2004-12)	
Joel Smeenge (1995-2000)	
John Henderson (2002-09)	
Akin Ayodele (2002-05)	
Kevin Hardy (1996-2001)	
Paul Spicer (2000-08)	
Bobby McCray (2004-07)	'
Donovin Darius (1998-2006)	'
Aaron Beasley (1996-2001)	

#### **OPPONENT FUMBLE RECOVERIES**

Tony Brackens (1996-2003)	13
Telvin Smith Sr. (2014-18)	. 6
Donovin Darius (1998-2006)	. 6
Fernando Bryant (1999-2003)	. 6
Kevin Hardy (1996-2001)	. 6
Bryan Schwartz (1995-99)	. 6
Travis Davis (1995-98)	

#### BLOCKS

#### **BLOCKED FIELD GOALS**

Marcus Stroud (2001-07)	2
Clyde Simmons (1996-97)	2
Calais Campbell (2017-19)	1
yson Alualu (2010-16)	1
Chris Clemons (2014-15)	1
Rashean Mathis (2003-10)	1
John Henderson (2002-09)	1
Gerald Sensabaugh (2005-08)	1
Akin Ayodele (2002-05)	1
Oon Davey (1995-98)	1

#### **BLOCKED PUNTS**

Donovin Darius (1998-2006	)2
Dave Thomas (1995-99)	2

#### **BLOCKED FIELD GOAL RETURNS**

Chris Hudson (	Sept. 22,	1997 vs	. PIT)		1
∕lickey Washin	gton (Dec	. 1, 199	6 vs. CI	N)	1

#### **BLOCKED EXTRA POINTS**

Cody Davis (Nov. 3, 2019 vs. HOU)
Telvin Smith Sr. (Dec. 31, 2017 at TEN)
Jalen Myrick (Dec. 24, 2017 at S.F.)
Sen'Derrick Marks (Nov. 20, 2016 at DET)
Tony Brackens (Oct. 5, 1997 vs. CIN)
Clyde Simmons (Sept. 22, 1996 at N.E.)

#### **BLOCKED PUNT RETURNS**

Mike Harris (Dec. 30, 2012 at TEN)	1
Zach Potter (Dec. 15, 2011 at ATL)	1
Alvis Whitted (Nov. 1, 1998 at BAL)	1
Jimmy Smith (Dec. 3, 1995 at DEN)	1





#### SCORING

POINTS	
Mike Hollis (1997)	
Mike Hollis (1999)	130
Josh Scobee (2006)	119
JOSH LAMBO (2019)	118
Mike Hollis (1996)	117
Jason Myers (2016)	110
Jason Myers (2015)	110
Mike Hollis (1998)	108
FIELD GOAL % (MIN. 20 ATTEMPTS)	
JOSH LAMBO (2019)	97.1
JOSH LAMBO (2017)	
Mike Hollis (2000)	92.3
Josh Scobee (2013)	92.0
Josh Scobee (2011)	92.0
JOSH LAMBO (2018)	90.5
Josh Scobee (2012)	89.3
Jason Myers (2015)	86.7
Mike Hollis (1997)	86.1
Mike Hollis (1996)	83.3
Mike Hollis (1999)	
Josh Scobee (2006)	81.3
DASSING VADDS	

TOUCHDOWNS	
Fred Taylor (1998) Maurice Jones-Drew (2009)	
Maurice Jones-Drew (2006)	
Allen Robinson (2015)	
Maurice Jones-Drew (2008)	14
Fred Taylor (2000)	14
James Stewart (1999)	13
Maurice Jones-Drew (2011)	11
Several players tied	10



JOSH LAMBO (2019)	33
Mike Hollis (1999)	
Mike Hollis (1997)	3
Mike Hollis (1996)	30
Jason Myers (2016)	2'
Jason Myers (2015)	20
Josh Scobee (2006)	20
Josh Scobee (2012)	
Josh Scobee (2000)	24
Mike Hollis (2000)	
EXTRA POINTS	
Mike Hollis (1998)	/, [
Josh Scobee (2010)	41
Josh Scobee (2010)	41
Josh Scobee (2010)	41 41
Josh Scobee (2010)	41 41
Josh Scobee (2010)	41 42 38 35
Josh Scobee (2010)	41 42 38 35
Josh Scobee (2010)	
Josh Scobee (2010)	

#### **PASSING**

**PASS ATTEMPTS** 

PASSING YARDS		
Blake Bortles (2015)	367 905 887 840 820 597 309	
TOUCHDOWN PASSES		
Blake Bortles (2015)	.23 .23 <b>21</b> .21 .20 .20 .19 .19	
COMPLETION % (MIN. 300 ATTEMPTS)		
David Garrard (2010)       6         David Garrard (2007)       6         Mark Brunell (1996)       6         David Garrard (2008)       6         Mark Brunell (2001)       6         David Garrard (2009)       6         Mark Brunell (2000)       6	4.0 3.4 2.6 1.1 0.9	
400-YARD PASSING GAMES		
Mark Brunell (1996)		

Blake Bortles (2016)	
Blake Bortles (2015)	606
Mark Brunell (1996)	
David Garrard (2008)	
Blake Bortles (2017)	
David Garrard (2009)	
Mark Brunell (2000)	510 512
Chad Henne (2013)	
Blake Bortles (2014)	4/5
Mark Brunell (2001)	4/3
INTERCEPTIONS	
Mark Brunell (1996)	20
Blake Bortles (2015)	18
Blake Bortles (2014)	
Blake Bortles (2016)	
Byron Leftwich (2003)	IC
Byron Lettwich (2003)	16
David Garrard (2010)	15
Chad Henne (2013)	
Mark Brunell (2000)	
Blake Bortles (2017)	
David Garrard (2008)	
Mark Brunell (2001)	13
PASSER RATING (MIN. 300 ATTEMPTS	S)
David Garrard (2007)	
GARDNER MINSHEW II (2019)	102.2
Mark Brunell (1997)	
David Garrard (2010)	
Mark Brunell (1998)	89.5
Byron Leftwich (2005)	89.3
Blake Bortles (2015)	
Mark Brunell (2002)	
Blake Bortles (2017)	84.7
300-YARD PASSING GAMES	
Blake Bortles (2015)	
Mark Brunell (1996)	
Blake Bortles (2016)	
Blake Bortles (2018)	4
Blake Bortles (2017)	4

PASS COMPLETIONS	
Blake Bortles (2016) Blake Bortles (2015) Mark Brunell (1996) David Garrard (2008) Blake Bortles (2017) David Garrard (2009) Mark Brunell (2000) Chad Henne (2013) Mark Brunell (2001) GARDNER MINSHEW II (2019)	355 353 315 315 314 305 305
INTERCEPTION % (MIN. 300 ATTEMPTS	1
1 1	•
David Garrard (2007)GARDNER MINSHEW II (2019)	1.3
Mark Brunell (1997)	1.6
Byron Leftwich (2005) Mark Brunell (2002)	1.7
David Garrard (2009)	1.7
Mark Brunell (1999)	2.0
Mark Brunell (1995)	2.0
Byron Leftwich (2004)	2.3
AVG. GAIN PER ATTEMPT (MIN. 300 ATTEMP	TS)
Mark Brunell (1996) *Led NFL*	7.8
David Garrard (2007)	
Mark Brunell (1997)	7.5
David Garrard (2010)	
Blake Bortles (2015)	
Mark Brunell (2000)	
Blake Bortles (2017)	
Byron Leftwich (2005)	

Mark Brunell (2001) ...... 7.0





#### RUSHING

RUSHING YARDS	
Maurice Jones-Drew (2011) *Led NFL* Fred Taylor (2003)	1,572
Fred Taylor (2000)	
Maurice Jones-Drew (2010)Fred Taylor (2002)	1,324
Fred Taylor (2004)	1,224
Fred Taylor (1998) Fred Taylor (2007) LEONARD FOURNETTE (2019)	1,202

#### **RUSHING AVERAGE (MIN. 150 ATTEMPTS)**

Maurice Jones-Drew (2006)	5.67
Fred Taylor (2007)	5.39
Fred Taylor (2006)	4.96
Fred Taylor (2000)	4.79
Fred Taylor (2004)	4.71
Maurice Jones-Drew (2011)	4.68
Fred Taylor (1998)	4.63
Maurice Jones-Drew (2007)	4.60
Fred Tavlor (1999)	4.60

#### **RUSHING ATTEMPTS**

Fred Taylor (2003)	345
Maurice Jones-Drew (2011)	
Maurice Jones-Drew (2009)	312
Maurice Jones-Drew (2010)	299
Fred Taylor (2000)	292
Fred Taylor (2002)	287
LEONARD FOURNETTE (2017)	
LEONARD FOURNETTE (2019)	265
Fred Taylor (1998)	264
Fred Taylor (2004)	260
•	

#### **200-YARD RUSHING GAMES**

LEONARD FOURNETTE (2019)	. 1
Fred Taylor (2000)	



#### **RUSHING TOUCHDOWNS**

Maurice Jones-Drew (2009)1
Fred Taylor (1998)1
Maurice Jones-Drew (2006)1
James Stewart (1999)1
Maurice Jones-Drew (2008)1
Fred Taylor (2000)1
LEONARD FOURNETTE (2017)
Maurice Jones-Drew (2007)
Stacey Mack (2002)
Stacey Mack (2001)
Natrone Means (1997)

#### **100-YARD RUSHING GAMES**

. (
. 5
. 5
. 6
. 6
. :
. 5
. 5
. 5
. 5
. 4

#### RECEIVING

#### RECEPTIONS

RECEIVING TOUCHDOWNS	
Jimmy Smith (1997)	82
Jimmy Smith (1996)	
Keenan McCardell (1996)	85
Keenan McCardell (1997)	85
Jimmy Smith (2000)	
Keenan McCardell (2001)	
Keenan McCardell (2000)	
Jimmy Smith (2001)	
Jimmv Smith (1999) *Led NFL*	111

Allen Robinson (2015) *Led NFL*	14
Allen Hurns (2015)	10
Marcedes Lewis (2010)	10
Reggie Williams (2007)	10
DJ CHARK JR. (2019)	8
Jimmy Smith (2001)	8
Jimmy Smith (2000)	8
Jimmy Smith (1998)	8
•	

#### 200-YARD RECEIVING GAMES

Justin Blackmon (2012)
Jimmy Smith (2000)
Jimmy Smith (1999)
Keenan McCardell (1996)

#### RECEIVING YARDS


Jimmy Smith (1999)	1,636
Allen Robinson (2015)	
Jimmy Smith (2001)	
Jimmy Smith (1997)	1,324
Jimmy Smith (1996)	1,244
Jimmy Smith (2000)	
Keenan McCardell (2000)	
Jimmy Smith (1998)	
Jimmy Smith (2004)	1.172
Keenan McCardell (1997)	1.164
Keenan McCardell (1996)	
Keenan McCardell (2001)	
Allen Hurns (2015)	
Jimmy Smith (2002)	
Jimmy Smith (2005)	
,	,

#### **100-YARD RECEIVING GAMES**

Jimmy Smith (1999)	9
Allen Robinson (2015)	
Jimmy Smith (2001)	6
Jimmy Smith (1997)	6
Allen Hurns (2015)	5
Keenan McCardell (2000)	5
Jimmy Smith (2000)	5
Jimmy Smith (1998)	5

#### YARDS PER RECEPTION (MIN. 50 RECEPTIONS)

Cecil Shorts III (2012)	17.80
Allen Robinson (2015)	17.50
Jimmy Smith (1997)	16.15
Allen Hurns (2015)	16.11
Jimmy Smith (2004)	15.84
Jimmy Smith (1998)	15.15



#### YARDAGE

#### SCRIMMAGE YARDS

laurice Jones-Drew (2011)	1,980
red Taylor (2003)	1,942
Maurice Jones-Drew (2009)	1,765
red Taylor (2002)	1,722
EONARD FOURNETTE (2019)	1,674
red Taylor (1998)	1,644
Maurice Jones-Drew (2010)	1,641
red Taylor (2000)	1,639
immy Smith (1999)	1,636
red Taylor (2004)	

#### ALL-PURPOSE YARDS

Maurice Jones-Drew (2006)	2,250
Maurice Jones-Drew (2007)	2,014
Maurice Jones-Drew (2011)	1,964
Fred Taylor (2003)	1,942
Maurice Jones-Drew (2009)	1,886
Maurice Jones-Drew (2008)	1,739
Fred Taylor (2002)	1,722
EONARD FOURNETTE (2019)	1,674
Fred Taylor (1998)	1,653
Maurice Jones-Drew (2010)	1,641

# 87





#### **PUNTING**

PUNTS	
Bryan Anger (2013)	95
Bryan Anger (2014)	94
Bryan Anger (2012)	
Brad Nortman (2017)	87
LOGAN COOKE (2018)	86
Bryan Barker (1998)	85
Chris Hanson (2004)	84
Chris Hanson (2005)	82
Chris Hanson (2001)	82
Bryan Barker (1995)	82
INSIDE THE 20	
LOGAN COOKE (2018)	37
Chris Hanson (2005)	33
Bryan Barker (1999)	32
Bryan Anger (2013)	31
Bryan Anger (2012)	31



GROSS AVERAGE (MIN. 50 PUN	TS)
Bryan Anger (2012) *NFL rookie record* Bryan Anger (2014)	
LOGAN COOKE (2019)	46.8
Brad Nortman (2016)	46.6
Bryan Anger (2015)	46.3
Bryan Anger (2013)	45.7
LOGAN COOKE (2018)	45.0

NET AVERAGE (MIN. 50 PUNTS)	
LOGAN COOKE (2019) * Led NFL * LOGAN COOKE (2018)	
Bryan Anger (2012) *NFL rookie record*	
Bryan Anger (2013)	
Bryan Anger (2014)	39.
Brad Nortman (2016)	
Bryan Anger (2015)	39.

#### RETURNS

KICKOFF RETURNS	
Brian Witherspoon (2008)	50 39 38 33 32
Reggie Barlow (1998)	
KICKOFF RETURN TOUCHDOWNS	

Eight players, last: Marqise Lee (2016).....1

PUNT RETURNS	
Alvin Pearman (2005)	49
Reggie Barlow (1998)	43
Damon Gibson (2001)	38
Reggie Barlow (1999)	38
Reggie Barlow (1997)	
Mike Thomas (2010)	
Ace Sanders (2014)	32
Chris Hudson (2006)	32
Chris Hudson (1996)	32
Reggie Barlow (2000)	

#### **PUNT RETURN AVERAGE (MIN. 15 RETURNS)**

Rashad Greene Sr. (2015)	1/ 7
DEDE WESTBROOK (2018)	
Reggie Barlow (1998)	12.9
Bobby Shaw (2002)	12.4
David Allen (2003)	12.0
Reggie Barlow (1997)	11.4
Brian Witherspoon (2008)	11.3
Reggie Barlow (1999)	10.9
Chris Hudson (1996)	10.9
Jaydon Mickens (2017)	10.6

KICKOFF RETURN YARDS	
Brian Witherspoon (2008)	1,250
Deji Karim (2010)	1,248
Jordan Todman (2014)	972
Derrick Wimbush (2005)	955
Maurice Jones-Drew (2006)	860
David Allen (2003)	831
Maurice Jones-Drew (2007)	811
Shyrone Stith (2000)	785
Reggie Barlow (1998)	747
Jordan Todman (2013)	712

#### KICKOFF RETURN AVERAGE (MIN. 15 RETURNS)

Mai 415e Lee (2010)	
Maurice Jones-Drew (2006)	27.7
Jordan Todman (2013)	27.4
Maurice Jones-Drew (2007)	26.2
Jordan Todman (2014)	25.6
Elvis Joseph (2001)	25.2
Deji Karim (2010)	25.0
Corey Grant (2017)	24.9
Reggie Barlow (1998)	24.9

#### PUNT RETURN YARDS

Reggie Barlow (1998)	555
Reggie Barlow (1999)	414
Reggie Barlow (1997)	412
Alvin Pearman (2005)	410
Mike Thomas (2010)	358
Chris Hudson (1996)	348
Damon Gibson (2001)	333
David Allen (2003)	324
Bobby Shaw (2002)	310
Rashad Greene Sr. (2015)	301

#### PUNT RETURN TOUCHDOWNS

DEDE WESTBROOK (2018) 1	ı
Jaydon Mickens (2017)1	ĺ
Rashad Greene Sr. (2015)	l
Mike Thomas (2010)	l
Bobby Shaw (2002)	l
Reggie Barlow (1998, 1999)	ĺ

#### DEFENSE

INTERCEPTIONS		
Rashean Mathis (2006)		
Marlon McCree (2002) Aaron Beasley (1999)	6	
Reggie Nelson (2007)Rashean Mathis (2005)	5	
Donovin Darius (2004)	5	
Rashean Mathis (2004) Deon Figures (1997)		

#### INTs RETURNED FOR TOUCHDOWN

Rashean Mathis (2008) Aaron Beasley (1999)	
Several players tied	
SACKS	
Calais Campbell (2017)	14.5
<b>YANNICK NGAKOUE (2017)</b>	12.0
Tony Brackens (1999)	12.0
Tony Brackens (2001)	11.0
JOSH ALLEN (2019)	10.5
Calais Campbell (2018)	10.5
Kevin Hardy (1999)	

#### **TACKLES**

aul Posluszny (2012)	231
ardy Nickerson (2001)	
ussell Allen (2012)	201
aul Posluszny (2011)	
like Peterson (2005)	190
/ali Rainer (2002)	188
evin Hardy (1998)	186
like Peterson (2004)	178





#### **DEFENSE & FUMBLES**

TAKEAWAYS	
Donovin Darius (2004) Rashean Mathis (2006) A.J. Bouye (2017) Marlon McCree (2002) Aaron Beasley (1999)	8 6 6
FORCED FUMBLES	
Tony Brackens (1999) YANNICK NGAKOUE (2017) Tony Brackens (1997)	. 6

FUMBLES		
Blake Bortles (2015)	14	
Blaine Gabbert (2011)	14	
David Garrard (2009)	14	
Mark Brunell (1996)	14	
OPPONENT FUMBLE RECOVERIES		

Donovin Darius (2004) ...... 4 Bryan Schwartz (1998) ...... 4

FUMBLES LOST	
David Garrard (2009)	
Blake Bortles (2016)	6
Blake Bortles (2015)	5

# **SINGLE-GAME RECORDS**

#### **SCORING**

James Stewart (Oct. 12, 1997 vs. PHI) Maurice Jones-Drew (Dec. 11, 2011 vs. T.B.) Fred Taylor (Nov. 19, 2000 at PIT) Several players tied	24 24
FIELD GOALS	
Josh Scobee (Oct. 10, 2010 at BLIF)	5

DUINTS

FIELD GOALS	
Josh Scobee (Oct. 10. 2010 at BUF)	5
Josh Scobee (Nov. 25, 2007 vs. BUF)	5
Mike Hollis (Sept. 10, 2000 at BAL)	5
Mike Hollis (Nov. 30, 1997 vs. BAL)	5
Mike Hollis (Dec. 1, 1996 vs. CIN)	5
Several players tied	4

#### **TOUCHDOWNS**

ames Stewart (Oct. 12, 1997 vs. PHI)	
Maurice Jones-Drew (Dec. 11, 2011 vs. T.B.)	
red Taylor (Nov. 19, 2000 at PIT)everal players tied	

#### **EXTRA POINTS** Josh Scobee (Dec. 23, 2007 vs. OAK) ...... 7 JOSH LAMBO (Dec. 17, 2017 vs. HOU) .......6 Jason Myers (Dec. 13, 2015 vs. IND) ...... 6 Mike Hollis (Nov. 1, 1998 at BAL)......6



#### **PASSING**

**PASS ATTEMPTS** 

PASSING YARDS	
Mark Brunell (Sept. 22, 1996 at N.E.)	430 421 388 386 382 376 376 374
PASSING TDs	
Blake Bortles (Dec. 6, 2015 at TEN)	4 4 4

David Garrard (Oct. 31, 2010 at DAL)...... 4 Quinn Gray (Dec. 30, 2007 at HOU) ...... 4 Mark Brunell (Nov. 29, 1998 at CIN) ...... 4

Blake Bortles (Oct, 7, 2018 at K.C.)	
Byron Leftwich (Oct. 10, 2004 at S.D.)	
Blake Bortles (Oct. 18, 2015 vs. HOU)	53
Mark Brunell (Oct. 20, 1996 at STL)	52
Blake Bortles (Nov. 12, 2017 vs. LAC)	51
Chad Henne (Dec. 29, 2013 at IND)	51
Chad Henne (Dec. 23, 2012 vs. N.E.)	51
Blake Bortles (Dec. 24, 2017 at S.F.)	50
Blake Bortles (Sept. 18, 2016 at S.D.)	50
Blake Bortles (Oct. 4, 2015 at IND)	50
Mark Brunell (Sept. 10, 2000 at BAL)	50

Blake Bortles (Uct. 4, 2015 at IND)50
Mark Brunell (Sept. 10, 2000 at BAL)50
INTERCEPTIONS
Mark Brunell (Oct. 20, 1996 at STL)
AVG. GAIN PER ATTEMPT (MIN. 20 ATTEMPTS)
Blake Bortles (Oct. 22, 2017 at IND)

Blake Bortles (Dec. 17, 2017 vs. HOU).......11.2

Chad Henne (Dec. 29, 2013 at IND)	Blake Bortles (Dec. 24, 2017 at S.F.)
Mark Brunell (Sept. 10, 2000 at BAL)50	COMPLETION % (MIN. 20 ATTEMPTS)
INTERCEPTIONS	GARDNER MINSHEW II (SEPT. 8, 2019 VS. K.C.) 88.0
Mark Brunell (Oct. 20, 1996 at STL)       5         Blake Bortles (Oct, 7, 2018 at K.C.)       4         Luke McCown (Sept. 18, 2011 at NYJ)       4         David Garrard (Sept. 19, 2010 at S.D.)       4         David Garrard (Nov. 12, 2006 vs. HOU)       4	Mark Brunell (Sept. 7, 2003 at CAR)       85.2         Mark Brunell (Oct. 29, 2000 at DAL)       83.3         Rob Johnson (Aug. 31, 1997 at BAL)       83.3         David Garrard (Dec. 2, 2007 at IND)       82.8         David Garrard (Oct. 31, 2010 at DAL)       81.0         David Garrard (Oct. 10, 2010 at BUF)       80.0
AVG. GAIN PER ATTEMPT (MIN. 20 ATTEMPTS)	Mark Brunell (Oct. 6, 1996 at N.O.)
Blake Bortles (Oct. 22, 2017 at IND)	

PASS COMPLETIONS	
Mark Brunell (Oct. 20, 1996 at STL)	3'
Byron Leftwich (Oct. 10, 2004 at S.D.)	3
Blake Bortles (Oct. 7, 2018 at K.C.)	3
Blake Bortles (Oct. 27, 2016 at TEN)	3
Nick Foles (Nov. 17, 2019 at IND)	3
Nick Foles (Nov. 24, 2019 at TEN)	32
Blake Bortles (Dec. 24, 2017 at S.F.)	3,

#### **COMPLETION % (MIN. 20 ATTEMPTS)** DNED MINCHEM II (SEDT 8 2019 VS K C )

OF INDIVIDUAL TO THE OF THE OF THE OFFICE OFFICE OFFICE OFFICE OF THE OFFICE OFFICE OFFICE OFFICE OFFICE OFFICE OFFICE OFFICE OF	
Mark Brunell (Sept. 7, 2003 at CAR)	85.2
Mark Brunell (Oct. 29, 2000 at DAL)	83.3
Rob Johnson (Aug. 31, 1997 at BAL)	83.3
David Garrard (Dec. 2, 2007 at IND)	82.8
David Garrard (Oct. 31, 2010 at DAL)	81.0
David Garrard (Oct. 10, 2010 at BUF)	0.08
Mark Brunell (Oct. 6, 1996 at N.O.)	0.08



# SINGLE-GAME RECORDS



#### RUSHING

RUSHING YARDS	
Fred Taylor (Nov. 19, 2000 at PIT) <b>LEONARD FOURNETTE (Sept. 29, 2019 at DEN).</b> Fred Taylor (Dec. 21, 2003 vs. N.O.)	<b> 225</b> 194 186
LEONARD FOURNETTE (Oct. 8, 2017 at PIT) Fred Taylor (Dec. 3, 2000 vs. CLE) Maurice Jones-Drew (Sept. 23, 2012 at IND) Maurice Jones-Drew (Nov. 1, 2009 at TEN) Maurice Jones-Drew (Jan. 1, 2012 vs. IND)	<b>181</b> 181 177 177
RUSHING TOUCHDOWNS	
James Stewart (Oct. 12, 1997 vs. PHI)	

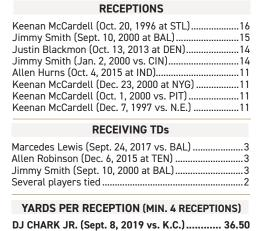
RUSHING ATTEMPTS	
Fred Taylor (Sept. 25, 2005 at NYJ	37
Fred Taylor (Dec. 21, 2003 vs. N.O.)	34
Maurice Jones-Drew (Oct. 18, 2009 vs. STL)	
Fred Taylor (Nov. 23, 2003 at NYJ)	32
Fred Taylor (Dec. 17, 2000 at CIN)	32
Fred Taylor (Dec. 6, 1998 vs. Det.)	32
Maurice Jones-Drew (Dec. 5, 2010 at TEN)	31
Fred Taylor (Oct. 29, 2000 at DAL)	31



#### **RUSHING AVERAGE (MIN. 10 ATTEMPTS)**

Maurice Jones-Drew (Dec. 10, 2006 vs. IND)	11.07
Maurice Jones-Drew (Oct. 14, 2007 vs. HOU)	10.42
Fred Taylor (Oct. 31, 1999 at CIN)	8.53
Maurice Jones-Drew (Sept. 24, 2006 at IND)	7.92
Stacey Mack (Dec. 30, 2001 vs. K.C.)	7.81
Fred Taylor (Nov. 19, 2000 at PIT)	7.80
LEONARD FOURNETTE (Sept. 29, 2019 at DEN)	7.76
- · · · · · · · · · · · · · · · · · · ·	

#### RECEIVING & YARDAGE



Justin Blackmon (Nov. 18, 2012 at HOU) ......33.71 Ernest Wilford (Dec. 24, 2005 at HOU) ......29.50 Andre Rison (Sept. 22, 1996 at N.E.).....28.75

#### **RECEIVING YARDS** Jimmy Smith (Sept. 10, 2000 at BAL).....291 Justin Blackmon (Nov. 18, 2012 at HOU).....236 Keenan McCardell (Oct. 20, 1996 at STL).....232 Jimmy Smith (Nov. 21, 1999 vs. N.O.).....220 Justin Blackmon (Oct. 13, 2013 at DEN).....190 KEELAN COLE (Dec. 17, 2017 vs. HOU) ...... 186 Jimmy Smith (Jan. 2, 2000 vs. CIN)......165 DJ CHARK JR. (Oct. 6, 2019 at CAR) ...... 164 Jimmy Smith (Sept. 22, 1997 vs. PIT)......164 Jimmy Smith (Dec. 1, 1996 vs. CIN)......162



Jimmy Smith (Sept. 10, 2000 at BAL)	291
Fred Taylor (Nov. 19, 2000 at PIT)	248
LEONARD FOURNETTE (Sept. 29, 2019 at DEN)	. 245
Fred Taylor (Sept. 29, 2002 vs. NYJ)	237
Justin Blackmon (Nov. 18, 2012 at HOU)	236
Keenan McCardell (Oct. 20, 1996 at STL)	232
Fred Taylor (Dec. 21, 2003 at N.O.)	225
Maurice Jones-Drew (Nov. 21, 2010 vs. CLE)	220
Jimmy Smith (Nov. 21, 1999 vs. N.O.)	220
Fred Taylor (Sept. 20, 1998 vs. BAL)	213

**SCRIMMAGE YARDS** 

#### **ALL-PURPOSE YARDS**

Maurice Jones-Drew (Dec. 10, 2006 vs. IND)	303
Jimmy Smith (Sept. 10, 2000 at BAL)	291
Maurice Jones-Drew (Oct. 14, 2007 vs. HOU)	260
Fred Taylor (Nov. 19, 2000 at PIT)	248
LEONARD FOURNETTE (Sept. 29, 2019 at DEN)	245
Maurice Jones-Drew (Sept. 24, 2006 at IND)	244
Fred Taylor (Sept. 29, 2002 vs. NYJ)	237
Justin Blackmon (Nov. 18, 2012 at HOU)	236
Maurice Jones-Drew (Nov. 23, 2008 vs. MIN)	233
Keenan McCardell (Oct. 20, 1996 at STL)	232

#### **PUNTING**



#### **PUNTS**

Bryan Anger (Sept. 8, 2013 vs. K.C.)	11
Adam Podlesh (Nov. 16, 2008 vs. TEN)	10
Several players tied	9

#### DI INTE INCIDE 30 (CINCE 3000)

1 ON 13 INSIDE 20 (SINGE 2000)	
Brvan Anger (Nov. 17, 2013 vs. ARI)	6
Brad Nortman (Oct. 1, 2017 at NYJ)	5
Bryan Anger (Oct. 4, 2015 at IND)	5
Bryan Anger (Dec. 9, 2012 vs. NYJ)	

#### GROSS AVERAGE (MIN. 4 PUNTS)

Bryan Anger (Dec. 23, 2012 vs. N.E.)	56.3
Bryan Anger (Oct. 11, 2015 at T.B.)	55.3
Brad Nortman (Oct. 16, 2016 at CHI)	55.0
Brad Nortman (Oct. 2, 2016 vs. IND)	53.8
Bryan Barker (Oct. 19, 1997 at DAL)	53.8
Bryan Anger (Sept. 9, 2012 at MIN)	53.5
Bryan Anger (Sept. 23, 2012 at IND)	53.5

#### **NET AVERAGE (MIN. 4 PUNTS)**

Brad Nortman (Oct. 16, 2016 at CHI)	
LOGAN COOKE (Dec. 16, 2018 vs. WAS) 50.	J.S
Adam Podlesh (Dec. 23. 2007 vs. OAK)49.	
LOGAN COOKE (Dec. 15, 2019 at OAK) 49.	



### SINGLE-GAME RECORDS



#### RETURNS

Deji Karim (Oct. 18, 2010 vs. TEN) Jermaine Lewis (Oct. 10, 2004 at S.D.) Curtis Marsh Sr. (Nov. 12, 1995 vs. SEA)	7
KICKOFF RETURN AVERAGE (MIN. 3 RETURNS	<b>i)</b>
Maurice Jones-Drew (Nov. 4, 2007 at N.O.)	3.0 1.3 9.7

**KICKOFF RETURNS** 



#### **KICKOFF RETURN YARDS** Jordan Todman (Sept. 28, 2014 at S.D.) ...... 174 Curtis Marsh Sr. (Nov. 12, 1995 vs. SEA)...... 169 MICHAEL WALKER (Nov. 24, 2019 at TEN)....... 157 Rashad Jennings (Nov. 18, 2012 at HOU) ...... 149 David Allen (Dec. 14, 2003 at N.E.)...... 147 Alvis Whitted (Dec. 26, 1999 at TEN) ....... 147 **PUNT RETURNS** Jaydon Mickens (Nov. 12, 2017 vs. LAC)......7 Alvin Pearman (Dec. 18, 2005 vs. S.F.)......7 Alvin Pearman (Nov. 13, 2005 vs. BAL).....7 Several players tied ......6 PUNT RETURN TDs DEDE WESTBROOK (Dec. 16, 2018 vs. WAS) ....... 1 Jaydon Mickens (Nov. 5, 2017 vs. CIN)......1 Rashad Greene Sr. (Dec. 13, 2015 vs. IND)......1 Mike Thomas (Dec. 19, 2010 at IND) ......1 Bobby Shaw (Oct. 6, 2002 vs. PHI)......1

KICKOFF RETURN TDs	
Marqise Lee (Dec. 18, 2016 at HOU)	1 1 1 1
PUNT RETURN YARDS	
Reggie Barlow (Sept. 13, 1998 vs. K.C.)	
PUNT RETURN AVERAGE (MIN. 3 RETU	IRNS)
Reggie Barlow (Sept. 13, 1998 vs. K.C.)  DEDE WESTBROOK (Dec. 16, 2018 vs. WAS)  Jaydon Mickens (Nov. 5, 2017 vs. CIN)  Reggie Barlow (Nov. 23, 1997 at CIN)  Reggie Barlow (Nov. 2, 1997 at TEN)  Mike Thomas (Dec. 19, 2010 at IND)  Jaydon Mickens (Dec. 10, 2017 vs. SEA)  Reggie Barlow (Nov. 29, 1998 at CIN)	28.0 26.3 26.3 24.8 24.8

#### DEFENSE, FUMBLES & BLOCKS

INTERCEPTIONS	
TRE HERNDON (OCT. 27, 2019 vs. NYJ)	2
Jalen Ramsey (Nov. 18, 2018 vs. PIT)	
A.J. Bouye (Dec. 10, 2017 vs. SEA)	
Tashaun Gipson Sr. (Oct. 8, 2017 at PIT)	
Davon House (Nov. 15, 2015 at BAL)	
Derek Cox (Oct. 31, 2010 at DAL)	
Rashean Mathis (Nov. 5, 2006 vs. TEN)	2
Rashean Mathis (Sept. 18, 2006 vs. PIT)	2
Terry Cousin (Nov. 13, 2005 vs. BAL)	2
Rashean Mathis (Oct. 30, 2005 at STL)	2
Donovin Darius (Jan. 2, 2005 at OAK)	2
Rashean Mathis (Dec. 19, 2004 at G.B.)	2
Marlon McCree (Sept. 15, 2002 at K.C.)	2
Rayna Stewart (Sept. 10, 2000 at BAL)	2
Aaron Beasley (Sept. 12, 1999 vs. S.F.)	2
Deon Figures (Aug. 31, 1997 at BAL)	
OPPONENT FUMBLE RECOVERIES	

#### 

TACKLES	
Hardy Nickerson (Nov. 25, 2001 vs. Bal.)	23
Russell Allen (Sept. 16, 2012 vs. Hou.)	22
Wali Rainer (Oct. 13, 2002 at Ten.)	22
T.J. Slaughter (Nov. 25, 2001 vs. Bal.)	22
Paul Posluszny (Dec. 19, 2012 at Mia.)	21
Bryan Schwartz (Dec. 17, 1995 at Det.)	21
Russell Allen (Nov. 18, 2012 at Hou.)	20
Daryl Smith (Dec. 18, 2010 at Ind.)	20
Kevin Hardy (Nov. 1, 1998 at Bal.)	20

INITa	DETI	IDNED	EOD	TOU	CHD	AVAZO

IN 12 KETOKNED FOR TOOCHDOWN
YANNICK NGAKOUE (OCT. 20, 2019 AT CIN) Telvin Smith (Dec. 23, 2018 at MIA)
MYLES JACK (Sept. 9, 2018 at NYG)
Barry Church (Oct. 8, 2017 at PIT)
Telvin Smith (Oct. 8, 2017 at PIT)
Jalen Ramsey (Dec. 24, 2016 vs. TEN)
Telvin Smith (Oct. 25, 2015 vs. BUF)
Dwayne Gratz (Dec. 28, 2014 at HOU)
Paul Posluszny (Oct. 13, 2013 at DEN)
Rashean Mathis (Sept. 21, 2008 at IND)
Rashean Mathis (Oct. 5, 2008 vs. PIT)
Clint Ingram (Dec. 9, 2007 vs. CAR) Aaron Glenn (Oct. 28, 2007 at T.B.)
Scott Starks (Nov. 5, 2006 vs. TEN)
Mike Peterson (Nov. 13, 2005 vs. BAL)
Rashean Mathis (Oct. 16, 2005 at PIT)
Tony Brackens (Nov. 28, 1999 at BAL)
Aaron Beasley (Sept. 26, 1999 vs. TEN)
Aaron Beasley (Sept. 12, 1999 vs. S.F.)
Mickey Washington (Oct. 22, 1995 at CLE)

SACKS	
Calais Campbell (Sept. 10, 2017 at HOU)	4.0
Calais Campbell (Sept. 19, 2019 vs. TEN)	3.0
Chris Clemons (Nov. 23, 2014 at IND)	3.0
Paul Spicer (Sept. 25, 2005 at NYJ)	3.0
John Henderson (Oct. 6, 2002 vs. PHI)	3.0
Kelvin Prichett (Oct. 5, 1997 vs. CIN)	3.0

#### FORCED FUMBLES

Tony Brackens I	Oct. 3, 1	1999 vs.	PIT)	3
Several players	tied			2

#### **BLOCKED FIELD GOALS**

12 players, last: Calais Campbell (Oct. 6, 2019 at CAR)....1

#### **BLOCKED PUNTS**

13 players, last; Dan Skuta (Jan. 1, 2017 at Ind.)......1



# **ROOKIE RECORDS**



#### **SCORING & PASSING**

POINTS (SEASON)	
Fred Taylor (1998)	96 93 90 36 32 30
PASSING YARDS (GAME)	
GARDNER MINSHEW II (Oct 6, 2019 at CAR) Blake Bortles (Oct. 12, 2014 at TEN) Byron Leftwich (Oct. 5, 2003 vs. S.D.) GARDNER MINSHEW II (Nov. 3, 2019 vs. HOU) GARDNER MINSHEW II (Dec. 30, 2019 vs. IND) Blake Bortles (Nov. 9, 2014 vs. DAL) Byron Leftwich (Dec. 14, 2003 at N.E.) GARDNER MINSHEW II (Oct. 27, 2019 vs. NYJ) GARDNER MINSHEW II (Sept. 8, 2019 vs. K.C.) Byron Leftwich (Oct. 12, 2003 vs. Mia.) GARDNER MINSHEW II (Oct. 20, 2019 at CIN)	336 336 <b>309</b> <b>295</b> 290 288 <b>279</b> <b>275</b> 256
PASS COMPLETIONS (SEASON)	
GARDNER MINSHEW II (2019)  Blake Bortles (2014)	280 239 210 34 23 3
PASSING TDs (SEASON)	
GARDNER MINSHEW II (2019)  Byron Leftwich (2003)  Blaine Gabbert (2011)  Blake Bortles (2014)  Jonathan Quinn (1998)  David Garrard (2002)  Ace Sanders (2013)	14 12 11 2
INTERCEPTIONS (SEASON)	
Blake Bortles (2014)	16 11 <b>6</b> 3

TOUCHDOWNS (SEASON)
Fred Taylor (1998)17
Maurice Jones-Drew (2006)16
<b>LEONARD FOURNETTE (2017)</b>
Matt Jones (2005)5
Justin Blackmon (2012)5
PASS ATTEMPTS (SEASON)
Blake Bortles (2014)475
GARDNER MINSHEW II (2019) 470
Byron Leftwich (2003)418
Blaine Gabbert (2011)413 Jonathan Quinn (1998)64
David Garrard (2002)46
Rob Johnson (1995)7
Matt Jones (2005)3
LaBrandon Toefield (2003)2
PASS COMPLETIONS (GAME)
Blake Bortles (Oct. 12, 2014 at TEN)32
Blake Bortles (Sept. 28, 2014 at S.D.)29
GARDNER MINSHEW II (Dec. 29, 2019 vs. IND)27
GARDNER MINSHEW II (Nov. 3, 2019 vs. HOU) 27
<b>GARDNER MINSHEW II (Oct. 6, 2019 at CAR) 26</b> Byron Leftwich (Oct. 12, 2003 vs. MIA)24
GARDNER MINSHEW II (Dec. 8, 2019 vs. LAC) 24
GARDNER MINSHEW II (Sept. 15, 2019 at HOU)23
PASSING TDs (GAME)
GARDNER MINSHEW II (Dec. 29, 2019 vs. IND)3
GARDNER MINSHEW II (Oct. 27, 2019 vs. NYJ) 3
12 times, last: Gardner Minshew II (Dec. 19, 2019 at OAK)2
INTERCEPTIONS (CAME)
INTERCEPTIONS (GAME)
Blake Bortles (Oct. 19, 2014 vs. CLE)
Byron Leftwich (Oct. 12, 2003 vs. MIA)
Dyron Leitwich (3cpt. 20, 2003 at 1100)



PASSING YARDS (SEASON)
GARDNER MINSHEW II (2019) ......3,271



#### RUSHING

RUSHING YARDS (SEASON)	
Fred Taylor (1998)	
_EONARD FOURNETTE (2017)	1,04
Maurice Jones-Drew (2006)	94
Г.J. Yeldon (2015)	74
James Stewart (1995)	
Blake Bortles (2014)	
GARDNER MINSHEW II (2019)	34
Elvis Joseph (2001)	
_aBrandon Toefield (2003)	
Rashad Jennings (2009)	20
Greg Jones (2004)	16

RUSHING YARDS (GAME)	
Fred Taylor (Dec. 6, 1998 vs. DET)	<b> 181</b> 166
LEONARD FOURNETTE (Oct. 15, 2017 vs. LAR) Fred Taylor (Nov. 15, 1998 vs. T.B.)	130
Fred Taylor (Sept. 20, 1998 vs. BAL)	128
Fred Taylor (Sept. 27, 1998 at TEN) T.J. Yeldon (Oct. 25, 2015 vs. BUF)	

RUSHING ATTEMPTS (SEAS	ON)
EONARD FOURNETTE (2017)	268
Fred Taylor (1998)	264
Г.J. Yeldon (2015)	182
Maurice Jones-Drew (2006)	166
James Stewart (1995)	137
Elvis Joseph (2001)	68
SARDNER MINSHEW II (2019)	67
Greg Jones (2004)	62
Blake Bortles (2014)	56
_aBrandon Toefield (2003)	53



# **ROOKIE RECORDS**



#### RUSHING

RUSHING ATTEMPTS (GAME)
Fred Taylor (Dec. 6, 1998 vs. DET)32
LEONARD FOURNETTE (Nov. 19, 2017 at CLE) 28
LEONARD FOURNETTE (Oct. 8, 2017 at PIT) 28
Fred Taylor (Nov. 8, 1998 vs. CIN)27
LEONARD FOURNETTE (Sept. 10, 2017 at HOU) 26
T.J. Yeldon (Sept. 20, 2015 vs. MIA)25
Maurice Jones-Drew (Dec. 17, 2006 at TEN)25
Fred Taylor (Sept. 27, 1998 at TEN)25
LEONARD FOURNETTE (Dec. 10, 2017 vs. SEA) 24
LEONARD FOURNETTE (Oct. 1, 2017 at NYJ) 24
Fred Taylor (Dec. 20, 1998 at MIN)23
Fred Taylor (Sept. 20, 1998 vs. BAL)23

RUSHING TDs (SEASON)		
Fred Taylor (1998) Maurice Jones-Drew (2006) LEONARD FOURNETTE (2017)	13	
Greg Jones (2004)		
T.J. Yeldon (2015)	2	
Storm Johnson (2014)	2	
Byron Leftwich (2003)	2	
LaBrandon Toefield (2003)	2	
David Garrard (2002)	2	
James Stewart (1995)		

RUSHING TDs (GAME)	
Fred Taylor (Nov. 15, 1998 vs. T.B.) LEONARD FOURNETTE (Oct. 8, 2017 at PIT)	
Maurice Jones-Drew (Dec. 24, 2006 vs. N.E.)	
Maurice Jones-Drew (Dec. 10, 2006 vs. IND)	2
Maurice Jones-Drew (Oct. 8, 2006 vs. NYJ)	2
David Garrard (Oct. 13, 2002 at Ten.)	2
Fred Taylor (Dec. 6, 1998 vs. Det.)	2
Fred Taylor (Oct. 12, 1998 vs. Mia.)	2
Fred Taylor (Oct. 12, 1998 vs. MIA)	

#### RECEIVING & YARDAGE

RECEPTIONS (SEASON)	
Justin Blackmon (2012)  Allen Hurns (2014)  Ace Sanders (2013)  Allen Robinson (2014)  Mike Thomas (2009)  Maurice Jones-Drew (2006)  Fred Taylor (1998)  KEELAN COLE (2017)  Pete Mitchell (1995).	51 48 48 46
RECEIVING TDs (SEASON)	
Allen Hurns (2014)	
SCRIMMAGE YARDS (SEASON)	
Fred Taylor (1998)  Maurice Jones-Drew (2006)  LEONARD FOURNETTE (2017)  T.J. Yeldon (2015)  Justin Blackmon (2012)  KEELAN COLE (2017)  James Stewart (1995)  Allen Hurns (2014)	1,37' 1,34: 1,01' 88: 74:

RECEPTIONS (GAME)	
Pete Mitchell (Nov. 19, 1995 at T.B.)	8
YARDS/REC. (SEASON) (MIN. 25 RECEPTION	ONS)
KEELAN COLE (2017)  Justin Blackmon (2012)  Allen Hurns (2014)  Pete Mitchell (1995)  DEDE WESTBROOK (2017)  Matt Jones (2005)  Allen Robinson (2014)  Marqise Lee (2014)  Reggie Williams (2004)  Fred Taylor (1998)	13.! 12.! 12.! 12.! 11 11

red Taylor (1998)	9.6
ALL-PURPOSE YARDS (SEASON	)
Maurice Jones-Drew (2006)	1,65 1,44 1,41 1,34

RECEIVING YARDS (SEASON)	
Justin Blackmon (2012) KEELAN COLE (2017)	748
Allen Robinson (2014)	548
Pete Mitchell (1995)	484
Mike Thomas (2009)	43
Marqise Lee (2014)	
YARDS/REC. (GAME) (MIN. 4 RECEPT	IONS)
Justin Blackmon (Nov. 18, 2012 at HOU) Allen Hurns (Sept. 7, 2014 at PHI)	27.
KEELAN COLE (Doc. 17 2017 vs. HOLL)	24

100-YARD RECEIVING GAMES (SEASON)	
KEELAN COLE (2017)	:
Allen Hurns (2014)	
Justin Blackmon (2012)	
Matt Jones (2005)	٠
Pete Mitchell (1995)	

 Matt Jones (Nov. 13, 2005 vs. BAL)
 23.4

 T.J. Yeldon (Dec. 6, 2015 at TEN)
 19.8

 Atlen Robinson (Sept. 14, 2014 at Was.)
 18.8

#### DEFENSE



SACKS (SEASON)		
JOSH ALLEN (2019)	10.5	
YANNICK NGAKOUE (2016)	8.0	
Tony Brackens (1996)		
John Henderson (2002)	6.5	
Kevin Hardy (1996)		
Tyson Alualu (2010)	3.5	
Derrick Harvey (2008)		
Bobby McCray (2004)		
Chris Smith (2014)	3.0	
Akin Ayodele (2002)		
Larry Śmith (1999)	3.0	
INTERCEPTIONS (SEASON)		
Reggie Nelson (2007)	5	
Derek Cox (2009)	4	

Kevin Hardy (1996)	130 117 108
TACKLES (GAME)	
IAOREES (OAPIE)	
Bryan Schwartz (Dec. 17, 1995 at Det.)	21
Bryan Schwartz (Dec. 24, 1995 vs. Cle.)	
Bryan Schwartz (Dec. 10, 1995 vs. Ind.)	17
TAKEAWAYS (SEASON)	
Derek Cox (2009)	F
Reggie Nelson (2007)	
Fernando Bryant (1990)	

TACKLES (SEASON)



# **OPPONENT RECORDS**



	SCORING	
POINTS	TOUCHDOWNS	
Derrick Henry, Tennessee (Dec. 6, 2018)24  Jeff Reed, Pittsburgh (Dec. 1, 2002)	Derrick Henry, Tennessee (Dec. 6, 2018)4 Several players tied, last: C. McCaffrey, CAR, 2019 3	
	PASSING	
PASSING YARDS	PASS ATTEMPTS	INTERCEPTIONS THROWN
Matt Schaub, Houston (Nov. 18, 2012)527 Drew Brees, New Orleans (Nov. 4, 2007)445	Ben Roethlisberger, Pittsburgh (Oct. 8, 2017) 55 Matt Schaub, Houston (Nov. 18, 2012) 55	Ben Roethlisberger, Pittsburgh (Oct. 8, 2017) Jon Kitna, Dallas (Oct. 31, 2010)
Peyton Manning, Indianapolis (Sept, 25. 2000) 440 Carson Palmer, Arizona (Nov. 17, 2013)	Andrew Luck, Indianapolis (Dec. 2, 2018)	YARDAGE
TOUCHDOWN PASSES	Rich Gannon, Kansas City (Nov. 9, 1997)50	SCRIMMAGE YARDS
Matt Schaub, Houston (Nov. 18, 2012)	PASS COMPLETIONS           Matt Schaub, Houston (Nov. 18, 2012)	Andre Johnson, Houston (Nov. 18, 2012)
		ALL-PURPOSE YARDS
RUSHING YARDS  Derrick Henry, Tennessee (Dec. 6, 2018)238	RUSHING ATTEMPTS Terry Allen, Washington (Sept. 28, 1997)	Andre Johnson, Houston (Nov. 18, 2012)
Chris Johnson, Tennessee (Dec. 8, 2016)	Several players tied (A. Foster, HOU, 2011)	Andre Davis, Houston (Dec. 30, 2007)25
Steven Jackson, St. Louis (Oct. 30, 2005)	LONGEST RUSH Derrick Henry, Tennessee (Dec. 6, 2018)	KICKING FIELD GOALS
RUSHING TOUCHDOWNS	Chris Johnson, Tennesee (Nov. 1, 2009)89t Marcus Mariota, Tennessee (Dec. 6, 2015)87t	Jeff Reed, Pittsburgh (Dec. 1, 2002)
Derrick Henry, Tennessee (Dec. 6, 2018)4	Joey Galloway, Seattle (Nov. 12 ,1995)86t Christian McCaffrey, Carolina (Oct. 6, 2019)84t	Adam Vinatieri, New England (Sept. 22, 1996)
RECE	IVING	LONGEST FIELD GOALS
RECEPTIONS	RECEIVING YARDS	Jason Elam, Denver (Oct. 25, 1998)
Reggie Wayne, Indianapolis (Oct. 3, 2010)	Andre Johnson, Houston (Nov, 18, 2012)	Phil Dawson, Arizona (Nov. 26, 2017)
Fim Brown, Oakland (Dec. 21, 1997)	Sammy Watkins, Kansas City (Sept. 8, 2019) 198 Terrell Owens, Buffalo (Nov. 22, 2009)197	EXTRA POINTS
Ves Welker, New England (Dec. 27, 2009)	RECEIVING TOUCHDOWNS	Several players tied (M. Badgley, LAC, 2019)
Ferrell Owens, Buffalo (Nov. 22, 2009)98t	Several players tied (S. Watkins, K.C., 2019) 3	MOST BLOCKED KICKS (FGs, PATs)
osh Gordon, Cleveland (Dec. 1, 2013)	Coveract players dea (c. Frankins, Files, 2017),	Several players tied (D. Autry, IND, 2018)
PUN	TING	
PUNTS	GROSS AVERAGE (MIN. 4 PUNTS)	
LOHIO	UNUSS AVERAGE (MIN. 4 PUNTS)	

Craig Hentrich, Tennessee (Nov. 4, 2001)......57.5

Ryan Allen, New England (Sept. 16, 2018).................55.5 Marquette King, Oakland (Oct. 23, 2016)..............54.6



Chris Gardocki, Cleveland (Dec. 3, 2000) ...... 12

# **OPPONENT RECORDS**

**KICKOFF RETURNS** 

MarTey Jenkins, Arizona (Dec. 10, 2000)...... 8

Nate Jacquet, Minnesota (Dec. 23, 2001) ......8

Justin Miller, N.Y. Jets (Oct. 8, 2006) ...... 8



**LONGEST KICKOFF RETURNS** 

Chad Simpson, Indianapolis (Dec. 17, 2009)......93t

	DEFENSE	
SACKS	TACKLES	INTERCEPTIONS
Ryan Kerrigan, Washington (Sept. 14, 2014)4.0 Connor Barwin, Houston (Nov. 27, 2011)4.0 John Abraham, Atlanta (Dec. 15, 2011)3.5 Whitney Mercilus, Houston (Jan. 3, 2016)3.5	Samari Rolle, Tennessee (Dec. 26, 1999) Several players tied (K. Byaard, TEN, 2017)	
	Steven ration, remiessee (Sec. 8, 2010)	LONGEST INTERCEPTION RETURNS
		Anthony Henry, Cleveland (Dec. 16, 2001)
	RETURNS	
PUNT RETURNS	PUNT RETURN YARDS	LONGEST PUNT RETURNS
Jacoby Jones, Houston (Nov. 27, 2011)       7         Dexter McCluster, Kansas City (Sept. 8, 2013)       7         Andre Roberts, Washington (Sept. 14, 2014)       7         Several players tied (D. Carter, HOU, 2018)       6	Eddie Drummond, Detroit (Nov. 14, 2004)       199         Darius Reynaud, Tennessee (Dec. 30, 2012)       160         Roscoe Parrish, Buffalo (Nov. 26, 2006)       104         Steve Smith, Carolina (Sept. 9, 2003)       102	Eddie Drummond, Detroit (Nov. 14, 2004)

**KICKOFF RETURN YARDS** 

Andre Davis, Houston (Dec. 30, 2007) ......234

Glyn Milburn, Chicago (Sept. 6, 1998)......197



# **NFL SCHEDULE**



Week 1		Week 4		Week 7		Week 10	
Thursday, September		Thursday, October 1		(Bye Week: Indianapol		(Bye Week: Atlanta, Dallas, City, L.A. Chargers	
Houston at Kansas City	8:20 PM	Denver at N.Y. Jets	8:20 PM	Jacksonville, Minnesota, Ter	nnessee)	City, L.A. Chargers,	J
Sunday, September 1	3	Sunday, October 4		Thursday, October 2	2	Thursday, November	12
Indianapolis at Jacksonville		Jacksonville at Cincinnati	1:00 PM	N.Y. Giants at Philadelphia	8:20 PM	Indianapolis at Tennessee	8:20 PM
Seattle at Atlanta	1:00 PM	Indianapolis at Chicago	1 00 PM				
N.Y. Jets at Buffalo	1:00 PM	Cleveland at Dallas	1:00 PM	Sunday, October 25		Sunday, November 1	
Chicago at Detroit	1:00 PM	New Orleans at Detroit	1:00 PM	Detroit at Atlanta	1:00 PM	Jacksonville at Green Bay	1:00 PM
Green Bay at Minnesota Miami at New England	1:00 PM 1:00 PM	Pittsburgh at Tennessee Seattle at Miami	1:00 PM 1:00 PM	Cleveland at Cincinnati L.A. Chargers at Miami	1:00 PM 1:00 PM	Houston at Cleveland Washington at Detroit	1:00 PM 1:00 PM
Philadelphia at Washington	1:00 PM	L.A. Chargers at Tampa Bay	1:00 PM	Carolina at New Orleans	1:00 PM	Philadelphia at N.Y. Giants	1:00 PM
Las Vegas at Carolina	1:00 PM	Baltimore at Washington	1:00 PM	Buffalo at N.Y. Jets	1:00 PM	Cincinnati at Pittsburgh	1:00 PM
Cleveland at Baltimore	1:00 PM	Arizona at Carolina	1:00 PM	Dallas at Washington	1:00 PM	Tampa Bay at Carolina	1:00 PM
L.A. Chargers at Cincinnati	4:05 PM	Minnesota at Houston	1:00 PM	Pittsburgh at Baltimore	1:00 PM	Denver at Las Vegas	4:05 PM
Tampa Bay at New Orleans	4:25 PM	N.Y. Giants at L.A. Rams	4:05 PM	Green Bay at Houston	1:00 PM	N.Y. Jets at Miami	4:05 PM
Arizona at San Francisco	4:25 PM	New England at Kansas City		Seattle at Arizona	4:05 PM	Buffalo at Arizona	4:05 PM
Dallas at Los Angeles Rams	8:20 PM	Buffalo at Las Vegas	4:25 PM	Kansas City at Denver	4:25 PM	Seattle at L.A. Rams	4:25 PM
		Philadelphia at San Francisco	8:20 PM	San Francisco at New England		Denver at Atlanta	1:00 PM
Monday, September 1		M		Tampa Bay at Las Vegas	8:20 PM	Seattle at Buffalo	1:00 PM
Pittsburgh at N.Y. Giants Tennessee at Denver	7:15 PM 10:10 PM	Monday, October 5 Atlanta at Green Bay	8:15 PM	Manday Ostober 24		Chicago at Tennessee Baltimore at Indianapoliis	1:00 PM 1:00 PM
Termessee at Deriver	10.10 FM	Attailta at Green bay	0.13 FM	Monday, October 26 Chicago at L.A. Rams	8:15 PM	Carolina at Kansas City	1:00 PM
Week 2		Week 5		Cilicago at L.A. Nams	0.13 F 141	Detroit at Minnesota	1:00 PM
Thursday, September	17	(Bye Week: Detroit, Green	n Bav)	Week 8		N.Y. Giants at Washington	1:00 PM
Cincinnati at Cleveland	8:20 PM	(_,,	,,	(Bye Week: Atlanta, Dallas	s, L.A.	Houston at Jacksonville	1:00 PM
		Thursday, October 8	3	Chargers, Tennessee		Las Vegas at L.A. Raiders	4:05 PM
Sunday, September 2	0	Tampa Bay at Chicago	8:20 PM			Pittsburgh at Dallas	4:25 PM
Jacksonville at Tennessee	1:00 PM			Thursday, October 2		Miami at Arizona	4:25 PM
N.Y. Giants at Chicago	1:00 PM	Sunday, October 11		Atlanta at Carolina	8:20 PM	New Orleans at Tampa Bay	8:20 PM
Atlanta at Dallas	1:00 PM	Jacksonville at Houston	1:00 PM				
Detroit at Green Bay	1:00 PM	Carolina at Atlanta	1:00 PM	Sunday, November 1		Monday, November	
Minnesota at Indianapolis Buffalo at Miami	1:00 PM 1:00 PM	Buffalo at Tennessee	1:00 PM 1:00 PM	New England at Buffalo Tennessee at Cincinnati	1:00 PM 1:00 PM	Minnesota at Chicago	8:15 PM
San Francisco at N.Y. Jets	1:00 PM 1:00 PM	Las Vegas at Kansas City Denver at New England	1:00 PM	Las Vegas at Cleveland	1:00 PM 1:00 PM	Week 11	
L.A. Rams at Philadelphia	1:00 PM	Arizona at N.Y. Jets	1:00 PM	Indianapolis at Detroit	1:00 PM	(Bye Week: Buffalo, Chicago	n Miami
Denver at Pittsburgh	1:00 PM	Philadelphia at Pittsburgh	1:00 PM	Minnesota at Green Bay	1:00 PM	N.Y. Giants, N.Y. Jets, San F	
Carolina at Tampa Bay	1:00 PM	L.A. Rams at Washington	1:00 PM	N.Y. Jets at Kansas City	1:00 PM	,,	
Washington at Arizona	4:05 PM	Cincinnati at Baltimore	1:00 PM	L.A. Rams at Miami	1:00 PM	Thursday, November	19
Kansas City at L.A. Chargers	4:25 PM	Miami at San Francisco	4:05 PM	Jacksonville at L.A. Chargers	4:05 PM	Indianapolis at Tennessee	8:20 PM
Baltimore at Houston	4:25 PM	Indianapolis at Cleveland	4:25 PM	New Orleans at Chicago	4:25 PM		
New England at Seattle	8:20 PM	N.Y. Giants at Dallas	4:25 PM	San Francisco at Seattle	4:25 PM	Sunday, November 2	
		Minnesota at Seattle	8:20 PM	Dallas at Philadelphia	8:20 PM	Pittsburgh at Jacksonville	1:00 PM
Monday, September 2		Manday Ostober 13	,	Manday Nevember	2	Philadelphia at Cleveland	1:00 PM
New Orleans at Las Vegas	8:15 PM	Monday, October 12 L.A. Chargers at New Orlean		Monday, November 2 Tampa Bay at N.Y. Giants	8:15 PM	Green Bay at Indianapolis Atlanta at New Orleans	1:00 PM 1:00 PM
Week 3		L.A. Chargers at New Ortean	5 0. I J F I I	rampa bay at N.T. Olants	0.13 F 141	Cincinnati at Washington	1:00 PM
Thursday, September 2	24	Week 6		Week 9		Tennessee at Baltimore	1:00 PM
Miami at Jacksonville	8:20 PM	(Bye Week: Las Vegas, New	England,	(Bye Week: Cincinnati, Cleve	land, L.A.	New England at Houston	1:00 PM
		New Orleans, Seattle		Rams, Philadelphia)		L.A. Chargers at Denver	4:05 PM
Sunday, September 2			_	_	_	Dallas at Minnesota	4:25 PM
Chicago at Atlanta	1:00 PM	Thursday, October 1		Thursday, November		Kansas City at Las Vegas	8:20 PM
L.A. Rams at Buffalo	1:00 PM	Kansas City at Buffalo	8:20 PM	Green Bay at San Francisco	8:20 PM	Manday Navamban	2
Washington at Cleveland Tennessee at Minnesota	1:00 PM 1:00 PM	Sunday, October 18	,	Sunday, November 8	•	Monday, November 2 L.A. Chargers at Tampa Bay	
Las Vegas at New England	1:00 PM	Detroit at Jacksonville	1:00 PM	Houston at Jacksonville	1:00 PM	L.A. Chargers at fampa bay	0.13 FM
San Francisco at N.Y. Giants	1:00 PM	Houston at Tennessee	1:00 PM	Denver at Atlanta	1:00 PM		
Cincinnati at Philadelphia	1:00 PM	Cincinnati at Indianapolis	1:00 PM	Seattle at Buffalo	1:00 PM		
Houston at Pittsburgh	1:00 PM	Atlanta at Minnesota	1:00 PM	Chicago at Tennessee	1:00 PM		
N.Y. Jets at Indianapolis	4:05 PM	Washington at N.Y. Giants	1:00 PM	Baltimore at Indianapoliis	1:00 PM		
Carolina at L.A. Chargers	4:05 PM	Baltimore at Philadelphia	1:00 PM	Carolina at Kansas City	1:00 PM		
Tampa Bay at Denver	4:25 PM	Cleveland at Pittsburgh	1:00 PM	Detroit at Minnesota	1:00 PM		
Detroit at Arizona	4:25 PM	Chicago at Carolina	1:00 PM	N.Y. Giants at Washington	1:00 PM		
Dallas at Seattle	4:25 PM	Miami at Denver	4:05 PM	Las Vegas at L.A. Raiders	4:05 PM		
Green Bay at New Orleans	8:20 PM	N.Y. Jets at L.A. Chargers Green Bay at Tampa Bay	4:05 PM 4:25 PM	Pittsburgh at Dallas Miami at Arizona	4:25 PM 4:25 PM		
Monday, September 2	28	L.A. Rams at San Francisco	8:20 PM	New Orleans at Tampa Bay	4:25 PM 8:20 PM		
Kansas City at Baltimore 8:15 PM		Lini Namo at San Francisco	J.20 F 14	Hew Orteans at rainpa bay	J.20 F 14		
	3	Monday, October 19	)	Monday, November	9		
		Arizona at Dallas	8:15 PM	New England at N.Y. Jets	8:15 PM		



## NFL SCHEDULE



Week 12							
	Thursday, November	26					
	. D	10					

Houston at Detroit 12:30 PM Washington at Dallas 4:30 PM Baltimore at Pittsburgh 8:20 PM

Sunday, November 29 1:00 PM Cleveland at Jacksonville 1:00 PM Las Vegas at Atlanta L.A. Chargers at Buffalo 1:00 PM N.Y. Giants at Cincinnati 1:00 PM Tennessee at Indianapolis 1:00 PM Carolina at Minnesota 1:00 PM Arizona at New England 1:00 PM Miami at N.Y. Jets 1:00 PM 4:05 PM New Orleans at Denver San Francisco at L.A. Rams 4:05 PM Kansas City at Tampa Bay 4:25 PM

Monday, November 30

8:20 PM

Chicago at Green Bay

Seattle at Philadelphia 8:15 PM

#### Week 13

Thursday, December 3
Dallas at Baltimore 8:20 PM

Sunday, December 6 1:00 PM Jacksonville at Minnesota New Orleans at Atlanta 1:00 PM Detroit at Chicago 1:00 PM Cleveland at Tennessee 1:00 PM 1:00 PM Cincinnati at Miami Las Vegas at N.Y. Jets 1:00 PM Washington at Pittsburgh 1:00 PM Indianapolis at Houston 1:00 PM L.A. Rams at Arizona 4:05 PM 4:05 PM N.Y. Giants at Seattle Philadelphia at Green Bay 4:25 PM New England at L.A. Chargers 4:25 PM Denver at Kansas City 8:20 PM

Monday, December 7

Buffalo at San Francisco 8:15 PM

#### Week 14

**Thursday, December 10**New England at L.A. Rams 8:20 PM

Sunday, December 13 Tennessee at Jacksonville 1:00 PM Houston at Chicago 1:00 PM 1:00 PM Dallas at Cincinnati Green Bay at Detroit 1:00 PM 1:00 PM Kansas City at Miami Arizona at N.Y. Giants 1:00 PM 1:00 PM Minnesota at Tampa Bay Denver at Carolina 1:00 PM Indianapolis at Las Vegas 4:05 PM 4:05 PM N.Y. Jets at Seattle New Orleans at Philadelphia 4:25 PM Atlanta at L.A. Chargers 4:25 PM Washington at San Francisco 4:25 PM Pittsburgh at Buffalo 8:20 PM

Monday, December 14

Baltimore at Cleveland 8:15 PM

#### Week 15 Thursday, December 17

L.A. Chargers at Las Vegas 8:20 PM

Sunday, December 20

Buffalo at Denver **TBD** Carolina at Green Bay **TBD** TBD Detroit at Tennessee TBD Houston at Indianapolis N.Y. Jets at L.A. Rams **TBD** Jacksonville at Baltimore 1:00 PM Tampa Bay at Atlanta 1:00 PM 1:00 PM New England at Miami Chicago at Minnesota 1:00 PM Cleveland at N.Y. Giants 1:00 PM 4:05 PM Philadelphia at Arizona Kansas City at New Orleans 4:25 PM San Francisco at Dallas 8:20 PM

Monday, December 21

Pittsburgh at Cincinnati 8:15 PM

#### Week 16 Friday, December 25

Minnesota at New Orleans 8:20 PM

Sunday, December 27

Sulluay, Decelliber 21					
Tampa Bay at Detroit	TBD				
Miami at Las Vegas	TBD				
Cleveland at N.Y. Jets	TBD				
San Francisco at Arizona	TBD				
Denver at L.A. Chargers	TBD				
Chicago at Jacksonville	1:00 PM				
Atlanta at Kansas City	1:00 PM				
Indianapolis at Pittsburgh	1:00 PM				
Carolina at Washington	1:00 PM				
N.Y. Giants at Baltimore	1:00 PM				
Cincinnati at Houston	1:00 PM				
L.A. Rams at Seattle	4:05 PM				
Philadelphia at Seattle	4:25 PM				
Tennessee at Green Bay	8:20 PM				

#### Monday, December 28

Buffalo at New England 8:15 PM

Week 17

Sunday, January 3 Jacksonville at Indianapolis 1:00 PM Miami at Buffalo 1:00 PM Green Bay at Chicago 1:00 PM Baltimoré at Cincinnati 1:00 PM Pittsburgh at Cleveland 1:00 PM 1:00 PM Minnesota at Detroit L.A. Chargers at Kansas City 1:00 PM N.Y. Jets at New England 1:00 PM 1:00 PM Dallas at N.Y. Giants Washington at Philadelphia 1:00 PM 1:00 PM Atlanta at Tampa Bay 1:00 PM New Orleans at Carolina Tennesee at Houston 1:00 PM 4:25 PM Las Vegas at Denver 4:25 PM Arizona at L.A. Rams Seattle at San Francisco 4:25 PM

All times listed are in Eastern

Saturday, January 9 AFC Wild Card Playoffs NFC Wild Card Playoffs

Sunday, January 10 AFC Wild Card Playoffs NFC Wild Card Playoffs

**Saturday, January 16** AFC Divisional Playoffs NFC Divisional Playoffs

**Sunday, January 17** AFC Divisional Playoffs NFC Divisional Playoffs

**Sunday, January 24** AFC Championship Game NFC Championship Game

**Sunday, January 31** AFC-NFC Pro Bowl in Las Vegas

> Sunday, February 7 Super Bowl LV in Tampa

