

I WILL I HUUSAND





Perhaps best known as co-founder of The Home Depot, Arthur Blank is now widely recognized for his diverse businesses. Named by ESPN as the 2021 Sports Philanthropist of the Year, Blank is a tireless advocate of using purpose and profit hand-in-hand to benefit the communities around him. Blank has been distinguished by Forbes as one of the World's 100 Greatest Living Business Minds 2017, Sports Business Journal's Executive of the Year 2018 and Sports Business Journal's one of the 50 Most Influential People in Sports 2016, 2017, 2018

In addition to the Blank Family Foundation, Blank's Family of Businesses includes the Atlanta Falcons and Atlanta United; the nationwide PGA TOUR Superstore; three ranches in Montana, Mountain Sky Guest Ranch, West Creek Ranch and Paradise Valley Ranch; and Mercedes-Benz Stadium, which hosted the 2019 Super Rowl and is home to the Falcons and Atlanta United.

In 2020, Blank released his book Good Company, a national best-seller, highlighting how the core values successfully used to the build The Home Depot can be applied to varying businesses. Blank believes in the importance of making a difference – professionally

and personally. In addition to the company's financial success, during his 23 years with The Home Depot the company donated more than \$113 million to communities, while associates participated in hundreds of thousands of hours of volunteer time. Blank is applying the same business acumen and values in building his competitive, successful and community-oriented businesses today.

Blank is dedicated to his own giving back. Since 1995, the Arthur M. Blank Family Foundation has granted more than \$800 million, and will significantly accelerate the impact of its philanthropy over the next 10+ years in its new collective areas of giving, which include Youth Development, Democracy, and Environment. The foundation also leads giving programs for each of the for-profit businesses in Blank's portfolio. Through his Foundation and businesses, Blank has donated nearly \$7 million to COVID-19 pandemic relief.

A native of Queens, N.Y., Blank received a B.S. Degree in Business Administration with Distinction from Babson College. Blank resides in Atlanta, Georgia and is the father of six children and has six grandchildren. Consistent with the way he approaches work and life, his favorite T-shirt appropriately reads, "There is no finish line."



STEVE CANNON

CEO AMBSE

Steve Cannon was named chief executive officer of AMB Sports & Entertainment in December of 2015, assuming the day-to-day leadership of the company's for-profit businesses. Cannon leads all business operations of the National Football League's Atlanta Falcons, Atlanta United of Major League Soccer, Mercedes-Benz Stadium, PGA TOUR Superstore and Mountain Sky Guest Ranch. He is also on the Arthur M. Blank Family Foundation's board of directors.

Since his start with the AMB Group, Cannon's leadership has played a part in Mercedes-Benz Stadium being named the Sports Business Journal Sports Facility of the Year in 2019. In addition to being the home for the Falcons, the stadium is also home to Atlanta United FC, the Major League Soccer team that was awarded to Blank in April 2014 and began play in 2017, winning the MLS Cup in only list second season and being named the 2019 Sports Business Journal Sports Team of the Year. The facility also hosts other premier sports and entertainment events throughout the year.

Mercedes-Benz Stadium and the city of Atlanta hosted Super Bowl LIII in February of 2019. This was the first time the city of Atlanta hosted a Super Bowl since 2000.

On top of Super Bowl LIII, Mercedes-Benz Stadium has attracted several marquee events to the city of Atlanta, such as the 2018 College Football Playoff National Championship, the 2020 NCAA Final Four and many others events, including the National Semifinals of the College Football Playoff, Chick-Fil-A Kickoff Game, SEC Championship Game and the Chick-Fil-A Peach Bowl.

Earlier in 2018, Sports Business Journal named the Mercedes-Benz Stadium Food & Beverage Experience the Sports Breakthrough of the Year. The innovative approach to pricing, quality, value, and selection helped move the Falcons from 18th in the league in 2016 to 1st in the NFL in 2017 for food and beverage. MBS also ranked 1st in Major League Soccer over the same period.

The innovation continues in 2019 as Mercedes-Benz Stadium became the first NFL or MLS stadium to go cashless, speeding up transactions and shortening waits at concession stands and merchandise shops, while responding to fans' feedback and cutting prices on stadium food down even further to become even more

affordable.

Prior to joining AMB Group, Cannon served as president and chief executive officer of Mercedes-Benz USA (MBUSA) and was responsible for leading operations that generated record sales with annual revenues exceeding \$20 billion. During his tenure, MBUSA achieved a first-ever No. 1 ranking on the American Customer Satisfaction Index and was also lauded as one of the best places to work by Fortune Magazine five years in a row. Cannon oversaw MBUSA's successful headquarters relocation from New Jersey to the metro Atlanta area, in addition to crafting a sports sponsorship strategy that closely aligned the premium brand with properties reflective of its category leadership and brand position.

Cannon began his automotive career in 1991 as executive assistant to the president and CEO of Mercedes-Benz of North America (predecessor to MBUSA). From there, he moved to Stuttgart, Germany and joined a small team tasked with the development, manufacturing and launch of the M-Class, the first Mercedes-Benz SUV ever made in, and for this market. Following his time in Germany, Cannon served as director of marketing for Debis Financial Services (Jater Daimler Financial Services). He also served as principal for The Richards Group, one of the largest independent full-service advertising agencies in the U.S. before re-joining MBUSA in 2007 where he served as the vice president of marketing for MBUSA from June 2007 until he was promoted to president and CEO in 2012

The National Wrestling Hall of Fame honored Cannon as the organization's Outstanding American for 2019. The Hall of Fame's Outstanding American award is presented to those individuals who have used the disciplines of wrestling to launch notable careers in other walks of life, such as science and technology, business and industry, government and the military, and the arts and humanities.

Cannon graduated with honors from the United States Military Academy at West Point (B.S., Economics). He is Airborne Ranger qualified and served as Ist Lieutenant in West Germany during the fall of the Iron Curtain. During his time in the Army he also served five years as an artillery officer.

Cannon and his wife, Ann, reside in Atlanta and are the parents of nine children.



RICH MCKAY President & CEO

Falcons President and CEO, Rich McKay, has been a fixture in the National Football League for more than 30 years. One of the League's most influential executives, McKay joined the Atlanta Falcons in 2004. During McKay's tenure, the Falcons have been to the playoffs seven times, been to three NFC Championship games and participated in Super Bowl LI. McKay was hired by Owner and Chairman Arthur M. Blank in 2004 and served his first four years as the team's general manager. He was promoted to president and chief executive officer in 2011. That same year, national columnist and creator of Monday Morning Quarterback (MMQB), Peter King, named McKay number 10 out of the 100 most influential people in the NFL. In 2019, The Athletic put McKay in The NFL's 100 most influential business people of all-time

McKay played a central role in the development, opening, and operation of Mercedes-Benz Stadium in addition to his Falcons duties. With the stadium built and operating with a best-in-class leadership team, led by AMBSE CEO Steve Cannon, McKay returned his focus to a larger role in the operation of the Falcons with the Falcons head coach and general manager reporting to him.

McKay was the point person in the negotiation, development and building of Mcredes-Benz Stadium, a process that began in earnest in 2008. Working closely with Blank, the city of Atlanta, the state of Georgia and the Georgia World Congress Center Authority, McKay helped to secure approval and financing for Mercedes-Benz Stadium and created a true public-private partnership. The club broke ground on Mercedes-Benz Stadium on May 19, 2014, and it was completed in August of 2017 and serves as the home of the Atlanta Falcons and Atlanta United. He is the only executive to have led two successful stadium negotiations (Atlanta and Tampa Bay). In April of 2014, McKay was named President of AMB Sports & Entertainment (AMBSE) which oversees the Falcons, Atlanta United and Mercedes-Benz Stadium.

McKay has served as a member of the NFL's Competition Committee since 1994, which is longer than any member has ever served. He has led the committee as co-chairman (1998-2011) or chairman (2011-current) since 1998. The eight-member committee is comprised of NFL head coaches and League executives who study the game and recommend rule changes and modifications to ensure player safety while promoting competitiveness. The Competition Committee has recommended and passed over fifty (50) player safety rules changes since 2002. In addition to his commitment to advancing the game, McKay has been involved in the negotiation of collective bargaining agreements with the National Football League Players Association and was highly involved in the negotiations that led to the ten year collective bargaining agreement signed in 2011 and the newest ten year agreement that was executed this past March.

Prior to joining the Falcons, McKay spent 10 years with the Tampa Bay Buccaneers, serving as general manager. While serving as general manager for Tampa Bay (1994-2003) and Atlanta (2004-2008), McKay was the architect of a Super Bowl winning team (Super Bowl XXXVII) as well as six teams that reached the playoffs and three that advanced to the NFC Championship game. During his 15 seasons in the General Manager role, his teams compiled an overall record of 112-96 with a playoff record of 6-5. As a GM, McKay worked with three different NFL head coaches who have guided their respective teams to NFC Championship games – Tony Dungy in 1999 with Tampa Bay, Jon Gruden in 2002 with Tampa Bay and Jim Mora in 2004 with Atlanta.

McKay's personnel scouting acumen was a successful formula which produced 59 players that played in the Pro Bowl during his time as an NFL General Manager. McKay showed his eye for talent when he drafted eight players in the 1997 draft class that went on to play a combined 1,175 games, with 772 starts over their careers. Those players helped contribute to Tampa Bay's 41 Pro Bowl selections between 1997 through 2002, which were the most in the NFL. To put it into perspective, the Buccaneers only had 19 Pro Bowl selections in the first 21 years of their history leading up to 1997. Additionally, 11 of McKay's former lieutenants have risen through the ranks to sit in the general manager's chair at other NFL franchises.

While many of the players McKay drafted developed into Pro Bowl performers on the field, several have been stars in their community. Atlanta Falcons Limited Partner Warrick Dunn, whom McKay drafted in 1997 with Tampa Bay, was the recipient of the 2004 Walter Payton/NFL Man of the Year award. This award is presented annually to the NFL's most philanthropic player. Derrick Brooks, who was also a draft selection of McKay's, was also a co-recipient of the award in 2000.

The McKay family is one of the most successful football families with substantial roots in both the collegiate and professional game. Rich's late father, the legendary John McKay, led the University of Southern California Trojans to four national championships in 16 seasons. ESPN recently ran a list of the 150 greatest teams in college football's 150-year history and McKay had four of the top 70 teams and the 3rd ranked team of all time.

Rich's older brother J.K. McKay, was a starting wide receiver for the Trojans and part of two national championship teams (1972 & 1974) in addition to playing in three Rose Bowl games while playing for his father. Between the three McKay's, they have won six national championships, participated as a player or coach in 12 Rose Bowls, participated as a coach, player or team executive in six NFL conference championship games, won two National Collegiate Coach of the Year Awards, won one XFL Championship as a general manager, and won one Super Bowl as a general manager. The McKay football roots are continuing to grow, as Rich's son John reached Super Bowl LIII in Atlanta working as a Pro Scout for the Los Angeles Rams.

Both Coach McKay and Rich saw their first draft picks selected to the Pro Football Hall of Fame. Lee Roy Selmon was the first pick for John McKay as a head coach of the Tampa Bay Buccaneers in 1976 while Warren Sapp was the first pick for Rich McKay in 1995. After the enshrinement of Sapp and Derrick Brooks, Rich McKay became the first and only general manager in NFL history to have his first two draft picks go on to be first-ballot members of the Pro Football Hall of Fame.

McKay earned his bachelor's degree in Economics in 1981 from Princeton University, graduated from Stetson's College of Law in 1984, clerked for two years for Tampa's U.S. District Judge William Terrell Hodges, and was inducted into the Stetson Law Hall of Fame on November 2014. McKay worked at the Tampa law firm of Hill, Ward, and Henderson, P.A., from 1986-1992 where he served as General Counsel for the Buccaneers. Born March 16, 1959, in Eugene, Oregon, McKay grew up in Los Angeles and Tampa, graduating from Tampa's Jesuit High School.


As an avid long-distance runner, Rich has participated in and finished six marathons including two New York City Marathons, an Atlanta Marathon, and the Los Angeles in Marathon in 2013 and in 2016, and the 2019 San Diego marathon.

McKay and his wife, Terrin, have two sons; Hunter, a 2012 graduate of Samford University in Birmingham, Alabama who is now employed in the Sports Information Office at Kennesaw State University in Kennesaw, Ga., and John, a 2015 graduate of the University of Southern California is the assistant director of pro scouting with the Los Angeles Rams.

EHHAMU1

TWUTHUUSAND





ARTHUR SMITH

Head Coach

SMITH'S COACHING BACKGROUND

Head Coach | Atlanta Falcons 2021 2018-20 Offensive Coordinator | Tennessee Titans 2016-18 Tight Ends | Tennessee Titans 2014-16 Asst. Tight Ends | Tennessee Titans 2013 O Line & Asst. TEs | Tennessee Titans 2012 Offensive OC | Tennessee Titans 2011 Defensive OC | Tennessee Titans 2010 Defensive Intern/Admin Asst. | Ole Miss Defensive QC | Washington Football Team 2007-08 2006 Grad. Assistant | North Carolina

Arthur Smith was named the 18th head coach in Atlanta Falcons history on January 15, 2021 and takes over the club after serving as the Tennessee Titans offensive coordinator for the last two seasons (2019-2020). During that span, Smith orchestrated one of the NFL's top offenses with the Titans leading the league in red-zone touchdown percentage (75.2), ranking fifth points per game (27.9) and fifth in total offense (379.6). He oversaw the second-ranked rushing attack in the NFL, averaging 153.5 yards per game on the ground.

Over the last two seasons, the Titans have been among the league's best in the red zone. The club's 75.6 (2019) and 75.0 (2020) red zone touchdown percentages are the fourth and fifth-best single-season marks by a team since 2000.

In 2020, Smith's offense averaged 30.7 points per game and 491 total points which was good for fourth in the NFL and stand as the second-highest marks in team history. He also oversaw one of the most potent rushing attacks in league history as Derrick Henry became just the eighth player in NFL history to rush for more than 2,000 yards in a single season. Henry's 2,027 rushing yards rank fifth all-time and paced the Titans to the league's second-best rushing offense in 2020, trailing only the Baltimore Ravens. Tennessee's 168.1 yards per game on the ground set a club record and Henry eclipsed Chris Johnson's franchise record of 2,006 rushing yards set in 2009.

While Smith was able to build his offense around the talents of Henry in the run game, he also has been credited with revitalizing the career of quarterback Ryan Tannehill. In two seasons running Smith's offense, the former No. 8 overall draft pick started 26 games and totaled 6,561 passing yards with 55 touchdowns, 13 interceptions,

and a 110.6 passer rating, while completing 67.3 percent of his passes. Tannehill was named to the Pro Bowl for the first time in his career in 2019 after leading the NFL with a 117.5 passer rating and was named the Comeback Player of the Year by both the Associated Press and the Pro Football Writers of America.

Smith also fostered the development of wide receiver A.J. Brown, who has cited Julio Jones as a mentor. Brown eclipsed 1,000 receiving yards in each of his first two seasons in the NFL and has scored 19 touchdowns in 30 career games. In addition to Brown, four-year veteran receiver Corey Davis has also blossomed under Smith. Davis tied his career-high with 65 receptions and set new bests with 984 receiving yards and five touchdowns in 2020.

In 2019, Smith helped lead the Titans to the team's first AFC Championship Game appearance in 17 years. In his first season as offensive coordinator, the Titans led the NFL in red-zone efficiency (75.6 percent), ranked third in rushing offense (138.9 yards per game), and fourth in yards per play (6.12). The Titans' percentage in the red zone was the highest since the 2013 Denver Broncos (76.1). Tannehill and Henry became the fourth NFL teammates to lead the NFL in passer rating and rushing yards, respectively since the current passer rating system was implemented in 1973.

Smith served under four different Titans head coaches, working his way up from his 2011 position of defensive assistant/quality control coach. He also spent time as an offensive assistant/quality control coach (2012), offensive line/tight ends assistant (2013), and assistant tight ends coach (2014-15) before taking over as tight ends coach during the 2015 season and holding the position through 2018.

Prior to joining the Titans, Smith spent two years as the defensive quality control coach for the Washington Football Team from 2007-08 serving on legendary coach Joe Gibbs' staff. In addition to his coaching role, he also worked as a college scouting assistant in Washington in 2007. In 2010, Smith worked at Ole Miss as an administrative assistant/defensive intern, primarily working with the linebackers.

Smith graduated from North Carolina where he played offensive line and later joined the Tar Heels coaching staff as a graduate assistant (2006), working with the offensive line.

Born and raised in Memphis, Tenn., he went to high school at Georgetown Prep (North Bethesda, Md.). Smith and his wife, Allison, currently live in Nashville with their two sons, Tanner and Liam, and their daughter, Sophie.



DEAN PEES

Defensive Coordinator

PEES' COACHING BACKGROUND

Defensive Coordinator Atlanta Falcons
Defensive Coordinator Tennessee Titans
Defensive Coordinator Baltimore Ravens
Linebackers Baltimore Ravens

2006-09 Defensive Coordinator | New England Patriots

2004-05 Linebackers | New England Patriots

1998-2003 Head Coach | Kent State

1995-97 Defensive Coordinator/Inside LBs | Michigan State

1994 Secondary | Notre Dame 1990-93 Defensive Coordinator | Toledo

1987-89 Secondary | Navy

Defensive Coordinator/Secondary | Miami (Ohio) 1983-86 Defensive Coordinator/Secondary | University of

1979-82

1975-78 Head Coach | Elmwood (Ohio) High School

1973-74 Assistant Coach | Elmwood (Ohio) High School

Dean Pees is in his first season as defensive coordinator for the Atlanta Falcons and his 48th season of coaching overall.

Pees comes to Atlanta with 16 years of experience as an NFL coach, including 12 years as a defensive coordinator with the Tennessee Titans, Baltimore Ravens and New England Patriots. Pees is one of eight defensive coordinators in NFL history to coach in a Super Bowl with two different teams, doing so with New England in 2007 and Baltimore in 2012.

In 10 of his 12 seasons as a defensive coordinator, Pees' defenses have ranked in the top 12, including his first season in Tennessee in 2018 when the Titans ranked eighth in total defense and third in scoring defense allowing only 18.9 points per game – the fewest points allowed by Tennessee since 2008. Pees' defense ranked second in the red zone (44.7 percent), sixth in passing defense (216.9 yards per game) and first in fourth-quarter defense (65.9 yards per game) in 2018.

The Titans finished with the eighth-best third-down defense (36.3 percent) and 12th-best rushing defense (104.5 avg.) in 2019. Pees' defense limited Patriots QB Tom Brady and Ravens QB Lamar Jackson to 13 and 12 points, respectively, in the 2019 postseason en route to the AFC Championship Game. Following the postseason run, Pees decided to step down as the Titans defensive coordinator.

Prior to his time in Tennessee, Pees spent eight seasons with the Baltimore Ravens from 2010-17, including six seasons as defensive coordinator (2012-17). After coaching linebackers for his first two seasons in Baltimore, Pees was promoted to defensive coordinator in 2012. In his first season as defensive coordinator, the Ravens won Super Bowl XLVII. Over his six years as defensive coordinator, Pees' defense ranked eighth in yards allowed per game (334.7), inith in points allowed (21.1 avg.), 10th in sacks (236), eighth in rushing yards per game (103.4 avg.), fourth in rushing yards per play (3.9 avg.) and seventh in opponent passer rating (85.4). The Ravens finished in the top 12 in total defense in five of six seasons under

In 2017, his final year in Baltimore, the Ravens led the NFL in interceptions (22), takeaways (34), and shutouts (three), while their defensive passer rating (72.4) and five defensive touchdowns – tied with Detroit and Philadelphia – ranked second. Baltimore's three shutouts were the most in a season since the 2003 Patriots. That season, the Rayens also had three defensive players named to the Pro Bowl - linebacker C.J. Mosley, outside linebacker Terrell Suggs and safety Eric Weddle.

After finishing with the eighth-ranked defense in 2015 (337.4 yards per game), the 2016 Ravens defense finished seventh in total yards per game, joining the Denver Broncos and Seattle Seahawks as the only clubs to finish in the top 10 in total defense in each season from 2014-16. Under Pees, the Ravens tied Kansas City and San Diego for the most interceptions (18) in the NFL in 2016. Mosley and Weddle earned Pro Bowl honors while helping the Ravens allow the ninth-fewest points per game (20.1) and the second-lowest opponents' third-down percentage (35.0).

The 2014 Ravens defense, which featured Pro Bowl selections Mosley and outside linebacker Elvis Dumervil, ranked second in red zone defense (42.6 percent), allowed the league's sixth-fewest points (18.9) and eighth-fewest yards per game (336.9). Dumervil, who set a franchise record with 17 sacks, and Suggs (12 sacks) combined to produce the most sacks (29) among teammates in the NFI that season.

In 2013, the Rayens defense starred Pro Bowlers Suggs and defensive tackle Haloti Ngata, who led the unit to the third-best finish on third down (33.5 percent) and the seventh-best mark in red zone defense (48.8 percent touchdown rate). Linebacker Daryl Smith was one of three NFL defenders to post at least 100 tackles, five sacks and three interceptions. Cornerback Lardarius Webb tied for the league lead with 22 passes defensed.

In 2012, his first year as coordinator, Pees' unit was depleted by injuries to key starters, including Suggs, who missed the first six games, and future Hall of Fame linebacker Ray Lewis, who missed the final 10 regular season games. With Ngata and safety Ed Reed earning Pro Bowl nods, the Super Bowl-winning defense was the NFL's second best in the red zone, limiting opponents to 43.4 percent inside the 20.

Before joining Baltimore's staff, Pees spent six seasons (2004-09) under Bill Belichick on New England's staff, including four years (2006-09) as defensive coordinator. During his tenure as defensive coordinator, the Patriots were the only team in the NFL to finish in the top 10 in scoring defense in four consecutive seasons. The Patriots also allowed fewer than 20 points per game in every season under Pees, the best four-year run of any coordinator in the Belichick

Prior to entering the NFL's coaching ranks, Pees spent 25 years coaching at the collegiate level, including 21 seasons as a head coach or coordinator. He spent six seasons (1998-2003) as the head coach at Kent State University where he coached future NFL Pro Bowl linebacker James Harrison and Josh Cribbs.

From 1995-97, Pees served as the defensive coordinator and inside linebackers coach at Michigan State under head coach Nick Saban. The Spartans reached the postseason in each of Pees' three seasons and finished with the 13th-ranked defense in the nation in his final season in Fast Lansing.


In 1994, Pees coached All-American and future Pro Bowl cornerback Bobby Taylor at Notre Dame under head coach Lou Holtz. From 1990-93, Pees was the defensive coordinator at the University of Toledo under Saban.

A native of Dunkirk, Ohio, Pees earned his bachelor's degree in secondary education from Bowling Green State University. In May 2019, he gave the commencement speech to his alma mater's graduating class that included an original musical piece that he wrote and performed on the piano.

Pees has been honored with several awards during his career. He was added as a member of the Hardin County Ohio Sports Hall of Fame in 2011. He later received a distinguished alumni award from Hardin Northern (Dola, Ohio) High School and was inducted into the school's Hall of Fame in 2013. Ohio State University honored him with the second annual "A Tribute to Ohio's Finest" award in a spring 2015 ceremony at the university. He was the second-ever NFL coach (Paul Brown, 2014) to receive the honor,

which is also awarded to a high school and college coach from Ohio. In January 2018, he was inducted into the University of Findlay Athletic Hall of Fame and received the university's Lifetime Achievement Award. He was added to the Ohio High School Football Coaches Association Hall of Fame in June 2019.

He and his wife, Melody, have six children: Laura (son-in-law Austin), Meredith (son-in-law Scott), Steffani, Matt (daughter-in-law Emily), Elli (son-in-law Chad) and Tarrin (son-in-law Cress). They have 12 grandchildren: Kade, Cole, Parker, twins Samantha and Brody, Julian, Ellis, Wyatt Dean, Sierra, Sydney, Tucker and Adeline.



DAVE RAGONE

Offensive Coordinator

RAGONE'S COACHING BACKGROUND

2021 Offensive Coordinator | Atlanta Falcons2020 Pass Game Coordinator | Chicago Bears

2016-19 Quarterbacks | Chicago Bears

2015 Offensive Quality Control | Washington Football

Team

2011-13 Ouarterbacks | Tennessee Titans

2010 Ouarterbacks | Hartford Colonials (UFL)

The Falcons named Dave Ragone the team's offensive coordinator.

Ragone comes to Atlanta after five seasons with the Chicago Bears. He spent the 2020 season as the team's passing game coordinator following four seasons as quarterbacks' coach. Last season, Ragone assisted quarterbacks Mitchell Trubisky and Nick Foles who, despite a mid-season slump, led the team to a Wild Card playoff berth. The duo combined to complete 65.8 percent of their passes for 3907 vards with 26 touchdowns against 16 interceptions.

In 2019, Ragone helped Trubisky post 3,138 passing yards in just over 14 games, giving the signal caller back-to-back 3,000-yard passing seasons, a feat accomplished just twice before in franchise history. He also guided Trubisky to Pro Bowl honors following the 2018 season. That year Trubisky became just the sixth quarterback in team history to throw for 3,000 yards in a season. His four games with a passer rating of at least 120.0 were the most in Bears single-season history and his four games with at least 300 yards passing tied for the most in club single-season annals.

In 2017, Trubisky set Bears rookie records with 2,193 passing yards and 196 completions. Through his final five games, Trubisky completed more than 67 percent of his passes, fifth best in the NFL

during that span. In 2016, the Bears offense set franchise marks for gross passing yards (4,139; third), net passing yards (3,969; third) and passing first downs (211; second) despite starting three different QBs (Matt Barkley – 6, Jay Cutler – 5; Brian Hoyer – 5).

Prior to joining the Bears, Ragone worked on Jay Gruden's Washington staff, helping quarterback Kirk Cousins lead the NFL in completion percentage (69.8) and rank fifth in passer rating in the NFL (101.6) as he tossed 29 touchdowns against 11 interceptions.

Before joining Washington, Ragone worked served as the Tennessee Titans quarterbacks' coach in 2013 after spending two seasons coaching the wide receivers from 2011-12. As a wide receivers' coach, Ragone helped Nate Washington to a career-high 1,023 receiving yards in 2011, the Titans first 1,000-yard receiver since 2004. Washington added career-highs in receptions (74) and receiving touchdowns (seven) that season. A year later, under Ragone's coaching, Kendall Wright tied for the NFL lead among rookies with 64 receptions.

Ragone also worked as a quarterback' coach for the Hartford Colonials of the UFL in 2010, helping Josh McCown lead the league in passer rating and touchdown passes.

As an NFL player, Ragone spent three seasons as quarterback with the Houston Texans (2003-05). He also spent time with the Berlin Thunder in 2005 being named NFL Europe Offensive MVP honors while leading the league in passer rating (97.5) and setting an NFL record by throwing 174 consecutive passes without an interception.

A three-time Conference USA Offensive Player of the Year at Louisville, Ragone led the Cardinals to three consecutive bowl games. The Middleburg Heights, Ohio, native was an All-State selection at St. Ignatius H.S. in Cleveland. In 2009, he was inducted into the St. Ignatius Athletics Hall of Fame.

He and his wife, Marju, have three children, Isabella, Anderson and Cristiano.



University

2010

MARDUICE WILLIAMS

Special Teams Coordinator

WILLIAMS' COACHING BACKGROUND

2021	Special Teams Coordinator Atlanta Falcons
2019-20	Assistant Special Teams Detroit Lions
2018	Defensive Assistant Los Angeles Chargers
2016-17	Assistant Special Teams Los Angeles Chargers
2015	Defensive Line/Special Teams South Dakota
2013-14	Defensive Line South Dakota
2012	Outside Linebackers South Dakota
2011	Linebackers Central Oklahoma
2010	Linebackers/Asst. Special Teams Winona State

Williams joins the Falcons after two seasons with the Detroit Lions where he served as an assistant special teams coach. During that time, he helped Jamal Agnew total 1,237 yards on 45 kickoff returns – the fourth-most in the NFL – while averaging 27.5 yards per return and breaking a return 100 yards for a touchdown. Agnew tied for the

league lead with two total return touchdowns in 2019. With Williams assistance, Matt Prater converted 47-of-59 field goal attempts, including 10-of-13 from 50-plus yards with a long kick of 59 yards.

Prior to joining the Lions in 2019, he spent three seasons (2016-18) with the Los Angeles Chargers coaching staff. As a defensive assistant with the Chargers in 2018, Williams assisted the ninth-best defensive unit (333.7 yards per game) in the league and guided rookie safety Derwin James to his first-career Pro Bowl.

Williams began his coaching career in 2010 as the linebackers/assistant special teams coach at Winona State University before moving on to assistant coaching positions with Central Oklahoma (2011) and South Dakota (2012-15). In 2015, Williams participated in the NFL's Bill Walsh Minority Coaching Fellowship program with the Lions, where he served as a coaching intern for linebackers and special teams. Williams got his first opportunity with the Minority Coaching Fellowship with the Chicago Bears from 2013-14. He also served as the special teams coordinator for the East/West Shrine Game in 2017 and 2018.

A native of Fresno, Calif., Williams was a two-year starter at defensive back at Fresno City College before going on to play at the University of Mary (N.D.). He and his wife have four children.



2020-21

DAVE BROCK

Wide Receivers

BROCK'S COACHING BACKGROUND

Wide Receivers Coach | Atlanta Falcons

2010 Running Backs Coach | Atlanta Falcons 2018 Wide Receivers Coach | Atlanta Falcons 2017 Offensive Assistant | Atlanta Falcons 2013-16 Head Coach | Delaware 2012 Offensive Coord./Wide Receivers | Rutgers 2009-11 Tight Ends Coach | Boston College 2008 Offensive Coord./Quarterbacks | Kansas State 2007 Wide Receivers Coach | Kansas State Asst. Head Coach/Recruiting Coord. | Univ. of North 2006 Carolina 2005 Wide Receivers Coach | Univ. of North Carolina 2002-04 Offensive Coord./Quarterbacks | Temple 2002 Associate Head Coach/Off, Coord, I Hofstra 2000-01 Offensive Coord./Wide Receivers | Hofstra

 1997-99
 Recruiting Coord./Wide Receivers | Hofstra

 1995
 Running Backs Coach | Hofstra

 1994
 Recruiting Coord./DBs | Sailsbury State

 1991-93
 Recruiting Coord./DBs | Western Connecticut

 1988-90
 Assistant Coach | Sailsbury

Dave Brock is entering his fifth season with the Falcons, coaching wide receivers for a second consecutive season. During his time in Atlanta, Brock has served in a variety of roles, including offensive assistant, wide receivers coach, and running backs coach.

In 2020, wide receiver Calvin Ridley recorded single-season careerhighs in receptions (90) and receiving yards (1,374), while tallying a team-high nine touchdown receptions and earned second-team Associated Press All-Pro honors. The third-year receiver eclipsed 100 receiving yards in eight games in 2020, the most in the NFL and the third-most in a single season in franchise history. Wide receiver Russell Gage also set single-season career-highs for receptions (72), receiving yards (786) and receiving touchdowns (four) under Brock's tutelage in 2020.

He began the 2019 season with the running backs but switched meeting rooms to take over as the wide receivers coach for the final eight weeks when Raheem Morris moved to the defensive side of the hall

Atlanta's backfield featured several running back with varied skillsets

in 2019. Brock helped foster the development of Brian Hill who has continued to show the promise Atlanta saw when they selected him in the fifth round of the 2017 draft. Hill logged a career-high 323 yards on 78 carries with two touchdowns, averaged 4.1 yards per carry in 12 games.

In addition to Hill, Brock also worked with rookie Qadree Ollison. The 6-foot-1, 232-pound power back was selected in the fifth round of the 2019 NFL Draft to give Atlanta a bigger body in short-yardage situations. Ollison logged 50 yards on 22 carries and posted four touchdowns during his rookie campaign. His four touchdowns all came on carries inside the five-yard line with two of them coming at or inside the two.

After making the switch to the wide receivers, Brock once again took over a room with perennial Pro Bowler Julio Jones and second-year standout Calvin Ridley. While Jones and Ridley served as the team's main receiving targets, Brock helped oversee the development of 2018 sixth-round pick Russell Gage who was able to replace some of the production lost after Mohamed Sanu was traded and Austin Hooper suffered an injury. In the final eight weeks of the season, Gage caught 38 passes for 344 yards and one touchdown after managing just 11 catches for 102 yards in the first eight games.

In 2018, Brock saw Julio Jones, Mohamed Sanu, and Calvin Ridley each post 800+ receiving yards. Only one other NFL team had a trio of receivers record 800+ receiving yards in a single season in 2018 – Tampa Bay.

Brock oversaw a Pro Bowl season from Jones, who led the NFL with 1,677 receiving yards and caught eight touchdown passes, marking his second-best single-season statistics in both categories. Brock's work with Ridley before and during the season helped the rookie have an impressive first year. Ridley led all rookies in receiving yards (821) and touchdowns (10). Brock also oversaw a career year from Sanu, who recorded a career-high 838 receiving yards.

Under Brock, the receiving corps totaled 273 receptions for 3,725 yards and 25 receiving touchdowns in 2018.

In his first year in Atlanta, Brock assisted Raheem Morris with the wide receivers. Their receiving group pulled in 214 receptions for 2,848 yards and 13 touchdowns.

Brock joined the Falcons after a four-year stint as the head coach for the University of Delaware. Before joining the Blue Hens, he was the offensive coordinator and quarterbacks coach for Rutgers. Brock has been a collegiate coach for 29 years, with stops at Kansas State (2007-08), North Carolina (2005-06), Temple (2002-04), Hofstra (1995-02), Salisbury (1988-90, 1994), and West Connecticut State (1991-93). He is a native of Moorestown, N.J.



FRANK BUSH

Linebackers

BUSH'S COACHING BACKGROUND

2021 Linebackers | Atlanta Falcons 2019-20 Asst HCDef./Linebackers | New York Jets 2017-18 Asst HC/Linebackers | Miami Dolphins 2013-16 Linebackers I Rams 2011-12 Linebackers | Tennessee Titans 2009-10 Defensive Coordinator | Houston Texans 2007-08 Senior Defensive Assistant | Houston Texans 2006 Asst HC/Linebackers | Arizona Cardinals 2004-05 Linebackers | Arizona Cardinals 2001-03 Special Teams | Denver Broncos 2000 Secondary/Nickel | Denver Broncos 1995-99 Linebackers | Denver Broncos 1993-94 Defensive Quality Control/LBs | Houston Oilers 1992 Linebackers | Houston Oilers

Frank Bush joins the Atlanta Falcons as the linebackers coach. For Bush, this season marks his 30th season coaching in the NFL, continuing a career that began as a player in 1985.

Bush spent the last two seasons with the Jets as assistant head coach defense/linebackers coach and was promoted to defensive coordinator for the final four games of the 2020 season. Bush's defense held the Rams' and Browns' offenses to 20 and 16 points, leading to the Jets only two wins of the season.

From his linebacker corps, Neville Hewitt led the team with 131 tackles (89 solo), including six for a loss, four QB hits, four passes defensed and one forced fumble.

Prior to joining the Jets, Bush served two seasons with the Dolphins, as the team's assistant head coach/linebackers coach. During the 2018 season, linebacker Kiko Alonso (125) finished tied for 10th in the league in total tackles after finishing 13th a season earlier.

Bush spent four seasons as the Rams linebackers coach (2013-16), where he helped Alec Ogletree finish ninth among all NFL linebackers in total tackles (408) in just 52 games played in that span, while James Laurinaitis (335) finished 20th in just 48 games (2013-15). Ogletree's 11 forced fumbles were tied for the fourth-most among all linebackers in that span, while his five interceptions ranked tied for eighth and his 33 passes defensed were tied for second-

most. Additionally, Bush helped Mark Barron, selected seventhoverall in 2012 as a safety, switch to linebacker in the middle of the 2015 season. That season, Barron finished with 117 tackles, second on the team.

Returning to the Oilers/Titans organization in 2011, Bush spent two seasons in Tennessee (2011-12) and helping two rookies, 2012 second-round pick Akeem Ayers and 2011 fourth-round selection Colin McCarthy, earn starting roles.

Bush spent four seasons with the Texans (2007-10), the first two as a senior defensive assistant, working primarily with the defensive line, before serving as the team's defensive coordinator (2009-10). During his time in Houston, he saw the emergence of defensive end Mario Williams and linebackers DeMeco Ryans and Brian Cushing as Pro Bowl players, with Cushing earning Defensive Rookie of the Year honors in 2009.

Before joining the Texans, Bush spent three seasons (2004-06) with Arizona as the linebackers coach, adding the assistant head coach title in 2006. While he was with the Cardinals, Karlos Dansby, a second-round rookie in 2004, produced three-year totals of 222 tackles, 17.0 sacks, five forced fumbles and four interceptions, including two returned for touchdowns. In that span, he was one of only four players to produce at least 200 tackles, 15.0 sacks, five forced fumbles and four interceptions and the only one to score multiple touchdowns.

In his time with Denver (1995-2003), Bush earned two Super Bowl rings (XXXIII) and XXXIII), serving several different roles, including special teams coach (2001-03), secondary/nickel coach (2000) and linebackers coach (1995-99).

A three-year starter at North Carolina State, he was selected in the fifth-round by the Oilers in the 1985 NFL Draft. A starter at linebacker as a rookie, Bush earned All-Rookie honors before an injury in his second season and subsequent diagnosis of a narrow spinal canal forced an early end to his playing career.

Following his on-field career with Houston, he joined the team as a college scout for five seasons (1987-91) before transitioning to the coaching staff, initially as the team's linebackers coach (1992) and then as the defensive quality control/linebackers coach (1993-94).

Born in Athens, GA, Bush is married to wife, Stephanie.



GARY EMANUEL

Defensive Line

EMANUEL'S COACHING BACKGROUND

2021	Defensive Line Atlanta Falcons
2018-19	Defensive Line New York Giants
2012-17	Defensive Line Indianapolis Colts
2011	Defensive Coordinator/Defensive Line Purdue
2010	Co-Defensive Coordinator/Defensive Line Purdue
2008-09	Defensive Line Rutgers
2007	Defensive Line San Jose State
2005-06	Defensive Line San Francisco 49ers
2003-04	Asst. Head Coach/Defensive Ends Purdue
2000-02	Defensive Ends Purdue
1997-99	Defensive Tackles Purdue
1994-96	Defensive Line Washington State
1991-93	Defensive Line Syracuse
1988-91	Defensive Line Dartmouth College
1986-87	Outside Linebackers University of Massachusetts
1985	Defensive Line West Chester University
1982-84	Offensive Coordinator/Offensive Line Plymouth State University

Gary Emanuel is in his first season as defensive line coach for the Atlanta Falcons and his 39th season of coaching overall.

Assistant Offensive Line | Plymouth State University

1981

Emanuel brings 10 years of NFL coaching experience with him to Atlanta, most recently serving as the defensive line coach for the New York Giants from 2018-19.

In Emanuel's first season in New York, Giants rookie defensive lineman B.J. Hill recorded 5.5 sacks, the most by a rookie in franchise history.

Prior to his tenure with the Giants, Emanuel spent six seasons (2012-17) as the defensive line coach for the Indianapolis Colts. During his time in Indianapolis, the Colts won three division titles and reached an AFC Conference Championship Game in 2014.

Emanuel coached a 2013 defensive line that contributed with 31.0 of the team's 42.0 sacks, which tied for fifth in the AFC and 11th in the NFL Robert Mathis earned his sixth consecutive Pro Bowl selection after leading the NFL in sacks (19.5) and forced fumbles (eight). Emanuel also helped tutor two Colts draft picks, including first-round selection Bjoern Werner and fourth-round pick Montori Hughes.

Emanuel joined the Colts following his second stint at Purdue University. He was the defensive line coach and shared the role of

defensive coordinator in 2010 before fully taking over as coordinator the following year. In his first season back at Purdue, Emanuel mentored a defense that finished first in the Big Ten in both sacks (33.0) and tackles for loss (91.0), while also helping to improve Purdue's rushing defense that finished last in the conference in 2009 to sixth in 2010.

He previously was an assistant with the Boilermakers from 1997-2004, coaching defensive tackles (1997-99) and defensive ends (2000-04), and served as an assistant head coach in 2003-04.

Emanuel was instrumental in the development of All-America defensive end Ryan Kerrigan in 2010, when he led the nation in tackles for loss, led the conference in sacks and earned Big Ten Defensive Player and Lineman of the Year honors, as well as the first unanimous All-America recognition by a Boilermaker defender in school history.

In 2005-06, Emanuel coached the defensive line for the San Francisco 49ers. He made a one-year stop at San Jose State University (2007) prior to joining the Rutgers University coaching staff as the defensive line coach from 2008-09.

As a collegiate coach, Emanuel mentored more than 20 players who went on to play in the NFL, and he was a part of 14 teams that played in bowl games, including nine at Purdue.


Emanuel was one of 26 coaches invited to participate in the NCAA's annual Expert Coaches Academy in 2007. He has had five internships/fellowships with NFL teams, including the Buffalo Bills (1992), Chicago Bears (1995), Cleveland Browns (1999), Arizona Cardinals (2000) and Oakland Raiders (2001).

Emanuel was a defensive line coach at Washington State University from 1994-96. In 1994, the Cougars ranked second in the NCAA in total defense (229.0 yards per game), and third in scoring defense (12.1 points per game.) From 1991-93, he served in the same capacity at Syracuse University, helping the defense rank 11th and fifth in the NCAA in 1991 and 1992, respectively.

Emanuel was an assistant coach at Dartmouth College from 1988-1991, the University of Massachusetts from 1986-88, West Chester University from 1985-86 and at Plymouth State University from 1981-84. He also served as Plymouth State's head basketball coach from 1983-85.

A native of New London, Conn., Emanuel attended Westchester Community College in Valhalla, N.Y., from 1976-78. He started at offensive guard both years, serving as team co-captain and earning first-team NCSA All-America honors as a freshman. Emanuel played in the 1977 Junior College Coastal Conference All-Star game. He then moved on to Plymouth State to earn a bachelor's degree in physical education in 1982 while playing football for two seasons.

Emanuel is married to his wife, Angela.



CHANDLER HENLEY

Assistant Offensive Line

HENLEY'S COACHING BACKGROUND

2021 Assistant Offensive Line | Atlanta Falcons 2018-20 Quality Control | Tennessee Titans

2015-17 Tight Ends | Yale

2014 Assistant Quarterbacks | Vanderbilt

2012-13 Offensive/Recruiting Graduate Assistant | Vanderbilt

Chandler Henley is in his first season as the assistant offensive line coach for the Atlanta Falcons having been hired by the Falcons on February 1, 2020.

Henley spent the past three seasons as a quality control coach for the Tennessee Titans. Working primarily with the offensive line, Henley helped the Titans finish with the second-ranked rushing attack (168.1 yards per game) and red zone efficiency (75.0 percent) in 2020. Titans running back Derrick Henry rushed for a league-high 2,027 yards behind the Titans offensive line, which marked the fifthmost rushing yards in a single season in NFL history and the eighth time a player rushed for more than 2,000 yards in a season in league annals

In 2019, the Titans offense finished third in the NFL in rushing (138.9 yards per game), first in red zone efficiency (75.6 percent) and fourth in yards per play (6.12). They had the NFL's leading rusher in Derrick Henry (1,540 yards) and the league's leading passer in Ryan

Tannehill (117.5 passer rating).

In his first season with Tennessee in 2018, Henley helped the Titans finish with the seventh-ranked rushing offense (126.4 yards per game), while left tackle Taylor Lewan earned Pro Bowl honors.

Prior to joining the Titans, Henley spent three seasons (2015-17) coaching tight ends at Yale, his alma mater. In 2017, Yale earned a 9-1 record and its first outright ly League title since 1980, and Henley helped starting tight end Jaeden Graham receive first-team All-ly League honors.

Henley spent three total seasons at Vanderbilt University, starting as an offensive/recruiting graduate assistant (2012-13) and adding assistant quarterback coach to his responsibilities in 2014. During his first two seasons with the Commodores, the team enjoyed its first back-to-back nine-win seasons in school history. While at Vanderbilt, Henley also received a Master of Education in Higher Education Administration.

A native of Littleton, Colo., Henley played wide receiver for Yale (2002-06), recording 110 receptions for 1,609 yards and 11 touchdowns during his career. He led the team in receptions, yards and touchdowns during the Bulldogs '2006 co-championship season and was awarded the 2006 Carm Cozza Leadership Award.

Following his graduation from Yale and before joining the coaching ranks, Henley worked in sales for International Business Machines Corp. and Google. He also worked as a researcher for NBC's Football Night in America.



JON HOKE

Secondary

HOKE'S COACHING BACKGROUND

2021 Secondary | Atlanta Falcons Defensive Coordinator/Safeties | University of 2019-20 Marvland 2016-18 Secondary | Tampa Bay Buccaneers Co-Defensive Coordinator/Defensive Backs | I 2015 University of South Carolina 2009-14 Defensive Backs | Chicago Bears

2002-08 Defensive Backs | Houston Texans Asst. HC/Defensive Coordinator/Secondary | 2000-01

University of Florida

Defensive Coordinator/Secondary | University of 1999

Florida

1994-98 Defensive Backs | University of Missouri

Defensive Coordinator/Defensive Backs | Kent State 1993 University

1989-92

Defensive Backs | Kent State University Defensive Backs/Special Teams | San Diego State 1987-88

University

Secondary/Special Teams | Bowling Green State 1983-86

University

Jon Hoke joins the Atlanta Falcons as the secondary coach on Jan. 26, 2021. He has 40 years of coaching experience, including 16 seasons in the NFL.

Hoke spent the last two seasons as Maryland's defensive coordinator and safeties coach and was the defensive backs coach for the Tampa Bay Buccaneers before that (2016-18).

In 2018, third year safety Andrew Adams was near the top of the NFL leaders in interceptions with four, while six different Buccaneers tallied a pick. The year prior, Brent Grimes led the team with 11 passes defensed and tied for the team lead in interceptions, with three.

Hoke also helped oversee the development of rookie safety Justin Evans, who tied for the team lead with three interceptions, tied for the third-most among NFL rookies. Evans started the final 11 games he played in the season.

In Hoke's first season with Tampa Bay (2016), he helped coach a secondary that was responsible for 14 of the Buccaneers' 17 interceptions on the season. Grimes, who was named a Pro Bowl alternate in his first season with Tampa Bay, tied for the team lead in interceptions, with four, while leading the NFL in passes defensed, with 24. Tampa Bay's three safeties (Chris Conte, Bradley McDougald and Keith Tandy) combined for 207 tackles, 23 passes defensed and eight interceptions. Hoke also assisted in the development of rookie cornerback Vernon Hargreaves III, who

started all 16 games for the Buccaneers, recording nine passes defensed and one interception.

Hoke joined Tampa Bay after spending 2015 as the South Carolina co-defensive coordinator/defensive backs coach. Before returning to the college ranks, Hoke spent six seasons on the Chicago Bears coaching staff (2009-14), working as the teams' defensive backs coach

Under Hoke's tutelage, cornerbacks Tim Jennings and Charles Tillman earned four Pro Bowl selections, with Tillman being named first-team All-Pro (2012) and Jennings being named second-team All-Pro (2012). During Hoke's six seasons, Chicago tied for the fourth-most interceptions in the NEL (111) and led the NEL in interceptions returned for touchdowns, with 20.

In 2012, Tillman and Jennings were both named Pro Bowl starters, the first cornerback tandem to do so since 1988 (Hanford Dixon and Frank Minnifield, Cleveland Browns), Jennings led the NFL with nine interceptions, tied for the second-most in Bears history, while Tillman led the NFL with a career-best 10 forced fumbles. Hoke also helped guide safety Chris Harris to a second-team All-Pro selection

Prior to his time in Chicago, Hoke worked as the Houston Texans' defensive backs coach for seven seasons (2002-08), his first NFL coaching experience. During his time with the Texans, defensive backs accounted for 82.8 percent (72 of 87) of the teams interceptions.

Hoke began his coaching career as a volunteer assistant at Dayton in the fall of 1982. He spent the spring of 1983 as a graduate assistant at North Carolina State before securing his first full time position at Bowling Green in 1983 as the Falcons' secondary/special teams coach. He spent four seasons in Bowling Green before taking a position as the defensive backs/special teams coach at San Diego State from 1987-88. He spent the next five years as the defensive backs coach at Kent State (1989-93), adding the title of defensive coordinator in his final season with the Golden Flashes. He mentored the defensive backs at Missouri for five seasons from 1994-98 before joining the University of Florida staff in Gainesville in 1999.

Hoke spent three seasons (1999-2001) at Florida as the Gators' defensive coordinator/secondary coach, adding the title of assistant head coach in his final two years. In his last season with the Gators, Florida's defense ranked first in the SEC in total defense, scoring defense, and pass efficiency defense, and was second in rushing defense

A four-year letterman at Ball State (1976-79), Hoke garnered all-MAC honors as a defensive back. During his playing career, the Cardinals earned league titles in both 1976 and 1978. Hoke logged a brief stint in the NFL as a player, seeing action in 11 games for the Chicago Bears in 1980, recording seven tackles.

A native of Kettering, Ohio, Hoke and his wife, Jody, have four children: Mallory, Kyle and twins Kendall and Carly.



DESMOND KITCHINGS

Running Backs

KITCHINGS' COACHING BACKGROUND

2021 Running Backs | Atlanta Falcons2020 Running Backs | South Carolina

2019 Co-Offensive Coordinator/RBs | North Carolina State
2016-18 Asst. Off. Head Coach/RBs | North Carolina State

2013-15 Running Backs | North Carolina State

2012 Tight Ends/Running Backs | North Carolina State

2011 Running Backs | Air Force 2008-10 Running Backs | Vanderbilt

2004-07 Special Teams Coord./Tight Ends | Furman

Desmond Kitchings joins the Falcons as the running backs coach on January 27, 2021.

Kitchings spent the last season as the running backs coach for South Carolina after eight seasons coaching the running backs at North Carolina State. During his short stint with the Gamecocks, sophomore Kevin Harris led the SEC with 1,138 rushing yards and was named first-team All-SEC. Harris became the first Gamecock running back to earn those honors since Marcus Lattimore in 2010.

Additionally during his time at North Carolina State, he was the tight ends coach in 2012, the recruiting coordinator from 2014-18, the assistant head coach for offense from 2016-18, and the co-offensive coordinator in 2019. Under Kitchings tutelage, NC State produced three-straight 7,000-yard rushers from 2016-18 for just the second time in school history. In 2016, Matthew Dayes was the first 1,000-yard rusher at NC State since 2002, and in both 2017 and 2018 first-year starters Nyheim Hines and Reggie Gallaspy Jr., also reached that mark.

The 2014 Wolfpack posted the fourth-best rushing total in school history (2,659) and the best per game average since 1992, while the 2015 Wolfpack posted the fifth-best rushing total in school history with 2,627 yards.

Kitchings' 16-year coaching career began at Furman, his alma mater, working as the tight ends coach and special teams coordinator from 2004-07. During his tenure, the Paladins went 10-3 and captured a conference title in 2004, and advanced to the NCAA I-AA national semifinals in 2005.

His next stop was in the SEC, working at Vanderbilt from 2008-10, including one season as the offensive coordinator. He was a key factor in the development of true freshman tailbacks Warren Norman and Zac Stacy, who ranked 1-2 on the team in rushing in 2009, with Norman producing one of the finest all-purpose campaigns ever by an SEC freshman.

He also spent one year (2011) at Air Force when the Falcons ranked third nationally in rushing averaging (314.8 yards per game) and in rushing touchdowns (43).

Kitchings was a standout receiver/return specialist at Furman. As a senior in 1999, he helped the Paladins to a Southern Conference title. He ranks among the school's all-time leaders in receptions and returns, averaging 29.3 yards per kick return, the second-best mark in conference history, including a school-record four kick returns for touchdowns. He was a consensus all-Southern Conference selection as both a receiver and returner and earned All-America honors as a return specialist in 1999 after leading the NCAA I-AA division in return average.

The youngest inductee into the Furman Athletics Hall of Fame, Kitchings was selected by the Kansas City Chiefs in the 2000 NFL Draft, and spent four years on practice squads and rosters of NFL souads.

Born July 19, 1978 in Columbia, S.C., Kitchings, who earned a bachelor's degree in health and exercise science from Furman in 2000, and his wife, Heather, have three children, Aiden, Ava and Austen.



DWAYNE LEDFORD

Offensive Line

LEDFORD'S COACHING BACKGROUND

 2021
 Offensive Line | Atlanta Falcons

 2019-20
 Offensive Coordinator/OLs | Louisville

 2016-18
 Offensive Line | North Carolina State

 2013-15
 Co-Offensive Coord/OLs | Appalachian State

2012 Offensive Line | Appalachian State

2011 Offensive Line/Run Game Coord. | Gardner-Webb

2010 Offensive Line | Tennessee State2008-09 Grad Assistant | East Carolina

The Atlanta Falcons hired Dwayne Ledford as the offensive line coach on January 22, 2021.

Ledford recently spent two years at Louisville as the offensive coordinator/offensive line coach. In 2020, the Cardinals posted 2,686 passing yards and 2,200 rushing yards while averaging 29.5 points per game. In 2019, his offense was averaging 33.1 points per game and had a 1,500-yard rusher (Javian Hawkins) and 1,200-yard receiver (Tutu Atwell). The team had four offensive players named to All-ACC team; Atwell (first-team), Tlekhil Becton (first-team), Hawkins (second-team) and AP Hassan Hall (second-team).

Before Louisville, Ledford spent three seasons as the offensive line coach and run game coordinator at NC State, where he helped construct the Wolfpack's offensive lines into one of the best units in the ACC. Senior Garrett Bradbury was a consensus All-American earned Associated Press All-America honors and won the Rimington Trophy as the nation's top center. Bradbury and left tackle Tyler Jones both made the All-ACC team this season. It was the first time since 1974 the Pack had two from the offensive linemen on the first-team.

The Wolfpack had a 1,000-yard rusher in each season of Ledford's tenure. NC State went from 2002 to 2015 without a 1,000-yard rusher, which was the longest drought in the country. In three seasons directing the offensive line, the Wolfpack saw their sack

total decrease, ranking among the top 20 in the country.

Ledford came to NC State after four seasons coaching the offensive line at Appalachian State, and three years as co-offensive coordinator for the run game. The Mountaineers set a Sun Belt single-season record with 11 wins in 2015, the team's first full year of FBS eligibility, and his offense ranked fourth in the FBS in sacks allowed in 2015 with just 0.85 per game, and paved the way for a 271.5 yard rushing average, ranking sixth nationally.

Before joining the Appalachian State staff in 2012, Ledford spent one season as the offensive line coach and run game coordinator at Gardner-Webb and one season as the offensive line coach at Tennessee State.

Ledford's first coaching job came while he was still playing in the NFL, as he served as a strength and conditioning coach at North Carolina in 2005 and as an offensive line intern with the Frankfurt Galaxy of NFL Europe in the spring of 2006.

A seven-year NFL veteran, Ledford played for the San Francisco 49ers (1999-2000, 2003-04), Jacksonville Jaguars (2000), Carolina Panthers (2001), Cleveland Browns (2005) and New Orleans Saints (2006). He saw action in eight games, including one start, for the 49ers in 2003.

Following his playing career, he was named the Galaxy's tight ends and tackles coach in the spring of 2007 before returning to the U.S. to serve as the offensive line coach at Sanderson High in Raleigh that fall. He spent two seasons as a graduate assistant coach at his alma mater, East Carolina (2008–99), working with the offensive line and guiding the Pirates to back-to-back Conference USA titles.

Ledford played defensive line at ECU from 1995-97, starting all 11 games as a junior and finishing with 26 career tackles. He moved to offensive line prior to his senior campaign and made nine starts at left tackle in 1998 and was named a 1998-99 National Strength and Conditioning All-American.

A native of Marion, N.C., Ledford and his wife, Meredith, have two sons, Hudson and Jordan.



CHARLES LONDON

Quarterbacks

LONDON'S COACHING BACKGROUND

2	2021	Quarterbacks Atlanta Falcons
2	2018-20	Running Backs Chicago Bears
2	2014-17	Running Backs Houston Texans
2	2012-13	Running Backs Penn State University
2	2011	Offensive Asst./Quality Control Tennessee Titans
2	2010	Pro Scout Philadelphia Eagles
2	2008-09	Offensive Asst./Asst. Wide Receivers Chicago Bear
2	2007	Offensive Quality Control Chicago Bears
2	2006	Running Backs Duke University
2	2004-05	Graduate Assistant Duke University

Charles London is in his first season as quarterbacks coach for the Atlanta Falcons and his 13th season in the NFL.

London comes to Atlanta having most recently served as the running backs coach for the Chicago Bears for the past three seasons.

In 2020, Bears running back David Montgomery set single season career highs for rushing yards (1,070), receiving yards (438) and total touchdowns (10). Montgomery was the only running back with at least 1,000 rushing yards and 400 receiving yards in the NFL last season and became the first Bears running back to rush for a touchdown in five consecutive games since Neal Anderson in 1990. In two seasons with London, Montgomery rushed for 1,959 yards, the eighth-most in the NFL over that span.

Under London's watch in 2018, Bears running back Tarik Cohen enjoyed a breakout season, both as a running back and a punt return specialist, while Jordan Howard nearly eclipsed the 1,000-yard milestone for a third consecutive season with 935 yards and nine rushing touchdowns. Cohen led the team with 71 catches out of the backfield for a team-high 725 yards and five scores, while also rushing 99 times for 444 yards and three touchdowns.

Prior to his time in Chicago, London spent four seasons as the running backs coach for the Houston Texans where the team won back-to-back AFC South division titles in 2015 and 2016 and finished with a winning record in three consecutive seasons for the first time in franchise history. In each of London's first three seasons with the team, the Texans ranked third in the AFC and sixth in the NFL in rushing yards per game.

London also spent two seasons (2012-13) at Penn State as the running backs coach and recruiting coordinator. In two seasons with London, running back Zach Zwinak rushed for 1,989 yards, the thirdmost in the Big Ten over that span.

In 2011, London served as an offensive assistant and quality control coach for the Tennessee Titans and spent the 2010 season as a procout for the Philadelphia Eagles. Prior to that, he worked for three years as an offensive assistant with the Chicago Bears (2007-09) – his first year as a quality control coach on offense and his final two years as an offensive assistant/assistant wide receivers coach.

The Dunwoody, Ga., native also coached for three seasons at his alma mater, Duke University. London served as a graduate assistant from 2004-05 and was elevated to running backs coach in 2006.



TED MONACHINO

Outside Linebackers

MONACHINO'S COACHING BACKGROUND

2021	Outside Linebackers Atlanta Falcons
2019-20	Sr. Defensive Asst./Outside Linebackers Chicago Bears
2018	Senior Defensive Analyst University of Missouri
2016-17	Defensive Coordinator Indianapolis Colts
2012-15	Linebackers Baltimore Ravens
2010-11	Outside Linebackers Baltimore Ravens
2008-09	Defensive Line Jacksonville Jaguars
2006-07	Asst. Defensive Line/Defensive Asst. Jacksonville Jaguars
2001-05	Defensive Line Arizona State University
2000	Defensive Line Boise State University
1999	Outside Linebackers Missouri State University
1998	Defensive Line James Madison University
1996-97	Defensive Graduate Assistant TCU
1994-95	Defensive/ST Coord./Offensive Line Hannibal (M High School
1991-93	Defensive Coordinator/LBs Pacific (Mo.) High School

Ted Monachino is in his first season as outside linebackers coach for the Atlanta Falcons and his 15th season of coaching in the NFL after joining the Falcons on January 26, 2021.

Monachino has coaching experience at both the collegiate and professional levels, including a Super Bowl XLVII championship with the Baltimore Ravens. He comes to Atlanta having most recently spent the past two seasons as a senior defensive assistant and outside linebackers coach for the Chicago Bears. In two years under Monachino, Bears outside linebacker Khalii Mack has recorded the sixth-most sacks (77.5) and tied for the second-most forced fumbles (eight) among linebackers in the NFL over that span and earned Pro Bowl honors in each of the past two seasons.

In 2018, Monachino returned to his alma mater - the University of Missouri - as a senior defensive assistant where he helped defensive lineman Terry Beckner Jr, linebacker Cale Garrett and defensive back DeMarkus Acy earn second-team All-SEC honors.

From 2016-17, Monachino served as the defensive coordinator for the Indianapolis Colts after spending six seasons coaching linebackers (2012-15) and outside linebackers (2010-11) for the Baltimore Ravens where he coached with current Falcons defensive coordinator Dean Pees.

Over his final two seasons in Baltimore, Monachino helped develop Ravens linebacker C.J. Mosley into one of the most productive young players at the position. In 2014, Mosley became the first rookie in Ravens history to be named to the Pro Bowl. Monachino also coached Pro Bowler Elvis Dumervil to a franchise-record 17.0 sacks in 2014 as he and Suggs (12.0) combined for the most sacks of any duo in the NFL (29.0) that season. In 2013, Suggs (10.0) and Dumervil (9.5) totaled 19.5 sacks on the season and Suggs was selected to his sixth Pro Bowl.

In Monachino's first season as linebackers coach in 2012, Baltimore ranked second in red zone defense and allowed the second-fewest passing touchdowns (15) en route to the Super Bowl XLVII victory.

In 2011 Suggs was named The Associated Press NFL Defensive Player of the Year, First Team All-Pro and a Pro Bowler after leading the AFC with a career-high 14.0 sacks and an NFL-best seven forced fumbles. The defensive unit allowed the league's third-fewest points (16.6 avg.) for the fourth-straight year (tying an NFL record for finishing in the top three) and finished with the league's second-fewest rushing yards allowed (92.6 avg.).

In his first season in Baltimore in 2010, the Ravens allowed the NFL's third-fewest points (16.9 avg.) for the third consecutive year as Suggs led the team with 11.0 sacks and was selected to the Pro Bowl.

Prior to his tenure in Baltimore, Monachino coached the defensive line for the Jacksonville Jaguars for two seasons (2008-09) and served as an assistant defensive line coach from 2006-07.

Monachino coached for five seasons (2001-05) at Arizona State, serving as the defensive line coach for the Sun Devils. He was pivotal in the development of Suggs, who was drafted by the Ravens in the first round of the 2003 NFL Draft. Suggs set the NCAA single-season record for sacks (24.0) and tackles for loss (31.5) in 2002 en route to winning the Bronko Nagurski and Lombardi Awards and the Morris Trophy for the Pac-10's top lineman.

Monachino also had coaching stints at Boise State (2000), Missouri State (1999), James Madison (1998) and Texas Christian (1996-97).

He began his coaching career in Missouri at the high school level at Hannibal (Mo.) High School (1994-95) and Pacific (Mo.) High School (1991-93).

Monachino earned a degree in health and physical education from Missouri in 1990. He was a three-year letterman for the Tigers and received Academic All-Big 8 honors twice before serving as a graduate assistant at TCU from 1996-97.

Monachino and his wife, Amy, have two sons. Sam and Michael, and a daughter, Mikalee, who is married to Preston Brunz. They have one son, Sawyer.



JUSTIN PEELLE

Tight Ends

PEELLE'S COACHING BACKGROUND

2021 Tight Ends | Atlanta Falcons
 2015-20 Tight Ends | Philadelphia Eagles
 2013-14 Assistant Tight Ends | Philadelphia Eagles

Justin Peelle is in his first season as tight ends coach for the Atlanta Falcons and his ninth season of coaching in the NFL.

Peelle has spent the past six seasons as the tight ends coach for the Philadelphia Eagles after serving as the Eagles assistant tight ends coach from 2013-14.

Peelle was instrumental in the development of three-time Pro Bowl tight end Zach Ertz, who recorded 525 receptions in his first seven seasons, the most receptions through a tight end's first seven seasons in NFL history. Ertz, who caught the game-winning touchdown in Super Bowl LII, also owns the single-season record for receptions (116 in 2018) by a tight end in league history.

In 2019, Ertz and second-year tight end Dallas Goedert were vital to the success of the Eagles' offense. Ertz, who was selected to his third consecutive Pro Bowl, ranked third among NFL tight ends in receptions (88), fourth in receiving yards (916) and tied for fourth in receiving touchdowns (six). Goedert also finished in the top 10 among tight ends in receptions (58), receiving yards (607), receiving touchdowns (five) and yards after the catch (331 yards).

Under Peelle's tutelage in 2018, Ertz broke the single-season

franchise receptions record with 116 and earned a secondconsecutive Pro Bowl nod. Peelle also helped develop rookie tight end Dallas Goedert, who finished with four receiving touchdowns the most among all rookie tight ends that season.


Since Goedert was drafted by the Eagles in 2018, Philadelphia's tight ends recorded the most receptions (417) and receiving yards (4,388) of any team in the NFL.

In 2017, the Eagles were just one of two teams in the NFL to have two tight ends with at least five receiving touchdowns (Ertz and Trey Burton). Ertz was named to his first-career Pro Bowl after finishing third in the NFL among tight ends with 824 receiving yards and a career-high eight touchdowns.

Originally selected by the San Diego Chargers in the fourth round of the 2002 NFL Draft, Peelle played in the NFL for 10 seasons with the Chargers (2002-05), Miami Dolphins (2006-07), Atlanta Falcons (2008-10) and San Francisco 49ers (2011) and recorded 123 receptions for 1,0003 yards and 12 touchdowns in 151 career games.

Peelle recorded 70 receptions for 944 yards and 14 touchdowns in 42 games at the University of Oregon. He earned first-ream All-Pac 10 honors as a senior, finishing as a semi-finalist for the John Mackey Award after posting 34 receptions for 491 yards and nine touchdowns in 2001.

A four-time All-Pac-10 Academic Team selection, Peelle graduated from Oregon with a degree in political science. He and his wife, Sara, have two sons, Morris and Thompson, and a daughter, Ada.



NICK PERRY

Assistant Defensive Backs

PERRY'S COACHING BACKGROUND

2021 Assistant Secondary | Atlanta Falcons2017-20 Graduate Asst./Analyst | Alabama

Nick Perry is in his first season as assistant defensive backs coach for the Atlanta Falcons after being hired on January 30, 2021.

Perry has spent the past four seasons (2017-20) as a graduate assistant and analyst at the University of Alabama during which time

the Crimson Tide made three College Football Playoff National Championship appearances, winning two.

Before moving into coaching, Perry played five seasons (2010-14) at the University of Alabama where he won back-to-back National Championships in 2011 and 2012. He recorded 80 total tackles (51 solo) as a starting safety for the Crimson Tide as a senior in 2014.

Perry signed with the Baltimore Ravens following the 2015 NFL Draft and spent time with the Philadelphia Eagles in 2016 before returning to Alabama to begin his coaching career.



T.J. YATES

Passing Game Specialist

YATES' COACHING BACKGROUND

2021 Passing Game Specialist | Atlanta Falcons
 2020 Asst. Quarterbacks | Houston Texans
 2019 Offensive Assistant | Houston Texans

Yates joins the Falcons coaching staff after spending the last two seasons working with the Houston Texans. In 2020, he served as the assistant quarterbacks coach helping Deshaun Watson earn his third Pro Bowl nod. With Yates' assistance, Watson led the NFL with 4,823 passing yards while throwing 33 touchdowns against seven interceptions and completing 70.2 percent of his passes. Yates spent the 2019 season as an offensive assistant helping the Texans capture an AFC South title after a 10-6 regular season. Houston defeated the Buffalo Bills in the Wild Card Round and advanced to the Divisional Round for the fourth time in team history.

Yates spent seven seasons in the NFL as a quarterback playing for the Texans (2011-13, 2015, 2017, Falcons (2014), Dolphins (2016), and Buffalo Bills (2017). He was originally selected by the Texans in

the fifth round (152nd overall) of the 2011 NFL Draft and went on to start five regular-season games and both postseason games that season. He completed 11-of-20 passes for 159 yards and one touchdown in the Wild Card Playoff Round vs. Cincinnati in the franchise's first postseason game and postseason victory.

Yates appeared in 13 games with five starts over three seasons with the Texans before being traded to the Falcons where he spent one season backing up Matt Ryan. Yates returned to Houston in 2015 and appeared in four games with two starts. After spending time with the Dolphins and Bills, he returned for a third stint with the Texans in 2017 threw a career-high four touchdowns in four games played.

Prior to his NFL career, Yates was a four-year starter at the University of North Carolina in Chapel Hill, N.C. He set records for most completions and passing yards in a single game, single season, and career. He also became the first quarterback in school history to record more than 3,000 passing yards in a single season and was named Honorable-Mention All-ACC as a senior in 2010.

A Marietta, Ga. native, Yates currently resides in Houston with his wife, Amy, and sons, Carter and Teddy.



STEVE HOFFMAN

Senior Assistant

HOFFMAN'S COACHING BACKGROUND

2021	Senior Assistant Atlanta Falcons
2017	Special Teams Tennessee Titans
2013-2016	Special Teams Assistant Tennessee Titans
2012	Special Teams Coordinator Oakland Raiders
2009-11	Special Teams Kansas City Chiefs
2007-08	Assistant Special Teams Miami Dolphins
2006	Assistant Special Teams Atlanta Falcons
2000-04	Defensive Quality Control Dallas Cowboys
1996-99	Offensive Quality Control Dallas Cowboys
1989-96	Kicking Coach Dallas Cowboys
1985-88	Kicking Coach University of Miami

Steve Hoffman is in his first season as a senior assistant for the Atlanta Falcons and his 29th season in the NFL.

Most recently, Hoffman served as the special teams coordinator for the Tennessee Titans in 2017. That season, Titans punter Brett Kern led the NFL in both gross punting average (49.7) and net punting average (44.6) and was named to his first-career Pro Bowl. Titans kicker Ryan Succop tied for fifth in the NFL with 35 made field goals and finished ninth in the league with 136 points scored in 2017.

Prior to being promoted to special teams coordinator, Hoffman spent four seasons (2013-16) as the Titans assistant special teams coach.

Hoffman joined the Titans after spending one season as the special teams coordinator for the Oakland Raiders in 2012. In his one season with the Raiders, kicker Sebastian Janikowski posted the highest field goal percentage of his career (91.2 percent) and was perfect (25/25) inside of 50 yards for the first time in his career.

Before his tenure in Oakland, Hoffman spent three seasons (2009-11) as the special teams coordinator for the Kansas City Chiefs. In his first season in Kansas City, Chiefs punter Dustin Colquitt posted the top single-season net punting average (40.8) in franchise history and Chiefs kicker Ryan Succop tied the highest field goal percentage (86.2 percent) by a rookie in the NFL since the NFL/AFL merger in 1970.

Hoffman spent two seasons (2007-08) as an assistant special teams coach for the Miami Dolphins and one season (2006) with the Atlanta Falcons in the same role. In his first season in Miami, Dolphins kicker Jay Feely set a single-season franchise record for field goal percentage (91.3 percent) and punter Brandon Fields led all rookie punters with a 43.2-yard gross average.

Hoffman entered the NFL in 1989 as the kicking coach for the Dallas Cowboys and would spend 16 seasons in Dallas. During his tenure with the Cowboys, Hoffman's specialists set 15 franchise records, and he contributed to three world championships as the Cowboys won Super Bowls XXVII, XXVIII and XXX. In addition to his special teams role, he also served as the offensive/defensive quality control coach from 1989-99, offensive quality control coach from 1996-99 and defensive quality control coach from 2000-04.

Prior to his time in the NFL, Hoffman spent four seasons (1985-88) at the University of Miami as the kicking coach where he coached future NFL punter Jeff Feagles.

Hoffman played quarterback, running back, wide receivers and handled kicking and punting duties during his collegiate career at Dickinson College in Carlisle, Pa. He spent one season punting for the Washington Federals of the USFL (1983) and attended NFL training camps with the Washington Redskins (1981, 1983), Seattle Seahawks (1984) and New Orleans Saints (1985).

A native of York, Pa., Hoffman has one daughter, Micaela, one son, Luca, and is married to Aline Bazerghi.



DANNY BREYER

Offensive Assistant

BREVER'S COACHING BACKGROUND

 2020-21
 Offensive Assistant | Atlanta Falcons

 2017-18
 Defensive Assistant | Tampa Bay Buccaneers

 2016
 Analytics Assistant | Tampa Bay Buccaneers

 2013
 Assistant to Head Coach | Indiana University

 2012
 Graduate Assistant - Defensive Backs | University of

Akron

2010-11 Student Assistant - RBs and DBs | University of Akron Student Assistant - OBs and DBs | University of

2009 Studer

Danny Breyer is entering his second season with the Falcons. In 2016, he was an analytics assistant for the Tampa Bay Buccaneers before being promoted to defensive assistant coach in 2017-18.

Breyer, an Ohio native, graduated from the University of Akron in 2011. He spent time as a student assistant at the University of Illinois in 2009, helping with quarterbacks and defensive backs. As a student assistant at the University of Akron in 2010 and 2011, he assisted with the running backs and defensive backs. In 2012 he served as a graduate assistant, where he primarily worked with the defensive backs. He spent the 2013 season as the assistant to head coach Kevin Wilson and assistant director of player personnel at Indiana University.



LANIER GOETHIE

Defensive Assistant

GOETHIE'S COACHING BACKGROUND

2021 Defensive Assistant | Atlanta Falcons
 2018-20 Linebackers | Duke University
 2016-17 Linebackers | Louisiana Tech

2012-15 LBs/Recruiting Coordinator | Delta State University

Lanier Goethie is in his first season as a defensive assistant for the Atlanta Falcons after coaching for 12 years as the collegiate level.

For the past three seasons, Goethie has served as the linebackers coach at Duke University. In 2020, linebacker Shaka Heyward led the Blue Devils with 80 total tackles. The year prior, Goethie coached senior Koby Quansah to third-team All-ACC honors after tallying 105 total tackles, 12 tackles for loss, 2.5 sacks and three passes defensed. In his first season at Duke, Goethie coached Joe Giles-Harris to first-team All-ACC honors, while Ben Humphreys received All-ACC honors.

Prior to his tenure at Duke, Goethie served as the linebackers coach

for two seasons (2016-17) at Louisiana Tech. During his time there, the Bulldogs made an appearance in the 2016 Conference USA championship game and won consecutive bowl games over Navy and SMU.

From 2012-15, Goethie worked on the staff at Delta State (Miss.) University, coaching linebackers and serving as the program's recruiting coordinator. In 2014, the Statesmen posted an NCAA Division II-high 119 tackles for loss.

Goethie spent the 2011 season coaching outside linebackers and serving as the recruiting coordinator at North Greenville (S.C.) University. He began his coaching career as a graduate assistant at the University of Mississippi working primarily with the defense from 2009-10.

A native of Baxley, Ga., Goethie played four seasons (1999-2002) at the University of Mississippi under head coach David Cutcliffe. He totaled 178 total tackles and was named a team captain as a senior in 2002. Goethie, who graduated from Ole Miss in 2003 with a degree in marketing and later earned a master's degree from the institution in higher education administration, is married to the former Keonna



MATT PEES

Defensive Assistant

PEES' COACHING BACKGROUND

2021 Defensive Assistant | Atlanta Falcons
 2020 Head Coach | Findlay (Ohio) High School
 2018-19 Ouality Control | Tennessee Titans

2016-17 Head Coach | Green Mountain (Colo.) High School
Assistant Coach | Green Mountain (Colo.) High

2014-15 ASSIST

Matt Pees is in his first season as a defensive assistant for the Atlanta Falcons and his third season in the NFL.

Most recently, Pees spent the 2020 season as the head football coach at Findlay (Ohio) High School.

From 2018-19, Pees served as a defensive assistant and quality control coach for the Tennessee Titans where he worked with the defensive line.

Before joining the Titans, Pees spent two seasons as the head coach at Green Mountain (Colo.) High School and has seven years of high school football coaching experience.

A native of Bowling Green, Ohio, Pees initially walked on at Kent State University before becoming the team's video coordinator.

He graduated from Metro State University of Denver with a degree in history and political science and earned a master's degree in education from Regis University in Denver. He initially pursued a career outside of football but got back into coaching after spending 10 years in the corporate world.

Pees and his wife, Emily, have two children, Wyatt and Adelyn.



MARIO JEBERAEEL

Diversity Coaching Intern

Mario Jeberaeel is in his first season as a diversity coaching intern for the Atlanta Falcons after being hired on February 22, 2021.

Since 2018, Jeberaeel has served as the offensive line coach at Abilene Christian University in Abilene, Texas. In his first season as offensive line coach, the Wildcats led the Southland conference in sacks allowed, while offensive tackles Dakota Laws and center Bill Weber each received second-team all-conference honors.

In 2019, Jeberaeel assisted with the offensive line of the Green Bay Packers as part of the Bill Walsh Minority Internship during phase two and phase three of OTAs.

of Kansas beginning as an offensive graduate assistant and assistant offensive line coach from 2015-16 before being promoted to quality control coach in 2017. During his time in Lawrence, Jeberaeel coached the offensive line, tight ends and fullbacks.

Jeberaeel began his coaching career as an offensive graduate assistant and offensive line coach at Nicholls State University from 2010-11 before being promoted to offensive line coach in 2012. He also spent two seasons (2013-14) as the University of Arkansas-Monticello where he served as the offensive line, tight ends and fullbacks coach, as well as the recruiting and strength coordinator.

A native of Las Vegas, Jeberaeel earned a Bachelor of Science degree in university studies from the University of Nevada - Las Vegas where he played along the Rebels' offensive line from 2005-08.



THOMAS STALLWORTH

Strength and Conditioning Coach

STALLWORTH'S COACHING BACKGROUND

2021 Strength and Conditioning Coach | Atlanta Falcons
 2018-20 Asst. Strength & Conditioning | New York Giants

Thomas Stallworth is in his first season as the Head Strength and Conditioning Coach with the Falcons.

Stallworth came to the Falcons after three seasons with the New York Football Giants. Prior to his time with the Giants, he was the Head Strength and Conditioning coach at Western Kentucky University.

Prior to his stint at WKU, Stallworth spent one season as the head strength and conditioning coach at Fresno State. Prior to Fresno State, Stallworth spent time at Texas Tech after a season at North Carolina State.

Stallworth was the associate head strength and conditioning coach

for three seasons at Mississippi State. That included the program's best season in 2014, when the Bulldogs rose to No. 1 in the Associated Press poll behind the play of quarterback Dak Prescott and earned their first Orange Bowl berth since 1941. Stallworth has coached NFL players at all his collegiate coaching stops.

Stallworth previously worked as the head strength coach at FCS schools Grambling State (2008-11) and South Carolina State (2004-08).

Stallworth was a linebacker at the University of Tennessee from 1997-2001, a period in which the Volunteers played in five bowl games, won 2 SEC conference championships, and won the 1998 national championship.

Stallworth earned his Doctor of Psychology in Sport and Performance Psychology from the University of Arizona Global Campus, his master's degree in Sport Administration from the University of Tennessee, and his bachelor's degree in Sports Management from the University of Tennessee.

Stallworth is married to the former Ingrid Garvin, and the couple has two children. India and Thomas III.



RODERICK MOORE, JR.

Assistant Strength & Conditioning

Roderick Moore, Jr. was hired as an assistant strength and conditioning coach for the Falcons on Feb. 22, 2021.

Moore joins the Falcons after spending the last two years as the Athletics Director of North America for Vald Performance, where they evaluated motion analysis, ground reaction forces, eccentric hamstring strength and bilateral asymmetry at all levels (Military, NFL, NBA, MLB, NHL, NCAA).

Prior to his stint at Vald Performance, he was the Vice President of Sports (US & UK) for Sparta Science for a year and was the Vice President of Sports Performance at Catapult Sports two years before that.

Moore's career started at University of Tennessee where he began as a graduate assistant strength coach (1999-2001) to assistant head strength coach (2001-04) to associate head strength coach (2004-07).

After Tennessee, Moore became the head football strength coach for Florida International University (2007-10) and was promoted to codirector of strength and conditioning for the entire athletics department (2010-12).

Moore earned his bachelor's degree in psychology from Morehouse College (1993-97) before earning a master's in human performance/sport psychology from University of Tennessee (1999-2001). Moore was a football varsity letterman and a track & field varsity letterman during his time at Morehouse College.



BOBBY THOMAS

Assistant Strength & Conditioning

Bobby Thomas is in his first season as assistant strength & conditioning coach for the Atlanta Falcons after being hired on February 22, 2021.

Thomas has spent the past three seasons (2018-20) as the associate director of strength & conditioning for the Western Kentucky Hilltoppers football program where he was responsible for the design, implementation and ongoing evaluation of the long-term injured/reintegration program. He also assisted with all strength and conditioning, speed and agility and recovery for the team.

Prior to his tenure at Western Kentucky, Thomas spent two seasons

(2016-17) as a strength & conditioning assistant at Fresno State University. In his role, he was responsible for the design and implementation of the injury prevention program among other responsibilities. He also spent one season (2015) as a strength & conditioning assistant for North Carolina State's football program, one season (2014) as a sports performance intern at Stanford University and two seasons (2012-13) as a graduate assistant at the University of South Dakota.

Thomas earned a Bachelor of Science degree in kinesiology from Humboldt State University in Arcata, Calif., and earned a masters of arts in interdisciplinary studies from the University of South Dakota in Vermillion, S.D.



PAUL RICE

Paul Rice is in his first season as a football analyst for the Atlanta Falcons after being hired on February 22, 2021.

Rice has spent the past three seasons (2018-20) as the defensive coordinator and linebackers coach at Fordham University. Over his first two seasons at Fordham, six defensive players earned All-Patriot League honors, including four who earned first-team allconference.

Prior to his tenure at Fordham, Rice coached defensive backs, special

teams and outside linebackers for five seasons (2013-17) at his alma mater, Yale University. He began his collegiate coaching career at Georgia Tech where he served as an offensive graduate assistant and fullbacks coach in 2012.

A native of Hunting Valley, Ohio, Rice was a four-year starter at Yale playing running back, cornerback and safety. Rice earned the Charley Loftus "Rookie of the Year" Award in 2006 and also earned firstteam All-lvy League honors. Rice earned a Bachelor of Science degree in political science from Yale in 2010.



Charles Walker is in his first season as a football analyst for the Atlanta Falcons after being hired on February 22, 2021.

Walker comes to Atlanta having served as an assistant recruiting coordinator for personnel and recruitment on defense at Penn State University for the past two seasons. In his role, Walker coordinated all aspects of recruiting and prospect evaluation on defense for the Nittany Lions.

Prior to his time at Penn State, Walker spent five seasons (2014-18) coaching at his alma mater, the University of Massachusetts. Walker started as a linebackers coach from 2014-16 before adding recruiting coordinator to his responsibilities beginning in 2016. In 2018, Walker was promoted to special teams coordinator for the Minutemen. In 2017, Walker was named the Gridiron Club of Greater Boston

Assistant Coach of the Year

Walker spent two seasons (2012-13) as a defensive assistant quality control coach and assistant recruiting coordinator at Vanderbilt University. He began his coaching career Nichols College in Dudley Mass., where he coached running backs for two seasons (2008-09) before being promoted to linebackers coach and recruiting coordinator from 2010-11.

Walker appeared in 50 career games for the University of Massachusetts over five seasons (2003-07) where he recorded 340 total tackles. earned two CAA all-conference honors, was selected as a team captain as a senior and was named to UMass' All-Decade Team. He earned a Bachelor of Arts degree in sociology from UMass in 2007 and earned a Master of Business Administration from Nichols College in 2012.



Sal Conti is in his first season as a football analyst for the Atlanta Falcons after being hired on February 22, 2021.


Conti comes to Atlanta having spent the past season as an offensive video graduate assistant at Clemson University where he served as the primary support staff member to the tight ends coach and led weekly presentations and reports of upcoming opponent's offensive schemes and personnel breakdown for the defensive staff.

In 2019, Conti served as a scouting intern for the Kansas City Chiefs where he evaluated upcoming unrestricted free agents for the

personnel staff's review among other responsibilities.

Conti attended Central Connecticut State University from 2014-17 where he served as a student assistant offensive line and tight ends coach from 2015-16. In his role, Conti created cutups of upcoming opponents for the offensive staff to use in game-planning, ran the defensive scout team and inputted offensive calls prior to games.

Conti earned a Bachelor of Science degree in communications from Clemson University in 2019 and is working toward a Master of Arts degree in athletic léadership from Clemson.



PATRICK KRAMER

Football Analyst

Patrick Kramer is in his first season as a football analyst for the Atlanta Falcons after being hired on February 22, 2021.

Kramer comes to Atlanta having most recently served as a senior offensive analyst and assistant quarterbacks coach at Notre Dame for three seasons (2018-20). In his role, Kramer was responsible for weekly opponent breakdowns and control of the defensive scout team, among others.

Prior to Notre Dame, Kramer was the offensive quality control coach and assistant quarterbacks coach at the University of Tennessee at Chattanooga in 2017 and coached wide receivers at John Carroll University in 2016.

A native of Hudson, Ohio, Kramer earned a Bachelor of Arts & Science from John Carroll University in University Heights, Ohio, in 2016



BRIAN GRIFFIN

Director of Coaching Operations

Griffin is in his first season as the Director of Coaching Operations for the Atlanta Falcons.

In 2020, Griffin served as the Director of Football at IMG Academy in Bradenton, Fla. where he managed all activities for the football program including annual planning, program development, academic affairs, student-life, facility planning, scheduling, performance training, and athletic and personal development.

Prior to IMG Academy, Griffin served as the Director of Athletics, Department Chair and Head of Athletic Development at St. John's College High School in Washington DC for six years (2014-19). In his role, Griffin was responsible for organizing, managing and executing all aspects of the athletics program which included 29 varsity sports. During his tenure, St. John's College High School won 47 championships across a variety of sports including football, boys lacrosse, boys basketball, girls basketball and baseball among others.

Before his time at St. John's College High School, Griffin spent three years (2011-13) as the Vice President of Performance and President of Training Division at IMG Performance in Bradenton, Fla. He also spent four years (2007-10) as the Senior Director of Performance, Combines, Camps & Clinics for Under Armour.

Griffin earned his bachelor's degree in economics from the Wharton School of Business at the University of Pennsylvania in 1991. There he was a linebacker on the varsity football team, a two-time defensive captain and the recipient of the Edgar Church Memorial Award, which is presented to the student-athlete rendering the most outstanding contributions to the varsity team based on the inspiration, courage and loyalty displayed toward the university and the team. Additionally, he earned his master's degree in sports leadership from Duquesne University and is a certified performance training coach.

A native of Colorado Springs, Colo., Griffin and his wife, Rebekah, have three children, Connor, Haley and Erin.



SARAH HOGAN

Coordinator of Coaching Operations

		HEAD COACHING	RECOR <u>os</u>			
COACH	SEASONS	YEARS	W	L	T	PCT
REGULAR SEASON						
Norb Hecker	3	1966-68	4	26	1	.145
Norm Van Brocklin	7	1968-74	37	49	3	.433
Marion Campbell	6	1974-76, 87-89	17	51	0	.250
Pat Peppler*	1	1976	3	6	0	.333
Leeman Bennett	6	1977-82	46	41	0	.516
Dan Henning	3	1983-86	22	41	1	.352
Jim Hanifan*	1	1989	0	4	0	.000
Jerry Glanville	4	1990-93	27	37	0	.424
June Jones	3	1994-96	19	29	0	.396
Dan Reeves	7	1997-03	49	59	1	.454
Wade Phillips*	1	2003	2	1	0	.667
Jim Mora	3	2004-06	26	22	0	.542
Bobby Petrino	1	2007	3	10	0	.300
Emmitt Thomas*	1	2007	1	2	0	.333
Mike Smith	7	2008-14	66	46	0	.589
Dan Quinn	6	2015-20	43	42	0	.506
Raheem Morris*	1	2020	4	7	0	.333
Arthur Smith	1	2020	-	-	-	
DOCTOFACON						
POSTSEASON						
Leeman Bennett	3	1978, 1980, 1982	1	3	0	.250
	1	1991	1	1	0	.250 .500
Leeman Bennett	1	, ,	•	1	-	
Leeman Bennett Jerry Glanville	1	1991	1 0 3	1 1 2	0	.500
Leeman Bennett Jerry Glanville June Jones	1 1 2 1	1991 1995 1998, 2002 2004	1 0 3	1 1 2 1	0	.500
Leeman Bennett Jerry Glanville June Jones Dan Reeves	1 1 2 1 4	1991 1995 1998, 2002	1 0 3 1	1 1 2 1 4	0 0 0 0	.500 .000 .600 .500
Leeman Bennett Jerry Glanville June Jones Dan Reeves Jim Mora	1 1 2 1	1991 1995 1998, 2002 2004	1 0 3	1 1 2 1	0 0 0	.500 .000 .600
Leeman Bennett Jerry Glanville June Jones Dan Reeves Jim Mora Mike Smith Dan Quinn OPENING DAY GAMES	1 1 2 1 4 2	1991 1995 1998, 2002 2004 2008, '10, '11-12 2016-17	1 0 3 1 1 3	1 1 2 1 4 2	0 0 0 0 0 0	.500 .000 .600 .500 .200
Leeman Bennett Jerry Glanville June Jones Dan Reeves Jim Mora Mike Smith Dan Quinn	1 1 2 1 4 2	1991 1995 1998, 2002 2004 2008, '10, '11-12	1 0 3 1 1 3	1 1 2 1 4 2	0 0 0 0 0 0	.500 .000 .600 .500 .200 .511
Leeman Bennett Jerry Glanville June Jones Dan Reeves Jim Mora Mike Smith Dan Quinn OPENING DAY GAMES Norb Hecker Norm Van Brocklin	1 1 2 1 4 2	1991 1995 1998, 2002 2004 2008, '10, '11-12 2016-17 1966-68 1968-74	1 0 3 1 1 3	1 1 2 1 4 2	0 0 0 0 0 0 0 0 0 0 0 0 0 0 0 0 0 0 0 0	.500 .000 .600 .500 .200 .511
Leeman Bennett Jerry Glanville June Jones Dan Reeves Jim Mora Mike Smith Dan Quinn OPENING DAY GAMES Norb Hecker	1 1 2 1 4 2	1991 1995 1998, 2002 2004 2008, '10, '11-12 2016-17	1 0 3 1 1 1 3	1 1 2 1 4 2	0 0 0 0 0 0	.500 .000 .600 .500 .200 .511
Leeman Bennett Jerry Glanville June Jones Dan Reeves Jim Mora Mike Smith Dan Quinn OPENING DAY GAMES Norb Hecker Norm Van Brocklin	1 1 2 1 4 2 3 7 6 6	1991 1995 1998, 2002 2004 2008, '10, '11-12 2016-17 1966-68 1968-74 1974-76, 87-89 1977-82	1 0 3 1 1 1 3	1 1 2 1 4 2 3 1 5	0 0 0 0 0 0 0 0 0 0 0 0 0 0 0 0 0 0 0 0	.500 .000 .600 .500 .200 .511
Leeman Bennett Jerry Glanville June Jones Dan Reeves Jim Mora Mike Smith Dan Quinn OPENING DAY GAMES Norb Hecker Norm Van Brocklin Marion Campbell Leeman Bennett Dan Henning	1 1 2 1 4 2 3 7 6 6 6 3	1991 1995 1998, 2002 2004 2008, '10, '11-12 2016-17 1966-68 1968-74 1974-76, 87-89 1977-82 1983-86	1 0 3 1 1 3 0 5 0 5	1 1 2 1 4 2 3 1 5 1	0 0 0 0 0 0 0 0 0 0 0 0 0 0 0 0 0 0 0 0	.500 .000 .600 .500 .200 .511
Leeman Bennett Jerry Glanville June Jones Dan Reeves Jim Mora Mike Smith Dan Quinn OPENING DAY GAMES Norb Hecker Norm Van Brocklin Marion Campbell Leeman Bennett Dan Henning Jerry Glanville	1 1 2 1 4 2 3 7 6 6 6 3 4	1991 1995 1998, 2002 2004 2008, '10, '11-12 2016-17 1966-68 1968-74 1974-76, 87-89 1977-82 1983-86 1990-93	1 0 3 1 1 3 0 5 0 5 0 5	1 1 2 1 4 2 3 1 5 1 1 2	0 0 0 0 0 0 0 0 0 0 0 0 0 0 0 0 0 0 0 0	.500 .000 .600 .500 .200 .511 .000 .833 .000 .833 .750
Leeman Bennett Jerry Glanville June Jones Dan Reeves Jim Mora Mike Smith Dan Quinn OPENING DAY GAMES Norb Hecker Norm Van Brocklin Marion Campbell Leeman Bennett Dan Henning Jerry Glanville June Jones	1 1 2 1 4 2 3 7 6 6 6 3 4 3	1991 1995 1998, 2002 2004 2008, '10, '11-12 2016-17 1966-68 1968-74 1974-76, 87-89 1977-82 1983-86 1990-93 1994-96	1 0 3 1 1 3 0 5 0 5 0 5 3 2	1 1 2 1 4 2 3 1 5 1 1 2 2	0 0 0 0 0 0 0 0 0 0 0 0 0 0 0 0 0 0 0 0	.500 .000 .600 .500 .200 .511 .000 .833 .000 .833 .750 .500
Leeman Bennett Jerry Glanville June Jones Dan Reeves Jim Mora Mike Smith Dan Quinn OPENING DAY GAMES Norb Hecker Norm Van Brocklin Marion Campbell Leeman Bennett Dan Henning Jerry Glanville June Jones Dan Reeves	1 1 2 1 4 2 3 7 6 6 3 4 3 7	1991 1995 1998, 2002 2004 2008, '10, '11-12 2016-17 1966-68 1968-74 1974-76, 87-89 1977-82 1983-86 1990-93 1994-96 1997-03	1 0 3 1 1 1 3 0 5 0 5 0 5 3 2 1 1 3	1 1 2 1 4 2 3 1 5 1 1 2 2	0 0 0 0 0 0 0	.500 .000 .600 .500 .200 .511 .000 .833 .000 .833 .750 .500
Leeman Bennett Jerry Glanville June Jones Dan Reeves Jim Mora Mike Smith Dan Quinn OPENING DAY GAMES Norb Hecker Norm Van Brocklin Marion Campbell Leeman Bennett Dan Henning Jerry Glanville June Jones Dan Reeves Jim Mora	1 1 2 1 4 2 3 7 6 6 6 3 4 3 7 3 7	1991 1995 1998, 2002 2004 2008, '10, '11-12 2016-17 1966-68 1968-74 1974-76, 87-89 1977-82 1983-86 1990-93 1994-96 1997-03 2004-06	1 0 3 1 1 1 3 0 5 0 5 0 5 3 2 1 1 3	1 1 2 1 4 2 3 1 5 1 1 2 2	0 0 0 0 0 0 0	.500 .000 .600 .500 .200 .511 .000 .833 .000 .833 .750 .500
Leeman Bennett Jerry Glanville June Jones Dan Reeves Jim Mora Mike Smith Dan Quinn OPENING DAY GAMES Norb Hecker Norm Van Brocklin Marion Campbell Leeman Bennett Dan Henning Jerry Glanville June Jones Dan Reeves	1 1 2 1 4 2 3 7 6 6 6 3 4 3 7 7	1991 1995 1998, 2002 2004 2008, '10, '11-12 2016-17 1966-68 1968-74 1974-76, 87-89 1977-82 1983-86 1990-93 1994-96 1997-03	1 0 3 1 1 1 3 0 5 0 5 3 2 1 1 3	1 1 2 1 4 2 2 3 1 5 1 1 2 2 4 2 0 1	0 0 0 0 0 0 0 0 0 0 0 0 0 0 0 0 0 0 0 0	.500 .000 .600 .500 .200 .511 .000 .833 .000 .833 .750 .500 .333 .429 1.000
Leeman Bennett Jerry Glanville June Jones Dan Reeves Jim Mora Mike Smith Dan Quinn OPENING DAY GAMES Norb Hecker Norm Van Brocklin Marion Campbell Leeman Bennett Dan Henning Jerry Glanville June Jones Dan Reeves Jim Mora	1 1 2 1 4 2 3 7 6 6 6 3 4 3 7 3 7	1991 1995 1998, 2002 2004 2008, '10, '11-12 2016-17 1966-68 1968-74 1974-76, 87-89 1977-82 1983-86 1990-93 1994-96 1997-03 2004-06	1 0 3 1 1 1 3 0 5 0 5 0 5 3 2 1 1 3	1 1 2 1 4 2 3 1 5 1 1 2 2	0 0 0 0 0 0 0	.500 .000 .600 .500 .200 .511 .000 .833 .000 .833 .750 .500

Notes: Hecker was replaced by Van Brocklin after the first three games in 1968. Van Brocklin was replaced by Campbell after the first leight games in 1974. Campbell was replaced by Peppler after the first five games in 1976. Campbell was replaced by Hanifan after the first 12 games in 1989. Reeves was replaced by Phillips for the last three games of 2003. Petrino was replaced by Thomas for the last three game of 2007. Quinn was replaced by Morris for final 11 games of the 2020 season. Denotes interim coach.

STAFF

I WILL I MULLISHNED





TERRY FUNTENUT

General Manager

The Atlanta Falcons announced Tuesday, January 19, Terry Fontenot has been named the team's general manager.

Fontenot joins the Falcons after spending the last 18 seasons as a member of the New Orleans Saints organization. He worked his way through the organization's ranks, starting out as a marketing intern before switching to the scouting department and climbing the ladder from intern to pro scout, and eventually advancing to vice president/assistant general manager of pro personnel.

In New Orleans, Fontenot served as a close confidant for general manager Mickey Loomis and managed the pro personnel department include player acquisitions and evaluating players. With Fontenot leading the pro personnel department, the Saints have shown a keen eye for adding impact players through free agency.


Although he's spent much of his career on the pro scouting side, serving as a pro scouting intern, player personnel assistant and pro scout before his promotion to director of pro scouting, Fontenot has seen his role expand in scope since 2015. After Ryan Pace was hired as the general manager of the Chicago Bears, Fontenot began working closely with college scouting director, and former Dolphins

GM, Jeff Ireland, Loomis and head coach Sean Payton to develop a versatile group that could identify players that fit the team's vision, whether they were on NFL rosters, practice squads, free agents, college players or otherwise.

Free agents who have signed with the Saints since 2015 that have gone on to earn Pro Bowl honors include tight end Jared Cook, linebacker Demario Davis, kicker Wil Lutz and guard Larry Warford, along with center Max Unger who the Saints acquired in a trade with Seattle.

In 2012, Fontenot attended the Stanford Business School's Executive Education NFL-Stanford Program for Managers, an education program and honor known across the league as training ground for promising executives.

A native of Lake Charles, La., he was an all-state defensive back at Lagrange High School. A four-year letterman at safety for Tulane (1999-2002), Fontenot served as a team captain in 2001 and was a member of the 2002 team that won the Hawaii Bowl. He graduated with a bachelor's degree in business and organizational information technology.



KYLE SMITH

VP of Player Personnel

The Atlanta Falcons have named Kyle Smith vice president of player personnel and Dwuane Jones the assistant director of college scouting.

Smith joins the Falcons after 11 seasons with the Washington Football Team. He spent most of his career in Washington in college scouting but was promoted to vice president of player personnel in January of last year. In 2020, Smith oversaw both the college and pro personnel aspects of the front office.

Prior to his promotion, Smith spent three years as the team's director of college personnel. In that role, he led the organization's evaluation of collegiate talent and managed scouting efforts at both the area and national levels. After spending a year as an intern in 2010, he

joined the team on a full-time basis in 2011. Smith spent six seasons as an area scout for the organization, most recently managing the team's scouting efforts in the Southeast region.

Smith graduated from Youngstown State, where he was twice named honorable mention all-conference while playing wide receiver and punt returner from 2002-05. He signed as a college free agent with the Minnesota Vikings, where he spent part of the 2006 offseason. In January of 2007, he was signed by Tampa Bay, which allocated him to NFL Europe's Berlin Thunder. He later had practice squad stints in the Arena Football League and Canadian Football League.

Smith was born in Warwick, R.I., and raised in Buffalo, N.Y. He is the son of long-time NFL executive A.J. Smith.



DWAUNE JUNES

Assistant Director of College Scouting

The Falcons hired Dwaune Jones as the assistant director of college scouting on Jan. $29,\,2021.$

Jones spent the last five seasons with the Ravens as a college scout covering schools in the Midwest region. He scouted the Big Ten and MAC, plus some schools in the SEC, Conference USA and ACC conferences. Players that were selected in his area include Lamar Jackson, J.K. Dobbins, Malik Harrison and Ben Bredeson. Jones also evaluates and provides cross-checking evaluation reports for the scouting department.

Prior to Baltimore Jones spent 11 seasons with the New Orleans Saints' scouting department as a Midwest area scout and Northern regional scout. During his tenure at the Saints, he helped signed Kasim Edebali, Chris Ivory, Malcolm Jenkins, Zach Strief, Tracy Porter and Marques Colston. Jones was a three-year starter at wide receiver for the University of Richmond, securing 146 catches for 1,994 yards and 15 touchdowns. He spent some time in the NFL from 2000-02 with the Cleveland Browns and Houston Texans, originally signing with the Browns as a rookie free agent in 2000. Jones also spent a year with the Bervin Thunder and participated in World Bowl IX, catching six passes for 161 yards and two touchdowns, including the game-winning 53-yard TD reception over Barcelona.

After his playing career, Jones served as a training camp scouting intern for the Seahawks in 2004 and coached wide receivers for the Cologne Centurions with NFL Europe.

Jones and his wife, Jessica, have three children: Jasmine, Jocelyn and D.J.



STEVE SABO

Pro Director

Steve Sabo enters his 11th season as the Falcons, third as the director of player personnel. He spent the previous six seasons as the director of college scouting and his first two seasons with the Falcons scouting the Midwest area for the team while scouting the Southeast in 2012. Sabo came to Atlanta following 12 seasons with the Cleveland Browns in a variety of roles, including the teams pro personnel coordinator (1998-2006), director of pro personnel

(2007-08) and senior director of pro personnel (2009). In Cleveland, Sabo was responsible for scouting NFL teams while assisting with advance scouting of upcoming opponents. Prior to his tenure with the Browns, Sabo served as a pro scout with the New Orleans Saints from 1996-98. A native of Willingboro, New Jersey, Sabo is married to the former, Ursula Anderson and the two are proud parents of their daughters, Anderson and Kieran.



ANTHONY ROBINSON

Director of College Scouting

Anthony Robinson enters his 14th season in the Falcons personnel department and his third as the team's Director of College Scouting. He began his career in Atlanta as a Scouting Assistant for three seasons before being elevated to Southeast Area scout and then the team's Eastern Regional scout covering half the country in 2016. Prior to arriving in Atlanta, Robinson worked with BLESTO Scouting as a Scouting Assistant intern from (2007-08), an

Undergraduate Assistant coach (wide receivers) at Florida State University (2005-07) and in the Baltimore Ravens player personnel department as an intern in 2006. He is a native of Tallahassee, FL, where he lettered four years in football and track at Godby High School. Robinson played running back at Morgan State University before transferring to Florida State University and earning his bachelor's degree in Sports Management in 2006.




TOKUNBO ABANIKANDA

National Scout

Tokunbo Abanikanda begins his ninth season with the Falcons and seventh as an area scout responsible for the Southeast region of the country. He spent his first year serving as a scouting assistant, where he handled various logistical aspects of the scouting department for college all-star games, the NFL Combine and college visits. In

addition, Tokunbo was responsible for incoming and outgoing players regarding travel accommodations and scheduling, as well as producing tapes for draft-eligible collegiate prospects and NFL players. He is a native of Marietta, Georgia and played for the University of Southern Mississippi from 2005-08 and graduated with a Business Administration degree.



MICHAEL ROSS

National Scout

Michael Ross embarks on his 12th season with the Falcons and second season as a regional scout. His primary duties include evaluating college players in the Eastern half of the country. He was responsible for scouting colleges in the Southwest for three seasons prior to spending the 2015 season in the Midwest region. In 2014, Ross split his time between college and pro scouting, covering the Northeast region as well as all professional leagues. He also provided the coaching staff with advance scouting reports for upcoming

opponents, evaluating players in the free agency market, and maintaining the daily waiver wire. Ross spent two seasons as an area scout, scouting players in the Midwest (2013) and Northeast (2012) after working as a scouting assistant (2011). He spent his first two seasons with the club as a seasonal personnel assistant in 2010 and 2009. He joined the Falcons as a training camp intern in the player personnel department in 2008. He is a native of Cazenovia, NY and attended Syracuse University where he earned his bachelor's degree in 2008. He resides in Atlanta, GA.



PHIL EMERY

Senior Personnel Executive

Phil Emery joined the Falcons as a national scout in 2016. He has over 23 years of NFL experience as a scout and general manager. This is his second stint with Atlanta, as he served as the director of scouting for the team from 2004-2008. During that time, two of the Falcons three first-round draft picks developed into Pro Bowlers: WR Roddy White (2005) and QB Matt Ryan (2008). He also worked as an Eastern regional scout for the Falcons leading up to the 2009 draft. The Falcons made two trips to the playoffs during that time including an appearance in the 2004 NFC Championship game.

Emery joined the Kansas City Chiefs after the 2009 Draft and a year after the franchise went 2-14. Emery served as Director of College Scouting for the Chiefs during the 2010 and 2011 Drafts and during those two drafts, four future Pro Bowlers were selected: DS Eric Berry and WR/RS Dexter McCluster in 2010 and OC Rodney Hudson and OLB Justin Houston in 2011. The Chiefs won their first division title since 2003 with a 10-6 record in 2010.

Emery was the Bears general manager from 2012-14, and in his first

season with the team, he acquired wide receiver Brandon Marshall via trade during the 2012 offseason. Marshall was named to the Pro Bowl in his first two years with the Bears, setting franchise single-season records for receptions and receiving yards in his first season with the team. Emery also produced four Pro Bowl players in his three drafts as general manager of the Bears, selecting WR Alshon Jeffery in the second round in 2012, guard Kyle Long in the first round in 2013 draft, corner Kyle Fuller in the first round of 2014 along with tackle Charles Leno in the seventh round of 2014.

Emery got his start in the NFL as an area scout for the Bears in 1998 and spent six seasons with the team in that position. Before moving to the NFL, he was the director of strength and conditioning services and served as an Associate Professor at the U.S. Naval Academy (1991-98). Emery was named the National Strength and Conditioning Association Conference Professional of the Year in 1996.

Emery resides in Tampa, FL.



RUSTON WEBSTER

Senior Personnel Executive

Ruston Webster joined the Falcons as a national scout in 2016. He spent four seasons as the general manager of the Tennessee Titan and brings 33 years of NFL experience to the Falcons. As the general manager for the Titans, Webster had the opportunity to add a franchise quarterback in Marcus Mariota with the second overall pick in the 2015 NFL Draft. He also signed four-time Pro Bowl outside linebacker Brian Orakpo in the 2015 offseason, who went on to record 51 total tackles and seven sacks in his first season in Tennessee. Delanie Walker, who Webster signed in 2013, has been selected to three Pro Bowls, since signing with the Titans. In 2015, Walker posted 94 receptions for 1,088 yards that season. Webster also drafted tackle Taylor Lewan in 2014 with the 11th overall pick, who has been selected to three Pro Bowls as well.

Prior to Webster's arrival in Tennessee in 2010, he gained 22 years

of personnel experience split between the Seattle Seahawks and the Tampa Bay Buccaneers. In his four years in Seattle, Webster was the vice president of player personnel and oversaw the day-to-day management of the pro personnel and college scouting departments. During his time in Seattle, the Seahawks won the NFC West twice (2006 & 2007). Webster spent the other 18 years with Tampa Bay in a variety of roles, including the director of player personnel (2005), director of college scouting (2001-04), director of pro personnel (1989-91), and regional college scout (1988). He was a part of the front office staff that helped build the Super Bowl XXXVII Champion Buccaneers in 2002.

Webster started his career as a college coach with stops as a graduate assistant at Southwestern Louisiana (1985), Alabama (1986), and Tulsa (1987). At his Tulsa stint, Webster was the tight ends coach as well.



Kisiel comes to Atlanta after spending 16 seasons with the Houston Texans where he served as the director of pro personnel for the past four years. helping lead the scouting service's move to Jacksonville, Fla. from Pittsburgh. $\label{eq:pittsburgh}$

In Houston, Kisiel works closely with Director of Player Personnel Matt Bazirgan and supervises all pro player evaluation, the advance scouting process, free agency and the monitoring of player transactional movement in all professional leagues.

Kisiel re-joined the Texans in 2012 as a college scout after spending five years as the director of operations for BLESTO. He previously worked in the Texans personnel department for seven years as a pro scouting assistant (2000-01), college scout (2002-03) and pro scout (2004-07). Kisiel was tabbed as BLESTO's director of operations in 2007, replacing legendary scout Jack Butler and

Kisiel first came to Houston after serving as the draft room coordinator for the Washington Redskins from August 1999 through April 2000. He got his start in the NFL as a training camp intern with the Redskins from 1995-97 before serving as a scouting intern with the team from July 1998 until June 1999. In addition, Kisiel interned for the World League's London Monarchs during the 1997 season and was a labor relations intern at the NFL Management Council in 1999.

A native of Clearwater, Fla, Kisiel earned his bachelor's degree in communications for business from Florida State University, where he served as a student assistant for former head coach Bobby Bowden in the football office for four years. Kisiel and his wife, Liz, have three daughters, Alexandra, Gabrielle and Ivy.



JOEL COLLIER

Area Scout

Joel Collier enters his fifth season with the Falcons, second as a national scout. Collier brings more than 25 years of NFL experience to Atlanta. He joined the Falcons after spending five seasons as the assistant general manager for the Kansas City Chiefs from 2009-13. Collier helped the Chiefs complete one of the best turnarounds in NFL history as the club won the AFC West with a 10-6 record in 2010 after going 4-12 in 2009. Collier helped identify and select Pro Bowl players such as Eric Berry (3), Justin Houston (2), Dontair Poe, and Dexter McCluster in the NFL Draft. He also spent time during the offseason in 2013 working with Head Coach Andy Reid, helping him draft starters T Eric Fisher and TE Travis Kelce.

Before moving to the front office with the Chiefs, Collier served as the New England Patriots secondary coach from 2006-07. In 2007, Collier helped the Patriots post the NFL's first 16-0 regular season and advance to Super Bowl XLII. Under his leadership, CB Asante Samuel earned first his Pro Bowl selection and was a first-team All-Pro in 2007. Additionally, the Patriots ranked fourth in total defense (288.3 yards per game) and sixth in pass defense (190.1 yards per game). He also worked as the assistant secondary coach for the

team in 2005.

Collier spent 11 years with the Miami Dolphins, coaching on both sides of the ball, coaching the running backs from 1998-2004, and serving as assistant linebackers coach from 1994-97. In 2002, he coached running back Ricky Williams, who was selected to his only All-Pro team and earned his only Pro Bowl selection after he ran for 1,853 yards with 16 touchdowns. Prior to his stint in Miami, he spent three years with the Patriots, including one season as a pro scout (1993) and two years as the assistant running backs coach and receivers coach.

A New York native, Collier got his start in the NFL as an offensive assistant with the Tampa Bay Buccaneers in 1990 after spending two years as a graduate assistant at Syracuse University. He attended the University of Northern Colorado, where he played linebacker from 1984-87. Collier is the son of Joe Collier, a former Buffalo Bills head coach and defensive coordinator for the Denver Broncos and New England Patriots.




RODRIK DAVID

Area Scout

Rodrik David enters his sixth season with the Falcons and his third as an area scout. He joined the club as a scouting intern during training camp prior to the 2015 season and was hired as a scouting assistant in February of 2016. He was promoted to pro scout prior to the 2017 season. Prior to arriving in Atlanta, he served as the linebackers coach (2014) and defensive backs coach (2015) at Case Western Reserve. David attended undergraduate at Nebraska Wesleyan

University (2006-2010) where he played football and went to graduate school at Ohio State University (2011-2013).

David is responsible for providing the coaching staff with advance scouting reports for upcoming opponents, evaluating players in each year's free agency market, and maintaining the daily waiver wire.



RYAN DOYAL


Area Scout

Ryan Doyal is entering his third season with the Falcons in 2020. Prior to the 2020 season, Ryan was promoted to college area scout in charge of the northeast. Before he was an area scout, he handled various logistical aspects of the scouting department in both College and Pro Scouting as a scouting assistant. Doyal was also responsible for producing point of attack tapes for draft-eligible collegiate prospects and NFL players.

Before joining the Falcons, Doyal was a film analyst and researcher for NFL Films since 2014. In that role, he evaluated traits of pro and

college players, produced analytics based on film study, while also helping produce shows, events, and interviews. Doyal also was a player personnel intern for the Philadelphia Eagles in the summer of 2018.

Doyal coached at several different schools, including at the University of Pennsylvania, Temple University, La Salle College High School and Wagner College. The Pennsylvania native graduated from Syracuse University with a Bachelor's Degree in Broadcast & Digital Journalism and a Masters in Secondary Education from Wagner College.



DANTE FARGNOLI

Area Scout

Dante Fargnoli is entering his second season with the Falcons in 2020. As a scouting assistant, he handles various logistical aspects of the scouting department in both College and Pro Scouting. Fargnoli is also responsible for producing point of attack tapes for draft-eligible collegiate prospects and NFL players. Before joining the Falcons, Fargnoli was a scouting assistant for the Reese's Senior

Bowl and completed camp operations and scouting internships with the Kansas City Chiefs.

The Stamford, Conn. native played wide receiver for Gettysburg College and was named to the 2018 National Football Foundation Hampshire Honor Society. Fargnoli majored in organization and management studies.



SHEPLEY HEARD


Area Scout

Shepley Heard is entering his 16th season with the Falcons and his second season as Director of Pro Personnel. His primary duties in Pro Personnel include helping manage the Falcons roster by recommending player acquisitions from other professional football leagues and street free agents, coordinating offseason free agency and monitoring the waiver wire.

Before the 2019 season, he spent the previous six seasons as a Regional Scout, covering the East and the West regions for three years each. Heard served as an Area Scout from the spring of 2008 through the 2012 season and covered a broad range of states throughout the country during that time.

Prior to his move into college scouting, Shepley served as the teams Pro Scout from the spring of 2006 to 2008, he was responsible for advance scouting the Falcons upcoming opponents and evaluating free agents and potential cuts in the preseason. He got his start with the Falcons as a Scouting Assistant in 2005.

Before being hired in Atlanta, Shepley spent two seasons at Texas A&M University and held roles as a Defensive Graduate Assistant coach and Defensive Quality Control. He played Safety at the University of Central Oklahoma from 1997 to 2001 and graduated with a Bachelor of Science in the spring of 2002. He is originally from Muskogee, Oklahoma.



RICHARD SANDERS


Area Scout

Richard Sanders is currently in his sixth year with the Atlanta Falcons - fifth as an Area Scout. Sanders spent a very brief time as the Player Development Coordinator and Assistant Director of Recruiting for the Eastern Kentucky University football program.

Before EKU Sanders was a Recruiting/Personnel Assistant with the Volunteers football program for 3 years. He graduated with a Double

Masters (Sports Management & Sports Psychology) from the University of Tennessee. He received his undergraduate degree from the University of Cincinnati studying Sports Administration with a minor in Business Administration.

Sanders is also a military veteran, as he was a US Coast Guard Serviceman, and member of the Department of Homeland Security.



PENIEL JEAN

Pro Scout

Peniel Jean is entering his fifth season with the Falcons and his third as a pro scout. He spent the previous two seasons as a Scouting Assistant for the team. Before joining the Falcons, Jean worked in

Player Development for Rutgers University. Jean played defensive back for the University of Wisconsin and graduated from the school with a Bachelor's Degree in Consumer Sciences and a Masters in Higher Education.



REESE HICKS

Pro Scout

Reese Hicks is in his fifth season as a Pro Scout for the Falcons. He spent his first year as a Scouting Assistant for the team. Before coming to Atlanta, Hicks was a Recruiting Assistant for the University of Utah after he spent time playing in the NFL. Hicks played from 2003-06 with San Diego and Houston and also spent 2004 in NFL Europe with the Scottish Claymores. Hicks graduated from Georgetown College with a Bachelor of Science in Business Administration/Communications.



BENJAMIN MARTINEZ

BLESTO Scout

Martinez joins the Falcons after spending the past 12 seasons with the New Orleans Saints. Martinez began his tenure in New Orleans as an equipment assistant from 2009-13 before joining the personnel department as a scouting assistant from 2014-16. Most recently, the University of New Orleans graduate served as a video assistant for the Saints from 2017-20.



RUSHELL HARVEY

Scouting Coordinator

Rushell Harvey is in her second season as Scouting Coordinator for the Atlanta Falcons.

Houston in 2018 and at LSU in 2017.

Prior to joining the Falcons, Harvey spent the past year as the oncampus recruiting coordinator at Tulane University where she managed all aspects of on-campus and game day recruiting visits. She also served as a football recruiting intern at the University of Harvey received her Bachelor of Science in Sport Administration from LSU, where she was a three-time first-team Track & Field All-American. As a junior in 2016, Harvey anchored the 4x100-meter relay team that won the NCAA Division I Track & Field National Title.



Kjahna O is in her second season as Scouting Coordinator for the Atlanta Falcons.

Prior to joining the Falcons, she served as a football personnel & recruiting graduate assistant at the University of South Carolina, where she also received her Master of Science in Sport and Entertainment Management. In her role, she created cutups of

recruits' game film, assisted in Gamecock Football operations and collected and organized recruits' information in the program's recruiting database.

Prior to South Carolina, O received her Bachelor of Science in Psychology from Chowan University where she served as president of the Student-Athlete Advisory Committee.



CHRIS OLSEN

Senior Director of Football Administration

Olsen joins the Falcons after 13 seasons (2007-19) with the Houston Texans where he served as the senior vice president of football administration. Olsen's primary responsibility with the Texans was to work close with the general manager on negotiating player contracts and managing the salary cap.

Prior to joining the Texans, Olsen spent 13 years (1994-2006) working at the National Football League office in New York. Olsen served as the manager of labor operations with the NFL management council from 1999-2006 where he was responsible for reviewing and analyzing player contracts to ensure teams were in compliance with the Collective Bargaining Agreement (CBA) and salary cap, as well as provided assistance to club executives pertaining to player-related areas of the CBA. He also served as the league's liaison to the NFLPA regarding player contract matters, while working as a national game representative and instant replay communicator.

He began his tenure with the league office in 1994 as an analyst in the player personnel department. After being promoted to coordinator in 1998, Olsen became responsible for all facets of the player petition process on special eligibility for the NFL Draft (underclassmen prospects), including coordinating player evaluations for the College Advisory Committee. Olsen also produced annual reports for the competition committee and reviews player contracts to ensure their complains with the NFL's constitution and bylaws.

Olsen began working in professional sports during his senior year in college with the Springfield Indians Hockey Club of the AHL in 1989-90 where he served as a public relations/marketing intern. After a brief stint working for Ark-Asset Management Company, a financial services firm in New York City, he continued his sports career in 1992 while graduating school by serving as a public relations/marketing intern for the Hartford Whalers of the NHL. Prior joining the NFL, Olsen also worked for the New Jersey State Golf Association.

A native of Little Silver, N.J., Olsen earned his degree in business administration from Western New England University in 1990 and earned a master's degree in sports management from Springfield College in 1997.



KIRSTEN GROHS

Manager, Football Administration

Kirsten Grohs joined the Falcons as a scouting coordinator in 2018 before becoming the manager of football administration during the 2018 season. Her duties include administration of player contracts and salary cap research & analysis for the team. She serves as liaison with NFLMC and NFLPP Departments and helps ensure compliance with all salary cap and player personnel rules. As a scouting coordinator, she aided in daily scouting operations. Grohs served as the liaison between club, players, agents, and schools to schedule workouts, manage logistics for player onboarding, and coordinated travel for scouts. She also supported the pro scouting staff with advance scouting and college scouts in preparation for the NFL Draft.

Grohs came to Atlanta from Mamba Sports Academy in Thousand Oaks, Calif. where she was the director of business operations from 2017-2018 and worked to support in the management of football programming, including logistics for the NFL Pre-Combine preparation program. Grohs spent four seasons with the Jacksonville Jaguars, first as a contract research and salary cap analyst (2013-2016) and later as manager of football administration. She also has experience as an assistant with the CFL's Hamilton Tiger-Cats and as a graduate assistant at Ohio University.

Grohs graduated with honors at Wilfrid Laurier University in Waterloo, Ontario and later earned Masters degrees in Business Administration and Sports Administration.



JAKE PFEIL

Director of Sports Medicine

The Atlanta Falcons have hired Jake Pfeil as Director of Sports Medicine on April 13, 2021.

Pfeil joins the Falcons after spending 15 years at Florida State. Since 2011, Pfeil has held the title of Executive Associate Director of Sports Medicine – Head Athletic Trainer and oversaw the daily medical care of the Seminole football team, injury and illness management, prevention and recovery. Prior to taking on the role of head athletic trainer for FSU football, he was as the athletic trainer for the Seminole baseball program for six seasons.

"Throughout the search process, Jake Pfeil's acumen and passion for building relationships and providing high-level medical care continually stood out to us, and we look forward to he and his family joining our team," said Falcons general manager Terry Fontenot. "He possesses a wealth of knowledge and experience in the sports medicine field and will play an integral role in our team's on-field performance."

He is certified by the National Athletic Trainers Association Board of Certification and earned his master's degree in sport administration from Mississippi State University in 2002. While at Mississippi State, Pfeil worked as a graduate assistant athletic trainer with the Bulldogs football program. He graduated from Florida State in 2000 with a bachelor's degree in sport management with an emphasis in athletic training, while also serving as a student athletic trainer with football and baseball. Pfeil spent two summers as in intern with the Falcons in 1999 and 2000 and was a seasonal assistant athletic trainer for the club in 2002.



DANNY LONG

Assistant Athletic Trainer

Danny Long embarks on his 11th year as an assistant athletic trainer for the Falcons. Long provides support for Director of Sports Medicine, Jake Pfeil, and assists in the daily care of players, treatment, and rehabilitation. Long was a member of the Cleveland Browns staff from 2005-09. Long started as a summer intern in '05 before being hired full-time as an assistant. Along with the daily care for players, he assisted in rehabilitation, treatment, and the hiring of

training camp interns. Before joining the Browns staff, Long attended the Master's program at Auburn University (2003-05) and served as a graduate assistant. From 2001-02, Long was a summer intern for the Falcons training staff before making his first stop in Cleveland. He attended the University of South Carolina as an undergraduate and earned his degree in Science Physical Education with a minor in Athletic Training.




ARI COWEN

Assistant Athletic Trainer

Ari Cowen is entering his fourth season with the Atlanta Falcons; his first as an assistant athletic trainer after serving as a seasonal intern in 2017. He graduated with an undergraduate degree from Penn State University (2014) where he worked with the football program

and spent the 2013 summer as an intern with the Chicago Bears. Following his undergraduate degree, Cowen completed his Master's Degree at the University of South Carolina (2017) where he served as a graduate assistant for the football team.



JAMAL RANDALL

Assistant Athletic Trainer/Physical Therapist

Jamal Randall is entering his fourth season with the Atlanta Falcons as Physical Therapist and Assistant Athletic Trainer. He graduated with a B.S. in Athletic Training from the University of Mobile. Randall also earned a Doctor of Physical Therapy degree from Alabam State University. His past work experiences include summer internships

with the Cleveland Browns, adjunct athletic training faculty at the University of Mobile and outpatient manual physical therapist. Randall's certification includes certified athletic trainer (ATC) and board-certified clinical specialist in orthopedic physical therapy (OCS) via the American Physical Therapy Association.



STEVEN BENJAMIN

Sports Registered Dietitian

Steven Benjamin is in his second NFL season and first as the Sports Registered Dietitian for the Atlanta Falcons.

Prior to Atlanta, Benjamin spent the 2019 season as the nutrition assistant for the Jacksonville Jaguars. He also served as the Performance Nutrition Student Assistant at Clemson University (2017-18), the Emergency Department Technician at the Medical University of South Carolina (2016) and as the Performance Coach

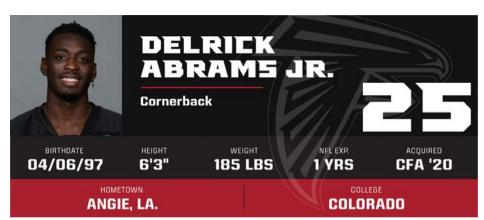
and Director of Sports Nutrition at Pro Performance Athletics in Charleston, S.C. (2014-16).

Benjamin earned a Bachelor of Science degree in Education and Human Ecology from Ohio State University in 2013. He also earned a Master's degree in Food, Nutrition and Culinary Sciences from Clemson University in 2018, and participated in an Accreditation Council for Education in Nutrition and Dietetics (ACEND) internship at the University of Houston from 2018-19.

PLAYER5

TWO THOUSAND





- » Appeared in three games as a rookie in 2020, two as a standard practice squad elevation and one as a COVID replacement player.
- » Spent the 2020 season on the Falcons practice squad.

COLLEGE

» Played in 20 games with 18 starts.

» Recorded 89 tackles, two tackles for loss, 15 pass breakups, nine third-down stops, four quarterback pressures and one forced fumble.

PERSONAL

- » Born in Bogalusa, La.
- » Briefly appeared in the Netflix show "Last Chance U" while at Independence Community College for season three of the show documenting the team's 2017 season.

TRANSACTIONS

- » Signed with the Atlanta Falcons as a college free agent on April 27, 2020.
- » Released by the Falcons on Sept. 5, 2020
- » Signed to the Falcons practice squad on Sept. 6, 2020.

DELRICK ABRAMS JR.'S NFL REGULAR SEASON DEFENSIVE STATISTICS

							Т	ACKL	ES			- IN	ITERC	EPT	ION:	5	FU	МВ	LES			ST			MIS	SC
DATE	TEAM	GP	GS	TK	S	Α	TFL	YDS	SK	YDS	QBH	NO	YDS	LG	TD	PD	FF	FR	YDS	ΤK	S	Α	FF	FR	S	Α
2020	Falcons	3	0	0	0	0	0	0	0.0	0.0	0	0	0	0	0	0	0	0	0	0	0	0	0	0	0	0
NFL TO	DTALS	3	0	0	0	0	0	0	0.0	0.0	0	0	0	0	0	0	0	0	0	0	0	0	0	0	0	0

DELRICK ABRAMS JR.'S 2020 GXG REGULAR-SEASON STATISTICS (FALCONS)

TACKLES INTERCEPTIONS FUMBLES ST MISC

					, , , , , , ,									DLLD		٠.			•5	~		
DATE	OPPONENT	P/S	TK S A	SK	YDS 1	TFL '	YDS (QBH	NO Y	'DS L	.G TD	PD	FF FR	YDS	TK S	5 A	FF I	FR	S .	A۱	W/L	SCORE
09/13	Seahawks								PRAG	CTIC	SQU	AD									L	25-38
09/20	at Cowboys								PRAG	CTIC	SQU	AD									L	39-40
09/27	Bears	Р	000	0.0	0.0	0	0	0	0	0	0 0	0	0 0	0	0 0	0 (0	0	0	0	L	26-30
10/05	at Packers								PRAG	CTIC	SQU	AD									L	16-30
10/11	Panthers								PRAG	CTIC	SQU.	AD									L	16-23
10/18	at Vikings								PRAG	CTIC	SQU	AD									W	40-23
10/25	Lions								PRAG	CTIC	SQU.	AD									L	22-23
10/29	at Panthers								PRAG	CTIC	SQU	AD									W	25-17
11/08	Broncos								PRAG	CTIC	SQU	AD									W	34-27
11/22	at Saints								PRAG	CTIC	SQU	AD									L	9-24
11/29	Raiders								PRAG	CTIC	SQU.	AD									W	43-6
12/06	Saints								PRAG	CTIC	SQU	AD									L	16-21
12/13	at Chargers								PRAG	CTIC	SQU.	AD									L	17-20
12/20	Buccaneers								PRAG	CTIC	SQU	AD									L	27-31
12/27	at Chiefs								PRAG	CTIC	SQU.	AD									L	14-17
01/03	at Buccaneers								PRAG	CTIC	SQU	AD									L	27-44
2020 T	OTALS	1-0	000	0.0	0.0	0	0	0	0	0	0 0	0	0 0	0	0 (0	0	0	0	0 4	4-12	



HOMETOWN

LOS ANGELES, CALIF.

Unit

OREGON STATE

CAREER

- Has appeared in 40 career games with four starts over five NFL seasons with the Eagles, Colts and Jets.
- Played in 15 games with four starts at guard for the Jets in 2020.
- Contributed on special teams in all 16 games and appeared on offense in six games for the Colts in 2019.
- » Appeared in the final three games of the 2018 season for the Colts after spending several weeks on the Eagles' practice squad and training camp with the Vikings.
- » Spent the entire 2017 season, including the team's Super Bowl LII Championship, as a member of the Eagles' practice squad.
- Contributed on offense and special teams in three games for the Eagles in 2016.
- » Appeared in 13 games on special teams for the Eagles in 2015.
- » Spent the 2014 season as a member of the Eagles' practice

squad.

- Played four seasons (2010-13) at Oregon State University in Corvallis, Ore., after redshirting his freshman year in 2009
- » Started 32 games at left guard, including his final 30 collegiate games.
- Switched from center to guard as a redshirt sophomore in 2011.

PERSONAL

- » Native of Los Angeles and attended Colony High School where he earned first-team all-league three times.
- Son of Nate and Tanya Smith and has two siblings, Darrell and Devin.
- » Graduated with a degree in sociology.

TRANSACTIONS

- » Originally signed by the Philadelphia Eagles following the 2014 NFL Draft.
- » Released by the Eagles on Aug. 30, 2014.
- » Signed to the Eagles practice squad on Aug. 31, 2014.
- » Signed by the Eagles on Dec. 30, 2014.
- » Released by Philadelphia on Sept. 2, 2017.
- » Signed to the Eagles practice squad on Sept. 3, 2017.
- » Signed by the Minnesota Vikings on Feb. 13, 2018.
- » Released by the Vikings on Sept. 2, 2018.
- » Signed to the Eagles practice squad on Sept. 25, 2018.
- » Signed to the Indianapolis Colts active roster on Nov. 20, 2018.
- » Signed by the New York Jets on March 21, 2020.
- » Released by the Jets on Sept. 5, 2020.
- » Signed by the Jets on Sept. 6, 2020.
- » Signed by the Atlanta Falcons as an unrestricted free agent on XX

JOSH ANDREWS' NFL REGULAR SEASON STATISTICS DATE TEAM Jets Colts Colts Went from Philadelphia to Indianapolis. Eagles TOTAL Eagles Eagles Eagles

			JOSH	ANDREWS' NFL POSTSEASON STATISTICS
DATE	TEAM	GP	GS	
2018	Colts	0	0	
2017	Eagles	0	0	
NEL TO	SIATC	0	0	

	JOS	H ANE	DREWS' 2020 GXG REGULAR-SEASON STATISTICS (JETS)		
DATE	OPPONENT	P/S		W/L	SCORE
09/13	at Bills	Р		L	17-27
09/20	49ers	Р		L	13-31
09/27	at Colts	P		L	7-36
10/01	Broncos	Р		L	28-37
10/11	Cardinals	Р		L	10-30
10/18	at Dolphins	Р		L	0-24
10/25	Bills	S		L	10-18
11/01	at Chiefs	Р		L	9-35
11/09	Patriots	Р		L	27-30
11/22	at Chargers	Р		L	28-34
11/29	Dolphins	P		L	3-20
12/06	Raiders	Р		L	28-31
12/13	at Seahawks	S		L	3-40
12/20	at Rams	S		W	23-20
12/27	Browns	S		W	23-16
01/03	at Patriots		DID NOT PLAY	L	14-28
2020 T	OTALS	15-4		2-14	

	JOSH	AND	REWS' 2019 GXG REGULAR-SEASON STATISTICS (COLTS)	
DATE	OPPONENT	P/S		W/L	SCORE
09/08	at Chargers		DID NOT PLAY (NON-INJURY)	L	24-30+
09/15	at Titans		DID NOT PLAY (NON-INJURY)	W	19-17
09/22	Falcons		DID NOT PLAY (NON-INJURY)	W	27-24
09/29	Raiders		DID NOT PLAY (NON-INJURY)	L	24-31
10/06	at Chiefs	P		W	19-13
10/20	Texans	P		W	30-23
10/27	Broncos		DID NOT PLAY (NON-INJURY)	W	15-13
11/03	at Steelers	Р		L	24-26
11/10	Dolphins		DID NOT PLAY (NON-INJURY)	L	12-16
11/17	Jaguars	P		W	33-13
11/21	at Texans	Р		L	17-20
12/01	Titans		DID NOT PLAY (NON-INJURY)	L	17-31
12/08	at Buccaneers		DID NOT PLAY (NON-INJURY)	L	35-38
12/16	at Saints		DID NOT PLAY (NON-INJURY)	L	7-34
12/22	Panthers	P		W	38-6
12/29	at Jaguars		DID NOT PLAY (NON-INJURY)	L	20-38
2019 T	OTALS	6-0		7-9	
+ - Overt	ime				

+ - Overtime

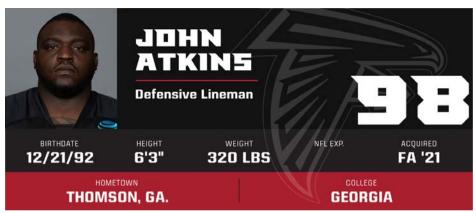
NFL TOTALS

JOSH ANDREWS' 2018 GXG REGULAR-SEASON STATISTICS (EAGLES/COLTS)

DATE	OPPONENT	P/S		W/L	SCORE
09/06	Falcons		NOT ON ROSTER	W	18-12
09/16	at Buccaneers		NOT ON ROSTER	L	21-27
09/23	Colts		NOT ON ROSTER	W	20-16
09/30	at Titans		NOT ON ROSTER	L	23-26+
10/07	Vikings		NOT ON ROSTER	L	21-23
10/11	at Giants		NOT ON ROSTER	W	34-13
10/21	Panthers		NOT ON ROSTER	L	17-21
10/28	at Jaguars		NOT ON ROSTER	W	24-18
11/11	Cowboys		NOT ON ROSTER	L	20-27
11/18	at Saints		NOT ON ROSTER	L	7-48
			Went from Eagles to Colts.		
11/25	Dolphins		DID NOT PLAY (NON-INJURY)	W	27-24
12/02	at Jaguars	P		L	0-6
12/09	at Texans	P		W	24-21
12/16	Cowboys		INACTIVE	W	23-0
12/23	Giants		INACTIVE	W	28-27
12/30	at Titans	P		W	33-17
2018 T	OTALS	3-0		9-7	

+ - Overtime

	JO	ISH A	NDREWS' 2018 GXG POSTSEASON STATISTICS (COLTS)		
DATE	OPPONENT	P/S		W/L	SCORE
01/05	at Texans		INACTIVE	W	21-7
01/12	at Chiefs		INACTIVE	L	13-31
2018 T	OTALS	0-0		1-1	



- Has tallied 22 total tackles (14 solo), one tackle for loss and one quarterback hit in 14 career games.
- » Opted out of the 2020 season due to COVID-19.
- » Recorded 20 total tackles (13 solo) in 12 games (six starts) for the Detroit Lions in 2019.

COLLEGE

Played four seasons (2014-17) at the University of Georgia in Athens, Ga., after redshirting as a freshman in 2013.

- » Appeared in 48 games (26 starts) and tallied 81 total tackles (30 solo), 3.5 tackles for loss, five passes defensed and one fumble recovery.
- Finished with a career-high 38 total tackles (17 solo) in 15 games (14 starts) as a senior in 2017.

PERSONAL

- Attended Hargrave Military Academy for one year (2012) in Chatham, Va., and participated in the 2012 Under Armour All-American Game
- » Graduated from Thomson (Ga.) High School in 2011.
- » Earned a degree in sociology from Georgia.

TRANSACTIONS

- » Originally signed by the New England Patriots following the 2018 NFL Draft.
- Waived by New England on Sept. 2, 2018.
- » Signed to the Detroit Lions practice squad on Sept. 3, 2018.
- » Signed to the Lions active roster on Dec. 18, 2018.
- » Waived by Detroit on Aug. 31, 2019.
- » Signed to the Lions practice squad on Sept. 1, 2019.
- » Signed to Detroit's active roster on Oct. 13, 2019.
- » Opted out of the 2020 season.
- » Waived by the Lions on June 2, 2021.
- Signed by the Atlanta Falcons on June 17, 2021.

INANSAUTIONS

JOHN ATKINS' NFL REGULAR SEASON DEFENSIVE STATISTICS

TACKLES INTERCEPTIONS FUMBLES ST MISC
TE TEAM GP GS TK S A TFL YDS SK YDS QBH NO YDS LG TD PD FF FR YDS TK S A FF FR S A

							- 17	ACKL	ES			- II	11 FKC	EPI	ION:	>	FU	INIR	LE2			51			IVII:	SC
DATE	TEAM	GP	GS	TK	S	Α	TFL	YDS	SK	YDS	QBH	NO	YDS	LG	TD	PD	FF	FR	YDS	ΤK	S	Α	FF	FR	S	Α
2020	Lions	0	0	0	0	0	0	0	0.0	0.0	0	0	0	0	0	0	0	0	0	0	0	0	0	0	0	0
2019	Lions	12	6	20	13	7	0	0	0.0	0.0	0	0	0	0	0	0	0	0	0	0	0	0	0	0	0	0
2018	Lions	2	0	2	1	1	1	1	0.0	0.0	1	0	0	0	0	0	0	0	0	0	0	0	0	0	0	0
NFL TC	TALS	14	6	22	14	8	1	1	0.0	0.0	1	0	0	0	0	0	0	0	0	0	0	0	0	0	0	0

JOHN ATKINS' SINGLE-GAME HIGHS: DEFENSIVE

Total Tackles 5 vs. Green Bay Packers, Dec 29, 2019

3 at Minnesota Vikings, Dec 08, 2019

2 vs. Tampa Bay Buccaneers, Dec 15, 2019

...4 more at 2.

Tackles For Loss 1 vs. Minnesota Vikings, Dec 23, 2018

JOHN ATKINS' 2020 GXG REGULAR-SEASON STATISTICS (LIONS)

			TACKLES		INTERCEPTIONS	FUMBLES	ST	MISC		
DATE	OPPONENT P/S	TKSA	SK YDS TFL	YDS QBH	NO YDS LG TD PI	FF FR YDS	TK S A FI	FFR SA	W/L	SCORE
09/13	Bears				RESERVE/OPT-OU	Т			L	23-27
09/20	at Packers			1	RESERVE/OPT-OU	Γ			L	21-42
09/27	at Cardinals			1	RESERVE/OPT-OU	Т			W	26-23
10/04	Saints				RESERVE/OPT-OU	Τ			L	29-35
10/18	at Jaguars				RESERVE/OPT-OU	Т			W	34-16
10/25	at Falcons				RESERVE/OPT-OU	Τ			W	23-22
11/01	Colts			1	RESERVE/OPT-OU	Т			L	21-41
11/08	at Vikings				RESERVE/OPT-OU	Т			L	20-34
11/15	Washington			ı	RESERVE/OPT-OU	Τ			W	30-27
11/22	at Panthers				RESERVE/OPT-OU	Г			L	0-20
11/26	Texans			1	RESERVE/OPT-OU	Т			L	25-41
12/06	at Bears				RESERVE/OPT-OU	Γ			W	34-30
12/13	Packers				RESERVE/OPT-OU	Т			L	24-31
12/20	at Titans				RESERVE/OPT-OU	Τ			L	25-46
12/26	Buccaneers				RESERVE/OPT-OU	Т			L	7-47
01/03	Vikings				RESERVE/OPT-OU	Т			L	35-37
2020 T	OTALS	0000	0 00 0	0 0	0 0 0 0		0000	2000	5_11	

	JOH	IN AT	KII	15 ':	20	19 (X	G R	EGU	LAF	1-SI	EΑ	SO	N	S 1	ΑT	15	TIC	S ((LI	01	15)		
					TA	ACKLI	ES			INT	ERCE	PTI	ON:	S	FU	MBL	ES.		ST			MIS	SC.		
																								W/L/	
DATE	OPPONENT	P/S	TK	S A	SK	YDS	TFL	YDS	QBH	NO ,	YDS	LG	TD	PD	FF	FR \	/DS	TK	S A	FF	FR	S	Α	Т	SCORE
09/08	at Cardinals									PRA	CTIC	E SC	QUA	D										T	27-27+
09/15	Chargers									PRA	CTIC	E SC	QUA	D										W	13-10
09/22	at Eagles									PRA	CTIC	E SC	QUA	D										W	27-24
09/29	Chiefs									PRA	CTIC	E SC	QUA	D										L	30-34
10/14	at Packers	Р	1	100	0.0	0.0	0	0	0	0	0	0	0	0	0	0	0	0	0 0	0	0	0	0	L	22-23
10/20	Vikings	P	1	100	0.0	0.0	0	0	0	0	0	0	0	0	0	0	0	0	0 0	0	0	0	0	L	30-42
10/27	Giants	Р	0	0 0 0	0.0	0.0	0	0	0	0	0	0	0	0	0	0	0	0	0 0	0	0	0	0	W	31-26
11/03	at Raiders	P	1	100	0.0	0.0	0	0	0	0	0	0	0	0	0	0	0	0	0 0	0	0	0	0	L	24-31
11/10	at Bears	S	1	100	0.0	0.0	0	0	0	0	0	0	0	0	0	0	0	0	0 0	0	0	0	0	L	13-20
11/17	Cowboys	Р	2	1 1 (0.0	0.0	0	0	0	0	0	0	0	0	0	0	0	0	0 0	0	0	0	0	L	27-35
11/24	at Washington	S	2	1 1 (0.0	0.0	0	0	0	0	0	0	0	0	0	0	0	0	0 0	0	0	0	0	L	16-19
11/28	Bears	S	2	0 2 (0.0	0.0	0	0	0	0	0	0	0	0	0	0	0	0	0 0	0	0	0	0	L	20-24
12/08	at Vikings	S	3	2 1 (0.0	0.0	0	0	0	0	0	0	0	0	0	0	0	0	0 0	0	0	0	0	L	7-20
12/15	Buccaneers	Р	2	2 0 0	0.0	0.0	0	0	0	0	0	0	0	0	0	0	0	0	0 0	0	0	0	0	L	17-38
12/22	at Broncos	S	0	0 0 0	0.0	0.0	0	0	0	0	0	0	0	0	0	0	0	0	0 0	0	0	0	0	L	17-27
12/29	Packers	S	5	3 2 (0.0	0.0	0	0	0	0	0	0	0	0	0	0	0	0	0 0	0	0	0	0	L	20-23
2019 T	OTALS	12-6	20	13 7 (0.0	0.0	0	0	0	0	0	0	0	0	0	0	0	0	0 0	0	0	0	0	3-12-1	

JOHN ATKINS' 2018 GXG REGULAR-SEASON STATISTICS (LIONS) TACKLES INTERCEPTIONS FUMBLES ST MISC DATE OPPONENT P/S TK S A SK YDS TFL YDS QBH NO YDS LG TD PD FF FR YDS TK S A FF FR S A W/L SCORE PRACTICE SQUAD 09/10 Jets 17-48 27-30 09/16 at 49ers PRACTICE SQUAD ı 09/23 Patriots PRACTICE SQUAD W 26-10 09/30 at Cowboys PRACTICE SQUAD 24-26 10/07 Packers PRACTICE SQUAD W 31-23 10/21 at Dolphins PRACTICE SQUAD W 32-21 10/28 Seahawks PRACTICE SQUAD 14-28 L PRACTICE SOUAD 11/04 at Vikings ı 9-24 11/11 at Bears PRACTICE SQUAD L 22-34 11/18 Panthers PRACTICE SQUAD W 20-19 11/22 Bears PRACTICE SQUAD L 16-23 12/02 Rams NOT ON ROSTER 16-30 12/09 at Cardinals PRACTICE SQUAD W 17-3 PRACTICE SQUAD 13-14 12/16 at Bills 12/23 Vikings 2 1 1 0.0 0.0 0 0 0 0 0 0 0 0000000 9-27 1 0 12/30 at Packers Р 0 0 0 0.0 0.0 0 0 0 0 0 0 0000000 W 31-0 0 0 0 0 2018 TOTALS 2 1 1 0.0 0.0 0 0 0 0 0 0 0 0 00000006-10

- Overtime



FORT LAUDERDALE, FLA.

NORTHERN ILLINOIS

His senior year finished third on the team in catches (41) and second in receiving touchdowns (four), both were career bests. Also returned nine kickoffs for 174 yards

CARFER

- Has seen action in 25 career games (three starts) with 24 receptions for 232 vards.
- » Set single-season career highs for receptions (13) and receiving yards (141) in 2020.
- Spent the 2018 season on the Falcons practice squad; promoted to active roster in October of 2019.

COLLEGE

» Played in 47 career games at Northern Illinois University posting 83 catches for 972 yards and six touchdowns.

PERSONAL

- Attended Cardinal Gibbons High School (Ft. Lauderdale, Fla.) where he posted 22 receptions for 326 yards and seven touchdowns his senior year.
- » Was a member of Cardinal Gibbons' track & field team.
- » Son of Anthony and Karen Blake.

(19.3 avg.) his senior year.

» Majored in psychology.

IN THE COMMUNITY

Giving Back

- » Last year, Blake visited the Metro Reentry Facility in Atlanta, spending time with 30 current inmates serving time and also with alumni of the program who have been released from prison and are currently employed.
- » Prior to a Week 7 matchup against the Cardinals in 2019, Blake was one of several Falcons players to visit Luke Air Force Base in Arizona where players participated in military simulations on base and took part in a meet and greet with service members.
- As part of the Falcons Huddle for 100 community initiative in 2019, Blake participated in a teacher appreciation visit at the Barack & Michelle Obama Academy where players went room to room visiting with teachers and students.

TRANSACTIONS

- » Signed by the Atlanta Falcons as a college free agent following the 2018 NFL Draft.
- » Waived by the Falcons on September 1, 2018.
- » Signed to the Falcons practice squad on September 10, 2018. Released on September 25, 2018, later re-signed to the practice squad on December 18, 2018.
- » Signed by the Falcons to reserve/futures contract on December 31, 2018.
- » Promoted to the Falcons active roster on October 23, 2019.

CHRISTIAN BLAKE'S NFL REGULAR SEASON RUSHING/RECEIVING STATISTICS

					RE	CEIVING				R	USHING		
DATE	TEAM	GP	GS	NO.	YDS.	AVG.	LG	TD	NO.	YDS.	AVG.	LG	TD
2020	Falcons	16	1	13	141	10.8	25	0	0	0	0.0	0	0
2019	Falcons	9	3	11	91	8.3	13	0	0	0	0.0	0	0
2018	Falcons	0	0	0	0	0.0	0	0	0	0	0.0	0	0
NFL TO	DTALS	25	4	24	232	9.7	25	0	0	0	0.0	0	0

CHRISTIAN BLAKE'S SINGLE-GAME HIGHS: RECEIVING

Receptions 6 vs. New Orleans Saints, Nov 28, 2019 3 vs. Denver Broncos, Nov 08, 2020

3 at Green Bay Packers, Oct 05, 2020

Receiving Yards 57 vs. New Orleans Saints, Nov 28, 2019 47 at Green Bay Packers, Oct 05, 2020 31 vs. Denver Broncos. Nov 08, 2020

Longest Receptions 25 at New Orleans Saints, Nov 22, 2020 21 vs. Denver Broncos, Nov 08, 2020 21 at Green Bay Packers, Oct 05, 2020

All-Purpose Yards

Receiving Average

57 vs. New Orleans Saints, Nov 28, 2019 47 at Green Bay Packers, Oct 05, 2020 31 vs. Denver Broncos, Nov 08, 2020

Special Teams Tackles 1 at Tampa Bay Buccaneers, Jan 03, 2021 1 vs. Carolina Panthers, Oct 11, 2020

...2 more at 1.

15.7 at Green Bay Packers, Oct 05, 2020 10.3 vs. Denver Broncos, Nov 08, 2020 9.5 vs. New Orleans Saints, Nov 28, 2019

CHRISTIAN BLAKE'S 2020 GXG REGULAR-SEASON STATISTICS (FALCONS)

				REC	EIVING				RUS	HING			
DATE	OPPONENT	P/S	NO.	YDS.	AVG.	LG	TD	NO.	YDS.	AVG.	LG	TD W/L	SCORE
09/13	Seahawks	Р	0	0	0.0	0	0	0	0	0.0	0	0 L	25-38
09/20	at Cowboys	Р	0	0	0.0	0	0	0	0	0.0	0	0 L	39-40
09/27	Bears	S	0	0	0.0	0	0	0	0	0.0	0	0 L	26-30
10/05	at Packers	Р	3	47	15.7	21	0	0	0	0.0	0	0 L	16-30
10/11	Panthers	Р	0	0	0.0	0	0	0	0	0.0	0	0 L	16-23
10/18	at Vikings	Р	1	5	5.0	5	0	0	0	0.0	0	0 W	40-23
10/25	Lions	Р	0	0	0.0	0	0	0	0	0.0	0	0 L	22-23
10/29	at Panthers	P	2	14	7.0	7	0	0	0	0.0	0	0 W	25-17
11/08	Broncos	Р	3	31	10.3	21	0	0	0	0.0	0	0 W	34-27
11/22	at Saints	Р	2	28	14.0	25	0	0	0	0.0	0	0 L	9-24
11/29	Raiders	Р	1	17	17.0	17	0	0	0	0.0	0	0 W	43-6
12/06	Saints	Р	0	0	0.0	0	0	0	0	0.0	0	0 L	16-21
12/13	at Chargers	Р	0	0	0.0	0	0	0	0	0.0	0	0 L	17-20
12/20	Buccaneers	Р	1	-1	-1.0	-1	0	0	0	0.0	0	0 L	27-31
12/27	at Chiefs	Р	0	0	0.0	0	0	0	0	0.0	0	0 L	14-17
01/03	at Buccaneers	Р	0	0	0.0	0	0	0	0	0.0	0	0 L	27-44
2020 T	OTALS	16-1	13	141	10.8	25	0	0	0	0.0	0	0 4-12	

CHRISTIAN BLAKE'S 2019 GXG REGULAR-SEASON STATISTICS (FALCONS)

				RECI	EIVING				RUS	HING				
DATE	OPPONENT	P/S	NO.	YDS.	AVG.	LG	TD	NO.	YDS.	AVG.	LG	TD	W/L	SCORE
09/08	at Vikings					PR/	ACTICE	SQUAD					L	12-28
09/15	Eagles					PR/	ACTICE	SQUAD					W	24-20
09/22	at Colts					PR/	ACTICE	SQUAD					L	24-27
09/29	Titans					PR/	ACTICE	SQUAD					L	10-24
10/06	at Texans					PR/	ACTICE	SQUAD					L	32-53
10/13	at Cardinals					PR/	ACTICE	SQUAD					L	33-34
10/20	Rams					PR/	ACTICE	SQUAD					L	10-37
10/27	Seahawks	Р	0	0	0.0	0	0	0	0	0.0	0	0	L	20-27
11/10	at Saints	Р	2	15	7.5	11	0	0	0	0.0	0	0	W	26-9
11/17	at Panthers	P	1	3	3.0	3	0	0	0	0.0	0	0	W	29-3
11/24	Buccaneers	Р	2	16	8.0	9	0	0	0	0.0	0	0	L	22-35
11/28	Saints	S	6	57	9.5	13	0	0	0	0.0	0	0	L	18-26
12/08	Panthers	Р	0	0	0.0	0	0	0	0	0.0	0	0	W	40-20
12/15	at 49ers	S	0	0	0.0	0	0	0	0	0.0	0	0	W	29-22
12/22	Jaguars	Р	0	0	0.0	0	0	0	0	0.0	0	0	W	24-12
12/29	at Buccaneers	S	0	0	0.0	0	0	0	0	0.0	0	0	W	28-22+
2019 T	OTALS	9-3	11	91	8.3	13	0	0	0	0.0	0	0	7-9	

+ - Overtime

CHRISTIAN BLAKE'S 2018 GXG REGULAR-SEASON STATISTICS (FALCONS)

'			LAIL U		UAU II			17,000	T CHA		יהייטיי		رن	
				REC	EIVING				RU.	SHING				
DATE	OPPONENT	P/S	NO.	YDS.	AVG.	LG	TD	NO.	YDS.	AVG.	LG	TD	W/L	SCORE
09/16	Panthers					PR.A	ACTICE	SQUAD					W	31-24
09/23	Saints					PR.A	ACTICE	SQUAD					L	37-43+
12/23	at Panthers					PR.A	ACTICE	SQUAD					W	24-10
12/30	at Buccaneers					PR <i>A</i>	ACTICE	SQUAD					W	34-32
2018 T	DTALS	0-0	0	0	0.0	0	0	0	0	0.0	0	0	3-1	

+ - Overtime



JONATHAN BULLARD

Defensive Lineman

BIRTHDATE 10/22/93 HEIGHT **6'3"**

WEIGHT 296 LBS NFL EXP.
5 YRS

ACQUIRED FA '21

HOMETOWN

SHELBY, N.C.

FLORIDA

CAREER

- » Recorded 3.5 career sacks, 95 tackles, 13 tackles for loss and one forced fumble in 61 career games.
- » Appeared in 46 games over three seasons with Chicago, starting five.
- » Spent 2019 season with the Arizona Cardinals, starting six of nine games played.
- Was picked off of Cardinals' practice squad in 2020 by the Seahawks where he played six games, totaling eight tackles and two QB hits.

COLLEGE

- Started 36 of 50 career games at Florida, posting 178 tackles, 12 sacks, 33.5 tackles for loss and five passes defensed.
- » Earned All-America and all-SEC honors following his

- senior season in 2015 as his 17.5 tackles for loss that year were the most by a Gator since Alex Brown notched 18 in
- Also named a semifinalist for the Chuck Bednarik Award as the nation's top defensive player following his senior season.
- y Voted a captain by his teammates for the 2015 season and started all 14 games. Totaled 66 tackles and tied for the team lead with 6.5 sacks, adding two passes defensed.

PERSONAL

- Attended Crest (Shelby, N.C.) High School where he was rated the No. 6 overall prospect in the country by Rivals.com and the No. 2 prospect in the state of North Carolina.
- » Recorded 82 tackles and 16 sacks during his senior season as he helped lead Crest to a 12-4 record and finish as the NCHSAA Class 3AA runner-up.

TRANSACTIONS

- » Selected by Chicago (3rd, 72nd overall) in 2016 Draft
- » Released by Chicago on Aug. 31, 2019
- » Claimed off waivers by Arizona on Sept. 1, 2019
- » Released by Arizona on Sept. 5, 2020
- » Signed to Arizona's PS on Sept. 6, 2020
- » Signed to Seattle's active roster on Oct. 7, 2020

REGULAR SEASON COMPARISON: DEFENSIVE - TENNESSEE TITANS MISC TACKLES OPP TOT SOLO **ASST** SACK INT TEI PD QBH TD FR W/L GP/GS 11/27/16 CHI vs. TEN 0 0.0 0.0 0 n n n

	JON	ATHAN	BULI	LA	RD'	'S	NF	L RE	GU	LAR	I SE	ASI	ו אנו	JEF	EN	SI	VE	51	AT	51	Ш	:5				
							TA	ACKLE	S			IN	ITERC	EPT	ONS	5	FU	MBI	LES			ST			MIS	SC
DATE	TEAM	GP	GS	ΤK	S	Α	TFL	YDS	SK	YDS	QBH	NO	YDS	LG	TD	PD	FF	FR	YDS	ΤK	S	Α	FF	FR	S	Α
2020	Seahawks	6	0	8	2	6	0	0	0.0	0.0	2	0	0	0	0	0	0	0	0	0	0	0	0	0	0	0
							V	Vent f	rom	Arizor	na to S	eattl	e.													
2020	Cardinals	0	0	0	0	0	0	0	0.0	0.0	0	0	0	0	0	0	0	0	0	0	0	0	0	0	0	0
2020	TOTAL	6	0	8	2	6	0	0	0.0	0.0	2	0	0	0	0	0	0	0	0	0	0	0	0	0	0	0
2019	Cardinals	9	6	25	16	9	4	9	1.5	10.0	7	0	0	0	0	0	0	0	0	0	0	0	0	0	0	0
2018	Bears	16	1	18	13	5	3	15	0.0	0.0	1	0	0	0	0	2	0	0	0	0	0	0	0	0	0	0
2017	Bears	16	3	26	18	8	2	6	1.0	4.0	2	0	0	0	0	2	1	0	0	0	0	0	0	0	0	0
2016	Bears	14	1	18	15	3	4	12	1.0	3.0	2	0	0	0	0	0	0	0	0	0	0	0	0	0	0	0
NFL TO	TALS	61	11	95	64	31	13	42	3.5	17.0	14	0	0	0	0	4	1	0	0	0	0	0	0	0	0	0

JONATHAN BULLARD'S NFL POSTSEASON DEFENSIVE STATISTICS

																								_		
							Т	ACKL	.ES			IN.	ITERC	EPT	ION:	5	FL	JMB	LES			ST			M	SC
DATE	TEAM	GP	GS	TK	S	Α	TFL	YDS	SK	YDS	QBH	NO	YDS	LG	TD	PD	FF	FR	YDS	ΤK	S	Α	FF	FR	S	Α
2018	Bears	1	0	0	0	0	0	0	0.0	0.0	0	0	0	0	0	0	0	0	0	0	0	0	0	0	0	0
NFL TO	OTALS	1	0	0	0	0	0	0	0.0	0.0	0	0	0	0	0	0	0	0	0	0	0	0	0	0	0	0

JONATHAN BULLARD'S SINGLE-GAME HIGHS: DEFENSIVE

Total Tackles 8 at Cincinnati Bengals, Oct 06, 2019

5 vs. New York Jets, Dec 13, 2020 4 at Minnesota Vikings, Dec 31, 2017

...1 more at 4.

Sacks 1.0 vs. Seattle Seahawks, Sep 29, 2019

1.0 at Philadelphia Eagles, Nov 26, 2017

...1 more at 1.0.

Passes Defensed 1 vs. Minnesota Vikings, Nov 18, 2018

1 vs. Detroit Lions, Nov 11, 2018

...2 more at 1.

Forced Fumbles 1 at New Orleans Saints, Oct 29, 2017
Tackles For Loss 2 at Indianapolis Colts, Oct 09, 2016
1 at Tampa Bay Buccaneers, Nov 10, 2019
1 vs. San Francisco 49ers, Oct 31, 2019

...9 more at 1.

JONATHAN BULLARD'S 2020 GXG REGULAR-SEASON STATISTICS (CARDINALS/SEAHAWKS)

														•										
				T	ACKL	ES			INT	ERCE	PTI	SNO	5	FU	MBLE	ES		ST			MIS	C		
DATE	OPPONENT	P/S	TK S	A SK	YDS	TFL \	/DS Q	ВН	NO Y	/DS	LG	TD	PD	FF	FR Y	DS	ΤK	S A	FF	FR	S	Α	W/L	SCORE
09/13	at 49ers								PRAC	TIC	SQ	UAI)										W	24-20
09/20	Washington								PRAC	TIC	SQ	UAI)										W	30-15
09/27	Lions								PRAC	TIC	SQ	UAI)										L	23-26
10/04	at Panthers								PRAC	TIC	SQ	UAI)										L	21-31
							We	nt fr	om Ca	ardin	als	o S	eah	awk	S.									
10/11	Vikings								PRAC														W	27-26
							We	nt fr	om S e					lina	ls.									
10/19	at Cowboys								NOT														W	38-10
									om Ca	ardin														
10/25	at Cardinals	Р	1 1	0.0	0.0	0	0	0	0	0	0	0	0	0	0	0	0	0 0	0	0	0	0	L	34-37+
11/01	49ers	Р	1 1	0.0	0.0	0	0	1	0	0	0	0	0	0	0	0	0	0 0	0	0	0	0	W	37-27
11/08	at Bills	Р	0 0	0.0	0.0	0	0	0	0	0	0	0	0	0	0	0	0	0 0	0	0	0	0	L	34-44
11/15	at Rams	Р	0 0	0.0	0.0	0	0	0	0	0	0	0	0	0	0	0	0	0 0	0	0	0	0	L	16-23
11/19	Cardinals								ON IN	VAC	TIVE	LIS	Т										W	28-21
11/30	at Eagles								ON IN	VAC.	TIVE	LIS	Т										W	23-17
12/06	Giants								ON IN	VAC.	TIVE	LIS	Т										L	12-17
12/13	Jets	Р	5 0	5 0.0	0.0	0	0	0	0	0	0	0	0	0	0	0	0	0 0	0	0	0	0	W	40-3
12/20	at Washington								ON IN	VAC.	TIVE	LIS	Т										W	20-15
12/27	Rams								ON IN	VAC.	TIVE	LIS	Т										W	20-9
01/03	at 49ers								ON IN	NAC	TIVE	LIS	Т										W	26-23
2020 T	OTALS	5-0	7 2	5 0.0	0.0	0	0	1	0	0	0	0	0	0	0	0	0	0 0	0	0	0	0	11-6	

⁻ Overtime

JONATHAN BULLARD'S 2019 GXG REGULAR-SEASON STATISTICS (CARDINALS)

					T.	ACKL	ES			INT	ERCI	PTI	ON:	S	FU	MBL	.ES		ST	-		MIS	C		
DATE	OPPONENT	D/C	TK	·	۸ ۲۷	VDC	TEI	YDS (\DLI	NO	VDC		TD	DП	EE	ED V	/D¢	Tν	c v	EE	ED	S	А	W/L/	SCORE
		P/S P							_			0			_								4		
09/08		Р	U	U	0.0	0.0	0	0	0	0	0	•	0	0	0		0	U	0 0	0	0	0	0	T	27-27+
09/15	at Ravens							[LE	GAC	Y] IN	JURE	D/L	טוט	NO	I PI	AY.								L	17-23
09/22	Panthers							[LE	GAC	Y] IN	JURE	D/E	DIC	NO.	T Pl	AY.								L	20-38
09/29	Seahawks	S	3	2	1 1.0	5.0	1	5	1	0	0	0	0	0	0	0	0	0	0 0	0	0	0	0	L	10-27
10/06	at Bengals	S	8	6	2 0.0	0.0	1	1	0	0	0	0	0	0	0	0	0	0	0 0	0	0	0	0	W	26-23
10/13	Falcons	P	2	1	1 0.0	0.0	0	0	2	0	0	0	0	0	0	0	0	0	0 0	0	0	0	0	W	34-33
10/20	at Giants	S	3	1	2 0.0	0.0	0	0	1	0	0	0	0	0	0	0	0	0	0 0	0	0	0	0	W	27-21
10/27	at Saints	S	3	2	1 0.0	0.0	0	0	1	0	0	0	0	0	0	0	0	0	0 0	0	0	0	0	L	9-31
10/31	49ers	S	3	2	1 0.0	0.0	1	2	0	0	0	0	0	0	0	0	0	0	0 0	0	0	0	0	L	25-28
11/10	at Buccaneers	S	2	2	0.0	0.0	1	1	1	0	0	0	0	0	0	0	0	0	0 0	0	0	0	0	L	27-30
11/17	at 49ers							[LE	GAC	Y] IN	JURE	D/E	DID	NO.	T Pl	ΑY								L	26-36
12/01	Rams	Р	1	0	1 0.5	5.0	0	0	1	0	0	0	0	0	0	0	0	0	0 0	0	0	0	0	L	7-34
12/08	Steelers									INJU	JRED	RES	ERV	Έ										L	17-23
12/15	Browns									INJU	JRED	RES	ERV	Έ										W	38-24
12/22	at Seahawks									INJU	JRED	RES	ERν	Έ										W	27-13
12/29	at Rams									INJU	JRED	RES	ERV	Έ										L	24-31
2019 T	OTALS	9-6	25	16	9 1.5	10.0	4	9	7	0	0	0	0	0	0	0	0	0	0 0	0	0	0	0	5-10-1	

+ - Overtime

JONATHAN BULLARD'S 2018 GXG REGULAR-SEASON STATISTICS (BEARS)

				Т	ACKL	ES			INT	ERCI	PTI	ON:	5	FU	MBI	_ES		ST			MIS	SC.		
DATE	OPPONENT	P/S	TK	S A SK	YDS	TFL	YDS (QBH	NO .	YDS	LG	TD	PD	FF	FR '	YDS	TK S	Α	FF	FR	S	Α	W/L	SCORE
09/09	at Packers	Р	1	1 0 0.0	0.0	0	0	0	0	0	0	0	0	0	0	0	0 0	0	0	0	0	0	L	23-24
09/17	Seahawks	S	2	2 0 0.0	0.0	1	1	0	0	0	0	0	0	0	0	0	0 0	0	0	0	0	0	W	24-17
09/23	at Cardinals	Р	1	0 1 0.0	0.0	0	0	0	0	0	0	0	0	0	0	0	0 0	0	0	0	0	0	W	16-14
09/30	Buccaneers	P	3	3 0 0.0	0.0	1	2	0	0	0	0	0	0	0	0	0	0 0	0	0	0	0	0	W	48-10
10/14	at Dolphins	Р	2	1 1 0.0	0.0	0	0	0	0	0	0	0	0	0	0	0	0 0	0	0	0	0	0	L	28-31+
10/21	Patriots	Р	0	0 0 0.0	0.0	0	0	0	0	0	0	0	0	0	0	0	0 0	0	0	0	0	0	L	31-38
10/28	Jets	Р	1	1 0 0.0	0.0	0	0	0	0	0	0	0	0	0	0	0	0 0	0	0	0	0	0	W	24-10
11/04	at Bills	Р	2	2 0 0.0	0.0	0	0	0	0	0	0	0	0	0	0	0	0 0	0	0	0	0	0	W	41-9
11/11	Lions	Р	1	1 0 0.0	0.0	1	12	0	0	0	0	0	1	0	0	0	0 0	0	0	0	0	0	W	34-22
11/18	Vikings	P	0	0 0 0.0	0.0	0	0	0	0	0	0	0	1	0	0	0	0 0	0	0	0	0	0	W	25-20
11/22	at Lions	Р	1	0 1 0.0	0.0	0	0	0	0	0	0	0	0	0	0	0	0 0	0	0	0	0	0	W	23-16
12/02	at Giants	P	2	0 2 0.0	0.0	0	0	0	0	0	0	0	0	0	0	0	0 0	0	0	0	0	0	L	27-30+
12/09	Rams	Р	0	0 0 0.0	0.0	0	0	0	0	0	0	0	0	0	0	0	0 0	0	0	0	0	0	W	15-6
12/16	Packers	Р	0	0 0 0.0	0.0	0	0	1	0	0	0	0	0	0	0	0	0 0	0	0	0	0	0	W	24-17
12/23	at 49ers	Р	2	2 0 0.0	0.0	0	0	0	0	0	0	0	0	0	0	0	0 0	0	0	0	0	0	W	14-9
12/30	at Vikings	Р	0	0 0 0.0	0.0	0	0	0	0	0	0	0	0	0	0	0	0 0	0	0	0	0	0	W	24-10
2018 T	OTALS	16-1	18	13 5 0.0	0.0	3	15	1	0	0	0	0	2	0	0	0	0 0	0	0	0	0	0	12-4	

^{+ -} Overtime

JONATHAN BULLARD'S 2018 GXG POSTSEASON STATISTICS (BEARS)

																					•			•	
					Т	ACKI	_ES			IN	TERC	EPT	ION	IS	FU	МВ	LES		S7	Г		MIS	SC		
DATE	OPPONENT	P/S	TK	S A	SK	YDS	TFL	YDS	QBH	NO	YDS	LG	TD	PD	FF	FR	YDS	ΤK	S A	FF	FR	S	Α	W/L	SCORE
01/06	Eagles	Р	0	0 0	0.0	0.0	0	0	0	0	0	0	0	0	0	0	0	0	0 0	0	0	0	0	L	15-16
2018 T	OTALS	1-0	0	0 0	0.0	0.0	0	0	0	0	0	0	0	0	0	0	Ω	0	0.0	0	0	0	n	0-1	



- Has appeared in 23 career games (two starts) and has tallied 39 total tackles (17 solo), 1.5 sacks, three tackles for loss, two passes defensed and one fumble recovery.
- Finished with a career-high 28 total tackles (14 solo), 1.0 sack, three tackles for loss and one fumble recovery in 13 games (two starts) in 2020.
- » Appeared in 10 games with 10 tackles (three solo), two quarterback hits, two passes defensed and 0.5 sacks as a rookie in 2019.

COLLEGE

Named the Mountain East Defensive Player of the Year in 2018 after posting 67 tackles, 16.5 for loss, three sacks, and two forced fumbles.

- During his junior campaign, became a first-team all-league pick with 23 tackles for loss (6.5 sacks and 73 total stops).
- Earned second-team All-Mountain East honors as a sophomore (41 tackles, 4 tackles for loss, and 2.5 sacks).

PERSONAL

- » Attended Barberton High School in Akron, Ohio.
- Started off playing wide receiver but was turned into a quarterback and defensive back.
- » Received second-team All-District honors as a defensive back during his senior year.

IN THE COMMUNITY

Giving Back

- » In 2019, Cominsky painted and helped with landscaping at a Habitat for Humanity Build on the Westside alongside members of the Atlanta Police Department.
- » He served dinner to pediatric cancer patients and their families at the Ronald McDonald House in Atlanta.
- » During Halloween, Cominsky dressed up in a Halloween costume and surprised patients with room-to-room visits at Children's Healthcare of Atlanta - Egleston.
- » Following an OTA practice in 2019, Cominsky and a group of teammates joined members of a local organization, Forever Family, for lunch and had discussions regarding upbringing, perseverance and other social justice issues.
- » Cominsky also participated in a community event at the Boys & Girls Club of Gainesville, where Falcons players teamed up with kids to compete in a dodgeball tournament.

TRANSACTIONS

» Selected by the Atlanta Falcons in the fourth round (135th overall) of the 2019 NFL Draft.

REG	ULAR SE	ASON	COMPA	\RISON	1: DEFE	NSIVE	- TE	NNES	SEE '	TITAN	S		
			TACKLES								I	MISC	
DATE OPP	W/L GP/GS	TOT	SOLO	ASST	SACK	YDS.	INT	TFL	PD	QBH	TD	FF	FR
9/29/19 ATL vs. TEN	L P	3	0	3	0.0	0.0	0	0	0	1	0	0	0
TOTALS	0/1 1/0	3	0	3	0.0	0.0	0	0	0	1	0	0	0

JOHN COMINSKY'S NFL REGULAR SEASON DEFENSIVE STATISTICS

							TA	ACKLE	S			- IN	NTERC	EPT	ION:	5	FU	MB	LES			ST			MI:	SC
DATE	TEAM	GP	GS	ΤK	S	Α	TFL	YDS	SK	YDS	QBH	NO	YDS	LG	TD	PD	FF	FR	YDS	ΤK	S	Α	FF	FR	S	Α
2020	Falcons	13	2	28	14	14	3	4	1.0	4.0	3	0	0	0	0	0	0	1	0	0	0	0	0	0	0	0
2019	Falcons	10	0	11	3	8	0	0	0.5	1.0	2	0	0	0	0	2	0	0	0	0	0	0	0	0	0	0
NFL TC	TALS	23	2	39	17	22	3	4	1.5	5.0	5	0	0	0	0	2	0	1	0	0	0	0	0	0	0	0

JOHN COMINSKY'S SINGLE-GAME HIGHS: DEFENSIVE

Total Tackles 5 at Los Angeles Chargers, Dec 13, 2020

4 vs. Denver Broncos, Nov 08, 2020 4 at Tampa Bay Buccaneers, Dec 29, 2019

Sacks 1.0 vs. Las Vegas Raiders, Nov 29, 2020 0.5 vs. Jacksonville Jaguars, Dec 22, 2019

Passes Defensed 1 at Tampa Bay Buccaneers, Dec 29, 2019 1 vs. Los Angeles Rams, Oct 20, 2019

13-2 28 14 14 1.0 4.0

Fumble Recoveries 1 at Dallas Cowboys, Sep 20, 2020
Tackles For Loss 1 vs. Las Vegas Raiders, Nov 29, 20

1 vs. Las Vegas Raiders, Nov 29, 2020 1 vs. Carolina Panthers, Oct 11, 2020

0 00000004-12

...1 more at 1.

	JOHN	COMIN	SK	Y'	S 20	20	GX	G R	EGL	ILA	R-S	EA	\51	DN	S	TAT	IIS	TICS	(F	A	LC	0 N	IS)	
					T/	ACKLE	S			INT	ERC	PTI	ON:	S	FU	MBLE	S	ST	•		MIS	SC		
DATE	OPPONENT	P/S	ΤK	S	A SK	YDS	TFL	YDS	QBH	NO	YDS	LG	TD	PD	FF	FR YI	os	TK S A	FF	FR	S	Α	W/L	SCORE
09/13	Seahawks	S	2	2	0.0	0.0	0	0	0	0	0	0	0	0	0	0	0	0 0 0	0	0	0	0	L	25-38
09/20	at Cowboys	S	3	1	2 0.0	0.0	0	0	0	0	0	0	0	0	0	1	0	0 0 0	0	0	0	0	L	39-40
09/27	Bears	Р	2	1	1 0.0	0.0	0	0	1	0	0	0	0	0	0	0	0	0 0 0	0	0	0	0	L	26-30
10/05	at Packers	Р	1	1	0.0	0.0	1	0	0	0	0	0	0	0	0	0	0	0 0 0	0	0	0	0	L	16-30
10/11	Panthers	Р	1	1	0.0	0.0	1	0	0	0	0	0	0	0	0	0	0	0 0 0	0	0	0	0	L	16-23
10/18	at Vikings								F	RESEF	RVE/	COV	/ID-	19									W	40-23
10/25	Lions								F	RESEF	RVE/	COV	/ID-	19									L	22-23
10/29	at Panthers									DIE	ON C	T PL	ΑY										W	25-17
11/08	Broncos	Р	4	2	2 0.0	0.0	0	0	0	0	0	0	0	0	0	0	0	0 0 0	0	0	0	0	W	34-27
11/22	at Saints	Р	1	0	1 0.0	0.0	0	0	0	0	0	0	0	0	0	0	0	0 0 0	0	0	0	0	L	9-24
11/29	Raiders	Р	2	2	0 1.0	4.0	1	4	1	0	0	0	0	0	0	0	0	0 0 0	0	0	0	0	W	43-6
12/06	Saints	Р	3	1	2 0.0	0.0	0	0	0	0	0	0	0	0	0	0	0	0 0 0	0	0	0	0	L	16-21
12/13	at Chargers	Р	5	1	4 0.0	0.0	0	0	0	0	0	0	0	0	0	0	0	0 0 0	0	0	0	0	L	17-20
12/20	Buccaneers	Р	2	1	1 0.0	0.0	0	0	0	0	0	0	0	0	0	0	0	0 0 0	0	0	0	0	L	27-31
12/27	at Chiefs	Р	2	1	1 0.0	0.0	0	0	1	0	0	0	0	0	0	0	0	0 0 0	0	0	0	0	L	14-17
01/03	at Buccaneers	s P	0	0	0.0	0.0	0	0	0	0	0	0	0	0	0	0	0	0 0 0	0	0	0	0	L	27-44

0 0 0 0 0 1

JOHN COMINSKY'S 2019 GXG REGULAR-SEASON STATISTICS (FALCONS) TACKLES INTERCEPTIONS FUMBLES DATE OPPONENT TK S A SK YDS TFL YDS QBH NO YDS LG TD PD FF FR YDS TK S A FF FR S A W/L SCORE 09/08 at Vikings 0000000 Ω 0 Ω 0 Ω Ω 00000 12-28 09/15 Eagles Р 00000 1 1 0 0 0 0 0 Ω 0 Ω 0 0 0 Ω 0 Ω Ω Ω Ω W 24-20 0 0 0 1 1 0 0.0 0.0 Λ Λ Λ 0 Λ Λ 0 Λ 0000000 L 24-27 09/22 at Colts 09/29 Titans Р 3 0 3 0.0 0.0 0 0 Λ 0 0 0 0 00000 Ω 10-24 10/06 at Texans Р 0.0 0.0 0.0 0 0 0 0 0 0 0 0 0 0 0 0000000 32-53 10/13 at Cardinals Р 0.0 0.0 0.0 0 Ω 0 0 0 Ω 0000 0 Ω 33-34 10/20 Rams 1 0 1 0.0 0.0 0 0 0 0 1 0 0 0 000000 10-37 Ω 0 Ω 10/27 Seahawks 0 0 0 0.0 0.0 0 0 0 0 0 0 0 000000 20-27 0 0 0 0 ı 11/10 at Saints INACTIVE W 26-9 INACTIVE 29-3 11/17 at Panthers W 11/24 INACTIVE 22-35 Buccaneers ı 11/28 Saints INACTIVE L 18-26 12/08 Panthers **INACTIVE** W 40-20 12/15 at 49ers INACTIVE W 29-22 1 0 1 0.5 1.0 0 0 0000000 W 24-12 12/22 Jaguars 0 1 0 0 0 0 0 0 0000000 28-22+ 12/29 at Buccaneers 4 1 3 0.0 0.0 0 0 0 0 0 0 0 1 0 0 0 W 2019 TOTALS 10-0 11 3 8 0.5 1.0 2 0 0 0 0 2 0 0 0 00000007-9

+ - Overtime

2020 TOTALS



HOMETOWN

BALTIMORE, MD.

honors in each of his final three seasons.

PENNSYLVANIA

Finished his collegiate career with 160 tackles, 26.5

interception, one touchdown and one safety.

tackles for loss, 11 sacks, four pass breakups, four forced fumbles, two fumble recoveries, one blocked kick, one

» Led the Quakers to three Ivy League titles in 2009-10 and

CAREER

- Has appeared in 66 career games (18 starts) and has recorded 98 total tackles (63 solo), 7.0 sacks, four passes defensed, two forced fumbles and 17 special teams tackles over six seasons with the Patriots, Jets and Lions
- » Notched 10 total tackles (five solo) in six games (four starts) with the Patriots in 2020.
- Finished with a career-high 35 total tackles (22 solo), 1.5 sacks, two passes defensed, one forced fumble and five special teams tackles with the Jets in 2019.
- Appeared in all 16 games with 10 starts with the Jets in 2018, tallying 34 total tackles (23 solo), a career-high 5.0 sacks and two passes defensed.
- » Made his NFL debut with the Detroit Lions in 2015 appearing in all 16 games and recording eight total tackles (six solo), 0.5 sack and six special teams tackles.

PERSONAL

2012.

- » Son of Angela Hilton-Copeland and Jerry Copeland.
- Grandfather Roy Hilton played 11 seasons in the NFL as a defensive end with the Baltimore Colts (1965-73), New York Giants (1974) and Atlanta Falcons (1975).
- Graduated from the Unviersity of Pennsylvania's Wharton School of Business in 2013.
- Returned to his alma mater in the 2019 offseason to teach a seminar course he created called "Life 101."
- Interned at Investment Bank UBS during summer breaks in college.

COLLEGE

Played four seasons (2009-12) at the University of Pennsylvania where he earned first-team all-lvy League

TRANSACTIONS

- » Originally signed by the Baltimore Ravens as a rookie free agent following the 2013 NFL Draft.
- Released by Baltimore on Aug. 30, 2013.
- Signed to the Ravens practice squad on Sept. 2, 2013.
- Released by Baltimore on Sept. 25, 2013.
- Signed to the Tennessee Titans practice squad on Oct. 8, 2013.
- Released by the Titans on Nov. 5, 2013.
- Signed to the Titans practice squad on Nov. 12, 2013.
- Released by Tennessee on Aug. 30, 2014.
- Signed to the Titans practice squad on Sept. 1, 2014.
- Released by the Titans on Sept. 16, 2014.
- Signed by the Detroit Lions on April 7, 2015.
- Signed by the New York Jets on March 20, 2018.
- Re-signed by the Jets on March, 25, 2019.
- Signed by the New England Patriots on March 25, 2020.
- Signed by the Atlanta Falcons on March 19, 2021.

REC	JULA	R SEA	SON (COMPA	RISON	: DEFE	NSIVE	- TE	NNES	SEE '	TITAN	S		
			T	ACKLES								ı	MISC	
DATE OPP	W/L	GP/GS	TOT	SOLO	ASST	SACK	YDS.	INT	TFL	PD	QBH	TD	FF	FR
9/18/16 DET vs. TEN	L	Р	2	2	0	0.0	0.0	0	0	0	0	0	0	0
12/2/18 NYJ @ TEN	L	P	2	0	2	0.0	0.0	0	0	0	0	0	0	0
TOTALS	0/2	2/0	4	2	2	0.0	0.0	0	0	0	0	0	0	0

	BR	ANDON (COPE	LA	ND	' S	NF	L RE	GL	ILAF	SE	AS	DN I	DEI	FEN	ISI	VE	S	TAT	151	ric	:5				
							TA	ACKLE	S			IN	ITERC	EPT	ION:	S	FU	MB	LES			ST			MI:	SC
DATE	TEAM	GP	GS	TK	S	Α	TFL	YDS	SK	YDS	QBH	NO	YDS	LG	TD	PD	FF	FR	YDS	ΤK	S	Α	FF	FR	S	Α
2020	Patriots	6	4	10	5	5	1	1	0.0	0.0	0	0	0	0	0	0	0	0	0	2	1	1	0	0	0	0
2019	Jets	12	3	35	22	13	5	13	1.5	8.5	3	0	0	0	0	2	0	0	0	7	5	2	1	0	0	0
2018	Jets	16	10	34	23	11	8	53	5.0	39.0	14	0	0	0	0	2	0	0	0	1	1	0	0	0	0	0
2017	Lions	0	0	0	0	0	0	0	0.0	0.0	0	0	0	0	0	0	0	0	0	0	0	0	0	0	0	0
2016	Lions	16	1	11	7	4	0	0	0.0	0.0	0	0	0	0	0	0	1	0	0	5	4	1	0	0	0	0
2015	Lions	16	0	8	6	2	0	0	0.5	0.0	1	0	0	0	0	0	0	0	0	6	5	1	0	0	0	0
2014	Titans	0	0	0	0	0	0	0	0.0	0.0	0	0	0	0	0	0	0	0	0	0	0	0	0	0	0	0
2013	Titans	0	0	0	0	0	0	0	0.0	0.0	0	0	0	0	0	0	0	0	0	0	0	0	0	0	0	0
							Wer	nt fron	n Bal	timor	to Te	nnes	see.													
2013	Ravens	0	0	0	0	0	0	0	0.0	0.0	0	0	0	0	0	0	0	0	0	0	0	0	0	0	0	0
2013	TOTAL	0	0	0	0	0	0	0	0.0	0.0	0	0	0	0	0	0	0	0	0	0	0	0	0	0	0	0
NFL TO	TALS	66	18	98	63	35	14	67	7.0	47.5	18	0	0	0	0	4	1	0	0	21	16	5	1	0	0	0

	BRANDOI	N COI	PEL	LA	NΩ)'S	NFI	. Pi	OST	SEA	sol	N DE	FE	NS	IVI	5	ΤA	TIS	TIC	:5					
						T	ACKL	ES			IN	ITERC	EPT	IONS	5	FU	JМВ	LES			ST			MIS	C
DATE TEAM	GP	GS	ΤK	S	Α -	TFL	YDS	SK	YDS	QBH	NO	YDS	LG	TD	PD	FF	FR	YDS	ΤK	S	Α	FF	FR	S	Α
2016 Lions	1	0	0	0	0	0	0	0.0	0.0	0	0	0	0	0	0	0	0	0	0	0	0	0	0	0	0
NFL TOTALS	1	0	0	0	0	o	0	0.0	0.0	0	0	0	0	0	0	0	o	0	0	o	0	0	0	0	0

BRANDON COPELAND'S SINGLE-GAME HIGHS: DEFENSIVE

Total Tackles Sacks	8 at Miami Dolphins, Nov 03, 2019 7 vs. New York Giants, Nov 10, 2019 6 vs. New England Patriots, Oct 21, 2019 1.0 at Miami Dolphins, Nov 03, 2019	Tackles For Loss	2 at Miami Dolphins, Nov 03, 2019 2 vs. Minnesota Vikings, Oct 21, 2018 1 vs. Miami Dolphins, Sep 13, 2020 9 more at 1.
	1.0 vs. Houston Texans, Dec 15, 2018 4 more at 1.0.	Special Teams Tackles	2 at Jacksonville Jaguars, Oct 27, 2019 1 at Seattle Seahawks, Sep 20, 2020
Passes Defense	d 2 vs. Pittsburgh Steelers, Dec 22, 2019 1 at New England Patriots, Dec 30, 2018 1 at Miami Dolphins, Nov 04, 2018	Special Teams Forced Fumble	1 vs. Miami Dolphins, Sep 13, 2020 17 more at 1. ss 1 at Jacksonville Jaguars, Oct 27, 2019

BRANDON COPELAND'S 2020 GXG REGULAR-SEASON STATISTICS (PATRIOTS)

					TA	ACKLE	S			IN	TERCI	PTI	ON:	5	FU	MBL	.ES		ST			MIS	C		
DATE	OPPONENT	P/S	TK S	A S	Κ ՝	YDS T	FL Y	'DS	QBH	NO	YDS	LG	TD	PD	FF	FR `	/DS	TK S	5 A	FF	FR	S	Α	W/L	SCORE
09/13	Dolphins	S	3 1	2 0.	0	0.0	1	1	0	0	0	0	0	0	0	0	0	1 0) 1	0	0	0	0	W	21-11
09/20	at Seahawks	S	5 3	2 0.	0	0.0	0	0	0	0	0	0	0	0	0	0	0	1	1 0	0	0	0	0	L	30-35
09/27	Raiders	S	10	1 0.	0	0.0	0	0	0	0	0	0	0	0	0	0	0	0 0	0 (0	0	0	0	W	36-20
10/05	at Chiefs	P	0 0	0 0.	0	0.0	0	0	0	0	0	0	0	0	0	0	0	0 0	0 (0	0	0	0	L	10-26
10/18	Broncos	P	0 0	0 0.	0	0.0	0	0	0	0	0	0	0	0	0	0	0	0 0	0	0	0	0	0	L	12-18
10/25	49ers	S	1 1	0 0.	0	0.0	0	0	0	0	0	0	0	0	0	0	0	0 0	0 (0	0	0	0	L	6-33
11/01	at Bills									D	ID NO)T P	LAY											L	21-24
11/09	at Jets									D	ID NO)T P	LAY											W	30-27
11/15	Ravens									D	ID NO)T P	LAY	,										W	23-17
11/22	at Texans									INJ	URED	RES	ER۱	/E										L	20-27
11/29	Cardinals									NC	10 T	I RO	STE	R										W	20-17
12/06	at Chargers									NC	10 T	I RO	STE	R										W	45-0
12/10	at Rams									NC	10 T	I RO	STE	R										L	3-24
12/20	at Dolphins									NC	10 T	I RO	STE	R										L	12-22
12/28	Bills									NC	10 T	I RO	STE	R										L	9-38
01/03	Jets									NC	10 T	I RO	STE	R										W	28-14
2020 T	OTALS	6-4	10 5	5 0.	0	0.0	1	1	0	0	0	0	0	0	0	0	O	2 .	1 1	0	0	0	0	7-9	

BRANDON COPELAND'S 2019 GXG REGULAR-SEASON STATISTICS (JE	TS)
---	-----

					TA	ACKLE	S			INT	ERCE	PTI	ON:	S	FU	MBLE	S	ST			MIS	SC.		
DATE	OPPONENT	P/S	TK	S	A SK	YDS '	TFL `	YDS (QBH	NO Y	'DS	LG	TD	PD	FF	FR YI	os	TK S A	FF	FR	S	Α	W/L	SCORE
09/08	Bills									DID	NO	T PL	ΑY										L	16-17
09/16	Browns									DID	NO	T PL	ΑY										L	3-23
09/22	at Patriots									DID	NO	T PL	ΑY										L	14-30
10/06	at Eagles									DID	NO	T PL	ΑY										L	6-31
10/13	Cowboys	Р	0	0	0.0	0.0	0	0	0	0	0	0	0	0	0	0	0	000	0	0	0	0	W	24-22
10/21	Patriots	Р	6	3	3 0.0	0.0	1	4	0	0	0	0	0	0	0	0	0	1 1 0	0	0	0	0	L	0-33
10/27	at Jaguars	Р	3	3	0.0	0.0	0	0	0	0	0	0	0	0	0	0	0	2 1 1	1	0	0	0	L	15-29
11/03	at Dolphins	S	8	7	1 1.0	5.0	2	6	1	0	0	0	0	0	0	0	0	1 1 0	0	0	0	0	L	18-26
11/10	Giants	S	7	3	4 0.0	0.0	0	0	0	0	0	0	0	0	0	0	0	000	0	0	0	0	W	34-27
11/17	at Washington	Р	4	3	1 0.0	0.0	0	0	0	0	0	0	0	0	0	0	0	000	0	0	0	0	W	34-17
11/24	Raiders	Р	3	1	2 0.5	3.5	0	0	1	0	0	0	0	0	0	0	0	000	0	0	0	0	W	34-3
12/01	at Bengals	Р	1	1	0.0	0.0	1	1	0	0	0	0	0	0	0	0	0	000	0	0	0	0	L	6-22
12/08	Dolphins	Р	0	0	0.0	0.0	0	0	1	0	0	0	0	0	0	0	0	000	0	0	0	0	W	22-21
12/12	at Ravens	Р	0	0	0.0	0.0	0	0	0	0	0	0	0	0	0	0	0	1 1 0	0	0	0	0	L	21-42
12/22	Steelers	S	2	1	1 0.0	0.0	1	2	0	0	0	0	0	2	0	0	0	101	0	0	0	0	W	16-10
12/29	at Bills	Р	1	0	1 0.0	0.0	0	0	0	0	0	0	0	0	0	0	0	1 1 0	0	0	0	0	W	13-6
2019 T	OTALS	12-3	35	22	13 1.5	8.5	5	13	3	0	0	0	0	2	0	0	0	7 5 2	1	0	0	0	7-9	

BRANDON COPELAND'S 2018 GXG REGULAR-SEASON STATISTICS (JETS)

					TΑ	ACKLE	ES			INT	ERCE	PTI	ON:	S	FU	MBL	ES		ST			MIS	SC.		
DATE	OPPONENT	P/S	TK	SA	SK	YDS	TFL \	YDS (QBH	NO Y	/DS	LG	TD	PD	FF	FR Y	ΏS	ΤK	S A	FF	FR	S	Α	W/L	SCORE
09/10	at Lions	S	2	1 1 (0.0	0.0	0	0	1	0	0	0	0	0	0	0	0	0	0 0	0	0	0	0	W	48-17
09/16	Dolphins	S	3	3 0	1.0	8.0	1	8	2	0	0	0	0	0	0	0	0	0	0 0	0	0	0	0	L	12-20
09/20	at Browns	S	2	1 1 (0.0	0.0	0	0	1	0	0	0	0	0	0	0	0	0	0 C	0	0	0	0	L	17-21
09/30	at Jaguars	P	2	200	0.0	0.0	0	0	0	0	0	0	0	0	0	0	0	0	0 0	0	0	0	0	L	12-31
10/07	Broncos	S	1	100	0.0	0.0	1	7	1	0	0	0	0	0	0	0	0	0	0 0	0	0	0	0	W	34-16
10/14	Colts	S	2	200	0.0	0.0	1	1	1	0	0	0	0	0	0	0	0	0	0 C	0	0	0	0	W	42-34
10/21	Vikings	S	5	3 2	1.0	13.0	2	19	2	0	0	0	0	0	0	0	0	0	0 0	0	0	0	0	L	17-37
10/28	at Bears	S	2	2 0	1.0	1.0	1	1	1	0	0	0	0	0	0	0	0	0	0 C	0	0	0	0	L	10-24
11/04	at Dolphins	S	2	1 1 (0.0	0.0	0	0	0	0	0	0	0	1	0	0	0	0	0 0	0	0	0	0	L	6-13
11/11	Bills	S	2	1 1 (0.0	0.0	0	0	0	0	0	0	0	0	0	0	0	0	0 0	0	0	0	0	L	10-41
11/25	Patriots	Р	0	0 0 0	0.0	0.0	0	0	0	0	0	0	0	0	0	0	0	0	0 C	0	0	0	0	L	13-27
12/02	at Titans	P	2	0 2 0	0.0	0.0	0	0	0	0	0	0	0	0	0	0	0	0	0 0	0	0	0	0	L	22-26
12/09	at Bills	Р	2	2 0	1.0	8.0	1	8	3	0	0	0	0	0	0	0	0	1	1 0	0	0	0	0	W	27-23
12/15	Texans	S	3	1 2	1.0	9.0	1	9	2	0	0	0	0	0	0	0	0	0	0 0	0	0	0	0	L	22-29
12/23	Packers	P	3	2 1 0	0.0	0.0	0	0	0	0	0	0	0	0	0	0	0	0	0 0	0	0	0	0	L	38-44+
12/30	at Patriots	P	1	100	0.0	0.0	0	0	0	0	0	0	0	1	0	0	0	0	0 0	0	0	0	0	L	3-38
2018 T	OTALS	16-10	34	23 11 5	5.0	39.0	8	53	14	0	0	0	0	2	0	0	0	1	1 0	0	0	0	0	4-12	
+ - Over	time																								

+ - Overtime



» Recorded eight total tackles (two solo) and one pass defensed in eight games as a rookie in 2020.

COLLEGE

» Played in 51 games with 175 tackles (90 solo), 29.5 tackles for loss, 17.0 sacks, nine passes defended, four forced fumbles, three blocks and four fumble recoveries.

- » In 2019, he posted season-highs 48 tackles, 7.5 sacks and two forced fumbles.
- » Second-team All-America and first-team All-SEC (2019).
- » SEC all-freshman team (2016).

PERSONAL

- » Attended Greenville High School in Greenville, Alabama.
- » His brother played football at Auburn University.

TRANSACTIONS

Selected by the Atlanta Falcons in the second round (47th overall) of the 2020 NFL Draft.

	M	ARLON I	DAVID	150	IN'	5	NF	L RI	EGL	ILAI	R SE	AS	ONI	DEI	FEN	ISI	VE	SI	FAT	Sī	10	S				
							Т	ACKL	ES.			I۱	ITERC	EPT	IONS	5	FU	JMB	LES			ST			MI	SC
DATE	TEAM	GP	GS	TK	S	Α	TFL	YDS	SK	YDS	QBH	NO	YDS	LG	TD	PD	FF	FR	YDS	ΤK	S	Α	FF	FR	S	Α
2020	Falcons	8	0	8	2	6	0	0	0.0	0.0	0	0	0	0	0	1	0	0	0	0	0	0	0	0	0	0
NFL TO	OTALS	8	0	8	2	6	0	0	0.0	0.0	0	0	0	0	0	1	0	0	0	0	0	0	0	0	0	0

MARLON DAVIDSON'S SINGLE-GAME HIGHS: DEFENSIVE

Total Tackles 4 vs. Las Vegas Raiders, Nov 29, 2020 4 vs. Chicago Bears, Sep 27, 2020

Passes Defensed 1 vs. Carolina Panthers, Oct 11, 2020

	MARLON	DAVI	DSON'S	5 2	2020	•	EXG	REC	JUL	AR	-SI	EΑ	50	N	STA	П	STI	IC!	5	[F/	4L	CC	INS)	
				T	ACKLES	5			INTE	RCE	PTI	ONS	5	FU	MBLES			ST			MIS	C		
DATE	OPPONENT	P/S	TK S A	SK	YDS TI	FL	YDS (QBH I	VO Y	DS I	LG :	TD	PD	FF	FR YDS	T	ΚS	A	FF	FR	S	Α	W/L	SCORE
09/13	Seahawks								ON II	NAC	TIV	E LIS	ST										L	25-38
09/20	at Cowboys								ON II	NAC	TIV	E LIS	ST										L	39-40
09/27	Bears	Р	4 2 2 0	0.0	0.0	0	0	0	0	0	0	0	0	0	0 0)	0 0	0	0	0	0	0	L	26-30
10/05	at Packers	Р	0000	0.0	0.0	0	0	0	0	0	0	0	0	0	0 ()	0 0	0	0	0	0	0	L	16-30
10/11	Panthers	P	0000	0.0	0.0	0	0	0	0	0	0	0	1	0	0 0)	0 0	0	0	0	0	0	L	16-23
10/18	at Vikings							F	RESER	VE/	CO	VID-	-19										W	40-23
10/25	Lions							F	RESER	VE/	CO	VID-	-19										L	22-23
10/29	at Panthers								П	NAC	TIV	Έ											W	25-17
11/08	Broncos								ON II	NAC	TIV	E LIS	ST										W	34-27
11/22	at Saints	Р	0000	0.0	0.0	0	0	0	0	0	0	0	0	0	0 ()	0 0	0	0	0	0	0	L	9-24
11/29	Raiders	P	4040	0.0	0.0	0	0	0	0	0	0	0	0	0	0 0)	0 0	0	0	0	0	0	W	43-6
12/06	Saints	Р	0000	0.0	0.0	0	0	0	0	0	0	0	0	0	0 0)	0 0	0	0	0	0	0	L	16-21
12/13	at Chargers	Р	0000	0.0	0.0	0	0	0	0	0	0	0	0	0	0 ()	0 0	0	0	0	0	0	L	17-20
12/20	Buccaneers								ON II	NAC	TIV	E LIS	ST										L	27-31
12/27	at Chiefs								NO II	NAC	TIV	E LIS	ST										L	14-17
01/03	at Buccaneers	Р	0000	0.0	0.0	0	0	0	0	0	0	0	0	0	0 0)	0 0	0	0	0	0	0	L	27-44
2020 T	OTALS	8-0	8260	0.0	0.0	0	0	0	0	0	0	0	1	0	0 (0 0	0	0	0	0	0	4-12	



- » ESaw action in 15 games for Carolina in 2020, rushing for 642 yards on 165 attempts, including career-high six rushing touchdowns.
- » EHas played in 62 games, totaling 412 carries for 1,531 yards for 11 rushing touchdowns and 125 receptions for 803 yards and three receiving touchdowns.
- » Has one 100-yard rushing game (Sept. 30, 2018 vs. ARI) where he posted 101 yards on 21 carries, including two touchdowns.

COLLEGE

- » Played for three seasons at South Carolina from 2012-14.
- In 2013, rushed for 1,183 yards with 11 touchdowns and was a second-team All-SEC pick.
- As a junior in 2014, he rushed for 982 yards and nine touchdowns for the Gamecocks.

PERSONAL

» Attended Stephenson High School in Stone Mountain, Ga.

TRANSACTIONS

- » Drafted by San Francisco in the fourth round of the 2015 NFL Draft.
- Placed on injured reserve (11/7/15)...Activated from the injured reserve/designated to return list (1/2/16).
- Waived by San Francisco (5/5/17).
- Claimed by Seattle (5/8/17)...Waived by Seattle (9/2/17).
- Signed to Seattle practice squad (9/3/17)...Signed to Seattle active roster (11/14/17).
- Re-signed with Seattle (3/23/18).
- Signed as a free agent with Chicago (3/22/19).
- Waived by Chicago (11/9/19).
- Claimed off waivers by Carolina (11/11/19).

	MIKI	E DAVIS	' NFL	REGU	LAR SE	ASON R	IUSHII	NG/RE	CEIVIN	IG STA	TISTICS	3	
					RU:	SHING				REC	EIVING		
DATE	TEAM	GP	GS	NO.	YDS.	AVG.	LG	TD	NO.	YDS.	AVG.	LG	TD
2020	Panthers	15	12	165	642	3.9	25	6	59	373	6.3	23	2
2019	Panthers	5	0	2	2	1.0	2	0	0	0	0.0	0	0
					Went fro	m Chicago	to Caroli	na.					
2019	Bears	7	1	11	25	2.3	8	0	7	22	3.1	7	0
2019	TOTAL	12	1	13	27	2.1	8	0	7	22	3.1	7	0
2018	Seahawks	15	2	112	514	4.6	37	4	34	214	6.3	18	1
2017	Seahawks	6	6	68	240	3.5	33	0	15	131	8.7	23	0
2016	49ers	8	1	19	50	2.6	8	1	3	25	8.3	10	0
2015	49ers	6	0	35	58	1.7	13	0	7	38	5.4	11	0
NFL TC	TALS	62	22	412	1,531	3.7	37	11	125	803	6.4	23	3

MIKE DAVIS' NFL POSTSEASON RUSHING/RECEIVING STATISTICS

					RU	SHING				REC	EIVING		
DATE	TEAM	GP	GS	NO.	YDS.	AVG.	LG	TD	NO.	YDS.	AVG.	LG	TD
2018	Seahawks	1	0	4	10	2.5	3	0	2	22	11.0	13	0
NFL TO	DTALS	1	0	4	10	2.5	3	0	2	22	11.0	13	0

MIKE DAVIS' NFL REGULAR SEASON RETURN STATISTIC	S
---	---

			KICKOFF	RETURNS					PUNT RETU	JRNS		
DATE	TEAM	RET.	YDS.	AVG.	LG	TD	NO.	FC	YDS.	AVG.	LG	TD
2020	Panthers	0	0	0.0	0	0	0	0	0	0.0	0	0
2019	Panthers	0	0	0.0	0	0	0	0	0	0.0	0	0
				Went	from Chic	ago to Ca	rolina.					
2019	Bears	0	0	0.0	0	0	0	0	0	0.0	0	0
2019	TOTAL	0	0	0.0	0	0	0	0	0	0.0	0	0
2018	Seahawks	0	0	0.0	0	0	0	0	0	0.0	0	0
2017	Seahawks	0	0	0.0	0	0	0	0	0	0.0	0	0
2016	49ers	2	18	9.0	12	0	0	0	0	0.0	0	0
2015	49ers	0	0	0.0	0	0	0	0	0	0.0	0	0
NFL TC	TALS	2	18	9.0	12	0	0	0	0	0.0	0	0

MIKE DAVIS' NFL POSTSEASON RETURN STATISTICS

			KICKO	FF RETURN				PUNT RE	TURNS			
DATE	TEAM	RET.	YDS.	AVG.	LG	TD	NO.	FC	YDS.	AVG.	LG	TD
2018	Seahawks	0	0	0.0	0	0	0	0	0	0.0	0	0
NFL TO	OTALS	0	0	0.0	0	0	0	0	0	0.0	0	0

MIKE DAVIS' SINGLE-GAME HIGHS: RUSHING/RECEIVING

21 at Arizona Cardinals, Sep 30, 2018

22 at Tampa Bay Buccaneers, Sep 20, 2020

1 at Atlanta Falcons, Oct 11, 2020 1 at Los Angeles Chargers, Sep 27, 2020

124 at Arizona Cardinals, Sep 30, 2018 111 vs. Arizona Cardinals, Oct 04, 2020

...1 more at 1.

All-Purpose Yards 149 at Atlanta Falcons, Oct 11, 2020

Rush Attempts

Receiving TDs

Kickoff Returns

1 vs. Dallas Cowboys, Oct 02, 2016

	19 vs. Detroit Lions, Nov 22, 2020		1 at Carolina Panthers, Sep 18, 2016
	18 vs. Chicago Bears, Oct 18, 2020	Kickoff Return Yards	12 vs. Dallas Cowboys, Oct 02, 2016
Rushing Yards	101 at Arizona Cardinals, Sep 30, 2018		6 at Carolina Panthers, Sep 18, 2016
	89 at Atlanta Falcons, Oct 11, 2020	Longest Kickoff Retur	n 12 vs. Dallas Cowboys, Oct 02, 2016
	84 vs. Arizona Cardinals, Oct 04, 2020		6 at Carolina Panthers, Sep 18, 2016
Longest Runs	37 vs. Los Angeles Rams, Oct 07, 2018	Special Teams Tackle	s 1 vs. Washington, Dec 01, 2019
	33 vs. Arizona Cardinals, Dec 31, 2017		1 vs. Dallas Cowboys, Sep 23, 2018
	25 at Los Angeles Chargers, Sep 27, 2020	Miscellaneous Tackle	s 1 at Minnesota Vikings, Nov 29, 2020
Rushing TDs	2 vs. Denver Broncos, Dec 13, 2020		1 vs. Chicago Bears, Oct 18, 2020
	2 at Arizona Cardinals, Sep 30, 2018		2 more at 1.
	1 at Washington, Dec 27, 2020	Most TDs	2 vs. Denver Broncos, Dec 13, 2020
	6 more at 1.		2 at Arizona Cardinals, Sep 30, 2018
Receptions	9 at Atlanta Falcons, Oct 11, 2020		1 at Washington, Dec 27, 2020
	8 at Los Angeles Chargers, Sep 27, 2020		9 more at 1.
	8 at Tampa Bay Buccaneers, Sep 20, 2020	Rushing Average	6.3 vs. Arizona Cardinals, Dec 30, 2018
	1 more at 8.		5.7 vs. Los Angeles Rams, Oct 07, 2018
Receiving Yards	74 at Tampa Bay Buccaneers, Sep 20, 2020		5.6 at Atlanta Falcons, Oct 11, 2020
	63 at San Francisco 49ers, Dec 16, 2018	Receiving Average	9.3 at Tampa Bay Buccaneers, Sep 20, 2020
	60 at Atlanta Falcons, Oct 11, 2020		9.3 vs. Philadelphia Eagles, Dec 03, 2017
Longest Reception	s 23 at Atlanta Falcons, Oct 11, 2020		8.4 vs. Denver Broncos, Dec 13, 2020
	23 vs. Philadelphia Eagles, Dec 03, 2017		

MIKE DAVIS' SINGLE-GAME HIGHS - POSTSEASON: RUSHING/RECEIVING

Longest Runs

Rush Attempts 4 at Dallas Cowboys, Jan 05, 2019 Rushing Yards 10 at Dallas Cowboys, Jan 05, 2019 3 at Dallas Cowboys, Jan 05, 2019 3 at Dallas Cowboys, Jan 05, 2019 2 at Dallas Cowboys, Jan 05, 2019

...1 more at 2.

Receptions 2 at Dallas Cowboys, Jan 05, 2019 **Receiving Yards**

All-Purpose Yards

22 at Dallas Cowboys, Jan 05, 2019 Longest Receptions 13 at Dallas Cowboys, Jan 05, 2019 9 at Dallas Cowboys, Jan 05, 2019

32 at Dallas Cowboys, Jan 05, 2019

MIKE DA	AVIS' 100-YARD R	USHING GAME	S (1): REGULAR	R SEASON	
DATE TEAM	ATT.	YDS.	AVG.	LG	TD
09/30/18 at Cardinals	21	101	4.8	20t	2

	MIKE	DAV	IS' 202	O GXG	REGUI	LAR-S	SEAS	ON ST	ATISTI	CS (P	ANTH	ERS)		
				RUS	SHING				REC	EIVING				
DATE	OPPONENT	P/S	NO.	YDS.	AVG.	LG	TD	NO.	YDS.	AVG.	LG	TD	W/L	SCORE
09/13	Raiders	Р	0	0	0.0	0	0	0	0	0.0	0	0	L	30-34
09/20	at Buccaneers	Р	1	1	1.0	1	0	8	74	9.3	22	0	L	17-31
09/27	at Chargers	S	13	46	3.5	25	0	8	45	5.6	13t	1	W	21-16
10/04	Cardinals	S	16	84	5.3	21	1	5	27	5.4	20	0	W	31-21
10/11	at Falcons	S	16	89	5.6	15	0	9	60	6.7	23	1	W	23-16
10/18	Bears	S	18	52	2.9	12	1	2	3	1.5	2	0	L	16-23
10/25	at Saints	S	7	12	1.7	7	0	5	24	4.8	8	0	L	24-27
10/29	Falcons	S	13	66	5.1	17	0	1	11	11.0	11	0	L	17-25
11/08	at Chiefs	Р	1	3	3.0	3	0	5	34	6.8	12	0	L	31-33
11/15	Buccaneers	S	7	32	4.6	7	0	4	12	3.0	5	0	L	23-46
11/22	Lions	S	19	64	3.4	9	1	2	15	7.5	8	0	W	20-0
11/29	at Vikings	S	15	55	3.7	10	0	3	24	8.0	10	0	L	27-28
12/13	Broncos	S	11	51	4.6	10t	2	5	42	8.4	20	0	L	27-32
12/19	at Packers	S	14	59	4.2	12	0	2	2	1.0	8	0	L	16-24
12/27	at Washington	S	14	28	2.0	7	1	0	0	0.0	0	0	W	20-13
01/03	Saints					ON	INACTI	IVE LIST					L	7-33
2020 T	OTALS	15-12	165	642	3.9	25	6	59	373	6.3	23	2	5-11	

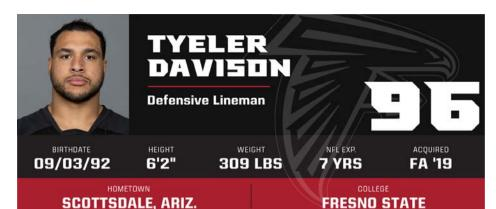
	MIKE DAV	/IS' 2	2019 GX	G REG	ULAR-	SEAS	ON S	TATIS	TICS (BEARS	/PAN	ITHE	RS)	
				RUS	HING				REC	EIVING				
DATE	OPPONENT	P/S	NO.	YDS.	AVG.	LG	TD	NO.	YDS.	AVG.	LG	TD	W/L	SCORE
09/05	Packers	S	5	19	3.8	8	0	6	17	2.8	7	0	L	3-10
09/15	at Broncos	Р	3	1	0.3	2	0	0	0	0.0	0	0	W	16-14
09/23	at Washington	Р	1	2	2.0	2	0	0	0	0.0	0	0	W	31-15
09/29	Vikings						INACTI	VE					W	16-6
10/06	at Raiders	Р	0	0	0.0	0	0	0	0	0.0	0	0	L	21-24
10/20	Saints	Р	0	0	0.0	0	0	0	0	0.0	0	0	L	25-36
10/27	Chargers	Р	2	3	1.5	3	0	1	5	5.0	5	0	L	16-17
11/03	at Eagles	P	0	0	0.0	0	0	0	0	0.0	0	0	L	14-22
11/10	Lions					N	OT ON RO	OSTER					W	20-13
					٧	Vent fro	m Bears	to Panth	ers.					
11/17	Falcons						INACTI	VE					L	3-29
11/24	at Saints						INACTI	VE					L	31-34
12/01	Washington	Р	0	0	0.0	0	0	0	0	0.0	0	0	L	21-29
12/08	at Falcons	Р	0	0	0.0	0	0	0	0	0.0	0	0	L	20-40
12/15	Seahawks	Р	0	0	0.0	0	0	0	0	0.0	0	0	L	24-30
12/22	at Colts	Р	0	0	0.0	0	0	0	0	0.0	0	0	L	6-38
12/29	Saints	Р	2	2	1.0	2	0	0	0	0.0	0	0	L	10-42
2019 TO	OTALS	12-1	13	27	2.1	8	0	7	22	3.1	7	0	4-12	

MIKE DAVIS' 2018 GXG REGULAR-SEASON STATISTICS (SEAHAWKS)

				RU:	SHING				REC	EIVING				
DATE	OPPONENT	P/S	NO.	YDS.	AVG.	LG	TD	NO.	YDS.	AVG.	LG	TD	W/L	SCORE
09/09	at Broncos						INACTI	VE					L	24-27
09/17	at Bears	Р	3	3	1.0	3	0	1	-1	-1.0	-1	0	L	17-24
09/23	Cowboys	Р	0	0	0.0	0	0	1	7	7.0	7	0	W	24-13
09/30	at Cardinals	S	21	101	4.8	20t	2	4	23	5.8	16	0	W	20-17
10/07	Rams	Р	12	68	5.7	37	1	2	7	3.5	9	0	L	31-33
10/14	at Raiders	Р	6	21	3.5	8	0	1	5	5.0	5	0	W	27-3
10/28	at Lions	Р	10	33	3.3	6	0	1	2	2.0	2	0	W	28-14
11/04	Chargers	Р	15	62	4.1	12	0	7	45	6.4	10	0	L	17-25
11/11	at Rams	S	11	58	5.3	12	0	4	22	5.5	7	1	L	31-36
11/15	Packers	Р	4	26	6.5	10	0	2	24	12.0	15	0	W	27-24
11/25	at Panthers	Р	4	14	3.5	10	0	0	0	0.0	0	0	W	30-27
12/02	49ers	Р	4	10	2.5	7	0	0	0	0.0	0	0	W	43-16
12/10	Vikings	Р	3	22	7.3	13	0	1	5	5.0	5	0	W	21-7
12/16	at 49ers	Р	5	21	4.2	6	0	8	63	7.9	18	0	L	23-26+
12/23	Chiefs	Р	7	31	4.4	10	0	0	0	0.0	0	0	W	38-31
12/30	Cardinals	Р	7	44	6.3	17t	1	2	12	6.0	7	0	W	27-24
2018 T	OTALS	15-2	112	514	4.6	37	4	34	214	6.3	18	1	10-6	

^{+ -} Overtime

MI	KE DA	IVIS' 20)18 GX	G POS	TSEA	SON	STATI	STICS	(SEAH	AWK	(S)		
			RU:	SHING				REC	EIVING				
DATE OPPONENT	P/S	NO.	YDS.	AVG.	LG	TD	NO.	YDS.	AVG.	LG	TD	W/L	SCORE
01/05 at Cowboys	Р	4	10	2.5	3	0	2	22	11.0	13	0	L	22-24
2018 TOTALS	1-0	4	10	2.5	3	0	2	22	11.0	13	0	0-1	



- Has seen action in 93 games making 75 starts, recording 186 tackles (90 solo), 15 tackles for loss, 5.0 sacks, and 15 quarterback hits.
- Notched 36 total tackles (15 solo), two tackles for loss, 0.5 sack and two quarterback hits in 16 games (15 starts) in 2020
- Saw action in 16 games with 12 starts in 2019. Recorded a career-high 55 tackles (26 solo), 1.0 sack, four tackles for loss, two quarterback hits and one fumble recovery.
- » In 2017, started all 16 games posting 31 tackles (21 solo), one pass defensed and two forced fumbles.
- Started all 15 games he appeared in throughout the 2016 season and finished the season with 29 tackles (14 solo), and two passes defensed.
- » Appeared in all 16 games with five starts during his rookie campaign and had 26 tackles (15 solo) and 1.5 sacks.

COLLEGE

- Played in 53 games along the line at Fresno State, producing 161 tackles, 28.5 tackles for loss and 14.5 sacks during his career.
- » Named first-team All-Mountain West as a senior after tallying single-season career-highs in tackles (61)m tackles for loss (13.0), sacks (8.5) and forced fumbles (two)

PERSONAL

- Team captain at Desert Mountain (Scottsdale, Ariz.) High School and was named first-team All-Region as both an offensive and defensive lineman, posting 109 tackles and 13 sacks.
- Also wrestled during his junior year, went 15-4 and won two tournaments competing in the heavyweight division and won Arizona State championship as a senior.

IN THE COMMUNITY

Giving Back

- » In his first season with the Falcons, Davison spent a day with rising seniors from South Atlanta High School and North Gwinnett High School football teams, participating in team meetings, offensive and defensive meetings and helping out at practice.
- » As part of the Falcons' Hometown Huddle in 2019, Davison and a group of teammates served BBQ to men in Atlanta who are experiencing homelessness. Players helped prepare and serve lunch, as well as spent time with men at the sanctuary.
- » Prior to a Week 7 game against the Cardinals in 2019, Davison and teammates visited Luke Air Force Base in Arizona where players participated in military simulations on base and took part in a meet and greet with service members.

TRANSACTIONS

- » Selected by the New Orleans Saints in the fifth round (154th overall) of the 2015 NFL Draft.
- » Signed by the Atlanta Falcons on April 13, 2019.

REG	ULA	R SEA	SON (COMPA	RISON	I: DEFE	NSIVE	- TEI	NNES	SEE 1	IITAN	5		
			ī	ACKLES								Ι	ИISC	
DATE OPP	W/L	GP/GS	TOT	SOLO	ASST	SACK	YDS.	INT	TFL	PD	QBH	TD	FF	FR
11/8/15 NO vs. TEN	L	Р	1	1	0	0.0	0.0	0	0	0	0	0	0	0
9/29/19 ATL vs. TEN	L	S	7	2	5	0.0	0.0	0	0	0	0	0	0	0
TOTALS	0/2	2/1	8	3	5	0.0	0.0	0	0	0	0	0	0	0

TYELER DAVISON'S NFL REGULAR SEASON DEFENSIVE STATISTICS

	TACKLES										IN	TERC	EPT	ION:	S	FL	JME	LES			ST			MIS	SC.	
DATE	TEAM	GP	GS	ΤK	S	Α	TFL	YDS	SK	YDS	QBH	NO	YDS	LG	TD	PD	FF	FR	YDS	ΤK	S	Α	FF	FR	S	Α
2020	Falcons	16	15	36	15	21	2	5	0.5	6.0	2	0	0	0	0	0	0	0	0	0	0	0	0	0	0	0
2019	Falcons	16	12	55	26	29	4	7	1.0	2.0	2	0	0	0	0	0	0	1	0	0	0	0	0	0	0	0
2018	Saints	14	12	23	8	15	2	8	2.0	10.0	3	0	0	0	0	1	1	0	0	0	0	0	0	0	0	0
2017	Saints	16	16	31	22	9	3	12	0.0	0.0	2	0	0	0	0	1	2	0	0	0	0	0	0	0	0	0
2016	Saints	15	15	23	9	14	0	0	0.0	0.0	1	0	0	0	0	2	0	0	0	0	0	0	0	0	0	0
2015	Saints	16	5	18	10	8	4	13	1.5	8.0	5	0	0	0	0	0	0	0	0	0	0	0	0	0	0	0
NFL TO	TALS	93	75	186	90	96	15	45	5.0	26.0	15	0	0	0	0	4	3	1	0	0	0	0	0	0	0	0

TYELER DAVISON'S NFL POSTSEASON DEFENSIVE STATISTICS

							Т	ACKL	ES			١N	ITERC	EPT	ON:	5	FU	MB	LES			ST			MI	SC
DATE	TEAM	GP	GS	TK	S	Α	TFL	YDS	SK	YDS	QBH	NO	YDS	LG	TD	PD	FF	FR	YDS	ΤK	S	Α	FF	FR	S	Α
2018	Saints	2	2	6	3	3	0	0	0.0	0.0	0	0	0	0	0	0	0	0	0	0	0	0	0	0	0	0
2017	Saints	2	2	9	1	8	1	10	1.0	10.0	1	0	0	0	0	0	0	0	0	0	0	0	0	0	0	0
NFL TO	TALS	4	4	15	4	11	1	10	1.0	10.0	1	0	0	0	0	0	0	0	0	0	0	0	0	0	0	0

TYELER DAVISON'S SINGLE-GAME HIGHS: DEFENSIVE

Total Tackles 7 at Los Angeles Chargers, Dec 13, 2020 Forced Fumbles 1 at New York Giants, Sep 30, 2018 7 vs. New Orleans Saints, Dec 06, 2020 1 vs. Atlanta Falcons, Dec 24, 2017

...1 more at 7.1 more at 1.

Sacks 1.0 vs. Seattle Seahawks, Oct 27, 2019 Fumble Recoveries 1 vs. Carolina Panthers, Dec 08, 2019
1.0 vs. Pittsburgh Steelers, Dec 23, 2018 Tackles For Loss 2 at Los Angeles Chargers, Dec 13, 2020

...2 more at 1.0. 1 at Carolina Panthers, Nov 17, 2019

Passes Defensed 1 vs. Atlanta Falcons, Nov 22, 2018 1 vs. Seattle Seahawks, Oct 27, 2019

1 vs. Detroit Lions, Oct 15, 201711 more at 1.

1.0 vs. Carolina Panthers, Jan 07, 2018

TYELER DAVISON'S SINGLE-GAME HIGHS - POSTSEASON: DEFENSIVE

Total Tackles 6 vs. Carolina Panthers, Jan 07, 2018 **Tackles For Loss** 1 vs. Carolina Panthers, Jan 07, 2018

4 vs. Los Angeles Rams, Jan 20, 2019 3 at Minnesota Vikings, Jan 14, 2018

	TYELER	DAVI	SO	N	S 2 0	20	GX	G A	EGI	JLA	R-5	E/	45	ON	5	TA	TIS	iTi	CS	(F	A	LC	01	15)	
					TA	ACKLE	S			INT	ERCE	PTI	ON	S	FU	MBL	.ES		ST			MI:	SC		
DATE	OPPONENT	P/S	TK	S	A SK	YDS '	TFL	YDS	QBH	NO '	YDS	LG	TD	PD	FF	FR \	YDS	ΤK	S A	FF	FR	S	Α	W/L	SCORE
09/13	Seahawks	S	0	0	0.0	0.0	0	0	0	0	0	0	0	0	0	0	0	0	0 0	0	0	0	0	L	25-38
09/20	at Cowboys	S	1	0	1 0.0	0.0	0	0	0	0	0	0	0	0	0	0	0	0	0 0	0	0	0	0	L	39-40
09/27	Bears	S	2	1	1 0.0	0.0	0	0	0	0	0	0	0	0	0	0	0	0	0 0	0	0	0	0	L	26-30
10/05	at Packers	S	1	1	0.0	0.0	0	0	0	0	0	0	0	0	0	0	0	0	0 0	0	0	0	0	L	16-30
10/11	Panthers	S	1	0	1 0.0	0.0	0	0	0	0	0	0	0	0	0	0	0	0	0 0	0	0	0	0	L	16-23
10/18	at Vikings	S	1	0	1 0.0	0.0	0	0	0	0	0	0	0	0	0	0	0	0	0 0	0	0	0	0	W	40-23
10/25	Lions	S	2	0	2 0.0	0.0	0	0	0	0	0	0	0	0	0	0	0	0	0 0	0	0	0	0	L	22-23
10/29	at Panthers	P	0	0	0.0	0.0	0	0	0	0	0	0	0	0	0	0	0	0	0 0	0	0	0	0	W	25-17
11/08	Broncos	S	1	1	0.0	0.0	0	0	0	0	0	0	0	0	0	0	0	0	0 0	0	0	0	0	W	34-27
11/22	at Saints	S	4	0	4 0.0	0.0	0	0	0	0	0	0	0	0	0	0	0	0	0 0	0	0	0	0	L	9-24
11/29	Raiders	S	1	0	1 0.5	6.0	0	0	1	0	0	0	0	0	0	0	0	0	0 0	0	0	0	0	W	43-6
12/06	Saints	S	7	4	3 0.0	0.0	0	0	0	0	0	0	0	0	0	0	0	0	0 0	0	0	0	0	L	16-21
12/13	at Chargers	S	7	5	2 0.0	0.0	2	5	0	0	0	0	0	0	0	0	0	0	0 0	0	0	0	0	L	17-20
12/20	Buccaneers	S	3	1	2 0.0	0.0	0	0	1	0	0	0	0	0	0	0	0	0	0 0	0	0	0	0	L	27-31
12/27	at Chiefs	S	2	1	1 0.0	0.0	0	0	0	0	0	0	0	0	0	0	0	0	0 0	0	0	0	0	L	14-17
01/03	at Buccaneers	S	3	1	2 0.0	0.0	0	0	0	0	0	0	0	0	0	0	0	0	0 0	0	0	0	0	L	27-44
2020 T	OTALS	16-15	36	15	21 0.5	6.0	2	5	2	0	0	0	0	0	0	0	0	0	0 0	0	0	0	0	4-12	

Sacks

TYELER DAVISON'S 2019 GXG REGULAR-SEASON STATISTICS (FALCONS)

					TA	CKLE	S			INTE	ERCE	PTI	ON:	S	FU	MBLES		ST			MIS	SC.		
DATE	OPPONENT	P/S	TK	S	A SK	YDS	TFL '	YDS (QBH	NO Y	ΏS	LG	TD	PD	FF	FR YDS	Tł	< S A	FF	FR	S	Α	W/L	SCORE
09/08	at Vikings	S	6	3	3 0.0	0.0	1	2	0	0	0	0	0	0	0	0 0	(0 0	0	0	0	0	L	12-28
09/15	Eagles	P	3	2	1 0.0	0.0	0	0	0	0	0	0	0	0	0	0 0	(0 0	0	0	0	0	W	24-20
09/22	at Colts	Р	2	2	0.0	0.0	0	0	0	0	0	0	0	0	0	0 0	(0 0	0	0	0	0	L	24-27
09/29	Titans	S	7	2	5 0.0	0.0	0	0	0	0	0	0	0	0	0	0 0	(0 0	0	0	0	0	L	10-24
10/06	at Texans	Р	6	2	4 0.0	0.0	0	0	0	0	0	0	0	0	0	0 0	(0 0	0	0	0	0	L	32-53
10/13	at Cardinals	P	2	2	0.0	0.0	0	0	0	0	0	0	0	0	0	0 0	(0 0	0	0	0	0	L	33-34
10/20	Rams	S	5	2	3 0.0	0.0	1	3	0	0	0	0	0	0	0	0 0	(0 0	0	0	0	0	L	10-37
10/27	Seahawks	S	4	3	1 1.0	2.0	1	2	1	0	0	0	0	0	0	0 0	(0 0	0	0	0	0	L	20-27
11/10	at Saints	S	1	1	0.0	0.0	0	0	0	0	0	0	0	0	0	0 0	(0 0	0	0	0	0	W	26-9
11/17	at Panthers	S	4	1	3 0.0	0.0	1	0	0	0	0	0	0	0	0	0 0	(0 0	0	0	0	0	W	29-3
11/24	Buccaneers	S	3	0	3 0.0	0.0	0	0	0	0	0	0	0	0	0	0 0	(0 0	0	0	0	0	L	22-35
11/28	Saints	S	1	0	1 0.0	0.0	0	0	0	0	0	0	0	0	0	0 0	(0 0	0	0	0	0	L	18-26
12/08	Panthers	S	1	1	0.0	0.0	0	0	1	0	0	0	0	0	0	1 0	(0 0	0	0	0	0	W	40-20
12/15	at 49ers	S	3	2	1 0.0	0.0	0	0	0	0	0	0	0	0	0	0 0	(0 0	0	0	0	0	W	29-22
12/22	Jaguars	S	5	2	3 0.0	0.0	0	0	0	0	0	0	0	0	0	0 0	(0 0	0	0	0	0	W	24-12
12/29	at Buccaneers	S	2	1	1 0.0	0.0	0	0	0	0	0	0	0	0	0	0 0	(0 0	0	0	0	0	W	28-22+
2019 T	OTALS	16-12	55	26	29 1.0	2.0	4	7	2	0	0	0	0	0	0	1 0	(0 0	0	0	0	0	7-9	

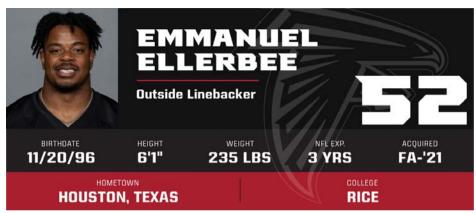
^{+ -} Overtime

	TYELEI	R NAV	/ISN	N'S 2	018	G)	YG.	REG	Ш	ΔR.	SF	ΔG	in	NI G	ST A	TI	STICS	: ſ	S/	\IIN	π	e)	
	111555	11.77	10.0		ACKLE		1	1150		ERCE					MBLE		ST		_	MIS		٠,	
													_	_					_		-		
DATE	OPPONENT	P/S	TK S	A SK	YDS I	FL	YDS	QBH	NO.	YDS	LG	TD	PD		FR Y	DS	TK S A	FF	FR	S	Α	W/L	SCORE
09/09	Buccaneers	S	4 1	3 0.0	0.0	1	2	1	0	0	0	0	0	0	0	0	0 0 0	0	0	0	0	L	40-48
09/16	Browns									INAC	CTIV	Έ										W	21-18
09/23	at Falcons									INAC	TIV	Έ										W	43-37+
09/30	at Giants	P	3 1	2 1.0	4.0	0	0	1	0	0	0	0	0	1	0	0	0 0 0	0	0	0	0	W	33-18
10/08	Washington	P	1 0	1 0.0	0.0	0	0	0	0	0	0	0	0	0	0	0	0 0 0	0	0	0	0	W	43-19
10/21	at Ravens	S	0 0	0.0	0.0	0	0	0	0	0	0	0	0	0	0	0	0 0 0	0	0	0	0	W	24-23
10/28	at Vikings	S	2 0	2 0.0	0.0	0	0	0	0	0	0	0	0	0	0	0	0 0 0	0	0	0	0	W	30-20
11/04	Rams	S	1 0	1 0.0	0.0	0	0	0	0	0	0	0	0	0	0	0	0 0 0	0	0	0	0	W	45-35
11/11	at Bengals	S	1 0	1 0.0	0.0	0	0	0	0	0	0	0	0	0	0	0	0 0 0	0	0	0	0	W	51-14
11/18	Eagles	S	3 2	1 0.0	0.0	0	0	0	0	0	0	0	0	0	0	0	0 0 0	0	0	0	0	W	48-7
11/22	Falcons	S	0 0	0.0	0.0	0	0	0	0	0	0	0	1	0	0	0	0 0 0	0	0	0	0	W	31-17
11/29	at Cowboys	S	3 0	3 0.0	0.0	0	0	0	0	0	0	0	0	0	0	0	0 0 0	0	0	0	0	L	10-13
12/09	at Buccaneers	S	2 2	0.0	0.0	0	0	0	0	0	0	0	0	0	0	0	0 0 0	0	0	0	0	W	28-14
12/17	at Panthers	S	1 0	1 0.0	0.0	0	0	0	0	0	0	0	0	0	0	0	0 0 0	0	0	0	0	W	12-9
12/23	Steelers	S	2 2	0 1.0	6.0	1	6	1	0	0	0	0	0	0	0	0	0 0 0	0	0	0	0	W	31-28
12/30	Panthers	S	0 0	0.0	0.0	0	0	0	0	0	0	0	0	0	0	0	0 0 0	0	0	0	0	L	14-33
2018 TO	OTALS	14-12	23 8	15 2.0	10.0	2	8	3	0	0	0	0	1	-1	0	o	0 0 0	0	0	0	0	13-3	

^{+ -} Overtime

	TYE	LER D	AVI	SO	IN'S	5 2	018	3 G)	KG F	05	TSE	A	60	N :	ST	ΑT	151	ri C	s (SA	\II	IT!	3)		
					T.	ACKI	_ES			IN.	TERCI	EPTI	ON:	S	FU	MBI	LES		ST			MIS	SC		
DATE	OPPONENT	P/S	TK S	Α	SK	YDS	TFL	YDS	QBH	NO	YDS	LG	TD	PD	FF	FR	YDS	ΤK	S A	FF	FR	S	Α	W/L	SCORE
01/13	Eagles	S	2 1	1	0.0	0.0	0	0	0	0	0	0	0	0	0	0	0	0	0 0	0	0	0	0	W	20-14
01/20	Rams	S	4 2	2	0.0	0.0	0	0	0	0	0	0	0	0	0	0	0	0	0 0	0	0	0	0	L	23-26+
2018 T	OTALS	2-2	6 3	3	0.0	0.0	0	0	0	0	0	0	0	0	0	0	0	0	0 0	0	0	0	0	1-1	

^{+ -} Overtime



Has appeared in seven career games, contributing on special teams in all seven.

» Spent time with Falcons, Chargers, Seahawks and Texans.

COLLEGE

- Played 48 career games at Rice University, totaling 275 tackles (160 solo), five sacks, 16.5 tackles for a loss, five fumble recoveries and one interception.
- » Named First-Team, All-Conference USA selection his junior and senior seasons, becoming the first Owl to earn first-team honors in consecutive seasons since Phillip Gaines (2012-13).
- His 120 tackles his senior year rank 10th-most in school history in a season.

PERSONAL

- Attended Strake Jesuit (Houston, Texas) finishing his high school career with 236 tackles (164 solo), five sacks, four forced fumbles, five pass breakups and blocked two field goal attempts.
- Was named MVP his senior year and a member of Dave Campbell's Texas Football's Texas Top 300 and the Houston Chronicle's Houston Top 100.
- Served on the Student Council as a senior and a member of the Black Student Union all four years.
- » Son of Aben and Latonya Ellerbee.
- » Majored in Civil Engineering.

TRANSACTIONS

- Signed by the Atlanta Falcons as a college free agent following the 2018 NFL Draft.
- Waived by the Falcons on Sept. 1, 2018.
- » Claimed off waivers by the Los Angeles Chargers on Sept. 2, 2018.
- » Waived by the Chargers on Oct. 21, 2018.
- » Claimed off waivers by the Seattle Seahawks on Oct. 22, 2018.
- » Waived by Seattle on Nov. 6, 2018.
- » Signed to the Seahawks practice squad on Nov. 9, 2018.
- Signed to the Seahawks active roster on Dec. 1, 2018.
- » Waived by Seattle on Dec. 3, 2018.
- » Signed to the Seahawks practice squad on Dec. 5, 2018.
- » Signed to Seattle's active roster on Dec. 13, 2018.
- » Waived by the Seahawks on Sept. 29, 2020.
- » Signed to the Houston Texans practice squad on Oct. 12, 2020.
- » Signed by the Atlanta Falcons on July 26, 2021.

EMMANUEL ELLERBEE'S NFL REGULAR SEASON DEFENSIVE STATISTICS

							T.	ACKL	ES			- IN	ITERC	EPT	ONS	5	FL	JMB	LES			ST			MIS	SC
DATE	TEAM	GP	GS	ΤK	S	Α	TFL	YDS	SK	YDS	QBH	NO	YDS	LG	TD	PD	FF	FR	YDS	ΤK	S	Α	FF	FR	S	Α
2020	Seahawks	0	0	0	0	0	0	0	0.0	0.0	0	0	0	0	0	0	0	0	0	0	0	0	0	0	0	0
							1	Went	from	Hous	ton to	Seat	tle.													
2020	Texans	0	0	0	0	0	0	0	0.0	0.0	0	0	0	0	0	0	0	0	0	0	0	0	0	0	0	0
2020	TOTAL	0	0	0	0	0	0	0	0.0	0.0	0	0	0	0	0	0	0	0	0	0	0	0	0	0	0	0
2019	Seahawks	0	0	0	0	0	0	0	0.0	0.0	0	0	0	0	0	0	0	0	0	0	0	0	0	0	0	0
2018	Seahawks	4	0	0	0	0	0	0	0.0	0.0	0	0	0	0	0	0	0	0	0	0	0	0	0	0	0	0
							We	ent fro	m L.	A. Cha	argers	to Se	attle.													
2018	Chargers	3	0	0	0	0	0	0	0.0	0.0	0	0	0	0	0	0	0	0	0	0	0	0	0	0	0	0
2018	TOTAL	7	0	0	0	0	0	0	0.0	0.0	0	0	0	0	0	0	0	0	0	0	0	0	0	0	0	0
NFL TC	TALS	7	0	0	0	0	0	0	0.0	0.0	0	0	0	0	0	0	0	0	0	0	0	0	0	0	0	0

EMMANUEL ELLERBEE'S NFL POSTSEASON DEFENSIVE STATISTICS

							Т	ACKL	ES			IN	ITERC	EPT	ION:	5	FL	JMB	LES			ST			MI	SC
DATE	TEAM	GP	GS	ΤK	S	Α	TFL	YDS	SK	YDS	QBH	NO	YDS	LG	TD	PD	FF	FR	YDS	TK	S	Α	FF	FR	S	Α
2019	Seahawks	0	0	0	0	0	0	0	0.0	0.0	0	0	0	0	0	0	0	0	0	0	0	0	0	0	0	0
2018	Seahawks	1	0	0	0	0	0	0	0.0	0.0	0	0	0	0	0	0	0	0	0	0	0	0	0	0	0	0
NFL TO	OTALS	1	0	0	0	0	0	0	0.0	0.0	0	0	0	0	0	0	0	0	0	0	0	0	0	0	0	0

EMMANUEL ELLERBEE'S 2020 GXG REGULAR-SEASON STATISTICS (SEAHAWKS/TEXANS)

		TACKLES INTERCEPTI	ONS FUMBLES	ST MISC		
DATE	OPPONENT P/S	TK S A SK YDS TFL YDS QBH NO YDS LG	TD PD FF FR YDS	TK S A FF FR S A	W/L	SCORE
09/13	at Falcons	INJURED RES	ERVE		W	38-25
09/20	Patriots	INJURED RES	ERVE		W	35-30
09/27	Cowboys	INJURED RES	ERVE		W	38-31
10/04	at Dolphins	NOT ON RO	STER		W	31-23
10/11	Vikings	NOT ON RO	STER		W	27-26
		Went from Seahawk	s to Texans.			
10/18	at Titans	PRACTICE SC	QAU)		L	36-42+
		Went from Texans to	Seahawks.			
10/25	at Cardinals	NOT ON RO	STER		L	34-37+
11/01	49ers	NOT ON RO	STER		W	37-27
11/08	at Bills	NOT ON RO	STER		L	34-44
11/15	at Rams	NOT ON RO	STER		L	16-23
11/19	Cardinals	NOT ON RO	STER		W	28-21
11/30	at Eagles	NOT ON RO	STER		W	23-17
12/06	Giants	NOT ON RO	STER		L	12-17
12/13	Jets	NOT ON RO	STER		W	40-3
12/20	at Washington	NOT ON RO	STER		W	20-15
12/27	Rams	NOT ON RO	STER		W	20-9
01/03	at 49ers	2			W	26-23
2020 T	OTALS	0 0 0 0.0 0.0 0 0 0 0 0	0 0 0 0 0	0000000	12-5	

+ - Overtime

EMMANUEL ELLERBEE'S 2019 GXG REGULAR-SEASON STATISTICS (SEAHAWKS)

		TACKLES INTERCEPTIONS FUMBLES ST MISC		
DATE	OPPONENT P/S	TK S A SK YDS TFL YDS QBH NO YDS LG TD PD FF FR YDS TK S A FF FR S A	W/L	SCORE
09/08	Bengals	DID NOT PLAY	W	21-20
09/15	at Steelers	INJURED RESERVE	W	28-26
09/22	Saints	INJURED RESERVE	L	27-33
09/29	at Cardinals	INJURED RESERVE	W	27-10
10/03	Rams	INJURED RESERVE	W	30-29
10/13	at Browns	INJURED RESERVE	W	32-28
10/20	Ravens	INJURED RESERVE	L	16-30
10/27	at Falcons	INJURED RESERVE	W	27-20
11/03	Buccaneers	INJURED RESERVE	W	40-34+
11/11	at 49ers	INJURED RESERVE	W	27-24+
11/24	at Eagles	INJURED RESERVE	W	17-9
12/02	Vikings	INJURED RESERVE	W	37-30
12/08	at Rams	INJURED RESERVE	L	12-28
12/15	at Panthers	INJURED RESERVE	W	30-24
12/22	Cardinals	INJURED RESERVE	L	13-27
12/29	49ers	INJURED RESERVE	L	21-26
2019 T	TAIS.		11_5	

⁻ Overtime

EMMANUEL ELLERBEE'S 2018 GXG REGULAR-SEASON STATISTICS (CHARGERS/SEAHAWKS)

				T-	ACKLE	S			INT	ERCE	PTI	ONS	5	FUN	ИBLES		ST			MIS	C		
DATE	OPPONENT	P/S	TK S A	SK	YDS	TFL `	YDS C	QBH	NO Y	'DS	LG 1	TD I	PD	FF F	R YDS	ΤK	SA	FF	FR	S	Α	W/L	SCORE
09/09	Chiefs								11	NAC	TIVE										П	L	28-38
09/16	at Bills								11	NAC	TIVE	Ξ										W	31-20
09/23	at Rams								11	NAC	TIVE	Ξ										L	23-35
09/30	49ers	P	000	0.0	0.0	0	0	0	0	0	0	0	0	0	0 0	0	0 0	0	0	0	0	W	29-27
10/07	Raiders	P	000	0.0	0.0	0	0	0	0	0	0	0	0	0	0 0	0	0 0	0	0	0	0	W	26-10
10/14	at Browns	P	000	0.0	0.0	0	0	0	0	0	0	0	0	0	0 0	0	0 0	0	0	0	0	W	38-14
10/21	Titans								DID	NO	T PL	AY.										W	20-19
							We	ent fr	om Cl	harge	ers t	o Se	aha	awks									
10/28	at Lions								11	NAC	TIVE	Ε										W	28-14
11/04	Chargers	P	000	0.0	0.0	0	0	0	0	0	0	0	0	0	0 0	0	0 0	0	0	0	0	L	17-25
11/11	at Rams								DID	NO.	T PL	ΑY										L	31-36
12/02	49ers	P	000	0.0	0.0	0	0	0	0	0	0	0	0	0	0 0	0	0 0	0	0	0	0	W	43-16
							We	ent fr	om Se	aha	wks	to C	har	rgers	i.								
12/09	Bengals								RES	ERVE	D/F	PUP										W	26-21
12/13	at Chiefs								RES	ERVE	D/F	PUP										W	29-28
							We	ent fr	om Cl	harge	ers t	o Se	aha	awks	i.								
12/23	Chiefs	Р	0 0 0	0.0	0.0	0	0	0	0	0	0	0	0	0	0 0	0	0 0	0	0	0	0	W	38-31
12/30	Cardinals								PRAC	TICE	SQ	UAE)									W	27-24
2018 T	OTALS	6-0	000	0.0	0.0	0	0	O	0	0	0	0	O	0	0 0	0	0 0	0	0	0		11-4	

EMMANUEL ELLERBEE'S 2019 GXG POSTSEASON STATISTICS (SEAHAWKS)

					TA	ACKL	ES			IN	TERC	EPT	ION:	S	FU	MBLE	S		ST	-		MIS	SC.		
DATE	OPPONENT	P/S	TK S	SΑ	SK '	YDS '	TFL	YDS	QBH	NO	YDS	LG	TD	PD	FF	FR Y	DS	ΤK	S A	FF	FR	S	Α	W/L	SCORE
01/05	at Eagles									IN.	IUREI	RE	SER\	/E										W	17-9
01/12	at Packers									IN.	IUREI	RE	SER\	/E										L	23-28
2019 T	OTALS		0 0	0 0	0.0	0.0	0	0	0	0	0	0	0	0	0	0	0	0	0 0	0	0	0	0	1-1	

EMMANUEL ELLERBEE'S 2018 GXG POSTSEASON STATISTICS (SEAHAWKS)

			Т	ACKI	LES			IN	TERC	EPT	ION:	S	FU	MB	LES		S	Γ		MI	SC		
DATE OPPONENT	P/S	TK S A	SK	YDS	TFL	YDS	QBH	NO	YDS	LG	TD	PD	FF	FR	YDS	ΤK	S A	\ FF	FR	S	Α	W/L	SCORE
01/05 at Cowboys	P	0 0 0	0.0	0.0	0	0	0	0	0	0	0	0	0	0	0	0	0 () (0	0	0	L	22-24
2018 TOTALS	1-0	000	0.0	0.0	0	0	0	0	0	0	0	0	0	0	0	0	0 () (0	0	0	0-1	



- The six-year pro has seen action in 77 games with 35 starts recording 163 tackles (116 solo), 51 quarterback hits, 30.5 sacks, 13 passes defensed and seven forced fumbles. In six postseason games, Fowler has totaled 17 tackles (13 solo), six OB hits and 3.5 sacks.
- Registered 22 total tackles (12 solo), 3.0 sacks, eight quarterback hits, four tackles for loss, one pass defensed and one forced fumble in 14 games with 14 starts at defensive end for the Falcons in 2020
- » Produced 58 tackles (40 solo), a career-high 11.5 sacks, 16 QB hits, six passes defensed and two forced fumbles in 16 games with 14 starts for the Los Angeles Rams in 2019.
- Spent two and a half seasons with the Jaguars where he played in 39 games with one start and recorded 62 tackles (49 solo). 13 sacks and five passes defensed.
- Traded to the Los Angeles Rams mid-season in 2018.

Appeared in 24 games with 20 starts. Recorded 79 tackles (55 solo), 24 sacks and seven passes defensed.

COLLEGE

- » 2014 Second Team All-American, Sports Illustrated Honorable Mention All-America Honors, SEC First Team, Defensive MVP. Recorded 60 tackles, 15 tackles for loss and 8.5 sacks.
- » 2013 All-SEC Second Team; Led the team with 10.5 tackles for loss and ranked second with 3.5 sacks.
- 2012 Saw action in all 13 games; CBSSports.com Freshman All American; Second leading tackler among freshmen.

PERSONAL

» Born in St. Petersburg, Florida and attended Lakewood Senior High School.

TRANSACTIONS

- Selected in the first round (3rd overall) of the 2015 NFL Draft by the Jacksonville Jaguars.
- Traded to the Los Angeles Rams on October 30, 2018 in exchange for a compensatory third-round selection (Quincy Williams) in the 2019 NFL Draft and a fifth-round selection in the 2020 NFL Draft.
- Signed a one-year contract extension with the Rams on March 11, 2019.
- Signed by the Atlanta Falcons as an unrestricted free agent on March 25, 2020.

REG	ULAF	R SEAS	SON C	OMPA	RISON	: DEFEI	NSIVE	- TE	INES	SEE 1	IITAN	S		
			I	FACKLES								1	MISC	
DATE OPP	W/L	GP/GS	TOT	SOLO	ASST	SACK	YDS.	INT	TFL	PD	QBH	TD	FF	FR
10/27/16 JAX @ TEN	L	Р	2	0	2	0.0	0.0	0	0	0	0	0	0	0
12/24/16 JAX vs. TEN	W	Р	2	2	0	1.0	8.0	0	1	2	3	0	0	0
12/31/17 JAX @ TEN	L	Р	2	0	2	0.5	3.5	0	0	0	1	0	0	0
9/23/18 JAX vs. TEN	L	Р	1	1	0	0.0	0.0	0	0	0	0	0	0	0
TOTALS	1/3	4/0	7	3	4	1.5	11.5	0	1	2	4	0	0	0

DANTE FOWLER JR.'S NFL REGULAR SEASON DEFENSIVE STATISTICS

				T.	ACKL	ES			IN	ITERC	EPT	ION	S	FL	IME	LES			ST			MIS	SC			
DATE	TEAM	GP	GS	TK	S	Α	TFL	YDS	SK	YDS	QBH	NO	YDS	LG	TD	PD	FF	FR	YDS	ΤK	S	Α	FF	FR	S	Α
2020	Falcons	14	14	23	12	11	4	20	3.0	15.5	8	0	0	0	0	1	1	0	0	0	0	0	0	0	0	0
2019	Rams	16	14	58	40	18	16	76	11.5	84.0	16	0	0	0	0	6	2	1	26	0	0	0	0	0	0	0
2018	Rams	8	6	21	15	6	4	15	2.0	18.0	5	0	0	0	0	1	1	1	0	0	0	0	0	0	0	0
						٧	Vent	from	Jacks	onville	to L.A	. Rar	ns.													
2018	Jaguars	7	0	9	8	1	1	8	2.0	16.0	1	0	0	0	0	0	1	1	0	0	0	0	0	0	0	0
2018	TOTAL	15	6	30	23	7	5	23	4.0	34.0	6	0	0	0	0	- 1	2	2	0	0	0	0	0	0	0	0
2017	Jaguars	16	0	21	18	3	7	38	8.0	49.0	10	0	0	0	0	0	2	2	53	0	0	0	0	0	0	0
2016	Jaguars	16	1	32	23	9	6	26	4.0	26.5	11	0	0	0	0	5	0	0	0	0	0	0	0	0	0	0
NFL TC	TALS	77	35	164	116	48	38	183	30.5	209.0	51	0	0	0	0	13	7	5	79	0	0	0	0	0	0	0

DANTE FOWLER JR.'S NFL POSTSEASON DEFENSIVE STATISTICS

												_												_	_	_
							T.	ACKL	ES			- IN	ITERC	EPT	ON:	5	FL	JMB	LES			ST			MI	SC
DATE	TEAM	GP	GS	TK	S	Α	TFL	YDS	SK	YDS	QBH	NO	YDS	LG	TD	PD	FF	FR	YDS	ΤK	S	Α	FF	FR	S	Α
2018	Rams	3	3	12	8	4	4	21	1.5	8.5	3	0	0	0	0	0	0	0	0	0	0	0	0	0	0	0
2017	Jaguars	3	0	5	5	0	2	4	2.0	4.0	3	0	0	0	0	1	0	0	0	0	0	0	0	0	0	0
NFL TO	DTALS	6	3	17	13	4	6	25	3.5	12.5	6	0	0	0	0	1	0	0	0	0	0	0	0	0	0	0

DANTE FOWLER JR.'S SINGLE-GAME HIGHS: DEFENSIVE

Total Tackles	7 at Atlanta Falcons, Oct 20, 2019 6 at San Francisco 49ers, Dec 21, 2019 6 at Dallas Cowboys, Dec 15, 2019	Forced Fumbles	1 at Dallas Cowboys, Sep 20, 2020 1 at San Francisco 49ers, Dec 21, 2019 5 more at 1.
Sacks	2 more at 6. 3.0 at Atlanta Falcons, Oct 20, 2019 2.5 at San Francisco 49ers, Dec 21, 2019	Fumble Recoverie	s 1 at Pittsburgh Steelers, Nov 10, 2019 1 vs. Seattle Seahawks, Nov 11, 2018 3 more at 1.

2.5 at Sail Francisco 49ers, Dec 21, 2019 2.0 at Carolina Panthers, Sep 08, 2019 ...1 more at 2.0. Passes Defensed 2 at Arizona Cardinals, Dec 01, 2019

2 vs. Tennessee Titans, Dec 24, 2016 1 vs. Las Vegas Raiders, Nov 29, 2020 ...8 more at 1. Tackles For Loss 3 at San Francisco 49ers, Dec 21, 2019 3 at Atlanta Falcons, Oct 20, 2019

...1 more at 3.

DANTE FOWLER JR.'S SINGLE-GAME HIGHS - POSTSEASON: DEFENSIVE

Total Tackles 5 at New Orleans Saints, Jan 20, 2019 4 vs. New England Patriots, Feb 03, 2019 3 vs. Dallas Cowboys, Jan 12, 2019

3 vs. Dallas Cowboys, Jan 12, 2019 ...1 more at 3.

Sacks 2.0 at New England Patriots, Jan 21, 2018 1.0 vs. Dallas Cowboys, Jan 12, 2019 0.5 at New Orleans Saints, Jan 20, 2019 Passes Defensed 1 at Pittsburgh Steelers, Jan 14, 2018
Tackles For Loss 2 vs. New England Patriots, Feb 03, 2019
2 at New England Patriots, Jan 21, 2018
1 at New Orleans Saints, Jan 20, 2019
...1 more at 1.

DANTE FOWLER JR.'S 2020 GXG REGULAR-SEASON STATISTICS (FALCONS)

					17	ACKL	ES			INI	ERC	:PII	ON:	5	FU	MBLES			ST			MIS	SC.		
DATE	OPPONENT	P/S	TK	S	A SK	YDS	TFL	YDS (QBH	NO .	YDS	LG	TD	PD	FF	FR YD	s	TK S	Α	FF	FR	S	Α	W/L	SCORE
09/13	Seahawks	S	4	1	3 0.5	3.0	1	3	1	0	0	0	0	0	0	0	Э	0 0	0	0	0	0	0	L	25-38
09/20	at Cowboys	S	2	1	1 0.5	2.5	0	0	0	0	0	0	0	0	1	0	Э	0 0	0	0	0	0	0	L	39-40
09/27	Bears	S	0	0	0.0	0.0	0	0	1	0	0	0	0	0	0	0	Э	0 0	0	0	0	0	0	L	26-30
10/05	at Packers	S	2	1	1 0.0	0.0	1	4	0	0	0	0	0	0	0	0	Э	0 0	0	0	0	0	0	L	16-30
10/11	Panthers	S	2	1	1 0.0	0.0	0	0	3	0	0	0	0	0	0	0	Э	0 0	0	0	0	0	0	L	16-23
10/18	at Vikings	S	2	1	1 0.0	0.0	0	0	0	0	0	0	0	0	0	0	Э	0 0	0	0	0	0	0	W	40-23
10/25	Lions	S	3	2	1 0.0	0.0	1	5	0	0	0	0	0	0	0	0	Э	0 0	0	0	0	0	0	L	22-23
10/29	at Panthers	S	2	1	1 1.0	2.0	0	0	1	0	0	0	0	0	0	0	Э	0 0	0	0	0	0	0	W	25-17
11/08	Broncos									ONI	NAC	TIVI	E LIS	T										W	34-27
11/22	at Saints									RESE	RVE/	CO	VID-	19										L	9-24
11/29	Raiders	S	0	0	0.0	0.0	0	0	0	0	0	0	0	1	0	0	О	0 0	0	0	0	0	0	W	43-6
12/06	Saints	S	1	1	0.0	0.0	0	0	0	0	0	0	0	0	0	0	Э	0 0	0	0	0	0	0	L	16-21
12/13	at Chargers	S	2	1	1 0.0	0.0	0	0	1	0	0	0	0	0	0	0	Э	0 0	0	0	0	0	0	L	17-20
12/20	Buccaneers	S	0	0	0.0	0.0	0	0	0	0	0	0	0	0	0	0	Э	0 0	0	0	0	0	0	L	27-31
12/27	at Chiefs	S	1	0	1 0.0	0.0	0	0	0	0	0	0	0	0	0	0	Э	0 0	0	0	0	0	0	L	14-17
01/03	at Buccaneers	S	2	2	0 1.0	8.0	1	8	1	0	0	0	0	0	0	0	Э	0 0	0	0	0	0	0	L	27-44
2020 T	OTALS	14-14	23	12	11 3.0	15.5	4	20	8	0	0	0	0	1	1	0	o l	0.0	0	0	Ω	Ω	O	4-12	

DANTE FOWLER JR.'S 2019 GXG REGULAR-SEASON STATISTICS (RAM	e1
DANIE FUWEEN JN. J ZUIJ DAU NEUULAN-JEAJUN JIAIIJIIUJ INAW	

						TACKL	ES			INT	ERCE	EPTI	ON	S	FU	MBI	LES		ST			MIS	SC.		
DATE	OPPONENT	P/S	TK	S	A S	(YDS	TFL	YDS	QBH	NO ,	YDS	LG	TD	PD	FF	FR `	YDS	ΤK	S A	FF	FR	S	Α	W/L	SCORE
09/08	at Panthers	S	2	2	0 2.	17.0	2	17	3	0	0	0	0	0	0	0	0	0	0 0	0	0	0	0	W	30-27
09/15	Saints	S	6	4	2 0.	0.0	1	5	0	0	0	0	0	0	0	0	0	0	0 0	0	0	0	0	W	27-9
09/22	at Browns	S	4	2	2 0.	0.0	0	0	0	0	0	0	0	1	0	0	0	0	0 0	0	0	0	0	W	20-13
09/29	Buccaneers	S	4	1	3 0.	0.0	1	3	0	0	0	0	0	0	0	0	0	0	0 0	0	0	0	0	L	40-55
10/03	at Seahawks	S	4	2	2 0.	0.0	1	0	0	0	0	0	0	0	0	0	0	0	0 0	0	0	0	0	L	29-30
10/13	49ers	S	1	0	1 0.	0.0	0	0	0	0	0	0	0	0	0	0	0	0	0 0	0	0	0	0	L	7-20
10/20	at Falcons	S	7	6	1 3.	22.0	3	17	4	0	0	0	0	1	1	0	0	0	0 0	0	0	0	0	W	37-10
10/27	Bengals	S	4	3	1 1.	5 13.5	1	9	2	0	0	0	0	0	0	0	0	0	0 0	0	0	0	0	W	24-10
11/10	at Steelers	S	2	1	1 0.	0.0	1	0	0	0	0	0	0	0	0	1	26	0	0 0	0	0	0	0	L	12-17
11/17	Bears	S	0	0	0 0.	0.0	0	0	0	0	0	0	0	0	0	0	0	0	0 0	0	0	0	0	W	17-7
11/25	Ravens	Р	4	4	0 0.	0.0	0	0	0	0	0	0	0	0	0	0	0	0	0 0	0	0	0	0	L	6-45
12/01	at Cardinals	S	2	2	0 1.	12.0	2	12	1	0	0	0	0	2	0	0	0	0	0 0	0	0	0	0	W	34-7
12/08	Seahawks	Р	4	2	2 1.	9.5	1	5	3	0	0	0	0	0	0	0	0	0	0 0	0	0	0	0	W	28-12
12/15	at Cowboys	S	6	4	2 0.	0.0	0	0	0	0	0	0	0	0	0	0	0	0	0 0	0	0	0	0	L	21-44
12/21	at 49ers	S	6	5	1 2.	5 10.0	3	8	3	0	0	0	0	1	1	0	0	0	0 0	0	0	0	0	L	31-34
12/29	Cardinals	S	2	2	0 0.	0.0	0	0	0	0	0	0	0	1	0	0	0	0	0 0	0	0	0	0	W	31-24
2019 T	OTALS	16-14	58	40	18 11.	5 84.0	16	76	16	0	0	0	0	6	2	1	26	0	0 0	0	О	0	0	9-7	

DANTE FOWLER JR.'S 2018 GXG REGULAR-SEASON STATISTICS (JAGUARS/RAMS)

					T	ACKL	ES			INT	ERCE	PTI	ONS	S	FU	MBLE:	5	ST			MIS	SC.		
DATE	OPPONENT	P/S	ΤK	S A	SK	YDS	TFL \	/DS (QBH	NO Y	'DS	LG	TD	PD	FF	FR YE	S	TK S A	FF	FR	S	Α	W/L	SCORE
09/09	at Giants									DID	NO	T PL	ΑY										W	20-15
09/16	Patriots	Р	1	1 0	1.0	8.0	0	0	0	0	0	0	0	0	1	1	0	000	0	0	0	0	W	31-20
09/23	Titans	Р	1	1 0	0.0	0.0	0	0	0	0	0	0	0	0	0	0	0	0 0 0	0	0	0	0	L	6-9
09/30	Jets	Р	0	0 0	0.0	0.0	0	0	0	0	0	0	0	0	0	0	0	000	0	0	0	0	W	31-12
10/07	at Chiefs	Р	1	1 0	0.0	0.0	0	0	0	0	0	0	0	0	0	0	0	0 0 0	0	0	0	0	L	14-30
10/14	at Cowboys	Р	1	1 0	0.0	0.0	0	0	0	0	0	0	0	0	0	0	0	0 0 0	0	0	0	0	L	7-40
10/21	Texans	Р	2	2 0	1.0	8.0	1	8	1	0	0	0	0	0	0	0	0	0 0 0	0	0	0	0	L	7-20
10/28	Eagles	Р	3	2 1	0.0	0.0	0	0	0	0	0	0	0	0	0	0	0	0 0 0	0	0	0	0	L	18-24
									Went	t from	Jag	uar	s to	Ran	ns.									
11/04	at Saints	P	1	1 0	0.0	0.0	1	4	0	0	0	0	0	1	0	0	0	0 0 0	0	0	0	0	L	35-45
11/11	Seahawks	Р	4	2 2	1.0	15.0	0	0	1	0	0	0	0	0	1	1	0	0 0 0	0	0	0	0	W	36-31
11/19	Chiefs	S	3	0 3	0.0	0.0	0	0	0	0	0	0	0	0	0	0	0	0 0 0	0	0	0	0	W	54-51
12/02	at Lions	S	5	5 0	1.0	3.0	3	11	1	0	0	0	0	0	0	0	0	0 0 0	0	0	0	0	W	30-16
12/09	at Bears	S	2	2 0	0.0	0.0	0	0	0	0	0	0	0	0	0	0	0	0 0 0	0	0	0	0	L	6-15
12/16	Eagles	S	2	1 1	0.0	0.0	0	0	0	0	0	0	0	0	0	0	0	0 0 0	0	0	0	0	L	23-30
12/23	at Cardinals	S	0	0 0	0.0	0.0	0	0	2	0	0	0	0	0	0	0	0	0 0 0	0	0	0	0	W	31-9
12/30	49ers									NOT	ON	ROS	STER	2									W	48-32
2018 T	OTALS	14-5	26	19 7	4.0	34.0	5	23	5	0	0	0	0	1	2	2	0	000	0	0	0	0	8-8	

DANTE FOWLER JR.'S 2018 GXG POSTSEASON STATISTICS (RAMS)

					Т	ACKI	LES			IN	TERC	EPT	ION	IS	FL	JMB	LES		9	ST			MIS	C		
DATE	OPPONENT	P/S	TK S	Α	SK	YDS	TFL	YDS	QBH	NO	YDS	LG	TD	PD	FF	FR	YDS	ΤK	S	Α	FF F	FR	S	Α	W/L	SCORE
01/12	Cowboys	S	3 2	1	1.0	8.0	1	8	1	0	0	0	0	0	0	0	0	0	0	0	0	0	0	0	W	30-22
01/20	at Saints	S	5 2	3	0.5	0.5	1	0	2	0	0	0	0	0	0	0	0	0	0	0	0	0	0	0	W	26-23+
02/03	Patriots									NO	10 TC	N RC	DST	ER											L	3-13
2018 T	OTALS	2-2	8 4	4	1.5	8.5	2	8	3	0	0	0	0	0	0	0	0	0	0	0	0	0	0	0	2-1	

+ - Overtime



Wide Receiver

01/22/96

HEIGHT 6'N"

WEIGHT 184 LBS

NFL EXP 4 YRS

ACQUIRED D6a '18

HOMETOWN

BATON ROUGE, LA.

LOUISIANA STATE

touchdowns; also added 19 special teams tackles during

» Recorded 232 rushing yards and one touchdown, along with 347 receiving yards on 26 catches and four receiving

Named a permanent team captain for the 2017 LSU football team. Flourished as a versatile offensive threat

» Played in all 13 games with two starts as a senior in 2017. As a wide receiver, finished third on the team in rushing

with 232 yards and one touchdown on 28 carries while averaging a team-best 8.3 yards per carry. Also finished third on the squad in receiving yards with 285 on 21 receptions and was named LSU's Special Teams Player of

and was a steady contributor on special teams

CAREER

- » Has seen action in 47 games (12 starts) with 127 receptions for 1,295 yards and five touchdowns.
- Set single-season career-highs in receptions (72), receiving yards (786) and receiving touchdowns (four) in 16 games with eight starts in 2020.
- » Recorded 21 first-down receptions on third down, the third-most in the NFC in 2020 behind only Green Bay's Davante Adams (24) and Arizona's DeAndre Hopkins (22).
- Appeared in all 16 games with four starts and registered 49 receptions, 446 receiving yards and one receiving touchdown in 2019.
- In his 2018 rookie season with the Falcons, played in 15 games recording six catches for 63 yards (10.5 average yards per catch).

» Played in 11 games with four starts as a junior, making the switch from defensive back to wide receiver. Notched six

PERSONAL

his career

- A solid athlete who played significantly on offense, defense, and special teams for Redemptorist High School in Baton Rouge
- » Majored in interdisciplinary studies.

the Year along with WR D.J. Chark.

special teams tackles on the season.

COLLEGE

» During his four-year stay in Baton Rouge, Gage played in 27 games with six starts for the Tigers.

IN THE COMMUNITY

Giving Back

» As part of the Falcons' Hometown Huddle in 2019, Gage participated in a teacher appreciation visit at the Barack & Michelle Obama Academy where players went room to room visiting with teachers and students.

TRANSACTIONS

- Selected by the Atlanta Falcons as the first of two sixth-round picks (194th overall) of the 2018 NFL Draft.
- The Falcons traded the 244th and 256th overall picks to the Los Angeles Rams for the 194th overall pick to select Gage.

RUSSELL GAGE'S NFL REGULAR SEASON RUSHING/RECEIVING STATISTICS

							RU:	SHING					
DATE	TEAM	GP	GS	NO.	YDS.	AVG.	LG	TD	NO.	YDS.	AVG.	LG	TD
2020	Falcons	16	8	72	786	10.9	35	4	2	9	4.5	11	0
2019	Falcons	16	4	49	446	9.1	19	1	4	12	3.0	6	0
2018	Falcons	15	0	6	63	10.5	22	0	0	0	0.0	0	0
NFL TO	DTALS	47	12	127	1,295	10.2	35	5	6	21	3.5	11	0

RU	ISSELL (GAGE'S	NFL RE	GULAF	SEA!	SON RE	TURN	STATIS	TICS		
		KICKOFF	RETURNS					PUNT RETU	JRNS		
	RET.	YDS.	AVG.	LG	TD	NO.	FC	YDS.	AVG.	LG	

			KICKO	FF KETUKN:	5				PUNTRE	TURNS		
DATE	TEAM	RET.	YDS.	AVG.	LG	TD	NO.	FC	YDS.	AVG.	LG	TD
2020	Falcons	0	0	0.0	0	0	0	0	0	0.0	0	0
2019	Falcons	0	0	0.0	0	0	1	0	-6	-6.0	0	0
2018	Falcons	0	0	0.0	0	0	0	0	0	0.0	0	0
NFL TO	OTALS	0	0	0.0	0	0	1	0	-6	-6.0	0	0

RUSSELL GAGE'S SINGLE-GAME HIGHS: RUSHING/RECEIVING

2 vs. Jacksonville Jaguars, Dec 22, 2019 Rush Attempts 1 at Tampa Bay Buccaneers, Jan 03, 2021 1 at Green Bay Packers, Oct 05, 2020

...2 more at 1.

11 at Tampa Bay Buccaneers, Jan 03, 2021 **Rushing Yards** 7 vs. Jacksonville Jaguars, Dec 22, 2019 6 at San Francisco 49ers, Dec 15, 2019

Longest Runs 11 at Tampa Bay Buccaneers, Jan 03, 2021 6 at San Francisco 49ers, Dec 15, 2019 4 vs. Jacksonville Jaguars, Dec 22, 2019

Receptions 9 at Tampa Bay Buccaneers, Jan 03, 2021 9 vs. Seattle Seahawks, Sep 13, 2020 8 vs. Tampa Bay Buccaneers, Nov 24, 2019 **Receiving Yards** 114 vs. Seattle Seahawks, Sep 13, 2020

91 at Tampa Bay Buccaneers, Jan 03, 2021 82 at Los Angeles Chargers, Dec 13, 2020 Longest Receptions 35 at Los Angeles Chargers, Dec 13, 2020

27 vs. Tampa Bay Buccaneers, Dec 20, 2020 27 at Minnesota Vikings, Oct 18, 2020

Receiving TDs 1 at Tampa Bay Buccaneers, Jan 03, 2021

1 vs. Tampa Bay Buccaneers, Dec 20, 2020 ...3 more at 1.

All-Purpose Yards 114 vs. Seattle Seahawks, Sep 13, 2020 102 at Tampa Bay Buccaneers, Jan 03, 2021 82 at Los Angeles Chargers, Dec 13, 2020

Punt Returns 1 vs. Los Angeles Rams, Oct 20, 2019 Special Teams Tackles 1 vs. Los Angeles Rams, Oct 20, 2019 1 at Arizona Cardinals, Oct 13, 2019

...7 more at 1.

Most TDs 1 at Tampa Bay Buccaneers, Jan 03, 2021 1 vs. Tampa Bay Buccaneers, Dec 20, 2020

...4 more at 1.

Receiving Average 16.4 at Los Angeles Chargers, Dec 13, 2020 16.3 at Minnesota Vikings, Oct 18, 2020

13.6 vs. Tampa Bay Buccaneers, Dec 20,

	RUSSELI	L GAGE'S 100-Y	ARD RECEIVIN	G GAMES (1): F	REGULAR SEAS	SON
DATE	TEAM	NO.	YDS.	AVG.	LG	TD
09/13/20	SEVHV/V/KZ	9	11//	12.7	2/	0

	RUSSE	LL G/	AGE'S 2	020 G	XG REC	GULA	R-SE/	ASON	STATI!	STICS	(FAL	CONS	i)	
				REC	EIVING				RUS	HING				
DATE	OPPONENT	P/S	NO.	YDS.	AVG.	LG	TD	NO.	YDS.	AVG.	LG	TD '	W/L	SCORE
09/13	Seahawks	S	9	114	12.7	24	0	0	0	0.0	0	0	L	25-38
09/20	at Cowboys	S	6	46	7.7	14	1	0	0	0.0	0	0	L	39-40
09/27	Bears	S	2	26	13.0	14	0	0	0	0.0	0	0	L	26-30
10/05	at Packers	P	2	22	11.0	13	0	1	-2	-2.0	-2	0	L	16-30
10/11	Panthers	Р	2	16	8.0	8	0	0	0	0.0	0	0	L	16-23
10/18	at Vikings	Р	4	65	16.3	27	0	0	0	0.0	0	0	W	40-23
10/25	Lions	Р	6	54	9.0	16	0	0	0	0.0	0	0	L	22-23
10/29	at Panthers	Р	2	25	12.5	19	0	0	0	0.0	0	0	W	25-17
11/08	Broncos	Р	2	11	5.5	8	0	0	0	0.0	0	0	W	34-27
11/22	at Saints	P	7	58	8.3	17	0	0	0	0.0	0	0	L	9-24
11/29	Raiders	S	3	34	11.3	14	0	0	0	0.0	0	0	W	43-6
12/06	Saints	P	4	51	12.8	24	1	0	0	0.0	0	0	L	16-21
12/13	at Chargers	S	5	82	16.4	35	0	0	0	0.0	0	0	L	17-20
12/20	Buccaneers	S	5	68	13.6	27	1	0	0	0.0	0	0	L	27-31
12/27	at Chiefs	S	4	23	5.8	12	0	0	0	0.0	0	0	L	14-17
01/03	at Buccaneers	S	9	91	10.1	19t	1	1	11	11.0	11	0	L	27-44
2020 T	OTALS	16-8	72	786	10.9	35	4	2	9	4.5	11	0	4-12	

RUSSELL GAGE'S 2019 GXG REGULAR-SEASON STATISTICS (FALCONS)

				RECI	EIVING				RUS	HING				
DATE	OPPONENT	P/S	NO.	YDS.	AVG.	LG	TD	NO.	YDS.	AVG.	LG	TD	W/L	SCORE
09/08	at Vikings	Р	1	13	13.0	13	0	1	-1	-1.0	-1	0	L	12-28
09/15	Eagles	Р	0	0	0.0	0	0	0	0	0.0	0	0	W	24-20
09/22	at Colts	Р	0	0	0.0	0	0	0	0	0.0	0	0	L	24-27
09/29	Titans	Р	0	0	0.0	0	0	0	0	0.0	0	0	L	10-24
10/06	at Texans	Р	1	12	12.0	12	0	0	0	0.0	0	0	L	32-53
10/13	at Cardinals	Р	1	6	6.0	6	0	0	0	0.0	0	0	L	33-34
10/20	Rams	Р	1	13	13.0	13	0	0	0	0.0	0	0	L	10-37
10/27	Seahawks	Р	7	58	8.3	17	0	0	0	0.0	0	0	L	20-27
11/10	at Saints	Р	4	23	5.8	9	0	0	0	0.0	0	0	W	26-9
11/17	at Panthers	Р	2	32	16.0	18	0	0	0	0.0	0	0	W	29-3
11/24	Buccaneers	S	8	76	9.5	19	0	0	0	0.0	0	0	L	22-35
11/28	Saints	Р	5	52	10.4	14	1	0	0	0.0	0	0	L	18-26
12/08	Panthers	S	2	17	8.5	14	0	0	0	0.0	0	0	W	40-20
12/15	at 49ers	Р	5	27	5.4	11	0	1	6	6.0	6	0	W	29-22
12/22	Jaguars	S	5	49	9.8	17	0	2	7	3.5	4	0	W	24-12
12/29	at Buccaneers	S	7	68	9.7	13	0	0	0	0.0	0	0	W	28-22+
2019 T	OTALS	16-4	49	446	9.1	19	1	4	12	3.0	6	0	7-9	

+ - Overtime

RUSSELL GAGE'S 2018 GXG REGULAR-SEASON STATISTICS (FALCONS)

				REC	EIVING				RUS	HING				
DATE	OPPONENT	P/S	NO.	YDS.	AVG.	LG	TD	NO.	YDS.	AVG.	LG	TD	W/L	SCORE
09/06	at Eagles	Р	0	0	0.0	0	0	0	0	0.0	0	0	L	12-18
09/16	Panthers						INACT	IVE					W	31-24
09/23	Saints	P	0	0	0.0	0	0	0	0	0.0	0	0	L	37-43+
09/30	Bengals	Р	0	0	0.0	0	0	0	0	0.0	0	0	L	36-37
10/07	at Steelers	P	0	0	0.0	0	0	0	0	0.0	0	0	L	17-41
10/14	Buccaneers	P	1	9	9.0	9	0	0	0	0.0	0	0	W	34-29
10/22	Giants	P	0	0	0.0	0	0	0	0	0.0	0	0	W	23-20
11/04	at Washington	P	0	0	0.0	0	0	0	0	0.0	0	0	W	38-14
11/11	at Browns	Р	0	0	0.0	0	0	0	0	0.0	0	0	L	16-28
11/18	Cowboys	P	0	0	0.0	0	0	0	0	0.0	0	0	L	19-22
11/22	at Saints	Р	0	0	0.0	0	0	0	0	0.0	0	0	L	17-31
12/02	Ravens	P	1	7	7.0	7	0	0	0	0.0	0	0	L	16-26
12/09	at Packers	P	0	0	0.0	0	0	0	0	0.0	0	0	L	20-34
12/16	Cardinals	Р	2	33	16.5	22	0	0	0	0.0	0	0	W	40-14
12/23	at Panthers	P	0	0	0.0	0	0	0	0	0.0	0	0	W	24-10
12/30	at Buccaneers	Р	2	14	7.0	7	0	0	0	0.0	0	0	W	34-32
2018 T	OTALS	15-0	6	63	10.5	22	0	0	0	0.0	0	0	7-9	

^{+ -} Overtime



- Has appeared in 21 games with four starts over three NFL seasons.
- Played in 16 games with four starts, three at right tackle and one at left guard, in 2020.
- » Appeared in five games in 2019.
- Was inactive 15 games with the Falcons during the 2018 season and did not play in the final game of the season.

COLLEGE

- » Played four seasons (2014-17) at Wesley College, focusing mainly at offensive tackle.
- Was a Gagliardi Trophy semifinalist and named First-Team All-American by the American Football Coaches

Association and the Associated Press his senior year, which he did not allow a sack and helped lead the Wolverines to the best offense in the NJAC.

» Attended the 2018 NFLPA Collegiate Bowl.

PERSONAL

- » Attended Cinnaminson High School (Cinnaminson, N.J.) where he was first introduced to football his freshman year after being recruited by head coach Mario Patrizi.
- » Was born in Liberia.

IN THE COMMUNITY

Giving Back

- » As part of the Falcons' Hometown Huddle in 2019, Gono visited Children's Healthcare of Atlanta Egleston, where players went on room-to-room visits interaction with patients and their families.
- » During Thanksgiving, Gono also participated in Falcons Feast where the Falcons offensive and defensive lines personally funded turkeys to be distributed to more than 800 families in need in the City of Atlanta.

TRANSACTIONS

» Signed by the Atlanta Falcons as a college free agent following the 2018 NFL Draft.

		М	ATT G	ONO'S NFL REGULAR SEASON STATISTICS
DATE	TEAM	GP	GS	
2020	Falcons	16	4	
2019	Falcons	5	0	
2018	Falcons	0	0	
NFL TC	TALS	21	4	

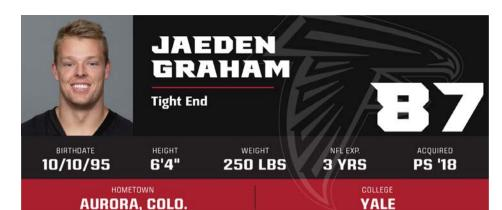
MATT GONO'S 2020 GXG REGULAR-SEASON STATISTICS (FALCONS) DATE OPPONENT P/S W/L SCORE 09/13 Seahawks L 25-38 09/20 at Cowboys Р 39-40 L 09/27 Bears 26-30 S ı 10/05 at Packers Р 16-30 L 10/11 Panthers Р L 16-23 10/18 at Vikings Р W 40-23 Р 10/25 Lions L 22-23 10/29 at Panthers Ρ W 25-17 11/08 Broncos Р W 34-27 11/22 at Saints Р L 9-24 11/29 Raiders Р w 43-6 Р 12/06 Saints L 16-21 12/13 at Chargers S L 17-20 12/20 Buccaneers S L 27-31 12/27 at Chiefs S 14-17 Р 01/03 at Buccaneers L 27-44 2020 TOTALS 16-4

	MATT	GON	NO'S 2019 GXG REGULAR-SEASON STATISTICS (FALCONS)		
DATE	OPPONENT	P/S		W/L	SCORE
09/08	at Vikings		ON INACTIVE LIST	L	12-28
09/15	Eagles		INACTIVE	W	24-20
09/22	at Colts		INACTIVE	L	24-27
09/29	Titans		INACTIVE	L	10-24
10/06	at Texans		DID NOT PLAY (NON-INJURY)	L	32-53
10/13	at Cardinals		INACTIVE	L	33-34
10/20	Rams		INACTIVE	L	10-37
10/27	Seahawks	Р		L	20-27
11/10	at Saints		INACTIVE	W	26-9
11/17	at Panthers		INACTIVE	W	29-3
11/24	Buccaneers		INACTIVE	L	22-35
11/28	Saints		INACTIVE	L	18-26
12/08	Panthers	P		W	40-20
12/15	at 49ers	Р		W	29-22
12/22	Jaguars	Р		W	24-12
12/29	at Buccaneers	Р		W	28-22+
2019 T	OTALS	5-0		7-9	

+ - Overtime		
	MATT GO	NO'S 2018 GXG REGULAR-SEASON STATISTICS (FALCONS)

DATE	OPPONENT P/S		W/L	SCORE
	at Eagles	INACTIVE		12-18
	Panthers	INACTIVE	W	31-24
09/23		INACTIVE	L	37-43+
	Bengals	INACTIVE	L	36-37
	at Steelers	INACTIVE	ı	17-41
	Buccaneers	INACTIVE	W	34-29
10/22		INACTIVE	W	23-20
11/04		INACTIVE	W	38-14
11/11	at Browns	INACTIVE	1	16-28
11/18	Cowboys	INACTIVE	L	19-22
11/22	at Saints	INACTIVE	ı	17-31
	Ravens	INACTIVE	L	16-26
12/09		INACTIVE	L	20-34
	Cardinals	INACTIVE	W	40-14
12/23	at Panthers	INACTIVE	W	24-10
	at Buccaneers	DID NOT PLAY (NON-INJURY)	W	34-32
2018 T		((0)(1)(0)(1)	7-9	2.02
+ - Over			. ,	

+ - Overtime



- Has appeared in 32 games in two seasons, recording 12 receptions for 174 yards (14.5 avg.) and one touchdown.
- Contributed on offense and special teams in 16 games, recording three receptions for 25 yards (8.3 avg.) in 2020.
- Saw action in 16 games with nine receptions for 149 yards and one touchdown and six special teams tackles in 2019.
- » Spent the 2018 season on the Falcons practice squad.

COLLEGE

- Played 22 career games at Yale University, totaling 26 receptions for 380 yards and four touchdowns - all of which came during his senior year.
- » Named First Team All-Ivy League and First Team All-ECAC in 2017.

Served as a backup tight end in 2015 and 2016, while spending most of his time on special teams during the 2014 season.

PERSONAL

- Attended Cherry Creek High School (Aurora, Colo.) where he was a six-time letter winner between football (three), baseball (one) and track (two).
- » Received First-Team All-State honors as a safety and was named a football team captain in 2013.
- Earned First-Team All-State honors in baseball and was also the captain of the track team.
- Was a state qualifier for the triple-jump, long jump, 300 hurdles and 110 hurdles.
- » Son of Jerry and Debbie Graham.

IN THE COMMUNITY

Giving Back

- » In 2019, Graham participated in a police ride-along it Atlanta where players were paired with a police officer to get a look at the life of an officer on duty.
- » He also served food during Celebrity Server Night at Mellow Mushroom in Gainesville to raise proceeds to stop child abuse.
- >> Graham competed against teammate QB Kurt Benkert at Fox Theater in Are You Smarter Than A KIPPster? to raise money for the KIPP schools.
- » Last fall, he participated in Battle of the Bases where players served as coaches and play-callers for military base flag football teams.
- » Graham also Spoke to youth and young teens on his experience of growing up with a sibling with diabetes at the Juvenile Diabetes Research Foundation's Annual Summit in Atlanta.

TRANSACTIONS

- Signed by the Atlanta Falcons as a free agent on June 2, 2018.
- Signed to the Falcons practice squad on September 2, 2018.
- » Signed by the Falcons to reserve/futures contract on December 31, 2018.

JAEDEN GRAHAM'S NFL REGULAR SEASON RUSHING/RECEIVING STATISTICS

					REC	EIVING				RU:	SHING		
DATE	TEAM	GP	GS	NO.	YDS.	AVG.	LG	TD	NO.	YDS.	AVG.	LG	TD
2020	Falcons	16	0	3	25	8.3	11	0	0	0	0.0	0	0
2019	Falcons	16	0	9	149	16.6	53	1	0	0	0.0	0	0
2018	Falcons	0	0	0	0	0.0	0	0	0	0	0.0	0	0
NEL TO	OTALS	32	0	12	174	14.5	53	1	0	0	0.0	0	0

JAEDEN GRAHAM'S SINGLE-GAME HIGHS: RUSHING/RECEIVING

4 vs. New Orleans Saints, Nov 28, 2019 Receptions 2 at Carolina Panthers, Nov 17, 2019

1 at Los Angeles Chargers, Dec 13, 2020

...5 more at 1.

Receiving Yards 53 vs. Tampa Bay Buccaneers, Nov 24, 2019 41 vs. New Orleans Saints, Nov 28, 2019

23 at Carolina Panthers, Nov 17, 2019 Longest Receptions 53 vs. Tampa Bay Buccaneers, Nov 24, 2019 Most TDs

23 vs. New Orleans Saints, Nov 28, 2019 21 at Arizona Cardinals, Oct 13, 2019

Receiving TDs 1 vs. New Orleans Saints, Nov 28, 2019 All-Purpose Yards 53 vs. Tampa Bay Buccaneers, Nov 24, 2019

41 vs. New Orleans Saints, Nov 28, 2019 23 at Carolina Panthers, Nov 17, 2019

Kickoff Returns

1 at Green Bay Packers, Oct 05, 2020 Kickoff Return Yards 13 at Green Bay Packers, Oct 05, 2020 Longest Kickoff Return 13 at Green Bay Packers, Oct 05, 2020 Special Teams Tackles 2 vs. Los Angeles Rams, Oct 20, 2019

1 vs. Tampa Bay Buccaneers, Dec 20, 2020 1 vs. Denver Broncos, Nov 08, 2020

...5 more at 1.

1 vs. New Orleans Saints, Nov 28, 2019

	JAEDEN	GRA	HAM'S	2020 (GXG RI	EGUL	AR-SI	EASON	STAT	ISTICS	(FAI	LCON	IS)	
				RECE	EIVING				RUS	HING				
DATE	OPPONENT	P/S	NO.	YDS.	AVG.	LG	TD	NO.	YDS.	AVG.	LG	TD	W/L	SCORE
09/13	Seahawks	Р	0	0	0.0	0	0	0	0	0.0	0	0	L	25-38
09/20	at Cowboys	Р	0	0	0.0	0	0	0	0	0.0	0	0	L	39-40
09/27	Bears	Р	0	0	0.0	0	0	0	0	0.0	0	0	L	26-30
10/05	at Packers	Р	0	0	0.0	0	0	0	0	0.0	0	0	L	16-30
10/11	Panthers	Р	1	7	7.0	7	0	0	0	0.0	0	0	L	16-23
10/18	at Vikings	Р	0	0	0.0	0	0	0	0	0.0	0	0	W	40-23
10/25	Lions	Р	0	0	0.0	0	0	0	0	0.0	0	0	L	22-23
10/29	at Panthers	Р	0	0	0.0	0	0	0	0	0.0	0	0	W	25-17
11/08	Broncos	Р	0	0	0.0	0	0	0	0	0.0	0	0	W	34-27
11/22	at Saints	Р	0	0	0.0	0	0	0	0	0.0	0	0	L	9-24
11/29	Raiders	Р	1	11	11.0	11	0	0	0	0.0	0	0	W	43-6
12/06	Saints	Р	0	0	0.0	0	0	0	0	0.0	0	0	L	16-21
12/13	at Chargers	Р	1	7	7.0	7	0	0	0	0.0	0	0	L	17-20
12/20	Buccaneers	Р	0	0	0.0	0	0	0	0	0.0	0	0	L	27-31
12/27	at Chiefs	Р	0	0	0.0	0	0	0	0	0.0	0	0	L	14-17
01/03	at Buccaneers	Р	0	0	0.0	0	0	0	0	0.0	0	0	L	27-44
2020 T	OTALS	16-0	3	25	8.3	11	0	0	0	0.0	0	0	4-12	

	JAEDEN	GRA	HAM'S	2019 (GXG RI	EGUL	AR-SE	ASON	STAT	ISTICS	(FAL	CON	IS)	
				REC	EIVING				RUS	HING				
DATE	OPPONENT	P/S	NO.	YDS.	AVG.	LG	TD	NO.	YDS.	AVG.	LG	TD	W/L	SCORE
09/08	at Vikings	Р	0	0	0.0	0	0	0	0	0.0	0	0	L	12-28
09/15	Eagles	Р	0	0	0.0	0	0	0	0	0.0	0	0	W	24-20
09/22	at Colts	Р	0	0	0.0	0	0	0	0	0.0	0	0	L	24-27
09/29	Titans	Р	0	0	0.0	0	0	0	0	0.0	0	0	L	10-24
10/06	at Texans	Р	0	0	0.0	0	0	0	0	0.0	0	0	L	32-53
10/13	at Cardinals	Р	1	21	21.0	21	0	0	0	0.0	0	0	L	33-34
10/20	Rams	Р	0	0	0.0	0	0	0	0	0.0	0	0	L	10-37
10/27	Seahawks	Р	1	11	11.0	11	0	0	0	0.0	0	0	L	20-27
11/10	at Saints	Р	0	0	0.0	0	0	0	0	0.0	0	0	W	26-9
11/17	at Panthers	Р	2	23	11.5	12	0	0	0	0.0	0	0	W	29-3
11/24	Buccaneers	Р	1	53	53.0	53	0	0	0	0.0	0	0	L	22-35
11/28	Saints	Р	4	41	10.3	23	1	0	0	0.0	0	0	L	18-26
12/08	Panthers	Р	0	0	0.0	0	0	0	0	0.0	0	0	W	40-20
12/15	at 49ers	Р	0	0	0.0	0	0	0	0	0.0	0	0	W	29-22
12/22	Jaguars	Р	0	0	0.0	0	0	0	0	0.0	0	0	W	24-12
12/29	at Buccaneers	Р	0	0	0.0	0	0	0	0	0.0	0	0	W	28-22+
2019 T		16-0	9	149	16.6	53	1	0	0	0.0	0	0	7-9	

^{+ -} Overtime

JAEDEN GRAHAM'S 2018 GXG REGULAR-SEASON STATISTICS (FALCONS)

				RECI	EIVING			RU:	SHING			
DATE	OPPONENT	P/S	NO.	YDS.	AVG.	LG T	NO.	YDS.	AVG.	LG	TD W/I	SCORE
09/06	at Eagles					PRACTI	CE SQUAD				L	12-18
09/16	Panthers					PRACTI	CE SQUAD				W	31-24
09/23	Saints					PRACTI	CE SQUAD				L	37-43+
09/30	Bengals					PRACTI	CE SQUAD				L	36-37
10/07	at Steelers					PRACTI	CE SQUAD				L	17-41
10/14	Buccaneers					PRACTI	CE SQUAD				W	34-29
10/22	Giants					PRACTI	CE SQUAD				W	23-20
11/04	at Washington					PRACTI	CE SQUAD				W	38-14
11/11	at Browns					PRACTI	CE SQUAD				L	16-28
11/18	Cowboys					PRACTI	CE SQUAD				L	19-22
11/22	at Saints					PRACTI	CE SQUAD				L	17-31
12/02	Ravens					PRACTI	CE SQUAD				L	16-26
12/09	at Packers					PRACTI	CE SQUAD				L	20-34
12/16	Cardinals					PRACTI	CE SQUAD				W	40-14
12/23	at Panthers					PRACTI	CE SQUAD				W	24-10
12/30	at Buccaneers					PRACTI	CE SQUAD				W	34-32
2018 T	OTALS	0-0	0	0	0.0	0 (0	0	0.0	0	0 7-9	

^{+ -} Overtime



CARFER

- » Tallied 90 total tackles (65 solo), five tackles for loss and five quarterback hits in 32 career games for the Colts, Saints and Panthers.
- » Spent the final 12 weeks of the 2020 season on the Falcons practice squad and contributed on special teams in one game as a standard practice squad elevation.
- » Notched 43 tackles (32 solo) and three quarterback hits in 15 games (four starts) as a rookie in 2016.
- Appeared in all 16 games (seven starts) for the Colts in 2017, tallying 45 total tackles (31 solo), five tackles for loss and one pass defensed.

COLLEGE

- Recorded 118 total tackles, one interception and two forced fumbles in three seasons (2013-15) at Clemson.
- » Notched 95 tackles in his final season at Clemson in 2015.

PERSONAL

» Attended Sylacuaga High School in Sylacauga, Ala.

TRANSACTIONS

- » Originally selected by the Indianapolis Colts in the second round (57th overall) of the 2016 NFL Draft.
- Waived by the Colts on Sept. 1, 2018.
- Signed by the Seattle Seahawks on Oct. 3, 2018.
- Signed by the New Orleans Saints on July 25, 2019.
- » Released by the Saints on Dec. 16, 2019.
- Claimed off waivers by the Carolina Panthers on Dec. 19, 2019.
- Released by the Panthers on Sept. 19, 2020.
- » Signed to the Atlanta Falcons practice squad on Sept. 30, 2020.

REG	ULAF	SEA!	SON C	OMPA	RISON	: DEFEI	NSIVE	- TEN	INES	SEE 1	TITAN	5		
			Т	ACKLES								١	MISC	
DATE OPP	W/L	GP/GS	TOT	SOLO	ASST	SACK	YDS.	INT	TFL	PD	QBH	TD	FF	FR
10/23/16 IND @ TEN	W	Р	1	1	0	0.0	0.0	0	0	0	0	0	0	0
11/20/16 IND vs. TEN	W	P	1	0	1	0.0	0.0	0	0	0	0	0	0	0
10/16/17 IND @ TEN	L	P	1	1	0	0.0	0.0	0	0	0	0	0	0	0
11/26/17 IND vs. TEN	L	S	1	0	1	0.0	0.0	0	0	0	0	0	0	0
TOTALS	2/2	4/1	4	2	2	0.0	0.0	0	0	0	0	0	0	0

T.J. GREEN'S NFL REGULAR SEASON DEFENSIVE STATISTICS

																_								_	_	_
							TA	CKLE	S			- IN	ITERC	EPT	IONS	5	FL	JMB	LES			ST			MIS	SC
DATE	TEAM	GP	GS	ΤK	S	Α	TFL	YDS	SK	YDS	QBH	NO	YDS	LG	TD	PD	FF	FR	YDS	ΤK	S	Α	FF	FR	S	Α
2020	Falcons	1	0	0	0	0	0	0	0.0	0.0	0	0	0	0	0	0	0	0	0	0	0	0	0	0	0	0
							W	ent fr	om C	arolin	a to A	tlant	a.													
2020	Panthers	0	0	0	0	0	0	0	0.0	0.0	0	0	0	0	0	0	0	0	0	0	0	0	0	0	0	0
2020	TOTAL	1	0	0	0	0	0	0	0.0	0.0	0	0	0	0	0	0	0	0	0	0	0	0	0	0	0	0
2019	Panthers	0	0	0	0	0	0	0	0.0	0.0	0	0	0	0	0	0	0	0	0	0	0	0	0	0	0	0
							Wen	t from	Nev	V Orle	ans to	Card	olina.													
2019	Saints	1	0	2	2	0	0	0	0.0	0.0	0	0	0	0	0	0	0	0	0	0	0	0	0	0	0	0
2019	TOTAL	1	0	2	2	0	0	0	0.0	0.0	0	0	0	0	0	0	0	0	0	0	0	0	0	0	0	0
2018	Seahawks	0	0	0	0	0	0	0	0.0	0.0	0	0	0	0	0	0	0	0	0	0	0	0	0	0	0	0
2017	Colts	16	7	42	29	13	3	4	0.0	0.0	1	0	0	0	0	1	0	0	0	3	2	1	0	0	0	0
2016	Colts	15	4	43	32	11	0	0	0.0	0.0	3	0	0	0	0	2	0	0	0	0	0	0	0	0	0	0
NFL TO	TALS	33	11	87	63	24	3	4	0.0	0.0	4	0	0	0	0	3	0	0	0	3	2	1	0	0	0	0

T.J. GREEN'S NFL POSTSEASON DEFENSIVE STATISTICS

							Т	ACKL	ES			IN	NTERC	EPT	ION	5	FL	JMB	LES			ST			MI	SC
DATE	TEAM	GP	GS	ΤK	S	Α	TFL	YDS	SK	YDS	QBH	NO	YDS	LG	TD	PD	FF	FR	YDS	TK	S	Α	FF	FR.	S	Α
2018	Seahawks	0	0	0	0	0	0	0	0.0	0.0	0	0	0	0	0	0	0	0	0	0	0	0	0	0	0	0
NFL TO	OTALS	0	0	0	0	0	0	0	0.0	0.0	0	0	0	0	0	0	0	0	0	0	0	0	0	0	0	0

T.J. GREEN'S SINGLE-GAME HIGHS: DEFENSIVE

Total Tackles

7 vs. Denver Broncos, Dec 14, 2017 7 at Minnesota Vikings, Dec 18, 2016 6 at Baltimore Ravens, Dec 23, 2017

...1 more at 6.

Passes Defensed 1 at Buffalo Bills, Dec 10, 2017

1 vs. Houston Texans, Dec 11, 2016

1 more at 1

Tackles For Loss 2 at Jacksonville Jaguars, Dec 03, 2017

1 vs. Denver Broncos, Dec 14, 2017 **Special Teams Tackles** 2 vs. Denver Broncos, Dec 14, 2017

1 vs. Houston Texans, Dec 31, 2017

T.J. GREEN'S 2020 GXG REGULAR-SEASON STATISTICS (PANTHERS/FALCONS)

TACKLES INTERCEPTIONS FUMBLES DATE OPPONENT P/S TK S A SK YDS TFL YDS QBH NO YDS LG TD PD FF FR YDS TK S A FF FR S A W/L SCORE 09/13 Raiders PRACTICE SQUAD 30-34 Went from Panthers to Falcons. 09/20 at Cowboys PRACTICE SQUAD 39-40 09/27 Bears PRACTICE SOUAD 26-30 10/05 at Packers PRACTICE SQUAD L 16-30 10/11 Panthers PRACTICE SOUAD ı 16-23 10/18 at Vikings PRACTICE SQUAD W 40-23 10/25 Lions PRACTICE SQUAD ı 22-23 10/29 at Panthers PRACTICE SQUAD W 25-17 11/08 Broncos PRACTICE SOUAD W 34-27 11/22 at Saints PRACTICE SQUAD L 9-24 11/29 Raiders PRACTICE SQUAD W 43-6 12/06 Saints PRACTICE SQUAD 16-21 12/13 at Chargers 0.0 0.0 0.0 0 0 0 0 0 0 0 0 0 0000000 ı 17-20 12/20 Buccaneers 27-31 PRACTICE SQUAD ı 12/27 at Chiefs PRACTICE SQUAD 14-17 01/03 at Buccaneers 27-44 PRACTICE SQUAD 0 0 0 0 0

T.J. GREEN'S 2019 GXG REGULAR-SEASON STATISTICS (SAINTS/PANTHERS)

				IA	CKLE.	5		IIN I	EKC	PHON	13	FUIVIB	LE2	3		IVII	3C		
DATE	OPPONENT	P/S	TK S A	SK Y	DS T	FL YC	S QB	H NO	YDS	LG TD	PD I	FF FR	YDS .	TK S A	FF F	R S	Α	W/L	SCORE
09/09	Texans							PRA	CTIC	E SQU	AD							W	30-28
09/15	at Rams							PRA	CTIC	E SQU	AD							L	9-27
09/22	at Seahawks							PRA	CTIC	E SQU	AD							W	33-27
09/29	Cowboys							PRA	CTIC	E SQU	AD							W	12-10
10/06	Buccaneers							PRA	CTIC	E SQU	AD							W	31-24
10/13	at Jaguars							PRA	CTIC	E SQU	AD							W	13-6
10/20	at Bears							PRA	CTIC	E SQU	AD							W	36-25
10/27	Cardinals							PRA	CTIC	E SQU	AD							W	31-9
11/10	Falcons							PRA	CTIC	E SQU	AD							L	9-26
11/17	at Buccaneers							PRA	CTIC	E SQU	AD							W	34-17
11/24	Panthers							PRA	CTIC	E SQU	AD							W	34-31
11/28	at Falcons							PRA	CTIC	E SQU	AD							W	26-18
12/08	49ers							PRA	CTIC	E SQU	AD							L	46-48
12/16	Colts	Р	2 2 0	0.0	0.0	0	0	0 0	0	0 0	0	0 0	0	0 0 0	0	0 0	0	W	34-7
							W	ent fror	n Sai i	nts to P	anth	ers.							
12/22	at Colts							ON	INAC	TIVEL	IST							L	6-38
12/29	Saints							ON	INAC	TIVEL	IST							L	10-42
2019 T	OTALS	1-0	220	0.0	0.0	0	0	0 0	0	0 0	0	0 0	0	0 0 0	0	0 0	0	11-5	

	T.J. GREEN	'S 2018 GXG RE	GULAR-SEASON STA	ATISTICS	(SEAHAW	KS)	
		TACKLES	INTERCEPTIONS	FUMBLES	ST N	IISC	
DATE	OPPONENT P/S	TK S A SK YDS TFL	yds qbh no yds lg td pd	FF FR YDS TI	SAFFFR:	S A W/L	SCORE
10/07	Rams		INACTIVE			L	31-33
10/14	at Raiders		INACTIVE			W	27-3
10/28	at Lions		DID NOT PLAY			W	28-14
11/04	Chargers		DID NOT PLAY			L	17-25
11/11	at Rams		DID NOT PLAY			L	31-36
11/15	Packers		DID NOT PLAY			W	27-24
11/25	at Panthers		DID NOT PLAY			W	30-27
12/02	49ers		DID NOT PLAY			W	43-16
12/10	Vikings		DID NOT PLAY			W	21-7
12/16	at 49ers		DID NOT PLAY			L	23-26+
12/23	Chiefs		NOT ON ROSTER			W	38-31
12/30	Cardinals		NOT ON ROSTER			W	27-24
2018 T	OTALS	0 0 0 0.0 0.0 0	0 0 0 0 0 0 0	0 0 0	00000	0 8-4	

^{+ -} Overtime

T.J	. GRE	EN'S 2	:018	3 G	XG	PO	STS	EΑ	SON	I S	TA	TI	STIC	:s (SE	AH	A۱	NK	(S)			
			TA	ACKL	_ES			INT	ERCE	PTI	ONS		FUME	BLES		ST			MIS	C		
DATE OPPONENT	P/S	TK S A	SK Y	/DS	TFL	YDS	QBH	NO	YDS	LG	TD F	D	FF FR	YDS	ΤK	S A	FF	FR	S	Α	W/L	SCORE
01/05 at Cowboys								NO	T ON	RO	STEF	?									L	22-24
2018 TOTALS		000	0.0	0.0	0	0	0	0	0	0	0	o	0 0	0	0	0 0	0	0	0	o	0-1	



Appeared in nine games and tallied two solo tackles on defense and four special teams tackles as a rookie in 2020.

COLLEGE

» Played in 31 games with 70 tackles, 2.5 tackles for loss,

three forced fumbles, one fumble recovery, two pass breakups and three interceptions.

Earned Honorable Mention All-Mountain West in 2017 and Honorable Mention All-Conference in 2018.

PERSONAL

- » Played cornerback and receiver in high school.
- » Majored in social science at the University of Wyoming.

TRANSACTIONS

- » Signed with the Atlanta Falcons as an undrafted college free agent on April 26, 2020.
- » Released by the Falcons on Sept. 5, 2020.
- » Signed to the Falcons practice squad on Sept. 6, 2020.
- » Released by the Falcons on Sept. 21, 2020.
- » Signed to the Falcons practice squad on Sept. 25, 2020.
- » Signed to the Falcons active roster on Oct. 13, 2020.

	TYLER	R HAL	L'S	N	Ē	L RE	GUI	LAF	l SE	ASO	IN I	DEFI	NS	SIV	E S	T F	۱TI	STI	CS						
						Т	ACKL	ES			II.	NTERC	EPT	ION:	5	FL	JMB	LES			ST			MI:	5C
DATE TEA	.M GF	GS GS	TK	S	Α	TFL	YDS	SK	YDS	QBH	NO	YDS	LG	TD	PD	FF	FR	YDS	TK	S	Α	FF	FR	S	Α
2020 Falo	ons 9	9 0	2	2	0	0	0	0.0	0.0	0	0	0	0	0	0	0	0	0	4	2	2	0	0	0	0
NEL TOTAL	ς σ	0	2	2	0	0	٥	0.0	0.0	0	0	0	0	Ω	0	0	0	٥	4	2	2	0	0	0	0

TYLER HALL'S SINGLE-GAME HIGHS: DEFENSIVE

Total Tackles 2 vs. Tampa Bay Buccaneers, Dec 20, 2020 Special Teams Tackles 1 at Kansas City Chiefs, Dec 27, 2020
1 vs. Tampa Bay Buccaneers, Dec 20, 2020
...2 more at 1.

TYLER HALL'S 2020 GXG REGULAR-SEASON STATISTICS (FALCONS) TACKLES INTERCEPTIONS FUMBLES ST MISC DATE OPPONENT P/S TK S A SK YDS TFL YDS OBH NO YDS LG TD PD FF FR YDS TK S A FF FR S A W/L SCORE PRACTICE SQUAD 09/13 Seahawks 25-38 1 PRACTICE SQUAD 39-40 09/20 at Cowbovs ı 09/27 Bears 0 26-30 0 10/05 at Packers PRACTICE SQUAD 16-30 ı 10/11 Panthers 0 0 0 0 0 0 0 0 0 0 0.0 0.0 0 0 0 1010000 16-23 L 10/18 at Vikings Р 0.0 0.0 0.0 0 0 0 0 0 0 0 0 0 0 0 0000000 W 40-23 10/25 Lions Р 0.0 0.0 0.0 0 0 0 0 0 0 0 0 0 0 0 0000000 L 22-23 10/29 at Panthers Р 0 0 0 0.0 0.0 0 0 0 0 0 0 0 0 0 0000000 W 25-17 0 0 0 0 0 0 0 0 0 10 1 0 0 0 0 34-27 11/08 Broncos 0.0 0.0 0.0 0 0 W 11/22 at Saints ON INACTIVE LIST ı 9-24 43-6 11/29 Raiders INACTIVE W 12/06 Saints INACTIVE 16-21 ı 17-20 12/13 at Chargers Р 0.0 0.0 0.0 0 0 0 0 0 0 0 0 0 0000000 L 0 12/20 Buccaneers Р 2 2 0 0.0 0.0 0 0 0 0 0 0 0 0 0 0 0 1100000 27-31

ON INACTIVE LIST

0 0 0 0 0 0 0 0 110 0 0 0

0 0 0 0 0 0 0 0 4 2 2 0 0 0 0 4-12

14-17

27-44

12/27 at Chiefs

2020 TOTALS

01/03 at Buccaneers

0.0 0.0 0.0

9-0 2 2 0 0.0 0.0 0

0 0



Has played in 127 games with 45 starts over eight NFL seasons, totaling 248 tackles (191 solo) with two tackles for loss, 19 interceptions and 33 passes defensed.

Leads all NFL safeties in fourth-quarter interceptions (eight) since 2015.

Originally selected by the Patrots in the third round (91st overall) of the 2013 Draft. Spent seven seasons in New England before being traded to the Detroit Lions in 2020.

- » Played for Rutgers Scarlet Knights from 2009-12.
- In 2012, named first-team All-Big East Conference selection at safety and participated in the NFLPA Collegiate Bowl.
- » Majored in labor studies.

PERSONAL

Prepped at Caesar Rodney High School, where he was the 2008 Gatorade State Player of the Year in Delaware.

He and his wife, Christine, have four sons: Chris, Dallas, Captain and Cole.

COLLEGE

TRANSACTIONS

Selected in the third round (91st overall) of the 2013 Draft by the Patriots.

On March 18, 2020, Lions acquired Harmon and 2020 7th round pick (235) from New England in exchange for a 2020 5th round pick (172).

REGULAR SEASON COMPARISON: DEFENSIVE - TENNESSEE TITANS TACKIES MISC SOLO DATE OPP W/L GP/GS ASST SACK YDS INT PD QBH TD FR 11/11/18 NE @ TEN 0.0 0.0 0 0 0 0 3 3 0 0 12/20/20 DET @ TEN S 10 5 5 0.0 0.0 0 0 0 0 0 0 0 TOTALS 0.0 0.0 0 8 0 0 0

	POST	SEAS	ON CO	MPAR	ISON:	DEFEN!	SIVE -	TENN	IESSE	E TII	TANS			
			٦	ACKLES								١	ИISC	
DATE OPP	W/L	GP/GS	TOT	SOLO	ASST	SACK	YDS.	INT	TFL	PD	QBH	TD	FF	FR
1/4/20 NE vs. TEN	L	Р	2	2	0	0.0	0.0	1	0	1	0	0	0	0
TOTALS	0/1	1/0	2	2	0	0.0	0.0	1	0	1	0	0	0	0

	ا	DURON H	IARM	ON	'S I	۱FI	. RI	EGU	LA	R SI	EAS	DN	DEF	EN	SI	VΕ	S 1	Αī	risi	ric	5					
							TA	CKLE:	S			IN	TERC	EPT	ION:	5	FU	МВ	LES			ST			MI:	SC
DATE	TEAM	GP	GS	TK	S	Α	TFL	YDS	SK	YDS	QBH	NO	YDS	LG	TD	PD	FF	FR	YDS	ΤK	S	Α	FF	FR	S	Α
2020	Lions	16	16	70	52	18	0	0	0.0	0.0	1	2	22	21	0	5	0	0	0	3	2	1	0	0	0	0
2019	Patriots	16	8	22	19	3	1	8	0.0	0.0	2	2	27	27	0	5	0	0	0	0	0	0	0	0	0	0
2018	Patriots	16	6	38	32	6	0	0	0.0	0.0	1	4	0	0	0	4	0	1	4	0	0	0	0	0	0	0
2017	Patriots	16	3	23	16	7	0	0	0.0	0.0	0	4	12	12	0	7	0	0	0	0	0	0	0	0	0	0
2016	Patriots	16	4	27	22	5	0	0	0.0	0.0	0	1	0	0	0	2	1	0	0	2	2	0	0	1	0	0
2015	Patriots	16	5	19	13	6	0	0	0.0	0.0	0	3	50	30	0	5	0	0	0	1	1	0	0	0	0	0
2014	Patriots	16	0	11	8	3	0	0	0.0	0.0	0	1	60	60	0	1	0	1	-1	1	0	1	0	0	0	0
2013	Patriots	15	3	31	24	7	0	0	0.0	0.0	0	2	44	42	0	4	0	0	0	0	0	0	0	0	0	0
NFL TO	TALS	127	45	241	186	55	1	8	0.0	0.0	4	19	215	60	0	33	1	2	3	7	5	2	0	1	0	0

DURON	I HAI	₹MI	ON	l'S	NF	L P	0 S 1	rse/	ASO	N D	EFE	NS	IVI	E S	TA	ΙTI	STIC	cs				
						ACKL					NTERC						LES			ST		
GP	GS	TK	S	Α	TFL	YDS	SK	YDS	QBH	NO	YDS	LG	TD	PD	FF	FR	YDS	ΤK	S	Α	FF	FF
1	0	2	2	n	0		0.0	0.0		1				1	0		0	Ω	Λ	Λ	0	(

							- 17	4CKLI	-5			II	HERC	EPI	ION:)	FL	IMR	LES			51			MI:	5C
DATE	TEAM	 iΡ	GS	ΤK	S	Α	TFL	YDS	SK	YDS	QBH	NO	YDS	LG	TD	PD	FF	FR	YDS	TK	S	Α	FF	FR	S	Α
2019	Patriots	1	0	2	2	0	0	0	0.0	0.0	0	1	0	0	0	1	0	0	0	0	0	0	0	0	0	0
2018	Patriots	3	0	0	0	0	0	0	0.0	0.0	0	0	0	0	0	0	0	0	0	0	0	0	0	0	0	0
2017	Patriots	3	1	6	4	2	0	0	0.0	0.0	0	1	8	8	0	1	0	0	0	0	0	0	0	0	0	0
2016	Patriots	3	3	6	3	3	0	0	0.0	0.0	0	1	31	31	0	1	0	0	0	0	0	0	0	0	0	0
2015	Patriots	2	2	0	0	0	0	0	0.0	0.0	0	0	0	0	0	1	0	0	0	0	0	0	0	0	0	0
2014	Patriots	3	0	1	1	0	0	0	0.0	0.0	0	1	0	0	0	1	0	0	0	0	0	0	0	0	0	0
2013	Patriots	2	0	0	0	0	0	0	0.0	0.0	0	0	0	0	0	0	0	0	0	0	0	0	0	0	0	0
NFL TC	OTALS	17	6	15	10	5	0	0	0.0	0.0	0	4	39	31	0	5	0	0	0	0	0	0	0	0	0	0

DURON HARMON'S SINGLE-GAME HIGHS: DEFENSIVE

Total Tackles 11 vs. Denver Broncos, Nov 24, 2013 10 at Tennessee Titans, Dec 20, 2020 9 vs. Minnesota Vikings, Jan 03, 2021

2 at Arizona Cardinals, Sep 27, 2020 2 at Pittsburgh Steelers, Dec 16, 2018

2 more at 2 Forced Fumbles 1 at San Francisco 49ers, Nov 20, 2016

Passes Defensed

Fumble Recoveries 1 at Jacksonville Jaguars, Sep 16, 2018 1 vs. Cincinnati Bengals, Oct 05, 2014 Tackles For Loss 1 vs. New York Jets, Sep 22, 2019

Interceptions 2 at Pittsburgh Steelers, Dec 16, 2018 1 at Jacksonville Jaguars, Oct 18, 2020 1 at Arizona Cardinals, Sep 27, 2020

...15 more at 1. Interception Return Yards 60 vs. Miami Dolphins, Dec 14, 2014

42 vs. Pittsburgh Steelers, Nov 03, 2013 30 vs. Miami Dolphins, Oct 29, 2015

Special Teams Tackles 1 vs. Washington, Nov 15, 2020 1 at Minnesota Vikings, Nov 08, 2020 5 more at 1

Special Teams Fumble Recoveries 1 vs. Houston Texans, Sep 22, 2016

DURON HARMON'S SINGLE-GAME HIGHS - POSTSEASON: DEFENSIVE

Total Tackles 5 vs. Philadelphia Eagles, Feb 04, 2018 3 at Atlanta Falcons, Feb 05, 2017

2 vs. Tennessee Titans, Jan 04, 2020 ...1 more at 2.

Passes Defensed 1 vs. Tennessee Titans, Jan 04, 2020 1 vs. Philadelphia Eagles, Feb 04, 2018 Interceptions

1 vs. Tennessee Titans, Jan 04, 2020 1 vs. Philadelphia Eagles, Feb 04, 2018 ...2 more at 1.

Interception Return Yards 31 vs. Houston Texans, Jan 14, 2017 8 vs. Philadelphia Eagles, Feb 04, 2018

...3 more at 1.

DURON HARMON'S 2020 GXG REGULAR-SEASON STATISTICS (LIONS) TACKLES INTERCEPTIONS FUMBLES DATE OPPONENT SK YDS TFL S A W/L SCORE TK SA YDS OBH NO YDS LG TD PD FF FR YDS TK S A FF FR 09/13 Bears S 5 4 1 0.0 0.0 0 0 0 0 00000 0 0 23-27 09/20 at Packers S 4 3 1 0.0 0.0 0 0 0 0 0000 0 0 0 21-42 0 1 0 09/27 at Cardinals S 5 3 2 0.0 0.0 0 0 0 21 21 0 2 0 0 0 0000 0 0 0 W 26-23 10/04 Saints 1 0.0 0.0 Λ n n n n Λ 0 Λ n 10 0 0 0 Λ 29-35 S 0 0 0 0.0 0.0 0 0 0 0 0000000 10/18 at Jaguars ς 1 1 Ω 1 Ω 0 W 34-16 10/25 at Falcons ς 3 3 0 0 0 0 0 Ω n Ω Ω Ω n 0 Ω Ω Ω 0 0000 Ω Ω Ω W 23-22 ς 3 1 2 0.0 0.0 Ω Ω Ω Ω 0 Ω 0 0 0 0 0 00000 0 0 11/01 Colts 21-41 11/08 at Vikings S 5 2 3 0.0 0.0 Λ Λ Λ Λ Λ Λ Λ 0 Λ Λ 10100 Ω Λ 20-34 11/15 Washington S 5 4 1 0.0 0.0 0 0 0 0 0 0 0 0 0 1100000 W 30-27 11/22 at Panthers S 3 0 0.0 0.0 0 0 0 0000 0 0 0 0-20 11/26 Texans 3 3 0 0.0 0.0 Ω Ω Ω 0 0 0000000 25-41 12/06 at Bears S 2 1 0.0 0.0 Ω n 0 0000 Ω Ω \٨/ 34-30 3 12/13 Packers 2 1 0.0 0.0 0 0 0 0 000000 0 24-31 S 1 0 0 0 0 0 0 0 12/20 at Titans S 10 5 5 0.0 0.0 0 0 0 0 0 0 0 0 0 0000 0 0 0 25-46 0000 12/26 Buccaneers ς 5 5 0 0.0 0.0 0 Ω Ω Ω 0 0 0 0 0 Ω 0 0 0 7-47 9 9 Vikings ς 0.0 0.0 Ω Ω Ω Ω Ω n Ω 0 O 0000 0 35-37 01/03 1 Ω Ω

89

	DURON	HARI	W O	N'S	20	19 (GXG	RE	GU	LAI	R-S	EΑ	SO	N	51	AT	IS	TICS	(P	ΑT	RI	01	[5]	
					T	ACKLI	ES			INT	ERCI	PTI	ONS	5	FU	MBLE	S	ST			MIS	SC.		
DATE	OPPONENT	P/S	TK	S A	SK	YDS	TFL \	DS C	QBH	NO .	YDS	LG	TD	PD	FF	FR Y	DS	TK S A	FF	FR	S	Α	W/L	SCORE
09/08	Steelers	Р	1	0 1	0.0	0.0	0	0	0	0	0	0	0	0	0	0	0	0 0 0	0	0	0	0	W	33-3
09/15	at Dolphins	Р	2	2 0	0.0	0.0	0	0	1	0	0	0	0	1	0	0	0	0 0 0	0	0	0	0	W	43-0
09/22	Jets	Р	2	2 0	0.0	0.0	1	8	0	0	0	0	0	1	0	0	0	0 0 0	0	0	0	0	W	30-14
09/29	at Bills	Р	0	0 0	0.0	0.0	0	0	0	0	0	0	0	0	0	0	0	0 0 0	0	0	0	0	W	16-10
10/06	at Washington	S	2	1 1	0.0	0.0	0	0	0	0	0	0	0	0	0	0	0	0 0 0	0	0	0	0	W	33-7
10/10	Giants	Р	2	1 1	0.0	0.0	0	0	0	1	27	27	0	1	0	0	0	0 0 0	0	0	0	0	W	35-14
10/21	at Jets	S	0	0 0	0.0	0.0	0	0	0	1	0	0	0	1	0	0	0	0 0 0	0	0	0	0	W	33-0
10/27	Browns	P	2	2 0	0.0	0.0	0	0	0	0	0	0	0	0	0	0	0	0 0 0	0	0	0	0	W	27-13
11/03	at Ravens	Р	2	2 0	0.0	0.0	0	0	0	0	0	0	0	0	0	0	0	0 0 0	0	0	0	0	L	20-37
11/17	at Eagles	P	1	1 0	0.0	0.0	0	0	0	0	0	0	0	0	0	0	0	0 0 0	0	0	0	0	W	17-10
11/24	Cowboys	S	2	2 0	0.0	0.0	0	0	1	0	0	0	0	0	0	0	0	0 0 0	0	0	0	0	W	13-9
12/01	at Texans	S	1	1 0	0.0	0.0	0	0	0	0	0	0	0	0	0	0	0	0 0 0	0	0	0	0	L	22-28
12/08	Chiefs	S	1	1 0	0.0	0.0	0	0	0	0	0	0	0	0	0	0	0	0 0 0	0	0	0	0	L	16-23
12/15	at Bengals	S	1	1 0	0.0	0.0	0	0	0	0	0	0	0	0	0	0	0	0 0 0	0	0	0	0	W	34-13
12/21	Bills	S	1	1 0	0.0	0.0	0	0	0	0	0	0	0	0	0	0	0	0 0 0	0	0	0	0	W	24-17

16-8 22 19 3 0.0 0.0 1 8 2 2 27 27 0 5 0 0 0 0 0 0 0 0 0 0 12-4

0 0 0 0 0 1 0 0 0 000 0 0 0 L

				ula a			•				-						-	<u> </u>						
	DURON	HAHI	MUI	N.2 ZI	118	5.(5 HL	:6U	LAL	t-51	E/A\	54	М	5	ΑT	15	TIU	5	Ш	A	н	ш	15 J	
					ΓACKL	ES			INT	ERCE	PTI	ON	S	FU	MBL	ES		ST			MI:	SC		
DATE	OPPONENT	P/S	TK	S A SI	YDS	TFL	YDS	QBH	NO	YDS	LG	TD	PD	FF	FR Y	'DS	ΤK	S A	FF	FR	S	Α	W/L	SCORE
09/09	Texans	Р	3	2 1 0.0	0.0	0	0	0	0	0	0	0	0	0	0	0	0	0 0	0	0	0	0	W	27-20
09/16	at Jaguars	Р	2	2 0 0.0	0.0	0	0	0	0	0	0	0	0	0	1	4	0	0 0	0	0	0	0	L	20-31
09/23	at Lions	S	8	7 1 0.0	0.0	0	0	0	0	0	0	0	0	0	0	0	0	0 0	0	0	0	0	L	10-26
09/30	Dolphins	Р	0	0.0 0.0	0.0	0	0	0	0	0	0	0	0	0	0	0	0	0 0	0	0	0	0	W	38-7
10/04	Colts	Р	2	1 1 0.0	0.0	0	0	0	0	0	0	0	0	0	0	0	0	0 0	0	0	0	0	W	38-24
10/14	Chiefs	Р	3	3 0 0.0	0.0	0	0	0	1	0	0	0	1	0	0	0	0	0 0	0	0	0	0	W	43-40
10/21	at Bears	S	1	1 0 0.0	0.0	0	0	0	0	0	0	0	0	0	0	0	0	0 0	0	0	0	0	W	38-31
10/29	at Bills	Р	0	0.0 0.0	0.0	0	0	0	0	0	0	0	0	0	0	0	0	0 0	0	0	0	0	W	25-6
11/04	Packers	Р	3	2 1 0.0	0.0	0	0	0	0	0	0	0	0	0	0	0	0	0 0	0	0	0	0	W	31-17
11/11	at Titans	S	3	3 0 0.0	0.0	0	0	0	0	0	0	0	0	0	0	0	0	0 0	0	0	0	0	L	10-34
11/25	at Jets	Р	5	4 1 0.0	0.0	0	0	1	0	0	0	0	0	0	0	0	0	0 0	0	0	0	0	W	27-13
12/02	Vikings	Р	1	1 0 0.0	0.0	0	0	0	1	0	0	0	1	0	0	0	0	0 0	0	0	0	0	W	24-10
12/09	at Dolphins	S	2	2 0 0.0	0.0	0	0	0	0	0	0	0	0	0	0	0	0	0 0	0	0	0	0	L	33-34
12/16	at Steelers	S	1	1 0 0.0	0.0	0	0	0	2	0	0	0	2	0	0	0	0	0 0	0	0	0	0	L	10-17
12/23	Bills	Р	1	1 0 0.0	0.0	0	0	0	0	0	0	0	0	0	0	0	0	0 0	0	0	0	0	W	24-12
12/30	Jets	S	3	2 1 0.0	0.0	0	0	0	0	0	0	0	0	0	0	0	0	0 0	0	0	0	0	W	38-3
2018 T	OTALS	16-6	38	32 6 0.0	0.0	0	0	1	4	0	0	0	4	0	1	4	0	0 0	0	0	0	0	11-5	

2 2 0 0.0 0.0 0

0

																		-						
DUR	DN HA	MH		1'5	201	9	GXC	; PO	ST	5 3 4	51	IN	51	ΓA	Ш	ш	:5	(F	ΑΊ	Ш	UT	넌		
				T.	ACKL	ES			INT	TERCI	PTI	ONS	5	FU	MBL	.ES		S	Γ		MIS	SC.		
DATE OPPONENT	P/S	TK S	5 A	SK	YDS	TFL	YDS	QBH	NO	YDS	LG	TD I	PD	FF	FR `	YDS	ΤK	S A	FF	FR	S	Α	W/L	SCORE
01/04 Titans	Р	2 2	2 0	0.0	0.0	0	0	0	1	0	0	0	1	0	0	0	0	0 0	0	0	0	0	L	13-20
2019 TOTALS	1-0	2 2	2 0	0.0	0.0	0	0	0	1	0	0	0	1	0	0	0	0	0 0	0	0	0	0	0-1	
niipi	DN HA	DM	ΠN	ı'c	201	Ω	GYC	: Dr	ST	SE/	er	INI	G 1	гΔ	TIG	TIT	26	ſD	Δ٦	101	ΩТ	œ1		
Don	- IV III-	11111	<u></u>															_		ш				
					ACKL					ΓERCI			4	_	MBI			S			MIS	sC_		
DATE OPPONENT	P/S	TK S	S A	SK	YDS	TFL	YDS	QBH	NO	YDS	LG	TD	PD	FF	FR '	YDS	ΤK	S A	FF	FR	S	Α	W/L	SCOR
01/13 Chargers	Р	0.0	0 0	0.0	0.0	0	0	0	0	0	0	0	0	0	0	0	0	0 0	0	0	0	0	W	41-28
01/20 at Chiefs	Р	0.0	0 0	0.0	0.0	0	0	0	0	0	0	0	0	0	0	0	0	0 0	0	0	0	0	W	37-31+
02/03 at Rams	Р	0 0	0 0	0.0	0.0	0	0	0	0	0	0	0	0	0	0	0	0	0 0	0	0	0	0	W	13-3
2010 TOTALC	3-0	0.0	٠ ۸	0.0	0.0	0	0	Λ	0	0	0	0	Δ	0	0	0	0	0 0		Λ	0	O	3-0	
2018 TOTALS	3-0	0 0	ט כ	U.U	U.U	U	U	U	0	U	U	0	U	U	0	O	U	U	, 0	0	_	0	3-0	

12/29 Dolphins

2019 TOTALS



ERIK Harris

Safety

23

04/02/90

HEIGHT

WEIGHT 220 LBS NFL EXP. 5 YRS ACQUIRED FA '21

HOMETOWN

NEW OXFORD, PA.

touchdown in 42 games.

CAREER

- » Appeared in 65 career games (29 starts) and recorded 167 total tackles (131 solo), 20 passes defensed, five interceptions, four tackles for loss and 23 special teams tackles over five seasons.
- Tallied 56 total tackles (40 solo), five passes defensed and five special teams tackles in 14 games (11 starts) for the Raiders in 2020.
- » Notched a career-high 68 total tackles (59 solo), three interceptions - including two returned for touchdowns eight passes defensed and six special teams tackles in 16 games with 14 starts in 2019.
- Finished with 43 total tackles (32 solo), seven passes defensed, two interceptions, two tackles for loss and six special teams tackles in 16 games (four starts) in 2018.
- Began his NFL career with the New Orleans Saints, appearing in four games in 2016.
- Played three seasons (2013-15) with the Hamilton Tiger Cats of the Canadian Football League and recorded 79 total tackles, three interceptions, 3.0 sacks, four fumble recoveries and three receptions for 67 yards with one

COLLEGE

- Started 37 of 52 career games over four seasons (2009-12) at California (Pa.) College.
- Selected to the Don Hansen Bowl and was All-PSAC West Second Team after starting all 13 games at defensive back, while also serving as punter.

CALIFORNIA (PA)

- » Recorded 71 total tackles (37 solo), 8.5 tackles for loss, 3.0 sacks and three interceptions as a senior.
- Finished with 61 total tackles (33 solo), five tackles for loss, three interceptions and three passes defensed as a junior.

PERSONAL

- » Attended New Oxford (Pa.) High School where he was team captain and 2008 All-Times Athlete of the Year
- » Inducted into New Oxford's Sports Hall of Fame in 2017.

TRANSACTIONS

- Signed by the New Orleans Saints as a reserve/future free agent on Feb. 2, 2016.
- » Waived by the Saints on Sept. 1, 2017.
- Signed by the Oakland Raiders as a free agent on Sept. 5, 2017.
- » Re-signed by the Raiders as an exclusive rights free agent on April 9, 2018.
- » Signed by the Atlanta Falcons as an unrestricted free agent on March 19, 2021.

REC	BULA	R SEA	SON (COMPA	RISON	l: DEFE	NSIVE	- TEI	NNES	SEE .	TITAN	5		
			Ī	ACKLES								I	MISC	
DATE OPP	W/L	GP/GS	TOT	SOLO	ASST	SACK	YDS.	INT	TFL	PD	QBH	TD	FF	FR
12/8/19 OAK vs. TEN	L	S	7	7	0	0.0	0.0	0	0	0	0	0	0	0
TOTALS	0/1	1/1	7	7	0	0.0	0.0	0	0	0	0	0	0	0

		ERIK H	IARR	IS'	NF	LF	REG	ULF	AR !	SEA	SON	l Di	EFEI	NSI	VE	S	ГА	TIS	STIC	:5						
							TΑ	CKLE	S			IN	ITERC	EPT	ION:	S	FL	JME	LES			ST			MI:	SC
DATE	TEAM	GP	GS	ΤK	S	Α	TFL	YDS	SK	YDS	QBH	NO	YDS	LG	TD	PD	FF	FR	YDS	ΤK	S	Α	FF	FR	S	Α
2020	Raiders	14	11	56	40	16	1	1	0.0	0.0	1	0	0	0	0	5	1	0	0	5	4	1	0	0	0	0
2019	Raiders	16	14	68	59	9	1	1	0.0	0.0	0	3	145	59	2	8	0	0	0	6	5	1	0	0	0	0
2018	Raiders	16	4	43	32	11	2	3	0.0	0.0	1	2	22	21	0	7	0	0	0	6	4	2	0	0	0	0
2017	Raiders	15	0	0	0	0	0	0	0.0	0.0	0	0	0	0	0	0	0	0	0	5	4	1	0	0	0	0
2016	Saints	4	0	0	0	0	0	0	0.0	0.0	0	0	0	0	0	0	0	0	0	1	1	0	0	0	0	0
NFL TC	TALS	65	29	167	131	36	4	5	0.0	0.0	2	5	167	59	2	20	1	0	0	23	18	5	0	0	0	0

ERIK HARRIS' SINGLE-GAME HIGHS: DEFENSIVE

Total Tackles

10 vs. Detroit Lions, Nov 03. 2019 8 vs. Buffalo Bills, Oct 04, 2020

7 vs. Tampa Bay Buccaneers, Oct 25, 2020 ...4 more at 7.

Passes Defensed 3 vs. Los Angeles Chargers, Nov 07, 2019 2 at Cincinnati Bengals, Dec 16, 2018 2 vs. Indianapolis Colts, Oct 28, 2018

Forced Fumbles 1 vs. Tampa Bay Buccaneers, Oct 25, 2020 Tackles For Loss 1 vs. Los Angeles Chargers, Dec 17, 2020 1 vs. Detroit Lions, Nov 03, 2019

...2 more at 1.

Interceptions

Special Teams Tackles

2 vs. Los Angeles Chargers, Nov 07, 2019 1 at Indianapolis Colts, Sep 29, 2019 1 vs. Denver Broncos, Dec 24, 2018

...1 more at 1.

Interception Return Yards 115 vs. Los Angeles Chargers, Nov 07, 2019 30 at Indianapolis Colts, Sep 29, 2019 21 vs. Denver Broncos, Dec 24, 2018 2 vs. New Orleans Saints, Sep 21, 2020 2 at Los Angeles Chargers, Oct 07, 2018 1 vs. Kansas City Chiefs, Nov 22, 2020

...18 more at 1.

ERIK HARRIS' 2020 GXG REGULAR-SEASON STATISTICS (RAIDERS) TACKLES INTERCEPTIONS FUMBLES ST MISC DATE OPPONENT P/S TK S A SK YDS TFL YDS QBH NO YDS LG TD PD FF FR YDS TK S A FF FR S A W/L SCORE 09/13 at Panthers Р 2 3 0.0 0.0 W 34-30 5 0 Λ 0 Λ 0 0 0 0 0 0 0000000 09/21 Saints 2200000 ς 3 3 0 0 0 0 0 Λ Λ Λ Λ Λ Λ Λ 1 0 Λ Λ \٨/ 34-24 4 0 0.0 0.0 0 0 0 0 0 0 0 0 0 0 0000000 20-36 09/27 at Patriots S 4 0 L 10/04 Bills ς 6 2 0.0 0.0 0 O 0 0 Ω Ω 0 0 Ω 0 0 110000 0 23-30 10/11 at Chiefs S 3 3 0 0.0 0.0 0 0 0 0 0 0 0 1 0 0 0 0000 0 0 0 W 40-32 10/25 Buccaneers 1 0.0 0.0 0 0 0 0 0 1 0 0000 0 0 20-45 11/01 at Browns S 2 1 1 0.0 0.0 0 0 0 0 0 0 0 0 0 Λ 0 0000000 W 16-6 11/08 at Chargers И 2 2 0.0 0.0 0 0 0 0 0 0 0 0 0 0000000 W 31-26 ς Ω Ω S 5 2 3 0.0 0.0 0 0 0 0 0 0 0 1 0 0 0 1100000 W 37-12 11/15 Broncos Р 11/22 Chiefs 2 2 0 0 0 0 0 Ω Ω Ω Ω Ω Ω Ω 0 0 0 Ω 10 1 0 0 0 0 1 31-35 11/29 at Falcons Р 0 0 0 0.0 0.0 Λ 0 0 0 0 0 0 0 0 0 0 0000000 ī 6-43 0000000 12/06 at Jets ς 5 5 0 0.0 0.0 Λ Λ 1 Λ 0 0 1 0 Ω Ω \٨/ 31-28 12/13 Colts S 4 0 4 0.0 0.0 0 0 0 0 0 0 1 0 0 0 0000000 L 27-44 12/17 Chargers ς 4 0 0.0 0.0 0 Ω Ω Ω 0 0 0 0 0000000 27-30+ 12/26 Dolphins RESERVE/COVID-19 25-26 01/03 at Broncos RESERVE/COVID-19 \٨/ 32-31 14-11 56 40 16 0.0 0.0 2020 TOTALS 0 0 0 5 1 0 0 5 4 1 0 0 0 0 8-8

^{+ -} Overtime

	ERIF	CHAR	RIS	6' 2019	GX	G I	REGU	LAI	R-9	SEA	SC	IN	Si	ΓA	TIS	Ш	cs (I	RA	ID	ER	S)		
				TA	ACKLE	S			INT	ERCI	PTI	ON:	S	FU	MBLE	S	S	Т		MI	SC		
DATE	OPPONENT	P/S	TK	S A SK	YDS ⁻	ΓFL	YDS QE	ИΗ	10 ,	YDS	LG	TD	PD	FF	FR YE	OS	TK S	A F	F FR	S	Α	W/L	SCORE
09/09	Broncos	Р	0	0.0 0.0	0.0	0	0	0	0	0	0	0	0	0	0	0	0 0	0 (0 0	0	0	W	24-16
09/15	Chiefs	S	2	2 0 0.0	0.0	0	0	0	0	0	0	0	0	0	0	0	0 0	0 (0 0	0	0	L	10-28
09/22	at Vikings	Р	5	4 1 0.0	0.0	0	0	0	0	0	0	0	0	0	0	0	1.1	0 (0 0	0	0	L	14-34
09/29	at Colts	S	7	6 1 0.0	0.0	0	0	0	1	30	30	1	1	0	0	0	0 0	0 (0	0	0	W	31-24
10/06	Bears	S	6	6 0 0.0	0.0	0	0	0	0	0	0	0	1	0	0	0	0 0	0 (0 0	0	0	W	24-21
10/20	at Packers	S	3	3 0 0.0	0.0	0	0	0	0	0	0	0	0	0	0	0	1.1	0 (0 0	0	0	L	24-42
10/27	at Texans	S	5	5 0 0.0	0.0	0	0	0	0	0	0	0	1	0	0	0	0 0	0 (0 0	0	0	L	24-27
11/03	Lions	S	10	8 2 0.0	0.0	1	1	0	0	0	0	0	1	0	0	0	1.1	0 (0 0	0	0	W	31-24
11/07	Chargers	S	1	0 1 0.0	0.0	0	0	0	2	115	59	1	3	0	0	0	1.1	0 (0 0	0	0	W	26-24
11/17	Bengals	S	4	4 0 0.0	0.0	0	0	0	0	0	0	0	1	0	0	0	0 0	0 (0 0	0	0	W	17-10
11/24	at Jets	S	6	4 2 0.0	0.0	0	0	0	0	0	0	0	0	0	0	0	1.1	0 (0 0	0	0	L	3-34
12/01	at Chiefs	S	6	5 1 0.0	0.0	0	0	0	0	0	0	0	0	0	0	0	0 0	0 (0 0	0	0	L	9-40
12/08	Titans	S	7	7 0 0.0	0.0	0	0	0	0	0	0	0	0	0	0	0	0 0	0 (0 0	0	0	L	21-42
12/15	Jaguars	S	1	0 1 0.0	0.0	0	0	0	0	0	0	0	0	0	0	0	0 0	0 (0	0	0	L	16-20
12/22	at Chargers	S	1	1 0 0.0	0.0	0	0	0	0	0	0	0	0	0	0	0	0 0	0 (0 0	0	0	W	24-17
12/29	at Broncos	S	4	4 0 0.0	0.0	0	0	0	0	0	0	0	0	0	0	0	10	1 (0	0	0	L	15-16
2019 T	OTALS	16-14	68	59 9 0.0	0.0	1	1	0	3	145	59	2	8	0	0	0	6 5	1 (0	0	0	7-9	

ERIK HARRIS' 2018 GXG REGULAR-SEASON STATISTICS (RAIDERS)

				TA	ACKL	ES			INT	ERCI	PTI	ON:	5	FUI	MBLES	ST		ı	MIS	С		
DATE	OPPONENT	P/S	TK	S A SK	YDS	TFL '	YDS Q	вн	NO I	/DS	LG	TD	PD	FF	FR YDS	TK S A	FF F	R	S	Α	W/L	SCORE
09/10	Rams	Р	0	0.0 0.0	0.0	0	0	0	0	0	0	0	0	0	0 0	0 0 0	0	Э	0	0	L	13-33
09/16	at Broncos	Р	4	4 0 0.0	0.0	1	1	0	0	0	0	0	0	0	0 0	000	0	Э	0	0	L	19-20
09/23	at Dolphins	Р	2	2 0 0.0	0.0	0	0	0	0	0	0	0	0	0	0 0	000	0	С	0	0	L	20-28
09/30	Browns	Р	1	1 0 0.0	0.0	0	0	0	0	0	0	0	0	0	0 0	101	0	Э	0	0	W	45-42+
10/07	at Chargers	Р	4	3 1 0.0	0.0	1	2	0	0	0	0	0	0	0	0 0	2 1 1	0	Э	0	0	L	10-26
10/14	Seahawks	Р	2	2 0 0.0	0.0	0	0	0	0	0	0	0	1	0	0 0	000	0	Э	0	0	L	3-27
10/28	Colts	S	6	6 0 0.0	0.0	0	0	1	0	0	0	0	2	0	0 0	000	0	Э	0	0	L	28-42
11/01	at 49ers	Р	3	3 0 0.0	0.0	0	0	0	0	0	0	0	0	0	0 0	000	0	Э	0	0	L	3-34
11/11	Chargers	Р	1	1 0 0.0	0.0	0	0	0	0	0	0	0	0	0	0 0	000	0	Э	0	0	L	6-20
11/18	at Cardinals	Р	0	0 0 0.0	0.0	0	0	0	0	0	0	0	0	0	0 0	1 1 0	0	Э	0	0	W	23-21
11/25	at Ravens	Р	1	1 0 0.0	0.0	0	0	0	0	0	0	0	1	0	0 0	000	0	Э	0	0	L	17-34
12/02	Chiefs	Р	0	0 0 0.0	0.0	0	0	0	0	0	0	0	0	0	0 0	000	0	Э	0	0	L	33-40
12/09	Steelers	Р	7	3 4 0.0	0.0	0	0	0	0	0	0	0	0	0	0 0	1 1 0	0	Э	0	0	W	24-21
12/16	at Bengals	S	2	2 0 0.0	0.0	0	0	0	1	1	1	0	2	0	0 0	110	0	Э	0	0	L	16-30
12/24	Broncos	S	7	2 5 0.0	0.0	0	0	0	1	21	21	0	1	0	0 0	000	0	Э	0	0	W	27-14
12/30	at Chiefs	S	3	2 1 0.0	0.0	0	0	0	0	0	0	0	0	0	0 0	000	0	О	0	0	L	3-35
2018 T	OTALS	16-4	43	32 11 0.0	0.0	2	3	1	2	22	21	0	7	0	0 0	642	0	٦ĺ	0	O	4-12	

^{+ -} Overtime



JOSH HARRIS

Long Snapper

47

BIRTHDATE 04/27/89

HEIGHT

240 LBS

NFL EXP.

9 YRS

CFA '12

HOMETOWN

CARROLLTON, GA.

AUBURN
downed inside the 20

CAREER

- » Has played in 139 games, serving as the Falcons long snapper on placekicks and punts.
- Snapped for a franchise-record 37 made field goals on 39 attempts and had one special teams tackle in 16 games in 2020.
- Saw action in all 16 games as the long snapper on placekicks and punts in 2019. The Falcons converted 34of-38 field goal attempts and 29 PATs. The Falcons punted 52 times with a 42.5 average, three touchbacks and 22 punts downed inside the 20 in 16 games.
- » In 2018, snapped for K Matt Bryant and P Matt Bosher on placekicks and punts. Bryant converted on a perfect 13 of his 13 field goal attempts while adding 20 PATs when Harris was snapping; Was placed on the Injured Reserve after suffering an injury during Week 12 against the Baltimore Ravens, missing the rest of season.
- In 2017, snapped for K Matt Bryant and P Matt Bosher on placekicks and punts. Bryant has converted 34 of his 39 field goal attempts while adding 35 PATs. Bosher has punted 53 times for 2,379 yards with a 44.9-yard average (40.58 net) this season.
- » Snapped for K Matt Bryant as he became the fourth player in NFL history to hit two 50+ yard field goals in a postseason game.
- » Snapped for K Matt Bryant and P Matt Bosher on placekicks and punts in 2016. Bryant converted 34-of-37 field goal attempts, including a 59-yard long, while adding 56 PATs and leading the league with 158 total points. Bosher punted 44 times for 2,060 yards with a 46.8 average (41.6 net) one touchback and 21 kicks downed inside the 20 in 15 games.
- » Snapped for K Matt Bryant, K Shayne Graham, and P Matt Bosher on all placekicks and punts in 2015. Bryant and Graham combined to hit 25-of-31 field goals and 34-of-34 PATs. Bosher averaged 47.2 yards per punt with 24 kicks

- Served as the Falcons long snapper on field goals, PATs, and punts in all 16 games in 2014. Snapped for K Matt Bryant who connected on 29 of 32 field goal attempts, including an NFL best seven kicks from 50-yards-or-
- Played in all 16 games in 2013. Snapped for P Matt Bosher who boasted a 46.6-yard punting average while breaking his own franchise record and ranking sixth in the NFL with a 41.1-yard net punting average. Snapped for K Matt Bryant who connected on 24 of 27 field goal attempts. Bryant's 88.9 field goal percentage was the third highest of his career and his best mark since making a career-high 93.1 percent of his kicks in 2013.
- Played in all 16 games during his rookie season, serving as the Falcons long snapper on place kicks and punts. Snapped for K Matt Bryant who connected 33 of 38 field goal attempts (86.8 percent) in 2012, including all four of his attempts of 50 yards or longer. Also connected on all 44 of his extra point attempts and scored 143 points.

COLLEGE

- Served as Auburn's long snapper on field goals, punts and PATs for the last three seasons, including 2010 when the Tigers won the BCS National Championship.
- The Carrollton, GA native was an SEC Academic Honor Roll selection in 2008 and 2009.

PERSONAL

- » A native of Carrollton, GA. Began his career at Auburn as a walk-on before earning a scholarship. Named the National Sigma Nu Athlete of the Year in 2011.
- » Majored in Political Science.

IN THE COMMUNITY

Giving Back

- The eight-year veteran has been heavily involved within the community throughout his career with the Falcons. Whether it's serving food at homeless shelters, visiting hospitals and schools or volunteering at local organizations, the Carrollton, Ga. native is one of the most active players throughout Atlanta.
- » In 2019, Harris visited patients with neuromuscular conditions such as spinal cord and brain injuries at the Shepherd Center.
- » Prior to a Week 7 game against the Cardinals, Harris and a group of teammates visited Luke Air Force Base in Arizona where players participated in military simulations on base and took part in a meet and greet with service members.
- Last year, Harris and a small group of teammates hosted a Thanksgiving Dinner for homeless women at the Atlanta Mission.
- » Harris also participated in First Down for Fighters, an event to honor cancer survivors and fighters for their battle and all they do to give back to their community.

TRANSACTIONS

- » Signed by the Falcons as a college free agent on April 30, 2012.
- » Signed a three-year contract extension on November 2, 2018.
- » Placed on the Injured Reserve on December 4, 2018.

		JOSH I	HARRIS' NFL REGULAR SEASON STATISTICS
DATE	TEAM	GP	
2020	Falcons	16	
2019	Falcons	16	
2018	Falcons	11	
2017	Falcons	16	
2016	Falcons	16	
2015	Falcons	16	
2014	Falcons	16	
2013	Falcons	16	
2012	Falcons	16	
NFL TC	TALS	139	

			JOSH HARRIS' NFL POSTSEASON STATISTICS
DATE	TEAM	GP	
2017	Falcons	2	
2016	Falcons	3	
2012	Falcons	2	
NFL TO	TALS	7	

		JOSH	HARR	lis'	N	F	L RI	EGU	LAF	ł SE	ASC	IN I	DEFI	EN!	SIV	E S	6T/	ATI	ISTI	CS						
							Т	ACKL	ES			IN	ITERC	EPT	ION:	S	FU	ІМВ	LES			ST			MIS	5C
DATE	TEAM	GF	GS GS	TK	S	Α	TFL	YDS	SK	YDS	QBH	NO	YDS	LG	TD	PD	FF	FR	YDS	ΤK	S	Α	FF	FR	S	Α
2020	Falcons	16	0	0	0	0	0	0	0.0	0.0	0	0	0	0	0	0	0	0	0	1	0	1	0	0	0	0
2019	Falcons	16	0	0	0	0	0	0	0.0	0.0	0	0	0	0	0	0	0	0	0	2	1	1	0	0	0	0
2018	Falcons	1	0	0	0	0	0	0	0.0	0.0	0	0	0	0	0	0	0	0	0	0	0	0	0	0	0	0
2017	Falcons	16	0	0	0	0	0	0	0.0	0.0	0	0	0	0	0	0	0	0	0	2	1	1	0	0	0	0
2016	Falcons	16	0	0	0	0	0	0	0.0	0.0	0	0	0	0	0	0	0	0	0	3	3	0	0	0	0	0
2015	Falcons	16	0	0	0	0	0	0	0.0	0.0	0	0	0	0	0	0	0	0	0	3	3	0	0	0	0	0
2014	Falcons	16	0	0	0	0	0	0	0.0	0.0	0	0	0	0	0	0	0	0	0	5	3	2	0	0	0	0
2013	Falcons	16	0	0	0	0	0	0	0.0	0.0	0	0	0	0	0	0	0	0	0	2	0	2	0	0	0	0
2012	Falcons	16	0	0	0	0	0	0	0.0	0.0	0	0	0	0	0	0	0	0	0	3	3	0	0	0	0	0
NFL TC	DTALS	139	0	0	0	0	0	0	0.0	0.0	0	0	0	0	0	0	0	0	0	21	14	7	0	0	0	0

		Josi	на	RR	15	۱,	IFL	PO!	STS	EAS	ON	DE	FEN	SIV	/E 9	5T <i>i</i>	ATI	IS 1	rics	;						
							Т	ACKL	ES			IN	ITERC	EPT	ION	5	FL	JMB	LES			ST			MIS	SC
DATE	TEAM	GP	GS	ΤK	S	Α	TFL	YDS	SK	YDS	QBH	NO	YDS	LG	TD	PD	FF	FR	YDS	ΤK	S	Α	FF	FR	S	Α
2017	Falcons	2	0	0	0	0	0	0	0.0	0.0	0	0	0	0	0	0	0	0	0	0	0	0	0	0	0	0
2016	Falcons	3	0	0	0	0	0	0	0.0	0.0	0	0	0	0	0	0	0	0	0	0	0	0	0	0	0	0
2012	Falcons	2	0	0	0	0	0	0	0.0	0.0	0	0	0	0	0	0	0	0	0	0	0	0	0	0	0	0
NFL TO	TALS	7	0	0	0	0	0	0	0.0	0.0	0	0	0	0	0	0	0	0	0	0	0	0	0	0	0	0

JOSH HARRIS' 2020 GXG REGULAR-SEASON STATISTICS (FALCONS) DATE OPPONENT W/L SCORE 09/13 Seahawks L 25-38 09/20 at Cowboys Р 39-40 L 09/27 Bears Р 26-30 ı 10/05 at Packers Р L 16-30 10/11 Panthers Р 1 16-23 10/18 at Vikings Р W 40-23 Р 22-23 10/25 Lions L 10/29 at Panthers Ρ W 25-17 11/08 Broncos Р W 34-27 11/22 at Saints Р L 9-24 11/29 Raiders Р w 43-6 Р 12/06 Saints L 16-21 12/13 at Chargers Р L 17-20 12/20 Buccaneers Р L 27-31 Р 12/27 at Chiefs 14-17 Р 27-44 01/03 at Buccaneers L

	JOSH	HAR	RIS' 2019 GXG REGULAR-SEASON STATISTICS (FALCONS)	
DATE	OPPONENT			W/L	SCORE
09/08	at Vikings	Р		L	12-28
09/15	Eagles	Р		W	24-20
09/22	at Colts	Р		L	24-27
09/29	Titans	Р		L	10-24
10/06	at Texans	Р		L	32-53
10/13	at Cardinals	Р		L	33-34
10/20	Rams	Р		L	10-37
10/27	Seahawks	Р		L	20-27
11/10	at Saints	Р		W	26-9
11/17	at Panthers	Р		W	29-3
11/24	Buccaneers	Р		L	22-35
11/28	Saints	Р		L	18-26
12/08	Panthers	Р		W	40-20
12/15	at 49ers	Р		W	29-22
12/22	Jaguars	Р		W	24-12
12/29	at Buccaneers	Р		W	28-22+
2019 T	OTALS	16		7-9	

^{+ -} Overtime

2020 TOTALS

16

	JOSH	HAR	RIS' 2018 GXG REGULAR-SEASON STATISTICS (FALCONS]	
DATE	OPPONENT			W/L	SCORE
09/06	at Eagles		INACTIVE	L	12-18
09/16	Panthers	Р		W	31-24
09/23	Saints	Р		L	37-43+
09/30	Bengals	Р		L	36-37
10/07	at Steelers	Р		L	17-41
10/14	Buccaneers	Р		W	34-29
10/22	Giants	Р		W	23-20
11/04	at Washington	Р		W	38-14
11/11	at Browns	Р		L	16-28
11/18	Cowboys	Р		L	19-22
11/22	at Saints	Р		L	17-31
12/02	Ravens	Р		L	16-26
12/09	at Packers		INJURED RESERVE	L	20-34
12/16	Cardinals		INJURED RESERVE	W	40-14
12/23	at Panthers		INJURED RESERVE	W	24-10
12/30	at Buccaneers		INJURED RESERVE	W	34-32
2018 T	OTALS	11		7-9	

^{+ -} Overtime

4-12

JOSH HARRIS' 2017 GXG REGULAR-SEASON STATISTICS (FALCONS) DATE OPPONENT W/L SCORE 09/10 at Bears 23-17 09/17 Packers Р W 34-23 Р 09/24 at Lions W 30-26 10/01 Bills Р 17-23 L 10/15 Dolphins Р L 17-20 10/22 at Patriots Р L 7-23 Р 25-20 10/29 at Jets W 17-20 11/05 at Panthers Ρ L 11/12 Cowboys Р W 27-7 11/20 at Seahawks Р W 34-31 11/26 Buccaneers Р w 34-20 Р 9-14 12/03 Vikings L 12/07 Saints Р W 20-17 12/18 at Buccaneers Р W 24-21 Р 12/24 at Saints L 13-23 Р 12/31 Panthers W 22-10

	H2NL	HAR	RIS' 2016 GXG REGULAR-SEASON STATISTICS (FALCONS)		
DATE	OPPONENT		ino zoto ozo neodeżni dezdok o izitotko (i zedoko)	W/L	SCORE
09/11	Buccaneers	P		VV/ -	24-31
	at Raiders	P		W	35-28
	at Saints	Р		W	45-32
	Panthers	P		W	48-33
10/09	at Broncos	Р		W	23-16
10/16	at Seahawks	Р		L	24-26
10/23	Chargers	Р		L	30-33+
10/30	Packers	Р		W	33-32
11/03	at Buccaneers	Р		W	43-28
11/13	at Eagles	Р		L	15-24
11/27	Cardinals	Р		W	38-19
12/04	Chiefs	Р		L	28-29
12/11	at Rams	Р		W	42-14
12/18	49ers	Р		W	41-13
12/24	at Panthers	Р		W	33-16
01/01	Saints	Р		W	38-32
2016 T	OTALS	16		11-5	

^{+ -} Overtime

2017 TOTALS

16

	JOSH	HAR	RIS' 2015 GXG REGULAR-SEASON STATISTICS (FALCONS)		
DATE	OPPONENT			W/L	SCORE
09/14	Eagles	Р		W	26-24
09/20	at Giants	Р		W	24-20
09/27	at Cowboys	P		W	39-28
10/04	Texans	Р		W	48-21
10/11	Washington	P		W	25-19+
10/15	at Saints	Р		L	21-31
10/25	at Titans	P		W	10-7
11/01	Buccaneers	Р		L	20-23+
11/08	at 49ers	P		L	16-17
11/22	Colts	Р		L	21-24
11/29	Vikings	Р		L	10-20
12/06	at Buccaneers	Р		L	19-23
12/13	at Panthers	P		L	0-38
12/20	at Jaguars	Р		W	23-17
12/27	Panthers	P		W	20-13
01/03	Saints	Р		L	17-20
2015 TO		16		8-8	

^{+ -} Overtime

10-6

JOSH HARRIS' 2014 GXG REGULAR-SEASON STATISTICS (FALCONS) DATE OPPONENT W/L SCORE 09/07 Saints 37-34+ 09/14 at Bengals Р 10-24 L 09/18 Buccaneers Р W 56-14 09/28 at Vikings Р L 28-41 10/05 at Giants Р L 20-30 10/12 Bears Р 13-27 L 10/19 at Ravens Р 7-29 L 10/26 Lions Ρ L 21-22 11/09 at Buccaneers Ρ W 27-17 11/16 at Panthers Р W 19-17 11/23 Browns Р Τ 24-26 Р 11/30 Cardinals W 29-18 12/08 at Packers Р L 37-43 12/14 Steelers Р L 20-27 Р 12/21 at Saints W 30-14 Р L 3-34 12/28 Panthers

2014 TOTALS
+ - Overtime

16

	JOSH	HAR	RIS' 2013 GXG REGULAR-SEASON STATISTICS (FALCONS)		
DATE	OPPONENT			W/L	SCORE
09/08	at Saints	Р		L	17-23
09/15	Rams	Р		W	31-24
09/22	at Dolphins	Р		L	23-27
09/29	Patriots	Р		L	23-30
10/07	Jets	Р		L	28-30
10/20	Buccaneers	Р		W	31-23
10/27	at Cardinals	Р		L	13-27
11/03	at Panthers	Р		L	10-34
11/10	Seahawks	Р		L	10-33
11/17	at Buccaneers	Р		L	28-41
11/21	Saints	Р		L	13-17
12/01	at Bills	Р		W	34-31+
12/08	at Packers	Р		L	21-22
12/15	Washington	Р		W	27-26
12/23	at 49ers	Р		L	24-34
12/29	Panthers	Р		L	20-21
2013 T	OTALS	16		4-12	

^{+ -} Overtime

	JOSH	HAR	RIS' 2012 GXG REGULAR-SEASON STATISTICS (FALCONS	i)	
DATE	OPPONENT			W/L	SCORE
09/09	at Chiefs	Р		W	40-24
09/17	Broncos	Р		W	27-21
09/23	at Chargers	Р		W	27-3
09/30	Panthers	Р		W	30-28
10/07	at Washington	Р		W	24-17
10/14	Raiders	Р		W	23-20
10/28	at Eagles	Р		W	30-17
11/04	Cowboys	Р		W	19-13
11/11	at Saints	Р		L	27-31
11/18	Cardinals	Р		W	23-19
11/25	at Buccaneers	Р		W	24-23
11/29	Saints	Р		W	23-13
12/09	at Panthers	Р		L	20-30
12/16	Giants	Р		W	34-0
12/22	at Lions	Р		W	31-18
12/30	Buccaneers	Р		L	17-22
2012 T	OTALS	16		13-3	

6-10

	JOSH HARRIS' 2017 GXG POSTSEASON STATISTICS (FALCONS)												
DATE	OPPONENT			W/L	SCORE								
01/06	at Rams	P		W	26-13								
01/13	at Eagles	Р		L	10-15								
2017 T	OTALS	2		1-1									

	JOSH HARRIS' 2016 GXG POSTSEASON STATISTICS (FALCONS)												
DATE	OPPONENT			W/L	SCORE								
01/14	Seahawks	Р		W	36-20								
01/22	Packers	Р		W	44-21								
02/05	Patriots	P		L	28-34+								
2016 T		3		2-1									

	O١		

	JOSH HARRIS' 2012 GXG POSTSEASON STATISTICS (FALCONS)												
DATE	OPPONENT			W/L	SCORE								
01/13	Seahawks	Р		W	30-28								
01/20	49ers	Р		L	24-28								
2012 T	OTALS	2		1-1									



» Recorded seven total tackles (three solo), 0.5 sack, one quarterback hit and six special teams tackles in 12 games with two starts at safety as a rookie in 2020.

COLLEGE

Sacks

» In three seasons, he recorded 158 tackles, 9.5 tackles for loss, 2.0 sacks, 10 interceptions that he returned for 90 yards, seven pass breakups, 17 passes defended, three forced fumbles and nine kick returns for 129 yards to total 219 all-purpose yards.

Registered career highs of 56 tackles, 4.5 tackles for loss, 2.0 sacks (-6 vards), two forced fumbles and 47 kick return yards in a career-high-tying 13 games and a careerhigh 13 starts as a senior.

PERSONAL

- » His uncle, Jeremiah Hawkins, is a senior wide receiver at Cal in 2020 and was his prep football teammate at Buena Park High School.
- He graduated from Cal in December of 2019 with a bachelor's degree in American studies.

TRANSACTIONS

Selected by the Atlanta Falcons in the fourth round (134th overall) of the 2020 NFL Draft.

	,	JAYLINN	HAW	KII	NS	5'	NFL	. RE	GUI	LAR	SEA	\SO	N D	EF	ENS	SIV	E 9	ST	ATIS	STI	C!	5				
							Т	ACKL	ES.			١N	NTERC	EPT	ION:	5	FL	JME	LES			ST			MIS	SC
DATE	TEAM	GP	GS	TK	S	Α	TFL	YDS	SK	YDS	QBH	NO	YDS	LG	TD	PD	FF	FR	YDS	TK	S	Α	FF	FR	S	Α
2020	Falcons	12	2	7	3	4	0	0	0.5	6.0	1	0	0	0	0	0	0	0	0	6	5	1	0	0	0	0
NEL TO	TAIS	12	2	7	3	4	0	0	0.5	6.0	1	0	0	0	0	0	0	0	0	6	5	1	0	0	O	0

JAYLINN HAWKINS' SINGLE-GAME HIGHS: DEFENSIVE

Total Tackles 4 at Green Bay Packers, Oct 05, 2020 2 vs. Chicago Bears, Sep 27, 2020

1 vs. Las Vegas Raiders, Nov 29, 2020

0.5 vs. Las Vegas Raiders, Nov 29, 2020

Special Teams Tackles 2 at Carolina Panthers, Oct 29, 2020 1 at Los Angeles Chargers, Dec 13, 2020

1 at Green Bay Packers, Oct 05, 2020

...2 more at 1.

JAYLINN HAWKINS' 2020 GXG REGULAR-SEASON STATISTICS (FALCONS) TACKLES INTERCEPTIONS FUMBLES MISC ST DATE OPPONENT P/S TK S A SK YDS TFL YDS OBH NO YDS LG TD PD FF FR YDS TK S A FF FR S A W/L SCORE 09/13 Seahawks Р 0 0 0 0 0 0 0 0 0 0 0 0 0 0 0 0 0 0 1 1 0 0 0 0 L 25-38 Р 0.0 0.0 0.0 0 0 0 0 0000000 09/20 at Cowbovs Ω 0 0 Ω 0 0 0 1 39-40 09/27 Bears 2 1 1 0.0 0.0 0 0 0 0 0 0 0 1100000 26-30 ς Ω Ω 0 0 L 10/05 at Packers S 4 2 2 0.0 0.0 Λ 0 0 0 0 0 0 0 0 1100000 16-30 Ω Ω 1 Panthers INACTIVE 16-23 L at Vikings ON INACTIVE LIST W 40-23 Lions ON INACTIVE LIST L 22-23 at Panthers Р 0.0 0.0 0.0 0 0 0 0 0 0 0 0 2 1 1 0 0 0 0 25-17 0.0 0.0 0.0 0 0 0 0 0 0 0000000 Broncos 0 0 0 0 0 W 34-27 at Saints Р 0.0 0.0 0.0 0 0 0 0 0 0 0 0 0 0 0 0000000 ī 9-24

INACTIVE

0 0 0 0 0 0

0 0 0 0 0

0 0 0 0 0 0

0 0 0 0 0 0 0 0 0 0 0 0 0

0

0 1100000

0 0000000

000000

0 65100004-12

0 000000

1 0

0 0 0 0 0 0 0

1 0

0

0 0

0

0 0 0 0 0 0 0 0 0 0

0 0 0 0

0 0 43-6

16-21

27-31

14-17

27-44

17-20

W

ı

L

0

10/11

10/18

10/25

10/29

11/08

11/29 Raiders

12/13 at Chargers

12/20 Buccaneers

12/27 at Chiefs

2020 TOTALS

01/03 at Buccaneers

12/06 Saints

Р

Р

Р

Ρ

Р

1 0 1 0.5 6.0 0

0.0 0.0 0.0

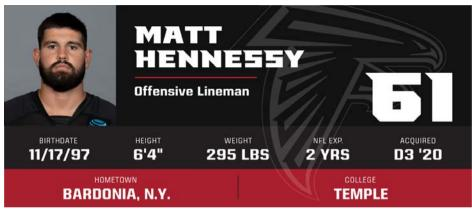
0 0 0 0.0 0.0

0.0 0.0 0.0

0 0 0 0 0 0 0

12-2 7 3 4 0.5 6.0 0

11/22



» Appeared in 13 games with two starts at center as a rookie in 2020

COLLEGE

- » Became a consistent starter for the team as a redshirt freshman in 2017 and remained a starter through the next two seasons, playing in 38 total games for the Owls.
- 2019 Midseason First Team All-Amercian (PFF), Midseason Second Team All-American.
- » 2018 American Athletic Conference Scholar-Athlete of

the Year, Parliament Spirit Award for Football by Temple Athletics, Temple Owl Club Academic Award, First Team All-ECAC, American Athletic Conference All-Academic Team, Athletic Director's Honor Roll.

- » 2017 ECAC First Team All-East, President's Honor Roll .
- 3016 American Athletic Conference All-Academic Team, Athletic Director's Honor Roll.

PERSONAL

- » His older brother, Thomas Hennessy, plays for the New York Jets.
- » Born in Bardonia, New York.

TRANSACTIONS

» Selected by the Atlanta Falcons in the third round (78th overall) of the 2020 NFL Draft.

MATT HENNESSY'S NFL REGULAR SEASON STATISTICS DATE TEAM GP GS 2020 Falcons 13 2 NFL TOTALS 13 2

	MATT	HENNE	SSY'S 2020 GXG REGULAR-SEASON STATISTICS (FALCOI	NS)	
DATE	OPPONENT	P/S		W/L	SCORE
09/13	Seahawks	Р		L	25-38
09/20	at Cowboys	Р		L	39-40
09/27	Bears	P		L	26-30
10/05	at Packers	Р		L	16-30
10/11	Panthers	Р		L	16-23
10/18	at Vikings	Р		W	40-23
10/25	Lions	P		L	22-23
10/29	at Panthers	Р		W	25-17
11/08	Broncos	P		W	34-27
11/22	at Saints		DID NOT PLAY (NON-INJURY)	L	9-24
11/29	Raiders	Р		W	43-6
12/06	Saints		DID NOT PLAY (NON-INJURY)	L	16-21
12/13	at Chargers		DID NOT PLAY (NON-INJURY)	L	17-20
12/20	Buccaneers	Р		L	27-31
12/27	at Chiefs	S		L	14-17
01/03	at Buccaneers	s S		L	27-44
2020 T	OTALS	13-2		4-12	



Punted 56 times for 2,381 yards (42.5 avg.), with a 39.3 net average, 17 punts inside the 20-yard line, two touchbacks and a long of 57 yards as a rookie in 2020.

COLLEGE

- Held the role as Syracuse's starting punter for all 49 games from 2016-19.
- Ended his career No. 1 all-time at Syracuse in punting yardage (11,651), second in gross average (43.27) and second in number of punts (270). His 11,651 punting yards and 270 punts were No. 5 and No. 8, respectively, in ACC

history at the conclusion of 2019.

- Voted to seven different All-America teams in 2019 to become the second Syracuse punter to earn All-America recognition.
- » Served as Syracuse's special teams captain for three straight seasons (2017-19).
- » Three-time All-ACC performer (2016, 2018, 2019).

PERSONAL

- » Two of his siblings are collegiate swimmers.
- » Holds a bachelors degree from Syracuse University in Health and Exercise Science.

TRANSACTIONS

Selected by the Atlanta Falcons in the seventh round (228th overall) by the Atlanta Falcons.


ı	ST	ERLIN	G HOFR	ICHTER	'S NFL	REGUL	AR SE	ASON P	UNTING	STAT	ristics		
						OPP.		NET					
DATE	TEAM	GP	NO.	YDS.	AVG.	RET.	YDS.	YDS.	AVG.	TB	IN20	LG	BK
2020	Falcons	16	56	2,381	42.5	26	142	2,199	39.3	2	17	57	0
NFL TC	TALS	16	56	2,381	42.5	26	142	2,199	39.3	2	17	57	0

STERLING HOFRICHTER'S SINGLE-GAME HIGHS: PUNTER

	SIEKLING HURKICHIEK S SIN	OLE-GAIVIE HI	una: Puniek
Punts	6 vs. Chicago Bears, Sep 27, 2020 5 at Kansas City Chiefs, Dec 27, 2020 5 vs. Tampa Bay Buccaneers, Dec 20, 2020 3 more at 5.	Net Punting Av	g 47.3 vs. Carolina Panthers, Oct 11, 2020 43.5 vs. Detroit Lions, Oct 25, 2020 42.0 vs. Tampa Bay Buccaneers, Dec 20, 2020 I more at 42.0.
Gross Punting Yard	s 250 at New Orleans Saints, Nov 22, 2020 242 vs. Tampa Bay Buccaneers, Dec 20, 2020 233 vs. Chicago Bears, Sep 27, 2020 50.0 at New Orleans Saints, Nov 22, 2020	Longest Punts	57 vs. Tampa Bay Buccaneers, Dec 20, 2020 56 at New Orleans Saints, Nov 22, 2020 55 vs. New Orleans Saints, Dec 06, 2020 1 more at 55.
Net Punting Yards	48.4 vs. Tampa Bay Buccaneers, Dec 20, 2020 46.3 vs. Carolina Panthers, Oct 11, 2020 227 vs. Chicago Bears, Sep 27, 2020 210 vs. Tampa Bay Buccaneers, Dec 20, 2020 210 at New Orleans Saints, Nov 22, 2020	Inside the 20	3 vs. New Orleans Saints, Dec 06, 2020 2 at Kansas City Chiefs, Dec 27, 2020 2 at Los Angeles Chargers, Dec 13, 2020 3 more at 2.

STERLING HOFRICHTER'S 2020 GXG REGULAR-SEASON STATISTICS (FALCONS)

DATE	OPPONENT		NO.	YDS.	AVG.	RET.	YDS.	YDS.	AVG	ТВ	IN20	LG	вк	W/L	SCORE
09/13	Seahawks	Р	2	100	50.0	1	15	85	42.5	0	0	55	0	L	25-38
09/20	at Cowboys	Р	4	158	39.5	1	3	155	38.8	0	1	44	0	L	39-40
09/27	Bears	Р	6	233	38.8	1	6	227	37.8	0	2	45	0	L	26-30
10/05	at Packers	Р	3	122	40.7	1	11	111	37.0	0	0	44	0	L	16-30
10/11	Panthers	Р	3	139	46.3	1	-3	142	47.3	0	2	52	0	L	16-23
10/18	at Vikings	Р	2	68	34.0	0	0	68	34.0	0	1	43	0	W	40-23
10/25	Lions	Р	4	180	45.0	2	6	174	43.5	0	0	47	0	L	22-23
10/29	at Panthers	Р	1	39	39.0	0	0	39	39.0	0	1	39	0	W	25-17
11/08	Broncos	Р	5	183	36.6	1	8	155	31.0	1	2	46	0	W	34-27
11/22	at Saints	Р	5	250	50.0	4	20	210	42.0	1	0	56	0	L	9-24
11/29	Raiders	Р	3	99	33.0	1	6	93	31.0	0	0	44	0	W	43-6
12/06	Saints	Р	5	218	43.6	3	17	201	40.2	0	3	55	0	L	16-21
12/13	at Chargers	Р	2	85	42.5	1	1	84	42.0	0	2	52	0	L	17-20
12/20	Buccaneers	Р	5	242	48.4	4	32	210	42.0	0	1	57	0	L	27-31
12/27	at Chiefs	Р	5	222	44.4	4	20	202	40.4	0	2	50	0	L	14-17
01/03	at Buccaneers	Р	1	43	43.0	1	0	43	43.0	0	0	43	0	L	27-44
2020 T	OTALS	16	56	2,381	42.5	26	142	2,199	39.3	2	17	57	0	4-12	



HAYDEN Hurst

Tight End

08/24/93

HEIGHT

WEIGHT 260 LBS NFL EXP.

4 YRS

TR '20 (Bal)

HOMETOWN

JACKSONVILLE, FLA.

COLLEGE

SOUTH CAROLINA

CAREER

- Has seen action in 44 games with 15 starts and registered a total of 99 receptions for 1,083 yards and nine touchdowns in his career.
- Set single-season career-highs in receptions (56), receiving yards (571) and receiving touchdowns (six) in his first season in Atlanta in 2020.
- Finished with touchdown receptions in each of the final three games of the 2020 season.
- Recorded 30 receptions for 349 yards and two touchdowns in 16 games with Baltimore in 2019.

COLLEGE

- » Recorded 100 career receptions for 1282 yards and three touchdowns.
- » 2017: Team Captain, First-Team All-SEC (AP and

- Coaches), Mackey Award Semifinalist, Burlsworth Trophy Semifinalist, Strength & Conditioning Award, Unselfish Teammate Award, Tenacity Award, SEC Fall Academic Honor Roll, Outstanding Student-Athlete Representative.
- » 2016: Team Captain, Co-Strength & Conditioning Award, Co-Tenacity Award - Offense, SEC Fall Academic Honor Roll.

PERSONAL

- » Majored in sport and entertainment management at the University of South Carolina.
- » A major advocate for mental health awareness; started The Hayden Hurst Family Foundation to educate and provide resources to young athletes in an effort to end the stigma surrounding mental health.
- Selected by the Pittsburgh Pirates in the 17th round of the 2012 MLB Draft. Played two seasons in the Pittsburgh Pirates organization in the rookie Gulf Coast League.

TRANSACTIONS

- Selected by the Baltimore Ravens in the first round (25th overall) of the 2018 NFL Draft.
- » Acquired in a trade on March 18, 2020 along with the Ravens' fourth-round pick in the 2020 draft in exchange for one of the Falcons second-round picks and their fifth-round pick.

RE	GULAI	R SEAS	ON COM	PARISON	: RECEIVI	NG - TEN	NESSEE	TITANS	
DATE OPP	W/L	GP/GS	REC	YDS.	AVG.	TD	LG	TGTS	YAC
10/14/18 BLT @ TEN	W	Р	0	0	0	0	0	1	0
TOTALS	1/0	1/0	0	0	0	0	0	1	0

	POST	SEASO	N COMPA	RISON: RE	CEIVING -	TENNES	SEE TIT <i>e</i>	INS	
DATE OPP	W/L	GP/GS	REC	YDS.	AVG.	TD	LG	TGTS	YAC
1/11/20 BLT vs. TEN	L	S	4	53	13.3	1	18	6	19
TOTALS	0/1	1/1	4	53	13.3		18	6	19

	HAYDE	N HURS	T'S N	FL REC	ULAR !	SEASON	I RUSI	HING/	RECEI	ING S1	TATIST	CS	
					REC	EIVING				RU:	SHING		
DATE	TEAM	GP	GS	NO.	YDS.	AVG.	LG	TD	NO.	YDS.	AVG.	LG	TD
2020	Falcons	16	11	56	571	10.2	42t	6	0	0	0.0	0	0
2019	Ravens	16	4	30	349	11.6	61t	2	0	0	0.0	0	0
2018	Ravens	12	0	13	163	12.5	32	1	1	0	0.0	0	0
NFL TC	TALS	44	15	99	1,083	10.9	61T	9	1	0	0.0	0	0

HAYDEN HURST'S NFL POSTSEASON RUSHING/RECEIVING STATISTICS

					REC	EIVING			RUSHING						
DATE	TEAM	GP	GS	NO.	YDS.	AVG.	LG	TD	NO.	YDS.	AVG.	LG	TD		
2019	Ravens	1	1	4	53	13.3	18	1	0	0	0.0	0	0		
2018	Ravens	1	0	0	0	0.0	0	0	0	0	0.0	0	0		
NFL TO	NFL TOTALS 2 1 4 53 13.3 18									0	0.0	0	0		

HAVDEN HURST'S NEL	REGULAR SEASON RETURN STATISTICS

			KICKOFF	RETURNS		PUNT RETURNS							
DATE	TEAM	NO.	FC	YDS.	AVG.	LG	TD						
2020	Falcons	0	0	0.0	0	0	0	0	0	0.0	0	0	
2019	Ravens	0	0	0.0	0	0	0	0	0	0.0	0	0	
2018	Ravens	0	0	0.0	0	0	0	0	0	0.0	0	0	
NFL TO	TALS	0	0	0	0	0	0	0.0	0	0			

HAYDEN HURST'S NFL POSTSEASON RETURN STATISTICS

			KICKO	FF RETURN		PUNT RETURNS							
DATE	TEAM	RET.	YDS.	AVG.	NO.	FC	YDS.	AVG.	LG	TD			
2019	Ravens	0	0	0.0	0	0	0	0	0	0.0	0	0	
2018	Ravens	0	0	0.0	0	0	0	0	0	0.0	0	0	
NFL TO	DTALS	0	0	0	0	0	0	0.0	0	0			

HAYDEN HURST'S SINGLE-GAME HIGHS: RUSHING/RECEIVING

Rush Attempts	1 at Tennessee Titans, Oct 14, 2018
Receptions	7 vs. Denver Broncos, Nov 08, 2020

6 vs. Detroit Lions, Oct 25, 2020 5 at Kansas City Chiefs, Dec 27, 2020 ...2 more at 5.

73 at Buffalo Bills, Dec 08, 2019

Receiving Yards 72 at Dallas Cowboys, Sep 20, 2020 68 vs. Detroit Lions, Oct 25, 2020

Longest Receptions 61t at Buffalo Bills, Dec 08, 2019

42t at Dallas Cowboys, Sep 20, 2020 35t at Minnesota Vikings, Oct 18, 2020 1 at Tampa Bay Buccaneers, Jan 03, 2021

1 at Kansas City Chiefs, Dec 27, 2020 ...7 more at 1.

All-Purpose Yards

Miscellaneous Tackles 1 vs. Las Vegas Raiders, Nov 29, 2020

Most TDs

1 at Kansas City Chiefs, Dec 27, 2020 ...7 more at 1. **Receiving Average**

24.3 at Buffalo Bills, Dec 08, 2019 14.4 at Dallas Cowboys, Sep 20, 2020

73 at Buffalo Bills, Dec 08, 2019 72 at Dallas Cowboys, Sep 20, 2020

68 vs. Detroit Lions, Oct 25, 2020

14.3 at Minnesota Vikings, Oct 18, 2020

1 at Tampa Bay Buccaneers, Jan 03, 2021

HAYDEN HURST'S SINGLE-GAME HIGHS - POSTSEASON: RECEIVING

Receptions **Receiving Yards**

Receiving TDs

4 vs. Tennessee Titans, Jan 11, 2020 53 vs. Tennessee Titans, Jan 11, 2020 Longest Receptions 18 vs. Tennessee Titans, Jan 11, 2020

15t vs. Tennessee Titans, Jan 11, 2020 12 vs. Tennessee Titans, Jan 11, 2020

Receiving TDs Most TDs

1 vs. Tennessee Titans, Jan 11, 2020 All-Purpose Yards 53 vs. Tennessee Titans, Jan 11, 2020 1 vs. Tennessee Titans, Jan 11, 2020

HAYDEN HURST'S 2020 GXG REGULAR-SEASON STATISTICS (FALCONS)

				REC	EIVING				RUS	HING			
DATE	OPPONENT	P/S	NO.	YDS.	AVG.	LG	TD	NO.	YDS.	AVG.	LG	TD W/L	SCORE
09/13	Seahawks	S	3	38	12.7	27	0	0	0	0.0	0	0 L	25-38
09/20	at Cowboys	S	5	72	14.4	42t	1	0	0	0.0	0	0 L	39-40
09/27	Bears	S	1	1	1.0	1t	1	0	0	0.0	0	0 L	26-30
10/05	at Packers	Р	4	51	12.8	18	0	0	0	0.0	0	0 L	16-30
10/11	Panthers	S	2	8	4.0	9	0	0	0	0.0	0	0 L	16-23
10/18	at Vikings	S	4	57	14.3	35t	1	0	0	0.0	0	0 W	40-23
10/25	Lions	S	6	68	11.3	17	0	0	0	0.0	0	0 L	22-23
10/29	at Panthers	S	5	54	10.8	18	0	0	0	0.0	0	0 W	25-17
11/08	Broncos	S	7	62	8.9	24	0	0	0	0.0	0	0 W	34-27
11/22	at Saints	S	0	0	0.0	0	0	0	0	0.0	0	0 L	9-24
11/29	Raiders	S	4	48	12.0	14	0	0	0	0.0	0	0 W	43-6
12/06	Saints	S	1	9	9.0	9	0	0	0	0.0	0	0 L	16-21
12/13	at Chargers	Р	1	7	7.0	7	0	0	0	0.0	0	0 L	17-20
12/20	Buccaneers	Р	4	21	5.3	12	1	0	0	0.0	0	0 L	27-31
12/27	at Chiefs	Р	5	47	9.4	17	1	0	0	0.0	0	0 L	14-17
01/03	at Buccaneers	Р	4	28	7.0	14	1	0	0	0.0	0	0 L	27-44
2020 T	OTALS	16-11	56	571	10.2	42T	6	0	0	0.0	0	0 4-12	

HAVDEN HURST'S 2019	9 GXG REGULAR-SEASON STATIS	TICS (RAVENS)

				REC	EIVING			RUSHING						
DATE	OPPONENT	P/S	NO.	YDS.	AVG.	LG	TD	NO.	YDS.	AVG.	LG	TD	W/L	SCORE
09/08	at Dolphins	Р	3	41	13.7	23	0	0	0	0.0	0	0	W	59-10
09/15	Cardinals	Р	1	1	1.0	1t	1	0	0	0.0	0	0	W	23-17
09/22	at Chiefs	S	2	14	7.0	11	0	0	0	0.0	0	0	L	28-33
09/29	Browns	Р	2	39	19.5	29	0	0	0	0.0	0	0	L	25-40
10/06	at Steelers	Р	4	32	8.0	13	0	0	0	0.0	0	0	W	26-23+
10/13	Bengals	Р	1	4	4.0	4	0	0	0	0.0	0	0	W	23-17
10/20	at Seahawks	S	1	10	10.0	10	0	0	0	0.0	0	0	W	30-16
11/03	Patriots	Р	2	15	7.5	8	0	0	0	0.0	0	0	W	37-20
11/10	at Bengals	S	2	20	10.0	14	0	0	0	0.0	0	0	W	49-13
11/17	Texans	Р	2	16	8.0	12	0	0	0	0.0	0	0	W	41-7
11/25	at Rams	Р	0	0	0.0	0	0	0	0	0.0	0	0	W	45-6
12/01	49ers	Р	3	21	7.0	10	0	0	0	0.0	0	0	W	20-17
12/08	at Bills	Р	3	73	24.3	61t	1	0	0	0.0	0	0	W	24-17
12/12	Jets	S	1	19	19.0	19	0	0	0	0.0	0	0	W	42-21
12/22	at Browns	Р	1	9	9.0	9	0	0	0	0.0	0	0	W	31-15
12/29	Steelers	Р	2	35	17.5	20	0	0	0	0.0	0	0	W	28-10
2019 To	OTALS	16-4	30	349	11.6	61T	2	0	0	0.0	0	0	14-2	

+ - Overtime

HAYDEN HURST'S 2018 GXG REGULAR-SEASON STATISTICS (RAVENS)

				REC	EIVING				RUS	HING				
DATE	OPPONENT	P/S	NO.	YDS.	AVG.	LG	TD	NO.	YDS.	AVG.	LG	TD	W/L	SCORE
09/09	Bills						INACTI	VE					W	47-3
09/13	at Bengals						INACTI	VE					L	23-34
09/23	Broncos						INACTI	VE					W	27-14
09/30	at Steelers						INACTI	VE					W	26-14
10/07	at Browns	Р	1	7	7.0	7	0	0	0	0.0	0	0	L	9-12+
10/14	at Titans	Р	0	0	0.0	0	0	1	0	0.0	0	0	W	21-0
10/21	Saints	Р	0	0	0.0	0	0	0	0	0.0	0	0	L	23-24
10/28	at Panthers	Р	2	29	14.5	26t	1	0	0	0.0	0	0	L	21-36
11/04	Steelers	Р	1	21	21.0	21	0	0	0	0.0	0	0	L	16-23
11/18	Bengals	Р	0	0	0.0	0	0	0	0	0.0	0	0	W	24-21
11/25	Raiders	Р	3	25	8.3	11	0	0	0	0.0	0	0	W	34-17
12/02	at Falcons	Р	0	0	0.0	0	0	0	0	0.0	0	0	W	26-16
12/09	at Chiefs	Р	0	0	0.0	0	0	0	0	0.0	0	0	L	24-27+
12/16	Buccaneers	Р	3	20	6.7	8	0	0	0	0.0	0	0	W	20-12
12/22	at Chargers	Р	1	18	18.0	18	0	0	0	0.0	0	0	W	22-10
12/30	Browns	Р	2	43	21.5	32	0	0	0	0.0	0	0	W	26-24
2018 T	OTALS	12-0	13	163	12.5	32	1	1	0	0.0	0	0	10-6	

+ - Overtime

	1	HAYDEN	HURST	'S 201	9 GXG	POST	ΓSEA	SON S	TATIS	rics (A	AVE	NS)		
				REC	EIVING				RU	SHING				
DATE	OPPONEN	NT P/S	NO.	YDS.	AVG.	LG	TD	NO.	YDS.	AVG.	LG	TD	W/L	SCORE
01/11	Titans	S	4	53	13.3	18	1	0	0	0.0	0	0	L	12-28
2019 T	OTALS	1-1	4	53	13.3	18	1	0	0	0.0	0	0	0-1	
		HAYDEN	HURST	'S 201	8 GXG	POST	ΓSEA	SON S	TATIST	rics (F	AVE	NS)		
				REC	EIVING				RU	SHING				
DATE	OPPONEN	NT P/S	NO.	YDS.	AVG.	LG	TD	NO.	YDS.	AVG.	LG	TD	W/L	SCORE
01/06	Chargers	Р	0	0	0.0	0	0	0	0	0.0	0	0	L	17-23
2018 T	OTALS	1-0	0	0	0.0	0	0	0	0	0.0	0	0	0-1	



CARFER

- Has seen action in 93 games with 78 starts while totaling 300 tackles (160 solo) with 25.5 sacks, 51 tackles for loss, five forced fumbles, two fumble recoveries and 76 quarterback hits.
- » Tallied 52 total tackles (27 solo), 4.0 sacks, eight tackles for loss, 20 quarterback hits and one fumble recovery in 16 games with 16 starts in 2020 and was named to his second-consecutive Pro Bowl.
- Started all 16 games in 2019. Recorded 69 tackles (38 solo), 12 tackles for loss, career-high 7.5 sacks, 16 quarterback hits and two forced fumbles.
- Selected to his first career Pro Bowl in 2019
- Started all 16 games in 2017, tallying 56 tackles (35 solo), 15 tackles for loss, four sacks, and 13 quarterback hits. Logged two tackles and two quarterback hits in two postseason games. Finished the regular season tied with Rams DT Aaron Donalds for the league lead in tackles for loss by a defensive tackle.
- Played in 16 games with 14 starts and totaled 47 tackles (20 solo) while adding three sacks, four tackles for loss, and one fumble recovery in 2016.
- Tied an NFL record with three sacks in Super Bowl LI against New England. Since sacks became an official statistic in 1982, three other players have posted three in the Super Bowl - Darnell Dockett, Kony Ealy, and Reggie
- Played in 15 games, making two starts, and totaled 24 tackles (13 solo) with one sack, four tackles for loss and two quarterback hits as a rookie in 2015. Had his best game as a rookie at Tampa Bay (12/6), logging four tackles, one tackle for loss, and his first career sack. Made his first career start at Carolina (12/13). Posted a careerbest six tackles.

- » Pro Bowl Selection (2x 2019-20)
- » NFC Defensive Player of the Week (Week 15, 2018)
- Atlanta Falcons Walter Payton NFL Man of the Year Nominee (2018)

COLLEGE

- » Finished his career starting 37 of the 48 games he played in and tallied 207 total tackles, 29.5 tackles for loss, 5.5 sacks, two forced fumbles and four fumble recoveries.
- In 2014, he was named a permanent co-captain and was named a third-team All-American by Athlon. He was also selected first-team All-ACC. He started all 13 games during his senior year in 2014 and recorded 73 total tackles, 10 tackles for loss, 1.5 sacks, two forced fumbles and one fumble recovery.
 In 2013 he posted 83 tackles, 11 tackles for loss, two sacks and two fumble recovery.
- from the media and coaches as well.
- » In 2012, he was selected as an honorable mention sophomore All-American, an honorable mention All-ACC pick and was named the co-defensive player of the year by Clemson's coaching staff.

PERSONAL

- » He attended Rockdale County High School in Conyers, GA and recorded 101 tackles, 31.5 tackles for loss and nine
- » He graduated from Clemson with a degree in Management in December 2014.

HONORS

IN THE COMMUNITY

Giving Back

- » The Conyers, Georgia native has served the Atlanta community since his rookie season in 2015. Whether it's visiting local schools and hospitals or volunteering at homeless shelters, Jarrett is heavily involved within the community.
- In April of 2020, Jarrett began a first responders' delivery program in the City of Atlanta and Rockdale County, providing nearly 5,000 meals to first responders fighting on the front lines of the COVID-19 pandemic.
- In part of the NFL's recent expansion to its social justice platform, Jarrett helped implement a Social Justice Committee within the Falcons. The committee, which includes other players from the Falcons, focuses on developing initiatives and strategies with the goal of getting the team more involved within the city of Atlanta.

Big Men Don't Bully

During his rookie season in 2015, Jarret started 'Big Men Don't Bully' - an anti-bullying campaign that educates youth about the harmful effects of bullying. In 2016, Jarrett received the opportunity to speak to elected leaders at the State House of

Representatives at the Georgia State Capital to advocate the campaign's anti-bullying efforts.

Honors

» Jarrett was nominated as the Falcons 2018 Walter Payton NFL Man of the Year.

TRANSACTIONS

- » Selected by the Falcons in the fifth round (137th overall) of the 2015 NFL Draft.
- » Placed under franchise tag on March 4, 2019.

REG	ULAF	R SEAS	SON C	OMPA	RISON	: DEFE	NSIVE	- TEN	INES	SEE 1	TITAN:	5		
			T	ACKLES								١	MISC	
DATE OPP	W/L	GP/GS	TOT	SOLO	ASST	SACK	YDS.	INT	TFL	PD	QBH	TD	FF	FR
10/25/15 ATL @ TEN	W	Р	1	1	0	0.0	0.0	0	0	0	0	0	0	0
9/29/19 ATL vs. TEN	L	S	7	1	6	0.0	0.0	0	0	0	1	0	0	0
TOTALS	1/1	2/1	8	2	6	0.0	0.0	0	0	0	1	0	0	0

		GRADY J	ARRI	ETT'	's 1	IFL	RE	GUL	.AR	SEA	SOI	N D	EFE	NS	IV	E S	iT/	AT	IST	IC!	5					
							TA	CKLES	5			IN	ITERC	EPT	ION	S	FL	IMB	LES			ST			MI:	SC
DATE	TEAM	GP	GS	TK	S	Α	TFL	YDS	SK	YDS	QBH	NO	YDS	LG	TD	PD	FF	FR	YDS	ΤK	S	Α	FF	FR	S	Α
2020	Falcons	16	16	52	27	25	8	38	4.0	29.5	21	0	0	0	0	0	0	1	3	0	0	0	0	0	0	0
2019	Falcons	16	16	69	38	31	12	62	7.5	49.0	16	0	0	0	0	0	2	0	0	0	0	0	0	0	0	0
2018	Falcons	14	14	52	27	25	8	38	6.0	36.0	16	0	0	0	0	0	3	0	0	0	0	0	0	0	0	0
2017	Falcons	16	16	55	34	21	15	64	4.0	33.0	13	0	0	0	0	0	0	0	0	0	0	0	0	0	0	0
2016	Falcons	16	14	48	21	27	4	21	3.0	18.0	9	0	0	0	0	0	0	1	0	0	0	0	0	0	0	0
2015	Falcons	15	2	24	13	11	4	14	1.0	5.0	2	0	0	0	0	0	0	0	0	0	0	0	0	0	0	0
NFL TO	TALS	93	78	300	160	140	51	237	25.5	170.5	77	0	0	0	0	0	5	2	3	0	0	0	0	0	0	0

		GRAD	Y JAF	RE	T	Γ':	S N	FL P	05	TSE	ASO	IN E	JEFE	NS	SIV	E S	T#	١TI	STI	CS						
							Т	ACKL	ES.			IN	ITERC	EPT	IONS	5	FL	JMB	LES			ST			MI	SC
DATE	TEAM	GF	o GS	TK	S	Α	TFL	YDS	SK	YDS	QBH	NO	YDS	LG	TD	PD	FF	FR	YDS	ΤK	S	Α	FF	FR	S	Α
2017	Falcons	2	2 2	2	2	0	0	0	0.0	0.0	2	0	0	0	0	0	0	0	0	0	0	0	0	0	0	0
2016	Falcons	3	3	10	7	3	3	11	3.0	11.0	5	0	0	0	0	0	0	0	0	0	0	0	0	0	0	0
NFL TC	TALS	9	5 5	12	9	3	3	11	3.0	11.0	7	0	0	0	0	0	0	0	0	0	0	0	0	0	0	0

GRADY JARRETT'S SINGLE-GAME HIGHS: DEFENSIVE

Tota	l Tackl	es 8 vs	s. Seattle	Seahaw	ks, Oct	27, 2019
------	---------	----------------	------------	--------	---------	----------

7 at New Orleans Saints, Nov 22, 2020 7 at Houston Texans, Oct 06, 2019

...6 more at 7.

Sacks

2.5 at New Orleans Saints, Nov 10, 2019

2.0 vs. Arizona Cardinals, Dec 16, 2018 2.0 vs. New York Giants, Oct 22, 2018

Forced Fumbles 2 vs. Baltimore Ravens, Dec 02, 2018

1 at Houston Texans, Oct 06, 2019 1 at Minnesota Vikings, Sep 08, 2019

...1 more at 1.

Fumble Recoveries 1 at Dallas Cowboys, Sep 20, 2020 1 vs. Kansas City Chiefs, Dec 04, 2016

Tackles For Loss 3 vs. Carolina Panthers, Dec 31, 2017

3 at New York Jets, Oct 29, 2017 2 vs. Chicago Bears, Sep 27, 2020

...8 more at 2.

GRADY JARRETT'S SINGLE-GAME HIGHS - POSTSEASON: DEFENSIVE

Total Tackles 5 vs. New England Patriots, Feb 05, 2017

4 vs. Seattle Seahawks, Jan 14, 2017 2 at Philadelphia Eagles, Jan 13, 2018

Sacks 3.0 vs. New England Patriots, Feb 05, 2017

Tackles For Loss 3 vs. New England Patriots, Feb 05, 2017

GRADY JARRETT'S 2020 GXG REGULAR-SEASON STATISTICS (FALCONS)

					T	ACKL	ES			INTI	ERCE	PTI	ON:	S	FU	MBLE	S	ST			MI	SC		
DATE	OPPONENT	P/S	TK	S	A Sk	YDS	TFL	YDS	QBH	NO Y	′DS	LG	TD	PD	FF	FR YE	os	TK S A	FF	FR	S	Α	W/L	SCORE
09/13	Seahawks	S	5	2	3 1.5	11.0	1	8	3	0	0	0	0	0	0	0	0	0 0 0	0	0	0	0	L	25-38
09/20	at Cowboys	S	5	2	3 0.0	0.0	1	0	0	0	0	0	0	0	0	1	3	000	0	0	0	0	L	39-40
09/27	Bears	S	4	3	1 1.0	6.0	2	11	2	0	0	0	0	0	0	0	0	000	0	0	0	0	L	26-30
10/05	at Packers	S	4	3	1 0.0	0.0	1	3	0	0	0	0	0	0	0	0	0	000	0	0	0	0	L	16-30
10/11	Panthers	S	3	0	3 0.0	0.0	0	0	1	0	0	0	0	0	0	0	0	000	0	0	0	0	L	16-23
10/18	at Vikings	S	1	1	0.0	0.0	0	0	2	0	0	0	0	0	0	0	0	000	0	0	0	0	W	40-23
10/25	Lions	S	2	1	1 0.0	0.0	0	0	4	0	0	0	0	0	0	0	0	000	0	0	0	0	L	22-23
10/29	at Panthers	S	5	1	4 0.0	0.0	0	0	0	0	0	0	0	0	0	0	0	000	0	0	0	0	W	25-17
11/08	Broncos	S	3	2	1 0.0	0.0	1	5	2	0	0	0	0	0	0	0	0	000	0	0	0	0	W	34-27
11/22	at Saints	S	7	4	3 0.5	4.5	0	0	2	0	0	0	0	0	0	0	0	000	0	0	0	0	L	9-24
11/29	Raiders	S	0	0	0.0	0.0	0	0	1	0	0	0	0	0	0	0	0	000	0	0	0	0	W	43-6
12/06	Saints	S	3	1	2 0.0	0.0	0	0	1	0	0	0	0	0	0	0	0	000	0	0	0	0	L	16-21
12/13	at Chargers	S	5	4	1 0.0	0.0	0	0	0	0	0	0	0	0	0	0	0	000	0	0	0	0	L	17-20
12/20	Buccaneers	S	1	1	0 1.0	8.0	1	8	1	0	0	0	0	0	0	0	0	000	0	0	0	0	L	27-31
12/27	at Chiefs	S	3	1	2 0.0	0.0	1	3	2	0	0	0	0	0	0	0	0	000	0	0	0	0	L	14-17
01/03	at Buccaneers	S	1	1	0.0	0.0	0	0	0	0	0	0	0	0	0	0	0	0 0 0	0	0	0	0	L	27-44
2020 T	OTALS	16-16	52	27	25 4 (295	8	38	21	0	0	0	0	٥	0	1	3	0 0 0	0	Ω	0	٥	4-12	

GRADY JARRETT'S 2019 GXG REGULAR-SEASON ST	(ATISTICS (FALCONS)

					T	ACKLE	S			INT	ERCE	PTI	ON:	S	FU	MBL	ES		ST			MIS	SC		
DATE	OPPONENT	P/S	TK	S	A SK	YDS	TFL	YDS (QBH	NO ,	YDS	LG	TD	PD	FF	FR Y	ΏS	ΤK	S A	FF	FR	S	Α	W/L	SCORE
09/08	at Vikings	S	5	3	2 1.0	1.0	1	4	1	0	0	0	0	0	1	0	0	0	0 0	0	0	0	0	L	12-28
09/15	Eagles	S	5	3	2 1.0	8.0	1	8	2	0	0	0	0	0	0	0	0	0	0 0	0	0	0	0	W	24-20
09/22	at Colts	S	2	2	0.0	0.0	2	5	0	0	0	0	0	0	0	0	0	0	0 0	0	0	0	0	L	24-27
09/29	Titans	S	7	1	6 0.0	0.0	0	0	1	0	0	0	0	0	0	0	0	0	0 0	0	0	0	0	L	10-24
10/06	at Texans	S	7	5	2 0.0	0.0	1	1	0	0	0	0	0	0	1	0	0	0	0 0	0	0	0	0	L	32-53
10/13	at Cardinals	S	6	2	4 0.0	0.0	0	0	0	0	0	0	0	0	0	0	0	0	0 0	0	0	0	0	L	33-34
10/20	Rams	S	4	3	1 0.0	0.0	0	0	1	0	0	0	0	0	0	0	0	0	0 0	0	0	0	0	L	10-37
10/27	Seahawks	S	8	3	5 1.0	9.0	1	9	2	0	0	0	0	0	0	0	0	0	0 0	0	0	0	0	L	20-27
11/10	at Saints	S	3	2	1 2.5	17.0	2	14	5	0	0	0	0	0	0	0	0	0	0 0	0	0	0	0	W	26-9
11/17	at Panthers	S	0	0	0.0	0.0	0	0	1	0	0	0	0	0	0	0	0	0	0 0	0	0	0	0	W	29-3
11/24	Buccaneers	S	2	0	2 0.0	0.0	0	0	0	0	0	0	0	0	0	0	0	0	0 0	0	0	0	0	L	22-35
11/28	Saints	S	6	5	1 0.0	0.0	0	0	0	0	0	0	0	0	0	0	0	0	0 0	0	0	0	0	L	18-26
12/08	Panthers	S	4	4	0.0	0.0	1	1	0	0	0	0	0	0	0	0	0	0	0 0	0	0	0	0	W	40-20
12/15	at 49ers	S	6	2	4 0.0	0.0	1	6	0	0	0	0	0	0	0	0	0	0	0 0	0	0	0	0	W	29-22
12/22	Jaguars	S	3	2	1 1.0	6.0	1	6	2	0	0	0	0	0	0	0	0	0	0 0	0	0	0	0	W	24-12
12/29	at Buccaneers	S	1	1	0 1.0	8.0	1	8	1	0	0	0	0	0	0	0	0	0	0 0	0	0	0	0	W	28-22+
2010 T	OTALC	16.16	60	20	21 7 5	40.0	12	62	16	0	^	^	0	\sim	2	0	Λ	_	Λ Λ	^	\sim	^	\sim	7.0	

2019 TOTALS + - Overtime

GRADY JARRETT'S 2018 GXG REGULAR-SEASON STATISTICS (FA	LCONS)	TISTICS (FALCONS)
--	--------	-------------------

					TA	ACKLE	S			INT	ERCE	PTI	ON:	S	FU	MBLES	,	ST			MIS	C		
DATE	OPPONENT	P/S	TK	S	A SK	YDS ⁻	TFL '	YDS (QBH	NO Y	′DS	LG	TD	PD	FF	FR YD	s ·	TK S A	FF	FR	S	Α	W/L	SCORE
09/06	at Eagles	S	5	3	2 0.0	0.0	0	0	1	0	0	0	0	0	0	0	0	000	0	0	0	0	L	12-18
09/16	Panthers	S	5	2	3 0.0	0.0	0	0	3	0	0	0	0	0	0	0	0	000	0	0	0	0	W	31-24
09/23	Saints	S	3	2	1 0.0	0.0	0	0	0	0	0	0	0	0	0	0	0	0 0 0	0	0	0	0	L	37-43+
09/30	Bengals	S	3	2	1 0.0	0.0	1	2	0	0	0	0	0	0	0	0	0	000	0	0	0	0	L	36-37
10/07	at Steelers									I١	IAC	TIVE	Ξ										L	17-41
10/14	Buccaneers									I١	IAC	ΓIVE	Ξ										W	34-29
10/22	Giants	S	5	2	3 2.0	11.0	2	11	2	0	0	0	0	0	0	0	0	000	0	0	0	0	W	23-20
11/04	at Washington	S	3	1	2 1.0	9.0	1	9	1	0	0	0	0	0	0	0	0	0 0 0	0	0	0	0	W	38-14
11/11	at Browns	S	3	1	2 0.0	0.0	0	0	0	0	0	0	0	0	0	0	0	000	0	0	0	0	L	16-28
11/18	Cowboys	S	3	2	1 0.0	0.0	0	0	2	0	0	0	0	0	0	0	0	000	0	0	0	0	L	19-22
11/22	at Saints	S	1	0	1 0.0	0.0	0	0	1	0	0	0	0	0	0	0	0	0 0 0	0	0	0	0	L	17-31
12/02	Ravens	S	7	4	3 1.0	4.0	0	0	1	0	0	0	0	0	2	0	0	000	0	0	0	0	L	16-26
12/09	at Packers	S	2	2	0.0	0.0	1	2	0	0	0	0	0	0	0	0	0	0 0 0	0	0	0	0	L	20-34
12/16	Cardinals	S	7	4	3 2.0	12.0	2	12	2	0	0	0	0	0	1	0	0	000	0	0	0	0	W	40-14
12/23	at Panthers	S	3	1	2 0.0	0.0	0	0	2	0	0	0	0	0	0	0	0	000	0	0	0	0	W	24-10
12/30	at Buccaneers	S	2	1	1 0.0	0.0	1	2	1	0	0	0	0	0	0	0	0	000	0	0	0	0	W	34-32
2018 T	OTALS	14-14	52	27	25 6.0	36.0	8	38	16	0	0	0	0	0	3	0	0	000	0	0	0	0	7-9	



CAREER

- Has seen action in 69 games with 67 starts while totaling 512 total tackles (339 solo) with 6.5 sacks, 11 interceptions (five touchdowns), three forced fumbles and 37 passes defensed.
- » Tallied 105 total tackles (71 solo), a career-high 4.5 sacks, eight tackles for loss, 10 quarterback hits, two interceptions, one interception returned for a touchdown, one forced fumble and one fumble recovery in 16 games with 16 starts in 2020.
- » Has five career interceptions returned for touchdowns, the most by any defensive player since he entered the NFL in 2016 and the most by a linebacker since 2006.
- » Notched 110 total tackles (68 solo), eight tackles for loss, four quarterback hits, one interception return for a touchdown, one fumble recovery and five passes defensed in 2019.
- In Week 17 against Tampa Bay in 2019, Jones intercepted Jameis Winston and ran 27 yards to the end zone for a game-winning touchdown in overtime. It marked his fourth career pick-six, becoming the only player in the NFL with at least four interceptions returned for touchdowns since 2016. He also became the seventh player with a game-winning interception return for a touchdown in overtime since 2002 and the first since 2015.
- » In 2018, was placed on Injured Reserve after Week 1 contest at the Philadelphia Eagles, missing 10 games. Played and started the remaining five games of the season, tallying 53 tackles (34 solo), two interceptions (one touchdown), one sack, six passes defensed, one forced fumble and one tackle for loss.
- » Recorded a career-high 15 tackles (13 solo) during Week 13 against the Baltimore Ravens, his first game back after injury in 2018.
- Intercepted QB Josh Rosen during Week 15 against the Arizona Cardinals for his third pick-six since 2016, tied for the most in the NFL during that span with Eddie Jackson and Alec Ogletree (2018).
- » In 2017 playing in 16 games, tallied a career-best 138 tackles (91 solo), three interceptions, one sack, six tackles for loss, and nine passes defensed. Named to his first Pro Bowl, replacing an injured Luke Kuechly.
- Made a playoff-high 10 stops (seven solo) with one tackle for loss and one pass defense in Atlanta's Wild-Card win over the Los Angeles Rams.
- » Played in 15 games with 13 starts. Tied for the team lead with 106 total tackles (75 solo). Has also added three interceptions, two touchdowns, two quarterback hits, four tackles for loss, two forced fumbles and 11 passes defensed.
- Started at linebacker in his NFL debut against Tampa Bay (9/11/16).
- » Posted six tackles (five solo) with one quarterback hit. Totaled nine tackles, one interception and two passes defensed at New Orleans (9/26/16). Lifted the Falcons to

- victory with a 90-yard pick six in the third quarter. His interception return is tied for the third longest in franchise history with Ken Reaves and trails only Tom Pridemore (101), Chevis Jackson (95).
- Earned NFC Defensive Rookie of the Month in September. Recorded 25 total tackles, which led all rookies in that category during the month.
- or Grabbed his third interception of the season and second touchdown in Atlanta's 42-14 win over Los Angeles (12/11/16). The rookie from LSU intercepted Jared Goff and returned the pick 33 yards for a score. With the INT, Jones became just the fourth Falcon first Falcons rookie to return two interceptions for touchdowns in a single season.
- » Sealed Atlanta's Divisional Round playoff win when he intercepted a Russell Wilson pass with just over two minutes remaining in the game. Added five tackles and one tackle for loss.

HONORS

- » Pro Bowl Selection (2018)
- » NFC Defensive Player of the Week (Week 14, 2017)

COLLEGE

- Played in 51 games with 12 starts, with 11 of those starts coming last season during his senior year for the Tigers. Jones made the most of his senior season by leading LSU in tackles with 100. He recorded a total of 165 tackles, 21.0 tackles for loss, and 5.0 sacks during his career in Baton Rouge. Earned recognition as a permanent team captain for the 2015 season in a post-season vote by the team.
- Was also named LSU's defensive MVP for 2015, along with defensive back Jamal Adams. Played in all 12 games with 11 starts as a senior in 2015. Named one of five finalists for the Butkus Award, which is given annually to the top linebacker in college football. Led Tigers with 100 tackles and 13.5 tackles for loss. Also added 5.0 sacks, six. QB hurries and a pair of interceptions. Posted double-digit tackles in six of LSU's 12 games, including a career-best 14 stops against Ole Miss.
- » Saw action in all 13 games and started at Will linebacker in place of Kwon Alexander versus Louisiana Monroe during his junior season in 2014. Tallied 27 total tackles and 3.5 tackles for a loss. His eight special teams tackles ranked third on the team.
- » Played in all 13 games as a sophomore in 2013. Continued to make his mark as a hard-hitting player on kickoff coverage. Tallied 15 total tackles.
- Saw action in 13 games as a true freshman. Made an impact on kickoff coverage and finished the year with 23 tackles, most of which came on special teams. Also added three tackles for loss and recovered a fumble.

PERSONAL

- Led Jesuit High School to one of the best seasons in school history as a senior, finishing 12-1 and reaching the quarterfinals of the 5A playoffs. Named LSWA Class 5A Outstanding Defensive Player and first-team All-State in 2011 after posting 179 tackles, eight sacks, five forced fumbles, three interceptions and three fumble recoveries. Named the New Orleans 5A Catholic League Defensive Player of the Year in 2011. Also named to the New Orleans
- Times-Picayune 2012 Blue Chip list and was listed on the 2011 Jackson Clarion Herald Elite Football Team in addition to earning the New Orleans Times-Picayune Metro Defensive Player of the Year award.
- » Parents are Cal and Tahonas Jones. Nicknamed "Debo". Has a sister, Cassidy.
- » Majored in sports administration.

TRANSACTIONS

- » Selected by the Falcons in the second round (52nd overall) of the 2016 NFL Draft.
- » Placed on Injured Reserve on September 11, 2018.

REG	ULA	R SEA	SON C	COMPA	RISON	I: DEFE	NSIVE	- TEI	NNES	SEE .	TITAN	S		
			7	ACKLES								I	ИISC	
DATE OPP	W/L	GP/GS	TOT	SOLO	ASST	SACK	YDS.	INT	TFL	PD	QBH	TD	FF	FR
9/29/19 ATL vs. TEN	L	S	8	3	5	0.0	0.0	0	0	0	0	0	0	0
TOTALS	0/1	1/1	8	3	5	0.0	0.0	0	0	0	0	0	0	0

		DEION	JONI	ES'	NF	L R	EGI	ULA	R S	EA!	SON	DE	FEN	ISI	/E	ST	AT	15	TIC	S						
	_	_					TAC	CKLES	;			11	NTER	CEPTI	ONS		FU	IMB	LES			ST			MIS	SC
DATE	TEAM	GP	GS	TK	S	Α	TFL	YDS	SK	YDS	QBH	NO	YDS	LG	TD	PD	FF	FR	YDS	ΤK	S	Α	FF	FR	S	Α
2020	Falcons	16	16	106	73	33	9	43	4.5	38.5	10	2	84	67t	1	6	1	1	0	0	0	0	0	0	0	0
2019	Falcons	16	16	110	68	42	8	19	0.0	0.0	4	1	27	27t	1	5	0	1	5	0	0	0	0	0	0	0
2018	Falcons	6	6	53	34	19	1	4	1.0	4.0	0	2	61	41t	1	6	1	0	0	0	0	0	0	0	0	0
2017	Falcons	16	16	138	91	47	10	19	1.0	0.0	0	3	42	41	0	10	0	0	0	0	0	0	0	0	0	0
2016	Falcons	15	13	106	75	31	4	3	0.0	0.0	2	3	165	90t	2	11	1	0	0	2	0	2	0	0	0	0
NFL TC	TALS	69	67	513	341	172	32	88	6.5	42.5	16	11	379	90T	5	38	3	2	5	2	0	2	0	0	0	0

		DEIL	JN JU	INE		N	34	rus	15	EAS	UNI	ner	ENS	עונ	E 8	HA	Ш	9 I	165							
							T	ACKLE	ES			IN	ITERC	EPT	ION:	S	FU	MB	SLES			ST			MIS	SC
DATE	TEAM	GP	GS	ΤK	S	Α	TFL	YDS	SK	YDS	QBH	NO	YDS	LG	TD	PD	FF	FR	YDS	ΤK	S	Α	FF	FR	S	Α
2017	Falcons	2	2	13	9	4	1	5	0.0	0.0	0	0	0	0	0	1	0	0	0	0	0	0	0	0	0	0
2016	Falcons	3	3	20	15	5	2	3	0.0	0.0	1	1	28	28	0	3	1	0	0	0	0	0	0	0	0	0
NFL TO	DTALS	5	5	33	24	9	3	8	0.0	0.0	1	1	28	28	0	4	1	0	0	0	0	0	0	0	0	0

DEION JONES' SINGLE-GAME HIGHS: DEFENSIVE

Total Tackles	15 vs. Baltimore Ravens, Dec 02, 2018 14 at Carolina Panthers, Dec 23, 2018 13 vs. New Orleans Saints, Dec 07, 2017 1 more at 13.	Tackles For Loss	3 vs. Los Angeles Rams, Oct 20, 2019 3 vs. New Orleans Saints, Dec 07, 2017 2 at Carolina Panthers. Oct 29,
Sacks	1.0 vs. Tampa Bay Buccaneers, Dec 20, 2020 1.0 at New Orleans Saints, Nov 22, 2020 4 more at 1.0.	Interceptions	2020 5 more at 2. 1 vs. Las Vegas Raiders, Nov 29,
Passes Defensed	4 at Minnesota Vikings, Oct 18, 2020 3 vs. New Orleans Saints, Jan 01, 2017 2 vs. Arizona Cardinals, Dec 16, 2018	interceptions	2020 1 at Minnesota Vikings, Oct 18, 2020 9 more at 1.
Forced Fumbles	1 at Los Angeles Chargers, Dec 13, 2020 1 at Carolina Panthers, Dec 23, 2018 1 more at 1.	Interception Return Yards	90 at New Orleans Saints, Sep 26, 2016 67 vs. Las Vegas Raiders, Nov 29,
Fumble Recoveries	1 vs. New Orleans Saints, Dec 06, 2020 1 at Tampa Bay Buccaneers, Dec 29, 2019		2020 42 vs. San Diego Chargers, Oct 23, 2016
		Special Teams Tackles Longest Opponent's Fumble Return	2 at Seattle Seahawks, Oct 16, 2016 5 at Tampa Bay Buccaneers, Dec 29, 2019

		Return	29, 2019
	DEION JONES' SINGLE-GAME	HIGHS - POSTSEAS	ON: DEFENSIVE
Total Tackles	10 at Los Angeles Rams, Jan 06, 2018 9 vs. New England Patriots, Feb 05, 2017 6 vs. Green Bay Packers, Jan 22, 2017	Tackles For Loss	1 at Los Angeles Rams, Jan 06, 2018 1 vs. New England Patriots, Feb 05, 2017 1 more at 1.
Passes Defense	d 1 at Los Angeles Rams, Jan 06, 2018 1 vs. New England Patriots, Feb 05, 2017 2 more at 1.	Interceptions Interception Return Ya	1 vs. Seattle Seahawks, Jan 14, 2017 rds 28 vs. Seattle Seahawks, Jan 14, 2017

Forced Fumbles 1 vs. New England Patriots, Feb 05, 2017

DEION JONES' 2020 GXG REGULAR-SEASON STATISTICS (FALCONS) TACKLES INTERCEPTIONS FUMBLES MISC ST DATE OPPONENT P/S TK S A SK YDS TFL YDS QBH NO YDS LG TD PD FF FR YDS TK S A FF FR S A W/L SCORE 09/13 Seahawks 0 0 0 0 0 0 0 0 0 0000000 25-38 S 9 6 3 0.0 0.0 2 -1 7 2 5 0.5 2.5 0 0 0 09/20 at Cowbovs ς Ω Ω 1 Ω Ω Ω Ω O 0000000 1 39-40 09/27 Bears ς 6 2 4 0.0 0.0 Ω 0 0 0 Ω 0 0 0 0 0 0 000000 Ω L 26-30 10/05 at Packers ς 6 2 0.0 0.0 Λ Λ Λ 0 0 0 0 00000 16-30 R 1 Λ 0 0 1 10/11 Panthers 7 0 0 0 0 0 0 0 0 00000 16-23 S 5 2 0.0 0.0 0 0 0 0 0 L 10/18 at Vikings 4 3 1 0.0 0.0 0 1 17 17 0 4 0 0 0 00000 0 0 W 40-23 10/25 4 3 1 1.0 9.0 2 9 1 0 0 0 0 0 0 0 00000 0 0 L 22-23 Lions 10/29 at Panthers S 6 5 1 1.0 8.0 2 8 3 0 0 Ω 0 0 0 0 0 00000 0 0 W 25-17 0 0 11/08 Broncos S 6 5 1 0.0 0.0 0 0 0 0 0 0 1 0 0 0000000 W 34-27 11/22 at Saints S 6 5 1 1.0 11.0 2 0 0 0 0 0 0 0 0 00000 0 0 ī 9-24 1 11 5 3 2 0.0 0.0 0 67 0 0000000 43-6 11/29 Raiders ς Ω 0 1 67 1 1 0 0 W 12/06 Saints ς 10 8 2 0.0 0.0 Λ Ω Ω Ω Ω Ω Ω 0 0 00000 0 0 16-21 - 1 1 12/13 at Chargers S 6 4 2 0.0 0.0 0 0 0 0 0 0 0 1 0 0 0000000 L 17-20 12/20 Buccaneers 10 5 5 1.0 8.0 1 8 2 0 0 0 0 0 0 0 0 00000 0 0 27-31

0 0 0 0 0 0 0 0

0000000

14-17

27-44

0 01/03 at Buccaneers 3 1 0.0 0.0 0 0 0 0 0 0 0 0 0 0 0 00000 0 0 2020 TOTALS 16-16 106 73 33 4.5 38.5 9 43 10 2 84 67T 1 6 1 1 0 00000004-12

0

	DEIO	IOL V	NES	1 2	2019	GXC	G A	EGL	JLA	R-5	ĒΑ	SO	N S	ST	Αī	TIS'	TIC	S (F	ΑL	CC	IN	S)		
					TA	CKLE	S			IN	TERC	EPTI	ONS	5	FU	MBL	ES.	ST			MI:	SC		
DATE	OPPONENT	P/S	TK	S	A SK	YDS ⁻	TFL	YDS (QBH	NO '	YDS	LG	TD	PD	FF	FR Y	ΏS	TK S A	FF	FR	S	Α	W/L	SCORE
09/08	at Vikings	S	4	4	0.0	0.0	0	0	0	0	0	0	0	0	0	0	0	000	0	0	0	0	L	12-28
09/15	Eagles	S	7	6	1 0.0	0.0	1	2	1	0	0	0	0	0	0	0	0	000	0	0	0	0	W	24-20
09/22	at Colts	S	9	7	2 0.0	0.0	2	8	0	0	0	0	0	1	0	0	0	000	0	0	0	0	L	24-27
09/29	Titans	S	8	3	5 0.0	0.0	0	0	0	0	0	0	0	0	0	0	0	000	0	0	0	0	L	10-24
10/06	at Texans	S	11	6	5 0.0	0.0	0	0	0	0	0	0	0	0	0	0	0	000	0	0	0	0	L	32-53
10/13	at Cardinals	S	6	5	1 0.0	0.0	1	2	0	0	0	0	0	0	0	0	0	000	0	0	0	0	L	33-34
10/20	Rams	S	11	8	3 0.0	0.0	3	4	0	0	0	0	0	0	0	0	0	000	0	0	0	0	L	10-37
10/27	Seahawks	S	4	2	2 0.0	0.0	0	0	0	0	0	0	0	0	0	0	0	000	0	0	0	0	L	20-27
11/10	at Saints	S	5	2	3 0.0	0.0	0	0	0	0	0	0	0	0	0	0	0	000	0	0	0	0	W	26-9
11/17	at Panthers	S	8	4	4 0.0	0.0	0	0	0	0	0	0	0	0	0	0	0	000	0	0	0	0	W	29-3
11/24	Buccaneers	S	9	5	4 0.0	0.0	1	3	1	0	0	0	0	0	0	0	0	000	0	0	0	0	L	22-35
11/28	Saints	S	9	7	2 0.0	0.0	0	0	1	0	0	0	0	1	0	0	0	000	0	0	0	0	L	18-26
12/08	Panthers	S	4	2	2 0.0	0.0	0	0	0	0	0	0	0	1	0	0	0	000	0	0	0	0	W	40-20
12/15	at 49ers	S	9	3	6 0.0	0.0	0	0	1	0	0	0	0	0	0	0	0	000	0	0	0	0	W	29-22
12/22	Jaguars	S	3	2	1 0.0	0.0	0	0	0	0	0	0	0	1	0	0	0	000	0	0	0	0	W	24-12
12/29	at Buccaneers	S	3	2	1 0.0	0.0	0	0	0	1	27	27	1	1	0	1	5	000	0	0	0	0	W	28-22+
2019 T	OTALS	16-16	110	68	42 0.0	0.0	8	19	4	1	27	27T	1	5	0	1	5	000	0	0	0	0	7-9	


+ - Overtime

12/27 at Chiefs

S

8 8 0 0.0 0.0

	DEION	ı Joi	NES	2	2018	GX(5	HEGU	JL A	IHE:	5EA	50	N :	51	A	115	TIC	:5 (I	FA	LC	ПN	5)		
					TA	ACKLE	S			INT	ΓERC	EPTIC	SNC	;	FUI	MBLE	ES	5	Т		MI	SC		
DATE	OPPONENT	P/S	TK	S	A SK	YDS ⁻	ΓFL	YDS (QBH	NO ,	YDS	LG	TDI	PD	FF I	FR Y	DS	TK S	ΑF	F FR	S	Α	W/L	SCORE
09/06	at Eagles	S	9	4	5 0.0	0.0	0	0	0	1	20	20	0	2	0	0	0	0 0	0 (0 0	0	0	L	12-18
09/16	Panthers									INJU	RED	RESE	RVE	Ε									W	31-24
09/23	Saints									INJU	RED	RESE	RVE	Ε									L	37-43+
09/30	Bengals									INJU	RED	RESE	RVE	Ξ									L	36-37
10/07	at Steelers									INJU	RED	RESE	RVE	Ε									L	17-41
10/14	Buccaneers									INJU	RED	RESE	RVE										W	34-29
10/22	Giants									INJU	RED	RESE	RVE	Ε									W	23-20
11/04	at Washington									INJU	RED	RESE	RVE	Ε									W	38-14
11/11	at Browns									INJU	RED	RESE	RVE										L	16-28
11/18	Cowboys									I	NAC	TIVE											L	19-22
11/22	at Saints									- 1	NAC	TIVE											L	17-31
12/02	Ravens	S	15	13	2 1.0	4.0	1	4	0	0	0	0	0	0	0	0	0	0 0	0 (0 0	0	0	L	16-26
12/09	at Packers	S	7	3	4 0.0	0.0	0	0	0	0	0	0	0	2	0	0	0	0 0	0 (0 0	0	0	L	20-34
12/16	Cardinals	S	4	3	1 0.0	0.0	0	0	0	1	41	41	1	2	0	0	0	0 0	0 (0 0	0	0	W	40-14
12/23	at Panthers	S	14	8	6 0.0	0.0	0	0	0	0	0	0	0	0	1	0	0	0 0	0 (0 0	0	0	W	24-10
12/30	at Buccaneers	S	4	3	1 0.0	0.0	0	0	0	0	0	0	0	0	0	0	0	0 0	0 (0 0	0	0	W	34-32
2018 TO		6-6	53 3	34	19 1.0	4.0	1	4	0	2	61	41T	1	6	1	0	0	0 0	0 (0 0	0	0	7-9	



SAM JONES

Offensive Lineman

02/21/96

HEIGHT **6'5"**

WEIGHT 290 LBS NFL EXP.

2 YRS

ACQUIRED FA-'21

HOMETOWN

HIGHLANDS RANCH, COLO.

COLLEGE

ARIZONA STATE

CAREER

- » Appeared in four games as a rookie with Denver as a reserve offensive lineman and played on special teams.
- » Spent time with Denver, Arizona and Indianapolis since entering the NFL in 2018.

COLLEGE

- Played 32 games (25 starts) in three seasons (2015-17) at Arizona State University.
- Earned honorable mention All-Pac-12 accolades after starting all 13 games at left guard during his redshirt junior season.
- » Started the first seven games of his redshirt sophomore

season before suffering a season-ending foot injury.

» Played 12 games with three starts at left guard, one at left tackle and another at right tackle as a redshirt freshman in 2015.

PERSONAL

- Attended Thunderr Rigdge High School in Highlands Ranch, Colorado.
- Earned all-state honors by The Denver Post as both a junior and senior.
- Helped lead the Grizzlies to two league championships and two state semifinal appearances.

TRANSACTIONS

- » Originally selected by the Denver Broncos in the sixth round (183rd overall) of the 2018 NFL Draft.
- » Waived by Denver on August. 31, 2019.
- Signed to the Arizona Cardinals practice squad on Sept. 2, 2019.
- » Waived by the Cardinals on Sept. 4, 2020.
- » Signed to the Indianapolis Colts practice squad on Dec. 30, 2020.
- Waived by the Colts on May 12, 2021.
- » Signed by the Atlanta Falcons on May 13, 2021.

SAM JONES' NFL REGULAR SEASON STATISTICS

DATE	TEAM	GP	GS
2020	Colts	0	0
2019	Cardinals	0	0
2018	Broncos	5	0
NEL TO	TAIS	5	0

SAM JONES' NFL POSTSEASON STATISTICS

DATE	TEAM	GP	GS
2020	Colts	0	0
	TALS	0	0

SAM JONES' 2020 GXG REGULAR-SEASON STATISTICS (COLTS) W/L SCORE DATE OPPONENT 09/13 at Jaguars NOT ON ROSTER L 20-27 09/20 Vikings NOT ON ROSTER W 28-11 09/27 Jets NOT ON ROSTER W 36-7 10/04 at Bears NOT ON ROSTER W 19-11 10/11 at Browns NOT ON ROSTER ī 23-32 10/18 Bengals W 31-27 NOT ON ROSTER 11/01 at Lions NOT ON ROSTER W 41-21 11/08 Ravens NOT ON ROSTER L 10-24 11/12 at Titans NOT ON ROSTER W 34-17 11/22 Packers NOT ON ROSTER W 34-31+ NOT ON ROSTER 26-45 11/29 Titans 1 12/06 at Texans NOT ON ROSTER W 26-20 12/13 at Raiders NOT ON ROSTER W 44-27 W 27-20 12/20 Texans NOT ON ROSTER 12/27 at Steelers NOT ON ROSTER L 24-28 01/03 Jaguars PRACTICE SQUAD W 28-14 2020 TOTALS 0-0 11-5

	SAM .	JONE	S' 2019 GXG REGULAR-SEASON STATISTICS (CARDINALS)	
DATE	OPPONENT	P/S		W/L/ T	SCORE
09/08	Lions		PRACTICE SQUAD	Т	27-27+
09/15	at Ravens		PRACTICE SQUAD	L	17-23
09/22	Panthers		PRACTICE SQUAD	L	20-38
09/29	Seahawks		PRACTICE SQUAD	L	10-27
10/06	at Bengals		PRACTICE SQUAD	W	26-23
10/13	Falcons		PRACTICE SQUAD	W	34-33
10/20	at Giants		PRACTICE SQUAD	W	27-21
10/27	at Saints		PRACTICE SQUAD	L	9-31
10/31	49ers		PRACTICE SQUAD	L	25-28
11/10	at Buccaneers		PRACTICE SQUAD	L	27-30
11/17	at 49ers		PRACTICE SQUAD	L	26-36
12/01	Rams		PRACTICE SQUAD	L	7-34
12/08	Steelers		PRACTICE SQUAD	L	17-23
12/15	Browns		PRACTICE SQUAD	W	38-24
12/22	at Seahawks		PRACTICE SQUAD	W	27-13
12/29	at Rams		PRACTICE SQUAD	L	24-31
2019 T	OTALS	0-0		5-10-1	

	SAM	JONI	ES' 2018 GXG REGULAR-SEASON STATISTICS (BRONCOS)		
DATE	OPPONENT	P/S		W/L	SCORE
09/09	Seahawks		ON INACTIVE LIST	W	27-24
09/16	Raiders		ON INACTIVE LIST	W	20-19
09/23	at Ravens		ON INACTIVE LIST	L	14-27
10/01	Chiefs		ON INACTIVE LIST	L	23-27
10/07	at Jets		ON INACTIVE LIST	L	16-34
10/14	Rams		ON INACTIVE LIST	L	20-23
10/18	at Cardinals		DID NOT PLAY (NON-INJURY)	W	45-10
10/28	at Chiefs		DID NOT PLAY (NON-INJURY)	L	23-30
11/04	Texans		ON INACTIVE LIST	L	17-19
11/18	at Chargers	P		W	23-22
11/25	Steelers		ON INACTIVE LIST	W	24-17
12/02	at Bengals		ON INACTIVE LIST	W	24-10
12/09	at 49ers	P		L	14-20
12/15	Browns	Р		L	16-17
12/24	at Raiders	P		L	14-27
12/30	Chargers	Р		L	9-23
2018 T	OTALS	5-0		6-10	

+ - Overtime

SAM JONES' 2020 GXG POSTSEASON STATISTICS (COLTS)										
DATE OPPONEN	T P/S		W/L	SCORE						
01/09 at Bills	, and the second	PRACTICE SQUAD	L	24-27						
2020 TOTALS	0-0		0-1							



YOUNGHOE

Kicker

BIRTHDATE 08/03/94 HEIGHT

WEIGHT 195 LBS 5'1N"

NFL EXP

4 YRS

ACQUIRED

FA '19

HOMETOWN

SEOUL, SOUTH KOREA

GEORGIA SOUTHERN

CARFER

- » 63-for-71 (88.7 percent) on field goals in his career, including a career-long 54-yard kick
- Made 37-of-39 attempts (94.9 percent), including 8-of-8 from at least 50 yards and 33 extra point attempts for a career-high 144 points in 15 games in 2020. Led the NFL in made field goals and tied for the league lead in points scored.
- Surpassed Matt Bryant (35 in 2016, 2017) for the most made field goals in a single season with 37, and became the first player in franchise history to make at least eight field goals of at least 50 yards without a miss.
- From Week 4-15 of the 2020 season, made 27 consecutive field goals, the longest such streak in a single season in franchise history and the second-longest streak in franchise history overall.
- Played in eight games for the Falcons in 2019, converting 23-of-26 field goal attempts, 15 PATs and totaling 84 points. Koo led the NFL with most points from Week 10-17.
- Went four-for-four (37, 36, 48, 30) on field goals in his debut with the Falcons against the New Orleans Saints in Week 10 of 2019. Named NFC Special Teams Player of the Week for his performance.
- Made all four field goal attempts, including a 37-yarder, 35-yarder, 29-yarder, and a season-long 50-yarder during Week 14 against the Carolina Panthers in 2019. The Georgia Southern alum also recovered Damontae Kazee's Georgia Southern albin also recovered Darlioniae Nazee fumble at the Carolina 16-yard line, which set up his 29-yard field goal. Named NFC Special Teams Player of the Week for his performance.
- Spent time with the New England Patriots practice squad during October of 2019.

- Signed with the Atlanta Legends of the AAF in January of 2019 where he was 14-for-14 on field goals in eight games.
- Signed by the Los Angeles Chargers as a free agent following the 2017 NFL Draft; converted three of six fieldgoal attempts and all nine of his extra-point attempts.

HONORS

- » Pro Bowl Selection (2020)
- NFC Special Teams Player of the Week (2x Week 10, 2019; Week 14, 2019)
- » NFC Special Teams Player of the Month (November,

COLLEGE

- Became the first kicker in Georgia Southern history to be named a finalist for the Lou Groza Award.
- In 2016, he became the program's first FBS All-American (Third-Team).
- » During his senior season (2016), he led the team in scoring with 85 points and also ranked second in the country for field goal percentage hitting 19 of 20 tries.
- » At the end of his collegiate career, he set a new school record for career field goal percentage, hitting 31 of 35 (88.6%).
- Received All-Sun Belt honors.

PERSONAL

One of four NFL players born in South Korea.

IN THE COMMUNITY

Giving Back

» In 2019, his first season with the Falcons, Koo and a small group of teammates hosted a Thanksgiving Dinner for homeless women at the Atlanta Mission.

TRANSACTIONS

- » Signed with the Los Angeles Chargers as an undrafted free agent following the 2017 NFL Draft.
- Signed with the Atlanta Legends of the AAF on January 14, 2019.
- Signed to the New England Patriots practice squad on October 4, 2019.
- Signed by the Atlanta Falcons on October 29, 2019.

		YOUNG	HOE KOC)'S NFL	REGULA	R SEAS	SON KI	CKING S	TATISTI	CS	
DATE	TEAM	GP	FGM	FGA	PCT.	LG	XP	XPA	PCT.	BLK	PTS
2020	Falcons	15	37	39	94.9	54	33	36	91.7	0	144
2019	Falcons	8	23	26	88.5	50	15	16	93.8	0	84
	Went from L.A. Chargers to Atlanta.										
2019	Chargers	0	0	0	0.0	0	0	0	0.0	0	0
2019	TOTAL	8	23	26	88.5	50	15	16	93.8	0	84
2018	Chargers	0	0	0	0.0	0	0	0	0.0	0	0
2017	Chargers	4	3	6	50.0	41	9	9	100.0	1	18
NFL TC	TALS	27	63	71	88.7	54	57	61	93.4	1	246

YOUNGHOE KOO'S NFL REGULAR SEASON FIELD-GOAL ACCURACY STATISTICS

DATE	TEAM	1-19	PCT.	20-29	PCT.	30-39	PCT.	40-49	PCT.	50+	PCT.
2020	Falcons	0-0	0.0	10-10	100.0	11-12	91.7	8-9	88.9	8-8	100.0
2019	Falcons	0-0	0.0	6-6	100.0	9-10	90.0	7-9	77.8	1-1	100.0
				Went	from L.A. C	hargers to A	tlanta.				
2019	Chargers	0-0	0.0	0-0	0.0	0-0	0.0	0-0	0.0	0-0	0.0
2019	TOTAL	0-0	0.0	6-6	100.0	9-10	90.0	7-9	77.8	1-1	100.0
2018	Chargers	0-0	0.0	0-0	0.0	0-0	0.0	0-0	0.0	0-0	0.0
2017	Chargers	0-0	0.0	2-2	100.0	0-0	0.0	1-4	25.0	0-0	0.0
NFL TO	OTALS	0-0	0.0	18-18	100.0	20-22	90.9	16-22	72.7	9-9	100.0

YOUNGHOE KOO'S SINGLE-GAME HIGHS: KICKER

Field Goals Made	5 vs. Las Vegas Raiders, Nov 29, 2020	Points	19 vs. Las Vegas Raiders, Nov 29, 2020
	5 at Tampa Bay Buccaneers, Dec 29, 2019		16 at Minnesota Vikings, Oct 18, 2020
	4 at Carolina Panthers, Oct 29, 2020		16 at Tampa Bay Buccaneers, Dec 29, 2019
	1 more at 1		1 more at 16

Field Goal Attempts 5 vs. Las Vegas Raiders, Nov 29, 2020 Special Teams Tackles 1 vs. Denver Broncos, Nov 08, 2020 5 at Tampa Bay Buccaneers, Dec 29, 2019 Kickoff Average 66.2 vs. Jacksonville Jaguars, Dec 22, 2019 4 at Carolina Panthers, Oct 29, 2020 66.2 vs. Tampa Bay Buccaneers, Dec 20, 2020

...5 more at 4. 66.1 vs. Carolina Panthers, Dec 08, 2019 Longest Field Goals Made 54 vs. Las Vegas Raiders, Nov 29, 2020 Field Goal Percentage 100.0 vs. Las Vegas Raiders, Nov 29, 2020 54 vs. Carolina Panthers, Oct 11, 2020 100.0 at Carolina Panthers, Oct 29, 2020

53 vs. New Orleans Saints, Dec 06, 2020 ...5 more at 100.0. **PATs Made** 4 vs. Las Vegas Raiders, Nov 29, 2020 4 vs. Denver Broncos, Nov 08, 2020 ...2 more at 4.

4 vs. Las Vegas Raiders, Nov 29, 2020

4 vs. Denver Broncos, Nov 08, 2020

...2 more at 4.

PAT Attempts

YOUNGHOE KOO'S 2020 GXG REGULAR-SEASON STATISTICS (FALCONS) FIELD GOALS EXTRA POINTS DATE OPPONENT 00/12 Caabaulta

09/13	Seahawks	Р	2	2	100.0	49	1	2	50.0	0	/	L	25-38
09/20	at Cowboys	Р	4	4	100.0	42	3	3	100.0	0	15	L	39-40
09/27	Bears	P	2	3	66.7	36	2	3	66.7	0	8	L	26-30
10/05	at Packers					ON IN	ACTIVE LIS	T				L	16-30
10/11	Panthers	P	3	3	100.0	54	1	1	100.0	0	10	L	16-23
10/18	at Vikings	P	4	4	100.0	50	4	4	100.0	0	16	W	40-23
10/25	Lions	P	0	0	0.0	0	2	2	100.0	0	2	L	22-23
10/29	at Panthers	Р	4	4	100.0	37	1	2	50.0	0	13	W	25-17
11/08	Broncos	P	2	2	100.0	52	4	4	100.0	0	10	W	34-27
11/22	at Saints	P	3	3	100.0	52	0	0	0.0	0	9	L	9-24
11/29	Raiders	P	5	5	100.0	54	4	4	100.0	0	19	W	43-6
12/06	Saints	P	3	3	100.0	53	1	1	100.0	0	10	L	16-21
12/13	at Chargers	P	1	1	100.0	45	2	2	100.0	0	5	L	17-20
12/20	Buccaneers	P	2	2	100.0	52	3	3	100.0	0	9	L	27-31
12/27	at Chiefs	P	0	1	0.0	0	2	2	100.0	0	2	L	14-17
01/03	at Buccaneers	P	2	2	100.0	22	3	3	100.0	0	9	L	27-44
2020 T	OTALS	15	37	39	94.9	54	33	36	91.7	0	144	4-12	

YOUNGHOE KOO'S 2019 GXG REGULAR-SEASON STATISTICS (CHARGERS/FALCONS)

			FIELD GOALS						EXTRA POINTS				
DATE	OPPONENT		FGM	FGA	PCT	LG	XP	XPA	PCT	BLK	PTS	W/L	SCORE
09/08	Colts					NOT C	N ROSTE	R.				W	30-24+
09/15	at Lions					NOT C	N ROSTE	R				L	10-13
09/22	Texans					NOT C	N ROSTE	R				L	20-27
09/29	at Dolphins					NOT C	N ROSTE	R				W	30-10
10/06	Broncos					NOT C	N ROSTE	R				L	13-20
10/13	Steelers					NOT C	N ROSTE	R				L	17-24
10/20	at Titans					NOT C	N ROSTE	R				L	20-23
10/27	at Bears					NOT C	N ROSTE	R				W	17-16
					Wen	t from Ch	argers to	Falcons.					
11/10	at Saints	Р	4	4	100.0	48	2	2	100.0	0	14	W	26-9
11/17	at Panthers	Р	3	4	75.0	38	2	2	100.0	0	11	W	29-3
11/24	Buccaneers	P	3	3	100.0	40	1	1	100.0	0	10	L	22-35
11/28	Saints	Р	2	3	66.7	45	0	1	0.0	0	6	L	18-26
12/08	Panthers	P	4	4	100.0	50	4	4	100.0	0	16	W	40-20
12/15	at 49ers	Р	1	1	100.0	43	2	2	100.0	0	5	W	29-22
12/22	Jaguars	Р	1	2	50.0	23	3	3	100.0	0	6	W	24-12
12/29	at Buccaneers	Р	5	5	100.0	45	1	1	100.0	0	16	W	28-22+
2019 T		8	23	26	88.5	50	15	16	93.8	0	84	9-7	

YOUNGHOE KOO'S 2018 GXG REGULAR-SEASON STATISTICS (CHARGERS)

				FIELD GOA	ALS		EXTRA POINTS						
DATE	OPPONENT		FGM	FGA	PCT	LG	XP	XPA	PCT	BLK	PTS	W/L	SCORE
09/09	Chiefs					NOT O	N ROSTER					L	28-38
09/16	at Bills					NOT O	N ROSTER					W	31-20
09/23	at Rams					NOT O	N ROSTER					L	23-35
09/30	49ers					NOT O	N ROSTER					W	29-27
10/07	Raiders					NOT O	N ROSTER					W	26-10
10/14	at Browns					NOT O	N ROSTER					W	38-14
10/21	Titans					NOT O	N ROSTER					W	20-19
11/04	at Seahawks					NOT O	N ROSTER					W	25-17
11/11	at Raiders					NOT O	N ROSTER					W	20-6
11/18	Broncos					NOT O	N ROSTER					L	22-23
11/25	Cardinals					NOT O	N ROSTER					W	45-10
12/02	at Steelers					NOT O	N ROSTER					W	33-30
12/09	Bengals					NOT O	N ROSTER					W	26-21
12/13	at Chiefs					NOT O	N ROSTER					W	29-28
12/22	Ravens					DID N	OT PLAY					L	10-22
12/30	at Broncos					NOT O	N ROSTER					W	23-9
2018 T	OTALS	0	0	0	0.0	0	0	0	0.0	0	0	12-4	

AUTINGHUE KUU ₁	S 2018 GXG POSTSEASON ST	ATISTICS (CHADGEDS)
TOUNDHUE ROU	3	ATTOTICO TURANUENOL

			FIELD GOA	\LS			EXT	RA POINTS	5			
DATE OPPONENT		FGM	FGA	PCT	LG	XP	XPA	PCT	BLK	PTS	W/L	SCORE
01/06 at Ravens					NOT C	N ROSTE	ER				W	23-17
01/13 at Patriots					NOT	N ROSTE	ER				L	28-41
2018 TOTALS	0	0	0	0.0	0	0	0	0.0	0	0	1-1	



CARFER

- Has started all 21 games he has appeared in since entering the NFL in 2019.
- » Started all 16 games at right guard in 2020.
- Saw action in five games, making five starts during the 2019 season.

COLLEGE

- » During his four-year career at Boston College saw action in 50 games, earning All-ACC honors twice and was named an All-American by the AFCA (second team), The Athletic (second team) and the Associated Press (third team).
- » In 2018, saw action in 12 games, not allowing a single sack and only three hurries, earning All-ACC first-team honors.
- » Named All-ACC second-team honors after junior

campaign, leading his team in career starts (36) and career games played (38). Helped lead a productive offensive line unit that ranked second in the ACC and tied for 13th nationally with just 13 sacks allowed.

PERSONAL

- Member of the Shepherd Hill High School's offensive line that allowed the Rams to run for over 3,000 yards in junior and senior campaigns.
- » Named to the 2014 Massachusetts Football Coaches All-State team, a two-time ESPN Boston All-State selection, earned ESPN Boston's Lineman of the Year award as a senior.
- » Parents are Chris and Dawn Lindstrom, the second oldest of six children.
- His father, Chris, was a hall of fame lineman at Boston University and spent three seasons in the NFL, and his uncle, Eric, played defensive end at The Heights (1984-88).

IN THE COMMUNITY

Giving Back

- » Last fall, Lindstrom and a small group of teammates packed food for families in need at the Atlanta Community Food Bank.
- » During Halloween, the rookie offensive lineman dressed up in a Halloween costume and surprised patients with room-to-room visits at Children's Healthcare of Atlanta Egleston.
- Also in 2019, Lindstrom participated in a ping pong tournament with military and local high school football players in a Pros vs. Joes event in Flowery Branch, Ga.
- At Thanksgiving, Lindstrom participated in Falcons Feast where the Falcons offensive and defensive lines personally funded turkeys to be distributed to more than 800 families in need in the City of Atlanta.

TRANSACTIONS

» Selected by the Atlanta Falcons in the first round (14th overall) of the 2019 NFL Draft.


CHRIS LINDSTROM'S NFL REGULAR SEASON STATISTICS

DATE	TEAM	GP	GS
2020	Falcons	16	16
2019	Falcons	5	5
NFL TC	TALS	21	21

	CHRIS L	INDS1	ROM'S 2020 GXG REGULAR-SEASON STATISTICS (FALCOI	NS)	
ATE C	OPPONENT	P/S		W/L	I
09/13 S	Seahawks	S		L	Γ
09/20 a	t Cowboys	S		L	
)9/27 B	Bears	S		L	
0/05 a	t Packers	S		L	
0/11 P	anthers	S		L	
0/18 a	nt Vikings	S		W	
0/25 L	ions	S		L	
0/29 a	t Panthers	S		W	
1/08 B	Broncos	S		W	
1/22 a	t Saints	S		L	
1/29 R	Raiders	S		W	
2/06 S	Saints	S		L	
2/13 a	t Chargers	S		L	
2/20 B	Buccaneers	S		L	
2/27 a	t Chiefs	S		L	
01/03 a	t Buccaneers	S		L	
2020 TO	TALS	16-16		4-12	
	CHRIS L	INDS	FROM'S 2019 GXG REGULAR-SEASON STATISTICS (FALCON	NS)	
DATE C	OPPONENT	P/S		W/L	Ī
)9/08 a	nt Vikings	S		L	
)9/15 E	agles		INJURED RESERVE	W	
)9/22 a	t Colts		INJURED RESERVE	L	
09/29 T	Titans		INJURED RESERVE	L	
0/06 a	t Texans		INJURED RESERVE	L	
0/13 a	t Cardinals		INJURED RESERVE	L	
0/20 R	Rams		INJURED RESERVE	L	
10/27 S	Seahawks		INJURED RESERVE	L	
1/10 a	t Saints		INJURED RESERVE	W	
1/17 a	t Panthers		INJURED RESERVE	W	
1/24 B	Buccaneers		INJURED RESERVE	L	
1/28 S	Saints		INJURED RESERVE	L	
2/08 P	anthers	S		W	
2/15 a	t 49ers	S		W	
2/22 J	aguars	S		W	
	t Buccaneers	S		W	
0010 TO				7.0	-

7-9

2019 TOTALS



JAKE MATTHEWS

Tackle

BIRTHDATE 02/11/92 HEIGHT

WEIGHT 309 LBS NFL EXP.

ACQUIRED

8 YRS D1 '14

HOMETOWN

MISSOURI CITY, TEXAS

the left side

» As a senior, was a consensus All-American and a unanimous All-Southeastern Conference first-team selection. He was recipient of the Bobby Bowden Award,

TEXAS A&M

presented for high performance on the field, in class and in the community.

» In 2012, earnéd first-team All-American honors from The NFL Draft Report and the Football Writers of America Association, adding second-team accolades from the Walter Camp Football Foundation and third-team recognition from the Associated Press.

- As a sophomore, quickly developed into the cornerstone of the Aggies' offensive front that allowed just nine sacks in 13 games and set then-school records for total offense (seventh in the nation at 490.2 ypg), passing (291.1 ypg) and scoring (1th nationally at 39.08 ppg) offense. The sophomore delivered 13 touchdown-resulting blocks and 96 key blocks/knockdowns while helping the Aggies rush for 199.2 yard per game.
- » In 2011, was named to ESPN.com's All-Big 12 Conference Freshman team and was an honorable mention All-Big 12 pick. He was one of 10 freshman to letter for the Aggies, starting the final seven games of the season.

CAREER

- In seven seasons, has started all 111 games that he has played in.
- » Has started 110 consecutive games at left tackle, the longest active streak by an offensive tackle in the NFL.
- » Started all 16 games at left tackle in 2020.
- » Started all 16 games at left tackle in 2019.
- Started at left tackle all 16 games in 2018, blocking for an offense that averaged 389.1 yards and 6.16 yards per play, the sixth-best mark in the NFL.
- » Named to his first Pro Bowl (2018) as a replacement for Redskins offensive tackle Trent Williams.
- In 2017, blocked for an offense that has averaged 364.8 yards and 5.93 yards per play, the third-best mark in the NFI
- Started at left tackle and blocked for an offense that totaled 322 yards, including 124 on the ground, in a 26-13 Wild-Card win over the Los Angeles Rams.
- Started all 16 games at left tackle, blocking for an offense that set a franchise record with 540 points and averaged 415.8 yards per game in 2016.
- Started at left tackle and blocked for an offense that set a franchise record with 571 total yards against Carolina (10/2/16).
- Protected QB Matt Ryan as he became the 19th player in NFL history to throw for 500+ yards in a single game.
- » Started all 16 games at left tackle and blocked for an offense that ranked seventh in the NFL averaging 374.1 yards per game in 2015. Protected Matt Ryan's blindside as the quarterback became one of four passers to throw for 4,000 yards in each of the last five seasons.
- Started 15 games at left tackle during his rookie season in 2014, and blocked for an offense that broke several franchise records.
- Started at left tackle and helped block for an offense that generated a franchise record 548 yards of total offense vs. New Orleans (9/7/14).
- Started at left tackle and helped block for an offense that scored 56 points (2nd most in franchise history) and recorded 488 total yards vs Tampa Bay (9/18/14).

COLLEGE

» Appeared in 52 games for Texas A&M, starting his final 46 contests, the first 33 at right tackle and the final 13 on

PERSONAL

- Matthews is the next to carry on the family NFL tradition. He is the fourth family member to be selected in the first round of the draft and the seventh to reach the National Football League.
- Matthews' NFL linage began with Clay Matthews Sr., who played four seasons for the San Francisco 49ers in the 1950's. His father, Bruce Matthews, was a 14-time Pro Bowl selection and Green Bay Packers LB Clay Matthews Ill is his cousin.
- » Attended Elkins High School in Missouri City, Texas. Was named first-team all-district and all-greater Houston honoree. Matthews also had offers from Oklahoma, Alabama, Arkansas, Oregon, Texas, Texas Tech, USC and Stanford.
- Was a consensus All-American selection in high school. Earned a five-star rating from Scout.com, as that recruiting service regarded him as the best offensive guard in the nation.
- » Rated as the seventh-best offensive tackle in the prep ranks, placed 48th on the Rivals100 team while also being named the eighth-best overall prospect in the state of Texas by Rivals.com.
- » A university studies major in the Mays Business School at Texas A&M.
- » Son of Carrie and Bruce Matthews.

IN THE COMMUNITY

- » In 2019, Matthews and a small group of teammates spent a day with rising seniors from Carver High School and Mill Creek High School football teams, participating in team meetings and at practice.
- As part of the Falcons Hometown Huddle last year, Matthews served food from a food truck and visited with the Atlanta Fire Rescue Station 1.

TRANSACTIONS

» Selected as a first-round (6th overall) draft choice by the Atlanta Falcons in 2014.

		JAKE	MA	TTHEWS' NFL REGULAR SEASON STATISTICS
DATE	TEAM	GP	GS	
2020	Falcons	16	16	
2019	Falcons	16	16	
2018	Falcons	16	16	
2017	Falcons	16	16	
2016	Falcons	16	16	
2015	Falcons	16	16	
2014	Falcons	15	15	
NFL TC	TALS	111	111	

	JAKE MATTHEWS' NFL POSTSEASON STATISTICS									
DATE	TEAM	GP	GS							
2017	Falcons	2	2							
2016	Falcons	3	3							
NFL TO	TALS	5	5							

	JAKE N	IATTH	IEWS' 2020 GXG REGULAR-SEASON STATISTICS (FALCOI	15)	
DATE	OPPONENT	P/S		W/L	SCORE
09/13	Seahawks	S		L	25-38
09/20	at Cowboys	S		L	39-40
09/27	Bears	S		L	26-30
10/05	at Packers	S		L	16-30
10/11	Panthers	S		L	16-23
10/18	at Vikings	S		W	40-23
10/25	Lions	S		L	22-23
10/29	at Panthers	S		W	25-17
11/08	Broncos	S		W	34-27
11/22	at Saints	S		L	9-24
11/29	Raiders	S		W	43-6
12/06	Saints	S		L	16-21
12/13	at Chargers	S		L	17-20
12/20	Buccaneers	S		L	27-31
12/27	at Chiefs	S		L	14-17
01/03	at Buccaneers	S		L	27-44
2020 T	OTALS	16-16		4-12	

JAKE MATTHEWS' 2019 GXG REGULAR-SEASON STATISTICS (FALCONS) DATE OPPONENT P/S W/L SCORE 09/08 at Vikings S L 12-28 09/15 Eagles S W 24-20 24-27 09/22 at Colts S ı 09/29 Titans S 10-24 L 10/06 at Texans S L 32-53 10/13 at Cardinals S 33-34 L 10-37 10/20 Rams S L 10/27 Seahawks S L 20-27 11/10 at Saints S W 26-9 11/17 at Panthers S W 29-3 11/24 Buccaneers S ī 22-35

2019 TOTALS + - Overtime

11/28 Saints

12/08 Panthers

12/15 at 49ers

12/22 Jaguars

12/29 at Buccaneers

S

S

S

S

S

16-16

	JAKE N	IATTI	HEWS' 2018 GXG REGULAR-SEASON STATISTICS (FALCON	IS)	
DATE	OPPONENT	P/S		W/L	SCORE
09/06	at Eagles	S		L	12-18
09/16	Panthers	S		W	31-24
09/23	Saints	S		L	37-43+
09/30	Bengals	S		L	36-37
10/07	at Steelers	S		L	17-41
10/14	Buccaneers	S		W	34-29
10/22	Giants	S		W	23-20
11/04	at Washington	S		W	38-14
11/11	at Browns	S		L	16-28
11/18	Cowboys	S		L	19-22
11/22	at Saints	S		L	17-31
12/02	Ravens	S		L	16-26
12/09	at Packers	S		L	20-34
12/16	Cardinals	S		W	40-14
12/23	at Panthers	S		W	24-10
12/30	at Buccaneers	S		W	34-32
2018 T	OTALS	16-16		7-9	

L

W

W

W

W

7-9

18-26

40-20

29-22

24-12

28-22+



CARFER

- » Has completed 109-of-174 passes (62.6 percent) for 1,173 yards, six touchdowns and three interceptions in 17 career
- Appeared in two games for the Texans in 2020, completing one pass for 20 yards.
- Played in two games with one start for the Texans in 2019, completing 21-of-36 passes (58.3 percent) for 225 yards, one interception and a 65.2 passer rating while rushing for 39 yards and his first-career rushing touchdown.
- Appeared in two games for the Oakland Raiders in 2018.
- Completed 7-of-14 passes for 66 yards in three games with the Cincinnati Bengals in 2017.
- » Played in one game for the Bengals in 2016.
- Completed 79-of-119 passes (66.4 percent) for 854 yards, six touchdowns and two interceptions in seven games with three starts for the Bengals in 2015.
- Passed for 212 yards, one touchdown and one interception on 23-of-41 passing in his postseason debut in the Wild Card Playoff vs. Pittsburgh (1/9/16).

COLLEGE

- Played four seasons (2010-13) at the University of Alabama in Tuscaloosa, Ala.
- Completed 686-of-1,026 passes (66.9 percent) for 9,019

- yards, 77 touchdowns and 15 interceptions in 53 career games in college and led Alabama to a 36-4 record as a three-vear starter.
- Led the Crimson Tide to back-to-back BCS National Championships in 2011 and 2012.
- Farned first-team All-America honors and won the Maxwell Award as a senior in 2013.
- » Finished runner-up in voting for the 2013 Heisman Trophy Award after completing 226-of-336 passes (67.3 percent) for 3,063 yards, 28 touchdowns and seven interceptions as a senior.
- Recorded 2,933 passing yards and 30 touchdowns with only three interceptions as a junior in 2012.
 - Completed 219-of-328 passes (66.8 percent) for 2,634 yards, 16 touchdowns and five interceptions as a first-year starter as a sophomore in 2011.

PERSONAL

- Attended St. Paul's Episcopal School in Mobile, Ala.
- Led his high school to the 2007 AHSAA Class 5A state championship as a senior.
- Son of Dee Dee Bonner and Anthony McCarron. Brother, Corey, played fullback at Middle Tennessee State.
- » Graduated from Alabama with a degree in health studies.

TRANSACTIONS

- Selected by the Cincinnati Bengals with the 24th pick of the fifth round (164th overall) in the 2014 NFL Draft.
- Signed by the Buffalo Bills as an unrestricted free agent on March 15, 2018.
- Traded to the Oakland Raiders on Sept. 1, 2018.
- Released by the Raiders on March 14, 2019.
- Signed by the Houston Texans as a free agent on March 20, 2019.
- » Re-signed with the Texans on March 21, 2020.
- Signed by the Atlanta Falcons as a free agent on May XX, 2021.

	REC	GULA	R SEA	SON C	COMPA	RISON:	PASSI	NG - T	ENNE	SSEE 1	TITAN:	S	
DATE	OPP	W/L	GP/GS	С	ATT	YDS.	AVG.	TD	LG	INT	SK	SKYD	RTG
12/29/	'19 HST vs. TEN	L	S	21	36	225	6.3	0	21	1	4	33	65.2
1/3/21	HST vs. TEN	L	Р	1	1	20	20.0	0	20	0	0	0	118.8
TOTAL	_S	0/2	2/1	22	37	245	6.6	0	21	1	4	33	

		AJ	мсс	ARRO	N'S N	FL REG	ULAR	SEAS	DN PA!	SSIN	G STA	TISTI	CS		
DATE	TEAM		GP	GS	ATT.	CMP.	PCT.	YDS	AVG.	TD	INT.	LG	SK	LST	RATE
2020	Texans		2	0	1	1	100.0	20	20.0	0	0	20	1	12	118.8
2019	Texans		2	1	37	21	56.8	225	6.1	0	1	21	5	43	63.5
2018	Raiders		2	0	3	1	33.3	8	2.7	0	0	8	1	7	42.4
2017	Bengals		3	0	14	7	50.0	66	4.7	0	0	27	1	9	63.4
2016	Bengals		1	0	0	0	0.0	0	0.0	0	0	0	0	0	0.0
2015	Bengals		7	3	119	79	66.4	854	7.2	6	2	66t	12	63	97.1
2014	Bengals		0	0	0	0	0.0	0	0.0	0	0	0	0	0	0.0
TOTAL	S		17	4	174	109	62.6	1,173	6.7	6	3	66T	20	134	86.7

		M LA	CCAR	RON'S	NFL P	OSTSE	EASON	PASS	ING !	STATI	STICS			
DATE	TEAM	GP	GS	ATT.	CMP.	PCT.	YDS	AVG.	TD	INT.	LG	SK	LST	RATE
2019	Texans	0	0	0	0	0.0	0	0.0	0	0	0	0	0	0.0
2015	Bengals	1	1	41	23	56.1	212	5.2	1	1	25t	3	24	68.3
2014	Bengals	0	0	0	0	0.0	0	0.0	0	0	0	0	0	0.0
TOTAL	.S	1	1	41	23	56.1	212	5.2	1	1	25T	3	24	68.3

		AJ MCC	ARRO	N'S NFL REGULAR SEASO	N RUSHING STATISTICS	
DATE	TEAM	NO.	YDS.	AVG.	LG	TD
2020	Texans	0	0	0.0	0	0
2019	Texans	5	39	7.8	18	1
2018	Raiders	3	-2	-0.7	0	0
2017	Bengals	0	0	0.0	0	0
2016	Bengals	0	0	0.0	0	0
2015	Bengals	14	31	2.2	16	0
2014	Bengals	0	0	0.0	0	0
TOTAL	.S	22	68	3.1	18	1

		AJ M	CCARI	RON'S NFL POSTSEAS	ON RUSHING STATIS	TICS
DATE	TEAM	NO.	YDS.	AVG.	LG	TD
2019	Texans	0	0	0.0	0	0
2015	Bengals	5	9	1.8	6	0
2014	Bengals	0	0	0.0	0	0
TOTAL	.S	5	9	1.8	6	0

	AJ N	ЛССARR	ON'S	NFL	REGI	JLAR	SEA	SON	P	ISSI	NG/	RU	SHI	NG S	TAT	ISTI	CS		
								PASS	ING							RU:	SHING		
DATE	TEAM	GP	GS	ATT.	CMP.	PCT.	YDS	AVG.	TD	INT.	LG	SK	LST	RATE	NO.	YDS.	AVG.	LG	TD
2020	Texans	2	0	1	1	100.0	20	20.0	0	0	20	1	12	118.8	0	0	0.0	0	0
2019	Texans	2	1	37	21	56.8	225	6.1	0	1	21	5	43	63.5	5	39	7.8	18	1
2018	Raiders	2	0	3	1	33.3	8	2.7	0	0	8	1	7	42.4	3	-2	-0.7	0	0
2017	Bengals	3	0	14	7	50.0	66	4.7	0	0	27	1	9	63.4	0	0	0.0	0	0
2016	Bengals	1	0	0	0	0.0	0	0.0	0	0	0	0	0	0.0	0	0	0.0	0	0
2015	Bengals	7	3	119	79	66.4	854	7.2	6	2	66t	12	63	97.1	14	31	2.2	16	0
2014	Bengals	0	0	0	0	0.0	0	0.0	0	0	0	0	0	0.0	0	0	0.0	0	0
TOTAL	.S	17	4	174	109	62.6	1,173	6.7	6	3	66T	20	134	86.7	22	68	3.1	18	1

	LA	MCCAR	RON	'S NI	FL PC	ISTS	EAS	ON P	AS	SIN	G/R	USI	HIN	S ST/	ATIS	TICS	•		
								PASS	ING							RU:	SHING		
DATE	TEAM	GP	GS	ATT.	CMP.	PCT.	YDS	AVG.	TD	INT.	LG	SK	LST	RATE	NO.	YDS.	AVG.	LG	TD
2019	Texans	0	0	0	0	0.0	0	0.0	0	0	0	0	0	0.0	0	0	0.0	0	0
2015	Bengals	1	1	41	23	56.1	212	5.2	1	1	25t	3	24	68.3	5	9	1.8	6	0
2014	Bengals	0	0	0	0	0.0	0	0.0	0	0	0	0	0	0.0	0	0	0.0	0	0
TOTAL	.S	1	1	41	23	56.1	212	5.2	1	1	25T	3	24	68.3	5	9	1.8	6	0

AJ MCCARRON'S SINGLE-GAME HIGHS: QUARTERBACK

Pass Attempts 36 vs. Tennessee Titans, Dec 29, 2019 Passer Rating 115.6 at San Francisco 49ers, Dec 20, 2015 35 at Denver Broncos, Dec 28, 2015 103.9 vs. Baltimore Ravens, Jan 03, 2016 32 vs. Pittsburgh Steelers, Dec 13, 2015 90.6 vs. Pittsburgh Steelers, Dec 13, 2015 22 at Denver Broncos, Dec 28, 2015 Rush Attempts 5 vs. Tennessee Titans, Dec 29, 2019 **Pass Completions** 22 vs. Pittsburgh Steelers, Dec 13, 2015 4 at Denver Broncos, Dec 28, 2015 21 vs. Tennessee Titans, Dec 29, 2019 3 vs. Baltimore Ravens, Jan 03, 2016 Yards Passing 280 vs. Pittsburgh Steelers, Dec 13, 2015 1 more at 3 225 vs. Tennessee Titans, Dec 29, 2019 Rushing Yards 39 vs. Tennessee Titans, Dec 29, 2019 200 at Denver Broncos, Dec 28, 2015 21 at Denver Broncos, Dec 28, 2015 TD Passes 2 vs. Baltimore Ravens, Jan 03, 2016 8 vs. Pittsburgh Steelers, Dec 13, 2015 2 vs. Pittsburgh Steelers, Dec 13, 2015 Longest Runs 18 vs. Tennessee Titans, Dec 29, 2019 1 at Denver Broncos, Dec 28, 2015 16 at Denver Broncos, Dec 28, 2015 ...1 more at 1. 13 vs. Tennessee Titans, Dec 29, 2019 Long Passes 66t vs. Pittsburgh Steelers, Dec 13, 2015 Rushing TDs 1 vs. Tennessee Titans, Dec 29, 2019 47 at San Francisco 49ers, Dec 20, 2015

AJ MCCARRON'S SINGLE-GAME HIGHS - POSTSEASON: OUARTERBACK

Pass Attempts41 vs. Pittsburgh Steelers, Jan 09, 2016Pass Completions23 vs. Pittsburgh Steelers, Jan 09, 2016Yards Passing212 vs. Pittsburgh Steelers, Jan 09, 2016TD Passes1 vs. Pittsburgh Steelers, Jan 09, 2016Long Passes25t vs. Pittsburgh Steelers, Jan 09, 201623 vs. Pittsburgh Steelers, Jan 09, 2016

22 vs. Pittsburgh Steelers, Jan 09, 2016

Completion Percentage 71.4 at San Francisco 49ers, Dec 20, 2015

46 at San Francisco 49ers, Dec 20, 2015

68.8 vs. Pittsburgh Steelers, Dec 13, 2015 63.0 vs. Baltimore Ravens, Jan 03, 2016

Completion Percentage 56.1 vs. Pittsburgh Steelers, Jan 09, 2016
Passer Rating
Rush Attempts
5 vs. Pittsburgh Steelers, Jan 09, 2016
Rushing Yards
9 vs. Pittsburgh Steelers, Jan 09, 2016
6 vs. Pittsburgh Steelers, Jan 09, 2016
3 vs. Pittsburgh Steelers, Jan 09, 2016
1 vs. Pittsburgh Steelers, Jan 09, 2016

	M LA	CCAR	RON'	S 2 0	20	GXG	REG	ULA	R-5	EΑ	SOI	N ST	ATIS	TICS	(TE	ΧA	NS	5)	
							PAS	SING						R	NHZUSHI	٧G			
DATE	OPPONENT	P/S	ATT	CMP	YDS	PCT	Y/A	Y/C	TD	INT	LG	SK/YD	RATE	ATT	YDS	LG	TD	W/L	SCORE
09/10	at Chiefs						DID	NOT	PLAY	(NC	N-IN.	JURY)						L	20-34
09/20	Ravens						DID	NOT F	PLAY	(NC	N-IN.	JURY)						L	16-33
09/27	at Steelers						DID	NOT I	PLAY	(NC	N-IN.	JURY)						L	21-28
10/04	Vikings						DID	NOT F	PLAY	(NC	N-IN.	JURY)						L	23-31
10/11	Jaguars						DID	NOT F	PLAY	(NC	N-IN.	JURY)						W	30-14
10/18	at Titans						DID	NOT F	PLAY	(NC	N-IN.	JURY)						L	36-42+
10/25	Packers						DID	NOT F	PLAY	(NC	N-IN.	JURY)						L	20-35
11/08	at Jaguars						DID	NOT F	PLAY	(NC	N-IN.	JURY)						W	27-25
11/15	at Browns						DID	NOT F	PLAY	(NC	N-IN.	JURY)						L	7-10
11/22	Patriots						DID	NOT F	PLAY	(NC	N-IN.	JURY)						W	27-20
11/26	at Lions						DID	NOT	PLAY	(NC	N-IN.	JURY)						W	41-25
12/06	Colts						DID	NOT I	PLAY	(NC	N-IN.	JURY)						L	20-26
12/13	at Bears	Р	0	0	0	0.0	0.0	0.0	0	0	0	1/12	0.0	0	0	0	0	L	7-36
12/20	at Colts						DID	NOT F	PLAY	(NC	N-IN.	JURY)						L	20-27
12/27	Bengals						DID	NOT	PLAY	(NC	N-IN.	JURY)						L	31-37
01/03	Titans	Р	1	1	20	100.0	20.0	20.0	0	0	20	0/0	118.8	0	0	0	0	L	38-41
2020 T	OTALS	2-0	1	1	20	100.0	20.0	20.0	0	0	20	1/12	118.8	0	0	0	O	4-12	

AJ MCCARRON'S 2019 GXG REGULAR-SEASON STATISTICS (TEXANS)

							PA:	SSING					RI	USHII	٧G			
DATE	OPPONENT	P/S	ATT	CMP	YDS	PCT	Y/A	Y/C	II DT	NT LG	SK/YD	RATE	ATT	YDS	LG	TD	W/L	SCORE
09/09	at Saints						DID	NOT	PLAY	(NON-	NJURY)						L	28-30
09/15	Jaguars						DID	NOT	PLAY	(NON-	NJURY)						W	13-12
09/22	at Chargers						DID	NOT	PLAY	(NON-	NJURY)						W	27-20
09/29	Panthers						DID	NOT	PLAY	(NON-	NJURY)						L	10-16
10/06	Falcons						DID	NOT	PLAY	(NON-	NJURY)						W	53-32
10/13	at Chiefs						DID	NOT	PLAY	(NON-	NJURY)						W	31-24
10/20	at Colts						DID	NOT	PLAY	(NON-	NJURY)						L	23-30
10/27	Raiders						DID	NOT	PLAY	(NON-	NJURY)						W	27-24
11/03	at Jaguars						DID	NOT	PLAY	(NON-	NJURY)						W	26-3
11/17	at Ravens	P	1	0	0	0.0	0.0	0.0	0	0 0	1/10	39.6	0	0	0	0	L	7-41
11/21	Colts						DID	NOT	PLAY	(NON-	NJURY)						W	20-17
12/01	Patriots						DID	NOT	PLAY	(NON-	NJURY)						W	28-22
12/08	Broncos						DID	NOT	PLAY	(NON-	NJURY)						L	24-38
12/15	at Titans						DID	NOT	PLAY	(NON-	NJURY)						W	24-21
12/21	at Buccaneers						DID	NOT	PLAY	(NON-	NJURY)						W	23-20
12/29	Titans	S	36	21	225	58.3	6.3	10.7	0	1 21	4/33	65.2	5	39	18	1	L	14-35
2019 T	OTALS	2-1	37	21	225	56.8	6.1	10.7	0	1 21	5/43	63.5	5	39	18	1	10-6	

AJ MCCARRON'S 2018 GXG REGULAR-SEASON STATISTICS (RAIDERS)

							PAS	SSING					R	IIHZUS	NG			
DATE	OPPONENT	P/S	ATT	CMP	YDS	PCT	Y/A	Y/C	TD II	VT LG	SK/YD	RATE	ATT	YDS	LG	TD	W/L	SCORE
09/10	Rams						DID	TON	PLAY	(NON	-INJURY)						L	13-33
09/16	at Broncos						DID	TON C	PLAY	(NON	-INJURY)						L	19-20
09/23	at Dolphins						DID	TON C	PLAY	(NON	-INJURY)						L	20-28
09/30	Browns						DID	TON C	PLAY	(NON	-INJURY)						W	45-42+
10/07	at Chargers						DIC	TON C	PLAY	(NON	-INJURY)						L	10-26
10/14	Seahawks						DID	TON (PLAY	(NON	-INJURY)						L	3-27
10/28	Colts						DID	TON C	PLAY	(NON	-INJURY)						L	28-42
11/01	at 49ers	Р	3	1	8	33.3	2.7	8.0	0	0 8	1/7	42.4	1	0	0	0	L	3-34
11/11	Chargers						DID	TON C	PLAY	(NON	-INJURY)						L	6-20
11/18	at Cardinals						DID	TON (PLAY	(NON	-INJURY)						W	23-21
11/25	at Ravens	Р	0	0	0	0.0	0.0	0.0	0	0 0	0/0	0.0	2	-2	-1	0	L	17-34
12/02	Chiefs						DID	TON C	PLAY	(NON	-INJURY)						L	33-40
12/09	Steelers						DID	TON C	PLAY	(NON	-INJURY)						W	24-21
12/16	at Bengals						DID	TON (PLAY	(NON	-INJURY)						L	16-30
12/24	Broncos						DIC	TON C	PLAY	(NON	-INJURY)						W	27-14
12/30	at Chiefs						DID	TON C	PLAY	(NON	-INJURY)						L	3-35
2018 T	OTALS	2-0	3	1	8	33.3	2.7	8.0	0	0 8	1/7	42.4	3	-2	0	0	4-12	

+ - Overtime

AJ MCCARRON'S 2019 GXG POSTSEASON STATISTICS (TEXANS)

							P.A	ASSING	3					F	RUSHII	NG			
DATE	OPPONENT	P/S	ATT	CMP	YDS	PCT	Y/A	Y/C	TD	INT	LG	SK/YD	RATE	ATT	YDS	LG	TD	W/L	SCORE
01/04	Bills						DI	D NO	T PLA	AY (N	ON-	NJURY)						W	22-19+
01/12	at Chiefs						DI	D NO	T PLA	AY (N	ON-	NJURY)						L	31-51
2019 T	OTALS	0-0	0	0	0	0.0	0.0	0.0	0	0	0	0/0	0.0	0	0	0	0	1-1	



CAREER

- Has appeared in 30 games with 29 starts at right tackle since entering the NFL in 2019.
- » Played in 14 games with 13 starts at right tackle in 2020.
- » Started all 16 games as a rookie in 2019.

COLLEGE

- » Played in 53 games with 47 starts for the Huskies at right tackle in four seasons.
- In 2018, was named to the All-Pac-12 first team and won the Morris Trophy as the top offensive lineman in the Pac-12.

In four years, McGary played 3,216 snaps and only allowed six sacks.

PERSONAL

- » As a senior at Fife, was named the South Puget Sound League's 2A Defensive Lineman of the Year also first-team All-SPSL at tight end and defensive line.
- » Recorded 76 tackles during senior season, and 51 tackles as a junior, earning first-team All-SPSL at both tight end and defensive line.
- » Was a standout basketball player for the Trojans.
- » Played football for Coach Kent Nevin.

IN THE COMMUNITY

Giving Back

- » As a rookie in 2019, McGary served dinner to pediatric cancer patients and their families at the Ronald McDonald House in Atlanta.
- >> Last year, McGary participated in a ping pong tournament with military and local high school football players in a Pros vs. Joes event in Flowery Branch, Ga.
- » During Thanksgiving of 2019, McGary participated in Falcons Feast where the Falcons offensive and defensive lines personally funded turkeys to be distributed to more than 800 families in need in the City of Atlanta.

TRANSACTIONS

Selected by the Atlanta Falcons in the first round (31st overall) of the 2019 NFL Draft.

		KAL	ЕВ М	CGARY'S NFL REGULAR SEASON STATISTICS
DATE	TEAM	GP	GS	
2020	Falcons	14	13	
2019	Falcons	16	16	
NFL TO	TALS	30	29	

	KALEB I	VICG/	ARY'S 2020 GXG REGULAR-SEASON STATISTICS (FALCOI	15)	
DATE O	PPONENT	P/S		W/L	SCORE
09/13 Se	eahawks	S		L	25-38
09/20 at	t Cowboys	S		L	39-40
09/27 Be	ears		ON INACTIVE LIST	L	26-30
10/05 at	t Packers	S		L	16-30
10/11 Pa	anthers	S		L	16-23
10/18 at	t Vikings	S		W	40-23
10/25 Li	ions	S		L	22-23
10/29 at	t Panthers	S		W	25-17
11/08 Br	roncos	S		W	34-27
11/22 at	t Saints	S		L	9-24
11/29 Ra	aiders	S		W	43-6
12/06 Sa	aints	S		L	16-21
12/13 at	t Chargers		ON INACTIVE LIST	L	17-20
12/20 Bu	uccaneers	Р		L	27-31
12/27 at	t Chiefs	S		L	14-17
01/03 at	t Buccaneers	S		L	27-44
2020 TOT	ΓALS	14-13		4-12	
	KALEB	MCG	ARY'S 2019 GXG REGULAR-SEASON STATISTICS (FALCON	IS)	
DATE O	PPONENT	P/S		W/L	SCORE
09/08 at	t Vikings	S		L	12-28
09/15 Ea	agles	S		W	24-20
09/22 at	t Colts	S		L	24-27
09/29 Ti	itans	S		L	10-24
10/06 at	t Texans	S		L	32-53
10/13 at	t Cardinals	S		L	33-34
10/20 Ra	ams	S		L	10-37
10/27 Se	eahawks	S		L	20-27
11/10 at	t Saints	S		W	26-9
11/17 at	t Panthers	S		W	29-3
11/24 Bu	uccaneers	S		L	22-35
11/28 Sa	aints	S		L	18-26
12/08 Pa	anthers	S		W	40-20
12/15 at	t 49ers	S		W	29-22
12/22 Ja	aguars	S		W	24-12
		S		W	28-22+

7-9

2019 TOTALS

+ - Overtime

16-16



CAREER

- Has appeared in 49 games with 15 starts and has tallied 64 total tackles (36 solo), 6.0 sacks, 11 quarterback hits, eight tackles for loss and three forced fumbles over five NFL seasons.
- Set single-season career-highs in total tackles (38), sacks (3.0), quarterback hits (six) and forced fumbles (2) in 16 games with 11 starts at defensive end in 2020.
- Saw action in eight games making four starts, recording 14 tackles (seven solo), three tackles for loss and one sack during his 2018 season with the Falcons.
- » Played in 10 games for the Tampa Bay Buccaneers during his rookie season
- » Spent time with the Baltimore Ravens, Houston Texans and Philadelphia Eagles.
- Played in six games for the Eagles in 2017, recording one sack and three tackles.

HONORS

Atlanta Falcons Walter Payton NFL Man of the Year Nominee (2020)

COLLEGE

- » Played four seasons at the University of Buffalo.
- » Registered 186 total tackles, 30.5 tackles for loss, 19.5 sacks, three forced fumbles, two interceptions and five blocked kicks.

PERSONAL

- » Attended Grover Cleveland High School in Buffalo where he participated in basketball, track and field, swimming and football.
- Father, Steven Means, Sr., played football at Buffalo State College.

IN THE COMMUNITY

Giving Back

- » Since joining the Falcons in 2018, Means has been a member of the Falcons Social Justice Committee, which is dedicated to addressing social justice issues within the Atlanta community.
- Last year, Means visited the Thomasville Heights Boys & Girls Club in Atlanta and facilitated coversations with 15 teenage males about the stigma of mental health and the stability in black culture.
- » Means also participated in a police ride-along in Atlanta where he was paired with a police officer to get a look at the life of an officer on duty.

TRANSACTIONS

- » Signed by the Tampa Bay Buccaneers in the fifth round (147th overall) of the 2013 NFL Draft.
- » Signed to the Baltimore Ravens practice squad on October 7, 2014. Added to the Ravens active roster on December 23, 2014.
- » Signed to the Houston Texans practice squad on October 21, 2015.
- » Signed on to the Philadelphia Eagles active roster on December 8, 2015. Waived by the Eagles on September 1, 2018.
- » Signed by the Atlanta Falcons on September 10, 2018.
- » Signed a one-year contract extension on February 13, 2019.

STEVEN MEANS' NFL REGULAR SEASON DEFENSIVE STATISTICS

							TA	ACKLE	S			IN	ITERC	EPT	IONS	5	FU	ΙМВ	LES			ST			MIS	SC
DATE	TEAM	GP	GS	ΤK	S	Α	TFL	YDS	SK	YDS	QBH	NO	YDS	LG	TD	PD	FF	FR	YDS	ΤK	S	Α	FF	FR	S	Α
2020	Falcons	16	11	38	21	17	3	17	3.0	23.0	6	0	0	0	0	0	2	0	0	0	0	0	0	0	0	0
2019	Falcons	0	0	0	0	0	0	0	0.0	0.0	0	0	0	0	0	0	0	0	0	0	0	0	0	0	0	0
2018	Falcons	8	4	14	7	7	3	11	1.0	7.0	1	0	0	0	0	0	0	0	0	0	0	0	0	0	0	0
2017	Eagles	6	0	3	3	0	2	8	1.0	7.0	2	0	0	0	0	0	0	0	0	0	0	0	0	0	0	0
2016	Eagles	8	0	3	2	1	0	0	1.0	5.0	0	0	0	0	0	0	1	0	0	0	0	0	0	0	0	0
2015	Eagles	0	0	0	0	0	0	0	0.0	0.0	0	0	0	0	0	0	0	0	0	0	0	0	0	0	0	0
2014	Ravens	0	0	0	0	0	0	0	0.0	0.0	0	0	0	0	0	0	0	0	0	0	0	0	0	0	0	0
							Wen	t fron	Tan	пра Ва	y to B	altim	ore.													
2014	Buccaneers	1	0	1	0	1	0	0	0.0	0.0	0	0	0	0	0	0	0	0	0	0	0	0	0	0	0	0
2014	TOTAL	1	0	- 1	0	- 1	0	0	0.0	0.0	0	0	0	0	0	0	0	0	0	0	0	0	0	0	0	0
2013	Buccaneers	10	0	5	3	2	0	0	0.0	0.0	2	0	0	0	0	0	0	0	0	0	0	0	0	0	0	0
NFL TO	TALS	49	15	64	36	28	8	36	6.0	42.0	11	0	0	0	0	0	3	0	0	0	0	0	0	0	0	0

STEVEN MEANS' NFL POSTSEASON DEFENSIVE STATISTICS

							Т	ACKL	ES			١N	NTERC	EPT	ON:	5	FL	ІМВ	LES			ST			MI	SC
DATE	TEAM	GP	GS	ΤK	S	Α	TFL	YDS	SK	YDS	QBH	NO	YDS	LG	TD	PD	FF	FR	YDS	ΤK	S	Α	FF	FR	S	Α
2017	Eagles	0	0	0	0	0	0	0	0.0	0.0	0	0	0	0	0	0	0	0	0	0	0	0	0	0	0	0
2014	Ravens	0	0	0	0	0	0	0	0.0	0.0	0	0	0	0	0	0	0	0	0	0	0	0	0	0	0	0
NFL TO	TALS	0	0	0	0	0	0	0	0.0	0.0	0	0	0	0	0	0	0	0	0	0	0	0	0	0	0	0

STEVEN MEANS' SINGLE-GAME HIGHS: DEFENSIVE

Total Tackles 6 vs. Las Vegas Raiders, Nov 29, 2020

5 vs. Detroit Lions, Oct 25, 2020

4 at Tampa Bay Buccaneers, Jan 03, 2021

...4 more at 4.

Sacks

2.0 vs. New Orleans Saints, Dec 06, 2020 1.0 vs. Las Vegas Raiders, Nov 29, 2020

1.0 vs. Arizona Cardinals, Dec 16, 2018

...2 more at 1.0.

Forced Fumbles 1 vs. New Orleans Saints, Dec 06, 2020 1 vs. Las Vegas Raiders, Nov 29, 2020

...1 more at 1.

Tackles For Loss 2 at Green Bay Packers, Dec 09, 2018

2 vs. Dallas Cowboys, Dec 31, 2017 1 vs. New Orleans Saints, Dec 06, 2020

...3 more at 1.

STEVEN MEANS' 2020 GXG REGULAR-SEASON STATISTICS (FALCONS) TACKLES INTERCEPTIONS FUMBLES ST MISC

DATE	OPPONENT	P/S	ΤK	S	A SK	YDS	TFL	YDS QB	H	NO Y	′DS I	LG	ΤD	PD	FF	FR Y	DS	TK S	A	FF	FR	S	А	W/L	SCORE
09/13	Seahawks	Р	0	0	0.0	0.0	0	0	0	0	0	0	0	0	0	0	0	0 0	0	0	0	0	0	L	25-38
09/20	at Cowboys	Р	3	2	1 0.0	0.0	0	0	1	0	0	0	0	0	0	0	0	0 0	0	0	0	0	0	L	39-40
09/27	Bears	S	2	1	1 0.0	0.0	0	0	1	0	0	0	0	0	0	0	0	0 0	0	0	0	0	0	L	26-30
10/05	at Packers	S	4	3	1 0.0	0.0	0	0	0	0	0	0	0	0	0	0	0	0 0	0	0	0	0	0	L	16-30
10/11	Panthers	Р	4	1	3 0.0	0.0	0	0	0	0	0	0	0	0	0	0	0	0 0	0	0	0	0	0	L	16-23
10/18	at Vikings	P	1	0	1 0.0	0.0	0	0	1	0	0	0	0	0	0	0	0	0 0	0	0	0	0	0	W	40-23
10/25	Lions	Р	5	2	3 0.0	0.0	1	2	0	0	0	0	0	0	0	0	0	0 0	0	0	0	0	0	L	22-23
10/29	at Panthers	S	1	1	0.0	0.0	0	0	0	0	0	0	0	0	0	0	0	0 0	0	0	0	0	0	W	25-17
11/08	Broncos	S	0	0	0.0	0.0	0	0	0	0	0	0	0	0	0	0	0	0 0	0	0	0	0	0	W	34-27
11/22	at Saints	S	4	4	0.0	0.0	1	5	0	0	0	0	0	0	0	0	0	0 0	0	0	0	0	0	L	9-24
11/29	Raiders	S	6	3	3 1.0	8.0	0	0	1	0	0	0	0	0	1	0	0	0 0	0	0	0	0	0	W	43-6
12/06	Saints	S	3	2	1 2.0	15.0	1	10	2	0	0	0	0	0	1	0	0	0 0	0	0	0	0	0	L	16-21
12/13	at Chargers	S	0	0	0.0	0.0	0	0	0	0	0	0	0	0	0	0	0	0 0	0	0	0	0	0	L	17-20
12/20	Buccaneers	S	0	0	0.0	0.0	0	0	0	0	0	0	0	0	0	0	0	0 0	0	0	0	0	0	L	27-31
12/27	at Chiefs	S	1	0	1 0.0	0.0	0	0	0	0	0	0	0	0	0	0	0	0 0	0	0	0	0	0	L	14-17
01/03	at Buccaneers	S	4	2	2 0.0	0.0	0	0	0	0	0	0	0	0	0	0	0	0 0	0	0	0	0	0	L	27-44
2020 T	OTALS	16-11	38	21	17 3.0	23.0	3	17	6	0	0	0	0	0	2	0	0	0 0	0	0	0	0	0	4-12	

STEVEN MEANS' 2019 GXG REGULAR-SEASON STATISTICS (FALCONS)

		TACKLES	INTERCEPTIONS	FUMBLES	ST MIS	С	
DATE	OPPONENT P/S	TK S A SK YDS TFL	YDS QBH NO YDS LG TD PD	FF FR YDS TK	S A FF FR S	A W/L	SCORE
09/08	at Vikings		DID NOT PLAY			L	12-28
09/15	Eagles		INJURED RESERVE			W	24-20
09/22	at Colts		INJURED RESERVE			L	24-27
09/29	Titans		INJURED RESERVE			L	10-24
10/06	at Texans		INJURED RESERVE			L	32-53
10/13	at Cardinals		INJURED RESERVE			L	33-34
10/20	Rams		INJURED RESERVE			L	10-37
10/27	Seahawks		INJURED RESERVE			L	20-27
11/10	at Saints		INJURED RESERVE			W	26-9
11/17	at Panthers		INJURED RESERVE			W	29-3
11/24	Buccaneers		INJURED RESERVE			L	22-35
11/28	Saints		INJURED RESERVE			L	18-26
12/08	Panthers		INJURED RESERVE			W	40-20
12/15	at 49ers		INJURED RESERVE			W	29-22
12/22	Jaguars		INJURED RESERVE			W	24-12
12/29	at Buccaneers		INJURED RESERVE			W	28-22+
2010 T	OTALS	0000000	0 0 0 0 0 0	0 0 0	0 0 0 0	0 7.0	

+ - Overtime

STEVEN MEANS' 2018 GXG REGULAR-SEASON STATISTICS (FALCONS)

				Т	ACKL	ES			INT	ERCE	PTI	ONS	5	FU	MBL	.ES		ST			MIS	C		
DATE	OPPONENT	P/S	TK S	A SK	YDS T	۲FL ۱	/DS	QBH	NO	YDS	LG	TD	PD	FF	FR `	YDS	TK S	Α	FF	FR	S	Α	W/L	SCORE
09/16	Panthers									INAC	TIV	Έ											W	31-24
09/23	Saints	P	0 0	0.0	0.0	0	0	0	0	0	0	0	0	0	0	0	0 0	0	0	0	0	0	L	37-43+
09/30	Bengals	Р	1 0	1 0.0	0.0	0	0	0	0	0	0	0	0	0	0	0	0 0	0	0	0	0	0	L	36-37
10/07	at Steelers	S	1 1	0.0	0.0	0	0	0	0	0	0	0	0	0	0	0	0 0	0	0	0	0	0	L	17-41
10/14	Buccaneers	Р	0 0	0.0	0.0	0	0	0	0	0	0	0	0	0	0	0	0 0	0	0	0	0	0	W	34-29
10/22	Giants									INAC	TIV	Έ											W	23-20
11/04	at Washington									INAC	TIV	Έ											W	38-14
11/11	at Browns									INAC	TIV	Έ											L	16-28
11/18	Cowboys									INAC	TIV	Έ											L	19-22
11/22	at Saints									INAC	TIV	Έ											L	17-31
12/02	Ravens									INAC	TIV	Έ											L	16-26
12/09	at Packers	Р	3 2	1 0.0	0.0	2	4	0	0	0	0	0	0	0	0	0	0 0	0	0	0	0	0	L	20-34
12/16	Cardinals	S	3 1	2 1.0	7.0	1	7	1	0	0	0	0	0	0	0	0	0 0	0	0	0	0	0	W	40-14
12/23	at Panthers	S	4 3	1 0.0	0.0	0	0	0	0	0	0	0	0	0	0	0	0 0	0	0	0	0	0	W	24-10
12/30	at Buccaneers	S	2 0	2 0.0	0.0	0	0	0	0	0	0	0	0	0	0	0	0 0	0	0	0	0	0	W	34-32
2018 T	OTALS	8-4	14 7	7 1.0	7.0	3	11	1	0	0	0	0	0	0	0	0	0 0	0	0	0	0	0	7-8	



CAREER

- Has appeared in 12 career games and has recorded two receptions for 15 yards and returned four kickoffs for 102 yards (25.5 avg.).
- Has spent time with the Green Bay Packers, Cleveland Browns and Houston Texans.
- Originally selected by the Packers in the fourth round (133rd overall) of the 2018 NFL Draft.

COLLEGE

- Played four seasons (2014-17) at the University of Missouri in Columbia, Mo., after redshirting as a freshman in 2013.
- » Appeared in 49 games (33 starts) over his college career and notched 158 receptions for 2,477 receiving yards (15.7 avg.) with 21 touchdowns.
- Selected second-team All-SEC as a senior (2017) after playing in 13 games with 11 starts and logging career highs in receptions (65), receiving yards (1,082) and receiving touchdowns (10)

- » His 1,082 receiving yards in 2017 were the fourth most in a single season in school history.
- Earned second-team All-SEC by the Associated Press after totaling 62 receptions for 1,012 yards (16.3 avg.) in his junior season (2016).
- » Started all 12 games and led the team in receptions (29) and receiving yards (350) while adding three touchdowns as a sophomore (2015).
- » Appeared in 12 games as a redshirt freshman as a member of the SEC East Division Champion Missouri Tigers.
- » Redshirted in 2013 due to a shoulder injury.

PERSONAL

- » Attended Elkins High School in Missouri City, Texas.
- » Joined Texans DT Ross Blacklock as former Elkins graduates in the NFL.
- » Also participated in basketball and track and field in high school

TRANSACTIONS

- » Originally selected by the Green Bay Packers with the 33rd pick in the fourth round (133rd overall) of the 2018 NFL Draft.
- Waived by the Packers on Aug. 31, 2019.
- » Signed to the Cleveland Browns practice squad on Nov. 25, 2019.
- » Signed to the Browns active roster on Dec. 30, 2019.
- » Waived by Cleveland on Sept. 3, 2020.
- » Signed to the Houston Texans practice squad on Dec. 2, 2020.
- » Signed by the Atlanta Falcons on July 30, 2021.

	J,WO	N MOORE	'S NF	L REG	ULAR S	EASON	RUSI	ling/	RECEIV	ING ST	ATISTI	CS	
					REC	EIVING				RU:	SHING		
DATE	TEAM	GP	GS	NO.	YDS.	AVG.	LG	TD	NO.	YDS.	AVG.	LG	TD
2020	Texans	0	0	0	0	0.0	0	0	0	0	0.0	0	0
					Went fron	Green Bay	to Hous	ton.					
2020	Packers	0	0	0	0	0.0	0	0	0	0	0.0	0	0
2020	TOTAL	0	0	0	0	0.0	0	0	0	0	0.0	0	0
2019	Packers	0	0	0	0	0.0	0	0	0	0	0.0	0	0
2018	Packers	12	0	2	15	7.5	10	0	0	0	0.0	0	0
NFL TO	TALS	12	0	2	15	7.5	10	0	0	0	0.0	0	0

J'MON MOORE'S NFL POSTSEASON RUSHING/RECEIVING STATISTICS

					REC	EIVING				RU	SHING		
DATE	TEAM	GP	GS	NO.	YDS.	AVG.	LG	TD	NO.	YDS.	AVG.	LG	TD
2019	Packers	0	0	0	0	0.0	0	0	0	0	0.0	0	0
NFL TO	OTALS	0	0	0	0	0.0	0	0	0	0	0.0	0	0

J'MON MOORE'S NFL REGULAR SEASON RETURN ST	

			KICKOF	FRETURNS					PUNT RETU	JRNS		
DATE	TEAM	RET.	YDS.	AVG.	LG	TD	NO.	FC	YDS.	AVG.	LG	TD
2020	Texans	0	0	0.0	0	0	0	0	0	0.0	0	0
				Went fi	om Green	Bay to H	louston.					
2020	Packers	0	0	0.0	0	0	0	0	0	0.0	0	0
2020	TOTAL	0	0	0.0	0	0	0	0	0	0.0	0	0
2019	Packers	0	0	0.0	0	0	0	0	0	0.0	0	0
2018	Packers	4	102	25.5	37	0	0	0	0	0.0	0	0
NFL TO	TALS	4	102	25.5	37	0	0	0	0	0.0	0	0

J'MON MOORE'S NFL POSTSEASON RETURN STATISTICS

			KICKO	FF RETURN:	S				PUNT RE	TURNS		
DATE	TEAM	RET.	YDS.	AVG.	LG	TD	NO.	FC	YDS.	AVG.	LG	TD
2019	Packers	0	0	0.0	0	0	0	0	0	0.0	0	0
NFL TO	TALS	0	0	0.0	0	0	0	0	0	0.0	0	0

J'MON MOORE'S SINGLE-GAME HIGHS: RUSHING/RECEIVING

Receptions 1 vs. Detroit Lions, Dec 30, 2018 1 vs. San Francisco 49ers, Oct 15, 2018

10 vs. San Francisco 49ers, Oct 15, 2018

Receiving Yards 5 vs. Detroit Lions, Dec 30, 2018 Longest Receptions 10 vs. San Francisco 49ers, Oct 15, 2018

5 vs. Detroit Lions, Dec 30, 2018 All-Purpose Yards 76 at New York Jets, Dec 23, 2018

26 vs. Atlanta Falcons, Dec 09, 2018 10 vs. San Francisco 49ers, Oct 15, 2018 Kickoff Returns

3 at New York Jets, Dec 23, 2018 1 vs. Atlanta Falcons, Dec 09, 2018 Kickoff Return Yards 76 at New York Jets, Dec 23, 2018 26 vs. Atlanta Falcons, Dec 09, 2018

Longest Kickoff Return 37 at New York Jets, Dec 23, 2018 26 vs. Atlanta Falcons, Dec 09, 2018 21 at New York Jets, Dec 23, 2018

Special Teams Tackles 1 vs. Atlanta Falcons, Dec 09, 2018 1 at New England Patriots, Nov 04,

2018

J'MON MOORE'S 2020 GXG REGULAR-SEASON STATISTICS (PACKERS/TEXANS) RECEIVING PLISHING

				RECE	IVING				RUS	HING				
DATE	OPPONENT	P/S	NO.	YDS.	AVG.	LG	TD	NO.	YDS.	AVG.	LG	TD	W/L	SCORE
09/13	at Vikings					NO	T ON R	OSTER					W	43-34
09/20	Lions					NO	T ON R	OSTER					W	42-21
09/27	at Saints					NO	T ON R	OSTER					W	37-30
10/05	Falcons					NO	T ON R	OSTER					W	30-16
10/18	at Buccaneers					NO	T ON R	OSTER					L	10-38
10/25	at Texans					NO	T ON R	OSTER					W	35-20
11/01	Vikings					NO	T ON R	OSTER					L	22-28
11/05	at 49ers					NO	T ON R	OSTER					W	34-17
11/15	Jaguars					NO	T ON R	OSTER					W	24-20
11/22	at Colts					NO	T ON R	OSTER					L	31-34+
11/29	Bears					NO	T ON R	OSTER					W	41-25
					V	Vent fror	n Packe	rs to Texa	ins.					
12/06	Colts					PRA	CTICE	SQUAD					L	20-26
12/13	at Bears					PRA	CTICE	SQUAD					L	7-36
12/20	at Colts					PRA	CTICE	SQUAD					L	20-27
12/27	Bengals					PRA	CTICE	SQUAD					L	31-37
01/03	Titans					PRA	CTICE	SQUAD					L	38-41
2020 T	OTALS	0-0	0	0	0.0	0	0	0	0	0.0	0	0	8-8	

J'MON MOORE'S 2019 GXG REGULAR-SEASON STATISTICS (PACKERS)

				RECI	EIVING			RU:	SHING			
DATE	OPPONENT	P/S	NO.	YDS.	AVG.	LG TE	NO.	YDS.	AVG.	LG	TD W/L	SCORE
09/05	at Bears					DID NO	OT PLAY				W	10-3
09/15	Vikings					DID NO	OT PLAY				W	21-16
09/22	Broncos					DID NO	OT PLAY				W	27-16
09/26	Eagles					DID NO	OT PLAY				L	27-34
10/06	at Cowboys					DID NO	OT PLAY				W	34-24
10/14	Lions					DID NO	OT PLAY				W	23-22
10/20	Raiders					NO TON	N ROSTER				W	42-24
10/27	at Chiefs					NO TON	N ROSTER				W	31-24
11/03	at Chargers					NO TON	N ROSTER				L	11-26
11/10	Panthers					NO TON	N ROSTER				W	24-16
11/24	at 49ers					NO TON	N ROSTER				L	8-37
12/01	at Giants					NOT ON	N ROSTER				W	31-13
12/08	Washington					NO TON	N ROSTER				W	20-15
12/15	Bears					NOT ON	N ROSTER				W	21-13
12/23	at Vikings					NO TON	N ROSTER				W	23-10
12/29	at Lions					NO TON	N ROSTER				W	23-20
2019 T	OTALS	0-0	0	0	0.0	0 0	0	0	0.0	0	0 13-3	

J'MON MOORE'S 2018 GXG REGULAR-SEASON STATISTICS (PACKERS)

													_	
				RECI	EIVING				RUS	HING				
													W/L/	
DATE	OPPONENT	P/S	NO.	YDS.	AVG.	LG	TD	NO.	YDS.	AVG.	LG	TD	T	SCORE
09/09	Bears						INACT	IVE					W	24-23
09/16	Vikings						INACT	IVE					Т	29-29
09/23	at Washington						INACT	IVE					L	17-31
09/30	Bills	Р	0	0	0.0	0	0	0	0	0.0	0	0	W	22-0
10/07	at Lions	Р	0	0	0.0	0	0	0	0	0.0	0	0	L	23-31
10/15	49ers	Р	1	10	10.0	10	0	0	0	0.0	0	0	W	33-30
10/28	at Rams						INACT	IVE					L	27-29
11/04	at Patriots	Р	0	0	0.0	0	0	0	0	0.0	0	0	L	17-31
11/11	Dolphins	Р	0	0	0.0	0	0	0	0	0.0	0	0	W	31-12
11/15	at Seahawks	Р	0	0	0.0	0	0	0	0	0.0	0	0	L	24-27
11/25	at Vikings	Р	0	0	0.0	0	0	0	0	0.0	0	0	L	17-24
12/02	Cardinals	Р	0	0	0.0	0	0	0	0	0.0	0	0	L	17-20
12/09	Falcons	Р	0	0	0.0	0	0	0	0	0.0	0	0	W	34-20
12/16	at Bears	Р	0	0	0.0	0	0	0	0	0.0	0	0	L	17-24
12/23	at Jets	Р	0	0	0.0	0	0	0	0	0.0	0	0	W	44-38+
12/30	Lions	Р	1	5	5.0	5	0	0	0	0.0	0	0	L	0-31
2018 T	OTALS	12-0	2	15	7.5	10	0	0	0	0.0	0	0	6-9-1	

^{+ -} Overtime

J'MON MOORE'S 2019 GXG POSTSEASON STATISTICS (PACKERS)

												_		
				REC	EIVING				RU:	SHING				
DATE	OPPONENT	P/S	NO.	YDS.	AVG.	LG	TD	NO.	YDS.	AVG.	LG	TD	W/L	SCORE
01/12	Seahawks					NC			W	28-23				
01/19	at 49ers					NC	NO TO	ROSTER		20-37				
2019 T	OTALS	0-0	0	0	0.0	0	0	0	0	0.0	0	0	1-1	



CAREER

- Has appeared in 60 career games (18 starts) and recorded 125 total tackles (84 solo), 13 passes defensed, nine special teams tackles and six interceptions over four seasons.
- » Registered five total tackles (three solo), three special teams tackles, two interceptions and two passes defensed in 16 games with one start in 2020.
- Finished with 44 total tackles (33 solo), a career-high three interceptions and five passes defensed in 12 games (seven starts) for Washington in 2019.
- » Notched a career-high 58 total tackles (37 solo), one interception and five passes defensed in 16 games (10 starts) in 2018.
- Tallied seven total tackles (four solo) and one pass defensed in 16 games as a rookie in 2017.

COLLEGE

- » Played in 51 career games over five seasons (2012-16) at UCLA.
- » Recorded 148 total tackles (98 solo), 26 passes defensed, three interceptions, 4.5 tackles for loss, one forced fumble and one fumble recovery for the Bruins.

- Earned honorable mention All-Pac 12 by the coaches after notching a team-high 10 passes defensed as a redshirt senior in 2016.
- » Appeared in three games as a team co-captain in 2015 before suffering a season-ending injury and redshirting.
- » Started all 13 games as a junior in 2014 and earned second-team all-conference honors.
- » Registered 51 total tackles (26 solo) and four passes defensed as a sophomore in 2013 and earned allconference honorable mention.
- » Played in 11 games as a true freshman in 2012.

PERSONAL

- Son of Berg and Guerly Moreau and has two sisters, Faby and Fabriana.
- Attended Western High School in Davie, Fla., where he played both running back and wide receiver.
- » Rushed for 889 yards and 11 touchdowns and tallied 21 receptions for 416 yards and seven touchdowns as a senior and earned first-team all-county honors by the Sun Sentinel and Miami Herald.
- » Majored in political science.

TRANSACTIONS

- » Originally selected by the Washington Football Team in the third round (81st overall) of the 2017 NFL Draft.
- » Signed by the Atlanta Falcons as an unrestricted free agent on March 25, 2021.

REG	ULAI	R SEA	SON C	OMPA	RISON	: DEFEI	NSIVE	- TEI	INES	SEE 1	ITAN	5		
			Ī	ACKLES								1	ИISC	
DATE OPP	W/L	GP/GS	TOT	SOLO	ASST	SACK	YDS.	INT	TFL	PD	QBH	TD	FF	FR
12/22/18 WAS @ TEN	L	S	1	0	1	0.0	0.0	0	0	0	0	0	0	0
TOTALS	0/1	1/1	1	0	1	0.0	0.0	0	0	0	0	0	0	0

	FAB	IAN M	ORE	ΑU	'S	NF	L R	lEGI	ULA	\R S	EAS	ON	DE	FEI	NSI	VE	S	ГА	TIS	TIC	:5					
							TΑ	CKLE	S			IN	ITERC	EPT	ION:	S	FU	ME	LES			ST			MI	SC
DATE	TEAM	GP	GS	ΤK	S	Α	TFL	YDS	SK	YDS	QBH	NO	YDS	LG	TD	PD	FF	FR	YDS	ΤK	S	Α	FF	FR	S	Α
2020	Washington	16	1	7	5	2	0	0	0.0	0.0	0	2	0	0	0	3	0	0	0	2	2	0	0	0	0	0
2019	Washington	12	7	44	33	11	0	0	0.0	0.0	0	3	16	10	0	5	0	0	0	0	0	0	0	0	0	0
2018	Washington	16	10	58	37	21	0	0	0.0	0.0	0	1	16	16	0	5	3	0	0	0	0	0	0	0	0	0
2017	Washington	16	0	7	4	3	0	0	0.0	0.0	0	0	0	0	0	1	0	0	0	7	3	4	0	0	0	0
NFL TO	OTALS	60	18	116	79	37	0	0	0.0	0.0	0	6	32	16	0	14	3	0	0	9	5	4	0	0	0	0

FABIAN MOREAU'S NFL POSTSEASON DEFENSIVE STATISTICS

							Т	ACKL	ES			IN	NTERC	EPT	ION	5	FL	JMB	LES			ST			M	SC
DATE	TEAM	GP	GS	ΤK	S	Α	TFL	YDS	SK	YDS	QBH	NO	YDS	LG	TD	PD	FF	FR	YDS	TK	S	Α	FF	FR	S	Α
2020	Washington	1	0	0	0	0	0	0	0.0	0.0	0	0	0	0	0	0	0	0	0	0	0	0	0	0	0	0
NFL TO	OTALS	1	0	0	0	0	0	0	0.0	0.0	0	0	0	0	0	0	0	0	0	0	0	0	0	0	0	0

FABIAN MOREAU'S SINGLE-GAME HIGHS: DEFENSIVE

Total Tackles 9 at Philadelphia Eagles, Dec 03, 2018 Interceptions

7 at New York Giants, Sep 29, 2019 6 vs. Detroit Lions, Nov 24, 2019

...1 more at 6.

Passes Defensed 2 vs. Detroit Lions, Nov 24, 2019

2 at Philadelphia Eagles, Dec 03, 2018 1 at Philadelphia Eagles, Jan 03, 2021

...9 more at 1.

Forced Fumbles 1 at Philadelphia Eagles, Dec 03, 2018

1 at New Orleans Saints, Oct 08, 2018

...1 more at 1.

Special Teams Tackles

2 vs. Detroit Lions, Nov 24, 2019 1 vs. Cincinnati Bengals, Nov 22, 2020

1 vs. Philadelphia Eagles, Sep 13, 2020 ...2 more at 1.

Interception Return Yards 16 at Jacksonville Jaguars, Dec 16, 2018 10 at Carolina Panthers, Dec 01, 2019

6 vs. Detroit Lions, Nov 24, 2019 2 vs. Arizona Cardinals, Dec 17, 2017

2 vs. Oakland Raiders, Sep 24, 2017 1 vs. Baltimore Ravens, Oct 04, 2020

...4 more at 1.

FABIAN MOREAU'S 2020 GXG REGULAR-SEASON STATISTICS (WASHINGTON) TACKLES INTERCEPTIONS FLIMBLES ST MISC

				- 1	ACKL	LJ			11111	LICE	_F 11	OIV.	<u> </u>	10	IVIDL	LJ		31			14112			
DATE	OPPONENT	P/S	TK S	A SK	YDS	TFL	YDS Q	ВН	NO ,	YDS	LG	TD	PD	FF	FR \	/DS	TK S	Α	FF	FR	S	Α	W/L	SCORE
09/13	Eagles	Р	1 0	1 0.0	0.0	0	0	0	1	0	0	0	1	0	0	0	0 0	0	0	0	0	0	W	27-17
09/20	at Cardinals	S	2 1	1 0.0	0.0	0	0	0	0	0	0	0	0	0	0	0	1 1	0	0	0	0	0	L	15-30
09/27	at Browns	P	0 0	0.0	0.0	0	0	0	0	0	0	0	0	0	0	0	0 0	0	0	0	0	0	L	20-34
10/04	Ravens	Р	1.1	0.0	0.0	0	0	0	0	0	0	0	0	0	0	0	1 1	0	0	0	0	0	L	17-31
10/11	Rams	Р	0 0	0.0	0.0	0	0	0	0	0	0	0	0	0	0	0	0 0	0	0	0	0	0	L	10-30
10/18	at Giants	P	0 0	0.0	0.0	0	0	0	0	0	0	0	0	0	0	0	0 0	0	0	0	0	0	L	19-20
10/25	Cowboys	Р	0 0	0.0	0.0	0	0	0	0	0	0	0	0	0	0	0	0 0	0	0	0	0	0	W	25-3
11/08	Giants	P	0 0	0.0	0.0	0	0	0	0	0	0	0	0	0	0	0	0 0	0	0	0	0	0	L	20-23
11/15	at Lions	Р	0 0	0.0	0.0	0	0	0	0	0	0	0	0	0	0	0	0 0	0	0	0	0	0	L	27-30
11/22	Bengals	Р	2 2	0.0	0.0	0	0	0	1	0	0	0	1	0	0	0	0 0	0	0	0	0	0	W	20-9
11/26	at Cowboys	P	0 0	0.0	0.0	0	0	0	0	0	0	0	0	0	0	0	0 0	0	0	0	0	0	W	41-16
12/07	at Steelers	Р	0 0	0.0	0.0	0	0	0	0	0	0	0	0	0	0	0	0 0	0	0	0	0	0	W	23-17
12/13	at 49ers	P	0 0	0.0	0.0	0	0	0	0	0	0	0	0	0	0	0	0 0	0	0	0	0	0	W	23-15
12/20	Seahawks	Р	0 0	0.0	0.0	0	0	0	0	0	0	0	0	0	0	0	0 0	0	0	0	0	0	L	15-20
12/27	Panthers	Р	0 0	0.0	0.0	0	0	0	0	0	0	0	0	0	0	0	0 0	0	0	0	0	0	L	13-20
01/03	at Eagles	P	1 1	0.0	0.0	0	0	0	0	0	0	0	1	0	0	0	0 0	0	0	0	0	0	W	20-14
2020 T	OTALS	16-1	7 5	2 0.0	0.0	0	0	0	2	0	0	0	3	0	0	0	2 2	0	0	0	0	0	7-9	

FABIAN MOREAU'S 2019 GXG REGULAR-SEASON STATISTICS (WASHINGTON) TACKLES INTERCEPTIONS FUMBLES

				ON INACTIVE LIST 1 1 0 0.0 0.0 0 0 0 0 0 0 0 0 0 0 0 0 0														sC.					
DATE	OPPONENT	P/S	TK	S A Sk	YDS	TFL	YDS (QBH	NO ,	YDS	LG	TD	PD	FF	FR YC	S	TK S A	FF	FR	S	Α	W/L	SCORE
09/08	at Eagles								ON II	NAC	TIVE	E LIS	Т									L	27-32
09/15	Cowboys								I	INAC	TIV	E										L	21-31
09/23	Bears	S	1	1 0 0.0	0.0	0	0	0	0	0	0	0	0	0	0	0	0 0 0	0	0	0	0	L	15-31
09/29	at Giants	P	7	4 3 0.0	0.0	0	0	0	0	0	0	0	0	0	0	0	000	0	0	0	0	L	3-24
10/06	Patriots	Р	3	3 0 0.0	0.0	0	0	0	0	0	0	0	0	0	0	0	0 0 0	0	0	0	0	L	7-33
10/13	at Dolphins	P	5	3 2 0.0	0.0	0	0	0	0	0	0	0	0	0	0	0	0 0 0	0	0	0	0	W	17-16
10/20	49ers	S	2	2 0 0.0	0.0	0	0	0	0	0	0	0	1	0	0	0	0 0 0	0	0	0	0	L	0-9
10/24	at Vikings	P	5	5 0 0.0	0.0	0	0	0	0	0	0	0	0	0	0	0	0 0 0	0	0	0	0	L	9-19
11/03	at Bills	S	2	1 1 0.0	0.0	0	0	0	0	0	0	0	0	0	0	0	0 0 0	0	0	0	0	L	9-24
11/17	Jets	S	3	2 1 0.0	0.0	0	0	0	0	0	0	0	0	0	0	0	0 0 0	0	0	0	0	L	17-34
11/24	Lions	S	6	5 1 0.0	0.0	0	0	0	2	6	6	0	2	0	0	0	0 0 0	0	0	0	0	W	19-16
12/01	at Panthers	S	3	2 1 0.0	0.0	0	0	0	1	10	10	0	1	0	0	0	0 0 0	0	0	0	0	W	29-21
12/08	at Packers	Р	2	2 0 0.0	0.0	0	0	0	0	0	0	0	0	0	0	0	0 0 0	0	0	0	0	L	15-20
12/15	Eagles	S	5	3 2 0.0	0.0	0	0	0	0	0	0	0	1	0	0	0	0 0 0	0	0	0	0	L	27-37
12/22	Giants								I	INAC	TIV	E										L	35-41+
12/29	at Cowboys								DIE	ON C	T Pl	LΑΥ										L	16-47
2019 T	OTALS	12-7	44	33 11 0.0	0.0	0	0	0	3	16	10	0	5	0	0	0	000	0	0	0	0	3-13	

FABIAN MOREAU'S 2018 GXG REGULAR-SEASON STATISTICS (WASHINGTON)

					TA	ACKL	ES			INT	ERCI	PTI	ON:	S	FU	MBLE	S	ST			MIS	C		
DATE	OPPONENT	P/S	TK	S	A SK	YDS	TFL '	YDS Q	ВН	NO ,	YDS	LG	TD	PD	FF	FR YE	S	TK S A	FF	FR	S	Α	W/L	SCORE
09/09	at Cardinals	Р	2	1	1 0.0	0.0	0	0	0	0	0	0	0	0	0	0	0	000	0	0	0	0	W	24-6
09/16	Colts	S	2	1	1 0.0	0.0	0	0	0	0	0	0	0	0	0	0	0	000	0	0	0	0	L	9-21
09/23	Packers	S	4	3	1 0.0	0.0	0	0	0	0	0	0	0	0	1	0	0	000	0	0	0	0	W	31-17
10/08	at Saints	P	5	3	2 0.0	0.0	0	0	0	0	0	0	0	0	1	0	0	000	0	0	0	0	L	19-43
10/14	Panthers	S	2	2	0.0	0.0	0	0	0	0	0	0	0	0	0	0	0	000	0	0	0	0	W	23-17
10/21	Cowboys	S	5	3	2 0.0	0.0	0	0	0	0	0	0	0	0	0	0	0	000	0	0	0	0	W	20-17
10/28	at Giants	Р	5	3	2 0.0	0.0	0	0	0	0	0	0	0	0	0	0	0	000	0	0	0	0	W	20-13
11/04	Falcons	P	4	1	3 0.0	0.0	0	0	0	0	0	0	0	1	0	0	0	000	0	0	0	0	L	14-38
11/11	at Buccaneers	S	6	6	0.0	0.0	0	0	0	0	0	0	0	0	0	0	0	000	0	0	0	0	W	16-3
11/18	Texans	S	2	1	1 0.0	0.0	0	0	0	0	0	0	0	0	0	0	0	000	0	0	0	0	L	21-23
11/22	at Cowboys	Р	2	2	0.0	0.0	0	0	0	0	0	0	0	0	0	0	0	000	0	0	0	0	L	23-31
12/03	at Eagles	S	9	7	2 0.0	0.0	0	0	0	0	0	0	0	2	1	0	0	000	0	0	0	0	L	13-28
12/09	Giants	S	4	2	2 0.0	0.0	0	0	0	0	0	0	0	0	0	0	0	000	0	0	0	0	L	16-40
12/16	at Jaguars	P	1	0	1 0.0	0.0	0	0	0	1	16	16	0	1	0	0	0	000	0	0	0	0	W	16-13
12/22	at Titans	S	1	0	1 0.0	0.0	0	0	0	0	0	0	0	0	0	0	0	000	0	0	0	0	L	16-25
12/30	Eagles	S	4	2	2 0.0	0.0	0	0	0	0	0	0	0	1	0	0	0	000	0	0	0	0	L	0-24
2018 T	OTALS	16-10	58	37	21 0.0	0.0	0	0	0		16	16	0	5	3	0	0	000	0	0	0	0	7-9	

FABIAN MOREAU'S 2020 GXG POSTSEASON STATISTICS (WASHINGTON)

					Т	ACKI	_ES			IN	TERC	EPTI	ION:	S	FU	MB	LES		S٦	Γ		MIS	С		
DATE	OPPONENT	P/S	TK	S A	SK	YDS	TFL	YDS	QBH	NO	YDS	LG	TD	PD	FF	FR	YDS	ΤK	S A	FF	FR	S	Α	W/L	SCORE
01/09	Buccaneers	Р	0	0 0	0.0	0.0	0	0	0	0	0	0	0	0	0	0	0	0	0 0	0	0	0	0	L	23-31
2020 T	OTALS	1-0	0	0 0	0.0	0.0	0	0	0	0	0	0	0	0	0	0	0	0	0 0	0	0	0	0	0-1	



CARFER

- Has seen action in 46 games with 30 starts. Has recorded 149 tackles (115 solo), one interception, two forced fumbles, 1.0 sack, four tackles for loss and 24 passes defensed.
- Notched a career-hihg 69 total tackles (50 solo), four tackles for loss, 1.0 sacks, two quarterback hits, six passes defensed and one forced fumble in 16 games with 12 starts in 2020.
- » Has appeared in 46 consecutive games, the longest active streak among cornerbacks in the NFL.
- » Recorded 61 total tackles 61, a career-high 11 passes defensed and one interception in 16 games in 2019.
- » Registered 19 tackles (16 solo) and seven passes defensed in 14 games as a rookie in 2018.

COLLEGE

- The ninth player in the University of Colorado's history to declare for the NFL draft after his junior season, Oliver recorded 82 total tackles, 32 passes defensed - 10th most in school history - and three interceptions.
- In 2017, earned first-team All-Pac-12 honors after playing and starting in 10 games and recording 26 total tackles, two interceptions, and 13 passes defensed.
- » Played in all 13 games as a sophomore -starting two, at Oregon and versus Utah - in addition to starting in the Alamo Bowl. Was a mainstay in the secondary playing 440 snaps at cornerback. Named the team's Bill McCartney Award recipient, honoring a player for special teams' achievement. Recorded 25 tackles on the year, broke up 13 passes to tie for third on the team, and recorded eight third-down stops.

Saw action in all 13 games during his freshman season in Boulder, including three starts. Recorded 19 tackles (16 solo), with six passes defensed, and five third-down stops.

PERSONAL

- Competed for two seasons in the decathlon on CU's outdoor track team, and was a two-time All-Pac-12 performer in the event. As a sophomore (2017), he finished fourth at the Pac-12 Championships with 7,394 points (just 136 out of the lead), and he won the 100meter (10.82) and 400-meter (48.15) dashes as well as the long jump (24-1) while placing second in the 110hurdles (14.36) and the shot put (42-2) and third in the discus (121-7).
- As a sophomore in the California Invitational, he had posted the highest score by a CU decathlete in 43 years in rolling up 7,331 points - finishing third - until topping it at the Pac-12 multis with 7,394.
- » His father, Muhammad, played cornerback at the University of Oregon and was a world-class decathlete and an NCAA track All-American. He was selected in the ninth round of the 1992 NFL Draft by the Denver Broncos and played five seasons in the league with five teams (Denver, Green Bay, Kansas City, Miami, and Washington).
- » His uncle, Damon Mays, was a wide receiver at Missouri played in the NFL with Houston and Washington.
- Earned first-team All-State and All-Section honors as a senior at Brophy Prep, when he also garnered All-Arizona Super Top 25 honors and was ranked as the No. 19 overall prospect in the state of Arizona (Scout.com; No. 24 by the Arizona Republic). Blocked an incredible nine kicks (field goals or extra points) during his high school career.
- Majoring in Strategic Communication with a minor in Business at Colorado.

IN THE COMMUNITY

Giving Back

- In 2018, Oliver spent his first year with the club part of the Atlanta Falcons rookie club where they visited schools and hospitals to visit individuals within the community on 'Giving Tuesdays.
- » Last year, Oliver participated in Fashion Play with Big Brothers Big Sisters of Metro Atlanta where Falcons players walked in a fashion show with BBBS pairs to help raise money for the local chapter.
- » In 2019, Oliver also participated in a police ride-along in Atlanta where players were paired with a police officer to get a look at the life of an officer on duty.

TRANSACTIONS

» Selected by the Atlanta Falcons in the second round (58th overall) of the 2018 NFL Draft.

REG	ULA	R SEA	SON (OMPA	RISON	I: DEFE	NSIVE	- TEI	NNES	SEE .	TITAN	S		
			Ī	ACKLES								I	ИISC	
DATE OPP	W/L	GP/GS	TOT	SOLO	ASST	SACK	YDS.	INT	TFL	PD	QBH	TD	FF	FR
9/29/19 ATL vs. TEN	L	S	2	2	0	0.0	0.0	0	0	0	0	0	0	0
TOTALS	0/1	1/1	2	2	0	0.0	0.0	0	0	0	0	0	0	0

		ISAIAH	OLIV	ER'	5 N	IFL	RE	GUI	LAR	SE	ASO	IN I	DEFI	EN:	SIV	E S	6T <i>I</i>	ΑT	IST	IC!	;					
	TACKLES INTERCEPTIONS FUMBLES ST MISC ATE TEAM GP GS TK S A TFL YDS SK YDS OBH NO YDS LG TD PD FF FR YDS TK S A FF FR S A															SC										
DATE	TEAM	GP	GS	TK	S	Α	TFL	YDS	SK	YDS	QBH	NO	YDS	LG	TD	PD	FF	FR	YDS	ΤK	S	Α	FF	FR	S	Α
2020	Falcons	16	12	70	51	19	4	19	1.0	12.0	2	0	0	0	0	6	1	0	0	0	0	0	0	0	0	0
2019	Falcons	16	16	61	49	12	0	0	0.0	0.0	1	0	0	0	0	11	1	0	0	1	1	0	0	0	0	0
2018	Falcons	14	2	19	16	3	0	0	0.0	0.0	0	- 1	0	0	0	7	0	0	0	4	4	0	0	0	0	0
NFL TO	TALS	46	30	150	116	34	4	19	1.0	12.0	3	1	0	0	0	24	2	0	0	5	5	0	0	0	0	0

ISAIAH OLIVER'S SINGLE-GAME HIGHS: DEFENSIVE

Total Tackles 9 at San Francisco 49ers, Dec 15, 2019 7 vs. Carolina Panthers, Oct 11, 2020

7 vs. Chicago Bears, Sep 27, 2020 ...2 more at 7.

1.0 at Carolina Panthers, Oct 29, 2020 Passes Defensed 2 vs. Chicago Bears, Sep 27, 2020

2 at Dallas Cowboys, Sep 20, 2020

...6 more at 2.

Forced Fumbles 1 vs. Tampa Bay Buccaneers, Dec 20, 2020

1 at Houston Texans, Oct 06, 2019

Tackles For Loss 1 at Tampa Bay Buccaneers, Jan 03, 2021

1 at Carolina Panthers, Oct 29, 2020

...2 more at 1.

Interceptions 1 at Carolina Panthers, Dec 23, 2018 Special Teams Tackles 2 vs. New Orleans Saints, Sep 23, 2018

1 vs. Philadelphia Eagles, Sep 15, 2019 1 at Carolina Panthers, Dec 23, 2018

...1 more at 1.

	ISAIAH	OLIV	/ER	l'S	202	20 G	XG	RE	GU	LAR	l-SI	A	50	N	ST	AT	IST	rics	(F <i>I</i>	AL I	CO	N!	5)	
					TA		INTERCEPTIONS						FUMBLES			ST	ST			C				
DATE	OPPONENT	P/S	ΤK	S	A SK	YDS :	TFL	YDS (QBH	NO '	YDS	LG	TD	PD	FF	FR Y	′DS	TK S A	FF	FR	S	Α	W/L	SCORE
09/13	Seahawks	S	7	2	5 0.0	0.0	0	0	0	0	0	0	0	0	0	0	0	0 0 0	0	0	0	0	L	25-38
09/20	at Cowboys	S	5	4	1 0.0	0.0	0	0	0	0	0	0	0	2	0	0	0	0 0 0	0	0	0	0	L	39-40
09/27	Bears	S	7	6	1 0.0	0.0	1	3	0	0	0	0	0	2	0	0	0	0 0 0	0	0	0	0	L	26-30
10/05	at Packers	S	4	3	1 0.0	0.0	0	0	0	0	0	0	0	0	0	0	0	0 0 0	0	0	0	0	L	16-30
10/11	Panthers	S	7	6	1 0.0	0.0	1	1	0	0	0	0	0	0	0	0	0	0 0 0	0	0	0	0	L	16-23
10/18	at Vikings	Р	4	2	2 0.0	0.0	0	0	0	0	0	0	0	1	0	0	0	0 0 0	0	0	0	0	W	40-23
10/25	Lions	S	4	2	2 0.0	0.0	0	0	0	0	0	0	0	0	0	0	0	0 0 0	0	0	0	0	L	22-23
10/29	at Panthers	S	3	3	0 1.0	12.0	1	12	1	0	0	0	0	0	0	0	0	0 0 0	0	0	0	0	W	25-17
11/08	Broncos	S	4	4	0.0	0.0	0	0	0	0	0	0	0	0	0	0	0	0 0 0	0	0	0	0	W	34-27
11/22	at Saints	Р	1	0	1 0.0	0.0	0	0	0	0	0	0	0	0	0	0	0	0 0 0	0	0	0	0	L	9-24
11/29	Raiders	Р	3	1	2 0.0	0.0	0	0	0	0	0	0	0	0	0	0	0	0 0 0	0	0	0	0	W	43-6
12/06	Saints	Р	5	3	2 0.0	0.0	0	0	0	0	0	0	0	1	0	0	0	0 0 0	0	0	0	0	L	16-21
12/13	at Chargers	S	5	4	1 0.0	0.0	0	0	0	0	0	0	0	0	0	0	0	0 0 0	0	0	0	0	L	17-20
12/20	Buccaneers	S	6	6	0.0	0.0	0	0	0	0	0	0	0	0	1	0	0	0 0 0	0	0	0	0	L	27-31
12/27	at Chiefs	S	3	3	0.0	0.0	0	0	1	0	0	0	0	0	0	0	0	0 0 0	0	0	0	0	L	14-17
01/03	at Buccaneers	S	2	2	0.0	0.0	1	3	0	0	0	0	0	0	0	0	0	0 0 0	0	0	0	0	L	27-44
2020 T	OTALS	16-12	70	51	19 1.0	12.0	4	19	2	0	0	0	0	6	1	0	0	0 0 0	0	0	0	0	4-12	

ISAIAH OLIVER'S 2019 GXG REGULAR-SEASON STATISTICS (FALCONS)


					TA	ACKLES			INTERCEPTIONS					FUMBLES			ST			MIS	C			
DATE	OPPONENT	P/S	TK	S	A SK	YDS	TFL '	YDS (QBH	NO Y	'DS	LG	TD	PD	FF	FR YD:	T	KSA	FF	FR	S	Α	W/L	SCORE
09/08	at Vikings	S	1	1	0.0	0.0	0	0	0	0	0	0	0	0	0	0 ()	0 0 0	0	0	0	0	L	12-28
09/15	Eagles	S	5	3	2 0.0	0.0	0	0	0	0	0	0	0	2	0	0 ()	1 1 0	0	0	0	0	W	24-20
09/22	at Colts	S	7	6	1 0.0	0.0	0	0	0	0	0	0	0	2	0	0 ()	0 0 0	0	0	0	0	L	24-27
09/29	Titans	S	2	2	0.0	0.0	0	0	0	0	0	0	0	0	0	0 ()	000	0	0	0	0	L	10-24
10/06	at Texans	S	6	4	2 0.0	0.0	0	0	0	0	0	0	0	0	1	0 ()	0 0 0	0	0	0	0	L	32-53
10/13	at Cardinals	S	6	6	0.0	0.0	0	0	0	0	0	0	0	0	0	0 ()	0 0 0	0	0	0	0	L	33-34
10/20	Rams	S	4	2	2 0.0	0.0	0	0	0	0	0	0	0	0	0	0 ()	0 0 0	0	0	0	0	L	10-37
10/27	Seahawks	S	1	1	0.0	0.0	0	0	0	0	0	0	0	2	0	0 ()	0 0 0	0	0	0	0	L	20-27
11/10	at Saints	S	6	6	0.0	0.0	0	0	1	0	0	0	0	0	0	0 ()	0 0 0	0	0	0	0	W	26-9
11/17	at Panthers	S	3	2	1 0.0	0.0	0	0	0	0	0	0	0	2	0	0 ()	000	0	0	0	0	W	29-3
11/24	Buccaneers	S	2	1	1 0.0	0.0	0	0	0	0	0	0	0	0	0	0 ()	0 0 0	0	0	0	0	L	22-35
11/28	Saints	S	1	1	0.0	0.0	0	0	0	0	0	0	0	0	0	0 ()	000	0	0	0	0	L	18-26
12/08	Panthers	S	3	3	0.0	0.0	0	0	0	0	0	0	0	0	0	0 ()	0 0 0	0	0	0	0	W	40-20
12/15	at 49ers	S	9	7	2 0.0	0.0	0	0	0	0	0	0	0	0	0	0 ()	0 0 0	0	0	0	0	W	29-22
12/22	Jaguars	S	3	2	1 0.0	0.0	0	0	0	0	0	0	0	2	0	0 ()	0 0 0	0	0	0	0	W	24-12
12/29	at Buccaneers	S	2	2	0.0	0.0	0	0	0	0	0	0	0	1	0	0 ()	000	0	0	0	0	W	28-22+

+ - Overtime

ISAIAH OLIVER'S 2018 GXG REGULAR-SEASON STATISTICS (FALCONS)

				7	TACKLES		INT	INTERCEPTIONS			S	FUMBLES			ST		MIS		SC S				
DATE	OPPONENT	P/S	TK	S A SK	YDS '	ΓFL	YDS C	βH	NO Y	′DS	LG	TD	PD	FF	FR YDS	Ti	< S A	FF	FR	S	Α	W/L	SCORE
09/06	at Eagles								I	NAC	TIV	E	_									L	12-18
09/16	Panthers								- 1	NAC	TIV	E										W	31-24
09/23	Saints	Р	2	2 0 0.0	0.0	0	0	0	0	0	0	0	0	0	0 0) :	2 2 0	0	0	0	0	L	37-43+
09/30	Bengals	S	4	4 0 0.0	0.0	0	0	0	0	0	0	0	-1	0	0 0	(0 0 0	0	0	0	0	L	36-37
10/07	at Steelers	Р	1	1 0 0.0	0.0	0	0	0	0	0	0	0	1	0	0 0	(0 0 0	0	0	0	0	L	17-41
10/14	Buccaneers	Р	0	0 0 0.0	0.0	0	0	0	0	0	0	0	0	0	0 0	(0 0 0	0	0	0	0	W	34-29
10/22	Giants	Р	0	0 0 0.0	0.0	0	0	0	0	0	0	0	0	0	0 0		1 1 0	0	0	0	0	W	23-20
11/04	at Washington	S	4	3 1 0.0	0.0	0	0	0	0	0	0	0	2	0	0 0	(0 0 0	0	0	0	0	W	38-14
11/11	at Browns	Р	0	0 0 0.0	0.0	0	0	0	0	0	0	0	0	0	0 0	(0 0 0	0	0	0	0	L	16-28
11/18	Cowboys	P	0	0 0 0.0	0.0	0	0	0	0	0	0	0	1	0	0 0	(0 0 0	0	0	0	0	L	19-22
11/22	at Saints	Р	1	1 0 0.0	0.0	0	0	0	0	0	0	0	0	0	0 0	(0 0 0	0	0	0	0	L	17-31
12/02	Ravens	P	0	0 0 0.0	0.0	0	0	0	0	0	0	0	0	0	0 0	(0 0 0	0	0	0	0	L	16-26
12/09	at Packers	Р	4	3 1 0.0	0.0	0	0	0	0	0	0	0	1	0	0 0	(0 0 0	0	0	0	0	L	20-34
12/16	Cardinals	Р	0	0 0 0.0	0.0	0	0	0	0	0	0	0	0	0	0 0	(0 0 0	0	0	0	0	W	40-14
12/23	at Panthers	Р	2	1 1 0.0	0.0	0	0	0	1	0	0	0	1	0	0 0		1 1 0	0	0	0	0	W	24-10
12/30	at Buccaneers	Р	1	1 0 0.0	0.0	0	0	0	0	0	0	0	0	0	0 0	(0 0 0	0	0	0	0	W	34-32
2018 T	OTALS	14-2	19	16 3 0.0	0.0	0	0	0	1	0	0	0	7	0	0 0	4	4 4 0	0	0	0	0	7-9	

^{+ -} Overtime



QADREE OLLISON

Running Back

BIRTHDATE **09/08/96**

HEIGHT

WEIGHT 232 LBS NFLEXP.

2 YRS

ACQUIRED D5a '19

HOMETOWN

NIAGARA FALLS, N.Y.

COLLEGE

PITTSBURGH

CAREER

- Has appeared in 11 games and has recorded 53 rushing yards and four touchdowns in two seasons.
- Appeared in three games and had one carry for three vards in 2020.
- » Rushed for 50 yards and four touchdowns on 22 carries as a rookie in 2019. His four touchdowns were tied for the third-most rushing touchdowns by a rookie in franchise history.
- » Recorded a two-yard touchdown on his first career rushing attempt during Week 11 in 2019 against the Carolina Panthers.

COLLEGE

- » Named All-ACC Second Team (2018).
- » Made starts in all 14 games in 2018 and recorded 1,213 yards and 11 touchdowns on 194 carries.

- » Ranked second in the ACC in total rushing yards, third in rushing yards per game (86.6 avg.) and yards per carry; Became the sixth player in Pitt history to achieve multiple 1,000-yard rushing seasons (2018).
- Played in all 12 games with eight starts; rushed for 398 yards and five touchdowns on 90 carries and recorded 23 receptions for 194 yards (2017).
- As a redshirt sophomore, played in all 13 games with two starts; rushed for 127 yards on 33 carries and two touchdowns, while catching two passes for 38 yards.

PERSONAL

- » Attended Canisius in Niagra Falls, N.Y.
- The top running back prospect in the state of New York in 2014 according to Rivals and 247Sports; two-time New York State Sportswriters Association (NYSSWA) Class AA All-State selection.
- Finished as the all-time career rushing leader at Canisius with 4,147 yards, a total that ranked third in Monsignor Martin Association (MMA) history.

IN THE COMMUNITY

Giving Back

- » As part of the Falcons' Hometown Huddle in 2019, Ollison painted and helped with landscaping at a Habitat for Humanity Build on the Westside alongside members of the Atlanta Police Department.
- » Last year, Ollison served dinner to pediatric cancer patients and their families at the Ronald McDonald House in Atlanta and Packed food for families in need at the Atlanta Community Food Bank.
- » At Halloween in 2019, Ollison dressed up in a Halloween costume and surprised patients with room-to-room visits at Children's Healthcare of Atlanta - Egleston.

TRANSACTIONS

» Selected by the Atlanta Falcons in the fifth round (152nd overall) of the 2019 NFL Draft.

QADREE OLLISON'S NFL REGULAR SEASON RUSHING/RECEIVING STATISTICS

					RECEIVING									
DATE	TEAM	GP	GS	NO.	YDS.	AVG.	LG	TD	NO.	YDS.	AVG.	LG	TD	
2020	Falcons	3	0	1	3	3.0	3	0	0	0	0.0	0	0	
2019	Falcons	8	0	22	50	2.3	6	4	1	7	7.0	7	0	
NFL TO	OTALS	11	0	23	53	2.3	6	4	1	7	7.0	7	0	

QADREE OLLISON'S NFL REGULAR SEASON RETURN STATISTICS

			KICKO	FF RETURN:	5				PUNT RE	TURNS		
DATE	TEAM	RET.	YDS.	AVG.	LG	TD	NO.	FC	YDS.	AVG.	LG	TD
2020	Falcons	0	0	0.0	0	0	0	0	0	0.0	0	0
2019	Falcons	0	0	0.0	0	0	0	0	0	0.0	0	0
NFL TO	OTALS	0	0	0.0	0	0	0	0	0	0.0	0	0

OADREE OLLISON'S SINGLE-GAME HIGHS: RUSHING/RECEIVING

Most TDs

Rushing Average

Rush Attempts 8 vs. Tampa Bay Buccaneers, Nov 24, 2019 4 at Tampa Bay Buccaneers, Dec 29, 2019

> 4 vs. Carolina Panthers, Dec 08, 2019 ...1 more at 4.

Longest Runs

Rushing Yards 20 vs. Tampa Bay Buccaneers, Nov 24, 2019 11 at Carolina Panthers, Nov 17, 2019

> 9 at Tampa Bay Buccaneers, Dec 29, 2019 6 vs. Tampa Bay Buccaneers, Nov 24, 2019

> 6 vs. Tampa Bay Buccaneers, Nov 24, 2019 5 at Tampa Bay Buccaneers, Dec 29, 2019

...1 more at 5.

1 vs. Jacksonville Jaguars, Dec 22, 2019 Rushing TDs 1 at San Francisco 49ers, Dec 15, 2019

...2 more at 1.

Receptions 1 vs. Tampa Bay Buccaneers, Nov 24, 2019 Receiving Yards 7 vs. Tampa Bay Buccaneers, Nov 24, 2019 **Longest Receptions** All-Purpose Yards

7 vs. Tampa Bay Buccaneers, Nov 24, 2019 27 vs. Tampa Bay Buccaneers, Nov 24, 2019

11 at Carolina Panthers, Nov 17, 2019 9 at Tampa Bay Buccaneers, Dec 29, 2019 Special Teams Tackles 2 vs. Carolina Panthers, Dec 08, 2019

> 2 vs. Tampa Bay Buccaneers, Nov 24, 2019 1 vs. Jacksonville Jaguars, Dec 22, 2019 1 at San Francisco 49ers, Dec 15, 2019 ...2 more at 1.

2.5 vs. Tampa Bay Buccaneers, Nov 24, 2019

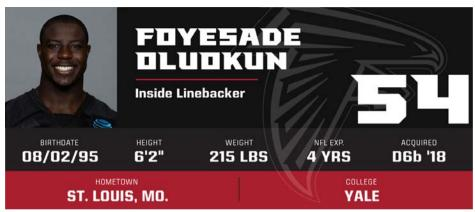
QADREE OLLISON'S 2020 GXG REGULAR-SEASON STATISTICS (FA	LCONS)
---	--------

				RUS	HING				REC	EIVING				
DATE	OPPONENT	P/S	NO.	YDS.	AVG.	LG	TD	NO.	YDS.	AVG.	LG	TD	W/L	SCORE
09/13	Seahawks					ON	INACTI	VE LIST					L	25-38
09/20	at Cowboys					ON	INACTI	VE LIST					L	39-40
09/27	Bears	P	0	0	0.0	0	0	0	0	0.0	0	0	L	26-30
10/05	at Packers					ON	INACTI	VE LIST					L	16-30
10/11	Panthers						INACT	IVE					L	16-23
10/18	at Vikings					ON	INACTI	VE LIST					W	40-23
10/25	Lions					ON	INACTI	VE LIST					L	22-23
10/29	at Panthers	P	1	3	3.0	3	0	0	0	0.0	0	0	W	25-17
11/08	Broncos	P	0	0	0.0	0	0	0	0	0.0	0	0	W	34-27
11/22	at Saints					ON	INACTI	VE LIST					L	9-24
11/29	Raiders						INACT	IVE					W	43-6
12/06	Saints						INACT	IVE					L	16-21
12/13	at Chargers					ON	INACTI	VE LIST					L	17-20
12/20	Buccaneers					ON	INACTI	VE LIST					L	27-31
12/27	at Chiefs					ON	INACTI	VE LIST					L	14-17
01/03	at Buccaneers					ON	INACTI	VE LIST					L	27-44
2020 T	OTALS	3-0	1	3	3.0	3	0	0	0	0.0	0	0	4-12	

QADREE OLLISON'S 2019 GXG REGULAR-SEASON STATISTICS (FALCONS)

				RUS	HING				RECE	IVING				
DATE	OPPONENT	P/S	NO.	YDS.	AVG.	LG	TD	NO.	YDS.	AVG.	LG	TD	W/L	SCORE
09/08	at Vikings					ON	INACTI	IVE LIST					L	12-28
09/15	Eagles						INACT	IVE					W	24-20
09/22	at Colts						INACT	IVE					L	24-27
09/29	Titans						INACT	IVE					L	10-24
10/06	at Texans						INACT	IVE					L	32-53
10/13	at Cardinals						INACT	IVE					L	33-34
10/20	Rams						INACT	IVE					L	10-37
10/27	Seahawks						INACT	IVE					L	20-27
11/10	at Saints	Р	0	0	0.0	0	0	0	0	0.0	0	0	W	26-9
11/17	at Panthers	P	4	11	2.8	3	1	0	0	0.0	0	0	W	29-3
11/24	Buccaneers	Р	8	20	2.5	6	1	1	7	7.0	7	0	L	22-35
11/28	Saints	P	0	0	0.0	0	0	0	0	0.0	0	0	L	18-26
12/08	Panthers	Р	4	6	1.5	3	0	0	0	0.0	0	0	W	40-20
12/15	at 49ers	P	1	1	1.0	1t	1	0	0	0.0	0	0	W	29-22
12/22	Jaguars	Р	1	3	3.0	3t	1	0	0	0.0	0	0	W	24-12
12/29	at Buccaneers	Р	4	9	2.3	5	0	0	0	0.0	0	0	W	28-22+
2019 T	OTALS	8-0	22	50	2.3	6	4		7	7.0	7	0	7-9	

^{+ -} Overtime



CAREER

- Has seen action in 47 games with 25 starts. Recorded 261 tackles (165 solo), 11 quarterback hits, eight tackles for loss, six forced fumbles, five passes defensed, one fumble recovery. 3.0 sacks and two interceptions.
- Set single-season career-highs in total tackles (116), sacks (3.0), interceptions (two), passes defensed (four), forced fumbles (four) and quarterback hits (nine) in 15 games with 15 starts in 2020.
- » Tallied 10 total tackles (seven solo), 1.0 sack, one tackle for loss, one pass defensed and a career-high four quarterback hits vs. Denver in Week 9. Earned his firstcareer NFC Defensive Player of the Week award for his performance.
- » Recorded 56 tackles (32 solo), two tackles for loss and six special teams tackles in 16 games in 2019.
- During rookie campaign (2018), played in 16 games with seven starts, tallying 89 tackles (50 solo), two tackles for loss, two QB hits, one pass defensed and one special teams tackle.
- Started his first game at linebacker against the Pittsburgh Steelers, recording five tackles (two solo).
- » Posted a career-high 10 tackles in three consecutive games in 2018 (Weeks 10-12).
- » Became the first Falcons rookie since Keanu Neal (2016) to record 89 tackles in a single season - marking the fourth-most tackles by a rookie in Falcons history.

HONORS

» NFC Defensive Player of the Week (Week 9, 2020)

COLLEGE

- » Played in 42 total games for the Bulldogs and tallied 271 total tackles, 13.5 tackles for loss, and four interceptions.
- » Last season, he was selected to the All-Ny League secondteam and won the Robert Gardner Anderson Award after recording 50 total tackles, which was the second highest on the team. Oluokun also recorded three sacks, two forced fumbles, and one interception.
- » Made 75 total stops in 2016, earning Ivy League Honor Roll in games against Cornell and Princeton.
- » Played in just three games before suffering an injury in 2015. Blocked two FG attempts with eight tackles and two pass breakups.
- Earned second-team All-Ivy League honors after playing in all 10 games and tallying a team-high 79 total tackles (36 solo) with two interceptions, one blocked kick, two pass breakups, and 1.5 tackles for a loss in 2014.
- » Named a second-team All-Ivy League performer after starting all 10 games during his freshman season. Received Yale's Charles Loftus Award for the most valuable freshman, posting 59 tackles, one tackle for loss, and four pass breakups.

PERSONAL

» Named all-league, all-district, and first-team all-state during his senior year at Johns Burroughs High School. Earned eight varsity letters between football and basketball and was a team captain, all-league, and alldistrict in basketball.

IN THE COMMUNITY

Giving Back

- » Last year, Oluokun visited the DeKalb County Jail, taking a tour of the prison and participating in a Know Your Rights Panel led by city leaders.
- » In 2019, he served as a celebrity chef at a March of Dimes fundraiser at the College Football Hall of Fame and participated in the 12th Annual Fishing with Falcons - a deep-sea fishing trip with wounded veterans.
- » Oluokun also participated in Fashion Play with Big Brothers Big Sisters of Metro Atlanta where players walked in a fashion show with BBBS pairs to help raise money for the local chapter.
- » The third-year linebacker also spent time reading to students at several local schools, including Oakwood Elementary, M. Agnes Jones Elementary School and Myers Elementary School.

TRANSACTIONS

» Selected by the Atlanta Falcons as the second of two sixth-round picks (200th overall) of the 2018 NFL Draft.

FOYESADE OLUOKUN'S NFL REGULAR SEASON DEFENSIVE STATISTICS

						TA	CKLES	5			IN	TERC	EPT	ION	S	FU	IMB	LES			ST			MIS	5C
DATE	TEAM	GP	GS TI	S	Α	TFL	YDS	SK	YDS	QBH	NO	YDS	LG	TD	PD	FF	FR	YDS	TK	S	Α	FF	FR	S	Α
2020	Falcons	15	15 11	7 78	39	4	18	3.0	19.0	9	2	65	51	0	4	4	1	0	0	0	0	0	0	0	0
2019	Falcons	16	3 5	32	24	2	3	0.0	0.0	0	0	0	0	0	0	1	0	0	6	4	2	0	0	0	0
2018	Falcons	16	7 89	55	34	2	4	0.0	0.0	2	0	0	0	0	1	1	0	0	2	1	1	0	0	0	0
NFL TO	TALS	47	25 26:	165	97	8	25	3.0	19.0	11	2	65	51	0	5	6	1	0	8	5	3	0	0	0	0

FOYESADE OLUOKUN'S SINGLE-GAME HIGHS: DEFENSIVE

Total Tackles 14 vs. Carolina Panthers, Oct 11, 2020 13 vs. New Orleans Saints, Dec 06, 2020 11 at Los Angeles Chargers, Dec 13, 2020 Sacks 1.0 at Los Angeles Chargers, Dec 13, 2020 1.0 vs. Las Vegas Raiders, Nov 29, 2020

...1 more at 1.0.

Passes Defensed 1 at Kansas City Chiefs, Dec 27, 2020 1 vs. Denver Broncos, Nov 08, 2020

...3 more at 1.

Forced Fumbles 3 at Dallas Cowboys, Sep 20, 2020 1 vs. Las Vegas Raiders, Nov 29, 2020

1 at Tampa Bay Buccaneers, Dec 29, 2019 ...1 more at 1.

Fumble Recoveries 1 at New Orleans Saints, Nov 22, 2020

Tackles For Loss 1 at Los Angeles Chargers, Dec 13, 2020

1 vs. Denver Broncos, Nov 08, 2020 ...6 more at 1.

Interceptions 1 at Kansas City Chiefs, Dec 27, 2020

Special Teams Tackles

1 at Minnesota Vikings, Oct 18, 2020

Interception Return Yards 51 at Kansas City Chiefs, Dec 27, 2020 14 at Minnesota Vikings, Oct 18, 2020

2 vs. Los Angeles Rams, Oct 20, 2019 1 vs. Carolina Panthers, Dec 08, 2019 1 vs. New Orleans Saints, Nov 28, 2019

...4 more at 1.

	FOYESAD	E OLU	lok	Œ	V'S 2	020) G	XG I	REG	UL	AR	-SI	EA!	50	N	ST	ΑT	IST	C	5	(F	AL	.CI	DNS]	
					TA	CKLE	S			INT	ERCE	PTI	ON:	5	FU	MBL	ES		ST			MIS	SC.		
DATE	OPPONENT	P/S	TK	S	A SK	YDS	TFL '	YDS C	(BH	NO '	YDS	LG	TD	PD	FF	FR Y	ΏS	TK S	Α	FF	FR	S	Α	W/L	SCORE
09/13	Seahawks	S	6	4	2 0.0	0.0	0	0	0	0	0	0	0	0	0	0	0	0 0	0	0	0	0	0	L	25-38
09/20	at Cowboys	S	6	5	1 0.0	0.0	0	0	0	0	0	0	0	0	3	0	0	0 0	0	0	0	0	0	L	39-40
09/27	Bears								(N NC	NACT	IVE	LIS	Т										L	26-30
10/05	at Packers	S	8	5	3 0.0	0.0	0	0	0	0	0	0	0	0	0	0	0	0 0	0	0	0	0	0	L	16-30
10/11	Panthers	S	14	12	2 0.0	0.0	1	3	0	0	0	0	0	0	0	0	0	0 0	0	0	0	0	0	L	16-23
10/18	at Vikings	S	6	3	3 0.0	0.0	1	1	0	1	14	14	0	1	0	0	0	0 0	0	0	0	0	0	W	40-23
10/25	Lions	S	9	4	5 0.0	0.0	0	0	0	0	0	0	0	1	0	0	0	0 0	0	0	0	0	0	L	22-23
10/29	at Panthers	S	5	4	1 0.0	0.0	0	0	0	0	0	0	0	0	0	0	0	0 0	0	0	0	0	0	W	25-17
11/08	Broncos	S	10	7	3 1.0	11.0	1	11	4	0	0	0	0	1	0	0	0	0 0	0	0	0	0	0	W	34-27
11/22	at Saints	S	6	2	4 0.0	0.0	0	0	0	0	0	0	0	0	0	1	0	0 0	0	0	0	0	0	L	9-24
11/29	Raiders	S	4	4	0 1.0	5.0	0	0	1	0	0	0	0	0	1	0	0	0 0	0	0	0	0	0	W	43-6
12/06	Saints	S	13	8	5 0.0	0.0	0	0	0	0	0	0	0	0	0	0	0	0 0	0	0	0	0	0	L	16-21
12/13	at Chargers	S	11	8	3 1.0	3.0	1	3	2	0	0	0	0	0	0	0	0	0 0	0	0	0	0	0	L	17-20
12/20	Buccaneers	S	6	5	1 0.0	0.0	0	0	1	0	0	0	0	0	0	0	0	0 0	0	0	0	0	0	L	27-31
12/27	at Chiefs	S	6	3	3 0.0	0.0	0	0	0	1	51	51	0	1	0	0	0	0 0	0	0	0	0	0	L	14-17
01/03	at Buccaneers	S	7	4	3 0.0	0.0	0	0	1	0	0	0	0	0	0	0	0	0 0	0	0	0	0	0	L	27-44
2020 T	OTALS	15-15	117	78	39 3.0	19.0	4	18	9	2	65	51	0	4	4	1	0	0 0	0	0	0	0	0	4-12	

FOYESADE OLUOKUN'S 2019 GXG REGULAR-SEASON STATISTICS (FALCONS)

					TA	CKLE	ES			INT	RCE	PTI	ON:	S	FU	MBLES		ST			MIS	SC.		
DATE	OPPONENT	P/S	TK	S	A SK	YDS	TFL	YDS C	QBH	NO Y	ΏS	LG	TD	PD	FF	FR YD:	S T	KSA	FF	FR	S	Α	W/L	SCORE
09/08	at Vikings	Р	4	3	1 0.0	0.0	0	0	0	0	0	0	0	0	0	0 ()	0 0 0	0	0	0	0	L	12-28
09/15	Eagles	P	2	2	0.0	0.0	1	2	0	0	0	0	0	0	0	0 ()	1 1 0	0	0	0	0	W	24-20
09/22	at Colts	Р	1	0	1 0.0	0.0	0	0	0	0	0	0	0	0	0	0 ()	0 0 0	0	0	0	0	L	24-27
09/29	Titans	P	0	0	0.0	0.0	0	0	0	0	0	0	0	0	0	0 ()	0 0 0	0	0	0	0	L	10-24
10/06	at Texans	P	0	0	0.0	0.0	0	0	0	0	0	0	0	0	0	0 ()	0 0 0	0	0	0	0	L	32-53
10/13	at Cardinals	Р	2	1	1 0.0	0.0	0	0	0	0	0	0	0	0	0	0 ()	0 0 0	0	0	0	0	L	33-34
10/20	Rams	P	1	0	1 0.0	0.0	0	0	0	0	0	0	0	0	0	0 ()	2 1 1	0	0	0	0	L	10-37
10/27	Seahawks	P	1	1	0.0	0.0	0	0	0	0	0	0	0	0	0	0 ()	1 1 0	0	0	0	0	L	20-27
11/10	at Saints	S	8	7	1 0.0	0.0	0	0	0	0	0	0	0	0	0	0 ()	0 0 0	0	0	0	0	W	26-9
11/17	at Panthers	P	7	1	6 0.0	0.0	0	0	0	0	0	0	0	0	0	0 ()	0 0 0	0	0	0	0	W	29-3
11/24	Buccaneers	P	5	1	4 0.0	0.0	0	0	0	0	0	0	0	0	0	0 ()	0 0 0	0	0	0	0	L	22-35
11/28	Saints	P	3	3	0.0	0.0	0	0	0	0	0	0	0	0	0	0 ()	1 1 0	0	0	0	0	L	18-26
12/08	Panthers	Р	10	6	4 0.0	0.0	0	0	0	0	0	0	0	0	0	0 ()	10 1	0	0	0	0	W	40-20
12/15	at 49ers	S	3	1	2 0.0	0.0	0	0	0	0	0	0	0	0	0	0 ()	0 0 0	0	0	0	0	W	29-22
12/22	Jaguars	S	6	3	3 0.0	0.0	0	0	0	0	0	0	0	0	0	0 ()	0 0 0	0	0	0	0	W	24-12
12/29	at Buccaneers	Р	3	3	0.0	0.0	1	1	0	0	0	0	0	0	1	0 ()	0 0 0	0	0	0	0	W	28-22+
2019 T	OTALS	16-3	56	32	24 0.0	0.0	2	3	0	0	0	0	0	0	1	0 (642	0	o	0	0	7-9	

+ - Overtime

FOYESADE OLUOKUN'S 2018 GXG REGULAR-SEASON STATISTICS (FALCONS)

																				<u> </u>				·
					TA	CKLE	S			INT	ERCE	PTI	ON:	S	FU	MBL	ES	ST	Ī		MIS	SC		
DATE	OPPONENT	P/S	TK	S	A SK	YDS '	TFL '	YDS (QBH	NO Y	′DS	LG '	TD	PD	FF	FR Y	DS	TK S A	FF	FR	S	Α	W/L	SCORE
09/06	at Eagles	Р	0	0	0.0	0.0	0	0	0	0	0	0	0	0	0	0	0	1 1 0	0	0	0	0	L	12-18
09/16	Panthers	Р	4	2	2 0.0	0.0	0	0	0	0	0	0	0	0	0	0	0	0 0 0	0	0	0	0	W	31-24
09/23	Saints	Р	4	4	0.0	0.0	0	0	0	0	0	0	0	0	0	0	0	0 0 0	0	0	0	0	L	37-43+
09/30	Bengals	Р	3	2	1 0.0	0.0	0	0	0	0	0	0	0	0	0	0	0	0 0 0	0	0	0	0	L	36-37
10/07	at Steelers	S	5	2	3 0.0	0.0	0	0	0	0	0	0	0	0	0	0	0	0 0 0	0	0	0	0	L	17-41
10/14	Buccaneers	Р	9	7	2 0.0	0.0	0	0	0	0	0	0	0	0	0	0	0	101	0	0	0	0	W	34-29
10/22	Giants	Р	6	3	3 0.0	0.0	0	0	1	0	0	0	0	0	0	0	0	0 0 0	0	0	0	0	W	23-20
11/04	at Washington	Р	6	5	1 0.0	0.0	1	1	1	0	0	0	0	0	0	0	0	0 0 0	0	0	0	0	W	38-14
11/11	at Browns	S	3	2	1 0.0	0.0	0	0	0	0	0	0	0	0	0	0	0	0 0 0	0	0	0	0	L	16-28
11/18	Cowboys	S	10	6	4 0.0	0.0	0	0	0	0	0	0	0	0	0	0	0	0 0 0	0	0	0	0	L	19-22
11/22	at Saints	S	10	5	5 0.0	0.0	0	0	0	0	0	0	0	0	0	0	0	0 0 0	0	0	0	0	L	17-31
12/02	Ravens	Р	10	5	5 0.0	0.0	0	0	0	0	0	0	0	0	1	0	0	0 0 0	0	0	0	0	L	16-26
12/09	at Packers	Р	2	2	0.0	0.0	0	0	0	0	0	0	0	1	0	0	0	0 0 0	0	0	0	0	L	20-34
12/16	Cardinals	S	5	4	1 0.0	0.0	0	0	0	0	0	0	0	0	0	0	0	0 0 0	0	0	0	0	W	40-14
12/23	at Panthers	S	5	2	3 0.0	0.0	1	3	0	0	0	0	0	0	0	0	0	0 0 0	0	0	0	0	W	24-10
12/30	at Buccaneers	S	7	4	3 0.0	0.0	0	0	0	0	0	0	0	0	0	0	0	0 0 0	0	0	0	0	W	34-32
2018 T	OTALS	16-7	89	55	34 0.0	0.0	2	4	2	0	0	0	0	1	1	0	0	2 1 1	0	0	0	0	7-9	

^{+ -} Overtime



CORDARRELLE PATTERSON

Running Back

84

BIRTHDATE 03/17/91 HEIGHT

WEIGHT 227 LBS NFL EXP.

9 YRS

ACQUIRED FA '21

HOMETOWN

ROCK HILL, S.C.

TENNESSEE» Pro Bowl Selection (4x - 2013, 2016, 2019-20)

CAREER

- » Has appeared in 127 games (36 starts) and has returned 239 kickoffs for 7,118 yards (29.8 avg.) and eight touchdowns on special teams, and has tallied 216 receptions for 2,087 yards (9.7 avg.) and 10 touchdowns and 167 carries for 1,017 yards (6.1 avg.) and eight touchdowns on offense.
- » Leads the NFL in kickoffs returned for touchdowns since entering the NFL in 2013 with eight and is tied with Josh Cribbs (eight) and Leon Washington for the most career kickoff returns for a touchdown in NFL history.
- » Ranks second among qualified returners in NFL history with a 29.8 kickoff return average. Only Pro Football Hall of Famer Gale Sayers (30.8) has a higher career kickoff return average.
- » Recorded a league-high 1,017 kick return yards on 35 returns (29.1 avg.) as a returner and rushed a career-high 64 times for 232 yards and a touchdown and caught 21 passes for 132 yards for the Bears in 2020.

- 2013; November 2019)

 NFI All-Rookie Team (2013)
- » NFC Special Teams Player of the Week (Week 8, 2013)

NFC Special Teams Player of the Month (2x - September

HONORS

- » AP First-Team All-Pro (4x 2013, 2016, 2019-20)
- » AP Second-Team All Pro (2x 2015, 2018)

COLLEGE

- Played one season (2012) at the University of Tennessee in Knoxville after transferring from Hutchinson (Kan.) Community College.
- Earned First-Team All-SEC honors as an all-purpose player after setting a school-record 1,858 all-purpose yards in 12 games (12 starts) for the Volunteers.
- » Became the first player to score a touchdown in four different ways in a season since 2008 (receiving, rushing, punt return, kickoff return)

PERSONAL

- » Attended Northwestern High School in Rock Hill, S.C., and helped lead his team to the Class 4A Division II state title game as a senior in 2008.
- » Majored in communications at Tennessee.

TRANSACTIONS

- » Originally seelcted by the Minnesota Vikings in the first round (29th overall) of the 2013 NFL Draft.
- » Signed by the Oakland Raiders as an unrestricted free agent on March 13, 2017.
- Traded to the New England Patriots on March 19, 2018.
- » Signed by the Chicago Bears as an unrestricted free agent on March 13, 2019.
- Signed by the Atlanta Falcons as an unrestricted free agent on April XX, 2021.

R	REGULA	R SEA	SON COM	PARISON	I: RECEIVI	NG - TEN	INESSEE	TITANS	
DATE OPP	W/L	GP/GS	REC	YDS.	AVG.	TD	LG	TGTS	YAC
9/11/16 MIN @ TE	N W	Р	1	6	6.0	0	6	1	0
9/10/17 OAK @ TI	EN W	Р	1	2	2.0	0	2	1	7
11/8/20 CHI @ TE	N L	S	4	27	6.8	0	9	4	20
TOTALS	2/1	3/1	6	35	5.8	0	9	6	27

CORDARRELLE PATTERSON'S NFL REGULAR SEASON RUSHING/RECEIVING STATISTICS

					RE	CEIVING				R	USHING		
DATE	TEAM	GP	GS	NO.	YDS.	AVG.	LG	TD	NO.	YDS.	AVG.	LG	TD
2020	Bears	16	3	21	132	6.3	25	0	64	232	3.6	13	1
2019	Bears	16	4	11	83	7.5	33	0	17	103	6.1	46	0
2018	Patriots	15	5	21	247	11.8	55t	3	42	228	5.4	27	1
2017	Raiders	16	2	31	309	10.0	59	0	13	121	9.3	47t	2
2016	Vikings	16	8	52	453	8.7	39	2	7	43	6.1	22	0
2015	Vikings	16	1	2	10	5.0	9	0	2	15	7.5	9	0
2014	Vikings	16	7	33	384	11.6	28	1	10	117	11.7	67t	1
2013	Vikings	16	6	45	469	10.4	79t	4	12	158	13.2	50t	3
NFL TO	TALS	127	36	216	2,087	9.7	79T	10	167	1,017	6.1	67T	8

CORDARRELLE PATTERSON'S NFL POSTSEASON RUSHING/RECEIVING STATISTICS

					RE	CEIVING				RI	USHING		
DATE	TEAM	GP	GS	NO.	YDS.	AVG.	LG	TD	NO.	YDS.	AVG.	LG	TD
2020	Bears	1	0	0	0	0.0	0	0	1	2	2.0	2	0
2018	Patriots	3	0	4	32	8.0	15	0	3	10	3.3	6	0
2015	Vikings	1	0	0	0	0.0	0	0	0	0	0.0	0	0
NFL TO	OTALS	5	0	4	32	8.0	15	0	4	12	3.0	6	0

CORDARRELLE PATTERSON'S NFL REGULAR SEASON RETURN STATISTICS

			KICK	OFF RETURN	٧S				PUNT RE	TURNS		
DATE	TEAM	RET.	YDS.	AVG.	LG	TD	NO.	FC	YDS.	AVG.	LG	TD
2020	Bears	35	1,017	29.1	104t	1	0	0	0	0.0	0	0
2019	Bears	28	825	29.5	102t	1	0	0	0	0.0	0	0
2018	Patriots	23	663	28.8	95t	1	0	0	0	0.0	0	0
2017	Raiders	19	538	28.3	49	0	0	0	0	0.0	0	0
2016	Vikings	25	792	31.7	104t	1	1	1	9	9.0	9	0
2015	Vikings	32	1,019	31.8	101t	2	0	0	0	0.0	0	0
2014	Vikings	34	871	25.6	51	0	0	0	0	0.0	0	0
2013	Vikings	43	1,393	32.4	109t	2	0	1	0	0.0	0	0
NFL TC	TALS	239	7,118	29.8	109T	8		2	9	9.0	9	0

CORDARRELLE PATTERSON'S NFL POSTSEASON RETURN STATISTICS

			KICKOF	F RETURNS					PUNT RETU	JRNS		0 0 0 0						
DATE	TEAM	RET.	YDS.	AVG.	LG	TD	NO.	FC	YDS.	AVG.	LG	TD						
2020	Bears	2	68	34.0	42	0	0	0	0	0.0	0	0						
2018	Patriots	5	141	28.2	38	0	0	0	0	0.0	0	0						
2015	Vikings	3	65	21.7	34	0	0	0	0	0.0	0	0						
NFL TO	TALS	10	274	27.4	42	0	0	0	0	0.0	0	0						

CORDARRELLE PATTERSON'S SINGLE-GAME HIGHS: RUSHING/RECEIVING

12 vs. Minnesota Vikings, Nov 16, 2020 Longest Kickoff Return 109t vs. Green Bay Packers, Oct 27, 2013 Rush Attempts 11 vs. Green Bay Packers, Nov 04, 2018 105t at Chicago Bears, Sep 15, 2013 10 vs. Detroit Lions, Dec 06, 2020 104t vs. Minnesota Vikings, Nov 16, 2020 ...1 more at 10. ...1 more at 104. **Rushing Yards** 102 at St. Louis Rams, Sep 07, 2014 Kickoff Return TDs 1 vs. Minnesota Vikings, Nov 16, 2020 66 vs. Buffalo Bills. Dec 23, 2018 1 vs. New Orleans Saints, Oct 20, 2019 61 vs. Green Bay Packers, Nov 04, 2018 6 more at 1 **Longest Runs** 67t at St. Louis Rams, Sep 07, 2014 Fair Catches 1 vs. Dallas Cowbovs, Dec 01, 2016 50t vs. Detroit Lions, Dec 29, 2013 1 vs. Philadelphia Eagles, Dec 15, 2013 47t vs. Los Angeles Chargers, Oct 15, 2017 **Punt Return Yards** 9 at Tennessee Titans, Sep 11, 2016 Rushing TDs 1 vs. Detroit Lions, Dec 06, 2020 **Punt Returns** 1 vs. Dallas Cowbovs, Dec 01, 2016 1 vs. Green Bay Packers, Nov 04, 2018 Special Teams Tackles 1 vs. Tampa Bay Buccaneers, Oct 08. 2020 6 more at 1 1 vs. Indianapolis Colts, Oct 04, 2020 Receptions 8 at Green Bay Packers, Nov 24, 2013 ...18 more at 1. 7 at Philadelphia Eagles, Oct 23, 2016 Miscellaneous Tackles 1 vs. Miami Dolphins, Sep 30, 2018 6 at Denver Broncos, Oct 01, 2017 1 at Detroit Lions, Nov 24, 2016 ...2 more at 6. Most TDs 2 vs. Detroit Lions, Dec 29, 2013 **Receiving Yards** 141 at Baltimore Ravens, Dec 08, 2013 1 vs. Detroit Lions, Dec 06, 2020 97 vs. New York Giants, Dec 03, 2017 1 vs. Minnesota Vikings, Nov 16, 2020 86 at Tampa Bay Buccaneers, Oct 26, 2014 ...22 more at 1. Longest Receptions 79t at Baltimore Ravens, Dec 08, 2013 Rushing Average 5.9 vs. Detroit Lions, Dec 06, 2020 59 vs. New York Giants, Dec 03, 2017 5.6 vs. Green Bay Packers, Nov 04, 2018 55t vs. Miami Dolphins, Sep 30, 2018 3.8 at Buffalo Bills, Oct 29, 2018 Receiving TDs 1 at Miami Dolphins, Dec 09, 2018 Receiving Average 28.2 at Baltimore Ravens, Dec 08, 2013 1 vs. Indianapolis Colts, Oct 04, 2018 24.3 vs. New York Giants, Dec 03, 2017 ...8 more at 1. 24.0 vs. Denver Broncos, Nov 26, 2017 All-Purpose Yards 258 at Baltimore Ravens, Dec 08, 2013 Kickoff Return Average 49.7 at Chicago Bears, Sep 15, 2013 254 vs. Green Bay Packers, Oct 27, 2013 45.6 vs. Green Bay Packers, Oct 27, 2013 205 at Cincinnati Bengals, Dec 22, 2013 44.8 at Chicago Bears, Oct 21, 2018 Kickoff Returns 5 vs. Seattle Seahawks, Dec 06, 2015 5 vs. Green Bay Packers, Oct 27, 2013

198 vs. Seattle Seahawks, Dec 06, 2015 179 at Chicago Bears, Oct 21, 2018 CORDARRELLE PATTERSON'S SINGLE-GAME HIGHS - POSTSEASON: RUSHING/RECEIVING Rush Attempts 2 at Los Angeles Rams, Feb 03, 2019 **Longest Receptions** 15 at Kansas City Chiefs, Jan 20, 2019 1 at New Orleans Saints, Jan 10, 2021 9 at Los Angeles Rams, Feb 03, 2019 1 vs. Los Angeles Chargers, Jan 13, 2019 5 at Los Angeles Rams, Feb 03, 2019 Rushing Yards 7 at Los Angeles Rams, Feb 03, 2019 All-Purpose Yards 98 at Kansas City Chiefs, Jan 20, 2019 3 vs. Los Angeles Chargers, Jan 13, 2019 70 at New Orleans Saints, Jan 10, 2021 2 at New Orleans Saints, Jan 10, 2021 65 vs. Seattle Seahawks, Jan 10, 2016 6 at Los Angeles Rams, Feb 03, 2019 Kickoff Returns 3 at Kansas City Chiefs, Jan 20, 2019 Longest Runs 3 vs. Los Angeles Chargers, Jan 13, 2019 3 vs. Seattle Seahawks, Jan 10, 2016 2 at New Orleans Saints, Jan 10, 2021 2 at New Orleans Saints, Jan 10, 2021 2 at Los Angeles Rams, Feb 03, 2019 Kickoff Return Yards 80 at Kansas City Chiefs, Jan 20, 2019 Receptions 2 at Kansas City Chiefs, Jan 20, 2019 68 at New Orleans Saints, Jan 10, 2021 Receiving Yards 18 at Kansas City Chiefs, Jan 20, 2019 65 vs. Seattle Seahawks, Jan 10, 2016 14 at Los Angeles Rams, Feb 03, 2019 Longest Kickoff Return 42 at New Orleans Saints, Jan 10, 2021

COI	RDARRELL	E PATTERSON'S	5 100-YARD RE	CEIVING GAME	S (1): REGULAI	R SEASON
DATE	TEAM	NO.	YDS.	AVG.	LG	TD
12/08/13	at Ravens	5	141	28.2	79t	1

CORDARRELLE	PATTERSON'S 100	-YARD RUSHIN	IG GAMES (1): I	REGULAR SEA	SON
DATE TEAM	ATT.	YDS.	AVG.	LG	TD
09/07/14 at Rams	3	102	34.0	67t	1

38 at Los Angeles Rams, Feb 03, 2019 38 at Kansas City Chiefs, Jan 20, 2019

...1 more at 5.

Kickoff Return Yards 228 vs. Green Bay Packers, Oct 27, 2013

CORDARRELLE PATTERSON'S 2020 GXG REGULAR-SEASON STATISTICS (BEARS)

				REC	EIVING				KUS	טאווחט				
DATE	OPPONENT	P/S	NO.	YDS.	AVG.	LG	TD	NO.	YDS.	AVG.	LG	TD	W/L	SCORE
09/13	at Lions	P	1	12	12.0	12	0	4	19	4.8	13	0	W	27-23
09/20	Giants	P	2	8	4.0	9	0	7	25	3.6	10	0	W	17-13
09/27	at Falcons	P	0	0	0.0	0	0	4	13	3.3	6	0	W	30-26
10/04	Colts	P	1	0	0.0	0	0	3	5	1.7	4	0	L	11-19
10/08	Buccaneers	S	3	38	12.7	25	0	3	7	2.3	3	0	W	20-19
10/18	at Panthers	Р	1	8	8.0	8	0	1	1	1.0	1	0	W	23-16
10/26	at Rams	P	3	11	3.7	7	0	3	1	0.3	2	0	L	10-24
11/01	Saints	P	2	1	0.5	5	0	1	4	4.0	4	0	L	23-26+
11/08	at Titans	S	4	27	6.8	9	0	3	13	4.3	6	0	L	17-24
11/16	Vikings	S	2	19	9.5	10	0	12	30	2.5	6	0	L	13-19
11/29	at Packers	Р	0	0	0.0	0	0	2	8	4.0	6	0	L	25-41
12/06	Lions	P	1	4	4.0	4	0	10	59	5.9	13	1	L	30-34
12/13	Texans	P	0	0	0.0	0	0	6	26	4.3	12	0	W	36-7
12/20	at Vikings	P	1	4	4.0	4	0	1	3	3.0	3	0	W	33-27
12/27	at Jaguars	P	0	0	0.0	0	0	0	0	0.0	0	0	W	41-17
01/03	Packers	P	0	0	0.0	0	0	4	18	4.5	7	0	L	16-35
2020 T	OTALS	16-3	21	132	6.3	25	0	64	232	3.6	13	1	8-8	

^{+ -} Overtime

0	ORDARRE	LLE P	ATTERS	ON'S	2019	GXG	REGU	LAR-S	EASON	I STAT	ISTIC	S (B	EAR	S)
				REC	EIVING				RU	ISHING				
DATE	OPPONENT	P/S	NO.	YDS.	AVG.	LG	TD	NO.	YDS.	AVG.	LG	TD	W/L	SCORE
09/05	Packers	Р	1	3	3.0	3	0	1	-2	-2.0	-2	0	L	3-10
09/15	at Broncos	S	0	0	0.0	0	0	2	50	25.0	46	0	W	16-14
09/23	at Washington	S	1	6	6.0	6	0	4	14	3.5	7	0	W	31-15
09/29	Vikings	S	1	3	3.0	3	0	2	4	2.0	3	0	W	16-6
10/06	at Raiders	Р	0	0	0.0	0	0	1	5	5.0	5	0	L	21-24
10/20	Saints	Р	2	21	10.5	11	0	1	2	2.0	2	0	L	25-36
10/27	Chargers	P	2	1	0.5	1	0	1	5	5.0	5	0	L	16-17
11/03	at Eagles	Р	1	5	5.0	5	0	0	0	0.0	0	0	L	14-22
11/10	Lions	Р	0	0	0.0	0	0	0	0	0.0	0	0	W	20-13
11/17	at Rams	Р	0	0	0.0	0	0	0	0	0.0	0	0	L	7-17
11/24	Giants	Р	0	0	0.0	0	0	0	0	0.0	0	0	W	19-14
11/28	at Lions	P	0	0	0.0	0	0	0	0	0.0	0	0	W	24-20
12/05	Cowboys	Р	1	33	33.0	33	0	1	-5	-5.0	-5	0	W	31-24
12/15	at Packers	S	1	6	6.0	6	0	1	0	0.0	0	0	L	13-21
12/22	Chiefs	P	1	5	5.0	5	0	1	16	16.0	16	0	L	3-26
12/29	at Vikings	Р	0	0	0.0	0	0	2	14	7.0	11	0	W	21-19
2019 T	OTALS	16-4	11	83	7.5	33	0	17	103	6.1	46	0	8-8	

CORDARRELLE PATTERSON'S 2018 GXG REGULAR-SEASON STATISTICS (PATRIOTS)

				REC	EIVING				RUS	SHING				
DATE	OPPONENT	P/S	NO.	YDS.	AVG.	LG	TD	NO.	YDS.	AVG.	LG	TD	W/L	SCORE
09/09	Texans	S	1	6	6.0	6	0	3	13	4.3	10	0	W	27-20
09/16	at Jaguars	Р	3	18	6.0	18	0	1	5	5.0	5	0	L	20-31
09/23	at Lions	Р	1	12	12.0	12	0	0	0	0.0	0	0	L	10-26
09/30	Dolphins	Р	3	54	18.0	55t	1	1	11	11.0	11	0	W	38-7
10/04	Colts	Р	2	11	5.5	10	1	0	0	0.0	0	0	W	38-24
10/14	Chiefs	Р	1	13	13.0	13	0	1	3	3.0	3	0	W	43-40
10/21	at Bears	S	0	0	0.0	0	0	1	4	4.0	4	0	W	38-31
10/29	at Bills	S	0	0	0.0	0	0	10	38	3.8	22	0	W	25-6
11/04	Packers	Р	1	7	7.0	7	0	11	61	5.5	17	1	W	31-17
11/11	at Titans	S	0	0	0.0	0	0	4	11	2.8	9	0	L	10-34
11/25	at Jets	Р	1	-1	-1.0	-1	0	5	10	2.0	4	0	W	27-13
12/02	Vikings	Р	2	53	26.5	29	0	1	6	6.0	6	0	W	24-10
12/09	at Dolphins	S	2	51	25.5	37t	1	0	0	0.0	0	0	L	33-34
12/16	at Steelers	Р	3	20	6.7	8	0	0	0	0.0	0	0	L	10-17
12/23	Bills	Р	1	3	3.0	3	0	4	66	16.5	27	0	W	24-12
12/30	Jets					ON	INACTI	VE LIST					W	38-3
2018 T	OTALS	15-5	21	247	11.8	55T	3	42	228	5.4	27	1	11-5	

CORDARRELLE PATTERSON'S 2020 GXG POSTSEASON STATISTICS (BEARS)

				RECI	EIVING				RU:	SHING				
DATE OF	PPONENT	P/S	NO.	YDS.	AVG.	LG	TD	NO.	YDS.	AVG.	LG	TD	W/L	SCORE
01/10 at	Saints	Р	0	0	0.0	0	0	1	2	2.0	2	0	L	9-21
2020 TOT	ALS	1-0	0	0	0.0	0	0	1	2	2.0	2	0	0-1	

CORDARRELLE PATTERSON'S 2018 GXG POSTSEASON STATISTICS (PATRIOTS)

			REC	EIVING				RU:	HING				
DATE OPPONENT	P/S	NO.	YDS.	AVG.	LG	TD	NO.	YDS.	AVG.	LG	TD	W/L	SCORE
01/13 Chargers	Р	0	0	0.0	0	0	1	3	3.0	3	0	W	41-28
01/20 at Chiefs	Р	2	18	9.0	15	0	0	0	0.0	0	0	W	37-31+
02/03 at Rams	Р	2	14	7.0	9	0	2	7	3.5	6	0	W	13-3
2018 TOTALS	3-0	4	32	8.0	15	0	3	10	3.3	6	0	3-0	

+ - Overtime



CAREER

- » Has seen action in 44 games making 30 starts, while totaling 217 receptions for 3,061 yards and 26 touchdowns.
- » Recorded the most receptions (217), receiving yards (3,061) and touchdown receptions (26) through a player's first three seasons in franchise history.
- Tallied single-season career-highs in receptions (90) and receiving yards (1,374) with nine touchdown catches in 15 games in 2020.
- Eclipsed 100 receiving yards in eight games in 2020, the most in the NFL and the third-most in a single season in franchise history.
- Set single-game career highs for receptions (10) and receiving yards (163) vs. Tampa Bay in Week 15 of the 2020 season (12/20/20).
- Saw action in 13 games with 10 starts in 2019, totaling 63 receptions for 866 yards and seven touchdowns before spending the remainder of the season on injured reserve.
- » In his first two seasons, he totaled 17 touchdown catches, the most by a player in his first two seasons since Odell Beckham (2014-15; 25).
- » In 2018, he recorded eight receptions for 105 yards, marking his second 100-plus receiving yard game during Week 2 against the Philadelphia Eagles.

COLLEGE

- Had 224 receptions for 2,781 yards and 19 touchdowns over his three seasons at Alabama.
- Finished second in Alabama history for receptions (224) and receiving touchdowns (19), while ranking third in receiving yards with 2,781 yards. Also added eight 100yard receiving games in his career to tie for third in school annals.
- One of the nation's most explosive wide receivers, he caught 63 passes for 967 yards and five touchdowns, while averaging 15.3 yards per catch in his final season with the Crimson Tide.
- » Totaled 32 yards on four catches, including a game-tying seven-yard touchdown reception in the College Football Playoff National Championship game at Mercedes-Benz Stadium

PERSONAL

The Fort Lauderdale native was the nation's top-ranked wide receiver coming out of high school by ESPN, 247Sports, and Rivals. Was only able to play three games during his senior season due to age restrictions but hauled in 18 passes for 420 yards and four touchdowns in those three games. Caught 41 passes for 1,131 yards and 12 touchdowns as a junior in 2013.

IN THE COMMUNITY

Giving Back

- The rookie receiver not only put up impressive numbers on the field but he showed active support within the community throughout 2018. Whether it was volunteering or attending Community Relations events on 'Giving Tuesdays', Ridley was active within the Atlanta community.
- » Ridley participated in the NFL's league-wide initiative, My Cause My Cleats, in 2018, where he showed support to the SOS Children's Village of Coconut Creek, where he spent his childhood.
- » As part of the Falcons' Hometown Huddle in 2019, Ridley participated in a teacher appreciation visit at the Barack & Michelle Obama Academy where players went room to room visiting with teachers and students.

TRANSACTIONS

Selected by the Atlanta Falcons in the first round (26th overall) of the 2018 NFL Draft.

	REGULA	R SEAS	ON COMP	ARISON: I	RECEIVING	- TENNI	ESSEE TI	TANS	
DATE OPP	W/L	GP/GS	REC	YDS.	AVG.	TD	LG	TGTS	YAC
9/29/19 ATL vs.	.TEN L	S	3	32	10.7	0	21	6	0
TOTALS	0/1	1/1	3	32	10.7	0	21	6	0

CALVIN RIDLEY'S NFL REGULAR SEASON RUSHING/RECEIVING STATISTICS

							RI	USHING		0						
DATE	TEAM	GP	GS	NO.	YDS.	AVG.	LG	TD	NO.	YDS.	AVG.	LG	TD			
2020	Falcons	15	15	90	1,374	15.3	63	9	5	1	0.2	8	0			
2019	Falcons	13	10	63	866	13.7	36	7	2	34	17.0	19	0			
2018	Falcons	16	5	64	821	12.8	75t	10	6	27	4.5	9	0			
NFL TOTALS 44 30 217 3,061						14.1	75T	26	13	62	4.8	19	0			

			KICKO	FF RETURN	S				PUNT RE	TURNS		
DATE	TEAM	RET.	YDS.	AVG.	LG	TD	NO.	FC	YDS.	AVG.	LG	TD
2020	Falcons	0	0	0.0	0	0	0	0	0	0.0	0	0
2019	Falcons	0	0	0.0	0	0	0	0	0	0.0	0	0
2018	Falcons	2	50	25.0	32	0	0	0	0	0.0	0	0
NFL TO	TALS	2	50	25.0	32	0	0	0	0	0.0	0	0

CALVIN RIDLEY'S SINGLE-GAME HIGHS: RUSHING/RECEIVING

Rush Attemnts 1 at Tampa Bay Buccaneers, Jan 03, 2021

1 at Kansas City Chiefs, Dec 27, 2020

...11 more at 1.

Rushing Yards 19 at New Orleans Saints, Nov 10, 2019

15 vs. Tampa Bay Buccaneers, Nov 24, 2019 9 vs. New Orleans Saints, Sep 23, 2018

Longest Runs 19 at New Orleans Saints, Nov 10, 2019 15 vs. Tampa Bay Buccaneers, Nov 24, 2019

9 vs. New Orleans Saints, Sep 23, 2018 Receptions 10 vs. Tampa Bay Buccaneers, Dec 20, 2020

9 vs. Seattle Seahawks, Sep 13, 2020 8 at Tampa Bay Buccaneers, Jan 03, 2021

6 more at 8

Receiving Yards 163 vs. Tampa Bay Buccaneers, Dec 20, 2020 146 vs. New Orleans Saints, Sep 23, 2018

143 at Carolina Panthers, Nov 17, 2019

Longest Receptions 75t at Carolina Panthers, Dec 23, 2018 75t vs. New Orleans Saints, Sep 23, 2018

63 vs. Chicago Bears, Sep 27, 2020 3 vs. New Orleans Saints, Sep 23, 2018

2 at Dallas Cowboys, Sep 20, 2020 2 vs. Seattle Seahawks, Sep 13, 2020

...1 more at 2.

Receiving TDs

All-Purpose Yards

Kickoff Returns Kickoff Return Yards 50 vs. Carolina Panthers, Sep 16, 2018

Most TDs

163 vs. Tampa Bay Buccaneers, Dec 20, 2020 155 vs. New Orleans Saints, Sep 23, 2018

143 at Carolina Panthers, Nov 17, 2019 2 vs. Carolina Panthers, Sep 16, 2018

Longest Kickoff Return 32 vs. Carolina Panthers, Sep 16, 2018 18 vs. Carolina Panthers, Sep 16, 2018

Miscellaneous Tackles 1 at Tampa Bay Buccaneers, Jan 03, 2021 1 vs. Tampa Bay Buccaneers, Nov 24, 2019 3 vs. New Orleans Saints, Sep 23, 2018

2 at Dallas Cowboys, Sep 20, 2020 2 vs. Seattle Seahawks, Sep 13, 2020

1 more at 2

CALVIN RIDI	EY'S 100-YARD	RECEIVING GA	MES (11): REGU	LAR SEASON	
DATE TEAM	NO.	YDS.	AVG.	LG	TD
09/23/18 SAINTS	7	146	20.9	75t	3
09/15/19 EAGLES	8	105	13.1	34t	1
11/17/19 at Panthers	8	143	17.9	36	1
09/13/20 SEAHAWKS	9	130	14.4	22	2
09/20/2 at Cowboys 0	7	109	15.6	25	2
09/27/20 BEARS	5	110	22.0	63	0
10/11/20 PANTHERS	8	136	17.0	26	0
12/06/20 SAINTS	5	108	21.6	31	0
12/13/20 at Chargers	8	124	15.5	39t	1
12/20/20 BUCCANEERS	10	163	16.3	33	1
12/27/20 at Chiefs	5	130	26.0	54	0

CALVIN RIDLEY'S 2020 GXG REGULAR-SEASON STATISTICS (FALCONS)

				REC	EIVING				RUS	HING				
DATE	OPPONENT	P/S	NO.	YDS.	AVG.	LG	TD	NO.	YDS.	AVG.	LG	TD	W/L	SCORE
09/13	Seahawks	S	9	130	14.4	22	2	1	-1	-1.0	-1	0	L	25-38
09/20	at Cowboys	S	7	109	15.6	25	2	0	0	0.0	0	0	L	39-40
09/27	Bears	S	5	110	22.0	63	0	1	7	7.0	7	0	L	26-30
10/05	at Packers	S	0	0	0.0	0	0	0	0	0.0	0	0	L	16-30
10/11	Panthers	S	8	136	17.0	26	0	0	0	0.0	0	0	L	16-23
10/18	at Vikings	S	6	61	10.2	18	1	1	8	8.0	8	0	W	40-23
10/25	Lions	S	5	69	13.8	27	1	0	0	0.0	0	0	L	22-23
10/29	at Panthers	S	3	42	14.0	19	0	0	0	0.0	0	0	W	25-17
11/08	Broncos					ON	INACTI	/E LIST					W	34-27
11/22	at Saints	S	5	90	18.0	46	0	0	0	0.0	0	0	L	9-24
11/29	Raiders	S	6	50	8.3	16	1	0	0	0.0	0	0	W	43-6
12/06	Saints	S	5	108	21.6	31	0	0	0	0.0	0	0	L	16-21
12/13	at Chargers	S	8	124	15.5	39t	1	0	0	0.0	0	0	L	17-20
12/20	Buccaneers	S	10	163	16.3	33	1	0	0	0.0	0	0	L	27-31
12/27	at Chiefs	S	5	130	26.0	54	0	1	-7	-7.0	-7	0	L	14-17
01/03	at Buccaneers	S	8	52	6.5	18	0	1	-6	-6.0	-6	0	L	27-44
2020 T	OTALS	15-15	90	1,374	15.3	63	9	5	1	0.2	8	0	4-12	

CALVIN RIDLEY'S 2019 GXG REGULAR-SEASON STATISTICS (FALCONS)

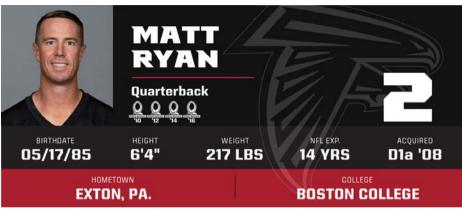
				RECEIVING RUSHING										
DATE	OPPONENT	P/S	NO.	YDS.	AVG.	LG	TD	NO.	YDS.	AVG.	LG	TD	W/L	SCORE
09/08	at Vikings	S	4	64	16.0	20t	1	0	0	0.0	0	0	L	12-28
09/15	Eagles	S	8	105	13.1	34t	1	0	0	0.0	0	0	W	24-20
09/22	at Colts	Р	1	6	6.0	6	0	0	0	0.0	0	0	L	24-27
09/29	Titans	S	3	32	10.7	21	0	0	0	0.0	0	0	L	10-24
10/06	at Texans	S	5	88	17.6	29t	1	0	0	0.0	0	0	L	32-53
10/13	at Cardinals	S	4	48	12.0	23	1	0	0	0.0	0	0	L	33-34
10/20	Rams	Р	4	30	7.5	14	0	0	0	0.0	0	0	L	10-37
10/27	Seahawks	Р	4	70	17.5	30	0	0	0	0.0	0	0	L	20-27
11/10	at Saints	S	3	28	9.3	15	0	1	19	19.0	19	0	W	26-9
11/17	at Panthers	S	8	143	17.9	36	1	0	0	0.0	0	0	W	29-3
11/24	Buccaneers	S	6	85	14.2	21t	1	1	15	15.0	15	0	L	22-35
11/28	Saints	S	8	91	11.4	18	0	0	0	0.0	0	0	L	18-26
12/08	Panthers	S	5	76	15.2	18	1	0	0	0.0	0	0	W	40-20
12/15	at 49ers					INJU	JRED RE	SERVE					W	29-22
12/22	Jaguars					INJU	JRED RE	SERVE					W	24-12
12/29	at Buccaneers					INJU	JRED RE	SERVE					W	28-22+
2019 T	OTALS	13-10	63	866	13.7	36	7	2	34	17.0	19	o	7-9	

+ - Overtime

CALVIN RIDLEY'S 2018 GXG REGULAR-SEASON STATISTICS (FALCONS)

				REC	EIVING				RUS	HING				
DATE	OPPONENT	P/S	NO.	YDS.	AVG.	LG	TD	NO.	YDS.	AVG.	LG	TD	W/L	SCORE
09/06	at Eagles	P	0	0	0.0	0	0	0	0	0.0	0	0	L	12-18
09/16	Panthers	Р	4	64	16.0	22	1	1	3	3.0	3	0	W	31-24
09/23	Saints	Р	7	146	20.9	75t	3	1	9	9.0	9	0	L	37-43+
09/30	Bengals	Р	4	54	13.5	30t	2	1	1	1.0	1	0	L	36-37
10/07	at Steelers	Р	4	38	9.5	21	0	0	0	0.0	0	0	L	17-41
10/14	Buccaneers	Р	3	47	15.7	22	0	0	0	0.0	0	0	W	34-29
10/22	Giants	Р	5	43	8.6	19	0	0	0	0.0	0	0	W	23-20
11/04	at Washington	Р	6	71	11.8	40t	1	1	6	6.0	6	0	W	38-14
11/11	at Browns	S	3	37	12.3	31	0	1	3	3.0	3	0	L	16-28
11/18	Cowboys	Р	3	32	10.7	14	0	1	5	5.0	5	0	L	19-22
11/22	at Saints	Р	8	93	11.6	50	1	0	0	0.0	0	0	L	17-31
12/02	Ravens	S	3	22	7.3	10	0	0	0	0.0	0	0	L	16-26
12/09	at Packers	S	1	10	10.0	10	0	0	0	0.0	0	0	L	20-34
12/16	Cardinals	S	5	42	8.4	14	0	0	0	0.0	0	0	W	40-14
12/23	at Panthers	Р	3	90	30.0	75t	1	0	0	0.0	0	0	W	24-10
12/30	at Buccaneers	S	5	32	6.4	12	1	0	0	0.0	0	0	W	34-32
2018 T	OTALS	16-5	64	821	12.8	75T	10	6	27	4.5	9	0	7-9	

+ - Overtime



CAREER

- » In 13 seasons, has completed 4,867-of-7,443 pass attempts for 55,767 yards and 347 touchdowns.
- » Owns franchise records for career passing yards (55,767), career pass attempts (7,443), career completions (4,867), career touchdowns (347), career passer rating (94.5), career completion percentage (65.4), and career 300-yard games (69).
- Owns the most passing yards (55,767) and completions (4,867) through a player's first 13 seasons in NFL history.
- » Has eclipsed 4,000 passing yards in each of the past 10 seasons, joining Drew Brees as the only players to reach that mark in 10 consecutive seasons in NFL history.
- » Named NFL MVP and Offensive Player of the Year by the Associated Press after completing 69.9 percent of his passes for 4,944 yards with 38 touchdowns and a 117.1 passer rating in 2016. Posted a passer rating above 100 in 12 of 16 games, tying Tom Brady and Steve Young for the second-most such games in a single season.
- Earned his fourth career Pro Bowl nod and his first AP All-Pro selection in 2016.
- Has set single-season franchise marks for passing yards (4,944), pass attempts (651), completions (439), completion percentage (69-9), touchdown passes (38), and 300-yard games (7). Also owns the club records for consecutive passes without an interception (272) and consecutive completions (22).
- Eclisped 50,000 passing yards in 186 career games, becoming the 10th quarterback in NFL history to reach 50,000 passing yards and the second-fastest quarterback to reach the mark behind only Drew Brees (183 games).
- » Became the 11th quarterback in NFL history with at least 300 career touchdown passes.
- Completed 407-of-626 attempts (65.0 percent) for 4,581 yards, 26 touchdowns and 11 interceptions for a 93.3 passer rating in 2020.
- » Completed 408-of-616 pass attempts (66.2%) for 4,466 yards and 26 touchdowns in 2019, marking his ninthconsecutive season with at least 4,000 passing yards, the second-longest such streak in league history and the longest active streak in the NFL.
- » Became the fastest player in NFL history to reach 40,000 passing yards in 2017, accomplishing the feat in 151 games (Drew Brees 152).
- Set franchise records for passing yards (4,944), touchdowns (38), passer rating (117.1), completion percentage (69.9), and 25+ yard passes (42) in 2016.
- » Ryan's 117.1 passer rating in 2016 was the sixth-highest in a single season in NFL history.
- Set an NFL record by completing touchdown passes to 13 different receivers in 2016.
- Completed 17-of-23 passes for 284 yards and threw a pair of touchdowns in Super Bowl LI against New England. His

- 144.1 passer rating was the fourth-highest in Super Bowl history.
- Led the Falcons to their second NFC title after throwing for 392 yards and four touchdowns in the conference championship game in 2016. Ryan completed 7.1 percent of his passes and finished the game with a 139.4 passer rating. He also scrambled for a 14-yard touchdown, his first TD run since 2012.
- » Completed 407-of-614 pass attempts (66.3 percent) for 4,591 yards with 21 touchdowns, 16 interceptions, and an 89.0 quarterback rating in 2015. Became one of four passers to throw for 4,000 yards in each of the last five seasons. Also eclipsed 200 career touchdown passes.
- » Became the fifth-fastest QB to pass for 30,000 yards, accomplishing the feat in his 117th game Kurt Warner (114 games), Dan Marino (114 games), Peyton Manning (115 games), and Aaron Rodgers (116 games).
- » In 2014, set single-game records for passer rating (155.9), completion percentage (87.5), and passing yards (448).
- Completed 415 of 628 passes (66.1 percent) for 4,694 yards and 28 touchdowns, while posting 93.9 passer rating in 2014. Posted his fifth straight season throwing for 4,000 yards only QB in franchise history to do so.
- » Broke former Falcons QB Steve Bartkowski's franchise record for career passing touchdowns (181) in 2014.
- Completed 439 of 651 pass attempts (67.4 percent) for 4,515 yards with 26 touchdowns, 17 interceptions, and an 89.6 quarterback rating. Became the first quarterback in club history to throw for 4,000 yards in three straight seasons in 2013.
- Continued to rewrite the Falcons record books in his sixth NFL season (2013), topping his own franchise records for attempts (651) and completions (439) while breaking QB Steve Bartkowski's record for career passing yards with 23.472.
- » Broke QB Steve Bartkowski's franchise record for career completions with his 1,872/and career completion on a 32-yard pass to WR Harry Douglas at Carolina (11/3/13). Bartkowski completed 1,871 passes in 11 seasons with the Falcons while Ryan completed 2,093 passes in his first six NFI seasons.
- Earned his second career Pro Bowl nod in 2012 after completing 422 of 615 pass attempts with an NFL-best 68.6 completion percentage for 4,719 yards with 32 touchdowns and a 99.1 passer rating.
- » Ryan earned his 50th career win in his 69th career start, with a 30-17 victory over the Eagles in Week 8 (10/28/12). He tied OB Ben Roethlisberger as the second-fastest active quarterback to reach the 50 win milestone. QB Tom Brady is the only active quarterback to reach 50 wins in fewer games (65).
- » Led the Falcons to a 13-3 regular season record and a trip to the NFC Championship Game in 2012. Picked up his first career playoff win, topping Seattle in the NFC Divisional round.
- His 68.6 completion percentage led the NFL in 2012 and

- was the 13th best single-season performance by any NFL quarterback attempting at least 300 passes.
- » Joined NFC South rival QB Drew Brees as the only quarterbacks in NFL history to attempt 600+ passes and complete 68+ percent of those passes in a single season in 2012.
- » Broke QB Steve Bartkowski's franchise record of 197 consecutive pass attempts without an interception by tossing 272 attempts without an INT before being picked off at 5an Diego (9/23/12).
- Set a franchise record by completing 22 consecutive pass attempts, including his first 12 at Detroit (12/22/12), which was tied for the third-longest in NFL history.
- Completed 30 of 42 pass attempts for a Falcons' playoff record 396 yards with three touchdowns and a 114.8 passer rating in the NFC Championship Game vs. San Francisco (1/20).
- » Broke QB Steve Bartkowski franchise record of 23,470 career passing yards in 2013.
- His 56 wins in his first five seasons were the most by any starting quarterback in his first five seasons in NFL history.
- Dompleted 347 of 566 pass attempts (61.3 percent) for 4,177 yards with 29 touchdown passes, 12 interceptions and a 92.2 passer rating in 2011.
- » Joined QB Dan Marino and QB Joe Flacco as one of three quarterbacks since 1950 to post 40-or-more wins in their first four seasons after leading the Falcons to an 11-5 record in 2011.
- Earned his first Pro Bowl selection in 2010. In 16 starts, set franchise records with 357 completions on 571 pass attempts. Threw for career-highs with 3,705 yards and 28 touchdowns with a career-low nine interceptions and a 91.0 passer rating.
- With a 31-10 win over the Carolina Panthers in the season finale in 2010, Ryan tied Hall of Fame QB Dan Marino for the most wins by a quarterback in his first three seasons since the 1970 AFL-NFL merger with 33. In three seasons, Ryan posted a 33-13 record.
- » Earned NFC Offensive Player of the Month honors in November (2010) after completing 106 of 153 pass attempts (69.3 percent) for 1,001 yards, seven touchdowns and zero interceptions in leading the Falcons to a 4-0 record in the month.
- » Named Associated Press NFL Offensive Rookie of the Year and Sporting News Rookie of the Year after completing 265 of 434 passes for 3,440 yards, 16 touchdowns and 11 interceptions for an 87.7 passer rating in his first season.
- » His 3,440 passing yards in 2008 ranked sixth in a single season in team history as he became one of two rookie quarterbacks in NFL history to amass over 3,000 passing yards in his first season (Peyton Manning).
- » Became the first rookie quarterback in club history to win 11 games and, along with Baltimore Ravens quarterback Joe Flacco, was the first rookie quarterback to start all 16 games and lead their teams to the playoffs.
- » Tied with Flacco by posting the best regular season record (since the 1970 merger) by a rookie quarterback who started all 16 games (11-5).
- » Became the first player in franchise history to earn NFC Rookie of the Month accolades (October of 2008) while earning conference offensive player of the week honors (9) and Diet Pepsi Rookie of the Week twice (Weeks 6 and 15)

HONORS

- » AP NFL Most Valuable Player (2016)
- » AP First-Team All-Pro (2016)
- » Pro Bowl Selection (4x 2010, 2012, 2014, 2016)
- » AP Offensive Player of the Year (2016)
- » NFC Offensive Player of the Month (3x November 2010;

- September 2012; September 2016)
- » NFC Offensive Player of the Week (9x Week 9, 2008; Week 14, 2011; Week 16, 2012; Week 7, 2013; Week 1, 2014; Week 3, 2014; Week 9, 2016; Week 17, 2016; Week 6, 2020)
- » Atlanta Falcons Walter Payton NFL Man of the Year Award Nominee (2016)

COLLEGE

- Following a stellar career at Boston College, emerged as a Heisman Trophy candidate while earning ACC Player of the Year honors as a senior
- » Ranked eighth in the nation in total offense and established school records for 400-yard passing performances in both a career and a season while tallying 4,507 yards in 2007. His five 400-yard performances in a career broke the school record set by Doug Flutie and his four games with over 400 yards in 2007 also set a Boston College season record.
- Completed 807 of 1,347 passes for 9,313 yards and 56 touchdowns in his Eagle career.
- » His 807 completions and 1,347 attempts established school career-records while his completion percentage of 59.9 ranked third in school annals.
- His 9,313 passing yards placed him third on the Boston College all-time record list behind Doug Flutie and Glenn Foley.
- With his 388 pass completions in 2007, Ryan joined Philip Rivers of North Carolina State and Ben Bennett of Duke as the only quarterbacks in ACC history to complete 300 passes in a season.
- » Ryan's 31 touchdown passes in 2007 broke the old school season-record of 27 by Doug Flutie in 1984.
- His career-high 435 yards against Georgia Tech in 2007 rank sixth on the school's game-record passing list.
- With five touchdown passes against Wake Forest in 2007, Ryan finished one shy of tying the school record of six, held by Flutie.
- Of the Division I-A quarterbacks in the draft who started 24 or more games, Ryan won 76.5 percent of his 34 starts.

PERSONAL

- » Attended William Penn Charter School in Philadelphia, Pa. and earned All-East honors from Tom Lemming's Prep Football Report.
- » Captured All-Southeastern Pennsylvania accolades as a senior quarterback in addition to receiving All-City firstteam honors in 2002 and second-team recognition in 2001
- Threw for more than 1,300 yards with 15 touchdowns and just two interceptions as a senior.
- Captained the school's basketball and baseball teams.
- 2004 recipient of Boston College's Mall Scholar-Athlete Award.
- » Son of Michael and Bernice Ryan and has three siblings.
- Holds the annual Matt Ryan Celebrity Am Classic to benefit Children's Healthcare of Atlanta at TPC Sugarloaf.
- Hosts the annual Matt Ryan Football camp at Centennial High School, providing area youth the opportunity to learn football fundamentals from some of Ryan's teammates as well as area youth coaches.
- Participated as a celebrity waiter for the 4th annual Huddle Up for Miracles hosted by Head Coach Mike Smith at 103 West in Atlanta to benefit Children's Miracle Network.
- Participated in the Extra Yard partnership program the past (3) seasons and has purchased (40) season tickets and t-shirts for the Metro Atlanta Boys & Girls Club.

IN THE COMMUNITY

Giving Back

- » Ryan has partnered annually with the Make-A-Wish Foundation, granting "Meet Matt Ryan" wishes throughout the year. During the 2018 season, Ryan welcomed fifteen-year-old Alex, who was battling a life-threatening liver disease, to become a real member of the Brotherhood.
- » Each season, Ryan regularly takes part in the NFL's My Cause My Cleats campaign, which features players wearing customized cleats promoting charitable causes during games.
- » Donated \$500,000 and raised nearly \$1.3 million toward a GoFundMe fundraiser he established aimed at advancing lives in the black community of Atlanta in June of 2020.

Matt Ryan Foundation

- Since being drafted in 2008, Ryan has developed a strong and special bond with the Children's Healthcare of Atlanta. In 2010, he began annually hosting the "Matt Ryan Celebrity-Am Golf Tournament" with proceeds benefitting the Aflac Cancer and Blood Disorders Center of Children's Healthcare of Atlanta.
- » In addition to his golf tournament, Ryan also raises funds for the Aflac Cancer and Blood Disorders Center of CHOA through his annual "Dinner for Two with No. 2".

Honors

» In 2016, Ryan was nominated by the Falcons as the 2016 Walter Payton NFL Man of the Year, which recognizes an NFL player for outstanding community service activities off the field, as well as excellence on the field.

TRANSACTIONS

- » Selected as a first round (3rd pick overall) draft choice by Atlanta in 2008.
- Signed a five-year contract extension on July 25, 2013.
- » Signed a five-year contract extension on May 4, 2018.

REI	GULA	R SEA	SON C	OMPA	RISON:	PASSI	NG - T	ENNE!	SSEE 1	ITAN:	S	
DATE OPP	W/L	GP/GS	С	ATT	YDS.	AVG.	TD	LG	INT	SK	SKYD	RTG
11/20/11 ATL vs. TEN	W	S	22	32	316	9.9	1	43	0	0	0	110.9
10/25/15 ATL @ TEN	W	S	22	38	251	6.6	1	24	2	0	0	64.7
9/29/19 ATL vs. TEN	L	S	35	53	397	7.5	0	28	0	5	33	88.3
TOTALS	2/1	3/3	79	123	964	7.8	2	43	2	5	33	

		MATT	RYAN	I'S NFL	. REGU	ILAR !	SEASON	I PAS	SING	STAT	ISTIC	S		
DATE	TEAM	GP	GS	ATT.	CMP.	PCT.	YDS	AVG.	TD	INT.	LG	SK	LST	RATE
2020	Falcons	16	16	626	407	65.0	4,581	7.3	26	11	63	41	257	93.3
2019	Falcons	15	15	616	408	66.2	4,466	7.3	26	14	93t	48	316	92.1
2018	Falcons	16	16	608	422	69.4	4,924	8.1	35	7	75t	42	296	108.1
2017	Falcons	16	16	529	342	64.7	4,095	7.7	20	12	88t	24	156	91.4
2016	Falcons	16	16	534	373	69.9	4,944	9.3	38	7	76t	37	235	117.1
2015	Falcons	16	16	614	407	66.3	4,591	7.5	21	16	70t	30	206	89.0
2014	Falcons	16	16	628	415	66.1	4,694	7.5	28	14	79	31	205	93.9
2013	Falcons	16	16	651	439	67.4	4,515	6.9	26	17	81t	44	298	89.6
2012	Falcons	16	16	615	422	68.6	4,719	7.7	32	14	80t	28	210	99.1
2011	Falcons	16	16	566	347	61.3	4,177	7.4	29	12	80t	26	173	92.2
2010	Falcons	16	16	571	357	62.5	3,705	6.5	28	9	46	23	158	91.0
2009	Falcons	14	14	451	263	58.3	2,916	6.5	22	14	90t	19	92	80.9
2008	Falcons	16	16	434	265	61.1	3,440	7.9	16	11	70t	17	104	87.7
TOTAL	S	205	205	7,443	4,867	65.4	55,767	7.5	347	158	93T	410	2,706	94.5

		MA	TT RY	'AN'S	NFL PC	ISTSE	ASON F	PASSII	NG S1	ATIS	rics			
DATE	TEAM	GP	GS	ATT.	CMP.	PCT.	YDS	AVG.	TD	INT.	LG	SK	LST	RATE
2017	Falcons	2	2	66	43	65.2	428	6.5	2	0	52	6	35	93.5
2016	Falcons	3	3	98	70	71.4	1,014	10.3	9	0	73t	8	59	135.3
2012	Falcons	2	2	77	54	70.1	646	8.4	6	3	47t	1	0	105.2
2011	Falcons	1	1	41	24	58.5	199	4.9	0	0	21	2	16	71.1
2010	Falcons	1	1	29	20	69.0	186	6.4	1	2	22	5	37	69.0
2008	Falcons	1	1	40	26	65.0	199	5.0	2	2	28	3	9	72.8
TOTAL	S	10	10	351	237	67.5	2,672	7.6	20	7	73T	25	156	100.8

		MATT	RYAN'	S NFL REGULAR SEASON RUS	SHING STATISTICS	
DATE	TEAM	NO.	YDS.	AVG.	LG	TD
2020	Falcons	29	92	3.2	16	2
2019	Falcons	34	147	4.3	12	1
2018	Falcons	33	125	3.8	15	3
2017	Falcons	32	143	4.5	16	0
2016	Falcons	35	117	3.3	18	0
2015	Falcons	36	63	1.8	18	0
2014	Falcons	29	145	5.0	15	0
2013	Falcons	17	55	3.2	17	0
2012	Falcons	34	141	4.1	16	1
2011	Falcons	37	84	2.3	12	2
2010	Falcons	46	122	2.7	20	0
2009	Falcons	30	49	1.6	7	1
2008	Falcons	55	104	1.9	17	1
TOTAL	S	447	1,387	3.1	20	11

		MA [*]	TT RY	AN'S NFL POSTSEASO	N RUSHING STATIST	ICS
DATE	TEAM	NO.	YDS.	AVG.	LG	TD
2017	Falcons	6	5	0.8	4	0
2016	Falcons	6	20	3.3	14t	1
2012	Falcons	3	9	3.0	6	0
2011	Falcons	3	3	1.0	3	0
2010	Falcons	1	0	0.0	0	0
2008	Falcons	4	6	1.5	2	0
TOTAL	S	23	43	1.9	14T	1

MATT RYAN'S SINGLE-GAME HIGHS: OUARTERBACK

	MATT RYAN'S SINGLE-GAME	HIGHS: QUA	RTERBACK
Pass Attempts	61 at Arizona Cardinals, Oct 27, 2013 54 vs. Seattle Seahawks, Sep 13, 2020 54 vs. New England Patriots, Sep 29, 2013	Passer Rating	155.9 vs. Tampa Bay Buccaneers, Sep 18, 2014 148.4 vs. Tampa Bay Buccaneers, Oct 20, 2013 148.1 vs. New Orleans Saints, Sep 23, 2018
Pass Completions	38 at Cleveland Browns, Nov 11, 2018 37 vs. Seattle Seahawks, Sep 13, 2020 37 vs. Tampa Bay Buccaneers, Nov 01, 2015		s 6 at Carolina Panthers, Oct 29, 2020 6 at New York Jets, Oct 29, 2017 8 more at 6. 37 at New England Patriots, Oct 22, 2017
Yards Passing	503 vs. Carolina Panthers, Oct 02, 2016 450 vs. Seattle Seahawks, Sep 13, 2020 448 vs. New Orleans Saints, Sep 07, 2014	Longest Runs	29 at Tampa Bay Buccaneers, Dec 18, 2017 28 at Cincinnati Bengals, Sep 14, 2014 20 vs. New Orleans Saints, Dec 27, 2010
TD Passes	5 vs. New Orleans Saints, Sep 23, 2018 4 at Minnesota Vikings, Oct 18, 2020 4 at Dallas Cowboys, Sep 20, 2020 9 more at 4.	Rushing TDs	18 at New Orleans Saints, Sep 26, 2016 18 at Dallas Cowboys, Sep 27, 2015 2 vs. Carolina Panthers, Sep 16, 2018 1 at Tampa Bay Buccaneers, Jan 03, 2021
Long Passes	93t vs. Carolina Panthers, Dec 08, 2019 90t at San Francisco 49ers, Oct 11, 2009 88t at Chicago Bears, Sep 10, 2017		1 at Carolina Panthers, Oct 29, 2020 7 more at 1.
Completion Percentag	e 87.5 vs. Tampa Bay Buccaneers, Sep 18, 2014 85.7 vs. Green Bay Packers, Nov 28, 2010 85.3 at Indianapolis Colts, Sep 22, 2019		

MATT RYAN'S SINGLE-GAME HIGHS - POSTSEASON: QUARTERBACK

42 vs. San Francisco 49ers, Jan 20, 2013 Passer Rating 144.1 vs. New England Patriots, Feb 05, 2017 Pass Attempts 41 at New York Giants, Jan 08, 2012 139.4 vs. Green Bay Packers, Jan 22, 2017 40 at Arizona Cardinals, Jan 03, 2009 125.7 vs. Seattle Seahawks, Jan 14, 2017 30 vs. San Francisco 49ers, Jan 20, 2013 Rush Attempts 6 at Los Angeles Rams, Jan 06, 2018 **Pass Completions** 27 vs. Green Bay Packers, Jan 22, 2017 4 at Arizona Cardinals, Jan 03, 2009 26 vs. Seattle Seahawks, Jan 14, 2017 3 vs. Green Bay Packers, Jan 22, 2017 ...1 more at 26. 2 more at 3 Rushing Yards 23 vs. Green Bay Packers, Jan 22, 2017 Yards Passing 396 vs. San Francisco 49ers, Jan 20, 2013 6 vs. Seattle Seahawks, Jan 13, 2013 392 vs. Green Bay Packers, Jan 22, 2017 6 at Arizona Cardinals, Jan 03, 2009 338 vs. Seattle Seahawks, Jan 14, 2017 Longest Runs 14t vs. Green Bay Packers, Jan 22, 2017 **TD Passes** 4 vs. Green Bay Packers, Jan 22, 2017 9 vs. Green Bay Packers, Jan 22, 2017 3 vs. Seattle Seahawks, Jan 14, 2017 6 vs. Seattle Seahawks, Jan 13, 2013 3 vs. San Francisco 49ers, Jan 20, 2013 Rushing TDs 1 vs. Green Bay Packers, Jan 22, 2017 ...1 more at 3. 73t vs. Green Bay Packers, Jan 22, 2017 Long Passes 53 vs. Seattle Seahawks, Jan 14, 2017 52 at Los Angeles Rams, Jan 06, 2018

Completion Percentage 73.9 vs. New England Patriots, Feb 05, 2017

2013

71.4 vs. San Francisco 49ers, Jan 20,

71.1 vs. Green Bay Packers, Jan 22, 2017

	MATT RYAN'S	300-YARD I	PASSING GAME	S (69): REGUL	AR SEASON	
DATE	TEAM	NO.	YDS.	AVG.	LG	TD
10/12/08	BEARS	22	301	13.7	47	1
12/07/08	at Saints	24	315	13.1	59	1
10/11/09	at 49ers	22	329	15.0	90t	2
11/11/10	RAVENS	32	316	9.9	33t	3
09/11/11	at Bears	31	319	10.3	32	0
09/25/11	at Buccaneers	26	330	12.7	49	1
11/13/11	SAINTS	29	351	12.1	46	2
11/20/11	TITANS	22	316	14.4	43	1
12/11/11	at Panthers	22	320	14.5	75t	4
12/26/11	at Saints	34	373	11.0	40	1
09/30/12	PANTHERS	25	369	14.8	60t	3
10/07/12	at Washington	34	345	10.1	29	2
11/04/12	COWBOYS	24	342	14.3	48	0
11/11/12	at Saints	34	411	12.1	52	3
11/18/12	CARDINALS	28	301	10.8	37	0
11/25/12	at Buccaneers	26	353	13.6	80t	1
12/09/12	at Panthers	34	342	10.1	21	2
09/08/13	at Saints	25	304	12.2	50	2
09/15/13	RAMS	33	374	11.3	81t	2
09/29/13	PATRIOTS	34	421	12.4	49	2
10/07/13	JETS	36	319	8.9	46	2
10/27/13	at Cardinals	34	301	8.9	25	1
12/01/13	at Bills	28	311	11.1	29	1
12/23/13	at 49ers	37	348	9.4	59	2
09/07/14	SAINTS	31	448	14.5	54t	3
10/05/14	at Giants	29	316	10.9	74t	1
11/30/14	CARDINALS	30	361	12.0	41	2
12/08/14	at Packers	24	375	15.6	79	4
12/14/14	STEELERS	26	310	11.9	46	2
12/21/14	at Saints	30	322	10.7	36	1
09/20/15	at Giants	30	363	12.1	41	1
11/01/15	BUCCANEERS	37	397	10.7	35	2
11/08/15	at 49ers	30	303	10.1	54	1
12/27/15	PANTHERS	23	306	13.3	70t	1
01/03/16	SAINTS	24	334	13.9	42t	2
09/11/16	BUCCANEERS	27	334	12.4	59	2
09/18/16	at Raiders	26	396	15.2	48	3
10/02/16	PANTHERS	28	503	18.0	75t	4
10/16/16	at Seahawks	27	335	12.4	46t	3
11/03/16	at Buccaneers	25	344	13.8	32t	4
01/01/17	SAINTS	27	331	12.3	35	4
09/10/17	at Bears	21	321	15.3	88t	1
11/05/17	at Panthers	24	313	13.0	40	2
11/26/17	BUCCANEERS	26	317	12.2	44	1
12/31/17	PANTHERS	28	317	11.3	27	1
09/23/18	SAINTS	26	374	14.4	75t	5
	BENGALS	29	419	14.4	49	3
10/14/18	BUCCANEERS	31	355	11.5	35t	3
	GIANTS	31	379	12.2	47t	1
11/04/18	at Washington	26	350	13.5	40t	4
11/11/18	at Browns	38	330	8.7	31	2
11/22/18	at Saints	35	377	10.8	50	2

12/30)/18	at Buccaneers	31	378	12.2	37	2
09/0	8/19	at Vikings	33	304	9.2	23	2
09/15	5/19	EAGLES	27	320	11.9	54t	3
09/2	2/19	at Colts	29	304	10.5	34	3
09/2	9/19	TITANS	35	397	11.3	28	0
10/06	6/19	at Texans	32	330	10.3	29t	3
10/13	/19	at Cardinals	30	356	11.9	30	4
11/17/	/19	at Panthers	21	311	14.8	48	1
11/28	/19	SAINTS	35	312	8.9	23	2
12/08	3/19	PANTHERS	20	313	15.7	93t	2
12/22	2/19	JAGUARS	32	384	12.0	32	1
12/29	9/19	at Buccaneers	30	313	10.4	35t	1
09/13	3/20	SEAHAWKS	37	450	12.2	44	2
10/18	/20	at Vikings	30	371	12.4	40t	4
10/25	5/20	LIONS	31	338	10.9	28	1
12/20)/20	BUCCANEERS	34	356	10.5	33	3
12/27	7/20	at Chiefs	27	300	11.1	54	2

	MATT	RYAN'S 300-YARI	PASSING GA	MES (3): POST!	SEASON	
DATE	TEAM	NO.	YDS.	AVG.	LG	TD
01/20/13	49ERS	30	396	13.2	46t	3
01/14/17	SEAHAWKS	26	338	13.0	53	3
01/22/17	PACKERS	27	392	14.5	73t	4

	MAT	RYA	N'S	202	O GX	(G R	EGU	LAR	-SE	AS	ON	STAT	ISTIC	:S (I	AL	CON	15)		
							PA	SSINC	ì					R	USHII	٧G			
DATE	OPPONENT	P/S	ATT	CMP	YDS	PCT	Y/A	Y/C	TD	INT	LG	SK/YD	RATE	ATT	YDS	LG	TD	W/L	SCORE
09/13	Seahawks	S	54	37	450	68.5	8.3	12.2	2	1	44	2/16	98.5	1	-1	-1	0	L	25-38
09/20	at Cowboys	S	36	24	273	66.7	7.6	11.4	4	0	42t	1/6	126.3	4	16	5	0	L	39-40
09/27	Bears	S	38	19	238	50.0	6.3	12.5	1	1	63	2/11	67.7	1	-1	-1	0	L	26-30
10/05	at Packers	S	39	28	285	71.8	7.3	10.2	0	0	21	4/36	92.4	2	10	6	0	L	16-30
10/11	Panthers	S	37	21	226	56.8	6.1	10.8	0	1	26	2/19	63.6	1	-1	-1	0	L	16-23
10/18	at Vikings	S	40	30	371	75.0	9.3	12.4	4	0	40t	2/8	136.6	4	8	8	0	W	40-23
10/25	Lions	S	42	31	338	73.8	8.0	10.9	1	0	28	2/16	105.1	0	0	0	0	L	22-23
10/29	at Panthers	S	30	21	281	70.0	9.4	13.4	0	1	28	2/11	85.6	6	27	13t	1	W	25-17
11/08	Broncos	S	35	25	284	71.4	8.1	11.4	3	1	51t	2/13	112.1	3	10	12	0	W	34-27
11/22	at Saints	S	37	19	232	51.4	6.3	12.2	0	2	46	8/36	48.5	0	0	0	0	L	9-24
11/29	Raiders	S	39	22	185	56.4	4.7	8.4	2	1	17	1/6	75.3	1	5	5	0	W	43-6
12/06	Saints	S	39	19	273	48.7	7.0	14.4	1	0	35	3/11	80.4	0	0	0	0	L	16-21
12/13	at Chargers	S	32	21	224	65.6	7.0	10.7	1	3	35	2/14	57.3	1	3	3	0	L	17-20
12/20	Buccaneers	S	49	34	356	69.4	7.3	10.5	3	0	33	3/24	110.6	1	16	16	0	L	27-31
12/27	at Chiefs	S	35	27	300	77.1	8.6	11.1	2	0	54	4/23	121.1	1	-1	-1	0	L	14-17
01/03	at Buccaneers	S	44	29	265	65.9	6.0	9.1	2	0	26	1/7	97.3	3	1	1t	1	L	27-44
2020 T	OTALS	16-16	626	407	4,581	65.0	7.3	11.3	26	11	63	41/257	93.3	29	92	16	2	4-12	

MATT RYAN'S 2019 GXG REGULAR-SEASON STATISTICS (FALCONS)

							PA	SSIN	3					R	USHII	NG			
DATE	OPPONENT	P/S	ATT	CMP	YDS	PCT	Y/A	Y/C	TD	INT	LG	SK/YD	RATE	ATT	YDS	LG	TD	W/L	SCORE
09/08	at Vikings	S	46	33	304	71.7	6.6	9.2	2	2	23	4/32	85.8	2	24	12	0	L	12-28
09/15	Eagles	S	43	27	320	62.8	7.4	11.9	3	3	54t	1/10	79.6	2	3	4	0	W	24-20
09/22	at Colts	S	34	29	304	85.3	8.9	10.5	3	1	34	0/0	121.1	2	3	4	0	L	24-27
09/29	Titans	S	53	35	397	66.0	7.5	11.3	0	0	28	5/33	88.3	2	18	12	0	L	10-24
10/06	at Texans	S	46	32	330	69.6	7.2	10.3	3	1	29t	2/14	102.6	3	7	7	1	L	32-53
10/13	at Cardinals	S	36	30	356	83.3	9.9	11.9	4	0	30	2/15	144.9	2	7	6	0	L	33-34
10/20	Rams	S	27	16	159	59.3	5.9	9.9	0	1	39	5/38	60.6	1	2	2	0	L	10-37
10/27	Seahawks								INA	\CTI\	/E							L	20-27
11/10	at Saints	S	35	20	182	57.1	5.2	9.1	2	1	54	1/8	78.5	2	13	8	0	W	26-9
11/17	at Panthers	S	31	21	311	67.7	10.0	14.8	1	0	48	3/19	111.1	2	0	1	0	W	29-3
11/24	Buccaneers	S	46	23	271	50.0	5.9	11.8	0	1	53	6/46	59.2	1	8	8	0	L	22-35
11/28	Saints	S	50	35	312	70.0	6.2	8.9	2	2	23	9/53	83.1	3	21	9	0	L	18-26
12/08	Panthers	S	34	20	313	58.8	9.2	15.7	2	0	93t	1/11	109.1	1	8	8	0	W	40-20
12/15	at 49ers	S	39	25	210	64.1	5.4	8.4	2	0	28	2/9	95.0	5	27	9	0	W	29-22
12/22	Jaguars	S	45	32	384	71.1	8.5	12.0	1	2	32	1/1	85.8	4	6	9	0	W	24-12
12/29	at Buccaneers	S	51	30	313	58.8	6.1	10.4	1	0	35t	6/27	83.2	2	0	1	0	W	28-22+
2010 T	STAIC	15 15	616	400	1 166	// 2	7.0	10.0	27	1.4	OOT	49 /216	02.1	2.4	147	10	- 1	7.0	

+ - Overtime

MATT RYAN'S 2018 GXG REGULAR-SEASON STATISTICS (FALCONS)

							PA	SSING	3					R	USHII	NG			
DATE	OPPONENT	P/S	ATT	СМР	YDS	PCT	Y/A	Y/C	TD	INT	LG	SK/YD	RATE	ATT	YDS	LG	TD	W/L	SCORE
09/06	at Eagles	S	43	21	251	48.8	5.8	12.0	0	1	36	4/26	57.4	2	8	6	0	L	12-18
09/16	Panthers	S	28	23	272	82.1	9.7	11.8	2	1	30	0/0	116.1	4	18	8t	2	W	31-24
09/23	Saints	S	35	26	374	74.3	10.7	14.4	5	0	75t	3/15	148.1	4	12	7	0	L	37-43+
09/30	Bengals	S	39	29	419	74.4	10.7	14.4	3	0	49	3/16	134.5	2	5	4	0	L	36-37
10/07	at Steelers	S	38	26	285	68.4	7.5	11.0	1	0	43t	6/43	99.1	1	10	10	0	L	17-41
10/14	Buccaneers	S	41	31	355	75.6	8.7	11.5	3	0	35t	1/8	125.6	1	13	13	0	W	34-29
10/22	Giants	S	39	31	379	79.5	9.7	12.2	1	0	47t	3/23	115.7	2	1	2	0	W	23-20
11/04	at Washington	S	38	26	350	68.4	9.2	13.5	4	1	40t	2/13	121.6	0	0	0	0	W	38-14
11/11	at Browns	S	52	38	330	73.1	6.3	8.7	2	0	31	2/19	102.2	3	13	8	0	L	16-28
11/18	Cowboys	S	34	24	291	70.6	8.6	12.1	1	1	34t	3/17	94.1	1	1	1	0	L	19-22
11/22	at Saints	S	47	35	377	74.5	8.0	10.8	2	1	50	6/37	102.9	2	16	9	0	L	17-31
12/02	Ravens	S	26	16	131	61.5	5.0	8.2	1	0	17	3/34	87.2	2	4	5	0	L	16-26
12/09	at Packers	S	42	28	262	66.7	6.2	9.4	3	1	28	2/25	97.5	1	0	0	0	L	20-34
12/16	Cardinals	S	36	22	231	61.1	6.4	10.5	2	0	22	2/11	98.3	3	18	15	1	W	40-14
12/23	at Panthers	S	26	15	239	57.7	9.2	15.9	3	0	75t	1/6	126.9	1	-1	-1	0	W	24-10
12/30	at Buccaneers	S	44	31	378	70.5	8.6	12.2	2	1	37	1/3	102.3	4	7	10	0	W	34-32
2018 T	OTALS	16-16	608	422	4,924	69.4	8.1	11.7	35	7	75T	42/296	108.1	33	125	15	3	7-9	

^{+ -} Overtime



02/16/97

6'2"

331 LBS

NFL EXP.

ACQUIRED FA-'21

HOMETOWN

PAGO PAGO, AMER. SAMOA

2018.

Earned All-Big Ten Honorable Mention as a junior after tallying 17 tackles, 3.5 tackles for loss and 3.0 sacks in 14 games (10 starts).

WISCONSIN

CAREER

» Originally signed by the Packers following the 2019 NFL Draft and has spent time on the Detroit Lions' practice squad but has not appeared in an NFL game.

COLLEGE

- Played four seasons (2015-18) at the University of Wisconsin where he tallied 61 tackles, 10.0 tackles for loss, 6.0 sacks, one interception and one fumble recovery in 44 games (22 starts).
- Started all eight games he appeared in and finished with 23 tackles, 4.5 tackles for loss and 2.0 sacks as a senior in

PERSONAL

- » Native of Pago Pago, American Samoa and attended Mater Dei High School in Santa Ana, Calif.
- Spent part of 2019 as a student assistant coach with Wisconsin.
- » Has two uncles, Domata and Tupe Peko, who both played at Michigan State and in the NFL.

TRANSACTIONS

- » Originally signed by the Green Bay Packers following the 2019 NFL Draft.
- » Waived by the Packers on Aug. 31, 2019.
- » Signed to the Detroit Lions practice squad on Dec. 17, 2019.
- » Waived by the Lions on Aug. 27, 2020.
- » Signed by Detroit on Aug. 31, 2020.
- » Waived by the Lions on Sept. 5, 2020.
- Signed by the Atlanta Falcons on May 17, 2021.

		OLIVE SI	AGAP	OLI	II.	5 I	NFL	RE	GUL	.AR	SEA	SO	N D	11	ENS	IV	E S	ŝΤ/	ATIS	H	CS					
							Т	ACKL	ES			١N	ITERC	EPT	ION:	S	FU	JMB	LES			ST			MIS	SC
DATE	TEAM	GP	GS	TK	S	Α	TFL	YDS	SK	YDS	QBH	NO	YDS	LG	TD	PD	FF	FR	YDS	ΤK	S	Α	FF	FR	S	Α
2020	Lions	0	0	0	0	0	0	0	0.0	0.0	0	0	0	0	0	0	0	0	0	0	0	0	0	0	0	0
2019	Lions	0	0	0	0	0	0	0	0.0	0.0	0	0	0	0	0	0	0	0	0	0	0	0	0	0	0	0
							٧	Vent f	rom (Green	Bay to	Det	roit.													
2019	Packers	. 0	0	0	0	0	0	0	0.0	0.0	0	0	0	0	0	0	0	0	0	0	0	0	0	0	0	0
2019	TOTAL	0	0	0	0	0	0	0	0.0	0.0	0	0	0	0	0	0	0	0	0	0	0	0	0	0	0	0
NFL TO	TALS	0	0	0	0	0	0	0	0.0	0.0	0	0	0	0	0	0	0	0	0	0	0	0	0	0	0	0

OLIVE SAGAPOLU'S 2020 GXG REGULAR-SEASON STATISTICS (LIONS)

			TACKLE	S	INTERCEPTION	IS FUMBLES	ST	MISC		
DATE	OPPONENT P/S	TK S A	SK YDS T	FL YDS QB	H NO YDS LG TD	PD FF FR YD	S TK S A F	F FR S A	W/L	SCORE
09/13	Bears				2				L	23-27
09/20	at Packers				2				L	21-42
09/27	at Cardinals				2				W	26-23
10/04	Saints				2				L	29-35
10/18	at Jaguars				2				W	34-16
10/25	at Falcons				2				W	23-22
11/01	Colts				2				L	21-41
11/08	at Vikings				2				L	20-34
11/15	Washington				2				W	30-27
11/22	at Panthers				2				L	0-20
11/26	Texans				2				L	25-41
12/06	at Bears				2				W	34-30
12/13	Packers				2				L	24-31
12/20	at Titans				2				L	25-46
12/26	Buccaneers				2				L	7-47
01/03	Vikings				2				L	35-37
2020 T	OTALS	000	0.0 0.0	0 0	0 0 0 0 0	0 0 0	0 0 0	0 0 0 0	5-11	

OLIVE SAGAPOLU'S 2019 GXG REGULAR-SEASON STATISTICS (PACKERS/LIONS)

		TACKLES INTERCEPTIONS FUMBLES ST MISC		
DATE	OPPONENT P/S	TK S A SK YDS TFL YDS QBH NO YDS LG TD PD FF FR YDS TK S A FF FR S A	W/L	SCORE
09/05	at Bears	DID NOT PLAY	W	10-3
09/15	Vikings	DID NOT PLAY	W	21-16
		Went from Packers to Lions.		
09/22	at Eagles	DID NOT PLAY	W	27-24
09/29	Chiefs	DID NOT PLAY	L	30-34
		Went from Lions to Packers.		
10/06	at Cowboys	DID NOT PLAY	W	34-24
		Went from Packers to Lions.		
10/14	at Packers	DID NOT PLAY	L	22-23
10/20	Vikings	NOT ON ROSTER	L	30-42
10/27	Giants	NOT ON ROSTER	W	31-26
11/03	at Raiders	NOT ON ROSTER	L	24-31
11/10	at Bears	NOT ON ROSTER	L	13-20
11/17	Cowboys	NOT ON ROSTER	L	27-35
		Went from Lions to Packers.		
11/24	at 49ers	NOT ON ROSTER	L	8-37
12/01	at Giants	NOT ON ROSTER	W	31-13
12/08	Washington	NOT ON ROSTER	W	20-15
12/15	Bears	NOT ON ROSTER	W	21-13
12/23	at Vikings	NOT ON ROSTER	W	23-10
	-	Went from Packers to Lions.		
12/29	Packers	PRACTICE SQUAD	L	20-23
2019 T	OTALS	0000,00,0000000000000000000000000000000	9-8	



DEADRIN SENAT

Defensive Lineman

BIRTHDATE 07/22/94

HEIGHT

WEIGHT 305 LBS NFL EXP.

4 YRS

ACQUIRED 18

HOMETOWN

IMMOKALEE, FLA.

COLLEGE

SOUTH FLORIDA

CAREER

- » Has recorded 34 total tackles (17 solo), four quarterback hits and one fumble recovery in three seasons.
- » Appeared in five games and tallied four total tackles (two solo) and one fumble recovery in 2020.
- Saw action in two games during the 2019 season, recording one quarterback hit.
- During his rookie campaign in 2018, he saw action in 15 games making two starts, recording 30 tackles (15 solo), two tackles for loss and three quarterback hits.

COLLEGE

- » Recorded 178 total tackles, 23.5 tackles for loss, seven sacks, and two forced fumbles over his four years with the Bulls.
- Was an all-conference first-team selection in the American Athletic Conference in 2017 after posting 66 total tackles, including 10.5 tackles for loss, and six sacks. His 66 tackles ranked second on the team, and he recorded 59 tackles in his final eight games - 7.4 tackles per game. Selected to play in the East-West Shrine Game.

- In 2016, was a second-team all-conference selection and earned USF's Defensive MVP award after playing in all 13 games, 12 starts. Led the Bulls defensive linemen with 49 tackles, 34 solo tackles, 7.0 tackles for loss, and one sack.
- » Appeared in 12 of 13 games in 2015, including 10 starts at defensive tackle. Notched 46 tackles which led the defensive linemen and ranked fifth-most on the team. Also added 5.5 tackles for loss, one fumble recovery, and one forced fumble.
- » In his first season on the field in 2014, started two games and saw action in all 12. Posted 18 tackles and 0.5 tackles for loss on the year.

PERSONAL

- Was a two-way standout that started on both sides of the ball at Immokalee High School. Tallied 156 tackles, four sacks, 12.5 TFL, 11 pressures, two forced fumbles, and three fumble recoveries over his final two prep seasons.
- » Majoring in interdisciplinary social sciences at South Florida.

IN THE COMMUNITY

Giving Back

- As part of the Falcons' Hometown Huddle in 2019, Senat and a group of teammates served BBQ to men in Atlanta who are experiencing homelessness. Players helped prepare and serve lunch, as well as spent time with men at the sanctuary.
- » At Thanksgiving in 2019, Senat participated in Falcons Feast where the Falcons offensive and defensive lines personally funded turkeys to be distributed to more than 800 families in need in the City of Atlanta.

TRANSACTIONS

Selected by the Atlanta Falcons in the third round (90th overall) of the 2018 NFL Draft.

DEADRIN SENAT'S NFL REGULAR SEASON DEFENSIVE STATISTICS

							T	ACKLE	ES			- IN	ITERC	EPT	ION:	S	FL	JMB	LES			ST			MIS	SC
DATE	TEAM	GP	GS	ΤK	S	Α	TFL	YDS	SK	YDS	QBH	NO	YDS	LG	TD	PD	FF	FR	YDS	TK	S	Α	FF	FR	S	Α
2020	Falcons	5	0	4	2	2	0	0	0.0	0.0	0	0	0	0	0	0	0	1	0	0	0	0	0	0	0	0
2019	Falcons	2	0	0	0	0	0	0	0.0	0.0	1	0	0	0	0	0	0	0	0	0	0	0	0	0	0	0
2018	Falcons	15	2	30	15	15	2	2	0.0	0.0	3	0	0	0	0	0	0	0	0	0	0	0	0	0	0	0
NFL TO	OTALS	22	2	34	17	17	2	2	0.0	0.0	4	0	0	0	0	0	0	1	0	0	0	0	0	0	0	0

DEADRIN SENAT'S SINGLE-GAME HIGHS: DEFENSIVE

Total Tackles

5 at Pittsburgh Steelers, Oct 07, 2018 4 vs. Baltimore Ravens, Dec 02, 2018 4 vs. New York Giants, Oct 22, 2018 **Tackles For Loss** 1 vs. Cincinnati Bengals, Sep 30, 2018 1 vs. New Orleans Saints, Sep 23, 2018

Fumble Recoveries 1 at Dallas Cowboys, Sep 20, 2020

	DEADRI	N SE	NAI	r's	20	20	GX	G A	EGI	JLA	R-S	E/A	151	JN	S	TA	TIS	TI	cs	(F	ΑL	.CI	DN	S)	
					T.	ACKL	.ES			INT	ERCE	PTI	ON:	5	FU	MBI	LES		ST			MIS	SC.		
DATE	OPPONENT	P/S	TK	S A	SK	YDS	TFL	YDS	QBH	NO '	YDS	LG	TD	PD	FF	FR '	YDS	ΤK	S A	FF	FR	S	Α	W/L	SCORE
09/13	Seahawks	Р	2	1 1	0.0	0.0	0	0	0	0	0	0	0	0	0	0	0	0	0 0	0	0	0	0	L	25-38
09/20	at Cowboys	Р	1	1 0	0.0	0.0	0	0	0	0	0	0	0	0	0	1	0	0	0 0	0	0	0	0	L	39-40
09/27	Bears									ON	INAC	TIV	E LIS	ST										L	26-30
10/05	at Packers									ON	INAC	TIV	E LIS	ST										L	16-30
10/11	Panthers										INAC	CTIV	Æ											L	16-23
10/18	at Vikings	Р	0 (0 0	0.0	0.0	0	0	0	0	0	0	0	0	0	0	0	0	0 0	0	0	0	0	W	40-23
10/25	Lions									ON	INAC	TIV	E LIS	ST										L	22-23
10/29	at Panthers	P	0 (0 0	0.0	0.0	0	0	0	0	0	0	0	0	0	0	0	0	0 0	0	0	0	0	W	25-17
11/08	Broncos									ON	INAC	TIV	E LIS	ST										W	34-27
11/22	at Saints									ON	INAC	TIV	E LIS	ST										L	9-24
11/29	Raiders										INAC	CTIV	Æ											W	43-6
12/06	Saints										INAC	CTIV	Æ											L	16-21
12/13	at Chargers									ON	INAC	TIV	E LIS	ST										L	17-20
12/20	Buccaneers	Р	1 (0 1	0.0	0.0	0	0	0	0	0	0	0	0	0	0	0	0	0 0	0	0	0	0	L	27-31
12/27	at Chiefs									ON	INAC	TIV	E LIS	ST										L	14-17
01/03	at Buccaneers									ON	INAC	TIV	E LIS	ST										L	27-44
2020 T	OTALS	5-0	4	2 2	0.0	0.0	0	0	0	0	0	0	0	0	0	1	0	0	0 0	0	0	0	0	4-12	

	DEADRI	IN SE	NAT'	5 20	119	GXC	i RE	GU	LA	R-5	EΑ	50	IN	51	ÆΠ	151	Ш	5	(F	AL	CL	IN	Sj	
				Т	ACKL	ES			IN	ΓERCE	PTI	ONS	5	FUI	MBLE	S		ST			MIS	C		
DATE	OPPONENT	P/S	TK S A	\ SK	YDS :	TFL Y	′DS Q	ВН	NO	YDS	LG	TD	PD	FF I	FR YI	os -	TK :	S A	FF	FR	S	Α	W/L	SCORE
09/08	at Vikings								ON	INAC	TIVI	E LIS	Τ										L	12-28
09/15	Eagles									INAC	TIV	Έ											W	24-20
09/22	at Colts									INAC	TIV	Έ											L	24-27
09/29	Titans									INAC	TIV	Έ											L	10-24
10/06	at Texans									INAC	TIV	Έ											L	32-53
10/13	at Cardinals									INAC	TIV	Έ											L	33-34
10/20	Rams									INAC	TIV	Έ											L	10-37
10/27	Seahawks									INAC	TIV	Έ											L	20-27
11/10	at Saints									INAC	TIV	Έ											W	26-9
11/17	at Panthers									INAC	TIV	Έ											W	29-3
11/24	Buccaneers									INAC	TIV	Έ											L	22-35
11/28	Saints									INAC	TIV	Έ											L	18-26
12/08	Panthers									INAC	TIV	Έ											W	40-20
12/15	at 49ers	P	000	0.0	0.0	0	0	1	0	0	0	0	0	0	0	0	0 (0 0	0	0	0	0	W	29-22
12/22	Jaguars									INAC	TIV	Έ											W	24-12
12/29	at Buccaneers	Р	000	0.0	0.0	0	0	0	0	0	0	0	0	0	0	0	0 (0 0	0	0	0	0	W	28-22+
2019 T	OTALS	2-0	000	0.0	0.0	0	0	1	0	0	0	0	0	0	0	0	0 (0 0	0	0	0	0	7-9	

^{+ -} Overtime

DEADRIN SENAT'S 2018 GXG REGULAR-SEASON STATISTICS (FALCONS)

					TA	ACKLE	S			INT	ERCE	PTI	ON:	S	FUI	MBLES		S	Т		١	MIS	С		
DATE	OPPONENT	P/S	TK	S	A SK	YDS	TFL '	YDS C)BH	NO Y	/DS	LG	TD	PD	FF	FR YDS	T	KSA	A F	FI	₹	S	Α	W/L	SCORE
09/06	at Eagles	Р	3	2	1 0.0	0.0	0	0	0	0	0	0	0	0	0	0 ()	000) () ()	0	0	L	12-18
09/16	Panthers	P	1	1	0.0	0.0	0	0	0	0	0	0	0	0	0	0 ()	00) () ()	0	0	W	31-24
09/23	Saints	Р	2	2	0.0	0.0	1	1	0	0	0	0	0	0	0	0 ()	000) () ()	0	0	L	37-43+
09/30	Bengals	P	1	1	0.0	0.0	1	1	1	0	0	0	0	0	0	0 ()	000) () (וכ	0	0	L	36-37
10/07	at Steelers	S	5	1	4 0.0	0.0	0	0	1	0	0	0	0	0	0	0 ()	000) () (כ	0	0	L	17-41
10/14	Buccaneers	P	2	1	1 0.0	0.0	0	0	1	0	0	0	0	0	0	0 ()	000) () (וכ	0	0	W	34-29
10/22	Giants	Р	4	2	2 0.0	0.0	0	0	0	0	0	0	0	0	0	0 ()	000) () ()	0	0	W	23-20
11/04	at Washington	P	1	1	0.0	0.0	0	0	0	0	0	0	0	0	0	0 ()	000) () (וכ	0	0	W	38-14
11/11	at Browns	S	1	0	1 0.0	0.0	0	0	0	0	0	0	0	0	0	0 ()	000) () ()	0	0	L	16-28
11/18	Cowboys	Р	0	0	0.0	0.0	0	0	0	0	0	0	0	0	0	0 ()	00) () ()	0	0	L	19-22
11/22	at Saints									- 1	NAC	TIV	Ε											L	17-31
12/02	Ravens	P	4	2	2 0.0	0.0	0	0	0	0	0	0	0	0	0	0 ()	00) () ()	0	0	L	16-26
12/09	at Packers	Р	3	1	2 0.0	0.0	0	0	0	0	0	0	0	0	0	0 ()	000) () ()	0	0	L	20-34
12/16	Cardinals	P	2	1	1 0.0	0.0	0	0	0	0	0	0	0	0	0	0 ()	000) () (וכ	0	0	W	40-14
12/23	at Panthers	Р	0	0	0.0	0.0	0	0	0	0	0	0	0	0	0	0 ()	000) () (0	0	0	W	24-10
12/30	at Buccaneers	Р	1	0	1 0.0	0.0	0	0	0	0	0	0	0	0	0	0 ()	000) () ()	0	0	W	34-32
2018 T	OTALS	15-2	30	15	15 0.0	0.0	2	2	3	0	0	0	0	0	0	0 (000) () (0	0	7-9	

^{+ -} Overtime



TAJAE SHARPE

Wide Receiver

田田

BIRTHDATE 12/23/94 HEIGHT

WEIGHT 194 LBS NFLEXP. Rookie ACQUIRED FA-'21

HOMETOWN

PISCATTAWAY, N.J.

COLLEGE

MASSACHUSETTS » Finished as the school's all-time leader in receptions (277)

and receiving yards (3,486) in 47 games (43 starts).

Earned all-conference honors as a junior and senior.

Caught at least one pass in all 47 career games in which

Earned Walter Camp All-American honors in 2015 after

Recorded 1,281 receiving yards and seven touchdowns as

leading the team in receptions (111), receiving yards

(1,319) and receiving touchdowns (five).

CAREER

- Has 92 receptions for 1,167 yards (12.7 avg.) and eight touchdowns since entering the NFL in 2016.
- » Appeared in four games with the Minnesota Vikings in 2020.
- Tallied 25 receptions for 329 yards (13.2 avg.) and a career-high four touchdowns with Tennessee in 2019.
- » Registered 26 receptions for 316 yards (12.2 avg.) and two touchdowns in 2018.
- » Became one of eight players with one-or-fewer drops on 80-or-more targets from 2018-19.
- Finished with a career-high 41 receptions for 522 yards (12.7 avg.) and two touchdowns as a rookie in 2016.

PERSONAL

he appeared.

a junior in 2014.

- » Attended Piscataway (N.J.) Township High School where he lettered in football and basketball and was named MSG Athlete of the Year.
- Earned second-team all-state honors and was named firstteam all-county and all-area as a senior.
- Led his high school to two state championships in 2010 and 2011.

COLLEGE

Played four seasons (2012-15) at the University of Massachusetts.

TRANSACTIONS

- » Originally selected by the Tennessee Titans in the fifth round (140th overall) of the 2016 NFL Draft.
- » Signed by the Minnesota Vikings as an unrestricted free agent on March 25, 2020.
- » Released by Minnesota on Dec. 14, 2020.
- Signed to the Kansas City Chiefs' practice squad on Dec. 22, 2020.
- » Released by Kansas City on Feb. 9, 2021.
- » Signed by the Chiefs on April 9, 2021.
- » Released by Kansas City on May 17, 2021.
- » Signed by the Atlanta Falcons on May 25, 2021.

TAJAE SHARPE'S NFL REGULAR SEASON RUSHING/RECEIVING STATISTICS

					RE	CEIVING				R	USHING		
DATE	TEAM	GP	GS	NO.	YDS.	AVG.	LG	TD	NO.	YDS.	AVG.	LG	TD
2020	Chiefs	0	0	0	0	0.0	0	0	0	0	0.0	0	0
					Went from	n Minnesot	a to Kans	as City.					
2020	Vikings	4	0	0	0	0.0	0	0	0	0	0.0	0	0
2020	TOTAL	4	0	0	0	0.0	0	0	0	0	0.0	0	0
2019	Titans	15	6	25	329	13.2	47	4	0	0	0.0	0	0
2018	Titans	16	13	26	316	12.2	28	2	1	16	16.0	16	0
2017	Titans	0	0	0	0	0.0	0	0	0	0	0.0	0	0
2016	Titans	16	10	41	522	12.7	34t	2	1	1	1.0	1	0
NFL TO	OTALS	51	29	92	1,167	12.7	47	8	2	17	8.5	16	0

TAJAE SHARPE'S NFL POSTSEASON RUSHING/RECEIVING STATISTICS

						RUSHING							
DATE	TEAM	GP	GS	NO.	YDS.	AVG.	LG	TD	NO.	YDS.	AVG.	LG	TD
2020	Chiefs	0	0	0	0	0.0	0	0	0	0	0.0	0	0
2019	Titans	3	1	1	6	6.0	6	0	0	0	0.0	0	0
2017	Titans	0	0	0	0	0.0	0	0	0	0	0.0	0	0
NFL TO	NFL TOTALS 3				6	6.0	6	0	0	0	0.0	0	0

TAJAE SHARPI	'S NFL REGULAR SEASON RETURN STATISTICS:
--------------	--

			KICKOFI	F RETURNS		PUNT RETURNS						
DATE	TEAM	RET.	YDS.	AVG.	LG	TD	NO.	FC	YDS.	AVG.	LG	TD
2020	Chiefs	0	0	0.0	0	0	0	0	0	0.0	0	0
				Went fro	m Minnes	ota to Ka	nsas City.					
2020	Vikings	0	0	0.0	0	0	0	0	0	0.0	0	0
2020	TOTAL	0	0	0.0	0	0	0	0	0	0.0	0	0
2019	Titans	0	0	0.0	0	0	0	0	0	0.0	0	0
2018	Titans	0	0	0.0	0	0	0	0	0	0.0	0	0
2017	Titans	0	0	0.0	0	0	0	0	0	0.0	0	0
2016	Titans	0	0	0.0	0	0	0	0	0	0.0	0	0
NFL TC	TALS	0	0	0.0	0	0	0	0	0	0.0	0	0

TAJAE SHARPE'S NFL POSTSEASON RETURN STATISTICS

			KICKOF	F RETURNS			PUNT RETURNS							
DATE	TEAM	RET.	YDS.	AVG.	LG	TD	NO.	FC	YDS.	AVG.	LG	TD		
2020	Chiefs	0	0	0.0	0	0	0	0	0	0.0	0	0		
2019	Titans	0	0	0.0	0	0	0	0	0	0.0	0	0		
2017	Titans	0	0	0.0	0	0	0	0	0	0.0	0	0		
NFL TO	TALS	0	0	0.0	0	0	0	0	0	0.0	0	0		

TAJAE SHARPE'S SINGLE-GAME HIGHS: RUSHING/RECEIVING

Rush Attempts 1 at Jacksonville Jaguars, Sep 23, 2018	Longest Receptions 47 at Jacksonville Jaguars, Sep 19, 2019
1 vs. Cleveland Browns, Oct 16, 2016	36t vs. New Orleans Saints, Dec 22, 2019

Rushing Yards 16 at Jacksonville Jaguars, Sep 23, 2018 34t at Indianapolis Colts, Nov 20, 2016 Receiving TDs 2 vs. New Orleans Saints, Dec 22, 2019 1 vs. Cleveland Browns, Oct 16, 2016 **Longest Runs** 16 at Jacksonville Jaguars, Sep 23, 2018 1 vs. Tampa Bay Buccaneers, Oct 27, 2019 1 vs. Cleveland Browns, Oct 16, 2016 1 vs. Los Angeles Chargers, Oct 20, 2019

7 at Los Angeles Chargers, Oct 21, 2018 ...4 more at 1. Receptions 7 vs. Minnesota Vikings, Sep 11, 2016 All-Purpose Yards 101 at Los Angeles Chargers, Oct 21, 2018

5 vs. New Orleans Saints, Dec 22, 2019 76 vs. Minnesota Vikings, Sep 11, 2016 ...1 more at 5. 70 at Jacksonville Jaguars, Sep 19, 2019 Receiving Yards 101 at Los Angeles Chargers, Oct 21, 2018 2 vs. New Orleans Saints, Dec 22, 2019 Most TDs

76 vs. Minnesota Vikings, Sep 11, 2016 1 vs. Tampa Bay Buccaneers, Oct 27, 2019 70 at Jacksonville Jaguars, Sep 19, 2019 1 vs. Los Angeles Chargers, Oct 20, 2019 ...4 more at 1.

TAJAE SHARPE'S SINGLE-GAME HIGHS - POSTSEASON: RECEIVING

Receptions 1 at New England Patriots, Jan 04, 2020 Longest Receptions 6 at New England Patriots, Jan 04, 2020 Receiving Yards 6 at New England Patriots, Jan 04, 2020 All-Purpose Yards 6 at New England Patriots, Jan 04, 2020

TAJAE SHARPE'S 100-YARD RECEIVING GAMES ((1): REGULAR SEASON
---	---------------------

DATE TEAM	NO.	YDS.	AVG.	LG	TD
10/21/18 at Chargers	7	101	14.4	19	0

TAJAE SHARPE'S 2020 GXG REGULAR-SEASON STATISTICS (VIKINGS/CHIEFS)

				RECEIVING RUSHING										
DATE	OPPONENT	P/S	NO.	YDS.	AVG.	LG	TD	NO.	YDS.	AVG.	LG	TD	W/L	SCORE
09/13	Packers	Р	0	0	0.0	0	0	0	0	0.0	0	0	L	34-43
09/20	at Colts	P	0	0	0.0	0	0	0	0	0.0	0	0	L	11-28
09/27	Titans					ON	INACTI	VE LIST					L	30-31
10/04	at Texans					ON	INACTI	VE LIST					W	31-23
10/11	at Seahawks				DI	ID NOT	PLAY (N	ULNI-NON	IRY)				L	26-27
10/18	Falcons				DI	ID NOT	PLAY (N	ULNI-NON	IRY)				L	23-40
11/01	at Packers					ON	INACTI	VE LIST					W	28-22
11/08	Lions					ON	INACTI	VE LIST					W	34-20
11/16	at Bears					ON	INACTI	VE LIST					W	19-13
11/22	Cowboys					ON	INACTI	VE LIST					L	28-31
11/29	Panthers	P	0	0	0.0	0	0	0	0	0.0	0	0	W	28-27
12/06	Jaguars					ON	INACTI	VE LIST					W	27-24+
12/13	at Buccaneers	Р	0	0	0.0	0	0	0	0	0.0	0	0	L	14-26
12/20	Bears					NO	T ON R	OSTER					L	27-33
					٧	Went fro	m Vikin	gs to Chie	fs.					
12/27	Falcons					PRA	CTICE :	SQUAD					W	17-14
01/03	Chargers					PRA	CTICE :	SQUAD					L	21-38
2020 T	OTALS	4-0	0	0	0.0	0	0	0	0	0.0	0	0	7-9	
1 Owner	ina a													

	TAJA	LE SHA	ARPE'S	2019 (GXG RE	GULA	R-SE	ASON	STATI	ISTICS	TIT	ANS	J
				REC	EIVING				RUS	SHING			
ATE	OPPONENT	P/S	NO.	YDS.	AVG.	LG	TD	NO.	YDS.	AVG.	LG	TD	W.

DATE	OPPONENT	P/S	NO.	YDS.	AVG.	LG	TD	NO.	YDS.	AVG.	LG	TD	W/L	SCORE
09/08	at Browns	Р	0	0	0.0	0	0	0	0	0.0	0	0	W	43-13
09/15	Colts	P	2	24	12.0	15	0	0	0	0.0	0	0	L	17-19
09/19	at Jaguars	Р	2	70	35.0	47	0	0	0	0.0	0	0	L	7-20
09/29	at Falcons	S	0	0	0.0	0	0	0	0	0.0	0	0	W	24-10
10/06	Bills	Р	1	12	12.0	12	0	0	0	0.0	0	0	L	7-14
10/13	at Broncos	Р	0	0	0.0	0	0	0	0	0.0	0	0	L	0-16
10/20	Chargers	S	2	19	9.5	14	1	0	0	0.0	0	0	W	23-20
10/27	Buccaneers	S	3	18	6.0	7	1	0	0	0.0	0	0	W	27-23
11/03	at Panthers	S	2	31	15.5	16	0	0	0	0.0	0	0	L	20-30
11/10	Chiefs	S	1	20	20.0	20	0	0	0	0.0	0	0	W	35-32
11/24	Jaguars	S	0	0	0.0	0	0	0	0	0.0	0	0	W	42-20
12/01	at Colts						INACTI	IVE					W	31-17
12/08	at Raiders	Р	4	25	6.3	9	0	0	0	0.0	0	0	W	42-21
12/15	Texans	Р	2	28	14.0	16	0	0	0	0.0	0	0	L	21-24
12/22	Saints	Р	5	69	13.8	36t	2	0	0	0.0	0	0	L	28-38
12/29	at Texans	Р	1	13	13.0	13	0	0	0	0.0	0	0	W	35-14
2019 T	OTALS	15-6	25	329	13.2	47	4	0	0	0.0	0	0	9-7	

TAJAE SHARPE'S 2018 GXG REGULAR-SEASON STATISTICS (TITANS)

				REC	EIVING			RUSHING						
DATE	OPPONENT	P/S	NO.	YDS.	AVG.	LG	TD	NO.	YDS.	AVG.	LG	TD	W/L	SCORE
09/09	at Dolphins	S	1	17	17.0	17	0	0	0	0.0	0	0	L	20-27
09/16	Texans	S	1	14	14.0	14	0	0	0	0.0	0	0	W	20-17
09/23	at Jaguars	S	0	0	0.0	0	0	1	16	16.0	16	0	W	9-6
09/30	Eagles	Р	2	27	13.5	16	1	0	0	0.0	0	0	W	26-23+
10/07	at Bills	S	3	30	10.0	13	0	0	0	0.0	0	0	L	12-13
10/14	Ravens	S	2	33	16.5	17	0	0	0	0.0	0	0	L	0-21
10/21	at Chargers	S	7	101	14.4	19	0	0	0	0.0	0	0	L	19-20
11/05	at Cowboys	S	1	0	0.0	0	0	0	0	0.0	0	0	W	28-14
11/11	Patriots	S	0	0	0.0	0	0	0	0	0.0	0	0	W	34-10
11/18	at Colts	S	5	37	7.4	19	1	0	0	0.0	0	0	L	10-38
11/26	at Texans	S	0	0	0.0	0	0	0	0	0.0	0	0	L	17-34
12/02	Jets	S	3	51	17.0	28	0	0	0	0.0	0	0	W	26-22
12/06	Jaguars	S	0	0	0.0	0	0	0	0	0.0	0	0	W	30-9
12/16	at Giants	S	1	6	6.0	6	0	0	0	0.0	0	0	W	17-0
12/22	Washington	Р	0	0	0.0	0	0	0	0	0.0	0	0	W	25-16
12/30	Colts	Р	0	0	0.0	0	0	0	0	0.0	0	0	L	17-33
2018 T	OTALS	16-13	26	316	12.2	28	2	1	16	16.0	16	0	9-7	

^{+ -} Overtime

	TA.	IAE S	HARPE	'S 202	O GXG	POS	TSE <i>F</i>	ASON S	TATIS	TICS (CHIEF	S)		
				RECI	EIVING				RU:	SHING				
DATE	OPPONENT	P/S	NO.	YDS.	AVG.	LG	TD	NO.	YDS.	AVG.	LG	TD	W/L	SCORE
01/17	Browns					PR/	ACTICE	SQUAD					W	22-17
01/24	Bills					PR/	ACTICE	SQUAD					W	38-24
02/07	at Buccaneers					PRA	ACTICE	SQUAD					L	9-31
2020 T	OTALS	0-0	0	0	0.0	0	0	0	0	0.0	0	0	2-1	

	TA	JAE S	HARPE	'S 201	9 GXG	POS1	(SEA	SON S	TATIS	rics (1	ITAN	S)		
				REC	EIVING				RU:	SHING				
DATE	OPPONENT	P/S	NO.	YDS.	AVG.	LG	TD	NO.	YDS.	AVG.	LG	TD	W/L	SCORE
01/04	at Patriots	Р	1	6	6.0	6	0	0	0	0.0	0	0	W	20-13
01/11	at Ravens	P	0	0	0.0	0	0	0	0	0.0	0	0	W	28-12
01/19	at Chiefs	S	0	0	0.0	0	0	0	0	0.0	0	0	L	24-35
2019 T	OTALS	3-1	1	6	6.0	6	O	0	0	0.0	0	0	2-1	



KENDALL SHEFFIELD

Cornerback



BIRTHDATE **05/30/96**

 WEIGHT 212 LBS NFL EXP.

3 YRS

ACQUIRED D4a '19

HOMETOWN

MISSOURI CITY, TEXAS

COLLEGE

OHIO STATE

CAREER

- Has 93 total tackles (67 solo), six passes defensed, one forced fumble and four special teams tackles in 29 games with 20 starts in two NFL seasons.
- » Tallied a career-high 50 total tackles (37 solo), three passes defensed, one forced fumble and one special teams tackle in 13 games with nine starts in 2020.
- » Appeared in 16 games with 11 starts, including 43 tackles (30 solo), three passes defensed and six kickoff returns for 106 yards as a rookie in 2019.
- » Blocked a PAT in the third quarter against Tampa Bay in Week 12 of 2019. This was the Falcons' first blocked point after a touchdown since Dec. 4, 2016, against Kansas City.

COLLEGE

- Two-season career with the Buckeyes after transferring from Blinn College, in Brenham, Texas, in the spring of 2017.
- » Was a starting cornerback for all of the 2018 season and

- was an honorable mention All-Big Ten Conference performer.
- » Made 14 starts as a fourth-year junior in 2018 and recorded team highs in both pass break-ups with eight and pass defensed with 10 and tallied one interception his senior campaign.

PERSONAL

- Was rated as the No. 1 cornerback coming out of junior college by ESPN, Rivals, and 247Sports, and was the No. 4 junior college prospect overall by ESPN.
- Was a consensus 5-star prospect in the 2015 recruiting class out of Thurgood Marshall High School in Missouri City, Texas, signing with Alabama and then redshirted the 2015 season before transferring to Blinn.
- Also participated in track and field at Thurgood Marshall, winning the 2014 Texas state 5A 110-meter and 300meter hurdles championships and repeated as 110-meter champion in 2015.
- >> The son of Sheila and Cecil Sheffield.

IN THE COMMUNITY

Giving Back

- » As a rookie in 2019, Sheffield served dinner to pediatric cancer patients and their families at the Ronald McDonald House in Atlanta and packed food for families in need at the Atlanta Community Food Bank.
- As part of the Falcons' Hometown Huddle in 2019, Sheffied painted and helped with landscaping at a Habitat for Humanity Build on the Westside alongside members of the Atlanta Police Department.
- » During Halloween, Sheffield and a group of teammates dressed up in Halloween costumes and surprised patients with room-to-room visits at Children's Healthcare of Atlanta Egleston.

TRANSACTIONS

Selected by the Atlanta Falcons in the fourth round (111th overall) of the 2019 NFL Draft.

REGULAR SEASON COMPARISON: DEFENSIVE - TENNESSEE TITANS TACKLES MISC W/L GP/GS TOT SOLO ASST SACK YDS. INT TFL PD QBH TD FF

DATE OFF	VV/L	GF/G3	101	JOLO	W221	JACK	103.	1141	111	ΓD	QBH	יו	- 11	118
9/29/19 ATL vs. TEN	L	Р	1	1	0	0.0	0.0	0	0	0	0	0	0	0
TOTALS	0/1	1/0	1	1	0	0.0	0.0	0	0	0	0	0	0	0

KENDALL SHEFFIELD'S NFL REGULAR SEASON DEFENSIVE STATISTICS

							TACK	LES				IN	ITERC	EPT	ION:	5	FL	IMB	LES			ST			MIS	SC
DATE	TEAM	GP	GS T	ĸ	S	A T	FL YI	OS	SK	YDS	QBH	NO	YDS	LG	TD	PD	FF	FR	YDS	ΤK	S	Α	FF	FR	S	Α
2020	Falcons	13	9 5	0 3	37	13	0	0 (0.0	0.0	0	0	0	0	0	3	1	0	0	1	0	1	0	0	0	0
2019	Falcons	16	11 4	13 3	30	13	0	0 0	0.0	0.0	0	0	0	0	0	3	0	0	0	3	3	0	1	0	0	0
NFL TC	TALS	29	20 9	93 6	67 2	26	0	0 0	0.0	0.0	0	0	0	0	0	6	1	0	0	4	3	1	1	0	0	0

KENDALL SHEFFIELD'S SINGLE-GAME HIGHS: DEFENSIVE

Total Tackles 9 at Kansas City Chiefs, Dec 27, 2020 6 vs. Detroit Lions, Oct 25, 2020

6 at Minnesota Vikings, Oct 18, 2020

...2 more at 6.

Passes Defensed 1 at Kansas City Chiefs, Dec 27, 2020

1 vs. Carolina Panthers. Oct 11, 2020

...4 more at 1.

Forced Fumbles 1 vs. Denver Broncos, Nov 08, 2020

Special Teams Tackles 1 vs. New Orleans Saints, Dec 06, 2020 1 at Houston Texans, Oct 06, 2019

...2 more at 1.

Special Teams Forced Fumbles 1 vs. Philadelphia Eagles, Sep 15, 2019


KENDALL SHEFFIELD'S 2020 GXG REGULAR-SEASON STATISTICS (FALCONS)

					I A	ACKLE	S			INTE	RCL	:PH	ONS	5	FUI	MBLES		51			MIS	C		
DATE	OPPONENT	P/S	TK	S	A SK	YDS ⁻	TFL Y	/DS Q	ВН	NO Y	DS	LG	TD I	PD	FF	FR YD	S T	KSA	FF	FR	S	Α	W/L	SCORE
09/13	Seahawks								(NI NC	AC	TIVE	LIS	Т									L	25-38
09/20	at Cowboys								(NI NC	AC	TIVE	LIS	Т									L	39-40
09/27	Bears								(NI NC	AC	TIVE	LIS	Т									L	26-30
10/05	at Packers	S	6	6	0.0	0.0	0	0	0	0	0	0	0	1	0	0	0	000	0	0	0	0	L	16-30
10/11	Panthers	S	6	3	3 0.0	0.0	0	0	0	0	0	0	0	1	0	0	0	0 0 0	0	0	0	0	L	16-23
10/18	at Vikings	S	6	4	2 0.0	0.0	0	0	0	0	0	0	0	0	0	0	0	000	0	0	0	0	W	40-23
10/25	Lions	S	6	3	3 0.0	0.0	0	0	0	0	0	0	0	0	0	0	0	0 0 0	0	0	0	0	L	22-23
10/29	at Panthers	S	1	1	0.0	0.0	0	0	0	0	0	0	0	0	0	0	0	000	0	0	0	0	W	25-17
11/08	Broncos	S	3	3	0.0	0.0	0	0	0	0	0	0	0	0	1	0	0	000	0	0	0	0	W	34-27
11/22	at Saints	P	2	2	0.0	0.0	0	0	0	0	0	0	0	0	0	0	0	000	0	0	0	0	L	9-24
11/29	Raiders	Р	3	2	1 0.0	0.0	0	0	0	0	0	0	0	0	0	0	0	0 0 0	0	0	0	0	W	43-6
12/06	Saints	P	0	0	0.0	0.0	0	0	0	0	0	0	0	0	0	0	0	10 1	0	0	0	0	L	16-21
12/13	at Chargers	P	0	0	0.0	0.0	0	0	0	0	0	0	0	0	0	0	0	000	0	0	0	0	L	17-20
12/20	Buccaneers	S	3	2	1 0.0	0.0	0	0	0	0	0	0	0	0	0	0	0	000	0	0	0	0	L	27-31
12/27	at Chiefs	S	9	7	2 0.0	0.0	0	0	0	0	0	0	0	1	0	0	0	000	0	0	0	0	L	14-17
01/03	at Buccaneers	S	5	4	1 0.0	0.0	0	0	0	0	0	0	0	0	0	0	0	0 0 0	0	0	0	0	L	27-44
2020 T	OTALS	13-9	50	37	13 0.0	0.0	0	0	0	0	0	0	0	3	1	0	0	101	0	0	0	0	4-12	

KENDALL SHEFFIELD'S 2019 GXG REGULAR-SEASON STATISTICS (FALCONS)

					TA	ACKLE	ES			INT	ERCE	PTI	ON:	5	FU	MBLE	S	5	Т		1	MIS	С		
DATE	OPPONENT	P/S	TK	S	A SK	YDS	TFL '	YDS Q	ВН	NO Y	ΏS	LG	TD	PD	FF	FR YI	DS	TK S	A F	F F	R	S	Α	W/L	SCORE
09/08	at Vikings	Р	0	0	0.0	0.0	0	0	0	0	0	0	0	0	0	0	0	0 0	0	0	О	0	0	L	12-28
09/15	Eagles	P	1	1	0.0	0.0	0	0	0	0	0	0	0	0	0	0	0	1 1	0	1	О	0	0	W	24-20
09/22	at Colts	Р	0	0	0.0	0.0	0	0	0	0	0	0	0	0	0	0	0	1 1	0 (0	О	0	0	L	24-27
09/29	Titans	P	1	1	0.0	0.0	0	0	0	0	0	0	0	0	0	0	0	0 0	0 (0	О	0	0	L	10-24
10/06	at Texans	Р	4	4	0.0	0.0	0	0	0	0	0	0	0	0	0	0	0	1 1	0	0	О	0	0	L	32-53
10/13	at Cardinals	S	4	2	2 0.0	0.0	0	0	0	0	0	0	0	0	0	0	0	0 0	0 (0	О	0	0	L	33-34
10/20	Rams	S	4	2	2 0.0	0.0	0	0	0	0	0	0	0	0	0	0	0	0 0	0	0	О	0	0	L	10-37
10/27	Seahawks	S	5	5	0.0	0.0	0	0	0	0	0	0	0	0	0	0	0	0 0	0 (0	О	0	0	L	20-27
11/10	at Saints	S	5	4	1 0.0	0.0	0	0	0	0	0	0	0	1	0	0	0	0 0	0 (0	О	0	0	W	26-9
11/17	at Panthers	S	4	0	4 0.0	0.0	0	0	0	0	0	0	0	0	0	0	0	0 0	0	0	О	0	0	W	29-3
11/24	Buccaneers	S	4	3	1 0.0	0.0	0	0	0	0	0	0	0	0	0	0	0	0 0	0 (0	О	0	0	L	22-35
11/28	Saints	S	3	1	2 0.0	0.0	0	0	0	0	0	0	0	1	0	0	0	0 0	0	0	О	0	0	L	18-26
12/08	Panthers	S	5	4	1 0.0	0.0	0	0	0	0	0	0	0	1	0	0	0	0 0	0 (0	О	0	0	W	40-20
12/15	at 49ers	S	1	1	0.0	0.0	0	0	0	0	0	0	0	0	0	0	0	0 0	0 (0	О	0	0	W	29-22
12/22	Jaguars	S	1	1	0.0	0.0	0	0	0	0	0	0	0	0	0	0	0	0 0	0	0	О	0	0	W	24-12
12/29	at Buccaneers	S	1	1	0.0	0.0	0	0	0	0	0	0	0	0	0	0	0	0 0	0 (0	О	0	0	W	28-22+
2019 T	OTALS	16-11	43	30	13 0.0	0.0	0	0	0	0	0	0	0	3	0	0	0	3 3	0	1	o	0	0	7-9	

^{+ -} Overtime



TUZAR SKIPPER

Outside Linebacker

E 5

BIRTHDATE 06/05/95

HEIGHT **6'3"**

WEIGHT 246 LBS NFL EXP.

1 VRS

ACQUIRED FA-'21

HOMETOWN

NORWICH, CONN.

TOLEDO

CAREER

- Has recorded seven total tackles (four solo), 0.5 sack and one fumble recovery in 10 career games (two starts).
- Tallied five total tackles (four solo) in four games (two starts) with Tennessee in 2020.
- Finished with two tackles, one fumble recovery and one special teams tackle in six games for the New York Giants in 2019.
- » Originally signed with the Pittsburgh Steelers following the 2019 NFL Draft.

COLLEGE

Played three seasons (2016-18) at the University of Toledo after transferring from Monroe College (2014-15) where he made second-team all-conference both seasons.

- Tallied 90 tackles, 13.5 tackles for loss, 9.5 sacks, three forced fumbles, two fumble recoveries and one blocked kirk for the Rockets
- As a senior in 2018, registered 60 tackles, 11 tackles for loss, a team-high 8.5 sacks, two forced fumbles and two fumble recoveries, earning third-team All-MAC honors.

PERSONAL

- » Attended Norwich (Conn.) Free Academy where he was a two-time allarea selection.
- » Made the Connecticut High School Coaches' Association Class LL allstate team twice.
- » Son of Lamont Williams and Shonte Skipper.
- Has three brothers, Patrick, Antonio, and Nathaniel, and one sister, Clarice

		TUZAR S	KIPP	ER	' S	N	IFL	REG	UL	AR S	SEA!	102	I DE	FE	NS	IVE	5	TA	TIS	TIC	5					
							Т	ACKL	ES			١N	ITERC	EPT	ION:	5	FL	JМВ	LES			ST			MIS	SC.
DATE	TEAM	GP	GS	TK	S	Α	TFL	YDS	SK	YDS	QBH	NO	YDS	LG	TD	PD	FF	FR	YDS	ΤK	S	Α	FF	FR	S	Α
2020	Titans	4	2	5	4	1	0	0	0.0	0.0	0	0	0	0	0	0	0	0	0	0	0	0	0	0	0	0
2019	Steelers	0	0	0	0	0	0	0	0.0	0.0	0	0	0	0	0	0	0	0	0	0	0	0	0	0	0	0
							We	nt fro	m N.	Y. Gia	nts to	Pitts	burgh													
2019	Giants	6	0	2	0	2	0	0	0.5	5.5	1	0	0	0	0	0	0	1	0	1	1	0	0	0	0	0
2019	TOTAL	6	0	2	0	2	0	0	0.5	5.5	1	0	0	0	0	0	0	- 1	0	- 1	1	0	0	0	0	0
NFL TO	TALS	10	2	7	4	3	0	0	0.5	5.5	1	0	0	0	0	0	0	1	0	1	1	0	0	0	0	0

TUZAR SKIPPER'S SINGLE-GAME HIGHS: DEFENSIVE

Total Tackles 4 vs. Cleveland Browns, Dec 06, 2020

1 at Jacksonville Jaguars, Dec 13, 2020 1 vs. Washington, Sep 29, 2019

...1 more at 1.

Sacks 0.5 vs. Washington, Sep 29, 2019

Fumble Recoveries 1 vs. Minnesota Vikings, Oct 06, 2019 Special Teams Tackles 1 vs. Arizona Cardinals, Oct 20, 2019

TUZAR SKIPPER'S 2020 GXG REGULAR-SEASON STATISTICS (TITANS)

				TACK	ES			INTE	RCE	PTIO	NS	FU	MBL	ES	S	Т		MIS	SC.		
DATE	OPPONENT	P/S	TK S A S			YDS (ЭВН								TK S /	\ FF	FR		_	W/L	SCORE
09/27	at Vikings							DIE) NO	T PLA	·Υ									W	31-30
10/13	Bills							DIE	NO	T PLA	·Υ									W	42-16
10/18	Texans							DIE	NO	T PLA	·Υ									W	42-36+
10/25	Steelers							DIE	NO	T PLA	·Υ									L	24-27
11/01	at Bengals							DIE	NO	T PLA	·Υ									L	20-31
11/08	Bears							DIE	NO	T PLA	·Υ									W	24-17
11/12	Colts							DIE	NO	T PLA	·Υ									L	17-34
11/22	at Ravens							PRAC	CTIC	E SQL	JAD									W	30-24+
11/29	at Colts	Р	0 0 0 0.	0.0	0	0	0	0	0	0 (0 (0	0	0	00	0 0	0	0	0	W	45-26
12/06	Browns	S	4 4 0 0.	0.0	0	0	0	0	0	0 (0 (0	0	0	00	0 0	0	0	0	L	35-41
12/13	at Jaguars							PRAC	CTIC	E SQL	JAD									W	31-10
12/20	Lions							PRAC	CTIC	E SQL	JAD									W	46-25
12/27	at Packers					PRA	CTIC	E SQL	JAD,	/INJU	RED	RES	ERVE							L	14-40
01/03	at Texans					PRA	CTIC	E SQL	JAD,	/INJU	RED	RES	ERVE							W	41-38
2020 T	OTALS	2-1	4 4 0 0.	0.0	0	0	0	0	0	0 (0 0	0	0	0	00	0 0	0	0	0	9-5	

^{+ -} Overtime

TUZAR SKIPPER'S 2019 GXG REGULA	AR-SEASON ST <i>A</i>	TISTICS	(STEEL	ERS/GIAI	NTS)
TACKLES	INTERCEPTIONS	FUMBLES	ST	MISC	

					IACKL	LJ			11111	LICL	-1 11	OIV	,	10	IVIDE	L		31			14112	, C		
DATE	OPPONENT	P/S	TK S	A Sk	YDS	TFL	YDS (QBH	NO Y	'DS	LG	TD I	PD	FF	FR `	YDS	TK S	A	FF	FR	S	Α	W/L	SCORE
09/08	at Patriots								DIE) NC	T PI	LAY											L	3-33
								Wen	t from	Ste	eler	s to	Gia	nts.										
09/15	Bills	Р	0 0	0.0	0.0	0	0	0	0	0	0	0	0	0	0	0	0 0	0	0	0	0	0	L	14-28
09/22	at Buccaneers	Р	10	1 0.0	0.0	0	0	0	0	0	0	0	0	0	0	0	0 0	0	0	0	0	0	W	32-31
09/29	Washington	P	10	1 0.5	5.5	0	0	1	0	0	0	0	0	0	0	0	0 0	0 (0	0	0	0	W	24-3
10/06	Vikings	P	0 0	0.0	0.0	0	0	0	0	0	0	0	0	0	1	0	0 0	0	0	0	0	0	L	10-28
10/10	at Patriots	Р	0 0	0.0	0.0	0	0	0	0	0	0	0	0	0	0	0	0 0	0 (0	0	0	0	L	14-35
10/20	Cardinals	P	0 0	0 0.0	0.0	0	0	0	0	0	0	0	0	0	0	0	1	1 0	0	0	0	0	L	21-27
10/27	at Lions								DIE) NC	T PI	LAY											L	26-31
11/04	Cowboys								DIE) NC	T PI	LAY											L	18-37
11/10	at Jets								DIE) NC	T PI	LAY											L	27-34
								Wen	t from	Gia	nts	to St	teel	ers.										
11/24	at Bengals								- 1	NAC	TIV	Έ											W	16-10
12/01	Browns								- 1	NAC	TIV	Έ											W	20-13
12/08	at Cardinals								- 1	NAC	CTIV	Έ											W	23-17
12/15	Bills								- 1	NAC	CTIV	Έ											L	10-17
12/22	at Jets								- 1	NAC	CTIV	Έ											L	10-16
12/29	at Ravens								II NO	NAC	TIVI	E LIS	Τ										L	10-28
2019 T	OTALS	6-0	2.0	2 0 5	5.5	0	0	1	0	0	0	0	o	0	1	0	1	۱ ۸	0	O	0	0	5-11	

TUZAR SKIPPER'S 2020 GXG POSTSEASON STATISTICS (TIT	ANSJ
---	------

																•				-		
				TAC	KLES			IN	TERC	EPTI	ONS	5	FUN	MBLES		S٦	Г		MIS	SC.		
DATE	OPPONENT	P/S	TK S A	SK YE	OS TFL	YDS	QBH	NO	YDS	LG	TD F	PD	FF F	R YD	S TK	SA	FF	FR	S	Α	W/L	SCORE
01/10	Ravens					PR.	ACTIO	CE SC	QUAD	/IN.	JURE	DF	RESE	RVE							L	13-20
2020 T	TOTALS		000	0.0 0	.O C	0	0	0	0	0	0	O	0	0	o o	0.0	0	O	0	O	0-1	



CAREER

- Served on the Falcons practice squad for the final 13 games of the 2020 season.
- Spent the 2019 season as a member of the New York Giants practice squad after being selected by the Giants in the seventh round of the 2019 NFL Draft.

COLLEGE

NFL TOTALS

- » Appeared in 49 games (42 starts) and started each game of his final three seasons at Syracuse.
- » Notched 107 total tackles (66 solo) with 32.5 tackles for loss, 9.5 sacks, five forced fumbles, three passes defensed one fumble recovery and one blocked kick.

- Earned All-ACC honorable mention as a senior in 2018 after tallying 24 total tackles (16 solo), eight tackles for loss,
 - 3.5 sacks and one forced fumble.

PERSONAL

- » Native of Crete, III. and attended Crete Monee High School.
- Attended Cypress Ridge High School.
- Led Crete Monee (III.) High School to the 2013 IHSA 6A state title.
- » Named all-conference in 2012 after leading the team to a 14-0 record and recording 61 tackles, 9.0 sacks and 3 forced fumbles.

0 0 0

0 0 0 0

TRANSACTIONS

- » Selected by the New York Giants in the seventh round of the 2019 NFL Draft.
- » Waived by the Giants on Aug. 31, 2019.
- » Signed to the Giants practice squad on Sept. 1, 2019.
- » Signed to the Giants active roster on Dec. 29, 2019.
- » Released by the Giants on Sept. 5, 2020.
- » Signed to the Buffalo Bills practice squad on Sept. 9, 2020.
- » Released from the Bills practice squad on Sept. 17, 2020.
- » Signed to the Atlanta Falcons practice squad on Sept. 23, 2020.

CHRIS SLAYTON'S NFL REGULAR SEASON DEFENSIVE STATISTICS **FUMBLES** MISC yds| sk| yds TK S A FF FR 2020 Bills 0 0 0 0 0 0 0.0 0.0 0 0 0 0 0 0 0 0 0 0 0 0 0 0 Went from Atlanta to Buffalo. 2020 Falcons Λ 0 0 0 0 0 0.0 0.0 TOTAL 0.0 0.0 0 Giants 0 0 0 0.0 0.0 0 0 0 0 0 0 0 0 0

0

0 0.0 0.0

0 0 0 0

ol

CHRIS SLAYTON'S 2020 GXG REGULAR-SEASON STATISTICS (BILLS/FALCONS)

		TACKLES INTERCEPTIONS FUMBLES ST MISC		
DATE	OPPONENT P/S	TK S A SK YDS TFL YDS QBH NO YDS LG TD PD FF FR YDS TK S A FF FR S A	W/L	SCORE
09/13	Jets	DID NOT PLAY	W	27-17
09/20	at Dolphins	2	W	31-28
09/27	Rams	2	W	35-32
10/04	at Raiders	2	W	30-23
10/13	at Titans	2	L	16-42
10/19	Chiefs	2	L	17-26
10/25	at Jets	2	W	18-10
11/01	Patriots	2	W	24-21
11/08	Seahawks	2	W	44-34
11/15	at Cardinals	2	L	30-32
		Went from Bills to Falcons.		
11/22	at Saints	PRACTICE SQUAD	L	9-24
		Went from Falcons to Bills.		
11/29	Chargers	2	W	27-17
12/07	at 49ers	2	W	34-24
12/13	Steelers	2	W	26-15
12/19	at Broncos	2	W	48-19
12/28	at Patriots	2	W	38-9
01/03	Dolphins	2	W	56-26
2020 T	OTALS		12 /	

CHRIS SLAYTON'S 2019 GXG REGULAR-SEASON STATISTICS (GIANTS)

		TACKLES	INTERCEPTIONS	FUMBLES	ST MISC		
DATE	OPPONENT P/S	TK S A SK YDS TFL YD	OS QBH NO YDS LG TD PD	FF FR YDS TK S	A FF FR S A	W/L	SCORE
09/08	at Cowboys		DID NOT PLAY			L	17-35
09/15	Bills		PRACTICE SQUAD			L	14-28
09/22	at Buccaneers		PRACTICE SQUAD			W	32-31
09/29	Washington		PRACTICE SQUAD			W	24-3
10/06	Vikings		PRACTICE SQUAD			L	10-28
10/10	at Patriots		PRACTICE SQUAD			L	14-35
10/20	Cardinals		NOT ON ROSTER			L	21-27
10/27	at Lions		NOT ON ROSTER			L	26-31
11/04	Cowboys		NOT ON ROSTER			L	18-37
11/10	at Jets		NOT ON ROSTER			L	27-34
11/24	at Bears		NOT ON ROSTER			L	14-19
12/01	Packers		NOT ON ROSTER			L	13-31
12/09	at Eagles		NOT ON ROSTER			L	17-23+
12/15	Dolphins		NOT ON ROSTER			W	36-20
12/22	at Washington		NOT ON ROSTER			W	41-35+
12/29	Eagles		NOT ON ROSTER			L	17-34
2019 T	OTALS	0 0 0 0.0 0.0 0	0 0 0 0 0 0	0 0 0 0 0	0 0 0 0 0	4-12	

^{+ -} Overtime



Fullback



BIRTHDATE 04/08/92

HEIGHT 6'N"

WEIGHT 240 LBS

NFL EXP 8 YRS

ACQUIRED FA '19

HOMETOWN

COVINA, CALIF.

SAN JOSE STATE

CAREER

- Has seen action in 95 games (20 starts) with 35 special teams tackles. Has 12 carries for 20 yards and 25 receptions for 141 yards.
- Recorded a career-high 11 receptions for 59 yards (5.4 avg.) and had four carries for seven yards in 16 games with eight starts in 2020.
- Appeared in all 16 games in 2019 and led the team with eight special teams tackles and two special teams forced
- Signed with the Dallas Cowboys as an undrafted free agent on May 11, 2014, and spent time on both the practice squad and active roster during the 2014 - 2015 seasons
- » During the 2016 season, he contributed to rookie running back Ezekiel Elliott winning the NFL rushing title, while finishing his first season as a fullback with two carries for five yards and three receptions for 20 receiving yards.
- After four seasons with the Cowboys, Smith signed with the Oakland Raiders on March 15, 2018.
- Played in all 16 games and made three starts for the Raiders in 2018.

COLLEGE

- » Four-vear starter at linebacker.
- » Appeared in 49 games with 45 starts.
- » Four-time All-Conference linebacker; Western Athletic Conference (WAC) Freshman of the Year; 2010 Academic All-WEC honoree; 2011 San Jose State University Scholar-Athlete.
- Finished his career ninth in NCAA Division I Football Bowl Subdivision (FBS) history and second on the San Jose State list with 476 tackles.
- » First Spartan in five years with back-to-back seasons (2010 and 2011) with 100 or more tackles; 23 games with 10 or more tackles; set the San Jose State career record for forced fumbles (8).
- » Played in the 2014 Medal of Honor All-Star Game in Charleson, SC

PERSONAL

- » Communication Studies Major at San Jose State.
- » Attended Charter Oak High School in Covina, California.

IN THE COMMUNITY

Giving Back

- In his first season with the Falcons in 2019, Smith participated in First Down for Fighters, an event to honor cancer survivors and fighters for their battle and all they do to give back to their community.
- Last year, Smith also visited the Davis Middle School football team in Flowery Branch, Ga. and spoke with the team about the importance of character and teamwork.
- As part of the Falcons' Hometown Huddle in 2019, Smith visited Children's Healthcare of Atlanta Scottish Rite, where players interacted with patients and their families.

TRANSACTIONS

- Signed with the Dallas Cowboys as an undrafted free agent on May 11, 2014.
- Entered the 2018 offseason as a restricted free agent.
- Signed with the Oakland Raiders on March 15, 2018; released on August 31, 2019.
- Signed with the Atlanta Falcons on September 2, 2019.

KEITH SMITH'S NFL REGULAR SEASON RUSHING/RECEIVING STATISTICS

							RE	CEIVING					
DATE	TEAM	GP	GS	NO.	YDS.	AVG.	LG	TD	NO.	YDS.	AVG.	LG	TD
2020	Falcons	16	8	4	7	1.8	3	0	11	59	5.4	13	0
2019	Falcons	16	5	5	8	1.6	3	0	1	13	13.0	13	0
2018	Raiders	16	3	1	0	0.0	0	0	5	23	4.6	8	0
2017	Cowboys	16	3	0	0	0.0	0	0	5	26	5.2	12	0
2016	Cowboys	16	1	2	5	2.5	3	0	3	20	6.7	14	0
2015	Cowboys	5	0	0	0	0.0	0	0	0	0	0.0	0	0
2014	Cowboys	10	0	0	0	0.0	0	0	0	0	0.0	0	0
NFL TO	TALS	95	20	12	20	1.7	3	0	25	141	5.6	14	0

KEITH SMITH'S NFL POSTSEASON RUSHING/RECEIVING STATISTICS

					RU:	SHING				REC	EIVING		
DATE	TEAM	GP	GS	NO.	YDS.	AVG.	LG	TD	NO.	YDS.	AVG.	LG	TD
2016	Cowboys	1	0	0	0	0.0	0	0	0	0	0.0	0	0
2014	Cowboys	0	0	0	0	0.0	0	0	0	0	0.0	0	0
NFL TO	TALS	1	0	0	0	0.0	0	0	0	0	0.0	0	0

KEITH SMITH'S NFL REGULAR SEASON RETURN STATISTICS

			KICKOFI	RETURNS					PUNT RETU	JRNS		
DATE	TEAM	RET.	YDS.	AVG.	LG	TD	NO.	FC	YDS.	AVG.	LG	TD
2020	Falcons	0	0	0.0	0	0	0	0	0	0.0	0	0
2019	Falcons	0	0	0.0	0	0	0	0	0	0.0	0	0
2018	Raiders	0	0	0.0	0	0	0	0	0	0.0	0	0
2017	Cowboys	0	0	0.0	0	0	0	0	0	0.0	0	0
2016	Cowboys	0	0	0.0	0	0	0	0	0	0.0	0	0
2015	Cowboys	0	0	0.0	0	0	0	0	0	0.0	0	0
2014	Cowboys	0	0	0.0	0	0	0	0	0	0.0	0	0
NFL TO	TALS	0	0	0.0	0	0	0	0	0	0.0	0	0

KEITH SMITH'S NFL POSTSEASON RETURN STATISTICS

			KICKOFF	RETURNS					PUNT RETU	JRNS		
DATE	TEAM	RET.	YDS.	AVG.	LG	TD	NO.	FC	YDS.	AVG.	LG	TD
2016	Cowboys	0	0	0.0	0	0	0	0	0	0.0	0	0
2014	Cowboys	0	0	0.0	0	0	0	0	0	0.0	0	0
NFL TO	OTALS	0	0	0.0	0	0	0	0	0	0.0	0	0

KEITH SMITH'S SINGLE-GAME HIGHS: RUSHING/RECEIVING

Rush Attempts 2 vs. New Orleans Saints, Nov 28, 2019 1 at Los Angeles Chargers, Dec 13, 2020 1 vs. Denver Broncos, Nov 08, 2020

...8 more at 1.

Rushing Yards 4 vs. New Orleans Saints, Nov 28, 2019 3 at Los Angeles Chargers, Dec 13, 2020 3 at Carolina Panthers, Nov 17, 2019

...1 more at 3.

Longest Runs 3 at Los Angeles Chargers, Dec 13, 2020

3 vs. New Orleans Saints, Nov 28, 2019 ...2 more at 3.

Receptions

3 vs. Tampa Bay Buccaneers, Dec 20, 2020 2 at Kansas City Chiefs, Dec 27, 2020 2 at Denver Broncos, Sep 16, 2018

...1 more at 2.

Receiving Yards

Longest Receptions

All-Purpose Yards

16 at San Francisco 49ers, Oct 02, 2016 14 at Kansas City Chiefs, Dec 27, 2020

Special Teams Tackles 3 vs. Carolina Panthers, Oct 11, 2020

3 at Carolina Panthers, Nov 17, 2019 2 vs. Denver Broncos, Dec 24, 2018

32 vs. Tampa Bay Buccaneers, Dec 20, 2020

13 vs. Tampa Bay Buccaneers, Dec 20, 2020

32 vs. Tampa Bay Buccaneers, Dec 20, 2020

14 at Kansas City Chiefs, Dec 27, 2020

14 at San Francisco 49ers, Oct 02, 2016

14 at San Francisco 49ers, Oct 02, 2016

13 vs. Jacksonville Jaguars, Dec 22, 2019

...4 more at 2.

KEITH SMITH'S 2020 GXG REGULAR-SEASON STATISTICS (FALCONS)

				RUS	HING				RECE	IVING				
DATE	OPPONENT	P/S	NO.	YDS.	AVG.	LG	TD	NO.	YDS.	AVG.	LG	TD	W/L	SCORE
09/13	Seahawks	S	0	0	0.0	0	0	0	0	0.0	0	0	L	25-38
09/20	at Cowboys	S	1	2	2.0	2	0	1	1	1.0	1	0	L	39-40
09/27	Bears	S	0	0	0.0	0	0	1	3	3.0	3	0	L	26-30
10/05	at Packers	S	0	0	0.0	0	0	1	4	4.0	4	0	L	16-30
10/11	Panthers	Р	1	1	1.0	1	0	0	0	0.0	0	0	L	16-23
10/18	at Vikings	Р	0	0	0.0	0	0	1	3	3.0	3	0	W	40-23
10/25	Lions	Р	0	0	0.0	0	0	0	0	0.0	0	0	L	22-23
10/29	at Panthers	Р	0	0	0.0	0	0	0	0	0.0	0	0	W	25-17
11/08	Broncos	Р	1	1	1.0	1	0	0	0	0.0	0	0	W	34-27
11/22	at Saints	Р	0	0	0.0	0	0	1	4	4.0	4	0	L	9-24
11/29	Raiders	S	0	0	0.0	0	0	0	0	0.0	0	0	W	43-6
12/06	Saints	Р	0	0	0.0	0	0	0	0	0.0	0	0	L	16-21
12/13	at Chargers	Р	1	3	3.0	3	0	1	-2	-2.0	-2	0	L	17-20
12/20	Buccaneers	S	0	0	0.0	0	0	3	32	10.7	13	0	L	27-31
12/27	at Chiefs	S	0	0	0.0	0	0	2	14	7.0	7	0	L	14-17
01/03	at Buccaneers	S	0	0	0.0	0	0	0	0	0.0	0	0	L	27-44
2020 T	OTALS	16-8	4	7	1.8	3	0	11	59	5.4	13	0	4-12	

KEITH SMITH'S 2019 GXG REGULAR-SEASON STATISTICS (FALCONS)
--

				RUS	SHING									
DATE	OPPONENT	P/S	NO.	YDS.	AVG.	LG	TD	NO.	YDS.	AVG.	LG	TD	W/L	SCORE
09/08	at Vikings	Р	0	0	0.0	0	0	0	0	0.0	0	0	L	12-28
09/15	Eagles	Р	0	0	0.0	0	0	0	0	0.0	0	0	W	24-20
09/22	at Colts	Р	0	0	0.0	0	0	0	0	0.0	0	0	L	24-27
09/29	Titans	Р	0	0	0.0	0	0	0	0	0.0	0	0	L	10-24
10/06	at Texans	Р	0	0	0.0	0	0	0	0	0.0	0	0	L	32-53
10/13	at Cardinals	Р	1	2	2.0	2	0	0	0	0.0	0	0	L	33-34
10/20	Rams	S	0	0	0.0	0	0	0	0	0.0	0	0	L	10-37
10/27	Seahawks	S	0	0	0.0	0	0	0	0	0.0	0	0	L	20-27
11/10	at Saints	Р	0	0	0.0	0	0	0	0	0.0	0	0	W	26-9
11/17	at Panthers	S	1	3	3.0	3	0	0	0	0.0	0	0	W	29-3
11/24	Buccaneers	Р	0	0	0.0	0	0	0	0	0.0	0	0	L	22-35
11/28	Saints	S	2	4	2.0	3	0	0	0	0.0	0	0	L	18-26
12/08	Panthers	Р	0	0	0.0	0	0	0	0	0.0	0	0	W	40-20
12/15	at 49ers	S	0	0	0.0	0	0	0	0	0.0	0	0	W	29-22
12/22	Jaguars	Р	0	0	0.0	0	0	1	13	13.0	13	0	W	24-12
12/29	at Buccaneers	Р	1	-1	-1.0	-1	0	0	0	0.0	0	0	W	28-22+
2019 T	OTALS	16-5	5	8	1.6	3	0	1	13	13.0	13	0	7-9	

+ - Overtime

KEITH SMITH'S 2018 GXG REGULAR-SEASON STATISTICS (RAIDERS)

			RUSHING NO YDS AVG LG TI						RECI	EIVING				
DATE	OPPONENT	P/S	NO.	YDS.	AVG.	LG	TD	NO.	YDS.	AVG.	LG	TD V	V/L	SCORE
09/10	Rams	Р	0	0	0.0	0	0	0	0	0.0	0	0	L	13-33
09/16	at Broncos	Р	0	0	0.0	0	0	2	12	6.0	7	0	L	19-20
09/23	at Dolphins	Р	1	0	0.0	0	0	1	2	2.0	2	0	L	20-28
09/30	Browns	Р	0	0	0.0	0	0	0	0	0.0	0	0 '	W	45-42+
10/07	at Chargers	S	0	0	0.0	0	0	0	0	0.0	0	0	L	10-26
10/14	Seahawks	Р	0	0	0.0	0	0	0	0	0.0	0	0	L	3-27
10/28	Colts	S	0	0	0.0	0	0	1	8	8.0	8	0	L	28-42
11/01	at 49ers	Р	0	0	0.0	0	0	0	0	0.0	0	0	L	3-34
11/11	Chargers	Р	0	0	0.0	0	0	0	0	0.0	0	0	L	6-20
11/18	at Cardinals	S	0	0	0.0	0	0	0	0	0.0	0	0 '	W	23-21
11/25	at Ravens	Р	0	0	0.0	0	0	0	0	0.0	0	0	L	17-34
12/02	Chiefs	Р	0	0	0.0	0	0	0	0	0.0	0	0	L	33-40
12/09	Steelers	Р	0	0	0.0	0	0	0	0	0.0	0	0 '	W	24-21
12/16	at Bengals	Р	0	0	0.0	0	0	0	0	0.0	0	0	L	16-30
12/24	Broncos	Р	0	0	0.0	0	0	1	1	1.0	1	0 '	W	27-14
12/30	at Chiefs	Р	0	0	0.0	0	0	0	0	0.0	0	0	L	3-35
2018 T	OTALS	16-3	1	0	0.0	0	0	5	23	4.6	8	0 4	-12	

+ - Overtime



CAREER

Spent four seasons with the Bills (2011-14) then played four seasons with the Raiders (2015-18). He returned to Buffalo in 2019 where he spent the last two seasons. The 11-year vet has played in 133 games, totaling 64 receptions for 458 yards and 10 receiving

COLLEGE

As a full-time starter in 2010, Smith finished the year with career highs in receiving yards, receptions, and touchdowns. He also was named to the Conference USA All-Academic team and invited to the Senior Bowl.

A preseason All-Conference USA selection at tight end as a redshirt junior in 2009, he was nominated for the Allstate Good Works Team.

PERSONAL

His father, Daryle, played on the offensive line at the University of Tennessee and spent six years in the National Football League playing with the Cowboys, Browns, and Eagles before spending four years in the CFL.

He and his wife. Alisha, have four children.

Earned degrees in psychology and criminal justice while at Marshall. He excelled at both football and basketball during his time at Powell High School.

TRANSACTIONS

Originally selected in the fifth round (159th overall) by the New England Patriots of the 2011 NFL Draft.

Claimed off of waivers by the Buffalo Bills on September 4, 2011.

Signed a three-year contract with the Oakland Raiders on March 10, 2015.

Re-signed by the Raiders on March 14, 2018.

Signed a three-year contract with the Buffalo Bills on May 13, 2019.

	LEE	SMITH'S	S NFL	. REGUL	.AR SE	ASON R	USHII	NG/RE	CEIVIN	IG STA	TISTICS		
					REC	EIVING				RU:	SHING		
DATE	TEAM	GP	GS	NO.	YDS.	AVG.	LG	TD	NO.	YDS.	AVG.	LG	TD
2020	Bills	10	2	4	35	8.8	27	2	0	0	0.0	0	0
2019	Bills	16	5	4	31	7.8	9	1	0	0	0.0	0	0
2018	Raiders	16	4	10	73	7.3	30	3	0	0	0.0	0	0
2017	Raiders	16	9	8	76	9.5	21	0	0	0	0.0	0	0
2016	Raiders	4	4	6	29	4.8	12	0	0	0	0.0	0	0
2015	Raiders	15	15	12	70	5.8	17	1	0	0	0.0	0	0
2014	Bills	14	10	7	42	6.0	18	1	0	0	0.0	0	0
2013	Bills	16	14	5	78	15.6	28	0	0	0	0.0	0	0
2012	Bills	16	7	4	13	3.3	5	2	0	0	0.0	0	0
2011	Bills	10	3	4	11	2.8	6	0	0	0	0.0	0	0
NFL TO	TALS	133	73	64	458	7.2	30	10	0	0	0.0	0	0

LEE SMITH'S NFL POSTSEASON RUSHING/RECEIVING STATISTICS

	RECEIVING									RU	ISHING		
DATE	TEAM	GP	GS	NO.	YDS.	AVG.	LG	TD	NO.	YDS.	AVG.	LG	TD
2020	Bills	3	1	0	0	0.0	0	0	0	0	0.0	0	0
2019	Bills	1	0	1	8	8.0	8	0	0	0	0.0	0	0
NFL TO	OTALS	4	1	1	8	8.0	8	0	0	0	0.0	0	0

LEE SMITH'S N	IFL REGULAR SEASON R	FTURN STATISTICS

			KICKO	FF RETURN	S			0 0 0 0.0 0 0							
DATE	TEAM	RET.	YDS.	AVG.	LG	TD	NO.	FC	YDS.	AVG.	LG	TD			
2020	Bills	0	0	0.0	0	0	0	0	0	0.0	0	0			
2019	Bills	0	0	0.0	0	0	0	0	0	0.0	0	0			
2018	Raiders	0	0	0.0	0	0	0	0	0	0.0	0	0			
2017	Raiders	0	0	0.0	0	0	0	0	0	0.0	0	0			
2016	Raiders	0	0	0.0	0	0	0	0	0	0.0	0	0			
2015	Raiders	1	8	8.0	8	0	0	0	0	0.0	0	0			
2014	Bills	0	0	0.0	0	0	0	0	0	0.0	0	0			
2013	Bills	0	0	0.0	0	0	0	0	0	0.0	0	0			
2012	Bills	1	0	0.0	0	0	0	0	0	0.0	0	0			
2011	Bills	0	0	0.0	0	0	0	0	0	0.0	0	0			
NFL TC	TALS	2	8	4.0	8	0	0	0	0	0.0	0	0			

LEE SMITH'S NFL POSTSEASON RETURN STATISTICS

			KICKO	FF RETURN	S				PUNT RE	TURNS		
DATE	TEAM	RET.	YDS.	AVG.	LG	TD	NO.	FC	YDS.	AVG.	LG	TD
2020	Bills	0	0	0.0	0	0	0	0	0	0.0	0	0
2019	Bills	0	0	0.0	0	0	0	0	0	0.0	0	0
NFL TO	TALS	0	0	0.0	0	0	0	0	0	0.0	0	0

LEE SMITH'S SINGLE-GAME HIGHS: RUSHING/RECEIVING

Receptions 4 vs. Atlanta Falcons, Sep 18, 2016

3 vs. Cleveland Browns, Sep 30, 2018 3 vs. Tennessee Titans, Dec 04, 2011 39 at Baltimore Ravens, Nov 25, 2018

Receiving Yards 31 at New England Patriots, Dec 28, 2020

28 vs. Baltimore Ravens, Sep 29, 2013 Longest Receptions 30 at Baltimore Ravens, Nov 25, 2018

28 vs. Baltimore Ravens, Sep 29, 2013

27 at New England Patriots, Dec 28, 2020 Most TDs

Receiving TDs 1 at New England Patriots, Dec 28, 2020 1 vs. Los Angeles Rams, Sep 27, 2020

...8 more at 1.

All-Purpose Yards 39 at Baltimore Ravens, Nov 25, 2018 31 at New England Patriots, Dec 28, 2020 28 vs. Baltimore Ravens, Sep 29, 2013

Kickoff Returns 1 vs. Cincinnati Bengals, Sep 13, 2015

1 at Arizona Cardinals, Oct 14, 2012

Kickoff Return Yards 8 vs. Cincinnati Bengals, Sep 13, 2015 Longest Kickoff Return 8 vs. Cincinnati Bengals, Sep 13, 2015

Special Teams Tackles 1 at Kansas City Chiefs, Dec 30, 2018 1 at New York Giants, Oct 16, 2011

...1 more at 1. Miscellaneous Tackles 1 vs. New England Patriots, Sep 29, 2019

1 at New York Jets, Sep 08, 2019

...6 more at 1. 1 at New England Patriots, Dec 28,

2020

1 vs. Los Angeles Rams, Sep 27, 2020 ...8 more at 1.

LEE SMITH'S SINGLE-GAME HIGHS - POSTSEASON: RECEIVING

Receptions 1 at Houston Texans, Jan 04, 2020 Receiving Yards 8 at Houston Texans, Jan 04, 2020 Longest Receptions 8 at Houston Texans, Jan 04, 2020 All-Purpose Yards 8 at Houston Texans, Jan 04, 2020

LEE SMITH'S 2020 GXG REGULAR-SEASON STATISTICS (BILLS)

				RECE	EIVING				RUS	HING				
DATE	OPPONENT	P/S	NO.	YDS.	AVG.	LG	TD	NO.	YDS.	AVG.	LG	TD	W/L	SCORE
09/13	Jets					ON	INACTI'	VE LIST					W	27-17
09/20	at Dolphins					ON	INACTI'	VE LIST					W	31-28
09/27	Rams	Р	1	1	1.0	1t	1	0	0	0.0	0	0	W	35-32
10/04	at Raiders					ON	INACTI'	VE LIST					W	30-23
10/13	at Titans					ON	INACTI'	VE LIST					L	16-42
10/19	Chiefs	P	0	0	0.0	0	0	0	0	0.0	0	0	L	17-26
10/25	at Jets					D	ID NOT	PLAY					W	18-10
11/01	Patriots	P	0	0	0.0	0	0	0	0	0.0	0	0	W	24-21
11/08	Seahawks					ON	INACTI'	VE LIST					W	44-34
11/15	at Cardinals	P	0	0	0.0	0	0	0	0	0.0	0	0	L	30-32
11/29	Chargers	Р	1	3	3.0	3	0	0	0	0.0	0	0	W	27-17
12/07	at 49ers	P	0	0	0.0	0	0	0	0	0.0	0	0	W	34-24
12/13	Steelers	P	0	0	0.0	0	0	0	0	0.0	0	0	W	26-15
12/19	at Broncos	P	0	0	0.0	0	0	0	0	0.0	0	0	W	48-19
12/28	at Patriots	S	2	31	15.5	27	1	0	0	0.0	0	0	W	38-9
01/03	Dolphins	S	0	0	0.0	0	0	0	0	0.0	0	0	W	56-26
2020 T	OTALS	10-2	4	35	8.8	27	2	0	0	0.0	0	0	13-3	

		LEE SMI	ITH'S 2	019 G)	(G REG	ULAI	₹-SE <i>l</i>	ASON S	STATIS	TICS (BILLS	5)		
				RECI	EIVING				RUS	HING				
DATE	OPPONENT	Γ P/S	NO.	YDS.	AVG.	LG	TD	NO.	YDS.	AVG.	LG	TD	W/L	SCORE
09/08	at Jets	S	0	0	0.0	0	0	0	0	0.0	0	0	W	17-16
09/15	at Giants	S	1	8	8.0	8	0	0	0	0.0	0	0	W	28-14
09/22	Bengals	S	0	0	0.0	0	0	0	0	0.0	0	0	W	21-17
09/29	Patriots	P	0	0	0.0	0	0	0	0	0.0	0	0	L	10-16
10/06	at Titans	P	1	8	8.0	8t	1	0	0	0.0	0	0	W	14-7
10/20	Dolphins	Р	1	9	9.0	9	0	0	0	0.0	0	0	W	31-21
10/27	Eagles	S	1	6	6.0	6	0	0	0	0.0	0	0	L	13-31
11/03	Washington	n P	0	0	0.0	0	0	0	0	0.0	0	0	W	24-9
11/10	at Browns	S	0	0	0.0	0	0	0	0	0.0	0	0	L	16-19
11/17	at Dolphins	Р	0	0	0.0	0	0	0	0	0.0	0	0	W	37-20
11/24	Broncos	P	0	0	0.0	0	0	0	0	0.0	0	0	W	20-3
11/28	at Cowboys	P P	0	0	0.0	0	0	0	0	0.0	0	0	W	26-15
12/08	Ravens	Р	0	0	0.0	0	0	0	0	0.0	0	0	L	17-24
12/15	at Steelers	P	0	0	0.0	0	0	0	0	0.0	0	0	W	17-10
12/21	at Patriots	P	0	0	0.0	0	0	0	0	0.0	0	0	L	17-24
12/29	Jets	P	0	0	0.0	0	0	0	0	0.0	0	0	L	6-13
2019 T	OTALS	16-5	4	31	7.8	9	1	0	0	0.0	0	0	10-6	

	LEE	SMIT	'H'S 201	18 GX6	REGU	LAR-	SEAS	ON ST	ATIST	ICS (R	AIDEI	RS)		
				REC	EIVING				RUS	HING				
DATE	OPPONENT	P/S	NO.	YDS.	AVG.	LG	TD	NO.	YDS.	AVG.	LG	TD	W/L	SCORE
09/10	Rams	Р	0	0	0.0	0	0	0	0	0.0	0	0	L	13-33
09/16	at Broncos	Р	0	0	0.0	0	0	0	0	0.0	0	0	L	19-20
09/23	at Dolphins	Р	0	0	0.0	0	0	0	0	0.0	0	0	L	20-28
09/30	Browns	S	3	23	7.7	10	0	0	0	0.0	0	0	W	45-42+
10/07	at Chargers	Р	0	0	0.0	0	0	0	0	0.0	0	0	L	10-26
10/14	Seahawks	S	0	0	0.0	0	0	0	0	0.0	0	0	L	3-27
10/28	Colts	S	0	0	0.0	0	0	0	0	0.0	0	0	L	28-42
11/01	at 49ers	Р	0	0	0.0	0	0	0	0	0.0	0	0	L	3-34
11/11	Chargers	P	0	0	0.0	0	0	0	0	0.0	0	0	L	6-20
11/18	at Cardinals	S	2	6	3.0	4	0	0	0	0.0	0	0	W	23-21
11/25	at Ravens	P	2	39	19.5	30	0	0	0	0.0	0	0	L	17-34
12/02	Chiefs	P	1	1	1.0	1t	1	0	0	0.0	0	0	L	33-40
12/09	Steelers	P	1	3	3.0	3t	1	0	0	0.0	0	0	W	24-21
12/16	at Bengals	Р	1	1	1.0	1t	1	0	0	0.0	0	0	L	16-30
12/24	Broncos	P	0	0	0.0	0	0	0	0	0.0	0	0	W	27-14
12/30	at Chiefs	Р	0	0	0.0	0	0	0	0	0.0	0	0	L	3-35
2018 T	OTALS	16-4	10	73	7.3	30	3	0	0	0.0	0	0	4-12	
+ - Over	time													

LEE SMITH'S 2020 GXG POSTSEASON STATISTICS (BILLS) RECEIVING RUSHING OPPONENT P/S NO AVG LG TD NΟ AVG LG TD W/L 0 0 0.0 0 0 0 0 0.0 0 0 W 01/09 Colts S Р 0 n იი O n 0 O 0.0 0 Ω W 17-3 01/16 Ravens 01/24 at Chiefs Þ 0 0.0 0 0 0 0 0 24-38 Ω 0.0 Ω 2020 TOTALS 0.0 0 0.0 0 2-1 LEE SMITH'S 2019 GXG POSTSEASON STATISTICS (BILLS) RECEIVING RUSHING DATE OPPONENT P/S AVG LG TD NO. AVG. LG TD W/L SCORE NΩ 01/04 at Texans Р 8.0 0.0 0 I 19-22+ R Q Λ Λ Λ Λ 2019 TOTALS <u>-</u>೧ 0.0 0 0 0-1 + - Overtime



CAREER

Has appeared in 45 career games with nine starts over five NFL seasons.

ELKHART, IND.

- » Appeared in nine games in 2020 during his first season with the Chicago Bears.
- » Missed the 2019 season due to injury.
- » Appeared in 13 games with two starts at right tackle for the Green Bay Packers in 2018.
- » Played in seven games with five starts at right tackle for the Packers in 2017.
- » Appeared in all 16 games with two starts at right guard as a rookie for the Packers in 2016. Also, played 30 snaps at right guard and right tackle in the NFC Championship Game against the Falcons.

COLLEGE

» Played four seasons (2012-15) at the University of Indiana.

INDIANA

- Appeared in 48 games (47 starts) over four seasons for the Hoosiers.
- Earned first-team All-America honors by the Football Writers Association of America as a senior in 2015.

PERSONAL

- » Native of Elkhart, Ind. and played tackle, tight end, defensive end and long snapper at Concord High School in Elkhart, Ind.
- Earned Class 5A all-state honors (defensive line) by the Associated Press.
- » Also lettered four years in both basketball and lacrosse and two years in track and field.

TRANSACTIONS

- » Originally selected by the Green Bay Packers in the second round (48th overall) of the 2016 NFL Draft.
- » Signed by the Chicago Bears as an unrestricted free agency on April 17, 2020.
- » Signed by the Atlanta Falcons on July 27, 2021.

		JAS	ON SI	PRIGGS' NFL REGULAR SEASON STATISTICS
DATE	TEAM	GP	GS	
2020	Bears	9	0	
2019	Packers	0	0	
2018	Packers	13	2	
2017	Packers	7	5	
2016	Packers	16	2	
NFL TC	TALS	45	9	

JASON SPRIGGS' NFL POSTSEASON STATISTICS

DATE	TEAM	GP	GS
2020	Bears	1	0
2019	Packers	0	0
2016	Packers	3	0
NFL TC	TALS	4	0

	JAS	DN SPI	RIGGS' 2020 GXG REGULAR-SEASON STATISTICS (BEARS)	
DATE	OPPONENT	P/S		W/L	SCORE
09/13	at Lions	Р		W	27-23
09/20	Giants		DID NOT PLAY (NON-INJURY)	W	17-13
09/27	at Falcons		DID NOT PLAY (NON-INJURY)	W	30-26
10/04	Colts		DID NOT PLAY (NON-INJURY)	L	11-19
10/08	Buccaneers	Р		W	20-19
10/18	at Panthers		DID NOT PLAY (NON-INJURY)	W	23-16
10/26	at Rams		DID NOT PLAY (NON-INJURY)	L	10-24
11/01	Saints	Р		L	23-26+
11/08	at Titans		RESERVE/COVID-19	L	17-24
11/16	Vikings		DID NOT PLAY (NON-INJURY)	L	13-19
11/29	at Packers	Р		L	25-41
12/06	Lions	Р		L	30-34
12/13	Texans	Р		W	36-7
12/20	at Vikings	Р		W	33-27
12/27	at Jaguars	Р		W	41-17
01/03	Packers	Р		L	16-35
2020 T	OTALS	9-0		8-8	

+ - Overtime

2019 TOTALS

	JASON SI	RIGGS' 2019 GXG REGULAR-SEASON STATISTICS (PACKER	S)	
DATE	OPPONENT P/		W/L	SCORE
09/05	at Bears	DID NOT PLAY	W	10-3
09/15	Vikings	INJURED RESERVE	W	21-16
09/22	Broncos	INJURED RESERVE	W	27-16
09/26	Eagles	INJURED RESERVE	L	27-34
10/06	at Cowboys	INJURED RESERVE	W	34-24
10/14	Lions	INJURED RESERVE	W	23-22
10/20	Raiders	INJURED RESERVE	W	42-24
10/27	at Chiefs	INJURED RESERVE	W	31-24
11/03	at Chargers	INJURED RESERVE	L	11-26
11/10	Panthers	INJURED RESERVE	W	24-16
11/24	at 49ers	INJURED RESERVE	L	8-37
12/01	at Giants	INJURED RESERVE	W	31-13
12/08	Washington	INJURED RESERVE	W	20-15
12/15	Bears	INJURED RESERVE	W	21-13
12/23	at Vikings	INJURED RESERVE	W	23-10
12/29	at Lions	INJURED RESERVE	W	23-20

0-0

JASON SPRIGGS' 2018 GXG REGULAR-SEASON STATISTICS (PACKERS)

DATE	OPPONENT	P/S		VV/L/	SCORE
09/09	Bears	P		W	24-23
09/16	Vikings	P		T	29-29
09/23	at Washington	P		L	17-31
09/30	Bills	Р		W	22-0
10/07	at Lions	P		L	23-31
10/15	49ers		INACTIVE	W	33-30
10/28	at Rams	P		L	27-29
11/04	at Patriots	P		L	17-31
11/11	Dolphins	P		W	31-12
11/15	at Seahawks	Р		L	24-27
11/25	at Vikings	P		L	17-24
12/02	Cardinals	Р		L	17-20
12/09	Falcons	S		W	34-20
12/16	at Bears	S		L	17-24
12/23	at Jets		INACTIVE	W	44-38+
12/30	Lions		ON INACTIVE LIST	L	0-31
2018 T	OTALS	13-2		6-9-1	

+ - Overtime	+	-	O۷	er	tir	ne
--------------	---	---	----	----	-----	----

JA	SON S	SPRIGGS' 2020 GXG POSTSEASON STATISTICS (BEARS)		
DATE OPPONENT	P/S		W/L	SCORE
01/10 at Saints	Р		L	9-21
2020 TOTALS	1-0		0-1	
JA!	SON SI	PRIGGS' 2019 GXG POSTSEASON STATISTICS (PACKERS)		
DATE OPPONENT	P/S		W/L	SCORE
01/12 Seahawks		INJURED RESERVE	W	28-23
01/19 at 49ers		INJURED RESERVE	L	20-37
2019 TOTALS	0-0		1-1	



CAREER

- Originally signed by the Arizona Cardinals following the 2019 NFL Draft.
- » Spent time with the Cardinals, 49ers and Cowboys but has not appeared in an NFL game.
- » Served as a member of the Cowboys' practice squad for the final 12 weeks of the 2020 season.

COLLEGE

» Played three seasons (2016-18) at the University of North Carolina in Chapel Hill, N.C.

Appeared in 26 games (13 starts) over three seasons, including 10 starts at left tackle as a junior in 2018.

PERSONAL

- » Attended First Coast High School in Jacksonville, Fla.
- Rated the No. 3 offensive tackle in Florida by the Jacksonville Times-Uniion.
- » Helped lead First Coast to a combined record of 56-5 over four seasons in high school.
- » Son of Eleanor and William Sweet Jr.
- » Majored in communication.

	WILLIAM SWEET'S NFL REGULAR SEASON STATISTICS										
DATE	TEAM	GP	GS								
2020	Cowboys	0	0								
				Went from San Francisco to Dallas.							
2020	49ers	0	0								
2020	TOTAL	0	0								
2019	Cardinals	0	0								
NEL TO	TAIC		0								

WILLIAM EWEET'S 2020 GYG DEGILLAD GEASON STATISTICS (AGEDS/COWDOYS)

DATE	OPPONENT P/S		W/L	SCORE
09/13	Cardinals	DID NOT PLAY	L	20-24
		Went from 49ers to Cowboys.		
10/11	Giants	PRACTICE SQUAD	W	37-34
10/19	Cardinals	PRACTICE SQUAD	L	10-38
10/25	at Washington	PRACTICE SQUAD	L	3-25
11/01	at Eagles	PRACTICE SQUAD	L	9-23
11/08	Steelers	PRACTICE SQUAD	L	19-24
11/22	at Vikings	PRACTICE SQUAD	W	31-28
11/26	Washington	PRACTICE SQUAD	L	16-41
12/08	at Ravens	PRACTICE SQUAD	L	17-34
12/13	at Bengals	PRACTICE SQUAD	W	30-7
12/20	49ers	PRACTICE SQUAD	W	41-33
12/27	Eagles	PRACTICE SQUAD	W	37-17
01/03	at Giants	PRACTICE SQUAD	L	19-23
2020 T	OTALS 0-0		5-8	

WILLIAM SWEET'S 2019 GXG REGULAR-SEASON STATISTICS (CARDINALS)

DATE	OPPONENT	P/S		T	SCORE
09/08	Lions		INJURED RESERVE	T	27-27+
09/15	at Ravens		INJURED RESERVE	L	17-23
09/22	Panthers		INJURED RESERVE	L	20-38
09/29	Seahawks		INJURED RESERVE	L	10-27
10/06	at Bengals		INJURED RESERVE	W	26-23
10/13	Falcons		INJURED RESERVE	W	34-33
10/20	at Giants		INJURED RESERVE	W	27-21
10/27	at Saints		INJURED RESERVE	L	9-31
10/31	49ers		INJURED RESERVE	L	25-28
11/10	at Buccaneers		INJURED RESERVE	L	27-30
11/17	at 49ers		INJURED RESERVE	L	26-36
12/01	Rams		INJURED RESERVE	L	7-34
12/08	Steelers		INJURED RESERVE	L	17-23
12/15	Browns		INJURED RESERVE	W	38-24
12/22	at Seahawks		INJURED RESERVE	W	27-13
12/29	at Rams		INJURED RESERVE	L	24-31
2019 T	OTALS	0-0		5-10-1	



CARFER

- » Recorded 75 total tackles (62 solo), three tackles for loss, one interception, seven passes defensed and three forced fumbles in 14 games as a rookie in 2020.
- » Became the first rookie cornerback to record an interception and three forced fumbles in franchise history.

COLLEGE

» Played in 44 games with 30 starts.

- » Recorded 107 career tackles (3.5 for loss), 29 pass breakups, six interceptions (returned for a total of 160 yards including a 44-yard touchdown) and two forced fumbles in his three-year career.
- » First-team All-ACC selection (2019), Third-team All-ACC (2018).

PERSONAL

- » Attended Westlake High School in Atlanta, Georgia.
- » Studied Sociology.

TRANSACTIONS

Selected by the Atlanta Falcons in the first round (16th overall) of the 2020 NFL Draft on April 23, 2020.

		A.J. TE	RREL	L'S	i N	IFL	. RE	GUI	LAF	I SE	ASO	IN L	UE:	ENE	SIV	E S	11/	Ш	STI	C5						
								ACKLI					NTERC						LES			ST			MIS	
DATE	TEAM	GP	GS	TK	S	Α	TFL	YDS	SK	YDS	QBH	NO	YDS	LG	TD	PD	FF	FR	YDS	TK	S	Α	FF	FR	S	Α
2020	Falcons	14	14	74	61	13	3	4	0.0	0.0	1	1	0	0	0	7	3	0	0	0	0	0	0	0	0	0
NFL TO	TALS	14	14	74	61	13	3	4	0.0	0.0	1	1	0	0	0	7	3	0	0	0	0	0	0	0	0	0

A.J. TERRELL'S SINGLE-GAME HIGHS: DEFENSIVE

Total Tackles 13 at Los Angeles Chargers, Dec 13, 2020 9 vs. New Orleans Saints. Dec 06, 2020

6 at New Orleans Saints, Nov 22, 2020

...2 more at 6.

Passes Defensed 1 at Tampa Bay Buccaneers, Jan 03, 2021

1 at Kansas City Chiefs, Dec 27, 2020

...5 more at 1.

Forced Fumbles 1 at Los Angeles Chargers, Dec 13, 2020

1 vs. New Orleans Saints, Dec 06, 2020

...1 more at 1.

Tackles For Loss 1 vs. New Orleans Saints, Dec 06, 2020 1 vs. Las Vegas Raiders, Nov 29, 2020

...1 more at 1.

Interceptions 1 at Minnesota Vikings, Oct 18, 2020

	A.J.	TERRE	LL	S	2020) GX	(G	REC	BUL	AR-	SE	45	0 N	S	T/	\TI	STI	ics (i	FA	LC	01	ıs)	
					TA	ACKLE	S			INT	ERCE	PTI	ON:	S	FU	MBL	.ES	ST			MIS	SC		
DATE	OPPONENT	P/S	ΤK	S	A SK	YDS T	ſFL	YDS	QBH	NO Y	/DS	LG	TD	PD	FF	FR \	/DS	TK S A	FF	FR	S	Α	W/L	SCORE
09/13	Seahawks	S	6	5	1 0.0	0.0	0	0	0	0	0	0	0	0	0	0	0	0 0 0	0	0	0	0	L	25-38
09/20	at Cowboys	S	5	4	1 0.0	0.0	0	0	1	0	0	0	0	0	0	0	0	0 0 0	0	0	0	0	L	39-40
09/27	Bears								F	RESER	VE/	COV	/ID-	19									L	26-30
10/05	at Packers								F	RESER	VE/	COV	/ID-	-19									L	16-30
10/11	Panthers	S	3	3	0.0	0.0	0	0	0	0	0	0	0	0	0	0	0	0 0 0	0	0	0	0	L	16-23
10/18	at Vikings	S	6	5	1 0.0	0.0	1	2	0	1	0	0	0	1	0	0	0	0 0 0	0	0	0	0	W	40-23
10/25	Lions	S	4	1	3 0.0	0.0	0	0	0	0	0	0	0	0	0	0	0	0 0 0	0	0	0	0	L	22-23
10/29	at Panthers	S	5	4	1 0.0	0.0	0	0	0	0	0	0	0	0	0	0	0	0 0 0	0	0	0	0	W	25-17
11/08	Broncos	S	5	2	3 0.0	0.0	0	0	0	0	0	0	0	1	0	0	0	0 0 0	0	0	0	0	W	34-27
11/22	at Saints	S	6	5	1 0.0	0.0	0	0	0	0	0	0	0	0	1	0	0	0 0 0	0	0	0	0	L	9-24
11/29	Raiders	S	4	3	1 0.0	0.0	1	1	0	0	0	0	0	1	0	0	0	0 0 0	0	0	0	0	W	43-6
12/06	Saints	S	9	8	1 0.0	0.0	1	1	0	0	0	0	0	1	1	0	0	0 0 0	0	0	0	0	L	16-21
12/13	at Chargers	S	13	13	0.0	0.0	0	0	0	0	0	0	0	1	1	0	0	0 0 0	0	0	0	0	L	17-20
12/20	Buccaneers	S	5	5	0.0	0.0	0	0	0	0	0	0	0	0	0	0	0	0 0 0	0	0	0	0	L	27-31
12/27	at Chiefs	S	1	1	0.0	0.0	0	0	0	0	0	0	0	1	0	0	0	0 0 0	0	0	0	0	L	14-17

2 2 0 0.0 0.0 0 0 0 0 0 0 1 0 0 0 0 0 0 0 L 27-44

14-14 74 61 13 0.0 0.0 3 4 1 1 0 0 0 7 3 0 0 0 0 0 0 0 0 4-12

01/03 at Buccaneers



CAREER

- » Has appeared in 24 games, producing 34 total tackles (23 solo), 1.0 sack, two tackles for loss, five quarterback hits, two forced fumbles, two fumble recoveries and 11 special teams tackles in two NFL seasons.
- » Recorded 20 total tackles (15 solo), 1.0 sack, four quarterback hits, one forced fumble, two fumble recoveries and a career-high 11 special teams tackles in 16 games in 2020.
- » Tallied a career-high five total tackles (three solo), his first-career sack, one forced fumble, his first two-career fumble recoveries and a special teams tackle vs. Las Vegas in Week 12 of the 2020 season. Joined Buccaneers LB Lavonte David (Week 16, 2015) and Ravens LB Patrick Queen (Week 5, 2020) as the only players with at least 1.0 sack, one forced fumble and two fumble recoveries in a game since 2015 and is the only Falcon do so since at least 2000. Earned NFC Defensive Player of the Week honors for his performance.
- » Played in eight games with one start and recorded 14 tackles (eight solo) and one quarterback hit in 2019.
- » Spent the 2018 season on the Falcons practice squad.

HONORS

» NFC Defensive Player of the Week (Week 12, 2020)

COLLEGE

- » Played 48 career games and started his final 22 games on the defensive line for UCLA. Totals include 137 tackles (93 solo), 18 tackles for loss, 12.5 sacks and four fumble recoveries.
- His senior year, started all 13 games posting career-bests in tackles, tackles for loss and sacks. Named honorable mention All-Pac 12 selection.

PERSONAL

- Was the 11th best prospect in the state of California after totaling 108 tackles, 12 sacks, two forced fumbles and three fumble recoveries as a senior at St. John Bosco High School (Corona, Calif.). Led the team to an undefeated season and the Open Division Bowl Game title.
- » Also played volleyball and won two league titles.
- Son of Max and Josie Tuioti-Mariner. Full name is Jacob Siaosiselaginato Tuioti-Mariner.
- » His cousin, Pisa Tinoisamaoa, has played in the NFL.
- » Majored in Political Science.

Pronunciation: two-ee-oh-tee

IN THE COMMUNITY

Giving Back

- » Last year, Tuioti-Mariner participated in a police ride-along in Atlanta where players were paired with a police officer to get a look at the life of an officer on duty.
- » Tuioti-Mariner also visited the Atlanta Youth Detention Center and engaged in small-group conversations regarding respect, perseverance and translating teamwork attributes on the field into society with 15 teens/young adults currently serving time.
- » As part of the Falcons' Hometown Huddle, Tuioti-Mariner visited patients with neuromuscular conditions such as spinal cord and brain injuries at the Shepherd Center.
- » Prior to a Week 7 game against the Cardinals in 2019, Tuioti-Mariner and a group of teammates visited Luke Air Force Base in Arizona where players participated in military simulations on base and took part in a meet and greet with service members.

TRANSACTIONS

- Signed by the Atlanta Falcons as a college free agent following the 2018 NFL Draft.
- » Signed to the Falcons practice squad on September 2, 2018. Waived on September 11, 2018.
- » Signed back to the Falcons practice squad on September 19, 2018.
- » Signed by the Falcons to reserve/futures contract on December 31, 2018.

JACOB TUIOTI-MARINER'S NFL REGULAR SEASON DEFENSIVE STATISTICS

						T.	ACKLI	ES			IN	ITERC	EPT	ION:	5	FL	JME	LES			ST			MIS	SC
DATE	TEAM	GP	GS TI	(s	A	TFL	YDS	SK	YDS	QBH	NO	YDS	LG	TD	PD	FF	FR	YDS	TK	S	Α	FF	FR	S	Α
2020	Falcons	16	0 20	15	5	1	1	1.0	8.0	5	0	0	0	0	2	1	2	1	11	9	2	0	1	0	0
2019	Falcons	8	1 14	1 8	6	1	1	0.0	0.0	1	0	0	0	0	0	1	0	0	0	0	0	0	0	0	0
2018	Falcons	0	0 (0	0	0	0	0.0	0.0	0	0	0	0	0	0	0	0	0	0	0	0	0	0	0	0
NFL TO	DTALS	24	1 3	1 23	11	2	2	1.0	8.0	6	0	0	0	0	2	2	2	1	11	9	2	0	1	0	0

JACOB TUIOTI-MARINER'S SINGLE-GAME HIGHS: DEFENSIVE

Total Tackles 5 vs. Las Vegas Raiders, Nov 29, 2020

4 at San Francisco 49ers, Dec 15, 2019

3 at Tampa Bay Buccaneers, Dec 29, 2019 Special Teams Tackles

...2 more at 3.

Sacks 1.0 vs. Las Vegas Raiders, Nov 29, 2020

Passes Defensed 1 at Kansas City Chiefs, Dec 27, 2020
1 at Minnesota Vikings, Oct 18, 2020

Forced Fumbles 1 vs. Las Vegas Raiders, Nov 29, 2020 1 at Tampa Bay Buccaneers, Dec 29, 2019

Fumble Recoveries 2 vs. Las Vegas Raiders, Nov 29, 2020

Tackles For Loss 1 at Los Angeles Chargers, Dec 13, 2020

1 at Tampa Bay Buccaneers, Dec 29, 2019 pecial Teams Tackles 3 vs. Denver Broncos, Nov 08, 2020

3 vs. Denver Broncos, Nov 08, 2020 2 vs. Detroit Lions, Oct 25, 2020 2 at Dallas Cowboys, Sep 20, 2020

Special Teams Fumble Recoveries 1 at Minnesota Vikings, Oct 18, 2020 Longest Opponent's Fumble Return 1 vs. Las Vegas Raiders, Nov 29, 2020

J	ACOB TUIC	JTI-N	IAF	RINER'	5 21	120) GX	G F	REG	UL <i>f</i>	۱R-	SI	A	50	N S	5T <i>I</i>	ATIS	TI	CS	C	FA	LCO	NS)
				T	ACKL	ES.			INT	ERCE	PTI	ON:	S	FU	MBL	ES	S	Т		Λ	1ISC		
DATE	OPPONENT	P/S	ΤK	S A SK	YDS	TFL	YDS (QBH	NO ,	YDS	LG	TD	PD	FF	FR Y	′DS	TK S	٩F	F FI	₹	S A	W/	L SCORE
09/13	Seahawks	Р	0	0 0 0.0	0.0	0	0	0	0	0	0	0	0	0	0	0	00)	0 ()	0 () L	25-38
09/20	at Cowboys	P	2	2 0 0.0	0.0	0	0	0	0	0	0	0	0	0	0	0	2 2	0	0 ()	0 () L	39-40
09/27	Bears	Р	2	2 0 0.0	0.0	0	0	1	0	0	0	0	0	0	0	0	1.1	0	0 ()	0 () L	26-30
10/05	at Packers	P	0	0 0 0.0	0.0	0	0	0	0	0	0	0	0	0	0	0	0 0	0	0 ()	0 () L	16-30
10/11	Panthers	Р	1	1 0 0.0	0.0	0	0	0	0	0	0	0	0	0	0	0	00)	0 ()	0 (L	16-23
10/18	at Vikings	Р	0	0 0 0.0	0.0	0	0	0	0	0	0	0	1	0	0	0	00	0	0	1	0 (W	40-23
10/25	Lions	Р	0	0 0 0.0	0.0	0	0	0	0	0	0	0	0	0	0	0	2 2)	0 ()	0 () L	22-23
10/29	at Panthers	Р	2	2 0 0.0	0.0	0	0	0	0	0	0	0	0	0	0	0	00	0	0 ()	0 (W	25-17
11/08	Broncos	Р	2	1 1 0.0	0.0	0	0	2	0	0	0	0	0	0	0	0	3 2	1	0 ()	0 (W	34-27
11/22	at Saints	Р	2	1 1 0.0	0.0	0	0	0	0	0	0	0	0	0	0	0	1.1	0	0 ()	0 (L	9-24
11/29	Raiders	Р	5	3 2 1.0	8.0	0	0	1	0	0	0	0	0	1	2	1	1.1)	0 ()	0 () W	43-6
12/06	Saints	P	1	1 0 0.0	0.0	0	0	0	0	0	0	0	0	0	0	0	10	1	0 ()	0 () L	16-21
12/13	at Chargers	Р	1	1 0 0.0	0.0	1	1	0	0	0	0	0	0	0	0	0	00)	0 ()	0 (L	17-20
12/20	Buccaneers	Р	1	1 0 0.0	0.0	0	0	0	0	0	0	0	0	0	0	0	0 0)	0 ()	0 (L	27-31
12/27	at Chiefs	Р	0	0 0 0.0	0.0	0	0	1	0	0	0	0	1	0	0	0	00)	0 ()	0 (L	14-17
01/03	at Buccaneers	Р	1	0 1 0.0	0.0	0	0	0	0	0	0	0	0	0	0	0	00	0	0 ()	0 (L	27-44
2020 T	OTALS	16-0	20	15 5 1.0	8.0	1	1	5	0	0	0	0	2	1	2	1	11 9	2	0	1	0 (4-1	2


•	IACOB TUI	OTI-N	TARINE	R'9	5 20	19	GX	G A	EGL	JLA	IR-	SE	Α	50	N S	5T <i>I</i>	Ш	ST	IC	5	(FL	AL.	CON	5)
				TA	ACKLES	5			INT	ERCE	PTI	ONS	5	FU	MBL	ES		ST			MI:	SC		
DATE	OPPONENT	P/S	TK S A S	SK `	YDS TI	EL	YDS (QBH	NO Y	'DS	LG	TD	PD	FF	FR Y	'DS	TK	S A	FF	FR	S	Α	W/L	SCORE
09/08	at Vikings								DIE) NC	T P	LAY											L	12-28
09/15	Eagles								PRAC	CTIC	E SC	QUA	D										W	24-20
09/22	at Colts								PRAC	CTIC	E SC	QUA	D										L	24-27
09/29	Titans								PRAC	CTIC	E SC	QUA	D										L	10-24
10/06	at Texans								PRAC	CTIC	E SC	QUA	D										L	32-53
10/13	at Cardinals								PRAC	CTIC	E SC	QUA	D										L	33-34
10/20	Rams								PRAC	CTIC	E SC	QUA	D										L	10-37
10/27	Seahawks								PRAC	CTIC	E SC	QUA	D										L	20-27
11/10	at Saints	Р	0000	.0	0.0	0	0	0	0	0	0	0	0	0	0	0	0	0 0	0	0	0	0	W	26-9
11/17	at Panthers	Р	1100	.0	0.0	0	0	1	0	0	0	0	0	0	0	0	0	0 0	0	0	0	0	W	29-3
11/24	Buccaneers	Р	3 2 1 0	.0	0.0	0	0	0	0	0	0	0	0	0	0	0	0	0 0	0	0	0	0	L	22-35
11/28	Saints	P	0000	.0	0.0	0	0	0	0	0	0	0	0	0	0	0	0	0 0	0	0	0	0	L	18-26
12/08	Panthers	Р	0000	.0	0.0	0	0	0	0	0	0	0	0	0	0	0	0	0 0	0	0	0	0	W	40-20
12/15	at 49ers	P	4 1 3 0	.0	0.0	0	0	0	0	0	0	0	0	0	0	0	0	0 0	0	0	0	0	W	29-22
12/22	Jaguars	Р	3 1 2 0	.0	0.0	0	0	0	0	0	0	0	0	0	0	0	0	0 0	0	0	0	0	W	24-12
12/29	at Buccaneers	S	3 3 0 0	.0	0.0	1	1	0	0	0	0	0	0	1	0	0	0	0 0	0	0	0	0	W	28-22+
2019 T	OTALS	8-1	14 8 6 0	.0	0.0	1	1	1	0	0	0	0	0	1	0	0	0	0 0	0	0	0	0	7-9	
+ - Overt	ime																							

^{+ -} Overtime

JACOB TUIOTI-MARINER'S 2018 GXG REGULAR-SEASON STATISTICS (FALCONS)

							محست								_,
				TACKLE	ES		INT	ERCEPTIO	NS	FUMBLE	ES	ST	MISC	2	
DATE	OPPONENT	P/S	TK S A	SK YDS 1	ΓFL Y	'DS QE	BH NO Y	DS LG T	D PD	FF FR Y	DS TK	S A FF	FR S .	A W/L	SCORE
09/06	at Eagles						PRAG	CTICE SQ	UAD					L	12-18
09/23	Saints						PRAG	CTICE SQ	UAD					L	37-43+
09/30	Bengals						PRAG	CTICE SQ	UAD					L	36-37
10/07	at Steelers						PRAG	CTICE SQ	UAD					L	17-41
10/14	Buccaneers						PRAG	CTICE SQ	UAD					W	34-29
10/22	Giants						PRAG	CTICE SQ	UAD					W	23-20
11/04	at Washington						PRAG	CTICE SQ	UAD					W	38-14
11/11	at Browns						PRAG	CTICE SQ	UAD					L	16-28
11/18	Cowboys						PRAG	CTICE SQ	UAD					L	19-22
11/22	at Saints						PRAG	CTICE SQ	UAD					L	17-31
12/02	Ravens						PRAG	CTICE SQ	UAD					L	16-26
12/09	at Packers						PRAG	CTICE SQ	UAD					L	20-34
12/16	Cardinals						PRAG	CTICE SQ	UAD					W	40-14
12/23	at Panthers						PRAG	CTICE SQ	UAD					W	24-10
12/30	at Buccaneers						PRAG	CTICE SQ	UAD					W	34-32
2018 T	OTALS		000	0.0 0.0	0	0	0 0	0 0	0 0	0 0	0 0	0 0 0	0 0	0 6-9	

+ - Overtime



CAREER

» Recorded 40 total tackles (26 solo), one tackle for loss, two quarterback hits, one pass defensed, one forced fumble and six special teams tackles in 16 games with six starts at linebacker as a rookie in 2020.

COLLEGE

» Played in 26 games and recorded 183 tackles (94 solo), 23 tackles for loss, 7.0 sacks, three forced fumbles, three fumble recoveries, eight quarterback hits, one interception and two blocked kicks.

» First team All-Mountain West linebacker (2019), All-Mountain West First-Team selection (2018).

PERSONAL

- » Attended Vacaville High School in Vacaville, CA where he was a three-sport athlete (football, basketball, track & field)
- » Has a twin brother, Malvk Walker.

TRANSACTIONS

Selected by the Atlanta Falcons in the fourth round (119th overall) of the 2020 NFL Draft.

MYKAL WALKER'S NFL REGULAR SEASON DEFENSIVE STATISTICS

						T	ACKLE	S			IN.	NTERC	EPT	ION:	5	FU	MB	LES			ST			MI:	SC
DATE	TEAM	GP (SS TK	S	Α	TFL	YDS	SK	YDS	QBH	NO	YDS	LG	TD	PD	FF	FR	YDS	ΤK	S	Α	FF	FR	S	Α
2020	Falcons	16	6 39	26	13	1	7	0.0	0.0	2	0	0	0	0	1	1	0	0	6	5	1	0	0	0	0
NFL TO	OTALS	16	6 39	26	13	1	7	0.0	0.0	2	0	0	0	0	1	1	0	0	6	5	1	0	0	0	0

MYKAL WALKER'S SINGLE-GAME HIGHS: DEFENSIVE

Total Tackles 8 vs. Chicago Bears, Sep 27, 2020

6 at Dallas Cowboys, Sep 20, 2020 4 at Los Angeles Chargers, Dec 13, 2020

...1 more at 4.

Passes Defensed 1 at New Orleans Saints, Nov 22, 2020 Forced Fumbles 1 vs. Chicago Bears, Sep 27, 2020

Tackles For Loss

1 vs. Chicago Bears, Sep 27, 2020 Special Teams Tackles 2 vs. Denver Broncos, Nov 08, 2020 1 at Kansas City Chiefs, Dec 27, 2020

1 vs. Tampa Bay Buccaneers, Dec 20, 2020

...2 more at 1.

	MYKAL	WAL	.KE	R'	5 20:	20 (GX	G RI	EGU	LA	R-S	ΕA	SC	N	S 1	TATI	S 1	TICS	(F	AL	.cc	IN	S)	
					TA	ACKLE	S			INT	ERCI	PTI	ON	S	FUI	MBLES		ST			MIS	С		
DATE	OPPONENT	P/S	TK	S	A SK	YDS '	TFL	YDS	QBH	NO	YDS	LG	TD	PD	FF	FR YD	S	TK S A	FF	FR	S	Α	W/L	SCORE
09/13	Seahawks	Р	3	1	2 0.0	0.0	0	0	0	0	0	0	0	0	0	0 (0	0 0 0	0	0	0	0	L	25-38
09/20	at Cowboys	Р	6	3	3 0.0	0.0	0	0	0	0	0	0	0	0	0	0 (0	000	0	0	0	0	L	39-40
09/27	Bears	S	8	6	2 0.0	0.0	- 1	7	1	0	0	0	0	0	1	0 (0	000	0	0	0	0	L	26-30
10/05	at Packers	S	2	2	0.0	0.0	0	0	0	0	0	0	0	0	0	0 (0	000	0	0	0	0	L	16-30
10/11	Panthers	P	1	0	1 0.0	0.0	0	0	0	0	0	0	0	0	0	0 (0	000	0	0	0	0	L	16-23
10/18	at Vikings	S	0	0	0.0	0.0	0	0	1	0	0	0	0	0	0	0 (0	000	0	0	0	0	W	40-23
10/25	Lions	P	3	2	1 0.0	0.0	0	0	0	0	0	0	0	0	0	0 (0	000	0	0	0	0	L	22-23
10/29	at Panthers	P	0	0	0.0	0.0	0	0	0	0	0	0	0	0	0	0 (0	000	0	0	0	0	W	25-17
11/08	Broncos	P	1	1	0.0	0.0	0	0	0	0	0	0	0	0	0	0 (0	2 2 0	0	0	0	0	W	34-27
11/22	at Saints	S	2	2	0.0	0.0	0	0	0	0	0	0	0	1	0	0 (0	000	0	0	0	0	L	9-24
11/29	Raiders	S	0	0	0.0	0.0	0	0	0	0	0	0	0	0	0	0 (0	000	0	0	0	0	W	43-6
12/06	Saints	S	4	3	1 0.0	0.0	0	0	0	0	0	0	0	0	0	0 (0	1 1 0	0	0	0	0	L	16-21
12/13	at Chargers	P	4	4	0.0	0.0	0	0	0	0	0	0	0	0	0	0 (0	110	0	0	0	0	L	17-20
12/20	Buccaneers	Р	0	0	0.0	0.0	0	0	0	0	0	0	0	0	0	0 (0	1 1 0	0	0	0	0	L	27-31
12/27	at Chiefs	Р	3	1	2 0.0	0.0	0	0	0	0	0	0	0	0	0	0 (0	10 1	0	0	0	0	L	14-17
01/03	at Buccaneers	Р	2	1	1 0.0	0.0	0	0	0	0	0	0	0	0	0	0 (0	0 0 0	0	0	0	0	1	27-44

16-6 39 26 13 0.0 0.0 1 7 2 0 0 0 0 1 1 0 0 6 5 1 0 0 0 4-12



CAREER

- Spent the final four weeks of the 2020 season on the Falcons practice squad.
- » Spent training camp and the preseason with the New York Giants after being selected in the seventh round (247th overall) of the 2020 NFL Draft out of Minnesota.
- Played two seasons (2015-16) at the University of Florida and two seasons (2018-19) at the University of Minnesota
- Tallied 57 total tackles (37 solo), four passes defensed and one interception returned for a touchdown in 2019.

PERSONAL

COLLEGE » Native of Gainesville, Ga.

TRANSACTIONS

- » Originally selected by the New York Giants in the seventh round (247th overall) of the 2020 NFL Draft
- » Waived by the Giants on Sept. 5, 2020.
- » Signed to the Giants practice squad on Sept. 7, 2020.
- » Released from the Giants practice squad on Dec. 4, 2020.
- » Signed to the Atlanta Falcons practice squad on Dec. 9, 2020.

	CH	IRIS WILL	IAN	ISC	IN	' S	NF	L RI	EGL	ILAI	R SE	AS	ON I	DE	FEN	ISI	VE	S	ГАТ	IST	10	:5				
							Т	ACKL	ES			- IN	ITERC	EPT	ION:	5	FL	JMB	LES			ST			MI	SC
DATE	TEAM	GP	GS	ΤK	S	Α	TFL	YDS	SK	YDS	QBH	NO	YDS	LG	TD	PD	FF	FR	YDS	ΤK	S	Α	FF	FR	S	Α
2020	Falcons	0	0	0	0	0	0	0	0.0	0.0	0	0	0	0	0	0	0	0	0	0	0	0	0	0	0	0
							W	ent fr	om N	I.Y. Gi	ants t	o Atl	anta.													
2020	Giants	0	0	0	0	0	0	0	0.0	0.0	0	0	0	0	0	0	0	0	0	0	0	0	0	0	0	0
2020	TOTAL	0	0	0	0	0	0	0	0.0	0.0	0	0	0	0	0	0	0	0	0	0	0	0	0	0	0	0
NFL TC	TALS	0	0	0	0	0	0	0	0.0	0.0	0	0	0	0	0	0	0	0	0	0	0	0	0	0	0	0

CHRIS WILLIAMSON'S 2020 GXG REGULAR-SEASON STATISTICS (GIANTS/FALCONS)

		TACKLES INTERCEPTIONS FUMBLES ST	MISC		
DATE	OPPONENT P/S	TK S A SK YDS TFL YDS QBH NO YDS LG TD PD FF FR YDS TK S A FF I	FR S A V	N/L	SCORE
09/14	Steelers	PRACTICE SQUAD		L	16-26
09/20	at Bears	PRACTICE SQUAD		L	13-17
09/27	49ers	PRACTICE SQUAD		L	9-36
10/04	at Rams	PRACTICE SQUAD		L	9-17
10/11	at Cowboys	PRACTICE SQUAD		L	34-37
10/18	Washington	PRACTICE SQUAD		W	20-19
10/22	at Eagles	PRACTICE SQUAD		L	21-22
11/02	Buccaneers	PRACTICE SQUAD		L	23-25
11/08	at Washington	PRACTICE SQUAD		W	23-20
11/15	Eagles	PRACTICE SQUAD		W	27-17
11/29	at Bengals	PRACTICE SQUAD		W	19-17
12/06	at Seahawks	PRACTICE SQUAD		W	17-12
		Went from Giants to Falcons.			
12/13	at Chargers	PRACTICE SQUAD		L	17-20
12/20	Buccaneers	PRACTICE SQUAD		L	27-31
12/27	at Chiefs	PRACTICE SQUAD		L	14-17
01/03	at Buccaneers	PRACTICE SQUAD		L	27-44
2020 T	OTALS	0 0 0 0 0 0 0 0 0 0 0 0 0 0 0 0 0 0	0 0 0 5	5-11	



CAREER

- » Served on the Falcons practice squad for the 2020 season.
- » Spent the 2019 season as a member of the Cleveland Browns practice squad after being signed by Cleveland following the 2019 NFL Draft.

COLLEGE

- » Started for three seasons (2015-17) at Tulsa.
- » Started all 12 games in 2017 and helped lead an offense

that ranked 14th national in rushing with 247.2 yards per game.

Started all 11 games in 2016 and started 12 of 13 contests in 2015.

PERSONAL

- » Native of Houston, Texas.
- » Attended Cypress Ridge High School.
- Earned first-team all-district as a senior offensive tackle in 2013.

TRANSACTIONS

- » Originally signed by the Cleveland Browns following the 2019 NFL Draft.
- » Released by Cleveland on Aug. 31, 2019.
- » Signed to the Browns practice squad on Sept. 1, 2019.
- » Signed a reserve/future contract with Cleveland on Jan. 2, 2020.
- » Released by Cleveland on Sept. 5, 2020.
- » Signed to the Atlanta Falcons practice squad on Sept. 8, 2020.

WILLIE WRIGHT'S NFL REGULAR SEASON STATISTICS											
DATE	TEAM	GP	GS								
2020	Falcons	0	0								
2019	Browns	0	0								
NFL TO	TALS	0	0								

	WILLIE WRI	GHT'S 2020 GXG REGULAR-SEASON STATISTICS (FALCON	IS)	
DATE	OPPONENT P/S		W/L	SCORE
09/13	Seahawks	PRACTICE SQUAD	L	25-38
09/20	at Cowboys	PRACTICE SQUAD	L	39-40
09/27	Bears	PRACTICE SQUAD	L	26-30
10/05	at Packers	PRACTICE SQUAD	L	16-30
10/11	Panthers	PRACTICE SQUAD	L	16-23
10/18	at Vikings	PRACTICE SQUAD	W	40-23
10/25	Lions	PRACTICE SQUAD	L	22-23
10/29	at Panthers	PRACTICE SQUAD	W	25-17
11/08	Broncos	PRACTICE SQUAD	W	34-27
11/22	at Saints	PRACTICE SQUAD	L	9-24
11/29	Raiders	PRACTICE SQUAD	W	43-6
12/06	Saints	PRACTICE SQUAD	L	16-21
12/13	at Chargers	PRACTICE SQUAD	L	17-20
12/20	Buccaneers	PRACTICE SQUAD	L	27-31
12/27	at Chiefs	PRACTICE SQUAD	L	14-17
01/03	at Buccaneers	PRACTICE SQUAD	L	27-44
2020 T	OTALS 0-0		4-12	
	WILLIE WRI	GHT'S 2019 GXG REGULAR-SEASON STATISTICS (BROWN	S)	
DATE	OPPONENT P/S		W/L	SCORE
09/08	Titans	DID NOT PLAY	L	13-43
09/16	at Jets	DID NOT PLAY	W	23-3
09/22	Rams	DID NOT PLAY	L	13-20
09/29	at Ravens	DID NOT PLAY	W	40-25
10/07	at 49ers	DID NOT PLAY	L	3-31
10/13	Seahawks	DID NOT PLAY	L	28-32
10/27	at Patriots	DID NOT PLAY	L	13-27
11/03	at Broncos	DID NOT PLAY	L	19-24
11/10	Bills	DID NOT PLAY	W	19-16
11/14	Steelers	DID NOT PLAY	W	21-7
11/24	Dolphins	DID NOT PLAY	W	41-24
	at Steelers	DID NOT PLAY	L	13-20
	Bengals	PRACTICE SQUAD	W	27-19
12/15	at Cardinals	PRACTICE SQUAD	L	24-38
12/22	Ravens	PRACTICE SOUAD	L	15-31
12/22				

PRACTICE SQUAD

23-33

12/29 at Bengals

0-0

2019 TOTALS



CAREER

- Has appeared in 21 games in two seasons, producing 23 receptions for 389 yards (16.9 avg.) and two touchdowns.
- » Recorded a career-high 20 receptions for 274 yards (13.7 avg.) and one touchdown in 11 games with two starts in 2020 before being placed on the Reserve/Injured list.
- » Appeared in 10 games with three catches for 115 yards, including one receiving touchdown, and recovered a fumble in the end zone for a touchdown as a rookie in 2019.
- » Recorded his first NFL catch during Week 14 against the Carolina Panthers. According to the Elias Sports Bureau, his 93-yard touchdown catch is the longest first-career reception in NFL history. It is the third-longest reception in Falcons' history behind a 98-yard reception by Michael Haynes (1993) and a 94-yard catch by Jamal Anderson (2001).
- In Week 16 with two seconds left in the game, the Falcons kicked off and the 49ers fumbled on a lateral pass that led to Olamide Zaccheaus recovering the ball in the end zone for a touchdown. The last fumble recovery for a

touchdown on a kickoff in franchise history occurred on Nov. 13, 1994 (Eric Jack).

COLLEGE

- Played in 50 games throughout four seasons at Virginia, recording 250 receptions for 2,753 yards and 22 touchdowns with a career-long 86-yard reception.
- » Saw career-highs during senior campaign, marking 93 receptions for 1,058 receiving yards and nine touchdowns.

PERSONAL

- Played running back and defensive back at St. Joseph's Prep for head coach Gabe Infante and was rated a threestar recruit by ESPN.com, Scout.com, Rivals.com, and 247Sports.com.
- » Part of USA Football's 2015 International Bowl roster.
- » Ran track in the AAU Junior Olympics and made it to nationals from 2007 to 2010.

IN THE COMMUNITY

Giving Back

- » As part of the Falcons' Hometown Huddle in 2019, Zaccheaus painted and helped with landscaping at a Habitat for Humanity Build on the Westside alongside members of the Atlanta Police Department.
- In his rookie season in 2019, Zaccheaus served dinner to pediatric cancer patients and their families at the Ronald McDonald House in Atlanta and packed food for families in need at the Atlanta Community Food Bank.
- » During Halloween last year, Zaccheaus and a group of teammates dressed up in Halloween costumes and surprised patients with room-to-room visits at Children's Healthcare of Atlanta Egleston.

TRANSACTIONS

» Signed by the Atlanta Falcons as a college free agent on April 29, 2019.

OLAMIDE ZACCHEAUS' NFL REGULAR SEASON RUSHING/RECEIVING STATISTICS

				RUSHING									
DATE	TEAM	GP	GS	NO.	YDS.	AVG.	LG	TD	NO.	YDS.	AVG.	LG	TD
2020	Falcons	11	2	20	274	13.7	51t	1	1	0	0.0	0	0
2019	Falcons	10	0	3	115	38.3	93t	1	0	0	0.0	0	0
NFL TO	OTALS	21	2	23	389	16.9	93T	2	1	0	0.0	0	0

OLAMIDE ZACCHEAUS' NFL REGULAR SEASON RETURN STATISTICS

			KICKO	FF RETURN:	PUNT RETURNS							
DATE	TEAM	RET.	YDS.	AVG.	LG	TD	NO.	FC	YDS.	AVG.	LG	TD
2020	Falcons	0	0	0.0	0	0	0	0	0	0.0	0	0
2019	Falcons	0	0	0.0	0	0	0	0	0	0.0	0	0
NFL TO	OTALS	0	0	0.0	0	0	0	0	0	0.0	0	0

OLAMIDE ZACCHEAUS' SINGLE-GAME HIGHS: RUSHING/RECEIVING

Rush Attempts Receptions	1 vs. Detroit Lions, Oct 25, 2020 8 at Green Bay Packers, Oct 05, 2020 4 vs. Denver Broncos, Nov 08, 2020	All-Purpose Yards	103 vs. Denver Broncos, Nov 08, 2020 93 vs. Carolina Panthers, Dec 08, 2019 86 at Green Bay Packers, Oct 05, 2020
	4 vs. Chicago Bears, Sep 27, 2020	Special Teams Tackles	s 1 at Dallas Cowboys, Sep 20, 2020
Receiving Yards	103 vs. Denver Broncos, Nov 08, 2020	•	1 vs. Seattle Seahawks, Sep 13, 2020
	93 vs. Carolina Panthers, Dec 08, 2019		2 more at 1.
	86 at Green Bay Packers, Oct 05, 2020	Miscellaneous Tackles	s 1 vs. Denver Broncos, Nov 08, 2020
Longest Reception	s 93t vs. Carolina Panthers, Dec 08, 2019	Most TDs	1 vs. Denver Broncos, Nov 08, 2020
	51t vs. Denver Broncos, Nov 08, 2020		1 at San Francisco 49ers, Dec 15, 2019
	42 vs. Denver Broncos, Nov 08, 2020		1 more at 1.
Receiving TDs	1 vs. Denver Broncos, Nov 08, 2020	Receiving Average	25.8 vs. Denver Broncos, Nov 08, 2020
	1 vs. Carolina Panthers, Dec 08, 2019		10.8 at Green Bay Packers, Oct 05, 2020
			10.3 vs. Chicago Bears, Sep 27, 2020

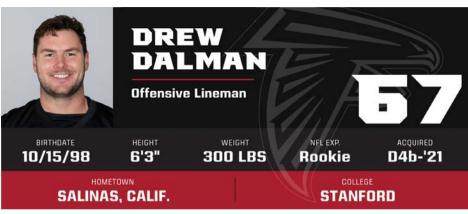
	OLAMIDE	ZACCHEAUS' 10	O-YARD RECEI	VING GAMES (1): REGULAR SI	EASON
DATE	TEAM	NO.	YDS.	AVG.	LG	TD
11/08/20	BRONCOS	4	103	25.8	51t	1

	OLAMIDE	ZAC	CHEAUS'	2020	D GXG	REGU	LAR-	SEASO	N STA	TISTIC	S (F/	ALCC	INS]	
				REC	EIVING	RUSHING								
DATE	OPPONENT	P/S	NO.	YDS.	AVG.	LG	TD	NO.	YDS.	AVG.	LG	TD	W/L	SCORE
09/13	Seahawks	Р	0	0	0.0	0	0	0	0	0.0	0	0	L	25-38
09/20	at Cowboys	Р	1	10	10.0	10	0	0	0	0.0	0	0	L	39-40
09/27	Bears	Р	4	41	10.3	13	0	0	0	0.0	0	0	L	26-30
10/05	at Packers	Р	8	86	10.8	16	0	0	0	0.0	0	0	L	16-30
10/11	Panthers	S	1	13	13.0	13	0	0	0	0.0	0	0	L	16-23
10/18	at Vikings	Р	0	0	0.0	0	0	0	0	0.0	0	0	W	40-23
10/25	Lions	Р	0	0	0.0	0	0	1	0	0.0	0	0	L	22-23
10/29	at Panthers	Р	0	0	0.0	0	0	0	0	0.0	0	0	W	25-17
11/08	Broncos	S	4	103	25.8	51t	1	0	0	0.0	0	0	W	34-27
11/22	at Saints	P	1	10	10.0	10	0	0	0	0.0	0	0	L	9-24
11/29	Raiders	Р	1	11	11.0	11	0	0	0	0.0	0	0	W	43-6
12/06	Saints					INJU	JRED RE	SERVE					L	16-21
12/13	at Chargers					INJU	JRED RE	SERVE					L	17-20
12/20	Buccaneers					INJU	JRED RE	SERVE					L	27-31
12/27	at Chiefs			INJURED RESERVE L 14-17										
01/03	at Buccaneers					INJU	JRED RE	ESERVE					L	27-44
2020 T	OTALS	11-2	20	274	13.7	51T	1	1	0	0.0	0	0	4-12	

OLAMIDE ZACCHEAUS' 2019 GXG REGULAR-SEASON STATISTICS (FALCONS)

				REC	EIVING				KUS	HING				
DATE	OPPONENT	P/S	NO.	YDS.	AVG.	LG	TD	NO.	YDS.	AVG.	LG	TD	W/L	SCORE
09/08	at Vikings					ON	INACTI	/E LIST					L	12-28
09/15	Eagles						INACTI'	VE					W	24-20
09/22	at Colts						INACTI'	VE					L	24-27
09/29	Titans						INACTI'	VE					L	10-24
10/06	at Texans						INACTI'	VE					L	32-53
10/13	at Cardinals	Р	0	0	0.0	0	0	0	0	0.0	0	0	L	33-34
10/20	Rams						INACTI'	VE					L	10-37
10/27	Seahawks	P	0	0	0.0	0	0	0	0	0.0	0	0	L	20-27
11/10	at Saints	Р	0	0	0.0	0	0	0	0	0.0	0	0	W	26-9
11/17	at Panthers	P	0	0	0.0	0	0	0	0	0.0	0	0	W	29-3
11/24	Buccaneers	Р	0	0	0.0	0	0	0	0	0.0	0	0	L	22-35
11/28	Saints	Р	0	0	0.0	0	0	0	0	0.0	0	0	L	18-26
12/08	Panthers	Р	1	93	93.0	93t	1	0	0	0.0	0	0	W	40-20
12/15	at 49ers	Р	0	0	0.0	0	0	0	0	0.0	0	0	W	29-22
12/22	Jaguars	Р	0	0	0.0	0	0	0	0	0.0	0	0	W	24-12
12/29	at Buccaneers	Р	2	22	11.0	11	0	0	0	0.0	0	0	W	28-22+
2019 T	OTALS	10-0	3	115	38.3	93T	1	0	0	0.0	0	0	7-9	

^{+ -} Overtime



COLLEGE

- » Played four seasons (2017-20) at Stanford University.
- Started 22-of-25 games (20 at center, two at guard) over four years for the Cardinal.
- Did not allow a single pressure as a senior, fortifying a Stanford offensive line than did not allow a sack all season in 2020.
- Earned first-team All-Pac 12 honors as a senior and was named team captain.
- Started all 12 games at center as a junior in 2019 and was named second-team All-Pac 12.
- » Appeared in seven games (four starts) as a sophomore in


2018, earned Pac-12 All-Academic first-team honors.

PERSONAL

- Attended Palma (Calif.) High School where he lettered in football and track.
- » Father, Chris, played football at Stanford and professionally for the San Francisco 49ers (won Super Bowl XXIX), and coached for Stanford, the Atlanta Falcons and the 49ers.
- » Grandfather, Buck Dalman, played football for the Santa Cruz Seahawks
- » Sister, Kate, works in the Stanford Football program.

TRANSACTIONS

Selected by the Atlanta Falcons in the fourth round (114th overall) of the 2021 NFL Draft.



COLLEGE

Darby played 40 career games at Arizona State, totaling 67 receptions for 1,317 yards and 13 touchdowns.

In 2020, Darby posted six receptions for 46 yards and one touchdown in three games as he was limited due to injury.

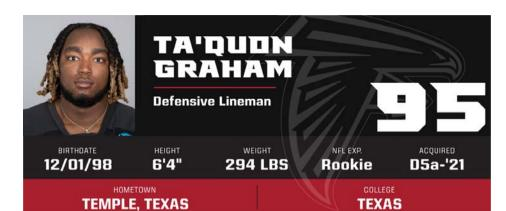
Is the third consecutive Sun Devil receiver to be drafted (N'Keal Harry and Brandon Aiyuk both first-round picks)

PERSONAL

As a senior at Lincoln High School, he picked up 957 receiving yards and 10 touchdowns on 35 receptions on the way to first-team all-state honors, Lincoln High's first recipient in four decades

TRANSACTIONS

Selected by the Atlanta Falcons in the sixth round (187th overall) of the 2021 NFL Draft.



COLLEGE

- » Played four seasons (2017-20) at the University of Texas.
- Appeared in 48 career games with 24 starts for the Longhorns and recorded 72 total tackles (41 solo), 23 tackles for loss, 7.0 sacks, one forced fumble, and one fumble recovery.
- Started all nine games in 2020 and recorded 23 total tackles (12 solo), seven tackles for loss, 2.0 sacks, two quarterback hurries and one fumble recovery as a senior.
- Finished with 31 total tackles (16 solo), 12 tackles for loss, 3.5 sacks and one pass breakup in 13 games (13 starts) in 2019.

- » Appeared in 14 games (two starts) as a sophomore and tallied 12 total tackles, 2.0 sacks and one forced fumble.
- » Played in 12 games as a true freshman in 2017.

PERSONAL

- » Attended Temple (Texas) High School where he earned All-America, all-state and all-district honors.
- Helped Temple make an appearance in the 5A Division 1 state championship game as a senior in 2016.
- Son of Forestine Thompson and Phillip Graham.

TRANSACTIONS

Selected by the Atlanta Falcons in the fifth round (148th overall) of the 2021 NFL Draft.



COLLEGE

- » Played four seasons (2017-20) at the University of Central Florida after redshirting his freshman year in 2016.
- Tallied 291 total tackles, 29 pass breakups, 10 interceptions, 11.5 tackles for loss and seven forced fumbles over four seasons, earning first-team All-American Athletic Conference honors for three consecutive years (2018-20).
- Started eight of nine games at safety as a senior in 2020 and led the Knights in tackles (72), interceptions (three) and fumble recoveries (two), while adding 3.5 tackles for loss, 1.0 sack and two forced fumbles.
- Earned first-team All-AAC honors and was a Jim Thorpe Award finalist as a redshirt senior in 2020.

- Finished with 78 total tackles, eight pass breakups, four tackles for loss, one interception and one forced fumble in 13 games (12 starts) as a junior in 2019 and earned firstteam All-AAC honors for a second-consecutive season.
- Started all 13 games at safety as a sophomore in 2018 and led the Knights in total tackles (109) and interceptions (six) earned first-team All-AAC honors.
- » Led the American Athletic Conference and ranked third in the nation with six interceptions as a sophomore.
- » Appeared in all 13 games as a redshirt freshman in 2017, recording 32 total tackles 925 solo), one tackle for loss, one forced fumble and two pass breakups.

PERSONAL

- Attended Choctawhatchee High School in Fort Walton Beach, Fla., where he lettered in football and track.
- Named to the 2015 Associated Press Florida Class 6A All-State Second Team as a senior after tallying 37 solo
- tackles, four interceptions, more than 1,000 receiving yards, three punt return touchdowns and one kickoff return touchdown.
- » Ran the 100M and 400M events for Choctawhatchee's track team.

TRANSACTIONS

» Selected by the Atlanta Falcons in the second round (40th overall) of the 2021 NFL Draft



COLLEGE

- Played three seasons (2018-20) at San Diego State (Calif.) University after redshirting his freshman year in 2017
- » Recorded 134 total tackles (101 solo), 31 passes defensed, six interceptions, 7.5 tackles for loss, 2.5 sacks, and three forced fumbles in 34 games for the Aztecs.
- » Tallied 38 total tackles (31 solo), nine passes defensed, a career-high three interceptions, including one returned for a touchdown, and two tackles for loss in eight games in 2020, earning first-team All-Mountain West honors as a junior.
- » Appeared in 12 games (11 starts) as a sophomore in 2019, registering 49 total tackles (34 solo), 3.5 tackles for loss, 1.5 sacks, two forced fumbles, one fumble recovery returned for a touchdown and a team-high 16 pass break

- ups.
- » Tied for the most pass break ups (16) in FBS play in 2019.
- Played in 12 games with three starts as a redshirt freshman in 2018, tallying 45 total tackles (34 solo), two interceptions, two tackles for loss, 1.0 sack, three pass break ups, one forced fumble and one quarterback hurry.

PERSONAL

- » Attended Rancho Cucamonge (Calif.) High School where he lettered in football and track.
- » Recorded 95 total tackles, 11 pass deflections, two forced fumbles, one interception and one fumble recovery over two seasons of high school football.
- Earned first-team all-league honors as a senior in 2016.

TRANSACTIONS

» Selected by the Atlanta Falcons in the fourth round (108th overall) of the 2021 NFL Draft.



COLLEGE

» Played three seasons (2018-20) at the University of

Michigan in Ann Arbor, Mich.

» Appeared in 18 games with 15 starts at right tackle over three seasons for the Wolverines.

- Started at right tackle in two games as a junior in 2020 but missed the remainder of the season due to injury.
- Started all 13 games at right tackle as a sophomore and earned All-Big Ten honorable mention in 2019.
- » Appeared in three games at left tackle as a freshman in 2018.

PERSONAL

- Attended Catholic Central High School in Grand Rapids, Mich., where he played both offensive and defensive lines.
- Led Catholic Central to back-to-back Division 4 Michigan State Championships in 2016 and 2017.
- Father, Brian, played left tackle at Ferris State University from 1989-93.

TRANSACTIONS

» Selected by the Atlanta Falcons in the third round (68th overall) of the 2021 NFL Draft.



COLLEGE

- Played four seasons (2017-20) at the University of Notre Dame after redshirting in 2016.
- Tallied 80 total tackles (44 solo), 17 tackles for loss, 13.0 sacks, six forced fumbles and two fumble recoveries in 43 games for the Fighting Irish.
- » Recorded 23 total tackles (15 solo), 7.0 sacks, seven tackles for loss, one forced fumble and one fumble recovery in 12 games in 2020 after being named a team captain.
- » Appeared in 13 games as a junior in 2019 and recorded 34 total tackles (17 solo), 4.5 sacks, seven tackles for loss, three forced fumbles and one fumble recovery.

- Tallied 23 total tackles (12 solo), 1.0 sack, three tackles for loss and two forced fumbles in 13 games as a redshirt sophomore.
- » Appeared in five games as a redshirt freshman in 2017.

PERSONAL

- » Attended Walled Lake Central High School in Commerce Township, Mich.
- Senior season was cut short due to injury but registered 68 total tackles, 9.0 sacks, 17 passes defensed and four fumble recoveries as a junior in 2014.

TRANSACTIONS

Selected by the Atlanta Falcons in the fifth round (182nd overall) of the 2021 NFL Draft.



COLLEGE

- Played three seasons (2018-20) at the University of Florida in Gainesville, Fla.
- Tallied 100 receptions for 1.492 vards (14.9 avg.) and 18 touchdowns in 32 career games.
- Recorded 43 receptions for 770 yards (17.9 avg.) and 12 touchdowns in eight games as a junior in 2020, earning unanimous first-team All-America honors and the Mackey Award, given to college football's most outstanding tight end.
- » Finished with 54 receptions for 649 yards (12.0 avg.) and

five touchdowns in 13 games in 2019.

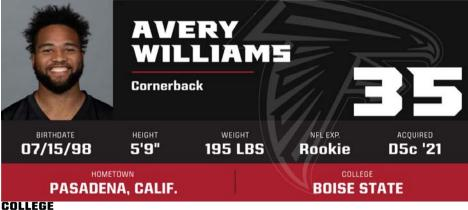
Totaled three receptions for 73 yards and one touchdown as a freshman in 2018.

PERSONAL

- Attended Archbishop Wood High School in Philadelphia to an 11-2 record and a state championship as a senior in 2017
- » Totaled four total tackles, two interceptions and a touchdown reception in the state championship game.
- Farned Under Armour All-America honors in 2017.

TRANSACTIONS

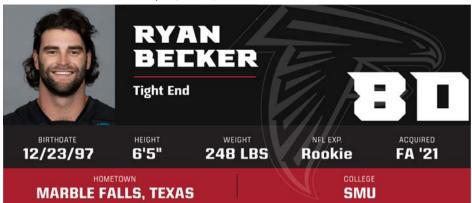
Selected by the Atlanta Falcons in the first round (fourth overall) of the 2021 NFL Draft.



- A four-year cornerback and return specialist who played 48 games at Boise State. Posted 152 career tackles, 26 passes defensed, four interceptions, and five fumble recoveries.
- On special teams, Williams totaled 38 kick returns for 1,042 yards, including three touchdowns while adding 82 punt returns for 948 vards, including six touchdowns.
- A former walk-on at Boise State, Williams was named the Mountain West Special Teams Player of the Year each of the past two seasons (2019-20).

PERSONAL

Named Trinity League Co-MVP in 2015, his sole season for JSerra...ran for 1,175 yards and 14 touchdowns as a senior at JSerra...at St. Francis, helped lead team to Angelus League title and division playoffs with nine combined touchdowns (rushing/receiving/defense), three interceptions and four sacks...named All-Area as a junior and was a two-year starter at St. Francis before transferring to JSerra.



COLLEGE

- Totaled 198 yards and five TDs on 16 catches in 46 games (15 starts) at SMU
- Had four receptions for 30 yards and a TD in 13 games (six starts) for an offense that averaged 41.8 points and 489.8 yards per game in 2019
- Contributed to SMU's first 10-win season since 1984 and its first eight-game win streak since 1982 during his senior season.

PERSONAL

- Earned first-team all-district 25-5A honors and honorable mention All-State as a senior at Marble Falls (TX) High School.
- » Named team offensive MVP and one of "Texas' Best" 2016 Athletes by Dave Campbell's Texas Football Rising.
- » Tallied 74 pancake blocks as a senior.
- Also lettered in track and rodeo, advancing to the Texas High School Association's team-roping finals.

	RYAN	BECKE	R'S 20	20 GX	G REGL	JLAR-S	EASON S	STATIST	rics (C	CARD	INALS)			
				RECI	EIVING			RU:	SHING					
DATE	OPPONENT	P/S	NO.	YDS.	AVG.	LG	TD NO.	YDS.	AVG.	LG	TD W/L	SCORE		
09/13	at 49ers					NOT	ON ROSTER				W	24-20		
09/20	Washington					NOT	ON ROSTER				W	30-15		
09/27	Lions					NOT	ON ROSTER				L	23-26		
10/04	at Panthers					NOT	ON ROSTER				L	21-31		
10/11	at Jets			NOT ON ROSTER W 30-10										
10/19	at Cowboys					NOT	ON ROSTER				W	38-10		
10/25	Seahawks			NOT ON ROSTER W 37-										
11/08	Dolphins					NOT	ON ROSTER				L	31-34		
11/15	Bills					NOT	ON ROSTER				W	32-30		
11/19	at Seahawks					NOT	ON ROSTER				L	21-28		
11/29	at Patriots					NOT	ON ROSTER				L	17-20		
12/06	Rams					NOT	ON ROSTER				L	28-38		
12/13	at Giants					NOT	ON ROSTER				W	26-7		
12/20	Eagles			NOT ON ROSTER W 33-										
12/26	49ers			NOT ON ROSTER L 12-2										
01/03	at Rams					NOT	ON ROSTER				L	7-18		
2020 T	OTALS	0-0	0	0	0.0	0	0 0	0	0.0	0	0 8-8			

^{+ -} Overtime



ZAC DAWE

Defensive Lineman

33

BIRTHDATE 07/27/95 HEIGHT

WEIGHT 271 LBS NFL EXP. Rookie

Missed the 2017 season due to injury.

ACQUIRED
UDFA-'21

HOMETOWN

PLEASANT GROVE, UTAH

COLLEGE

BRIGHAM YOUNG

COLLEGE

- Played four seasons (2017-20) at Brigham Young University after redshirting as a freshman in 2016.
- » Recorded 81 total tackles (40 solo), 4.5 sacks and 13.5 tackles for loss in 38 career games.
- Finished with a career-high 43 total tackles (17 solo), 2.0 sacks, seven tackles for loss and two pass breakups in 12 games in 2020.
- » Recorded 22 total tackles (11 solo), 1.5 sacks and 2.5 tackles for loss as a junior in 2019.
- Tallied 16 total tackles (12 solo), four tackles for loss and 1.0 sack as a redshirt sophomore in 2018.

PERSONAL

- » Attended Pleasant Grove (Utah) High School where he lettered in football and wrestling.
- » Named a two-time All-American heavyweight wrestler.
- » Played on both the offensive and defensive lines in high school and earned all-state honors as a senior at both left tackle and nose guard.
- » Recorded 104 total tackles (81 solo), 9.0 sacks, two fumble recoveries and a touchdown in his high school career.

TRANSACTIONS

Signed by the Falcons as an undrafted free agent following the 2021 NFL Draft.



DORIAN ETHERIDGE

Inside Linebacker

BIRTHDATE 11/21/98 HEIGHT

WEIGHT 230 LBS NFL EXP.

Rookie

ACQUIRED

CFA-'21

HOMETOWN

CHARLESTON, W. VA.

COLLEGE

LOUISVILLE

COLLEGE

- Played four seasons (2017-20) at the University of Louisville in Louisville, Ky.
- » Recorded 258 total tackles (148 solo), 24 tackles for loss, 14 passes defensed, 4.0 sacks, four fumble recoveries and one forced fumble in 47 career games with the Cardinals.
- » Tallied 50 total tackles (31 solo), a career-high nine tackles for loss, 2.5 sacks, two passes defensed and one forced fumble in 11 games as a senior in 2020.
- Finished with 70 total tackles (45 solo), eight tackles for loss, six passes defensed, 1.0 sacks, one interception and one fumble recovery in 2019.
- » Registered 55 total tackles (32 solo), four tackles for loss,

- four passes defensed, two fumble recoveries and 0.5 sack in 10 games in 2018.
- » Started in 13 games as a true freshman, notching a careerhigh 83 total tackles (40 solo), three tackles for loss, two passes defensed and one fumble recovery.

PERSONAL

- » Attended Captial High School in Charleston, West Virginia.
- Led Capital to back-to-back state championship appearances as a junior and senior.
- » Earned first-team all-state honors as a senior in 2016.

TRANSACTIONS

» Signed by the Falcons as an undrafted free agent following the 2021 NFL Draft.



COLLEGE

- Played one season (2020) at the University of Arkansas after transferring from the University of Florida where he played three seasons (2017-19)
- Set the single-season school record for completion percentage, completing 68.5 percent of his passes as a redshirt senior in 2020 at Arkansas. Completed 163of-238 attempts (68.5 percent) for 2,107 yards, 17 touchdowns and four interecptions.
- Started three games as a redshirt junior at Florida in 2019 before suffering a season-ending injury.
- Completed 188-of-322 attempts (58.0 percent) for 2,457 yards, 24 touchdowns and six interceptions and rushed for

350 yards and seven touchdowns in 13 games as a redshirt sophomore at Florida in 2018.

PERSONAL

- Native of Crawfordville, Fla., and attended Wakulla High School where he lettered in football and baseball.
- Selected by the Boston Red Sox with the 947th pick in the 31st round of the 2019 MLB Amateur Draft.
- Earned Class 5A second-team all-state honors as both a iunior and senior
- Passed for 2,766 yards and 35 touchdowns and rushed for 245 yards and four touchdowns as a senior in 2015.

TRANSACTIONS

» Signed by the Falcons as an undrafted free agent following the 2021 NFL Draft.



COLLEGE

- Played four seasons (2017-20) at the University of Pittsburgh after redshirting as a freshman in 2016.
- Appeared in 39 games, starting the final 27 games of his collegiate career at left guard.
- Earned All-ACC honorable mention honors after starting all 11 games at left guard as a senior in 2020.
- Named third-team All-ACC after starting all 13 games at

- left guard and surrendering only 1.0 sack as a junior in 2019
- » Appeared in all 14 games with three starts at left guard as a sophomore in 2018.

PERSONAL

» Native of Arkon, Ohio and attended Coventry High School.

- » Began playing football as a junior in high school and earned second-team All-Ohio Division III honors.
- » Son of Anita Hargrove and Donnie Ruiz
- » Majored in communications.

TRANSACTIONS

» Signed by the Falcons as an undrafted free agent following the 2021 NFL Draft.



COLLEGE

» Played one full season (2019) at the University of Louisville after redshirting as a freshman in 2018 and opting out of the 2020 season.

TITUSVILLE, FLA.

- Recorded 266 carries for 1,533 yards (5.8 avg.) and nine touchdowns in 16 career games for the Cardinals.
- » Set the single-season program record for a running back with 1,525 rushing yards on 264 carries (5.8 avg.) and nine touchdowns as a redshirt freshman in 2019
- » His 1,525 rushing yards were the third-most by a freshman in ACC history.

Appeared in three games before taking a redshirt in his first season in 2018.

LOUISVILLE

PERSONAL

- » Native of Titusville, Fla., and attended Cocoa High School.
- Finished his career with more than 4,000 rushing yards and 40 touchdowns in high school.
- » Helped lead Cocoa High School to the Class 4A state championship where he recorded a 70-yard rushing touchdown.

TRANSACTIONS

» Signed by the Falcons as an undrafted free agent following the 2021 NFL Draft.



COLLEGE

- Played four seasons (2017-20) at Ball State University in Muncie, Ind.
- Recorded 576 carries for 2,902 yards (5.0 avg.) and 21 touchdowns in 33 games for the Cadinals.
- Rushed for 437 yards and six touchdowns on 80 carries (5.5 avg.) in three games as a senior in 2020.
- Finished with a career-high 1,275 rushing yards and 12

touchdowns on 248 attempts (5.1 avg.) in 12 games as a iunior in 2019.

- Registered 38 carries for 187 yards (4.9 avg.) as a sophomore in 2018.
- » Became the second freshman in school history to rush for more than 1,000 yards when he recorded 1,003 yards and three touchdowns on 210 carries (4.8 avg.) as a true freshman in 2017.

PERSONAL

- » Native of Atlanta and attended Locust Grove High School.
- » Named the Region 4/5A Offensive Player of the Year when rushing for 1,487 yards and 13 touchdowns as a senior in 2016.
- » Son of Lindsey and Tammie Lamons.

TRANSACTIONS

» Signed by the Falcons as an undrafted free agent following the 2021 NFL Draft.



COLLEGE

- Played four seasons (2017-20) at San Diego State University after redshirting as a freshman in 2016.
- » Recorded 148 total tackles (89 solo), four tackles for loss, 1.0 sack, one interception, eight passes defensed, three fumble recoveries and one forced fumble in four seasons for the Arters
- Finished with 40 total tackles (23 solo), 1.0 sack, 1.5 tackles for loss and three passes defensed as a senior in 2020
- Searned Pro Football Focus Honorable-Mention All-American in 2019.

» Recorded 92 total tackles (54 solo), 1.5 tackles for loss, one forced fumble, two fumble recoveries and an interception in 13 games (13 starts) as a junior in 2019.

PERSONAL

- » Attended Vista Murrieta (Calif.) High School where he lettered in football and basketball.
- Totaled 207 tackles (120 solo), seven tackles for loss, eight interceptions, 22 pass deflections, a forced fumble, three fumble recoveries, two blocked punts and a blocked field goal over his final two years.
- Son of Dwayne Johnson Sr., and Keshia Johnson and stepson of Rekio Hicks.

TRANSACTIONS

» Signed by the Falcons as an undrafted free agent following the 2021 NFL Draft.



COLLEGE

- Played four seasons (2017-20) at Mississippi State University after redshirting as a freshman in 2016.
- Tallied 102 total tackles (42 solo), 22 tackles for loss, 7.0 sacks, one forced fumble and one fumble recovery in 50
- games played for the Bulldogs.
- » Recorded 32 total tackles (eight solo), four tackles for loss and 2.0 sacks in 11 games as a senior in 2020.
- Tallied 30 total tackles (14 solo), seven tackles for loss and 4.0 sacks as a junior.

- Finished with 22 total tackles (12 solo), 6.5 tackles for loss and one fumble recovery in 13 games as a sophomore in 2018.
- Notched 18 total tackles (eight solo), 4.5 tackles for loss, 1.0 sack and one forced fumble as a redshirt freshman in 2017.
- » Three-time member of the SEC Fall Academic Honor Roll.

PERSONAL

- » Native of Starkville, Miss., and attended Starkville High School
- Helped lead Starkville to the Class 6A state championship as a senior, recording 33 total tackles (21 solo), nine tackles for loss, five pass deflections, one forced fumble and one fumble recovery.
- Son of Telesia and Melvin Jones. Has three sisters -Kelsey, Kierra and Monica - and two brothers - Jamal and Kula
- Earned his degree in business administration from Mississippi State.

TRANSACTIONS

Signed by the Falcons as an undrafted free agent following the 2021 NFL Draft.



COLLEGE

Saw action in 23 career games at Mississippi State, totaling 67 tackles (35 solo), two interceptions, including one for a touchdown, and five passes defensed. Played in six games in 2020, totaling 34 tackles, including one for a loss, and one pass defensed.

PERSONAL

Murphy prepped at West Point High School where he was a three-star athlete according to ESPN, Rivals and 247Sports. Ranked No. 5 overall recruit in Mississispipi by 247Sports and No. 4 overall via Rivals. He led West Point

247Sports. Ranked No. 5 overall recruit in Mississippi by 247Sports and No. 4 overall via Rivals. He led West Point to back-to-back Mississippi High School Activities Association 5A state titles as a junior and senior.

Son of Marcus Murphy Sr. and the late Demetrick Murphy.

TRANSACTIONS

» Signed by the Falcons as an undrafted free agent following the 2021 NFL Draft.



COLLEGE

- » He was named All-American via Sporting News (second team) and PFF College (second team) in 2020.
- Invited to the NFLPA Collegiate Bowl. Neuzil finished career with 44 straight starts at left guard — every game
- after he moved to that position from being a backup center during the week of the ULM game in the ninth game of the 2017 season.
- >> Two-time first-team All-Sun Belt and three-time All-Sun Belt from PFF College.

In his four seasons, App State ranked seventh (2020), 16th (2019), 14th (2018) and 22nd (2017) in rushing yards per game while ranking 40th (2020), 13th (2019), 21st (2018) and second (2017) in sacks allowed per game.

PERSONAL

» Neuzil was rated a two-star prospect by Rivals.com.

- Scout.com and 247Sports. Named First-team all-district and all-area selection as a tight end and caught 26 passes for 470 yards and two touchdowns as a senior. He also served as team's punter, averaging 45 yards per kick.
- » Son of Tina and Jeffrey, who played baseball at Kansas and professionally for the Kansas City Royals organization, winning one batting title as a minor league rookie and reaching Triple A.

TRANSACTIONS

» Signed by the Falcons as an undrafted free agent following the 2021 NFL Draft.



COLLEGE

Started all seven games as a senior and led the Bulls in receiving with 37 catches for 584 yards and two touchdowns. Nunn was named All-MAC Second Team after catching a pass in each game last season.

Started 12 games at wide receiver during his junior season in 2019. He led the Bulls in receiving with 49 catches for 687 yards and six touchdowns and was named All-MAC third team. Nunn recorded at least two receptions in all 12

games.

Appeared in 14 games as a sophomore and had 12 catches for 146 yards with one touchdown on the season. Played in all 12 games as a redshirt freshman. Had 15 catches for 301 yards and a touchdown on the season.

PERSONAL

Had 27 catches for 526 yards and three touchdowns his senior season at Jefferson High School. Also played in the 2015 Hillsborough County East-West Shrine Game.

TRANSACTIONS

» Signed by the Falcons as an undrafted free agent following the 2021 NFL Draft



COLLEGE

Played in 47 games over four years at Northwestern. Logged 169 total tackles (104 solo), with six tackles for loss, eight interceptions, one fumble recovery, and 23 passes defensed.

Played in nine games during his senior season in 2020. Made

41 tackles (25 solo), one interception, 1.5 tackles for loss, and four passes defensed.

PERSONAL

Ranked as a consensus three-star prospect by 247Sports, Scout, Rivals and ESPN ... Rated the No. 9 safety in the state of Georgia by Scout ... Team captain helped lead the War Eagles to back-to-back Georgia 4A State Semifinals ... Registered 150 tackles and four interceptions in two seasons at safety, while adding more than 120 catches over three seasons as a wide receiver ... Atlanta Journal-

Constitution All-State Team ... Two-time First Team All-Region (2015, '16) ... Two-time All-Metro (2015, '16) ... Played two seasons of varsity basketball and one season of lacrosse at Woodward Academy ... Father, Jason, played running back at the United States Naval Academy.

TRANSACTIONS

Signed by the Falcons as an undrafted free agent following the 2021 NFL Draft.



COLLEGE

- Earned Honorable mention All-Big Ten honors after posting 24 receptions for 233 yards with two touchdowns in 2020.
- Transferred to Northwestern from FAU where he was an All-Conference USA Honorable Mention pick.

PERSONAL

Sarned first-team All-Dade honors and was named Offensive MVP for both football and basketball ... Two-sport athlete (football and basketball where he earned All-Dade honorable mention honors and was the team's Offensive MVP... Offensive Player of the Year in football and Defensive Player of the Year in basketball ... Named Westminster Christian Male Athlete of the Year ... Tallied 24 receptions as a senior for 223 yards and four scores...averaged 9.2 yards per catch as a senior and 11.7 yards per catch as a junior...tallied five scores for Westminster and added three on the ground...defensively.

tallied 61 prep tackles with the majority coming as a junior.

TRANSACTIONS

» Signed by the Falcons as an undrafted free agent following the 2021 NFL Draft.



CAREER

- » Spent training camp, the preseason and the 2020 regular season on the Falcons practice squad.
- » Appeared in two games as a standard practice squad elevation and returned two kickoffs for 53 yards (26.5 avg.) as a rookie in 2020.
- » Played in 40 games with 55 carries for 319 yards and one touchdown. Recorded 194 receptions for 2,578 yards and 14 touchdowns. Also recorded 46 punt returns for 543 yards and one touchdown, as well as 74 kick returns for 1,689 yards and one touchdown.
- » Recorded 104 receptions for 1,437 yards and eight touchdowns in 11 games as a senior in 2019. With his 104 receptions, he surpassed Jerry Rice (103) for the most receptions in a single season in HBCU history.
- 2018 HERO Sports FCS All-America Third Team Return Specialist, Phil Steele OVC Special Teams Player of the

COLLEGE

Year, 2018 Phil Steele All-OVC First Team - Punt Returner, 2018 Phil Steele All-OVC Second Team - Wide Receiver, 2018 All-Ohio Valley Conference Second Team - Wide Receiver, 2018 All-Ohio Valley Conference Second Team - Return Specialist.

» 2017 Preseason All-Ohio Valley Conference.

» 2016 HERO Sports FCS Freshman All-American, 2016

BOXTOROW Honorable Mention, 2016 All-Ohio Valley Conference First Team, 2016 Ohio Valley Conference All-Newcomer Team.

PERSONAL

» Nolensville, Tennessee native.

TRANSACTIONS

- » Signed by the Atlanta Falcons as a college free agent on April 28, 2020.
- » Released by the Falcons on Sept. 5, 2020.
- » Signed to the Falcons practice squad on Sept. 6, 2020.

CHRIS ROWLAND'S NFL REGULAR SEASON RUSHING/RECEIVING STATISTICS

				REC	EIVING				RU:	SHING		
DATE TEAM	GP	GS	NO.	YDS.	AVG.	LG	TD	NO.	YDS.	AVG.	LG	TD
2020 Falcons	2	0	0	0	0.0	0	0	0	0	0.0	0	0
NFL TOTALS	2	0	0	0	0.0	0	0	0	0	0.0	0	0

CHRIS ROWLAND'S NFL REGULAR SEASON RETURN STATISTICS

		PUNT RETURNS										
DATE	TEAM	RET.	YDS.	AVG.	LG	TD	NO.	FC	YDS.	AVG.	LG	TD
2020	Falcons	2	53	26.5	27	0	0	1	0	0.0	0	0
NFL TO	OTALS	2	53	26.5	27	0	0	1	0	0.0	0	0

CHRIS ROWLAND'S SINGLE-GAME HIGHS: RUSHING/RECEIVING

All-Purpose Yards 53 at Tampa Bay Buccaneers, Jan 03, 2021 Longest Kickoff Return 27 at Tampa Bay Buccaneers, Jan 03, 2021 Kickoff Returns 2 at Tampa Bay Buccaneers, Jan 03, 2021 26 at Tampa Bay Buccaneers, Jan 03, 2021

Kickoff Return Yards 53 at Tampa Bay Buccaneers, Jan 03, 2021 Fair Catches 1 at Kansas City Chiefs, Dec 27, 2020

	CHRIS I	ROWL	AND'S	2020	GXG RE	GULA	R-SE	ASON	STAT	ISTICS	(FAI	LCON	IS)	
				REC	EIVING				RUS	HING				
DATE	OPPONENT	P/S	NO.	YDS.	AVG.	LG	TD	NO.	YDS.	AVG.	LG	TD	W/L	SCORE
09/13	Seahawks					PRAC	TICES	QUAD					L	25-38
09/20	at Cowboys					PRAC	TICES	SQUAD					L	39-40
09/27	Bears					PRAC	TICES	SQUAD					L	26-30
10/05	at Packers					PRAC	TICES	SQUAD					L	16-30
10/11	Panthers					PRAC	TICES	SQUAD					L	16-23
10/18	at Vikings					PRAC	TICES	SQUAD					W	40-23
10/25	Lions					PRAC	TICES	SQUAD					L	22-23
10/29	at Panthers					PRAC	TICES	SQUAD					W	25-17
11/08	Broncos					PRAC	TICES	SQUAD					W	34-27
11/22	at Saints					PRAC	TICES	SQUAD					L	9-24
11/29	Raiders					PRAC	TICES	SQUAD					W	43-6
12/06	Saints					PRAC	TICES	SQUAD					L	16-21
12/13	at Chargers					PRAC	TICES	SQUAD					L	17-20
12/20	Buccaneers					PRAC	TICES	QUAD					L	27-31
12/27	at Chiefs					PRAC	TICES	SQUAD					L	14-17
01/03	at Buccaneers					PRAC	TICES	QUAD					L	27-44
2020 T	OTALS	0-0	0	0	0.0	0	0	0	0	0.0	0	0	4-12	



JOE SCULTHORPE

Offensive Lineman

55

BIRTHDATE **06/11/98**

HEIGHT **6'3"**

WEIGHT 307 LBS NFLEXP. Rookie ACQUIRED
UDFA -'21

HOMETOWN

HAMPSTEAD, N.C.

COLLEGE

N.C. STATE

COLLEGE

A two-year starter for the Wolfpack, who has the versatility to play center or either guard spot. He earned third-team preseason All-ACC honors from Athon heading into his redshirt-senior season in 2020.

A second-team All-ACC choice by Pro Football Focus as a junior, he started all 11 games after seeing spot duty in his first two years at N.C. State.

PERSONAL

Played on both lines at Topsail High School for coach Wayne Inman, where he helped lead his team to the NC 3A state playoffs. He recorded 46 tackles with five tackles for loss and played in the 2015 Shrine Bowl as a senior. A varsity wrestler, he won the state 3-A heavyweight title as a sophomore and was runner-up as a junior.

A two-time ACC Academic Honor Roll member. Graduated in May of 2020 with a degree in sociology.

TRANSACTIONS

» Signed by the Falcons as an undrafted free agent following the 2021 NFL Draft.



KION SMITH

Offensive Lineman

BIRTHDATE 10/07/98

HEIGHT

WEIGHT 295 LBS NFL EXP.

ACQUIRED

Rookie

UDFA -'21

HOMETOWN

LUMBERTON, N.C.

COLLEGE

FAYETTEVILLE STATE

COLLEGE

Anchored the Broncos offensive line, starting every game over his three seasons at Fayetteville State. He earned Central Intercollegiate Athletic Association first-team All-Conference honors following his junior season as the Broncos advanced to a third-consecutive championship


game.

PERSONAL

A two-sport standout at Lumberton High School in Lumberton, North Carolina. The football lineman was decent at throwing the shot put and discus.

TRANSACTIONS

Signed by the Falcons as an undrafted free agent following the 2021 NFL Draft.



ERRO HOMPSON

Inside Linebacker

BIRTHDATE 10/01/97 HEIGHT

WEIGHT

NFL EXP Rookie ACQUIRED

HOMETOWN

6'1" 250 LBS

CFA -'21

FLORENCE, ALA.

MISSISSIPPI STATE

COLLEGE

- » Appeared in 50 career games with 40 starts. Made 29 straight starts at middle linebacker after assuming the starting role for the final three games of his redshirt freshman season.
- Became the 16th Bulldog to eclipse the 300-tackle mark and had double-digit tackles in 12 games during his career.

PERSONAL

- » Prepped at Florence High School where he logged 101 tackles, 18.0 tackles for loss, 2.0 sacks, and two pass breakups as a senior. He was a star running back for FHS before missing his sophomore season with a torn ACL and moving to linebacker.
- He is the son of LaMonica and Erroll, Sr. Thompson, and has one brother. Zach.

TRANSACTIONS

» Signed by the Falcons as an undrafted free agent following the 2021 NFL Draft.



USTIN RAMMEL

Wide Receiver

BIRTHDATE 07/04/98

HEIGHT 5'10"

WEIGHT 185 LBS

NFL EXP Rookie ACQUIRED

CFA -'21

HOMETOWN

SPRING, TEXAS

RICE

COLLEGE

» A four-time All-Conference USA selection and a two-year captain that saw action in 40 career games at Rice.
Trammell caught 142 passes for 1,744 yards with 13 touchdowns. He also logged 49 kickoff returns for 1,096 yards and 34 punt returns for 253 yards.

PERSONAL

- » Trammell was a two-time unanimous All-District 15-6A selection at Klein,. He caught 25 passes for 380 yards and nine touchdowns in five games before an injury as a senior and finished with 76 receptions for 1,105 yards and 16 touchdowns in his career. He played baseball, twice earning all-district honors, holds the Klein season a and career records for stolen bases.
- Father, Stephen Trammell, is the Executive Pastor at Champion Forest Baptist Church and Austin is a member of the church's Youth Ministry team.

TRANSACTIONS

» Signed by the Falcons as an undrafted free agent following the 2021 NFL Draft.

2020 **SEASON**

I WILL I HILLISAND



TEAM STATS

WON 4, LOST 12			RAHEEM MORRIS (11 GAM	ES) / DAN QUINN (5 GAMES)
09/13	L	25-38	Seattle	
09/20	L	39-40	at Dallas	21,708
09/27	L	26-30	Chicago	
10/05	L	16-30	at Green Bay	
10/11	L	16-23	Carolina	6,656
10/18	W	40-23	at Minnesota	
10/25	L	22-23	Detroit	7,796
10/29	W	25-17	at Carolina	5,240
11/08	w	34-27	Denver	7,665
11/22	L	9-24	at New Orleans	6,000
11/29	w	43-6	Las Vegas	9,124
12/06	L	16-21	New Orleans	8,713
12/13	L	17-20	at L.A. Chargers	
12/20	L	27-31	Tampa Bay	10,703
12/27	L	14-17	at Kansas City	13,470
01/03	L	27-44	at Tampa Bay	16,009

		2020	TEAM STA	TISTICS			
						ATL	OPP.
FIRST DOWNS						366	367
Rush	ing					86	97
Pass	ing					243	239
Pena	lty					37	31
Third	Down-Made/	Att			9	7/221	80/195
Third	Down Efficien	icy				43.9%	41.0%
Four	th Down-Made	/Att				15/26	10/23
	th Down Efficie	ncy				57.7%	43.5%
TOTAL NET YARDS						5,895	6,374
Avg.	Per Game					368.4	398.4
Tota	l Plays					1,078	1,034
Avg.	Per Play					5.5	6.2
NET YARDS RUSHIN	1G					1,532	1,677
Avg.	Per Game					95.8	104.8
Tota	Rushes					409	380
Avg.	Per Rush					3.7	4.4
NET YARDS PASSIN	IG					4,363	4,697
Avg.	Per Game					272.7	293.6
Sack	ed/Yards Lost				4	1/257	29/221
Gros	s Yards					4,620	4,918
Atte	mpts/Completi	ions			628	3/408	625/425
Pct. o	of Completion					55.0%	68.0%
	Intercepted					11	12
PUNTS/AVERAGE					56	/42.5	54/45.7
Net I	ounting Averag	e				39.3	41.8
PUNT RETURN/AV	G.				1	7/8.9	26/5.5
KICKOFF RETURN/	AVG.				20	/20.5	43/23.5
INTERCEPTION RET	URN/AVG.				12	2/17.0	11/3.6
PENALTIES/YARDS					8	3/736	91/800
FUMBLES/BALL LOS	ST					16/7	21/9
TOUCHDOWNS						41	49
Rush	ing					13	15
Pass	ing					27	34
Retu						1	0
EXTRA POINTS/AT						34/38	44/45
TWO POINT CONVI						1/3	2/4
FIELD GOALS/ATTE	MPTS				3	88/40	24/28
AVG. TIME OF POSS	SESSION					30:42	29:18
* SCORE BY PERIOD	S	Q1	Q2	Q3	Q4	01	PT
						-	
TEAM		91	131	70	104	(39

33/36

0

0/0 0/0 0/0 0/0

0/0

0/0 0/0 0/0

0 0/0 0 0/0 0 0/0 0/0

0/0

0/0 0/0 0/0 0/0 0 0 0 0 0 0

SCORING

H. Hurst R. Gage J. Jones B. Powell M. Ryan L. Treadwell B. Hill

O. Zaccheaus

Y. Koo C. Ridley T. Gurley II H. Hurst

* RUSHING	NO.	YDS	AVG		LONG		TD
T. Gurley II	195	678	3.5		35t		9
B. Hill	100	465	4.7		62		1
I. Smith	63	268 92	4.3 3.2		24		1
M. Ryan	29	92	3.2 4.5		16 11		2
R. Gage	4	7	1.8		3		0
K. Smith B. Powell	2	7	3.5		4		0
T. Brooks-James	3	4	13		4		0
Q. Ollison	1	3	3.0		3		0
S. Neasman	i	2	2.0		2		0
C. Ridley	5	ī	0.2		8		0
O. Zaccheaus	1	Ö	0.0		0		0
M. Schaub	3	-4	-1.3		-1		0
TEAM	409	1,532	3.7		62		13
OPPONENTS	380	1,677	4.4		45		15
* RECEIVING	TAR	NO.	YDS	AVG	LON	ıc	TD
C. Ridley	143	90	1,374	15.3	63	16	9
R. Gage	109	72	786	10.9	35		4
H Hurst	88	56	571	10.2	42		6
J. Jones	68	51	771	15.1	44		3
T. Gurley II	35	25	164	6.6	26		0
O. Zaccheaus	32	20	274	13.7	51	t	1
B. Hill	30	25	199	8.0	26		0
I. Smith	26	17	75	4.4	17		0
C. Blake	18	13	141	10.8	25		0
B. Powell	18	12	69	5.8	13		2
K. Smith	15	11	59	5.4	13		0
L. Stocker	11	7	63	9.0	25		0
L. Treadwell	7	6	49	8.2	14		2
J. Graham	5	3	25	8.3	11		0
TEAM	605	408	4,620	11.3	63		27
OPPONENTS	600	425	4,918	11.6	58		34
* INTERCEPTIONS	NO.	YDS	AVG		LONG		TD
B. Wreh-Wilson	3	26	8.7		23		0
D. Jones	2	84	42.0		67t		1
F. Oluokun	2	65	32.5		51		0
R. Allen	2	29	14.5		19		0
K. Neal	1	0	0.0		0		0
A. Terrell	1	0	0.0		0		0
D. Dennard	1	0	0.0		0		0
TEAM	12	204	17.0		67 t		1
OPPONENTS	11	40	3.6		20		0
* FUMBLES	FUM	LST	FF		REC		TD
M. Ryan	6	3	0		1		0
S. Neasman	1	1	0		0		0
B. Hill	2	1	0		1		0
B. Powell	2	1	0		0		0
C. Ridley	1	1	0		0		0
T. Gurley II	2	0	0		2		0
I. Smith	1	0	0		0		0
J. Tuioti-Mariner	0	0	1		1		0
K. Smith	0	0	0		1		0
F. Oluokun	16	7	5		6		0
TEAM	21				4		0
OPPONENTS							0
* PUNTING	21	7	U		4		
				ТВ	IN	LG	В
S. Hofrichter	NO. 56	YDS AVG 2,381 42.5	NET 39.3	TB 2	IN 17	LG 57	0
S. Hofrichter TEAM	NO. 56 56	YDS AVG 2,381 42.5 2,381 42.5	NET 39.3 39.3	2	IN 17 1 7		0
S. Hofrichter TEAM	NO. 56	YDS AVG 2,381 42.5	NET 39.3	2	IN 17	57	0
S. Hofrichter TEAM OPPONENTS	NO. 56 56 54	YDS AVG 2,381 42.5 2,381 42.5 2,468 45.7	NET 39.3 39.3 41.8	2 2 3	IN 17 17 27	57 57 67	0 0
S. Hofrichter TEAM OPPONENTS * PUNT RETURNS	NO. 56 56 54 RET	YDS AVG 2,381 42.5 2,381 42.5 2,468 45.7 FC	NET 39.3 39.3 41.8 YDS	2 2 3 AVG	IN 17 17 27	57 57 67	0 0 TD
S. Hofrichter TEAM OPPONENTS * PUNT RETURNS B. Powell	NO. 56 56 54 RET	YDS AVG 2,381 42.5 2,381 42.5 2,468 45.7 FC 22	NET 39.3 39.3 41.8 YDS 152	2 2 3 AVG 8.9	IN 17 17 27 LON 24	57 57 67	0 0 0 TD
S. Hofrichter TEAM OPPONENTS * PUNT RETURNS B. Powell C. Rowland	NO. 56 56 54 RET 17 0	YDS AVG 2,381 42.5 2,381 42.5 2,468 45.7 FC 22 1	NET 39.3 39.3 41.8 YDS 152 0	2 2 3 AVG 8.9 0.0	IN 17 17 27 LON 24	57 57 67	0 0 0 TD 0
S. Hofrichter TEAM OPPONENTS * PUNT RETURNS B. Powell C. Rowland TEAM	NO. 56 56 54 RET 17 0	YDS AVG 2,381 42.5 2,381 42.5 2,468 45.7 FC 22 1 23	NET 39.3 39.3 41.8 YDS 152 0	2 2 3 AVG 8.9 0.0 8.9	IN 17 17 27 LON 24 0	57 57 67	0 0 0 TD 0
S. Hofrichter TEAM OPPONENTS PUNT RETURNS B. Powell C. Rowland TEAM OPPONENTS	NO. 56 56 54 RET 17 0 17	YDS AVG 2,381 42.5 2,381 42.5 2,468 45.7 FC 22 1 23 19	NET 39.3 39.3 41.8 YDS 152 0 152 142	2 2 3 AVG 8.9 0.0	IN 17 17 27 LON 24 0 24 21	57 57 67 IG	0 0 0 TD 0 0
S. Hofrichter TEAM OPPONENTS PUNT RETURNS B. Powell C. Rowland TEAM OPPONENTS KICKOFF RETURNS	NO. 56 56 54 RET 17 0 17 26 NO.	YDS AVG 2,381 42.5 2,381 42.5 2,468 45.7 FC 22 1 23 19 YDS	NET 39.3 39.3 41.8 YDS 152 0 152 142 AVG	2 2 3 AVG 8.9 0.0 8.9	IN 17 17 27 LON 24 0 24 21 LONG	57 57 67 IG	0 0 0 TD 0 0 0
S. Hofrichter TEAM OPPONENTS PUNT RETURNS B. Powell C. Rowland TEAM OPPONENTS KICKOFF RETURNS B. Powell	NO. 56 56 54 RET 17 0 17 26 NO. 17	YDS AVG 2,381 42.5 2,381 42.5 2,468 45.7 FC 22 1 23 19 YDS 343	NET 39.3 39.3 41.8 YDS 152 0 152 142 AVG 20.2	2 2 3 AVG 8.9 0.0 8.9	IN 17 17 27 LON 24 0 24 21 LONG	57 57 67 IG	0 0 0 TD 0 0 0
S. Hofrichter TEAM OPPONENTS PUNT RETURNS B. Powell C. Rowland TEAM OPPONENTS * KICKOFF RETURNS B. Powell C. Rowland	NO. 56 56 54 RET 17 0 17 26 NO. 17 2	YDS AVG 2,381 42.5 2,381 42.5 2,468 45.7 FC 22 1 23 19 YDS 343 53	NET 39.3 39.3 41.8 YDS 152 0 152 142 AVG 20.2 26.5	2 2 3 AVG 8.9 0.0 8.9	IN 17 17 27 LON 24 0 24 21 LONG 29 27	57 57 67 IG	0 0 0 TD 0 0 0
S. Hofrichter TEAM OPPONENTS PUNT RETURNS B. Powell C. Rowland TEAM OPPONENTS KICKOFF RETURNS B. Powell C. Rowland C. Rowland	NO. 56 56 54 RET 17 0 17 26 NO. 17 2 1	YDS AVG 2,381 42.5 2,381 42.5 2,468 45.7 FC 22 1 19 YDS 343 53 13	NET 39.3 39.3 41.8 YDS 152 0 152 142 AVG 20.2 26.5 13.0	2 2 3 AVG 8.9 0.0 8.9	IN 17 17 27 LON 24 0 24 21 LONG 29 27 13	57 57 67 IG	0 0 0 1D 0 0 0
S. Hofrichter TEAM OPPONENTS PUNT RETURNS B. Powell C. Rowland TEAM OPPONENTS KICKOFF RETURNS B. Powell C. Rowland J. Graham TEAM	NO. 56 56 54 RET 17 0 17 26 NO. 17 2 1 20	YDS AVG 2,381 42.5 2,381 42.5 2,468 45.7 FC 22 1 19 YDS 343 53 13 409	NET 39.3 39.3 41.8 YDS 152 0 152 142 AVG 20.2 26.5 13.0 20.5	2 2 3 AVG 8.9 0.0 8.9	IN 17 17 27 LON 24 0 24 21 LONG 29 27 13 29	57 57 67 IG	0 0 0 0 0 0 0 0 0
S. Hofrichter TEAM OPPONENTS PUNT RETURNS B. Powell C. Rowland TEAM OPPONENTS KICKOFF RETURNS B. Powell C. Rowland C. Rowland	NO. 56 56 54 RET 17 0 17 26 NO. 17 2 1	YDS AVG 2,381 42.5 2,381 42.5 2,468 45.7 FC 22 1 19 YDS 343 53 13	NET 39.3 39.3 41.8 YDS 152 0 152 142 AVG 20.2 26.5 13.0	2 2 3 AVG 8.9 0.0 8.9	IN 17 17 27 LON 24 0 24 21 LONG 29 27 13	57 57 67 IG	0 0 0 1D 0 0 0
S. Hofrichter TEAM OPPONENTS PUNT RETURNS B. Powell C. Rowland TEAM OPPONENTS KICKOFF RETURNS B. Powell C. Rowland J. Graham TEAM	NO. 56 56 54 RET 17 0 17 26 NO. 17 2 1 20	YDS AVG 2,381 42.5 2,381 42.5 2,468 45.7 FC 22 1 1 23 19 YDS 343 53 13 409 1,010	NET 39.3 39.3 41.8 YDS 152 0 152 142 AVG 20.2 26.5 13.0 20.5	2 2 3 AVG 8.9 0.0 8.9 5.5	IN 17 17 27 LON 24 0 24 21 LONG 29 27 13 29	57 57 67 IG	0 0 0 0 0 0 0 0 0
S. Hofrichter TEAM OPPONENTS -PUNT RETURNS B. Powell C. Rowland TEAM OPPONENTS -YKCKOFF BETURNS B. Powell C. Rowland J. Grahm TEAM OPPONENTS -TEAM OPPONENTS -TEAM OPPONENTS -TEAM -	NO. 56 56 54 RET 17 0 17 26 NO. 17 2 1 20 43 1-19	YDS AVG 2,381 42.5 2,381 42.5 2,468 45.7 FC 22 1 1 23 19 YDS 343 53 13 409 1,010	NET 39.3 39.3 41.8 YDS 152 0 152 142 AVG 20.2 26.5 13.0 20.5 23.5 30-33	2 2 3 AVG 8.9 0.0 8.9 5.5	IN 17 17 27 LON 24 0 24 21 LONG 29 27 13 29 76	57 57 67 IG	0 0 0 0 0 0 0 0 0 0 0 0 0 0 0
S. HOMICHER TEAM OPPONENTS PUNT RETURNS B. Powell TEAM OPPONENTS **KICKOFF RETURNS B. Powell C. Rowland J. Graham TEAM OPPONENTS **TICKOFF RETURNS POWELL TEAM OPPONENTS **TICKOFF RETURNS TEAM OPPONENTS **TICKOFF RETURNS TEAM OPPONENTS **TICKOFF RETURNS TEAM OPPONENTS **TICKOFF RETURNS **TICKOFF RETURNS TEAM OPPONENTS **TICKOFF RETURNS **TICKOFF RETURNS TEAM OPPONENTS **TICKOFF RETURNS TEAM OPPONENT	NO. 56 56 54 RET 17 0 17 26 NO. 17 2 1 20 43 1-19 0/0 0/0	YDS AVG 2,381 42.5 2,381 42.5 2,468 45.7 FC 22 1 1 23 19 YDS 343 53 13 409 1,010	NET 39.3 39.3 41.8 YDS 152 0 152 142 AVG 20.2 26.5 13.0 20.5 23.5 20.9 0/0	2 2 3 AVG 8.9 0.0 8.9 5.5	IN 17 17 27 LON 24 0 24 21 LONG 29 27 13 29 76 40-49 8/9 0/0	57 57 67 IG	0 0 0 0 0 0 0 0 0 0 0 0 0 0 0 0 0 0 0
S. Hofrichter TEAM OPPONENTS "PUNT RETURNS B. Powell C. Rowland TEAM OPPONENTS "KICKOFF BETURNS B. Powell C. Rowland J. Graham TEAM OPPONENTS "FIELD GOALS "Y. Koo E. Fry TEAM	NO. 56 56 54 RET 17 0 17 26 NO. 17 2 1 20 43 1-19 0/0 0/0 0/0	YDS AVG 2,381 42.5 2,468 45.7 FC 22 1 1 23 19 YDS 343 52 13 409 1,010 1/1 1/1	NET 39.3 39.3 41.8 YDS 152 0 152 142 AVG 20.2 26.5 13.0 20.5 23.5 30-33 11/12 0 0/11/12	2 2 3 AVG 8.9 0.0 8.9 5.5	IN 17 17 27 LON 24 0 0 24 21 LONG 29 27 76 40-49 8/9 0/0 8/9	57 57 67 IG	0 0 0 0 0 0 0 0 0 0 0 0 0 0 0 0 0 0 0
S. HOMICHER TEAM OPPONENTS PUNT RETURNS B. Powell TEAM OPPONENTS **KICKOFF RETURNS B. Powell C. Rowland J. Graham TEAM OPPONENTS **TICKOFF RETURNS POWELL TEAM OPPONENTS **TICKOFF RETURNS TEAM OPPONENTS **TICKOFF RETURNS TEAM OPPONENTS **TICKOFF RETURNS TEAM OPPONENTS **TICKOFF RETURNS **TICKOFF RETURNS TEAM OPPONENTS **TICKOFF RETURNS **TICKOFF RETURNS TEAM OPPONENTS **TICKOFF RETURNS TEAM OPPONENT	NO. 56 56 54 RET 17 0 17 26 NO. 17 2 1 20 43 1-19 0/0 0/0	YDS AVG 2,381 42.5 2,381 42.5 2,468 45.7 FC 22 1 1 23 19 YDS 343 53 13 409 1,010	NET 39.3 39.3 41.8 YDS 152 0 152 142 AVG 20.2 26.5 13.0 20.5 23.5 20.9 0/0	2 2 3 AVG 8.9 0.0 8.9 5.5	IN 17 17 27 LON 24 0 24 21 LONG 29 27 13 29 76 40-49 8/9 0/0	57 57 67	0 0 0 0 0 0 0 0 0 0 0 0 0 0 0 0 0 0 0

2-Pt Conv: C. Ridley 1, TM 1-3, OPP 2-4

SACKS: D. Jones 4.5, G. Jarrett 4.0, F. Oluokun 3.0, S. Means 3.0, D. Fowler Jr. 3.0, C. Harris 3.0, A. Bailey 1.5, S. Neasman 1.0, I. Oliver 1.0, T. McKinley 1.0, K. Neal 1.0, J. Tuloti-Mariner 1.0, J. Cominsky 1.0, T. Davison 0.5, J. Hawkins 0.5, TM 29.0, OPP 41.0 FUM/LOST: M. Ryan 6/3, B. Hill 2/1, B. Powell 2/1, T. Gurley II 2/0, C. Ridley 1/1, S. Neasman 1/1, I. Smith 1/0, F. Oluokun 1/0, TM 16/7, OPP 21/9

PTS 144

0 0 0

* PASSING	ATT	CMP	YDS	CMP%	YDS/ATT	TD	TD%	INT	INT%	LONG	SACK/	LOST	RATING
M. Ryan	626	407	4,581	65.0	7.3	26	4.2	11	1.8	63	41/	257	93.3
R. Gage	2	1	39	50.0	19.5	1	50.0	0	0.0	39t	0/	0	135.4
TEAM	628	408	4,620	65.0	7.4	27	4.3	11	1.8	63	41/	257	93.9
OPPONENTS	625	425	4,918	68.0	7.9	34	5.4	12	1.9	58	29/	221	101.7

STATISTICAL REVIEW

WON 4, LOST 1	12		RAHEEM MORRIS (11 GAI	MES) / DAN QUINN (GAMES
09/13	L	25-38	Seattle	
09/20	L	39-40	at Dallas	21,708
09/27	L	26-30	Chicago	
10/05	L	16-30	at Green Bay	
10/11	L	16-23	Carolina	6,656
10/18	W	40-23	at Minnesota	
10/25	L	22-23	Detroit	7,796
10/29	W	25-17	at Carolina	5,240
11/08	W	34-27	Denver	7,665
11/22	L	9-24	at New Orleans	6,000
11/29	W	43-6	Las Vegas	9,124
12/06	L	16-21	New Orleans	8,713
12/13	L	17-20	at L.A. Chargers	
12/20	L	27-31	Tampa Bay	10,703
12/27	L	14-17	at Kansas City	13,470
01/03	L	27-44	at Tampa Bay	16,009

		2020	TEAM STA	TISTICS		
					AT	L OPP.
FIRST DOWN	S				36	6 367
	Rushing				8	6 97
	Passing				24	
	Penalty				3	
	Third Down-Ma				97/22	
	Third Down Effic	iency			43.99	6 41.0%
	Fourth Down-M	ade/Att			15/2	6 10/23
	Fourth Down Eff	iciency			57.79	6 43.5%
TOTAL NET Y					5,89	
	Avg. Per Game				368.	
	Total Plays				1,07	8 1,034
	Avg. Per Play				5.	5 6.2
NET YARDS R					1,53	
	Avg. Per Game				95.	
	Total Rushes				40	9 380
	Avg. Per Rush				3.	7 4.4
NET YARDS P	ASSING				4,36	3 4,697
	Avg. Per Game				272.	
	Sacked/Yards Li	ost			41/25	7 29/221
	Gross Yards				4,62	0 4,918
	Attempts/Comp	oletions			628/40	8 625/425
	Pct. of Completi	on			65.09	6 68.0%
	Had Intercepted				1	1 12
PUNTS/AVER	RAGE				56/42.	5 54/45.7
	Net Punting Ave	rage			39.	3 41.8
PUNT RETUR	N/AVG.				17/8.	9 26/5.5
KICKOFF RET	URN/AVG.				20/20.	5 43/23.5
INTERCEPTIO	N RETURN/AVG				12/17.0	0 11/3.6
PENALTIES/Y	ARDS				83/73	6 91/800
FUMBLES/BA	LL LOST				16/	7 21/9
TOUCHDOW	NS				4	1 49
	Rushing				1	3 15
	Passing				2	7 34
	Returns					1 0
EXTRA POINT	S/ATTEMPTS				34/3	8 44/45
TWO POINT	CONVERSION/AT	T.			1/	3 2/4
FIELD GOALS	/ATTEMPTS				38/4	0 24/28
AVG. TIME O	F POSSESSION				30:4	
* SCORE BY P	ERIODS	01	Q2	Q3	04	OT PT:

TEAM		91	1	31	70	104		0	396
OPPONENTS		68	10	00	96	150)	0	414
SCORING	TD	RU	PA	RT	K-PAT	FG	2PT	S	PTS
Y. Koo	0	0	0	0	33/36	37/39	0	0	144
C. Ridley	9	0	9	0	0/0	0/0	1	0	56
T. Gurley II	9	9	0	0	0/0	0/0	0	0	54
H. Hurst	6	0	6	0	0/0	0/0	0	0	36
R. Gage	4	0	4	0	0/0	0/0	0	0	24
J. Jones	3	0	3	0	0/0	0/0	0	0	18
B. Powell	2	0	2	0	0/0	0/0	0	0	12
M. Ryan	2	2	0	0	0/0	0/0	0	0	12
L. Treadwell	2	0	2	0	0/0	0/0	0	0	12
B. Hill	1	1	0	0	0/0	0/0	0	0	6
D. Jones	1	0	0	1	0/0	0/0	0	0	6
I. Smith	1	1	0	0	0/0	0/0	0	0	6
O. Zaccheaus	1	0	1	0	0/0	0/0	0	0	6
E. Fry	0	0	0	0	1/2	1/1	0	0	4
TEAM	41	13	27	1	34/38	38/40	1	0	396
ODDONENTS	40	15	24	_	44/45	24/20	2	_	43.4

RUSHING	NO.	YDS	AVG		LONG		ID
T. Gurley II	195	678	3.5		35t		9
B. Hill	100	465	4.7		62		1
I. Smith	63	268	4.3		24		1
M. Ryan	29	92	3.2		16		2
R. Gage	2	9	4.5		11		0
K. Smith	4	7	1.8		3		0
	2	7	3.5		4		
B. Powell	3	4	1.3		4		0
T. Brooks-James							0
Q. Ollison	1	3	3.0		3		0
S. Neasman	1	2	2.0		2		0
C. Ridley	5	1	0.2		8		0
O. Zaccheaus	1	0	0.0		0		0
M. Schaub	3	-4	-1.3		-1		0
TEAM	409	1.532	3.7		62		13
TEAM							
OPPONENTS	380	1,677	4.4		45		15
* RECEIVING	TAR	NO.	YDS	AVG	LON		TD
C. Ridley	143	90	1,374	15.3	63	i G	9
	109			10.9	35		
R. Gage		72	786				4
H. Hurst	88	56	571	10.2	42		6
J. Jones	68	51	771	15.1	44		3
T. Gurley II	35	25	164	6.6	26		0
O. Zaccheaus	32	20	274	13.7	511		1
B. Hill	30	25	199	8.0	26		0
B. HIII I. Smith	26	17	75	4.4	17		0
C. Blake	18	13	141	10.8	25		0
B. Powell	18	12	69	5.8	13		2
K. Smith	15	11	59	5.4	13		0
L. Stocker	11	7	63	9.0	25		0
L. Treadwell	7	6	49	8.2	14		2
J. Graham	5	3	25	8.3	11		0
J. Granani	605	408		11.3	63		
TEAM			4,620				27
OPPONENTS	600	425	4,918	11.6	58		34
* INTERCEPTIONS	NO.	YDS	41/0		LONG		TD
INTERCEPTIONS	NO. 3	7DS 26	AVG 8.7		23		
B. Wreh-Wilson							0
D. Jones	2	84	42.0		67t		1
F. Oluokun	2	65	32.5		51		0
R. Allen	2	29	14.5		19		0
K. Neal	1	0	0.0		0		0
A. Terrell	1	0	0.0		0		0
D. Dennard	i	Ö	0.0		0		0
D. Dellilard	12	204	17.0		67t		ī
TEAM					6/ t		
OPPONENTS	11	40	3.6		20		0
* FUMBLES	FUM	LST	FF		REC		TD
	6 6	3	0		REC 1		
M. Ryan							0
S. Neasman	1	1	0		0		0
B. Hill	2	1	0		1		0
B. Powell	2	1	0		0		0
C. Ridlev	1	1	0		0		0
T. Gurley II	2	0	0		2		0
I. Smith	1	0	0		0		0
	0	0	1		1		
J. Tuioti-Mariner							0
K. Smith	0	0	0		1		0
F. Oluokun	1	0	4		0		0
F. Oluokun TEAM	16	7	5		6		0
OPPONENTS	21	9	0		4		0
* PUNTING	NO.	YDS AVG	NET	TB	IN	LG	В
S. Hofrichter	56	2,381 42.5	39.3	2	17	57	0
S. Hofrichter TEAM	56	2,381 42.5	39.3	2	17	57	0
OPPONENTS	54	2,468 45.7	41.8	3	27	67	0
		2,400 43.7	71.0	_		0,	
* PUNT RETURNS	RET	FC	YDS	AVG	LON	IG	TD
B. Powell	17	22	152	8.9	24		0
C. Rowland	0	1	0	0.0	0		0
	17	23	152	8.9	24		0
TEAM				8.9			0
OPPONENTS	26	19	142	5.5	21		0
* KICKOFF RETURNS	NO.	YDS	AVG		LONG		TD
		343	AVG		20		
B. Powell	17	343	20.2		29		0
C. Rowland	2	53	26.5		27		0
J. Graham	1	13	13.0		13		0
TEAM	20	409	20.5		29		0
OPPONENTS	43	1,010	23.5		76		ō

V. Koc. (496, 496) (426, 276, 416, 326) (296, 366, 489UL) (7 (466, 316, 546) (396, 216, 476, 486) (436, 736, 546) (336, 336) (336, 736, 336) (336, 736, 336) (336, 736, 336) (336, 736, 336) (336, 736, 336) (336, 736, 336) (336, 736, 336) (336, 736, 336) (336, 736, 336) (336, 736, 736) (336, 736, 736) (336, 736, 736) (336, 736, 736) (336, 736, 736) (336, 736, 736) (336, 736, 736) (336, 736, 736) (336, 736, 736) (336, 736, 736) (336, 736, 736) (336, 736, 736) (336, 736, 736) (336, 736, 736) (336, 736, 736) (336, 736, 736) (336, 736, 736) (336, 73

2-Pt Conv: C. Ridley 1, TM 1-3, OPP 2-4

SACKS: D. Jones 4.5, G. Jarrett 4.0, F. Oluokun 3.0, S. Means 3.0, D. Fowler Jr. 3.0, C. Harris 3.0, A. Bailey 1.5, S. Neasman 1.0, I. Oliver 1.0, T. McKinley 1.0, K. Neal 1.0, J. Tuioti-Mariner 1.0, J. Cominsky 1.0, T. Davison 0.5, J. Hawkins 0.5, TM 29.0, OPP 41.0 FUM/LOST: M. Ryan 6/3, B. Hill 2/1, B. Powell 2/1, T. Gurley II 2/10, C. Ridley 1/1, S. Neasman 1/1, I. Smith 1/0, F. Oluokun 1/0, TM 16/7, OPP 21/9

* PASSING	ATT	CMP	YDS	CMP%	YDS/ATT	TD	TD%	INT	INT%	LONG	SACK/	LOST	RATING
M. Ryan	626	407	4,581	65.0	7.3	26	4.2	11	1.8	63	41/	257	93.3
R. Gage	2	1	39	50.0	19.5	1	50.0	0	0.0	39t	0/	0	135.4
TEAM	628	408	4,620	65.0	7.4	27	4.3	11	1.8	63	41/	257	93.9
OPPONENTS	625	425	4,918	68.0	7.9	34	5.4	12	1.9	58	29/	221	101.7

STATISTICAL REVIEW

TWO-POINT CONVERSIONSFALCONS TOTAL 1-3 OPP TOTAL 2-4

Matt Ryan At Vikings 10/1	FALCONS INDIV	IDU <i>F</i>	AL SINGLE-0	GAME BES	iTS
Touchdowns 2	Points	24	-	Cowboys	09/20
I	T l l	2		at Vikings	
Todd Gurley II	louchdowns		11		
Calvin Ridley 2d Cowboys Calvin Ridley vs. Seahawks					
Cowboys			11		
Seahawks Seahawks				Cowboys	
Passes Completed 37 Matt Ryan Vs. Seahawks Vs. Matt Ryan at Vikings 10/1 Vs. Matt Ryan at Vikings 10/2 Matt Ryan at Vikings				Seahawks	
Seahawks Seahawks					
Yards Per Attempt	Passes Completed	37	Matt Ryan	vs. Seahawks	
Yards Per Attempt 9.4 Matt Ryan at Panthers 10/2 Touchdown Passes 4 Matt Ryan at Vikings 10/1 Matt Ryan at Vikings 10/1 Matt Ryan at Vikings 10/1 Matt Ryan at Vikings 10/2 Matt Ryan at Vikings 10/3 Matt Ryan at Vikings 10/4 Matt Ryan					12/2
Matt Ryan at Vikings 10/1	_				
Matt Ryan	Yards Per Attempt				
Cowboys Calvin Ridley Succaneers 12/2 Succaneers 12/2	I ouchdown Passes	4			
Succaneers Succaneers Succaneers 12/2 Seahawks 12/2	Dass Dosontions	10		Cowboys	
Touchdown Receptions 2				Buccaneers	
Calvin Ridley at Cowboys Calvin Ridley vs. Seahawks Seahawks Vs. Seaks Vs. Sears Ol/Oliver Vs. Sears Ol/Oliver Vs. Seaks Vs. Sears Ol/Oliver Oliver Oliver Vs. Sears Ol/Oliver Oliver Oli				Buccaneers	
Cowboys Cowboys Calvin Ridley Seahawks Seahaw	Touchdown Receptions				
Seahawks Seahawks			,	Cowboys	
Rushing Attempts 3	D 1: V :	10-	-	Seahawks	
			.!!	Panthers	
Rushing Touchdowns 2			11		- '
Todd Gurley		10.4	Brian Hill	Buccaneers	01/0
Yards From Scrimmage 163	Rushing Touchdowns	2	<u> </u>	vs. Lions	10/2
Succaneers Succaneers Succaneers			<u> </u>	at Packers	10/0
Name	Yards From Scrimmage	163	Calvin Ridley		12/20
Ricardo Allen at Buccaneers	Combined Net Yards	163	Calvin Ridley	vs. Buccaneers	12/20
Foyesade at Chiefs 12/2	Interceptions Made	1		at Buccaneers	01/0
Oliokun					
Wilson Chargers Deion Jones vs. Raiders 11/2			Oluokun		
Deion Jones vs. Raiders 11/2			Blidi Wreh- Wilson	at Chargers	12/1
Ricardo Allen vs. Broncos 11/0					11/2
Wilson			Ricardo Allen	vs. Broncos	11/0
Foyesade			Wilson		10/2
Oliokun					
Darqueze			Oluokun		
Dennard Blidi Wreh- Wilson Wils					
Wilson W			Dennard		
Tackles 14 Foyesade Oluokun vs. Oluokun 10/Panthers Sacks 2.0 Steven Means vs. Saints 12/0 Punts 6 Sterling vs. Bears 09/2			Wilson		
Olúokun Panthers Sacks 2.0 Steven Means vs. Saints 12/0 Means Punts 6 Sterling vs. Bears 09/2					
Means Punts 6 Sterling vs. Bears 09/2			Oluokun	Panthers	
Punts 6 Sterling vs. Bears 09/2	Sacks	2.0	Means	vs. Saints	12/0
	Punts	6	Sterling Hofrichter	vs. Bears	09/2

	-	2020 [DEFENS	IVE	STATISTICS					
PLAYER	SOLO	ASST.	TOTAL	TFL	SACKS/YDS.	PR	FR	FF	INT./YDS.	PD
F. Oluokun	78	39	117	4	3.0/19.0	9	1	4	2/65	4
D. Jones	73	33	106	9	4.5/38.5	10	1	1	2/84	6
K. Neal	74	24	98	9	1.0/9.0	3	1	0	1/0	2
A. Terrell	61	13	74	3	0.0/0.0	1	0	3	1/0	7
I. Oliver	51	19	70	4	1.0/12.0	2	0	1	0/0	6
G. Jarrett	27	25	52	8	4.0/29.5	21	1	0	0/0	0
K. Sheffield	37	13	50	0	0.0/0.0	0	0	1	0/0	3
M. Walker	26	13	39	1	0.0/0.0	2	0	1	0/0	1
S. Means	21	17	38	3	3.0/23.0	6	0	2	0/0	0
D. Dennard	28	8	36	2	0.0/0.0	0	0	0	1/0	5
T. Davison	15	21	36	2	0.5/6.0	2	0	0	0/0	0
J. Cominsky	14	14	28	3	1.0/4.0	3	1	0	0/0	0
R. Allen	18	7	25	1	0.0/0.0	0	0	0	2/29	5
D. Fowler Jr.	12	11	23	4	3.0/15.5	8	0	1	0/0	1
D. Kazee	17	3	20	0	0.0/0.0	0	0	1	0/0	0
S. Neasman	15	5	20	2	1.0/9.0	1	0	0	0/0	0
J. Tuioti-Mariner	15	5	20	1	1.0/8.0	5	2	1	0/0	2
C. Harris	8	9	17	3	3.0/18.0	5	0	0	0/0	2
A. Bailey	8	7	15	2	1.5/14.5	5	0	0	0/0	0
T. McKinley	5	3	8	1	1.0/9.0	7	0	0	0/0	1
B. Wreh-Wilson	5	3	8	1	0.0/0.0	0	0	0	3/26	4
M. Davidson	2	6	8	0	0.0/0.0	0	0	0	0/0	1
J. Hawkins	3	4	7	0	0.5/6.0	1	0	0	0/0	0
J. Carter	4	1	5	0	0.0/0.0	0	0	0	0/0	0
D. Senat	2	2	4	0	0.0/0.0	0	1	0	0/0	0
L. Reynolds	2	1	3	0	0.0/0.0	0	1	1	0/0	1
E. Robinson	1	2	3	0	0.0/0.0	1	0	0	0/0	0
T. Hall	2	0	2	0	0.0/0.0	0	0	0	0/0	0
P. Taumoepenu	2	0	2	0	0.0/0.0	0	0	0	0/0	0
B. Powell	1	0	1	0	0.0/0.0	0	0	0	0/0	0
TOTALS	627	308	935	63	29.0/221.0	92	9	17	12/204	51
20:	20 SI	PECI	AL TE	Α	MS STAT	S	I	CS	5	

TOTALS 6	27 3	08 9	35 63	29.0/221.0 92 9 17	12/2	204	51
2020	SPE	CIAL	TEA	MS STATISTICS			
	Sol	oAss	t.Tota	al Graham, Jaeden	1	2	3
Robinson, Edmond	7	5	12	Neal, Keanu	2	0	2
Tuioti-Mariner Jacob	, 9	2	11	Stocker, Luke	1	1	2
Reynolds, LaRoy	5	4	9	Zaccheaus, Olamide	2	0	2
Smith, Keith	2	6	8	Harris, Josh	0	1	1
Neasman, Sharrod	4	3	7	Harris, Charles	0	1	1
Hawkins, Jaylinn	5	1	6	Koo, Younghoe	0	1	1
Walker, Myka	5	1	6	Miller, Jordan	1	0	1
Hall, Tyler	2	2	4	Sheffield, Kendall	0	1	1
Hill, Brian	3	1	4	Wreh-Wilson,	1	0	1

DEFENSIVE AND SPECIAL TEAMS BIG PLAYS
TD (1): Deion Jones, 67-yard LAS VEGAS INT (11/29)

Blake, Christian Blidi

TOTALS

2020 RANKINGS BY YARDAGE

OF	FENSE		DE	FENSE	
	NFC	NFL		NFC	NFL
Rushing	14	27	Rushing	5	6
Passing	2	5	Passing	16	32
Total		18	Total		29

523385

STATISTICAL REVIEW

Punts Inside the 20	3	Sterling Hofrichter	vs. Saints	12/06
Punting Average	50.0	Sterling Hofrichter	at Saints	11/22
		Sterling Hofrichter	vs. Seahawks	09/13
Punt Returns	3	Brandon Powell	at Chargers	12/13
		Brandon Powell	at Vikings	10/18
		Brandon Powell	vs. Bears	09/27
Punt Return Yards	40	Brandon Powell	at Chargers	12/13
Kickoff Returns	4	Brandon Powell	vs. Lions	10/25
Kickoff Return Yards	78	Brandon Powell	vs. Lions	10/25
Field Goals Attempted	5	Younghoe Koo	vs. Raiders	11/29
Field Goals Made	5	Younghoe Koo	vs. Raiders	11/29

FALCONS L	.01	IGEST PL	AYS	
Run From Scrimmage	62	Brian Hill	at Buccaneers	01/03
Touchdown Run	35	Todd Gurley II	vs. Panthers	10/11
		Brian Hill	vs. Bears	09/27
Passing Long	63	Matt Ryan	vs. Bears	09/27
Touchdown Pass Long	51	Matt Ryan	vs. Broncos	11/08
Pass Reception	63	Calvin Ridley	vs. Bears	09/27
Touchdown Reception	51	Olamide Zaccheaus	vs. Broncos	11/08
Interception Return	67	Deion Jones	vs. Raiders	11/29
Longest INT Return for TD	67	Deion Jones	vs. Raiders	11/29
Punt Return	24	Brandon Powell	at Vikings	10/18
Kickoff Return	29	Brandon Powell	at Vikings	10/18
Punt	57	Sterling Hofrichter	vs. Buccaneers	12/20
Field Goal	54	Younghoe Koo	vs. Raiders	11/29
		Younghoe Koo	vs. Panthers	10/11
Field Goal Attempt	54	Younghoe Koo	vs. Raiders	11/29
		Younghoe Koo	vs. Panthers	10/11

WEEK 1





	-	au	TIR 21	eaha	WKS			
PASSING	ATT	СР	YDS :	SK/YD	TD		INT	RTG
Russell Wilson	35	31	322	3/23	4	38t	0	143.1
TOTAL	35	31	322	3/23	4	38T	0	143.1
RUSHING	Α	ΤΤ	YD		AVG	L		TD
Russell Wilson		3	2	9	9.7	2	8	0
Carlos Hyde		7	2		3.3		9	1
Chris Carson		6	2	1	3.5		11	0
David Moore		1	1	2	12.0	1	2	0
Travis Homer		3	-	1	-0.3		1	0
TOTAL		20	8	4	4.2	2	8	1
RECEIVING	N		YDS	F	VG	L		TD
Tyler Lockett		8	92		11.5	2	U	0
Chris Carson		6	45		7.5	19	9t	2
DK Metcalf		4	95	- :	23.8	38		1
Greg Olsen		4	24		6.0		9	1
David Moore		3	28		9.3	1	8	0
Will Dissly		2	8		4.0		5	0
Travis Homer		2	4		2.0		3	0
Freddie Swain		1	17		17.0	1	7	0
Jacob Hollister		1	9		9.0		9	0
TOTAL	3	31	322	1	10.4	38	T	4

Atlanta Falcons							
PASSING	ATT CP		K/YD TD	LG INT	RTG		
Matt Ryan	54 37	450	2/16 2	44 1			
TOTAL	54 37	450	2/16 2	44 1	98.5		
RUSHING	ATT	YDS	AVG	LG	TD		
Todd Gurley II	14	56	4.0	15	1		
Brian Hill	3	12	4.0	10	C		
Ito Smith	1	4	4.0	4	C		
Sharrod Neasman	1	2	2.0	2	C		
Calvin Ridley	1	-1	-1.0	-1	C		
Matt Ryan	1	-1	-1.0	-1	C		
TOTAL	21	72	3.4	15	1		
RECEIVING	NO	YDS	AVG	LG	TD		
Julio Jones	9	157	17.4	44	C		
Calvin Ridley	9	130	14.4	22	2		
Russell Gage	9	114	12.7	24	C		
Hayden Hurst	3	38	12.7	27	C		
Ito Smith	3 2	2	0.7	2	C		
Brian Hill		8	4.0	4	C		
Todd Gurley II	2	1	0.5	1	C		
TOTAL	37	450	12.2	44	2		

DEFENSE	тот	SOLO	AST	SCK	YDS	INT
Jamal Adams	12	8	4	1.0	7.0	0
Bobby Wagner	7	2	5	0.0	0.0	0
Marquise Blair	7	4	3	0.0	0.0	0

DEFENSE	TOT	SOLO	AST	SCK	YDS	INT
Deion Jones	9	6	3	0.0	0.0	0
Isaiah Oliver	7	2	5	0.0	0.0	0
A.J. Terrell	6	5	1	0.0	0.0	0

FIELD GOALS	FGM/FGA	PERCENT	RESULTS
Jason Myers	1-1	100.0	42G
TOTAL	1-1	100.0	

FIELD GOALS	FGM/FGA	PERCENT	RESULTS
Younghoe	2-2	100.0	49G, 49G
Koo -			
TOTAL	2-2	100.0	

			Scoring Drives		
TEAM	QTR	TIME	SCORING PLAY	SEA	ATL
Falcons	1	11:11	Y.Koo 49 yd. Field Goal (9-44, 3:54)	0	3
Seahawks	1	04:43	C.Carson 3 yd. pass from R.Wilson (J.Myers kick) (11-77, 6:23)	7	3
Seahawks	1	00:53	C.Carson 19 yd. pass from R.Wilson (J.Myers kick) (3-60, 1:17)	14	3
Falcons	2	11:25	T.Gurley 1 yd. run (kick failed, wr) (9-75, 4:28)	14	9
Falcons	2	00:00	Y.Koo 49 yd. Field Goal (11-60, 1:37)	14	12
Seahawks	3	09:42	D.Metcalf 38 yd. pass from R.Wilson (J.Myers kick) (10-75, 5:19)	21	12
Seahawks	3	05:05		28	12
Seahawks	4	11:19	J.Myers 42 vd. Field Goal (8-57, 4:50)	31	12
Falcons	4	09:35	C.Ridley 18 yd. pass from M.Ryan (pass failed) (5-75, 1:44)	31	18
Seahawks	4	03:45	C.Hyde 1 yd. run (J.Myers kick) (7-65, 2:30)	38	18
Falcons	4			38	25

WEEK 2





Dallas Cowboys									
PASSING	ATT	CP	YDS	SK/YD	TD	LG	INT	RTG	
Dak Prescott	47	34	450	1/5	1	58	0	109.4	
Andy Dalton	1	0	0	0/0	0	0	0	39.6	
Chris Jones	1	0	0	0/0	0	0	0	39.6	
TOTAL	49	34	450	1/5	1	58	0	105.0	

RUSHING	ATT	YDS	AVG	LG	TD
Ezekiel Elliott	22	89	4.0	11	1
Dak Prescott	5	18	3.6	11	3
CeeDee Lamb	1	9	9.0	9	0
Tony Pollard	2	6	3.0	3	0
Darian Thompson	1	3	3.0	3	0
TOTAL	21	125	4.0	11	4

TOTAL	31	125	4.0	11	4
RECEIVING	NO	YDS	AVG	LG	TD
Dalton Schultz	9	88	9.8	18	1
CeeDee Lamb	6	106	17.7	37	0
Amari Cooper	6	100	16.7	58	0
Ezekiel Elliott	6	33	5.5	11	0
Michael Gallup	2	58	29.0	38	0
Blake Bell	2	34	17.0	24	0
Noah Brown	2	28	14.0	20	0
Tony Pollard	1	3	3.0	3	0
TOTAL	34	450	13.2	58	1

TOP DEFENSE	тот	SOLO	AST	SCK	YDS	INT
Joe Thomas	12	9	3	0.0	0.0	0
Jaylon Smith	10	8	2	0.0	0.0	0
Aldon Smith	7	4	3	0.0	0.0	0

FIELD GOALS	FGM/FGA	PERCENT	RESULTS
Greg Zuerlein	2-2	100.0	33G, 46G
TOTAL	2-2	100.0	

Atlanta Falcons									
PASSING	ATT	CP	YDS	SK/YD	TD	LG	INT	RTG	
Matt Ryan	36	24	273	1/6	4	42t	0	126.3	
Russell Gage	1	0	0	0/0	0	0	0	39.6	
TOTAL	27	24	272	1/6	1	12T	0	122 0	

RUSHING	ATT	YDS	AVG	LG	TD
Todd Gurley II	21	61	2.9	8	0
Ito Smith	5	20	4.0	9	0
Matt Ryan	4	16	4.0	5	0
Brian Hill	3	14	4.7	10	0
Keith Smith	1	2	2.0	2	0
TOTAL	34	113	3.3	10	0

RECEIVING	NO	YDS	AVG	LG	TD
Calvin Ridley	7	109	15.6	25	2
Russell Gage	6	46	7.7	14	1
Hayden Hurst	5	72	14.4	42t	1
Julio Jones	2	24	12.0	19	0
Brian Hill	2	11	5.5	7	0
Olamide Zaccheaus	1	10	10.0	10	0
Keith Smith	1	1	1.0	1	0
TOTAL	24	273	11.4	42T	4

TOP DEFENSE	тот	SOLO	AST	SCK	YDS	INT
Damontae Kazee	8	7	1	0.0	0.0	0
Darqueze Dennard	7	5	2	0.0	0.0	0
Deion Jones	7	2	5	0.5	2.5	0

FIELD GOALS	FGM/FGA P	ERCENT	RESULTS
Younghoe Koo	4-4	100.0	42G, 27G, 41G, 32G
TOTAL	4-4	100.0	

			Scoring Drives		
TEAM	QTR	TIME	SCORING PLAY	ATL	DAL
Falcons	1	10:58	C.Ridley 22 yd. pass from M.Ryan (Y.Koo kick) (1-22, 0:08)	7	0
Falcons	1	07:37		14	0
Falcons	1	04:26	Y.Koo 42 yd. Field Goal (4-5, 1:26)	17	0
Falcons	1	01:06	Y.Koo 27 vd. Field Goal (7-31, 3:04)	20	0
Cowboys	2	12:09	E.Elliott 1 ýd. run (G.Zuerlein kick) (11-75, 3:57)	20	7
Falcons	2	05:58	C.Ridley 3 yd. pass from M.Ryan (pass failed) (12-75, 6:11)	26	7
Cowboys	2	01:46	G.Zuerlein 33 yd. Field Goal (11-60, 4:12)	26	10
Falcons	2	00:02	Y.Koo 41 yd. Field Goal (7-56, 1:44)	29	10
Cowbovs	3	12:27	D.Prescott 2 yd. run (G.Zuerlein kick) (7-74, 2:37)	29	17
Cowboys	3	04:14		29	24
Falcons	4	14:23	R.Gage 8 yd. pass from M.Ryan (Y.Koo kick) (11-74, 4:51)	36	24
Falcons	4	07:57	Y.Koo 32 yd. Field Goal (10-30, 4:49)	39	24
Cowbovs	4	04:57	D.Schultz 10 yd. pass from D.Prescott (run failed) (10-75, 3:00)	39	30
Cowboys	4	01:49		39	37
Cowboys	4	00:00	G.Zuerlein 46 yd. Field Goal (6-26, 1:49)	39	40

WEEK 3

Mercedes-Renz Stadium



RUSHING	ATT	YDS	AVG	LG	TD
David Montgomery	14	45	3.2	11	0
Mitchell Trubisky	1	45	45.0	45	0
Tarik Cohen	2	21	10.5	17	0
Cordarrelle Patterson	4	13	3.3	6	0
Anthony Miller	1	9	9.0	9	0
Nick Foles	3	-3	-1.0	-1	0
TOTAL	25	130	5.2	45	0

RECEIVING	NO	YDS	AVG	LG	TD
Allen Robinson II	10	123	12.3	37t	1
Jimmy Graham	6	60	10.0	29	2
Tarik Cohen	3	20	6.7	20	0
Demetrius Harris	3	15	5.0	8	0
Anthony Miller	2	41	20.5	28t	1
Darnell Mooney	2	19	9.5	12	0
David Montgomery	2	9	4.5	6	0
Ted Ginn Jr.	1	29	29.0	29	0
TOTAL	29	316	10.9	37T	4

TOP						
DÉFENSE	TOT	SOLO	AST	SCK	YDS	INT
Eddie Jackson	7	5	2	0.0	0.0	0
Buster Skrine	6	5	1	0.0	0.0	0
Tashaun Gipson Sr.	6	4	2	0.0	0.0	1

FIELD GOALS	FGM/FGA	PERCENT	RESULTS
Cairo Santos	1-2	50.0	46WL, 35G
TOTAL	1-2	50.0	





Atlanta Falcons								
PASSING	ATT	CP	YDS	SK/YD	TD	LG	INT	RTG
Matt Ryan	38	19	238	2/11	1	63	1	67.7
TOTAL 38 19 238 2/11 1 63 1 67.								

RUSHING Todd Gurley Il	ATT 14	YDS 80	AVG 5.7	LG 16	TD 1
Brian Hill	9	58	6.4	35t	1
Calvin Ridley	1	7	7.0	7	0
Matt Ryan	1	-1	-1.0	-1	0
TOTAL	25	144	5.8	35T	2

RECEIVING	NO	YDS	AVG	LG	TD
Calvin Ridley	5	110	22.0	63	0
Olamide Zaccheaus	4	41	10.3	13	0
Brandon Powell	3	27	9.0	13	0
Russell Gage	2	26	13.0	14	0
Brian Hill	1	22	22.0	22	0
Luke Stocker	1	6	6.0	6	0
Keith Smith	1	3	3.0	3	0
Todd Gurley II	1	2	2.0	2	0
Hayden Hurst	1	1	1.0	1t	1
TOTAL	19	238	12.5	63	1

TOP DEFENSE	тот	SOLO	AST	SCK	YDS	INT
Mykal Walker	8	6	2	0.0	0.0	0
Isaiah Oliver	7	6	1	0.0	0.0	0
Keanu Neal	7	4	3	0.0	0.0	0

FIELD GOALS	FGM/FGA	PERCENT	RESULTS
Younghoe	2-3	66.7	29G, 36G, 48WL
Koo			
TOTAL	2-3	66.7	

			Scoring Drives		
TEAM	QTR	TIME	SCORING PLAY	CHI	ATL
Falcons	1	09:43	H.Hurst 1 yd. pass from M.Ryan (kick failed, wl) (3-64, 1:09)	0	6
Bears	1	02:43	C.Santos 35 yd. Field Goal (12-58, 7:00)	3	6
Falcons	2	08:31	Y.Koo 29 yd. Field Goal (12-53, 6:18)	3	9
Falcons	2	04:37	B.Hill 35 yd. run (Y.Koo kick) (5-62, 1:17)	3	16
Bears	2	01:50	J.Graham 2 yd. pass from M.Trubisky (C.Santos kick) (7-75, 2:47)	10	16
Falcons	3	12:34	T.Gurley 10 yd. run (Y.Koo kick) (7-75, 2:26)	10	23
Falcons	3	09:58	Y.Koo 36 yd. Field Goal (4-1, 0:55)	10	26
Bears	4	06:20	J.Graham 3 yd. pass from N.Foles (pass failed) (9-62, 2:50)	16	26
Bears	4	04:21	A.Robinson 37 yd. pass from N.Foles (C.Santos kick) (3-55, 0:59)	23	26
Bears	4	01:53	A.Miller 28 yd. pass from N.Foles (C.Santos kick) (5-44, 2:06)	30	26

WEEK 4

FIELD GOALS

Mason Crosby TOTAL



30-16



	E	ree	n Bay	Pack	ers			
PASSING	ATT	CP	YDS	SK/YD	TD	LG	INT	RTG
Aaron Rodgers	33	27	327	1/12	4	29	0	147.5
TOTAL	33	27	327	1/12	4	29	0	147.5
RUSHING	Αī		YD	S	AVG		.G	TD
Aaron Jones		15	7	71	4.7		23	0
Jamaal Williams		8	1	0	1.3		5	0
Aaron Rodgers		1		5	5.0		5	0
AJ Dillon		1		3	3.0		3	0
Tim Boyle		1		-1	-1.0		-1	0
TOTAL		26	8	8	3.4		23	0
RECEIVING	N		YD:		AVG		G	TD
Jamaal Williams		8	95		11.9		19	0
Robert Tonyan		6	98		16.3		7	3
Aaron Jones		5	40		8.0		23	- 1
Marquez Valdes-Scantling		4	4	5	11.3		17	0
Darrius Shepherd		2	2	1	10.5		19	0
Malik Taylor		1	20)	20.0	2	0	0
Tyler Ervin		1	8	3	8.0		8	0
TOTAL	2	7	32	7	12.1	2	9	4

TOTAL	27	327		12.1	29	4	Keith Smith
TOP DEFENSE Za'Darius Smith Raven Greene	TOT 8 7	SOLO 6 4	AST 2 3	3.0 1.0	YDS 25.0 11.0	0 0	TOP DEFENSE Deion Jones Foyesade Olugkun
Ty Summers	/	6	1	0.0	0.0	U	Kendall Sheffield

		Atlanta r	alcons	•			
PASSING		CP YDS	SK/YD	TD		NT	RTG
Matt Ryan	39	28 285	4/36	0	21	0	92.4
TOTAL	39	28 285	4/36	0	21	0	92.4
RUSHING	AT		S	AVG	LG		TD
Todd Gurley II		6 5		3.6	13		2
Brian Hill		4 1		2.5	6		0
Matt Ryan			0	5.0	6		0
Ito Smith			3	1.5	3		0
Russell Gage			2	-2.0	-2		0
TOTAL	2	5 7	8	3.1	13		2
RECEIVING	NC	YDS	5	AVG	LG		TD
Olamide Zaccheaus	8	86	5	10.8	16		0
Hayden Hurst	4	5	1	12.8	18		0
Julio Jones	4		2	8.0	19		0
Christian Blake	3	47	7	15.7	21		0
Ito Smith	3	3 24	1	8.0	11		0
Russell Gage	3	22	2	11.0	13		0
Brian Hill	2	13	3	6.5	9		0
Todd Gurley II	1	1 6	5	6.0	6		0
Keith Smith	1		1	4.0	4		0
TOTAL	28	285	5	10.2	21		0
TOP DEFENSE	тот	SOLO	AST	SCK	ΥC	S	INT
Deion Jones	8	6	2	0.0		.0	0
Foyesade	8	5	3	0.0	0	.0	0

FGM/FGA

0.0

PERCENT

0.0

			Scoring Drives		
TEAM	OTR	TIME	SCORING PLAY	ATL	GB
Packers	1	10:01	A.Jones 6 yd. pass from A.Rodgers (M.Crosby kick) (7-73, 3:32)	0	7
Falcons	2	07:38	E.Fry 23 yd. Field Goal (20-94,10:36)	3	7
Packers	2	02:28	R.Tonyan 19 yd. pass from A.Rodgers (kick failed, wl) (11-75, 5:10)	3	13
Packers	2	00:46	R.Tonyan 8 yd. pass from A.Rodgers (M.Crosby kick) (7-50, 0:51)	3	20
Falcons	3	07:20	T.Gurley 5 vd. run (kick failed, wr) (8-67, 4:22)	9	20
Packers	3	05:18	R.Tonyan 21 yd. pass from A.Rodgers (M.Crosby kick) (4-51, 2:02)	9	27
Falcons	4	12:52	T.Gurley 3 yd. run (E.Fry kick) (13-75, 7:26)	16	27
Packers	4	05:55	M.Crosby 48 yd. Field Goal (10-45, 6:57)	16	30

FIELD GOALS

Elliott Fry

WEEK 5

Mercedes-Renz Stadium



TOTAL	36 27	313	0/0 2	57T 0	119.3
RUSHING	ATT	YDS	AVG	LG	TD
Mike Davis	16	89	5.6	15	0
Curtis Samuel	4	28	7.0	17	0
Teddy Bridgewater	3	3	1.0	2	0
Robby Anderson	1	3	3.0	3	0
Alex Armah	1	2	2.0	2	0
Trenton Cannon	2	-1	-0.5	2	0
TOTAL	27	124	4.6	17	0

TOTAL	2/	124	4.6	1/	U
RECEIVING	NO	YDS	AVG	LG	TD
Mike Davis	9	60	6.7	23	1
Robby Anderson	8	112	14.0	29	0
Curtis Samuel	5	36	7.2	17	0
DJ Moore	4	93	23.3	57t	1
Pharoh Cooper	1	12	12.0	12	0
TOTAL	27	313	11.6	57T	2

DEFENSE	TOT	SOLO	AST	SCK	YDS	INT
Shaq Thompson	10	3	7	0.0	0.0	0
Jeremy Chinn	9	5	4	0.0	0.0	0
Rasul Douglas	8	6	2	0.0	0.0	0

FIELD GOALS	FGM/FGA	PERCENT	RESULTS
Joey Slye	3-3	100.0	38G, 39G, 22G
TOTAL	3-3	100.0	





Atlanta Falcons										
PASSING	ATT	CP	YDS	SK/YD	TD	LG	INT	RTG		
Matt Ryan	37	21	226	2/19	0	26	1	63.6		
TOTAL	37	21	226	2/19	0	26	1	63.6		

RUSHING	ATT	YDS	AVG	LG	TD
Todd Gurley II	14	121	8.6	35t	1
Brian Hill	6	39	6.5	11	0
Ito Smith	2	6	3.0	5	0
Keith Smith	1	1	1.0	1	0
Matt Ryan	1	-1	-1.0	-1	0
TOTAL	24	166	6.9	35T	1

RECEIVING	NO	YDS	AVG	LG	TD
Calvin Ridley	8	136	17.0	26	0
Todd Gurley II	4	29	7.3	11	0
Russell Gage	2	16	8.0	8	0
Brian Hill	2	15	7.5	9	0
Hayden Hurst	2	8	4.0	9	0
Olamide Zaccheaus	1	13	13.0	13	0
Jaeden Graham	1	7	7.0	7	0
Luke Stocker	1	2	2.0	2	0
TOTAL	21	226	10.8	26	0

TOP DEFENSE	тот	SOLO	AST	SCK	YDS	INT
Foyesade Oluokun	14	12	2	0.0	0.0	0
Deion Jones	7	5	2	0.0	0.0	0
Isaiah Oliver	7	6	1	0.0	0.0	0

FIELD GOALS	FGM/FGA	PERCENT	RESULTS
Younghoe Koo	3-3	100.0	46G, 31G, 54G
TOTAL	3-3	100.0	

			Scoring Drives		
TEAM	QTR	TIME	SCORING PLAY	CAR	ATL
Falcons	1	08:19	T.Gurley 35 yd. run (Y.Koo kick) (10-92, 4:36)	0	7
Panthers	1	00:57	J.Slye 38 yd. Field Goal (14-64, 7:22)	3	7
Panthers	2	09:06	J.Slye 39 yd. Field Goal (8-52, 4:53)	6	7
Panthers	2	02:30	D.Moore 57 yd. pass from T.Bridgewater (J.Slye kick) (5-88, 2:23)	13	7
Panthers	2	00:23	M.Davis 3 yd. pass from T.Bridgewater (J.Slye kick) (8-89, 1:11)	20	7
Falcons	3	12:19	Y.Koo 46 yd. Field Goal (7-51, 2:41)	20	10
Falcons	4	14:48	Y.Koo 31 yd. Field Goal (14-67, 5:29)	20	13
Panthers	4	01:10	J.Slye 22 yd. Field Goal (14-76, 7:39)	23	13
Falcons	4	00:04	Y.Koo 54 yd. Field Goal (8-39, 1:06)	23	16

WEEK 6





	Atla	anta F	aicons		
PASSING	ATT CP		/YD TD	LG INT	
Matt Ryan	40 30	371	2/8 4	40t (
TOTAL	40 30	371	2/8 4	40T (136.6
RUSHING	ATT	YDS	AVG	LG	TD
Todd Gurley II	20	47	2.4	9	0
Brian Hill	10	28	2.8	9	0
Matt Ryan	4	8	2.0	8	0
Ito Smith	2	8	4.0	4	0
Calvin Ridley	1	8	8.0	8	0
TOTAL	37	99	2.7	9	0
RECEIVING	NO	YDS	AVG	LG	TD
Julio Jones	8	137	17.1	40t	2
Calvin Ridley	6	61	10.2	18	1
Russell Gage	4	65	16.3	27	0
Hayden Hurst	4	57	14.3	35t	1
Todd Gurley	3	20	6.7	14	0
Brian Hill	2	6	3.0	3	0

Ridley TOTAL RECEIVING Julio Jones Calvin	37 10 8 6	99 YDS 137 61	2.7 AVG 17.1 10.2	40t	0 TD 2
Julio Jones	8	137	17.1	40t	
					2
Calvin	6	61	10.2		
Ridley			10.2	18	1
Russell Gage	4	65	16.3	27	0
Hayden Hurst	4	57	14.3	35t	1
Todd Gurley II	3	20	6.7	14	0
Brian Hill	2	6	3.0	3	0
Ito Smith	1	17	17.0	17	0
Christian Blake	1	5	5.0	5	0
Keith Smith	1	3	3.0	3	0
TOTAL	30	371	12.4	40T	4

A.J. Terrell	6	5	1	0.0	0.0	1
Foyesade Oluokun	6	3	3	0.0	0.0	1
Keanu Neal	6	5	1	0.0	0.0	0

FIELD GOALS	FGM/FGA PI	ERCENT	RESULTS
Younghoe	4-4	100.0	50G, 21G, 47G, 43G
Koo TOTAL	4-4	100.0	

Minnesota Vikings									
PASSING	ATT	CP	YDS	SK/YD	TD	LG	INT	RTG	
Kirk Cousins	36	24	343	1/10	3	49t	3	90.4	
TOTAL	36	24	343	1/10	3	49T	3	90.4	
RUSHING	F	MΉ	Υ	DS	AVG		LG	TD	
Alexander Mattison		10		26	2.6		16	0	
Ameer Abdullah		2		7	3.5		4	0	
Mike Boone		- 1		-1	-1.0		-1	0	
TOTAL		13		32	2.5		16	0	

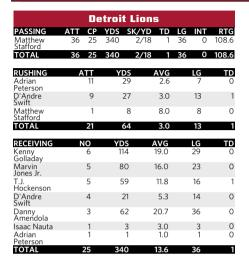
RECEIVING	NO	YDS	AVG	LG	TD
Justin Jefferson	9	166	18.4	49t	2
Irv Smith Jr.	4	55	13.8	36	0
Adam Thielen	3	51	17.0	35	1
Kyle Rudolph	3	47	15.7	19	0
Chad Beebe	2	13	6.5	9	0
Mike Boone	1	6	6.0	6	0
Alexander Mattison	1	4	4.0	4	0
Ameer Abdullah	1	1	1.0	1	0
TOTAL	24	343	14.3	49T	3

TOP DEFENSE	тот	SOLO	AST	SCK	YDS	INT
Eric Kendricks	13	11	2	0.0	0.0	0
Cameron Dantzler	11	9	2	0.0	0.0	0
Anthony Harris	8	5	3	0.0	0.0	0

FIELD GOALS		PERCENT	RESULTS
	No Field (Goals	

			Scoring Drives		
TEAM	QTR	TIME	SCORING PLAY	ATL	MIN
Falcons	1	12:02	J.Jones 20 yd. pass from M.Ryan (Y.Koo kick) (5-29, 2:41)	7	0
Falcons	1	03:02	Y.Koo 50 yd. Field Goal (13-54, 6:51)	10	0
Falcons	2	01:54	C.Ridley 8 yd. pass from M.Ryan (Y.Koo kick) (7-40, 3:52)	17	0
Falcons	2	00:01	Y.Koo 21 yd. Field Goal (9-46, 1:05)	20	0
Falcons	3	10:45	Y.Koo 47 yd. Field Goal (10-56, 4:15)	23	0
Vikings	3	06:25	J.Jefferson 11 yd. pass from K.Cousins (D.Bailey kick) (9-75, 4:20)	23	7
Falcons	3	02:01	J.Jones 40 yd. pass from M.Ryan (Y.Koo kick) (8-69, 4:24)	30	7
Falcons	4	07:07	Y.Koo 43 yd. Field Goal (8-42, 3:33)	33	7
Vikings	4	03:58	A.Thielen 2 yd. pass from K.Cousins (K.Cousins-I.Smith pass) (8-75, 3:09)	33	15
Falcons	4	02:11	H.Hurst 35 yd. pass from M.Ryan (Y.Koo kick) (4-44, 1:47)	40	15
Vikings	4	01:26	J.Jefferson 49 yd. pass from K.Cousins (K.Cousins-J.Jefferson pass) (3-80, 0:45)	40	23

WEEK 7



TOP DEFENSE	тот	SOLO	AST	SCK	YDS	INT
Darryl Roberts	6	6	0	0.0	0.0	0
Jamie Collins Sr.	6	2	4	0.0	0.0	0
Danny Shelton	5	1	4	0.0	0.0	0

FIELD GOALS	FGM/FGA PE	RCENT	RESULTS
Matt Prater	3-4	75.0	50G, 51G, 46WR, 49G
TOTAL	3-4	75.0	





Atlanta Falcons									
PASSING	ATT	CP	YDS	SK/YD	TD	LG	INT	RTG	
Matt Ryan	42			2/16		28		105.1	
TOTAL	42	31	338	2/16	1	28	0	105.1	

RUSHING Todd Gurley II	ATT 23	YDS 63	AVG 2.7	LG 13	TD 2
Brian Hill	2	3	1.5	2	0
Olamide Zaccheaus	1	0	0.0	0	0
TOTAL	26	66	2.5	13	2

RECEIVING	NO	YDS	AVG	LG	TD
Julio Jones	8	97	12.1	28	0
Hayden Hurst	6	68	11.3	17	0
Russell Gage	6	54	9.0	16	0
Calvin Ridley	5	69	13.8	27	1
Brian Hill	3	27	9.0	11	0
Todd Gurley II	2	19	9.5	11	0
Brandon Powell	1	4	4.0	4	0
TOTAL	31	338	10.9	28	1

TOP DEFENSE	тот	SOLO	AST	SCK	YDS	INT
Keanu Neal	11	10	1	1.0	9.0	0
Foyesade Oluokun	9	4	5	0.0	0.0	0
Kendall Sheffield	6	3	3	0.0	0.0	0

FIELD GOALS	FGM/FGA		RESULTS
	No Field (Goals	

	Scoring Drives								
TEAM	QTR	TIME	SCORING PLAY	DET	ATL				
Lions	1	04:16	D.Swift 3 yd. run (M.Prater kick) (9-71, 4:39)	7	0				
Falcons	2	10:55	T.Gurley 1 vd. run (Y.Koo kick) (13-89, 5:48)	7	7				
Falcons	2	00:29	C.Ridley 4 vd. pass from M.Ryan (Y.Koo kick) (14-98, 5:48)	7	14				
Lions	2	00:00	M.Prater 50 yd. Field Goal (5-43, 0:29)	10	14				
Lions	3	07:34	M.Prater 51 yd. Field Goal (11-53, 7:26)	13	14				
Lions	4	03:16	M.Prater 49 yd. Field Goal (4-1, 2:13)	16	14				
Falcons	4	01:04	T.Gurley 10 yd. run (M.Ryan-C.Ridley pass) (9-76, 2:12)	16	22				
Lions	4	00:00	T.Hockenson 11 vd. pass from M.Stafford (M.Prater kick) (8-75, 1:04)	23	22				

WEEK 8

Rank of America Stadium



RUSHING	ATT	YDS	AVG	LG	TD
Brian Hill	11	55	5.0	14	0
Todd Gurley II	18	46	2.6	11	1
Matt Ryan	6	27	4.5	13t	1
Qadree Ollison	1	3	3.0	3	0
TOTAL	36	131	3.6	14	2

RECEIVING	NO	YDS	AVG	LG	TD
Julio Jones	7	137	19.6	28	0
Hayden Hurst	5	54	10.8	18	0
Calvin Ridley	3	42	14.0	19	0
Russell Gage	2	25	12.5	19	0
Christian Blake	2	14	7.0	7	0
Brian Hill	2	9	4.5	9	0
TOTAL	21	281	13.4	28	0

TOP DEFENSE	тот	SOLO	AST	scĸ	YDS	INT
Keanu Neal	7	6	1	0.0	0.0	0
Deion Jones	6	5	1	1.0	8.0	0
A.J. Terrell	5	4	1	0.0	0.0	0

FIELD GOALS	FGM/FGA P	ERCENT	RESULTS
Younghoe Koo	4-4	100.0	20G, 37G, 36G, 29G
TOTAL	1-1	100.0	





Carolina Panthers										
PASSING	ATT	CP	YDS	SK/YD	TD	LG	INT	RTG		
Teddy Bridgewater	23	15	176	3/22	1	42	1	84.7		
PJ Walker	4	1	3	0/0	0	3	0	39.6		
TOTAL	27	16	179	3/22	1	42	1	76.0		

RUSHING	ATT	YDS	AVG	LG	TD
Mike Davis	13	66	5.1	17	0
Teddy Bridgewater	5	30	6.0	14	0
Jeremy Chinn	1	28	28.0	28	0
Curtis Samuel	3	23	7.7	12t	1
TOTAL	22	147	6.7	28	1

RECEIVING	NO	YDS	AVG	LG	TD
Robby Anderson	5	48	9.6	27	0
Curtis Samuel	4	31	7.8	29t	1
Ian Thomas	3	28	9.3	21	0
DJ Moore	2	55	27.5	42	0
Mike Davis	1	11	11.0	11	0
Chris Manhertz	1	6	6.0	6	0
TOTAL	16	179	11.2	42	1

TOP						
DEFENSE	TOT	SOLO	AST	SCK	YDS	INT
Jeremy Chinn	10	6	4	0.0	0.0	0
Tre Boston	8	6	2	0.0	0.0	0
Shaq	6	3	3	0.0	0.0	0

FIELD GOALS	FGM/FGA	PERCENT	RESULTS
Joey Slye	1-1	100.0	39G
TOTAL	1-1	100.0	

			Scoring Drives		
TEAM	QTR	TIME	SCORING PLAY	ATL	CAR
Falcons	1	11:14	Y.Koo 20 yd. Field Goal (7-72, 3:46)	3	0
Panthers	1	08:14	C.Samuel 12 yd. run (J.Slye kick) (6-75, 3:00)	3	7
Falcons	1	02:36	Y.Koo 37 yd. Field Goal (12-57, 5:38)	6	7
Panthers	2	12:40	C.Samuel 29 yd. pass from T.Bridgewater (J.Slye kick) (4-40, 2:07)	6	14
Falcons	2	08:02	M.Ryan 13 yd. run (Y.Koo kick) (10-75, 4:38)	13	14
Falcons	2	00:00	Y.Koo 36 yd. Field Goal (10-47, 3:55)	16	14
Falcons	3	06:22	Y.Koo 29 vd. Field Goal (10-46, 5:10)	19	14
Panthers	3	02:59	J.Slye 39 yd. Field Goal (11-48, 3:23)	19	17
Falcons	4	11:01	T.Gurley 3 yd. run (kick failed, wr) (11-75, 6:58)	25	17

WEEK 9

Marcadoc-Ronz Stadium







Atlanta Falcons									
PASSING		CP YDS	SK/YD	TD	LG	INT	RTG		
Matt Ryan		25 284	2/13	3	51t	1	112.1		
TOTAL	35	25 284	2/13	3	51T	1	112.1		
RUSHING	ΑT		DS	AVG	L		TD		
Todd Gurley II		9	53	2.8		3	1		
Brian Hill		8	24	3.0		8	0		
Matt Ryan		3	10	3.3		2	0		
Brandon Powell		1	4	4.0		4	0		
Keith Smith		1	1	1.0		1	0		
TOTAL	3	2	92	2.9	1	3	1		
RECEIVING	NO	YE	OS	AVG	L		TD		
Hayden Hurst	7		52	8.9	2		0		
Julio Jones	5		54	10.8	21	lt	1		
Olamide Zaccheaus	4	- 10	03	25.8	51	lt	1		
Christian Blake	3		31	10.3	2	1	0		
Russell Gage	2		11	5.5		8	0		
Todd Gurley II	2		2	1.0		6	0		
Luke Stocker	1		12	12.0	1	2	0		
Brandon Powell	1		9	9.0	9	t	1		
TOTAL	25	28	34	11.4	51	T	3		

TOP DEFENSE	TOT	SOLO	AST	SCK	YDS	INT
Foyesade Oluokun	10	7	3	1.0	11.0	0
Deion Jones	6	5	1	0.0	0.0	0
A.J. Terrell	5	2	3	0.0	0.0	0

FIELD GOALS	FGM/FGA	PERCENT	RESULTS
Younghoe Koo	2-2	100.0	52G, 35G
TOTAL	2-2	100.0	

	Deliver Divileos									
PASSING	ATT	CP	YDS	SK/YD	TD	LG	INT	RTG		
Drew Lock	48	25	313	1/11	2	41	1	77.9		
TOTAL	48	25	313	1/11	2	41	1	77.9		
RUSHING	Α	TIT	YD	S	AVG		LG	TD		
Drew Lock		7	4	7	6.7		16	1		
Phillip Lindsay		8	2	3	2.9		6	0		
Melvin Gordon		6	1	8	3.0		9	0		
KJ Hamler		1	1	5	15.0		15	0		
TOTAL		22	10	3	4.7		16	1		

RECEIVING	NO	YDS	AVG	LG	TD
Jerry Jeudy	7	125	17.9	41	1
KJ Hamler	6	75	12.5	36	0
Tim Patrick	4	29	7.3	9t	1
Noah Fant	3	45	15.0	32	0
DaeSean Hamilton	2	12	6.0	9	0
Nick Vannett	1	11	11.0	11	0
Melvin Gordon III	1	9	9.0	9	0
Albert Okwuegbunam	1	7	7.0	7	0
TOTAL	25	313	12.5	41	2

TOP DEFENSE	TOT	SOLO	AST	SCK	YDS	INT
Josey Jewell	10	9	1	0.0	0.0	0
Alexander Johnson	8	5	3	0.0	0.0	0
Kareem	6	6	0	0.0	0.0	0

FIELD GOALS	FGM/FGA	PERCENT	RESULTS
Brandon McManus	2-2	100.0	43G, 41G
TOTAL	2-2	100.0	

			Scoring Drives		
TEAM	QTR	TIME	SCORING PLAY	DEN	ATL
Falcons	1	09:51	Y.Koo 52 yd. Field Goal (10-41, 5:09)	0	3
Falcons	1	01:24	O.Zaccheaus 51 yd. pass from M.Ryan (Y.Koo kick) (11-85, 5:36)	0	10
Broncos	2	13:27	B.McManus 43 yd. Field Goal (9-52, 2:57)	3	10
Falcons	2	09:18	B.Powell 9 yd. pass from M.Ryan (Y.Koo kick) (9-75, 4:09)	3	17
Falcons	2	01:44	Y.Koo 35 yd. Field Goal (12-67, 5:28)	3	20
Broncos	3	11:02	B.McManus 41 yd. Field Goal (9-54, 3:58)	6	20
Falcons	3	06:20	J.Jones 21 yd. pass from M.Ryan (Y.Koo kick) (6-80, 3:08)	6	27
Broncos	4	13:15	J.Jeudy 20 yd. pass from D.Lock (B.McManus kick) (10-70, 4:03)	13	27
Falcons	4	09:05	T.Gurley 4 yd. run (Y.Koo kick) (2-12, 0:31)	13	34
Broncos	4	03:53	T.Patrick 9 yd. pass from D.Lock (B.McManus kick) (7-69, 1:45)	20	34
Broncos	4	01:52	D Lock 10 vd. run (B. McManus kick) (5-82, 1:30)	27	34

WEEK 11

Mercedes-Renz Superdome





New Orleans Saints										
PASSING	ATT	CP	YDS	SK/YD	TD	LG	INT	RTG		
Taysom Hill	23	18	233	3/23	0	44	0	108.9		
TOTAL	23	18	233	3/23	0	44	0	108.9		
RUSHING	Α	TT	YD:	5	AVG		LG	TD		
Latavius Murray		12	49	9	4.1		11	0		
Taysom Hill		10	49	9	4.9		18	2		
Alvin Kamara		13	45	5	3.5		12	1		
Deonte Harris		1	23	3	23.0		23	0		
TOTAL		36	166	5	4.6		23	3		
RECEIVING	N	0	YDS		AVG		LG	TD		
Michael Thomas		9	104		11.6		23	0		
Emmanuel Sanders		4	66		16.5		44	0		
Latavius Murray		2	36		18.0		25	0		
Adam Trautman		1	19		19.0		19	0		
Jared Cook		1	6		6.0		6	0		
Deonte Harris		1	2		2.0		2	0		
TOTAL		18	233		12.9		44	0		

TOP DEFENSE	TOT	SOLO	AST	SCK	YDS	INT
Demario Davis	7	4	3	1.0	7.0	0
Janoris Jenkins	5	4	1	0.0	0.0	1
C.J. Gardner- Johnson	4	2	2	0.0	0.0	0
FIELD GOALS	FC	M/FGA	PE	RCENT	RI	SULTS

	Atlanta Falcons									
PASSING	ATT CP	YDS	SK/YD	TD	LG I	NT RTG				
Matt Ryan	37 19	232	8/36	0	46	2 48.5				
TOTAL	37 19	232	8/36	0	46	2 48.5				
RUSHING	ATT	YDS		AVG	LG	TD				
Todd Gurley II	8	26		3.3	7	0				
Brian Hill	4	18		4.5	7	0				
Ito Smith	1	5		5.0	5	0				
Brandon Powell	1_	3		3.0	3	0				
TOTAL	14	52		3.7	7	0				
RECEIVING	NO	YDS		AVG	LG	TD				
Russell Gage	7	58		8.3	17	0				
Calvin Ridley	5	90		18.0	46	0				
Julio Jones	2	39		19.5	22	0				
Christian Blake	2	28		14.0	25	0				
Olamide Zaccheaus	1	10		10.0	10	0				
Keith Smith	1	4		4.0	4	0				
Todd Gurley II	1	3		3.0	3	0				
TOTAL	19	232		12.2	46	0				
TOP DEFENSE	TOT	SOLO	AST	SCK						
Keanu Neal	8	7	1	0.0						
Darqueze Dennard	7	6	1	0.0	0.	-				
Grady Jarrett	7	4	3	0.5	4	.5 0				
FIELD GOALS	FGM,		PERC			RESULTS				
Younghoe Koo		3-3	1	0.00	28	3G, 51G, 52G				

	Scoring Drives							
TEAM	QTR	TIME	SCORING PLAY	ATL	NO			
Falcons	1	11:21	Y.Koo 28 vd. Field Goal (7-65, 3:39)	3	0			
Saints	1	02:47	W.Lutz 22 yd. Field Goal (9-66, 4:30)	3	3			
Falcons	2	13:56	Y.Koo 51 vd. Field Goal (10-42, 3:51)	6	3			
Falcons	2	04:31	Y.Koo 52 vd. Field Goal (8-36, 2:54)	9	3			
Saints	2	01:46	A.Kamara 3 yd. run (W.Lutz kick) (7-80, 2:45)	9	10			
Saints	3	09:11	T.Hill 2 vd. run (W.Lutz kick) (10-80, 5:49)	9	17			
Saints	4	12:41	T.Hill 10 yd. run (W.Lutz kick) (6-53, 4:00)	9	24			

WEEK 12



RUSHING	ATT	YDS	AVG	LG	TD
Ito Smith	12	65	5.4	24	1
Brian Hill	13	55	4.2	22	0
Matt Ryan	1	5	5.0	5	0
Tony Brooks- James	3	4	1.3	4	0
Matt Schaub	3	-4	-1.3	-1	0
TOTAL	32	125	3.9	24	1
RECEIVING	NO	YDS	AVG	LG	TD
Calvin Ridley	6	50	8.3	16	1
Hayden Hurst	4	48	12.0	14	0
Ito Smith	4	10	2.5	8	0
Russell Gage	3	34	11.3	14	0
Brandon Powell	2	4	2.0	4t	1
Christian Blake	1	17	17.0	17	0
Jaeden Graham	1	11	11.0	11	0
Olamide Zaccheaus	1	11	11.0	11	0
TOTAL	22	185	8.4	17	2

TOP DEFENSE	TOT	SOLO	AST	SCK	YDS	INT
Steven Means	6	3	3	1.0	8.0	0
Deion Jones	5	3	2	0.0	0.0	1
Jacob Tuioti-	5	3	2	1.0	8.0	0

FIELD GOALS FGN	Λ/FGA PI	ERCENT	RESULTS
Younghoe Koo	5-5	100.0	38G, 39G, 30G, 29G, 54G
TOTAL	5-5	100.0	



RUSHING



Las Vegas Raiders											
PASSING	ATT	CP	YDS	SK/YD	TD	LG	INT	RTG			
Derek Carr	34	22	215	3/21	0	36	1	70.1			
Nathan Peterman	5	3	25	2/16	0	12	0	72.9			
TOTAL	39	25	240	5/37	0	36	1	70.5			

Nathan Peterman	1	9	9.0	9	0
Devontae Booker	5	6	1.2	4	0
Henry Ruggs III	1	-2	-2.0	-2	0
TOTAL	14	40	2.9	16	0
RECEIVING	NO	YDS	AVG	LG	TD
Hunter Renfrow	7	73	10.4	19	0
Nelson Agholor	5	54	10.8	15	0
Darren Waller	4	23	5.8	11	0
Henry Ruggs III	3	56	18.7	36	0
Josh Jacobs	3	17	5.7	11	0
Bryan Edwards	1	15	15.0	15	0
Zay Jones	1	3	3.0	3	0
Devontae Booker	1	-1	-1.0	-1	0
TOTAL	25	240	9.6	36	0

TOP DEFENSE	TOT	SOLO	AST	SCK	YDS	INT
Jeff Heath	10	9	1	0.0	0.0	0
Nicholas Morrow	10	10	0	0.0	0.0	0
Johnathan	6	5	1	0.0	0.0	1

FIELD GOALS	FGM/FGA	PERCENT	RESULTS
Daniel Carlson	2-2	100.0	29G, 24G
TOTAL	2-2	100.0	

			Scoring Drives		
TEAM	QTR	TIME	SCORING PLAY	LV	ATL
Falcons	1	08:26	Y.Koo 38 yd. Field Goal (7-25, 3:01)	0	3
Falcons	1	07:06	Y.Koo 39 ýd. Field Goal (4-0, 1:08)	0	6
Raiders	2	12:59	D.Carlson 29 yd. Field Goal (9-51, 4:25)	3	6
Falcons	2	02:17	C.Ridley 4 yd. pass from M.Ryan (Y.Koo kick) (13-82, 7:21)	3	13 16
Falcons	2	00:02	Y.Koo 30 yd. Field Goal (8-49, 0:59)	3	
Falcons	3	11:36	D.Jones 67 yd. interception return (Y.Koo kick)	3	23 23
Raiders	3	06:39	D.Carlson 24 yd. Field Goal (12-69, 4:57)	6	
Falcons	3	02:00	B.Powell 4 yd. pass from M.Ryan (Y.Koo kick) (11-88, 4:39)	6	30 33
Falcons	4	13:33	Y.Koo 29 vd. Field Goal (6-16, 3:08)	6	33
Falcons	4	10:48	I.Smith 8 yd. run (Y.Koo kick) (4-35, 1:25)	6	40
Falcons	4	04:57	Y.Koo 54 yd. Field Goal (7-33, 4:27)	6	43

WEEK 13



RUSHING	ATT	YDS	AVG	LG	TD
Alvin Kamara	15	88	5.9	37	1
Taysom Hill	14	83	5.9	43	0
Latavius Murray	5	17	3.4	6	0
Tommylee Lewis	1	16	16.0	16	0
Tre'Quan Smith	1	3	3.0	3	0
TOTAL	36	207	5.8	43	1

RECEIVING	NO	YDS	AVG	LG	TD
Michael Thomas	9	105	11.7	18	0
Emmanuel Sanders	5	39	7.8	18	0
Tre'Quan Smith	3	42	14.0	21	1
Jared Cook	3	28	9.3	11t	1
Adam Trautman	3	9	3.0	5	0
Alvin Kamara	2	9	4.5	8	0
Latavius Murray	2	0	0.0	3	0
TOTAL	27	222	0.6	21	2

TOP DEFENSE	тот	SOLO	AST	SCK	YDS	INT
Demario Davis	9	4	5	0.0	0.0	0
Marcus Williams	7	5	2	0.0	0.0	0
David Onyemata	5	2	3	1.0	9.0	0

FIELD GOALS	FGM/FGA	PERCENT	RESULTS
Wil Lutz	0-1	0.0	40WR
TOTAL	0-1	0.0	





	-	au c	IIICa	raicu	1115			
PASSING	ATT	CP	YDS	SK/YD	TD	LG	INT	RTG
Matt Ryan	39	19	273	3/11	1	35	0	80.4
TOTAL	39	19	273	3/11	1	35	0	80.4
RUSHING	Α	UΠ	Υľ	OS	AVG		LG	TD
Ito Smith		8		36	4.5		15	0
Brian Hill		5		18	3.6		7	0
Todd Gurley		8		16	2.0		13	0
<u>II </u>								
TOTAL		21		70	3.3		15	0

RECEIVING	NO	YDS	AVG	LG	TD
Julio Jones	6	94	15.7	35	0
Calvin Ridley	5	108	21.6	31	0
Russell Gage	4	51	12.8	24	1
Brandon Powell	1	9	9.0	9	0
Hayden Hurst	1	9	9.0	9	0
Todd Gurley II	1	4	4.0	4	0
Ito Smith	1	-2	-2.0	-2	0
TOTAL	19	273	14.4	35	1

TOP DEFENSE	тот	SOLO	AST	SCK	YDS	INT
Foyesade Oluokun	13	8	5	0.0	0.0	0
Deion Jones	10	8	2	0.0	0.0	0
A.J. Terrell	9	8	1	0.0	0.0	0

FIELD GOALS	FGM/FGA	PERCENT	RESULTS
Younghoe Koo	3-3	100.0	53G, 30G, 28G
TOTAL	3-3	100.0	

			Scoring Drives		
TEAM	QTR	TIME	SCORING PLAY	NO	ATL
Saints	1	07:01	T.Smith 15 yd. pass from T.Hill (W.Lutz kick) (7-87, 3:33)	7	0
Falcons	1	03:55	Y.Koo 53 yd. Field Goal (7-40, 3:06)	7	3
Falcons	2	04:51	Y.Koo 30 yd. Field Goal (8-52, 2:49)	7	6
Saints	2	01:45	J.Cook 11 yd. pass from T.Hill (W.Lutz kick) (7-75, 3:06)	14	6
Falcons	2	00:00	Y.Koo 28 yd. Field Goal (9-65, 1:45)	14	9
Saints	3	09:01	A.Kamara 11 yd. run (W.Lutz kick) (12-75, 5:59)	21	9
Falcons	4	07:43	R.Gage 10 vd. pass from M.Rvan (Y.Koo kick) (8-85, 3:26)	21	16

WEEK 14

SoFi Stadium





	Los	An	gele	s Chai	rgei	rs		
PASSING	ATT	CP	YDS	SK/YD	TD	LG	INT	RTG
Justin Herbert	44	36	243	1/3	2	25	1	95.4
TOTAL	44	36	243	1/3	2	25	1	95.4

RUSHING	ATT	YDS	AVG	LG	TD
Austin Ekeler	15	79	5.3	13	0
Kalen Ballage	7	14	2.0	5	0
Justin Jackson	3	9	3.0	5	0
Gabe Nabers	1	3	3.0	3	0
TOTAL	26	105	4.0	13	0

TOTAL	26	105	4.0	13	0
RECEIVING	NO	YDS	AVG	LG	TD
Austin Ekeler	9	67	7.4	16	0
Keenan Allen	9	52	5.8	10t	1
Tyron Johnson	6	55	9.2	25	1
Hunter Henry	6	41	6.8	15	0
Justin Jackson	3	10	3.3	9	0
Jalen Guyton	1	8	8.0	8	0
Kalen Ballage	1	6	6.0	6	0
K.J. Hill Jr.	1	4	4.0	4	0
TOTAL	36	243	6.8	25	2

TOP DEFENSE	тот	SOLO	AST	SCK	YDS	INT
Kyzir White	7	5	2	0.0	0.0	0
Kenneth Murray Jr.	6	4	2	0.0	0.0	0
Casey Havward Jr.	5	5	0	0.0	0.0	0

FIELD GOALS	FGM/FGA	PERCENT	RESULTS
Michael	2-2	100.0	35G, 43G
Badgley			
TOTAL	2-2	100.0	

Atlanta Falcons								
PASSING	ATT	CP	YDS	SK/YD	TD	LG	INT	RTG
Matt Ryan	32	21	224	2/14	1	35	3	57.3
Russell Gage	1	1	39	0/0	1	39t	0	158.3

RUSHING	ATT	YDS	AVG	LG	TD
Ito Smith	11	42	3.8	8	0
Todd Gurley II	6	19	3.2	8	0
Brian Hill	1	3	3.0	3	0
Keith Smith	1	3	3.0	3	0
Matt Ryan	1	3	3.0	3	0
TOTAL	20	70	3.5	8	0

RECEIVING	NO	YDS	AVG	LG	TD
Calvin Ridley	8	124	15.5	39t	1
Russell Gage	5	82	16.4	35	0
Todd Gurley II	2	12	6.0	8	0
Brian Hill	1	12	12.0	12	0
Brandon Powell	1	9	9.0	9	0
Laquon Treadwell	1	9	9.0	9t	1
Hayden Hurst	1	7	7.0	7	0
Jaeden Graham	1	7	7.0	7	0
Ito Smith	1	3	3.0	3	0
Keith Smith	1	-2	-2.0	-2	0
TOTAL	22	263	12.0	39T	2

TOP						
DEFENSE	TOT	SOLO	AST	SCK	YDS	INT
A.J. Terrell	13	13	0	0.0	0.0	0
Foyesade Oluokun	11	8	3	1.0	3.0	0
Tyeler Davison	7	5	2	0.0	0.0	0

FIELD GOALS	FGM/FGA	PERCENT	RESULTS
Younghoe	1-1	100.0	45G
Koo -			
TOTAL	1-1	100.0	

	Scoring Drives								
TEAM	QTR	TIME	SCORING PLAY	ATL	LAC				
Chargers	1	03:57	K.Allen 10 yd. pass from J.Herbert (M.Badgley kick) (15-83, 9:33)	0	7				
Falcons	1	00:21	C.Ridley 39 yd. pass from R.Gage (Y.Koo kick) (7-75, 3:36)	7	7				
Falcons	2	09:47	Y.Koo 45 yd. Field Goal (8-40, 3:46)	10	7				
Chargers	2	08:13	M.Badgley 35 yd. Field Goal (4-6, 1:34)	10	10				
Falcons	2	04:51	L.Treadwell 9 yd. pass from M.Ryan (Y.Koo kick) (8-75, 3:22)	17	10				
Chargers	3	01:10	Ty Johnson 12 yd. pass from J. Herbert (M. Badgley kick) (13-80, 8:21)	17	17				
Chargers	4	00:00		17	20				

WEEK 15

Rob Gronkowski

Scotty Miller

Leonard Fournette

TOTAL

3

3

3

31



TOP DEFENSE	тот	SOLO	AST	SCK	YDS	INT
Devin White	12	10	2	3.0	24.0	0
Carlton Davis III	9	7	2	0.0	0.0	0
Jamel Dean	6	4	2	0.0	0.0	0

29

20

16

390

9.7

6.7

5.3

12.6

17

14

16

46T

0

0

FIELD GOALS	FGM/FGA	PERCENT	RESULTS
Ryan Succop	1-1	100.0	27G
TOTAL	1-1	100.0	





Atlanta Falcons								
PASSING	ATT CP		K/YD TD	LG IN	T RTG			
Matt Ryan	49 34		3/24 3		0 110.6			
TOTAL	49 34	356	3/24 3	33	0 110.6			
RUSHING	ATT	YDS	AVG	LG	TD			
Ito Smith	A11	24	4.0	7	0			
Matt Ryan	1	16	16.0	16	0			
Todd Gurley	1	-1	-1.0	-1	ő			
Brian Hill	5	-2	-0.4	3	0			
TOTAL	13	37	2.8	16	0			
RECEIVING	NO	YDS	AVG	LG	TD			
Calvin Ridley	10	163	16.3	33	1			
Russell Gage	5	68	13.6	27	1			
Hayden Hurst	4	21	5.3	12	1			
Keith Smith	3	32	10.7	13	0			
Luke Stocker	2	21	10.5	25	0			
Todd Gurley II	2	15	7.5	10	0			
Brian Hill	2	9	4.5	5	0			
Ito Smith	2	9	4.5	5	0			
Brandon Powell	2	5	2.5	3	0			
Laquon Treadwell	1	14	14.0	14	0			
Christian Blake	1	-1	-1.0	-1	0			
TOTAL	34	356	10.5	33	3			

TOP DEFENSE	тот	SOLO	AST	SCK	YDS	INT
Deion Jones	10	5	5	1.0	8.0	0
Keanu Neal	7	7	0	0.0	0.0	0
Foyesade Oluokun	6	5	1	0.0	0.0	0

FIELD GOALS	FGM/FGA	PERCENT	RESULTS
Younghoe Koo	2-2	100.0	32G, 52G
TOTAL	2-2	100.0	

	Scoring Drives						
TEAM	QTR	TIME	SCORING PLAY	ТВ	ATL		
Falcons	1	10:34	R.Gage 5 yd. pass from M.Ryan (Y.Koo kick) (8-75, 4:26)	0	7		
Falcons	2	07:48	C.Ridley 12 yd. pass from M.Ryan (Y.Koo kick) (10-65, 5:09)	0	14		
Falcons	2	00:15	Y.Koo 32 yd. Field Goal (13-75, 3:29)	0	17		
Buccaneers	3	11:28	L.Fournette 1 yd. run (R.Succop kick) (7-80, 3:32)	7	17		
Falcons	3	07:34	H.Hurst 7 yd. pass from M.Ryan (Y.Koo kick) (7-75, 3:54)	7	24		
Buccaneers	3	03:44	C.Godwin 4 yd. pass from T.Brady (R.Succop kick) (8-75, 3:50)	14	24		
Buccaneers	3	00:05	L.Fournette 1 yd. run (R.Succop kick) (7-76, 2:48)	21	24		
Buccaneers	4	11:10	R.Succop 27 yd. Field Goal (9-42, 3:15)	24	24		
Falcons	4	08:22	Y.Koo 52 vd. Field Goal (6-41, 2:48)	24	27		
Buccaneers	4	06:19	A Brown 46 vd. pass from T Brady (R Succop kick) (4-78, 2:03)	31	27		

RUSHING

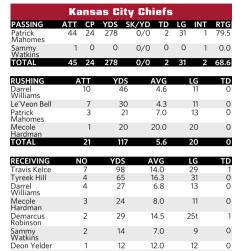
Ito Smith

TOTAL

WEEK 16

Le'Veon Bell

TOTAL



TOP DEFENSE	тот	SOLO	AST	SCK	YDS	INT
Willie Gay	9	7	2	0.0	0.0	0
Daniel Sorensen	7	7	0	0.0	0.0	0
L'Jarius Sneed	7	6	1	1.0	10.0	0

9

278

24

9.0

11.6

9

31

0

GOALS	FGM/FGA	PERCENT	RESULTS
Harrison Butker	1-1	100.0	53G
TOTAL	1-1	100.0	



ATT

27

1	7.	-1	4



14

TD

Atlanta Falcons								
PASSING	ATT	CP	YDS	SK/YD	TD	LG	INT	RTG
Matt Ryan	35	27	300	4/23	2	54	0	121.1
TOTAL	35	27	300	4/23	2	54	0	121.1

YDS

46

AVG

4.6

11.1

Brian Hill	7	36	5.1	17	0
Todd Gurley II	4	16	4.0	6	0
Matt Ryan	1	-1	-1.0	-1	0
Calvin Ridley	1	-7	-7.0	-7	0
TOTAL	23	90	3.9	17	0
RECEIVING	NO	YDS	AVG	LG	TD
Calvin Ridley	5	130	26.0	54	0
Hayden Hurst	5	47	9.4	17	1
Russell Gage	4	23	5.8	12	0
Todd Gurley	3	34	11.3	26	0
Brian Hill	3	25	8.3	17	0
Keith Smith	2	14	7.0	7	0
Laquon Treadwell	2	11	5.5	6	1
Luke Stocker	1	9	9.0	9	0
Ito Smith	1	5	5.0	5	0
Brandon Powell	1	2	2.0	2	0

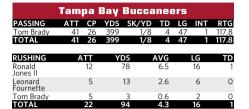
TOP						
DEFENSE	TOT	SOLO	AST	SCK	YDS	INT
Kendall Sheffield	9	7	2	0.0	0.0	0
Deion Jones	8	8	0	0.0	0.0	0
Foyesade	6	3	3	0.0	0.0	1

300

FIELD GOALS	FGM/FGA	PERCENT	RESULTS
Younghoe Koo	0-1	0.0	39WR
TOTAL	0-1	0.0	

	Scoring Drives							
TEAM	QTR	TIME	SCORING PLAY	ATL	KC			
Falcons	2	03:35	H.Hurst 5 yd. pass from M.Ryan (Y.Koo kick) (9-98, 5:09)	7	0			
Chiefs	2	00:30	T.Kelce 4 yd. pass from P.Mahomes (H.Butker kick) (12-78, 3:05)	7	7			
Chiefs	4	14:08	H.Butker 53 yd. Field Goal (7-28, 2:31)	7	10			
Falcons	4	04:33	L.Treadwell 5 yd. pass from M.Ryan (Y.Koo kick) (8-75, 3:25)	14	10			
Chiefs	4	01:55	D.Robinson 25 yd. pass from P.Mahomes (H.Butker kick) (9-75, 2:38)	14	17			

WEEK 17



RECEIVING	NO	YDS	AVG	LG	TD
Antonio Brown	11	138	12.5	30t	2
Chris Godwin	5	133	26.6	47	2
Mike Evans	3	46	15.3	20	0
Rob Gronkowski	2	29	14.5	18	0
Leonard Fournette	2	14	7.0	8	0
Tyler Johnson	1	16	16.0	16	0
Scotty Miller	1	12	12.0	12	0
Cameron Brate	1	11	11.0	11	0
TOTAL	26	399	15.3	47	4

TOP DEFENSE	тот	SOLO	AST	SCK	YDS	INT
Kevin Minter	9	6	3	0.0	0.0	0
Lavonte David	8	5	3	0.0	0.0	0
Antoine Winfield Jr.	7	5	2	0.0	0.0	0

FGM/FGA	PERCENT	RESULTS
3-3	100.0	29G, 38G, 25G
3-3	100.0	
	3-3	3-3 100.0



44	-27
100000000000000000000000000000000000000	- 500

Atlanta Falcons

PASSING ATT CP YDS SK/YD TD LG INT RTG



Matt Ryan	44 2	9 265	1/7 2	26	0 97.3
TOTAL	44 2	9 265	1/7 2	26	0 97.3
RUSHING	ATT	YDS	AVG	LG	TD
Brian Hill	9	94	10.4	62	0
Todd Gurley II	9	18	2.0	5	0
Russell Gage	1	11	11.0	11	0
Ito Smith	3	9	3.0	5	0
Matt Ryan	3	1	0.3	1t	1
Calvin Ridley	1	-6	-6.0	-6	0
TOTAL	26	127	4.9	62	1

RECEIVING	NO	YDS	AVG	LG	TD
Russell Gage	9	91	10.1	19t	1
Calvin Ridley	8	52	6.5	18	0
Hayden Hurst	4	28	7.0	14	1
Brian Hill	3	42	14.0	26	0
Laquon Treadwell	2	15	7.5	11	0
Todd Gurley II	1	17	17.0	17	0
Luke Stocker	1	13	13.0	13	0
Ito Smith	1	7	7.0	7	0
TOTAL	29	265	9.1	26	2

TOP						
DEFENSE	тот	SOLO	AST	SCK	YDS	INT
Foyesade Oluokun	7	4	3	0.0	0.0	0
Keanu Neal	7	4	3	0.0	0.0	0
Kendall Sheffield	5	4	1	0.0	0.0	0

FIELD GOALS	FGM/FGA	PERCENT	RESULTS
Younghoe Koo	2-2	100.0	22G, 21G
TOTAL	2-2	100.0	

			Scoring Drives		
TEAM	QTR	TIME	SCORING PLAY	ATL	ТВ
Buccaneers	1	11:06	C.Godwin 29 yd. pass from T.Brady (R.Succop kick) (7-68, 3:54)	0	7
Falcons	1	03:33	Y.Koo 22 yd. Field Goal (13-70, 7:33)	3	7
Buccaneers	1	00:07	R.Succop 29 yd. Field Goal (9-62, 3:26)	3	10
Buccaneers	2	12:30	A.Brown 25 yd. pass from T.Brady (R.Succop kick) (6-57, 2:14)	3	17
Buccaneers	2	08:44	R.Succop 38 yd. Field Goal (6-19, 2:27)	3	20
Falcons	2	01:56	M.Ryan 1 yd. run (Y.Koo kick) (14-75, 6:48)	10	20
Buccaneers	2	00:00	R.Succop 25 yd. Field Goal (9-68, 1:56)	10	23
Falcons	3	08:49	R.Gage 19 yd. pass from M.Ryan (Y.Koo kick) (11-75, 6:11)	17	23
Falcons	3	00:30	Y.Koo 21 yd. Field Goal (15-79, 6:43)	20	23
Buccaneers	4	11:13	R.Jones 3 vd. run (R.Succop kick) (9-75, 4:17)	20	30
Falcons	4	08:19	H.Hurst 1 yd. pass from M.Ryan (Y.Koo kick) (6-75, 2:54)	27	30
Buccaneers	4	03:54	C.Godwin 4 yd. pass from T.Brady (R.Succop kick) (8-75, 4:25)	27	37
Buccaneers	4	02:52	A.Brown 30 yd. pass from T.Brady (R.Succop kick) (3-38, 0:19)	27	44

PLAYER PARTICIPATION

			20	20 DEC	III AD G	EASON	ATLAN	TA FALC	ONE	DI AVED	DADTI	CIDAT	ION							_
	SEA	@ DAL	CHI	@ GB	CAR	@ MIN	DET	@ CAR	DEN	@ NO	LV	NO	@ LAC	ТВ	@ KC	@ TB				
PLAYERS	9/13	9/20	9/27	10/5	10/11	10/18	10/25	10/29	11/8	11/22	11/29	12/6	12/13	12/20	12/27	1/3	GP	GS	DNP	IN
Delrick Abrams Jr.	PS	PS	P	Р	PS	PS	PS	PS	PS	PS	PS	PS	PS	P	PS	PS	3	0	0	0
Ricardo Allen	S	S	N	N	s	s	s	S	s	S	S	s	N	N	s	S	12	12	0	4
Allen Bailey	P	P	DE	P	P	P	P	DE	DE	DE	P	P	P	P	P	P	16	4	0	0
Willie Beavers		,	PS	PS	PS	PS	PS	PS	PS	PS	PS	PS	PS	PS	PS	PS	0	0	0	0
Kurt Benkert	PS	PS	PS	PS	PS	PS	PS	PS	PS	N	PS	PS	PS	PS	PS	PS	0	0	0	1
Christian Blake	P	P	WR	P	P	P	P	P	P	P	P	P	P	P	P	P	16	1	0	0
Tony Brooks-James		,	^	^	^			,	· ·	^	P	PS	PS	PS	PS	PS	1	0	0	0
Deone Bucannon	PS	PS	PS	NOT	NOT	NOT	NOT	NOT	NOT	NOT	NOT	NOT	NOT	NOT	NOT	NOT	0	0	0	0
James Burgess	NOT	NOT	NOT	NOT	NOT	PS	^	^	^	^	^	^	^	^	^	^	0	0	0	0
Jake Carlock	^	^	^	^	^	^	_		_	PS	NOT	NOT	NOT	NOT	NOT	NOT	0	0	0	0
James Carpenter	LG	LG	LG	LG	LG	LG	LG	LG	LG	LG	LG	N	N	LG	N	LG	13	13	0	3
Jamal Carter	PS	PS	PS	P	NOT	NOT	NOT	NOT	NOT	NOT	NOT	NOT	NOT	NOT	NOT	NOT	1	0	0	0
Shyheim Carter	,	^	^	,	^	^	PS	PS	PS	PS	PS	PS	NOT	NOT	NOT	NOT	0	0	0	0
John Cominsky	DT	DT	P	P	P	R/C19	R/C19	Active	P	P	P	P	P	P	P	P	13	2	0	0
Chris Cooper	NOT	NOT	NOT	NOT	NOT	NOT	NOT	NOT	PS	NOT	NOT	NOT	NOT	NOT	NOT	NOT	0	0	0	0
Marlon Davidson	N	N	P	P	P	R/C19	R/C19	N	N	P	P	P	P	N	N	P	8	0	0	6
Tyeler Davison	DT	DT	DT	DT	DT	DT	DT	P	DT	DT	DT	DT	DT	DT	DT	DT	16	15	0	0
· ·	P	СВ	СВ	IR	IR	IR	IR	IR	Р	СВ	СВ	СВ		1	1	1	8	6	0	0
Darqueze Dennard	_			PS	_	_	P	PS	PS	PS	PS	PS	CB	_	NOT	NOT	1	_		0
Austin Edwards	PS	PS	NOT		PS	PS	_		_		_	_	PS	PS	_	_	-	0	0	-
Dante Fowler Jr.	DE	DE	DE	DE	DE	DE	DE	DE	N	R/C19	DE	DE	DE	DE	DE	DE	14	14	0	1
Elliott Fry				P	PS	PS	PS	PS	PS	PS	PS	PS	PS	PS	PS	PS	1	0	0	0
Russell Gage	WR	WR	WR	P	P	P	P	P	P	P	WR	P	WR	WR	WR	WR	16	8	0	0
Matt Gono	P	P	RT	P	P	P	P	P	P	P	P	P	RT	RT	RT	P	16	4	0	0
Jaeden Graham	Р	Р	Р	Р	Р	Р	Р	Р	Р	Р	Р	Р	P	Р	Р	P	16	0	0	0
Devin Gray	NOT	NOT	NOT	NOT	NOT	NOT	NOT	NOT	NOT	NOT	PS	PS	PS	PS	PS	X	0	0	1	0
Juwan Green	PS	PS	PS	PS	PS	PS	PS	PS	PS	PS	PS	PS	PS	PS	PS	PS	0	0	0	0
T.J. Green	^	PS	PS	PS	PS	PS	PS	PS	PS	PS	PS	PS	P	PS	PS	PS	1	0	0	0
Todd Gurley II	НВ	НВ	НВ	НВ	НВ	НВ	НВ	НВ	НВ	НВ	N	НВ	НВ	НВ	НВ	НВ	15	15	0	1
Tyler Hall	PS	PS	Р	PS	Р	P	Р	Р	Р	N	N	N	P	Р	Р	N	9	0	0	4
Sean Harlow	PS	PS	PS	PS	PS	PS	PS	PS	PS	PS	PS	PS	PS	PS	Х	PS	0	0	1	0
Charles Harris	N	N	P	Р	Р	DE	Р	Р	Р	P	Р	Р	N	P	Р	Р	13	1	0	3
Josh Harris	Р	P	P	Р	Р	P	Р	Р	Р	P	Р	Р	Р	P	Р	Р	16	0	0	0
Jaylinn Hawkins	Р	Р	S	S	N	N	N	Р	Р	Р	Р	N	Р	Р	Р	Р	12	2	0	4
Josh Hawkins	PS	NOT	NOT	NOT	NOT	NOT	NOT	PS	NOT	NOT	NOT	NOT	NOT	NOT	NOT	NOT	0	0	0	0
Matt Hennessy	Р	P	Р	Р	Р	Р	Р	P	Р	Χ	Р	X	X	Р	С	С	13	2	3	0
Brian Hill	Р	P	Р	Р	Р	Р	Р	P	Р	Р	НВ	Р	Р	Р	Р	Р	16	1	0	0
Sterling Hofrichter	Р	Р	Р	Р	Р	P	Р	Р	Р	Р	Р	Р	Р	Р	Р	Р	16	0	0	0
Hayden Hurst	TE	TE	TE	Р	TE	TE	TE	TE	TE	TE	TE	TE	Р	Р	Р	Р	16	11	0	0
Grady Jarrett	DT	DT	DT	DT	DT	DT	DT	DT	DT	DT	DT	DT	DT	DT	DT	DT	16	16	0	0
Deion Jones	LB	LB	LB	LB	LB	LB	LB	LB	LB	LB	LB	LB	LB	LB	LB	LB	16	16	0	0
Julio Jones	WR	WR	N	WR	N	WR	WR	WR	WR	WR	N	WR	N	N	N	N	9	9	0	7
Damontae Kazee	S	S	S	S	IR	IR	IR	IR	IR	IR	IR	IR	IR	IR	IR	IR	4	4	0	0
Younghoe Koo	Р	Р	Р	N	Р	Р	Р	Р	Р	Р	Р	Р	Р	Р	Р	Р	15	0	0	1
Kyle Lauletta	PS	PS	NOT	NOT	NOT	NOT	NOT	NOT	NOT	NOT	NOT	NOT	NOT	NOT	NOT	NOT	0	0	0	0
Chris Lindstrom	RG	RG	RG	RG	RG	RG	RG	RG	RG	RG	RG	RG	RG	RG	RG	RG	16	16	0	0
Alex Mack	С	С	С	С	С	С	С	С	С	С	С	С	С	С	N	R/C19	14	14	0	1
Jake Matthews	LT	LT	LT	LT	LT	LT	LT	LT	LT	LT	LT	LT	LT	LT	LT	LT	16	16	0	0
Justin McCray	Р	Р	Р	Х	Х	Х	Х	Х	Х	Р	Р	LG	LG	Р	Р	Р	10	2	6	0
Kaleb McGary	RT	RT	Ν	RT	RT	RT	RT	RT	RT	RT	RT	RT	N	Р	RT	RT	14	13	0	2
Takk McKinley	DE	DE	N	N	DE	N	DE	N	N	NOT	IR	NOT	NOT	NOT	NOT	NOT	4	4	0	5
Steven Means	Р	Р	DE	DE	Р	Р	Р	DE	DE	DE	DE	DE	DE	DE	DE	DE	16	11	0	0
Jordan Miller	R/SUS	R/SUS	R/SUS	Р	N	N	N	N	IR	IR	IR	IR	IR	IR	NOT	NOT	1	0	0	4
David Moa	_	PS	NOT	NOT	NOT	NOT	NOT	NOT	NOT	NOT	NOT	NOT	NOT	NOT	NOT	NOT	0	0	0	0
Keanu Neal	S	S	S	N	S	S	S	S	S	S	S	S	S	S	S	S	15	15	0	1
Sharrod Neasman	P	P	P	P	P	P	P	P	P	P	P	P	S	S	P	P	16	2	0	0
Cameron Nizialek	PS	PS	PS	NOT	NOT	NOT	NOT	NOT	NOT	NOT	NOT	NOT	NOT	NOT	NOT	NOT	0	0	0	0
Isaiah Oliver	СВ	СВ	СВ	СВ	СВ	P	СВ	СВ	СВ	P	P	P	СВ	СВ	СВ	СВ	16	12	0	0
Qadree Ollison	N	N	P	N	N	N	N	P	Р	N	N N	N	N	N	N	N	3	0	0	13
Foyesade Oluokun	LB	LB	N N	LB	LB	LB	LB	LB	LB	LB	LB	LB	LB	LB	LB	LB	15	15	0	1
Timon Parris	N	NOT	NOT	NOT	NOT	NOT	NOT	NOT	NOT	NOT	NOT	NOT	NOT	NOT	NOT	NOT	0	0	0	1
Jared Pinkney	PS	PS	PS	PS	PS	PS	PS	PS	PS	PS	PS	PS	PS	PS	PS	N	0	0	0	1
Pared Filikiley	113	1.3	1,2	13	1,2	1.2	1,2	1 13	1,2	1,2	1 ' 3	1.2	113	1,2	1 '3	_ 'V	U	L	U	<u> </u>

PLAYER PARTICIPATION

Brandon Powell	P	Р	Р	Р	Р	Р	P	Р	Р	Р	Р	Р	WR	Р	Р	N	15	1	0	1
LaRoy Reynolds	Р	Р	Р	Р	Р	Р	Р	Р	Р	Р	Р	Р	Р	Р	Р	Р	16	0	0	0
Calvin Ridley	WR	WR	WR	WR	WR	WR	WR	WR	N	WR	WR	WR	WR	WR	WR	WR	15	15	0	1
Edmond Robinson	PS	PS	Р	PS	Р	Р	Р	Р	Р	Р	Р	Р	Р	Р	Р	Р	13	0	0	0
Chris Rowland	PS	PS	PS	PS	PS	PS	PS	PS	PS	PS	PS	PS	PS	PS	Р	Р	2	0	0	0
Matt Ryan	QB	QB	QB	QB	QB	QB	QB	QB	QB	QB	QB	QB	QB	QB	QB	QB	16	16	0	0
Matt Schaub	Х	Χ	Χ	Х	Χ	Х	Х	Х	Х	Х	Р	Х	Х	Х	Х	Х	1	0	15	0
Deadrin Senat	Р	Р	N	N	N	Р	N	Р	N	N	N	N	N	Р	N	N	5	0	0	11
Kendall Sheffield	N	N	Ν	СВ	СВ	СВ	СВ	СВ	СВ	Р	Р	Р	Р	СВ	СВ	СВ	13	9	0	3
Chris Slayton	^	^	^	^	^	^	^	^	^	PS	^	^	^	^	^	^	0	0	0	0
Ito Smith	Р	Р	Р	Р	Р	Р	Р	N	N	Р	Р	Р	Р	Р	Р	Р	14	0	0	2
Keith Smith	FB	FB	FB	FB	Р	Р	Р	Р	Р	Р	FB	Р	Р	FB	FB	FB	16	8	0	0
Luke Stocker	Р	Р	TE	TE	TE	TE	TE	TE	TE	TE	Р	TE	TE	TE	TE	TE	16	13	0	0
A.J. Terrell	СВ	СВ	R/C19	R/C19	СВ	СВ	СВ	СВ	СВ	СВ	СВ	СВ	СВ	СВ	СВ	СВ	14	14	0	0
Laquon Treadwell	NOT	PS	PS	PS	PS	PS	PS	PS	PS	R/C19	R/C19	Р	Р	Р	Р	Р	5	0	0	0
Jacob Tuioti-Mariner	Р	Р	Р	Р	Р	Р	Р	Р	Р	Р	Р	Р	Р	Р	Р	Р	16	0	0	0
Mykal Walker	Р	Р	LB	LB	Р	LB	Р	Р	Р	LB	LB	LB	Р	Р	Р	Р	16	6	0	0
John Wetzel	PS	N	Р	N	N	N	N	N	N	N	N	Р	Р	N	Р	Х	4	0	1	10
D.J. White	^	^	PS	NOT	NOT	NOT	NOT	NOT	NOT	NOT	NOT	NOT	NOT	NOT	NOT	NOT	0	0	0	0
J.J. Wilcox	NOT	NOT	NOT	NOT	PS	PS	NOT	NOT	NOT	NOT	NOT	NOT	NOT	NOT	NOT	NOT	0	0	0	0
Chris Williamson	^	^	^	^	^	^	^	^	^	^	^	^	PS	PS	PS	PS	0	0	0	0
Blidi Wreh-Wilson	Р	Р	СВ	Р	Р	Р	Р	Р	Р	Р	Р	Р	Р	Active	Р	Р	15	1	0	0
Willie Wright	PS	PS	PS	PS	PS	PS	PS	PS	PS	PS	PS	PS	Х	PS	PS	PS	0	0	1	0
Olamide Zaccheaus	Р	Р	Р	Р	WR	Р	Р	Р	WR	Р	Р	IR	IR	IR	IR	IR	11	2	0	0

CAPS=Starter, P=Player was a substitution, N=On Inactive List, X=Did Not Play (Non-injury), I=[legacy] Injured/Did Not Play, NOT=Not on Roster, PS=Practice Squad, R/C19=Reserve/COVID-19, IR=Injured Reserve, R/SUS=Reserve/League Susp., "=With Other Team

PLAYER PARTICIPATION - FINAL

				0020 PE	GIII AE	SEASO	NATIA	NTA FAI	CONS	DIAVE	D DADT	ICIDV.	TION							
	SEA	@ DAL	CHI	@ GB	CAR	@ MIN	DET	@ CAR	DEN	@ NO	LV	NO	@ LAC	ТВ	@ KC	@ TB				
PLAYERS	9/13	9/20	9/27	10/5	10/11	10/18	10/25	10/29	11/8	11/22	11/29	12/6	12/13	12/20	12/27	1/3	GP	GS	DNP	IN
Delrick Abrams Jr.	PS	PS	Р	Р	PS	PS	PS	PS	PS	PS	PS	PS	PS	Р	PS	PS	3	0	0	0
Ricardo Allen	S	S	N	N	S	S	S	S	S	S	S	s	N	N	S	S	12	12	0	4
Allen Bailey	P	P	DE	P	P	P	P	DE	DE	DE	P	P	P	P	P	P	16	4	0	0
Willie Beavers	^		PS	PS	PS	PS	PS	PS	PS	PS	0	0	0	0						
Kurt Benkert	PS	PS	PS	PS	PS	PS	PS	PS	PS	N	PS	PS	PS	PS	PS	PS	0	0	0	1
Christian Blake	P	P	WR	P	P	P	P	P	Р	P	P	Р	P	Р	P	Р	16	1	0	0
Tony Brooks-James	,		^	,					,		P	PS	PS	PS	PS	PS	1	0	0	0
James Carpenter	LG	LG	LG	LG	LG	LG	LG	LG	LG	LG	LG	N	N	LG	N	LG	13	13	0	3
John Cominsky	DT	DT	P	P	P	R/C19	R/C19	Active	P	P	P	P	P	P	P	P	13	2	0	0
Marlon Davidson	N	N	P	P	P	R/C19	R/C19	N	N	P	P	P	P	N	N	P	8	0	0	6
Tyeler Davison	DT	DT	DT	DT	DT	DT	DT	P	DT	DT	DT	DT	DT	DT	DT	DT	16	15	0	0
	_		_		_	_	ļ		Р	_	_	_	-			_	-		_	-
Darqueze Dennard	P	CB	CB	IR	IR	IR	IR	IR	<u> </u>	CB	CB	CB	CB	1	1	1	8	6	0	0
Dante Fowler Jr.	DE	DE	DE	DE	DE	DE	DE	DE	N	R/C19	DE	DE	DE	DE	DE	DE	14	14	0	1
Elliott Fry	_			P	PS	PS	PS	PS	PS	PS	PS	PS	PS	PS	PS	PS	1	0	0	0
Russell Gage	WR	WR	WR	Р	Р	P	Р	P	Р	P	WR	Р	WR	WR	WR	WR	16	8	0	0
Matt Gono	P	P	RT	P	Р	P	Р	Р	Р	P	Р	Р	RT	RT	RT	Р	16	4	0	0
Jaeden Graham	P	Р	P	P	Р	P	Р	P	Р	Р	P	Р	P	Р	Р	P	16	0	0	0
Devin Gray	NOT	NOT	NOT	NOT	NOT	NOT	NOT	NOT	NOT	NOT	PS	PS	PS	PS	PS	X	0	0	1	0
Juwan Green	PS	PS	PS	PS	PS	PS	PS	PS	PS	PS	PS	PS	PS	PS	PS	PS	0	0	0	0
T.J. Green	^	PS	PS	PS	PS	PS	PS	PS	PS	PS	PS	PS	P	PS	PS	PS	1	0	0	0
Todd Gurley II	НВ	НВ	НВ	НВ	НВ	НВ	HB	НВ	НВ	НВ	N	НВ	НВ	НВ	НВ	НВ	15	15	0	1
Tyler Hall	PS	PS	Р	PS	Р	P	Р	P	Р	N	N	N	P	Р	Р	N	9	0	0	4
Sean Harlow	PS	PS	PS	PS	PS	PS	PS	PS	PS	PS	PS	PS	PS	PS	Х	PS	0	0	1	0
Charles Harris	N	N	Р	Р	Р	DE	Р	Р	Р	Р	Р	Р	N	Р	Р	Р	13	1	0	3
Josh Harris	Р	Р	Р	Р	Р	Р	Р	Р	Р	Р	Р	Р	Р	Р	Р	Р	16	0	0	0
Jaylinn Hawkins	Р	Р	s	S	N	N	N	Р	Р	Р	Р	N	Р	Р	Р	Р	12	2	0	4
Matt Hennessy	Р	Р	Р	Р	Р	Р	Р	Р	Р	Х	Р	Х	X	Р	С	С	13	2	3	0
Brian Hill	Р	Р	Р	Р	Р	Р	Р	Р	Р	Р	НВ	Р	Р	Р	Р	P	16	1	0	0
Sterling Hofrichter	Р	Р	Р	Р	Р	Р	Р	Р	Р	Р	Р	Р	Р	Р	Р	Р	16	0	0	0
Hayden Hurst	TE	TE	TE	P	TE	TE	TE	TE	TE	TE	TE	TE	P	P	P	P	16	11	0	0
Grady Jarrett	DT	DT	DT	DT	DT	DT	DT	DT	DT	DT	DT	DT	DT	DT	DT	DT	16	16	0	0
Deion Jones	LB	LB	LB	LB	LB	LB	LB	LB	LB	LB	LB	LB	LB	LB	LB	LB	16	16	0	0
Julio Jones	WR	WR	N	WR	N	WR	WR	WR	WR	WR	N	WR	N	N	N	N	9	9	0	7
Damontae Kazee	S	S	S	S	IR	IR	IR	IR	IR	IR	IR	IR	IR	IR	IR	IR	4	4	0	0
	P	P	P	N	P	P	P	P	P	P	P	P	P	P	P	P	15	0	0	1
Younghoe Koo	_		_	_	_			-	_	_	_	_		RG		RG	-	-	0	0
Chris Lindstrom	RG C	RG	RG C	RG	RG C	RG C	RG C	RG	RG C	RG C	RG C	RG C	RG	С	RG	R/C19	16	16	-	1
Alex Mack	+	С	_	C	_	_		С		_	_	_	С		N	-	14	14	0	-
Jake Matthews	LT	LT	LT	LT	LT	LT	LT	LT	LT	LT	LT	LT	LT	LT	LT	LT	16	16	0	0
Justin McCray	P	P	P	X	X	X	X	X	X	P	P	LG	LG	P	P	P	10	2	6	0
Kaleb McGary	RT	RT	N	RT	RT	RT	RT	RT	RT	RT	RT	RT	N	Р	RT	RT	14	13	0	2
Steven Means	P	P	DE	DE	P	P	Р	DE	DE	DE	DE	DE	DE	DE	DE	DE	16	11	0	0
Keanu Neal	S	S	S	N	S	S	S	S	S	S	S	S	S	S	S	S	15	15	0	1
Sharrod Neasman	P	P	P	P	P	P	Р	Р	Р	P	P	P	S	S	Р	P	16	2	0	0
Isaiah Oliver	СВ	СВ	СВ	СВ	СВ	P	СВ	СВ	СВ	P	P	Р	СВ	СВ	СВ	СВ	16	12	0	0
Qadree Ollison	N	N	P	N	N	N	N	P	Р	N	N	N	N	N	N	N	3	0	0	13
Foyesade Oluokun	LB	LB	N	LB	LB	LB	LB	LB	LB	LB	LB	LB	LB	LB	LB	LB	15	15	0	1
Jared Pinkney	PS	PS	PS	PS	PS	PS	PS	PS	PS	PS	PS	PS	PS	PS	PS	N	0	0	0	1
Brandon Powell	P	Р	Р	Р	Р	Р	Р	Р	Р	Р	P	Р	WR	Р	Р	N	15	1	0	1
LaRoy Reynolds	Р	Р	Р	Р	Р	Р	Р	Р	Р	Р	Р	Р	P	Р	Р	Р	16	0	0	0
Calvin Ridley	WR	WR	WR	WR	WR	WR	WR	WR	N	WR	WR	WR	WR	WR	WR	WR	15	15	0	1
Edmond Robinson	PS	PS	Р	PS	Р	Р	Р	Р	Р	Р	Р	Р	Р	Р	Р	Р	13	0	0	0
Chris Rowland	PS	PS	PS	PS	PS	PS	PS	PS	PS	PS	PS	PS	PS	PS	Р	Р	2	0	0	0
Matt Ryan	QB	QB	QB	QB	QB	QB	QB	QB	QB	QB	QB	QB	QB	QB	QB	QB	16	16	0	0
Matt Schaub	Х	Х	Х	Х	Х	Х	Х	Х	Х	Х	Р	Х	Х	Х	Х	Х	1	0	15	0
Deadrin Senat	Р	Р	N	N	N	Р	N	Р	N	N	N	N	N	Р	N	N	5	0	0	11
Kendall Sheffield	N	N	N	СВ	СВ	СВ	СВ	СВ	СВ	Р	Р	Р	Р	СВ	СВ	СВ	13	9	0	3
Ito Smith	P	P	P	P	P	P	P	N	N	P	P	P	P	P	P	P	14	0	0	2
Keith Smith	FB	FB	FB	FB	P	P	P	P	P	P	FB	P	P	FB	FB	FB	16	8	0	0
Luke Stocker	P	P	TE	TE	P	TE	TE	TE	TE	TE	16	13	0	0						
A.J. Terrell	СВ	СВ	R/C19	R/C19	СВ	СВ	СВ	СВ	СВ	СВ	СВ	СВ	СВ	СВ	СВ	СВ	14	14	0	0
Laguon Treadwell	NOT	PS	PS	PS	PS	PS	PS	PS	PS	R/C19	R/C19	Р	Р	Р	Р	Р	5	0	0	0
Luquon meduwen	LINUI	1.3	1 13	1 1.3	1,2	1.2	1.2	1.2	11.2	I'V CIS	10 013			_ r	L -	<u> </u>	L 3	Ľ		Γ_{α}

PLAYER PARTICIPATION - FINAL

Jacob Tuioti-Mariner	Р	P	Р	P	Р	Р	Р	Р	Р	Р	Р	Р	Р	Р	Р	P	16	0	0	0
Mykal Walker	Р	Р	LB	LB	Р	LB	Р	Р	Р	LB	LB	LB	Р	Р	Р	Р	16	6	0	0
John Wetzel	PS	N	Р	N	N	N	N	N	N	N	N	Р	Р	N	Р	Х	4	0	1	10
Chris Williamson	^	^	^	^	^	•	^	^	^	^	^	^	PS	PS	PS	PS	0	0	0	0
Blidi Wreh-Wilson	Р	Р	СВ	Р	Р	Р	Р	Р	Р	Р	Р	Р	Р	Active	Р	Р	15	1	0	0
Willie Wright	PS	Х	PS	PS	PS	0	0	1	0											
Olamide Zaccheaus	Р	Р	Р	Р	WR	Р	Р	Р	WR	Р	Р	IR	IR	IR	IR	IR	11	2	0	0

EGEND:

CAPS-Starter, P=Player was a substitution, N=On Inactive List, X=Did Not Play (Non-injury), I=[legacy] Injured/Did Not Play, NOT=Not on Roster, PS=Practice Squad, R/C19=Reserve/COVID-19, IR=Injured Reserve, Eventh Other Team

ROSTER/GAME-BY-GAME STARTERS

				2020 REGU	JLAR SEASON				
					ENSE				
DATE	OPPONENT	WR			TE	Т	QB	RB	FB
9/13	Seattle	Julio Jones/ Russell Gage/ Calvin Ridley	James Carpenter/ Chris Lindstrom	Alex Mack	Hayden Hurst	Jake Matthews/ Kaleb McGary	Matt Ryan	Todd Gurley II	Keith Smith
9/20	at Dallas	Julio Jones/ Russell Gage/ Calvin Ridley	James Carpenter/ Chris Lindstrom	Alex Mack	Hayden Hurst	Jake Matthews/ Kaleb McGary	Matt Ryan	Todd Gurley II	Keith Smith
9/27	Chicago	Christian Blake/ Russell Gage/ Calvin Ridley	James Carpenter/ Chris Lindstrom	Alex Mack	Hayden Hurst/ Luke Stocker	Matt Gono/ Jake Matthews	Matt Ryan	Todd Gurley II	Keith Smith
10/5	at Green Bay	Julio Jones/ Calvin Ridley	James Carpenter/ Chris Lindstrom	Alex Mack	Luke Stocker	Jake Matthews/ Kaleb McGary	Matt Ryan	Todd Gurley II	Keith Smith
10/11	Carolina	Calvin Ridley/ Olamide Zaccheaus	James Carpenter/ Chris Lindstrom	Alex Mack	Hayden Hurst/ Luke Stocker	Jake Matthews/ Kaleb McGary	Matt Ryan	Todd Gurley II	
10/18	at Minnesota	Julio Jones/ Calvin Ridley	James Carpenter/ Chris Lindstrom	Alex Mack	Hayden Hurst/ Luke Stocker	Jake Matthews/ Kaleb McGary	Matt Ryan	Todd Gurley II	
10/25	Detroit	Julio Jones/ Calvin Ridley	James Carpenter/ Chris Lindstrom	Alex Mack	Hayden Hurst/ Luke Stocker	Jake Matthews/ Kaleb McGary	Matt Ryan	Todd Gurley II	
10/29	at Carolina	Julio Jones/ Calvin Ridley	James Carpenter/ Chris Lindstrom	Alex Mack	Hayden Hurst/ Luke Stocker	Jake Matthews/ Kaleb McGary	Matt Ryan	Todd Gurley II	
11/8	Denver	Julio Jones/ Olamide Zaccheaus	James Carpenter/ Chris Lindstrom	Alex Mack	Hayden Hurst/ Luke Stocker	Jake Matthews/ Kaleb McGary	Matt Ryan	Todd Gurley II	
11/22	at New Orleans	Julio Jones/ Calvin Ridley	James Carpenter/ Chris Lindstrom	Alex Mack	Hayden Hurst/ Luke Stocker	Jake Matthews/ Kaleb McGary	Matt Ryan	Todd Gurley II	
11/29	Las Vegas	Russell Gage/ Calvin Ridley	James Carpenter/ Chris Lindstrom	Alex Mack	Hayden Hurst	Jake Matthews/ Kaleb McGary	Matt Ryan	Brian Hill	Keith Smith
12/6	New Orleans	Julio Jones/ Calvin Ridley	Chris Lindstrom/ Justin McCray	Alex Mack	Hayden Hurst/ Luke Stocker	Jake Matthews/ Kaleb McGary	Matt Ryan	Todd Gurley II	
12/13	at L.A. Chargers	Russell Gage/ Brandon Powell/ Calvin Ridley	Chris Lindstrom/ Justin McCray	Alex Mack	Luke Stocker	Matt Gono/ Jake Matthews	Matt Ryan	Todd Gurley II	
12/20	Tampa Bay	Russell Gage/ Calvin Ridley	James Carpenter/ Chris Lindstrom	Alex Mack	Luke Stocker	Matt Gono/ Jake Matthews	Matt Ryan	Todd Gurley II	Keith Smith
12/27	at Kansas City	Russell Gage/ Calvin Ridley	Chris Lindstrom		Luke Stocker	Matt Gono/ Jake Matthews/ Kaleb McGary	Matt Ryan	Todd Gurley II	Keith Smith
1/3	at Tampa Bay	Russell Gage/ Calvin Ridley	James Carpenter/ Chris Lindstrom		Luke Stocker	Jake Matthews/ Kaleb McGary	Matt Ryan	Todd Gurley II	Keith Smith

ROSTER/GAME-BY-GAME STARTERS

				LAR SEASON		
				ENSE		
DATE	OPPONENT	DE	DT	LB	СВ	S
9/13	Seattle	John Cominsky/ Dante Fowler Jr./ Takk McKinley	Tyeler Davison/ Grady Jarrett	Foyesade Oluokun/ Deion Jones	Isaiah Oliver/ A.J. Terrell	Ricardo Allen/ Damontae Kazee/ Keanu Neal
9/20	at Dallas	John Cominsky/ Dante Fowler Jr./ Takk McKinley	Tyeler Davison/ Grady Jarrett	Foyesade Oluokun/ Deion Jones	Isaiah Oliver/ Darqueze Dennard/ <u>A.J. Terrell</u>	Ricardo Allen/ Damontae Kazee/ Keanu Neal
9/27	Chicago	Allen Bailey/ Dante Fowler Jr./ Steven Means	Tyeler Davison/ Grady Jarrett	Mykal Walker/ Deion Jones	Isaiah Oliver/ Blidi Wreh- Wilson/ Darqueze Dennard	Jaylinn Hawkins/ Damontae Kazee/ Keanu Neal
10/5	at Green Bay	Dante Fowler Jr.	Tyeler Davison/ Grady Jarrett	Foyesade Oluokun/ Deion Jones	Isaiah Oliver/ Kendall Sheffield	Jaylinn Hawkins/ Damontae Kazee
10/11	Carolina	Dante Fowler Jr./ Takk McKinley	Tyeler Davison/ Grady Jarrett	Foyesade Oluokun/ Deion Jones	Isaiah Oliver/ Kendall Sheffield/ A.J. Terrell	Ricardo Allen/ Keanu Neal
10/18	at Minnesota	Dante Fowler Jr./ Charles Harris	Tyeler Davison/ Grady Jarrett	Foyesade Oluokun/ <u>Mykal Walker</u> / Deion Jones	Kendall Sheffield/ A.J. Terrell	Ricardo Allen/ Keanu Neal
10/25	Detroit	Dante Fowler Jr./ Takk McKinley	Tyeler Davison/ Grady Jarrett	Foyesade Oluokun/ Deion Jones	Isaiah Oliver/ Kendall Sheffield/ A.J. Terrell	Ricardo Allen/ Keanu Neal
10/29	at Carolina	Allen Bailey/ Dante Fowler Jr./ Steven Means	Grady Jarrett	Foyesade Oluokun/ Deion Jones	Isaiah Oliver/ Kendall Sheffield/ A.J. Terrell	Ricardo Allen/ Keanu Neal
11/8	Denver	Allen Bailey/ Steven Means	Tyeler Davison/ Grady Jarrett	Foyesade Oluokun/ Deion Jones	Isaiah Oliver/ Kendall Sheffield/ A.J. Terrell	Ricardo Allen/ Keanu Neal
11/22	at New Orleans	Allen Bailey/ Steven Means	Tyeler Davison/ Grady Jarrett	Foyesade Oluokun/ Mykal Walker/ Deion Jones	Darqueze Dennard/ A.J. Terrell	Ricardo Allen/ Keanu Neal
11/29	Las Vegas	Dante Fowler Jr./ Steven Means	Tyeler Davison/ Grady Jarrett	Foyesade Oluokun/ Mykal Walker/ Deion Jones	Darqueze Dennard/ A.J. Terrell	Ricardo Allen/ Keanu Neal
12/6	New Orleans	Dante Fowler Jr./ Steven Means	Tyeler Davison/ Grady Jarrett	Foyesade Oluokun/ Mykal Walker/ Deion Jones	Darqueze Dennard/ A.J. Terrell	Ricardo Allen/ Keanu Neal
12/13	at L.A. Chargers	Dante Fowler Jr./ Steven Means	Tyeler Davison/ Grady Jarrett	Foyesade Oluokun/ Deion Jones	Isaiah Oliver/ A.J. Terrell/ Darqueze Dennard	Keanu Neal/ Sharrod Neasman
12/20	Tampa Bay	Dante Fowler Jr./ Steven Means	Tyeler Davison/ Grady Jarrett	Foyesade Oluokun/ Deion Jones	Isaiah Oliver/ Kendall Sheffield/ A.J. Terrell	Keanu Neal/ Sharrod Neasman
12/27	at Kansas City	Dante Fowler Jr./ Steven Means	Tyeler Davison/ Grady Jarrett	Foyesade Oluokun/ Deion Jones	Isaiah Oliver/ Kendall Sheffield/ A.J. Terrell	Ricardo Allen/ Keanu Neal
1/3	at Tampa Bay	Dante Fowler Jr./ Steven Means	Tyeler Davison/ Grady Jarrett	Foyesade Oluokun/ Deion Jones	Isaiah Oliver/ Kendall Sheffield/ A.J. Terrell	Ricardo Allen/ Keanu Neal

Rookies <u>underlined</u>.

TEAM GAME - OFFENSE

FALC	ONS				(A	S OF A	AUG 2	2, 202	21, 4:	14 A	Μ	EDT)							202	0:	REG	ULA	R SE	ASON
FALCO	NS																							
		FIRS'	T DO	NWC		OFFEN	ISE		NET	PASS	INC					NET	RUSHI	NG		PEN		FUM	BLES	
	OPPONENT	Т	R	Р	PΝ	AT	YDS	AVG	Α	C	1	YDS	TD	SK	YDS	АТ		AVG	TD	NO	YD	NO	LST	TOP
9/13	Seattle	28	4	23	1	77	506	6.60	54	37	1	434	2	2	16	21	72	3.40	1	6	72	1	1	29:24
9/20	at Dallas	22	5	15	2	72	380	5.30	37	24	0	267	4	1	6	34	113	3.30	0	8	51	0	0	33:48
9/27	Chicago	22	6	13	3	65	371	5.70	38	19	1	227	1	2	11	25	144	5.80	2	7	75	1	0	25:10
10/5	at Green Bay	24	8	15	1	68	327	4.80	39	28	0	249	0	4	36	25	78	3.10	2	3	23	0	0	30:22
10/11	Carolina	21	10	11	0	63	373	5.90	37	21	1	207	0	2	19	24	166	6.90	1	3	40	1	0	26:55
10/18	at Minnesota	24	5	17	2	79	462	5.80	40	30	0	363	4	2	8	37	99	2.70	0	5	25	2	1	40:07
10/25	Detroit	26	5	19	2	70	388	5.50	42	31	0	322	1	2	16	26	66	2.50	2	8	53	2	1	30:45
10/29	at Carolina	28	10	14	4	68	401	5.90	30	21	1	270	0	2	11	36	131	3.60	2	6	63	0	0	36:30
11/8	Denver	23	5	15	3	69	363	5.30	35	25	1	271	3	2	13	32	92	2.90	1	5	61	0	0	33:27
11/22	at New Orleans	14	1	10	3	59	248	4.20	37	19	2	196	0	8	36	14	52	3.70	0	7	53	0	0	26:19
11/29	Las Vegas	23	5	13	5	72	304	4.20	39	22	1	179	2	1	6	32	125	3.90	1	6	49	0	0	34:58
12/6	New Orleans	21	4	12	5	63	332	5.30	39	19	0	262	1	3	11	21	70	3.30	0	1	15	1	1	23:06
12/13	at L.A. Chargers	19	6	11	2	55	319	5.80	33	22	3	249	2	2	14	20	70	3.50	0	4	35	0	0	25:45
12/20	Tampa Bay	23	2	21	0	65	369	5.70	49	34	0	332	3	3	24	13	37	2.80	0	3	28	0	0	28:11
12/27	at Kansas City	23	4	17	2	62	367	5.90	35	27	0	277	2	4	23	23	90	3.90	0	7	45	4	1	33:12
1/3	at Tampa Bay	25	6	17	2	71	385	5.40	44	29	0	258	2	1	7	26	127	4.90	1	4	48	4	2	33:12
	2020 TOTALS	366	86	243	37	1.078	5 895	5.47	628	408	11	4.363	27	41	257	409	1.532	3.76	13	83	736	16	7	

TEAM GAME - DEFENSE

OPPC	NENT				(A	S OF	AUG :	2, 202	21, 4	:14 <i>F</i>	M	EDT)						2	202	20 :	REG	ULA	R SE.	ASON
OPPOI	NENT																							
		FIRS	T D	4WC	IS	OFFEN	ISE		NET	PASS	INC					NET	RUSHI	NG		PEN		FUM	BLES	
DATE	OPPONENT	Т	R	Р	PΝ	AT	YDS	AVG	Α	C	1	YDS	TD	SK	YDS	АТ	YDS	AVG	TD	NO		NO	LST	TOP
9/13	Seattle	22	6	15	1	58	383	6.60	35	31	0	299	4	3	23	20	84	4.20	1	6	46	1	0	30:36
9/20	at Dallas	33	9	20	4	81	570	7.00	49	34	0	445	1	1	5	31	125	4.00	4	7	75	4	3	26:12
9/27	Chicago	24	8	14	2	78	437	5.60	51	29	2	307	4	2	9	25	130	5.20	0	10	80	2	0	34:50
10/5	at Green Bay	22	4	17	1	60	403	6.70	33	27	0	315	4	1	12	26	88	3.40	0	3	30	0	0	29:38
10/11	Carolina	24	5	18	1	63	437	6.90	36	27	0	313	2	0	0	27	124	4.60	0	4	25	0	0	33:05
10/18	at Minnesota	19	3	14	2	50	365	7.30	36	24	3	333	3	1	10	13	32	2.50	0	3	30	0	0	19:53
10/25	Detroit	21	3	15	3	59	386	6.50	36	25	0	322	1	2	18	21	64	3.00	1	5	50	0	0	29:15
10/29	at Carolina	18	6	9	3	52	304	5.80	27	16	1	157	1	3	22	22	147	6.70	1	6	30	0	0	23:30
11/8	Denver	23	3	17	3	71	405	5.70	48	25	1	302	2	1	11	22	103	4.70	1	5	65	2	0	26:33
11/22	at New Orleans	24	12	9	3	62	376	6.10	23	18	0	210	0	3	23	36	166	4.60	3	5	35	1	1	33:41
11/29	Las Vegas	13	1	11	1	58	243	4.20	39	25	1	203	0	5	37	14	40	2.90	0	11	141	5	4	25:02
12/6	New Orleans	23	9	13	1	75	424	5.70	37	27	0	217	2	2	15	36	207	5.80	1	10	79	3	1	36:54
12/13	at L.A. Chargers	23	8	14	1	71	345	4.90	44	36	1	240	2	1	3	26	105	4.00	0	6	40	2	0	34:15
12/20	Tampa Bay	27	6	19	2	66	416	6.30	45	31	0	365	2	3	25	18	51	2.80	2	1	10	1	0	31:49
12/27	at Kansas City	23	9	14	0	66	395	6.00	45	24	2	278	2	0	0	21	117	5.60	0	6	41	0	0	26:48
1/3	at Tampa Bay	28	5	20	3	64	485	7.60	41	26	1	391	4	1	8	22	94	4.30	1	3	23	0	0	26:48
	2020 TOTALS	367	97	239	31	1,034	6,374	6.16	625	425		4,697	34	29	221	380	1,677	4.27	15	91	800	21		

INDIVIDUAL GXG STATS: PASSING

				202	O REGULAR S	EASON INDI	VIDUAL GAN	IE-BY-GAM	E STATS					
PASSING	<u>6:</u>							MATT RYAI	<u>N</u>					
DATE		ATT												RATE
09/13	Seattle	54	37	450	68.5%	8.3	12.2	2	3.7%	1	1.9%	44	2/16	98.5
09/20	at Dallas	36	24	273	66.7%	7.6	11.4	4	11.1%	0	0.0%	42t	1/6	126.3
09/27	Chicago	38	19	238	50.0%	6.3	12.5	1	2.6%	1	2.6%	63	2/11	67.7
10/05	at Green Bay	39	28	285	71.8%	7.3	10.2	0	0.0%	0	0.0%	21	4/36	92.4
10/11	Carolina	37	21	226	56.8%	6.1	10.8	0	0.0%	1	2.7%	26	2/19	63.6
10/18	at Minnesota	40	30	371	75.0%	9.3	12.4	4	10.0%	0	0.0%	40t	2/8	136.6
10/25	Detroit	42	31	338	73.8%	8.0	10.9	1	2.4%	0	0.0%	28	2/16	105.1
10/29	at Carolina	30	21	281	70.0%	9.4	13.4	0	0.0%	1	3.3%	28	2/11	85.6
11/08	Denver	35	25	284	71.4%	8.1	11.4	3	8.6%	1	2.9%	51t	2/13	112.1
11/22	at New Orleans	37	19	232	51.4%	6.3	12.2	0	0.0%	2	5.4%	46	8/36	48.5
11/29	Las Vegas	39	22	185	56.4%	4.7	8.4	2	5.1%	1	2.6%	17	1/6	75.3
12/06	New Orleans	39	19	273	48.7%	7.0	14.4	1	2.6%	0	0.0%	35	3/11	80.4
12/13	at L.A. Chargers	32	21	224	65.6%	7.0	10.7	1	3.1%	3	9.4%	35	2/14	57.3
12/20	Tampa Bay	49	34	356	69.4%	7.3	10.5	3	6.1%	0	0.0%	33	3/24	110.6
12/27	at Kansas City	35	27	300	77.1%	8.6	11.1	2	5.7%	0	0.0%	54	4/23	121.1
01/03	at Tampa Bay	44	29	265	65.9%	6.0	9.1	2	4.5%	0	0.0%	26	1/7	97.3
TOTALS		626	407	4,581	65.0%	7.3	11.3	26	4.2%	11	1.8%	63	41/257	93.3

PASSING	<u>G:</u>						<u>R</u>	USSELL GA	GE					
DATE	OPP.	ATT	СМР	YDS	CMP%	Y/A	Y/C	TD	TD%	INT	INT%	LG	SK/YD	RATE
09/13	Seattle	0	0	0	0.0%	0.0	0.0	0	0.0%	0	0.0%		0/0	0.0
09/20	at Dallas	1	0	0	0.0%	0.0	0.0	0	0.0%	0	0.0%		0/0	39.6
09/27	Chicago	0	0	0	0.0%	0.0	0.0	0	0.0%	0	0.0%		0/0	0.0
10/05	at Green Bay	0	0	0	0.0%	0.0	0.0	0	0.0%	0	0.0%		0/0	0.0
10/11	Carolina	0	0	0	0.0%	0.0	0.0	0	0.0%	0	0.0%		0/0	0.0
10/18	at Minnesota	0	0	0	0.0%	0.0	0.0	0	0.0%	0	0.0%		0/0	0.0
10/25	Detroit	0	0	0	0.0%	0.0	0.0	0	0.0%	0	0.0%		0/0	0.0
10/29	at Carolina	0	0	0	0.0%	0.0	0.0	0	0.0%	0	0.0%		0/0	0.0
11/08	Denver	0	0	0	0.0%	0.0	0.0	0	0.0%	0	0.0%		0/0	0.0
11/22	at New Orleans	0	0	0	0.0%	0.0	0.0	0	0.0%	0	0.0%		0/0	0.0
11/29	Las Vegas	0	0	0	0.0%	0.0	0.0	0	0.0%	0	0.0%		0/0	0.0
12/06	New Orleans	0	0	0	0.0%	0.0	0.0	0	0.0%	0	0.0%		0/0	0.0
12/13	at L.A. Chargers	1	1	39	100.0%	39.0	39.0	1	100.0%	0	0.0%	39t	0/0	158.3
12/20	Tampa Bay	0	0	0	0.0%	0.0	0.0	0	0.0%	0	0.0%		0/0	0.0
12/27	at Kansas City	0	0	0	0.0%	0.0	0.0	0	0.0%	0	0.0%		0/0	0.0
01/03	at Tampa Bay	0	0	0	0.0%	0.0	0.0	0	0.0%	0	0.0%		0/0	0.0
TOTALS		2	1	39	50.0%	19.5	39.0	1	50.0%	0	0.0%	39T	0/0	135.4

PASSING:							N	IATT SCHAU	В					
DATE	OPP.	ATT	СМР	YDS	CMP%	Y/A	Y/C	TD	TD%	INT	INT%	LG	SK/YD	RATE
09/13	Seattle						DID N	OT PLAY (NON-IN.	IURY)					
09/20	at Dallas						DID N	OT PLAY (NON-IN.	IURY)					
09/27	Chicago		DID NOT PLAY (NON-INJURY)											
10/05	at Green Bay						DID N	OT PLAY (NON-IN.	IURY)					
10/11	Carolina						DID N	OT PLAY (NON-IN.	IURY)					
10/18	at Minnesota						DID N	OT PLAY (NON-IN.	IURY)					
10/25	Detroit						DID N	OT PLAY (NON-IN.	IURY)					
10/29	at Carolina		DID NOT FLAY (NON-INJURY)											
11/08	Denver						DID N	OT PLAY (NON-IN.	IURY)					
11/22	at New Orleans						DID N	OT PLAY (NON-IN.	IURY)					
11/29	Las Vegas	0	0	0	0.0%	0.0	0.0	0	0.0%	0	0.0%		0/0	0.0
12/06	New Orleans						DID N	OT PLAY (NON-IN.	IURY)					
12/13	at L.A. Chargers						DID N	OT PLAY (NON-IN.	IURY)					
12/20	Tampa Bay						DID N	OT PLAY (NON-IN.	IURY)					
12/27	at Kansas City						DID N	OT PLAY (NON-IN.	IURY)					
01/03	at Tampa Bay						DID N	OT PLAY (NON-IN.	IURY)					
TOTALS					0.0%				0.0%		0.0%		0/0	

INDIVIDUAL GXG STATS: PASSING

PASSING	<u>3:</u>						KURT BENKERT	Ţ			
DATE	OPP.	ATT									
09/13	Seattle						PRACTICE SQUAD				
09/20	at Dallas						PRACTICE SQUAD				
09/27	Chicago						PRACTICE SQUAD				
10/05	at Green Bay						PRACTICE SQUAD				
10/11	Carolina						PRACTICE SQUAD				
10/18	at Minnesota						PRACTICE SQUAD				
10/25	Detroit						PRACTICE SQUAD				
10/29	at Carolina						PRACTICE SQUAD				
11/08	Denver						PRACTICE SQUAD				
11/22	at New Orleans						PRACTICE SQUAD				
11/29	Las Vegas						PRACTICE SQUAD				
12/06	New Orleans						PRACTICE SQUAD				
12/13	at L.A. Chargers						PRACTICE SQUAD				
12/20	Tampa Bay						PRACTICE SQUAD				
12/27	at Kansas City						PRACTICE SQUAD				
01/03	at Tampa Bay						PRACTICE SQUAD				
TOTALS				0.0%	0.0	0.0		0.0%	0.0%	0/0	0.0

PASSIN	<u>G:</u>							KYLE LAULETT	<u> </u>				
		ATT											
09/13	Seattle							PRACTICE SQUAD					
09/20	at Dallas							PRACTICE SQUAD					
09/27	Chicago							NOT ON ROSTER					
10/05	at Green Bay							NOT ON ROSTER					
10/11	Carolina							NOT ON ROSTER					
10/18	at Minnesota							NOT ON ROSTER					
10/25	Detroit							NOT ON ROSTER					
10/29	at Carolina							NOT ON ROSTER					
11/08	Denver							NOT ON ROSTER					
11/22	at New Orleans							NOT ON ROSTER					
11/29	Las Vegas							NOT ON ROSTER					
12/06	New Orleans							NOT ON ROSTER					
12/13	at L.A. Chargers							NOT ON ROSTER					
12/20	Tampa Bay							NOT ON ROSTER					
12/27	at Kansas City							NOT ON ROSTER					
01/03	at Tampa Bay							NOT ON ROSTER					
TOTALS		0	0	0	0.0%	0.0	0.0	0	0.0%	0	0.0%	 0/0	0.0

INDIVIDUAL GXG STATS: RECEIVING

					2020 REG	ULAR SEAS	ON INDIVI	DUAL GAM	E-BY-GAM	E STATS						
RECEIVI	NG:		<u>C.</u>	ALVIN RIDL	<u>Y</u>			RI	JSSELL GAG	<u>SE</u>			į	ULIO JONES		
DATE							NO.					NO.				TD
09/13	Seattle	9	130	14.4	22	2	9	114	12.7	24	0	9	157	17.4	44	0
09/20	at Dallas	7	109	15.6	25	2	6	46	7.7	14	1	2	24	12.0	19	0
09/27	Chicago	5	110	22.0	63	0	2	26	13.0	14	0			ON INACTIVE LIS	T	
10/05	at Green Bay	0	0	0.0		0	2	22	11.0	13	0	4	32	8.0	19	0
10/11	Carolina	8	136	17.0	26	0	2	16	8.0	8	0			INACTIVE		
10/18	at Minnesota	6	61	10.2	18	1	4	65	16.3	27	0	8	137	17.1	40t	2
10/25	Detroit	5	69	13.8	27	1	6	54	9.0	16	0	8	97	12.1	28	0
10/29	at Carolina	3	42	14.0	19	0	2	25	12.5	19	0	7	137	19.6	28	0
11/08	Denver		C	ON INACTIVE LIS	Т		2	11	5.5	8	0	5	54	10.8	21t	1
11/22	at New Orleans	5	90	18.0	46	0	7	58	8.3	17	0	2	39	19.5	22	0
11/29	Las Vegas	6	50	8.3	16	1	3	34	11.3	14	0			INACTIVE		
12/06	New Orleans	5	108	21.6	31	0	4	51	12.8	24	1	6	94	15.7	35	0
12/13	at L.A. Chargers	8	124	15.5	39t	1	5	82	16.4	35	0		(ON INACTIVE LIS	T	
12/20	Tampa Bay	10	163	16.3	33	1	5	68	13.6	27	1		(ON INACTIVE LIS	Т	
12/27	at Kansas City	5	130	26.0	54	0	4	23	5.8	12	0		(ON INACTIVE LIS	Т	
01/03	at Tampa Bay	8	52	6.5	18	0	9	91	10.1	19t	1			ON INACTIVE LIS	Т	
TOTALS		90	1,374	15.3	63			786	10.9	35			771	15.1	44	

RECEIVI	NG:		<u>H/</u>	AYDEN HUE	<u>rst</u>			OLAN	MIDE ZACCH	<u>IEAUS</u>				BRIAN HILL		
		NO.					NO.					NO.				
09/13	Seattle	3	38	12.7	27	0	0	0	0.0		0	2	8	4.0	4	0
09/20	at Dallas	5	72	14.4	42t	1	1	10	10.0	10	0	2	11	5.5	7	0
09/27	Chicago	1	1	1.0	1t	1	4	41	10.3	13	0	1	22	22.0	22	0
10/05	at Green Bay	4	51	12.8	18	0	8	86	10.8	16	0	2	13	6.5	9	0
10/11	Carolina	2	8	4.0	9	0	1	13	13.0	13	0	2	15	7.5	9	0
10/18	at Minnesota	4	57	14.3	35t	1	0	0	0.0		0	2	6	3.0	3	0
10/25	Detroit	6	68	11.3	17	0	0	0	0.0		0	3	27	9.0	11	0
10/29	at Carolina	5	54	10.8	18	0	0	0	0.0		0	2	9	4.5	9	0
11/08	Denver	7	62	8.9	24	0	4	103	25.8	51t	1	0	0	0.0		0
11/22	at New Orleans	0	0	0.0		0	1	10	10.0	10	0	0	0	0.0		0
11/29	Las Vegas	4	48	12.0	14	0	1	11	11.0	11	0	0	0	0.0		0
12/06	New Orleans	1	9	9.0	9	0			INJURED RESERV	E		0	0	0.0		0
12/13	at L.A. Chargers	1	7	7.0	7	0			INJURED RESERV	E		1	12	12.0	12	0
12/20	Tampa Bay	4	21	5.3	12	1			INJURED RESERV	E		2	9	4.5	5	0
12/27	at Kansas City	5	47	9.4	17	1			INJURED RESERV	E		3	25	8.3	17	0
01/03	at Tampa Bay	4	28	7.0	14	1			INJURED RESERV	E		3	42	14.0	26	0
TOTALS		56	571	10.2	42T	6	20	274	13.7	51T	1	25	199	8.0	26	0

RECEIVI			<u>TC</u>	DD GURLE	YII			<u>CHI</u>	RISTIAN BL	AKE				ITO SMITH		
		NO.					NO.					NO.				
09/13	Seattle	2	1	0.5	1	0	0	0	0.0		0	3	2	0.7	2	0
09/20	at Dallas	0	0	0.0		0	0	0	0.0		0	0	0	0.0		0
09/27	Chicago	- 1	2	2.0	2	0	0	0	0.0		0	0	0	0.0		0
10/05	at Green Bay	- 1	6	6.0	6	0	3	47	15.7	21	0	3	24	8.0	11	0
10/11	Carolina	4	29	7.3	11	0	0	0	0.0		0	0	0	0.0		0
10/18	at Minnesota	3	20	6.7	14	0	1	5	5.0	5	0	1	17	17.0	17	0
10/25	Detroit	2	19	9.5	11	0	0	0	0.0		0	0 0 0.0 INACTIVE			0	
10/29	at Carolina	0	0	0.0		0	2	14	7.0	7	0					
11/08	Denver	2	2	1.0	6	0	3	31	10.3	21	0	ON INACTIVE LIST				
11/22	at New Orleans	- 1	3	3.0	3	0	2	28	14.0	25	0	0	0	0.0		0
11/29	Las Vegas			INACTIVE			1	17	17.0	17	0	4	10	2.5	8	0
12/06	New Orleans	1	4	4.0	4	0	0	0	0.0		0	- 1	-2	-2.0	-2	0
12/13	at L.A. Chargers	2	12	6.0	8	0	0	0	0.0		0	1 -2 -2.0 -2			0	
12/20	Tampa Bay	2	15	7.5	10	0	1	-1	-1.0	-1	0	2 9 4.5 5			0	
12/27	at Kansas City	3	34	11.3	26	0	0	0	0.0		0	1 5 5.0 5			0	
01/03	at Tampa Bay	- 1	17	17.0	17	0	0	0	0.0		0	1 7 7.0 7				0
OTALS				0	13	141	10.8	25	0	17	75	4.4	17	0		

INDIVIDUAL GXG STATS: RECEIVING

RECEIVING:		BRA	NDON POV	VELL			Щ	JKE STOCKI	<u>ER</u>			<u> </u>	EITH SMITI	н	
DATE OPP.	NO.					NO.					NO.				TD
09/13 Seattle	0	0	0.0		0	0	0	0.0		0	0	0	0.0		0
09/20 at Dallas	0	0	0.0		0	0	0	0.0		0	1	1	1.0	1	0
09/27 Chicago	3	27	9.0	13	0	1	6	6.0	6	0	1	3	3.0	3	0
10/05 at Green Bay	0	0	0.0		0	0	0	0.0		0	1	4	4.0	4	0
10/11 Carolina	0	0	0.0		0	1	2	2.0	2	0	0	0	0.0		0
10/18 at Minnesota	0	0	0.0		0	0	0	0.0		0	1	3	3.0	3	0
10/25 Detroit	1	4	4.0	4	0	0	0	0.0		0	0	0	0.0		0
10/29 at Carolina	0	0	0.0		0	0	0	0.0		0	0	0	0.0		0
11/08 Denver	1	9	9.0	9t	1	1	12	12.0	12	0	0	0	0.0		0
11/22 at New Orleans	0	0	0.0		0	0	0	0.0		0	1	4	4.0	4	0
11/29 Las Vegas	2	4	2.0	4t	1	0	0	0.0		0	0	0	0.0		0
12/06 New Orleans	1	9	9.0	9	0	0	0	0.0		0	0	0	0.0		0
12/13 at L.A. Chargers	1	9	9.0	9	0	0	0	0.0		0	1	-2	-2.0	-2	0
12/20 Tampa Bay	2	5	2.5	3	0	2	21	10.5	25	0	3	32	10.7	13	0
12/27 at Kansas City	1	2	2.0	2	0	1	9	9.0	9	0	2	14	7.0	7	0
01/03 at Tampa Bay		(ON INACTIVE LIS	T		1	13	13.0	13	0	0	0	0.0		0
TOTALS			5.8					9.0					5.4		

RECEIVI	NG:		LAQ	UON TREAD	WELL			JAE	DEN GRAH	AM	
		NO.					NO.				
09/13	Seattle			NOT ON ROSTE	?		0	0	0.0		0
09/20	at Dallas			PRACTICE SQUA	D		0	0	0.0		0
09/27	Chicago			PRACTICE SQUA	D		0	0	0.0		0
10/05	at Green Bay			PRACTICE SQUA	D		0	0	0.0		0
10/11	Carolina			PRACTICE SQUA	D		1	7	7.0	7	0
10/18	at Minnesota			PRACTICE SQUA	D		0	0	0.0		0
10/25	Detroit			PRACTICE SQUA	D		0	0	0.0		0
10/29	at Carolina			PRACTICE SQUA	D		0	0	0.0		0
11/08	Denver			PRACTICE SQUA	D		0	0	0.0		0
11/22	at New Orleans		,	RESERVE/COVID-	19		0	0	0.0		0
11/29	Las Vegas		,	RESERVE/COVID-	19		1	11	11.0	11	0
12/06	New Orleans	0	0	0.0		0	0	0	0.0		0
12/13	at L.A. Chargers	1	9	9.0	9t	1	1	7	7.0	7	0
12/20	Tampa Bay	1	14	14.0	14	0	0	0	0.0		0
12/27	at Kansas City	2	11	5.5	6	1	0	0	0.0		0
01/03	at Tampa Bay	2	15	7.5	11	0	0	0	0.0		0
TOTALS		6	49	8.2	14	2	3	25	8.3	11	0

INDIVIDUAL GXG STATS: RUSHING

					2020 REG	ULAR SEAS	ON INDIVI	DUAL GAM	E-BY-GAM	E STATS						
RUSHIN	IG:		<u>TC</u>	DD GURLE	<u>Y II</u>				BRIAN HILL					ІТО ЅМІТН		
DATE							NO.					NO.				TD
09/13	Seattle	14	56	4.0	15	1	3	12	4.0	10	0	1	4	4.0	4	0
09/20	at Dallas	21	61	2.9	8	0	3	14	4.7	10	0	5	20	4.0	9	0
09/27	Chicago	14	80	5.7	16	1	9	58	6.4	35t	1	0	0	0.0		0
10/05	at Green Bay	16	57	3.6	13	2	4	10	2.5	6	0	2	3	1.5	3	0
10/11	Carolina	14	121	8.6	35t	1	6	39	6.5	11	0	2	6	3.0	5	0
10/18	at Minnesota	20	47	2.4	9	0	10	28	2.8	9	0	2	8	4.0	4	0
10/25	Detroit	23	63	2.7	13	2	2	3	1.5	2	0	0	0	0.0		0
10/29	at Carolina	18	46	2.6	11	1	11	55	5.0	14	0			INACTIVE		
11/08	Denver	19	53	2.8	13	1	8	24	3.0	8	0		(ON INACTIVE LIS	Т	
11/22	at New Orleans	8	26	3.3	7	0	4	18	4.5	7	0	1	5	5.0	5	0
11/29	Las Vegas			INACTIVE			13	55	4.2	22	0	12	65	5.4	24	1
12/06	New Orleans	8	16	2.0	13	0	5	18	3.6	7	0	8	36	4.5	15	0
12/13	at L.A. Chargers	6	19	3.2	8	0	1	3	3.0	3	0	11	42	3.8	8	0
12/20	Tampa Bay	1	-1	-1.0	-1	0	5	-2	-0.4	3	0	6	24	4.0	7	0
12/27	at Kansas City	4	16	4.0	6	0	7	36	5.1	17	0	10	46	4.6	14	0
01/03	at Tampa Bay	9	18	2.0	5	0	9	94	10.4	62	0	3	9	3.0	5	0
TOTALS		195	678		35T		100	465					268	4.3		1

RUSHIN	<u>G:</u>			MATT RYAN	<u> </u>			RI	JSSELL GAC	iE.			Ŀ	EITH SMITI	н	
DATE	OPP.	NO.	YDS	AVG	LG	TD	NO.	YDS	AVG	LG	TD	NO.	YDS	AVG	LG	TD
09/13	Seattle	1	-1	-1.0	-1	0	0	0	0.0		0	0	0	0.0		0
09/20	at Dallas	4	16	4.0	5	0	0	0	0.0		0	1	2	2.0	2	0
09/27	Chicago	1	-1	-1.0	-1	0	0	0	0.0		0	0	0	0.0		0
10/05	at Green Bay	2	10	5.0	6	0	1	-2	-2.0	-2	0	0	0	0.0		0
10/11	Carolina	1	-1	-1.0	-1	0	0	0	0.0		0	1	1	1.0	1	0
10/18	at Minnesota	4	8	2.0	8	0	0	0	0.0		0	0	0	0.0		0
10/25	Detroit	0	0	0.0		0	0	0	0.0		0	0	0	0.0		0
10/29	at Carolina	6	27	4.5	13t	1	0	0	0.0		0	0	0	0.0		0
11/08	Denver	3	10	3.3	12	0	0	0	0.0		0	1	1	1.0	1	0
11/22	at New Orleans	0	0	0.0		0	0	0	0.0		0	0	0	0.0		0
11/29	Las Vegas	1	5	5.0	5	0	0	0	0.0		0	0	0	0.0		0
12/06	New Orleans	0	0	0.0		0	0	0	0.0		0	0	0	0.0		0
12/13	at L.A. Chargers	1	3	3.0	3	0	0	0	0.0		0	1	3	3.0	3	0
12/20	Tampa Bay	1	16	16.0	16	0	0	0	0.0		0	0	0	0.0		0
12/27	at Kansas City	1	-1	-1.0	-1	0	0	0	0.0		0	0	0	0.0		0
01/03	at Tampa Bay	3	1	0.3	1t	1	1	11	11.0	11	0	0	0	0.0		0
TOTALS		29	92	3.2	16	2	2	9	4.5	11	0	4	7	1.8	3	0

RUSHIN	<u>G:</u>		BRA	NDON POV	<u>VELL</u>			<u>101</u>	Y BROOKS-J	AMES .			Q.	ADREE OLLIS	<u>on</u>	
		NO.										NO.				
09/13	Seattle	0	0	0.0		0			NOT ON ROSTER					ON INACTIVE LIS	т	
09/20	at Dallas	0	0	0.0		0			NOT ON ROSTER					ON INACTIVE LIS	г	
09/27	Chicago	0	0	0.0		0			NOT ON ROSTER			0	0	0.0		0
10/05	at Green Bay	0	0	0.0		0			NOT ON ROSTER					ON INACTIVE LIS	г	
10/11	Carolina	0	0	0.0		0			NOT ON ROSTER					INACTIVE		
10/18	at Minnesota	0	0	0.0		0			Vikings					ON INACTIVE LIS	т	
10/25	Detroit	0	0	0.0		0			Vikings					ON INACTIVE LIS	т	
10/29	at Carolina	0	0	0.0		0			NOT ON ROSTER			1	3	3.0	3	0
11/08	Denver	1	4	4.0	4	0			NOT ON ROSTER			0	0	0.0		0
11/22	at New Orleans	1	3	3.0	3	0			NOT ON ROSTER					ON INACTIVE LIS	т	
11/29	Las Vegas	0	0	0.0		0	3	4	1.3	4	0			INACTIVE		
12/06	New Orleans	0	0	0.0		0			PRACTICE SQUAL	,				INACTIVE		
12/13	at L.A. Chargers	0	0	0.0		0			PRACTICE SQUAL	,				ON INACTIVE LIS	т	
12/20	Tampa Bay	0	0	0.0		0			PRACTICE SQUAL	,				ON INACTIVE LIS	т	
12/27	at Kansas City	0	0	0.0		0			PRACTICE SQUAL	,				ON INACTIVE LIS	т	
01/03	at Tampa Bay		c	IN INACTIVE LIS	iT .				PRACTICE SQUAL	,				ON INACTIVE LIS	т	
TOTALS																

INDIVIDUAL GXG STATS: RUSHING

RUSHING	<u>3:</u>		SHAF	ROD NEAS	MAN			<u>C</u>	ALVIN RIDLI	<u>EY</u>			OLAN	NIDE ZACCH	EAUS	
DATE							NO.					NO.				
09/13	Seattle	1	2	2.0	2	0	1	-1	-1.0	-1	0	0	0	0.0		0
09/20	at Dallas	0	0	0.0		0	0	0	0.0		0	0	0	0.0		0
09/27	Chicago	0	0	0.0		0	1	7	7.0	7	0	0	0	0.0		0
10/05	at Green Bay	0	0	0.0		0	0	0	0.0		0	0	0	0.0		0
10/11	Carolina	0	0	0.0		0	0	0	0.0		0	0	0	0.0		0
10/18	at Minnesota	0	0	0.0		0	1	8	8.0	8	0	0	0	0.0		0
10/25	Detroit	0	0	0.0		0	0	0	0.0		0	1	0	0.0		0
10/29	at Carolina	0	0	0.0		0	0	0	0.0		0	0	0	0.0		0
11/08	Denver	0	0	0.0		0		(IN INACTIVE LIS	Т		0	0	0.0		0
11/22	at New Orleans	0	0	0.0		0	0	0	0.0		0	0	0	0.0		0
11/29	Las Vegas	0	0	0.0		0	0	0	0.0		0	0	0	0.0		0
12/06	New Orleans	0	0	0.0		0	0	0	0.0		0			INJURED RESERVI		
12/13	at L.A. Chargers	0	0	0.0		0	0	0	0.0		0			INJURED RESERVI		
12/20	Tampa Bay	0	0	0.0		0	0	0	0.0		0			INJURED RESERVI		-
12/27	at Kansas City	0	0	0.0		0	1	-7	-7.0	-7	0			INJURED RESERVI		
01/03	at Tampa Bay	0	0	0.0		0	1	-6	-6.0	-6	0			INJURED RESERVI		
TOTALS		1	2	2.0	2	0	5	1	0.2	8	0	1	0	0.0	0	0

RUSHIN	<u>G:</u>		N	IATT SCHAL	JB .	
		NO.				
09/13	Seattle		DIDN	OT PLAY (NON-II	VJURY)	
09/20	at Dallas		DIDN	OT PLAY (NON-II	VJURY)	
09/27	Chicago		DIDN	OT PLAY (NON-II	VJURY)	
10/05	at Green Bay		DIDN	OT PLAY (NON-II	VJURY)	
10/11	Carolina		DIDN	OT PLAY (NON-II	VJURY)	
10/18	at Minnesota		DIDN	OT PLAY (NON-II	VJURY)	
10/25	Detroit		DIDN	OT PLAY (NON-II	VJURY)	
10/29	at Carolina		DID N	OT PLAY (NON-II	VJURY)	
11/08	Denver		DID N	OT PLAY (NON-II	VJURY)	
11/22	at New Orleans		DID N	OT PLAY (NON-II	VJURY)	
11/29	Las Vegas	3	-4	-1.3	-1	0
12/06	New Orleans		DID N	OT PLAY (NON-II	VJURY)	
12/13	at L.A. Chargers		DIDN	OT PLAY (NON-II	VJURY)	
12/20	Tampa Bay		DID N	OT PLAY (NON-II	VJURY)	
12/27	at Kansas City		DID N	OT PLAY (NON-II	VJURY)	
01/03	at Tampa Bay		DID N	OT PLAY (NON-II	VJURY)	

							20:	20 R	EGUL	AR S	EASC	II NC	NDIV	IDU	AL DI	FEN	SIVE	GAME-B	∕-GA	ME S	TAT	S											
					F	OYE	SADE OLU	oku	N								K	EANU NE	AL									D	EION JON	ES			
						TFL											TFL											TFL					
		s			TFL		SK SKY	INT			PR		s		TK			SK SKY	INT			PR					TFL		SK SKY	INT		FF	PR PE
09/13	Seattle	4	2	6	0	0	0.0 0.0	0	0	0	0	0	2	4	6	0	0	0.0 0.0	0	0	0	0	0	6	3	9	1	2	0.0 0.0	0	0	0	0 0
09/20	at Dallas	5	1	6	0	0	0.0 0.0	0	0	3	0	0	5	2	7	0	0	0.0 0.0	0	0	0	0	0	2	5	7	0	0	0.5 2.5	0	0	0	1 0
09/27	Chicago					0	N INACTIVE LI	Т			_		4	3	7	1	8	0.0 0.0	0	0	0	0	0	2	4	6	0	0	0.0 0.0	0	0	0	0 0
10/05	at Green Bay	5	3	8	0	0	0.0 0.0	0	0	0	0	0					0	N INACTIVE L	IST					6	2	8	1	5	0.0 0.0	0	0	0	0 0
10/11	Carolina	12	2	14	1	3	0.0 0.0	0	0	0	0	0	5	2	7	0	0	0.0 0.0	0	0	0	0	0	5	2	7	0	0	0.0 0.0	0	0	0	0 0
10/18	at Minnesota	3	3	6	1	1	0.0 0.0	1	0	0	0	1	5	1	6	2	4	0.0 0.0	0	0	0	0	0	3	1	4	1	0	0.0 0.0	1	0	0	1 4
10/25	Detroit	4	5	9	0	0	0.0 0.0	0	0	0	0	1	10	1	11	2	9	1.0 9.0	0	0	0	1	0	3	1	4	2	9	1.0 9.0	0	0	0	1 0
10/29	at Carolina	4	1	5	0	0	0.0 0.0	0	0	0	0	0	6	1	7	0	0	0.0 0.0	0	0	0	1	1	5	1	6	2	8	1.0 8.0	0	0	0	3 0
11/08	Denver	7	3	10	1	11	1.0 11.0	0	0	0	4	1	3	1	4	0	0	0.0 0.0	0	0	0	1	0	5	1	6	0	0	0.0 0.0	0	0	0	0 1
11/22	at New Orleans	2	4	6	0	0	0.0 0.0	0	1	0	0	0	7	1	8	0	0	0.0 0.0	0	0	0	0	0	5	1	6	1	11	1.0 11.0	0	0	0	2 0
11/29	Las Vegas	4	0	4	0	0	1.0 5.0	0	0	1	1	0	3	1	4	1	1	0.0 0.0	0	1	0	0	0	3	2	5	0	0	0.0 0.0	1	0	0	0 1
12/06	New Orleans	8	5	13	0	0	0.0 0.0	0	0	0	0	0	4	3	7	2	5	0.0 0.0	0	0	0	0	0	8	2	10	0	0	0.0 0.0	0	1	0	0 0
12/13	at L.A. Chargers	8	3	11	1	3	1.0 3.0	0	0	0	2	0	4	1	5	0	0	0.0 0.0	0	0	0	0	0	4	2	6	0	0	0.0 0.0	0	0	1	0 0
12/20	Tampa Bay	5	1	6	0	0	0.0 0.0	0	0	0	1	0	7	0	7	1	0	0.0 0.0	0	0	0	0	0	5	5	10	1	8	1.0 8.0	0	0	0	2 0
12/27	at Kansas City	3	3	6	0	0	0.0 0.0	1	0	0	0	1	5	0	5	0	0	0.0 0.0	1	0	0	0	1	8	0	8	0	0	0.0 0.0	0	0	0	0 0
01/03	at Tampa Bay	4	3	7	0	0	0.0 0.0	0	0	0	1	0	4	3	7	0	0	0.0 0.0	0	0	0	0	0	3	1	4	0	0	0.0 0.0	0	0	0	0 0
TOTALS		70	20	117		10	3 0 19 0				0		74		00	0		10 90								106			45 38 5				10 6

						A	.J. TERREL	<u>L</u>									<u>IS</u>	IAH OLIV	ER								. !	KENE	OALL SHEF	FIELD	<u> </u>		
															П		TFL													١.			
		S			TFL		SK SKY	INT		FF		D			ĸ				INT			PR		S			TFL		SK SKY	INT			PR PD
09/13	Seattle	5	1	6	0	0	0.0 0.0	0	0	0	0	D	2	5 7	7	0	0	0.0 0.0	0	0	0	0	0					0	N INACTIVE LI	ST			
09/20	at Dallas	4	1	5	0	0	0.0 0.0	0	0	0	1	D	4	1 5	5	0	0	0.0 0.0	0	0	0	0	2					0	N INACTIVE LI	ST			
09/27	Chicago					RE	SERVE/COVID	19					6	1 7	7	1	3	0.0 0.0	0	0	0	0	2					0	N INACTIVE LI	ST			
10/05	at Green Bay					RE	SERVE/COVID	19					3	1 4	1	0	0	0.0 0.0	0	0	0	0	0	6	0	6	0	0	0.0 0.0	0	0	0	0 1
10/11	Carolina	3	0	3	0	0	0.0 0.0	0	0	0	0	0	6	1 7	7	1	1	0.0 0.0	0	0	0	0	0	3	3	6	0	0	0.0 0.0	0	0	0	0 1
10/18	at Minnesota	5	1	6	1	2	0.0 0.0	1	0	0	0	1	2	2 4	1	0	0	0.0 0.0	0	0	0	0	1	4	2	6	0	0	0.0 0.0	0	0	0	0 0
10/25	Detroit	1	3	4	0	0	0.0 0.0	0	0	0	0	0	2	2 4	1	0	0	0.0 0.0	0	0	0	0	0	3	3	6	0	0	0.0 0.0	0	0	0	0 0
10/29	at Carolina	4	1	5	0	0	0.0 0.0	0	0	0	0	0	3	0 3	3	1	12	1.0 12.0	0	0	0	1	0	1	0	1	0	0	0.0 0.0	0	0	0	0 0
11/08	Denver	2	3	5	0	0	0.0 0.0	0	0	0	0	1	4	0 4	1	0	0	0.0 0.0	0	0	0	0	0	3	0	3	0	0	0.0 0.0	0	0	1	0 0
11/22	at New Orleans	5	1	6	0	0	0.0 0.0	0	0	1	0	D	0	1 1	1	0	0	0.0 0.0	0	0	0	0	0	2	0	2	0	0	0.0 0.0	0	0	0	0 0
11/29	Las Vegas	3	1	4	1	1	0.0 0.0	0	0	0	0	1	1	2 3	3	0	0	0.0 0.0	0	0	0	0	0	2	1	3	0	0	0.0 0.0	0	0	0	0 0
12/06	New Orleans	8	1	9	1	1	0.0 0.0	0	0	1	0	1	3	2 5	5	0	0	0.0 0.0	0	0	0	0	1	0	0	0	0	0	0.0 0.0	0	0	0	0 0
12/13	at L.A. Chargers	13	0	13	0	0	0.0 0.0	0	0	1	0	1	4	1 5	5	0	0	0.0 0.0	0	0	0	0	0	0	0	0	0	0	0.0 0.0	0	0	0	0 0
12/20	Tampa Bay	5	0	5	0	0	0.0 0.0	0	0	0	0	D	6	0 6	5	0	0	0.0 0.0	0	0	1	0	0	2	1	3	0	0	0.0 0.0	0	0	0	0 0
12/27	at Kansas City	1	0	1	0	0	0.0 0.0	0	0	0	0	1	3	0 3	3	0	0	0.0 0.0	0	0	0	1	0	7	2	9	0	0	0.0 0.0	0	0	0	0 1
01/03	at Tampa Bay	2	0	2	0	0	0.0 0.0	0	0	0	0	1	2	0 2	2	1	3	0.0 0.0	0	0	0	0	0	4	1	5	0	0	0.0 0.0	0	0	0	0 0

						DARG	UEZE DEN	INA	RD			Т					GRA	ADY JARR	ETT									МҮ	KAL WAL	KER				
						TFL		Π									TFL		Г									TFL						
		s			TF		SK SKY	IN			PR F	D :			к			SK SKY	INT			PR		s			TFL		SK SKY	INT			PR F	PD
09/13	Seattle	2	1	3	0	0	0.0 0.0	0	0	0	0	0 :	2	3 !	5	1	8	1.5 11.0	0	0	0	3	0	1	2	3	0	0	0.0 0.0	0	0	0	0	0
09/20	at Dallas	5	2	7	1	3	0.0 0.0	0	0	0	0	1 :	2	3 :	5	1	0	0.0 0.0	0	1	0	0	0	3	3	6	0	0	0.0 0.0	0	0	0	0	0
09/27	Chicago	3	3	6	0	0	0.0 0.0	1	0	0	0	2	3	1 4	4	2	11	1.0 6.0	0	0	0	2	0	6	2	8	1	7	0.0 0.0	0	0	1	1	0
10/05	at Green Bay					-	NJURED RESER	VE					3	1 4	4	1	3	0.0 0.0	0	0	0	0	0	2	0	2	0	0	0.0 0.0	0	0	0	0	0
10/11	Carolina	Г				- 1	NJURED RESER	VE				1	0	3	3	0	0	0.0 0.0	0	0	0	1	0	0	1	1	0	0	0.0 0.0	0	0	0	0	0
10/18	at Minnesota	Г				- 1	NJURED RESER	VE					1	0	1	0	0	0.0 0.0	0	0	0	2	0	0	0	0	0	0	0.0 0.0	0	0	0	1	0
10/25	Detroit					-	NJURED RESER	VE					1	1 :	2	0	0	0.0 0.0	0	0	0	4	0	2	1	3	0	0	0.0 0.0	0	0	0	0	0
10/29	at Carolina					-	NJURED RESER	VE					1	4	5	0	0	0.0 0.0	0	0	0	0	0	0	0	0	0	0	0.0 0.0	0	0	0	0	0
11/08	Denver	2	1	3	0	0	0.0 0.0	0	0	0	0	1 :	2	1 :	3	1	5	0.0 0.0	0	0	0	2	0	1	0	1	0	0	0.0 0.0	0	0	0	0	0
11/22	at New Orleans	6	1	7	0	0	0.0 0.0	0	0	0	0	0 4	4	3	7	0	0	0.5 4.5	0	0	0	2	0	2	0	2	0	0	0.0 0.0	0	0	0	0	1
11/29	Las Vegas	4	0	4	0	0	0.0 0.0	0	0	0	0	1 (0	0 (0	0	0	0.0 0.0	0	0	0	1	0	0	0	0	0	0	0.0 0.0	0	0	0	0	0
12/06	New Orleans	2	0	2	0	0	0.0 0.0	0	0	0	0	0	1	2	3	0	0	0.0 0.0	0	0	0	1	0	3	1	4	0	0	0.0 0.0	0	0	0	0	0
12/13	at L.A. Chargers	4	0	4	1	4	0.0 0.0	0	0	0	0	0 4	4	1 :	5	0	0	0.0 0.0	0	0	0	0	0	4	0	4	0	0	0.0 0.0	0	0	0	0	0
12/20	Tampa Bay	Г			[1	EGACY	INJURED/DIE	NOT	PLAY		_	T	1	0	1	1	8	1.0 8.0	0	0	0	1	0	0	0	0	0	0	0.0 0.0	0	0	0	0	0
12/27	at Kansas City				E	EGACY	INJURED/DIE	NOT	PLAY				1	2	3	1	3	0.0 0.0	0	0	0	2	0	1	2	3	0	0	0.0 0.0	0	0	0	0	0
01/03	at Tampa Bay				E	EGACY	INJURED/DIE	NOT	PLAY				1	0	1	0	0	0.0 0.0	0	0	0	0	0	1	1	2	0	0	0.0 0.0	0	0	0	0	0
TOTALS		28	8	36	2	7	0.0 0.0	1	0	0	0	5 2	7 :	25 5	2	8	38	4.0 29.5	0	1	0	21	0	26	13	39	1	7	0.0 0.0	0	0	1	2	1

						9	TE	VEN ME	NS									RIC.	ARDO ALI	.EN									DAM	ONT	AE K.	AZEE				
DATE	OPP.	S	Α	TK	TF	L TF	LY	SK SKY	INT	FR	FF	PR	PD	S	Α	TK	TFL	TFLY	SK SKY	INT	FR	FF	PR	PD	S	А	ΤK	TFL	TFLY	SK	SKY	INT	FR	FF	PR	PD
09/13	Seattle	0	0	0	C)	0.0 0.0	0	0	0	0	0	0	0	0	0	0	0.0 0.0	0	0	0	0	0	4	0	4	0	0	0.0	0.0	0	0	0	0	0
09/20	at Dallas	2	1	3	О)	0.0 0.0	0	0	0	1	0	1	0	1	0	0	0.0 0.0	0	0	0	0	1	7	1	8	0	0	0.0	0.0	0	0	0	0	0
09/27	Chicago	1	1	2	O)	0.0 0.0	0	0	0	1	0					10	INACTIVE LI	ST					3	0	3	0	0	0.0	0.0	0	0	1	0	0
10/05	at Green Bay	3	1	4	О	. ()	0.0 0.0	0	0	0	0	0					10	INACTIVE LI	ST					3	2	5	0	0	0.0	0.0	0	0	0	0	0
10/11	Carolina	1	3	4	С	()	0.0 0.0	0	0	0	0	0	2	2	4	1	1	0.0 0.0	0	0	0	0	0					IN	JURED	RESERI	/E				Т
10/18	at Minnesota	0	1	1	О	. ()	0.0 0.0	0	0	0	1	0	1	1	2	0	0	0.0 0.0	0	0	0	0	0					IN	JURED	RESERI	/E				
10/25	Detroit	2	3	5	1	- 2	2	0.0 0.0	0	0	0	0	0	2	0	2	0	0	0.0 0.0	0	0	0	0	0					IN	JURED	RESERI	/E				
10/29	at Carolina	1	0	1	О	. ()	0.0 0.0	0	0	0	0	0	1	0	1	0	0	0.0 0.0	0	0	0	0	0					IN	JURED	RESERI	/E				
11/08	Denver	0	0	0	O)	0.0 0.0	0	0	0	0	0	1	0	1	0	0	0.0 0.0	1	0	0	0	2					IN	JURED	RESERI	/E				
11/22	at New Orleans	4	0	4	1		5	0.0 0.0	0	0	0	0	0	1	1	2	0	0	0.0 0.0	0	0	0	0	0					IN	JURED	RESERI	/E				
11/29	Las Vegas	3	3	6	O)	1.0 8.0	0	0	1	1	0	1	1	2	0	0	0.0 0.0	0	0	0	0	1					IN	JURED	RESERI	/E				
12/06	New Orleans	2	1	3	1	1	0	2.0 15.0	0	0	1	2	0	3	0	3	0	0	0.0 0.0	0	0	0	0	0					IN	JURED	RESERI	/E				
12/13	at L.A. Chargers	0	0	0	O)	0.0 0.0	0	0	0	0	0					10	INACTIVE LI	ST									IN	JURED	RESERI	/E				
12/20	Tampa Bay	0	0	0	О	. ()	0.0 0.0	0	0	0	0	0					10	INACTIVE LI	ST									IN	JURED	RESERI	/E				
12/27	at Kansas City	0	1	1	С	()	0.0 0.0	0	0	0	0	0	1	1	2	0	0	0.0 0.0	0	0	0	0	0					IN	JURED	RESERI	/E				Т
01/03	at Tampa Bay	2	2	4	О	. ()	0.0 0.0	0	0	0	0	0	4	1	5	0	0	0.0 0.0	1	0	0	0	1					IN	JURED	RESERI	/E				
TOTALS			17	38			7	30 230				6		10		25			0.0 0.0								20			0.0	0.0					

					5	HAR	ROD NEAS	MA	N							JA	СОВ	TUIOTI-N	ARIN	IER								TYE	LER DAVI	SON			
		S			TFL		SK SKY	INT			PR	PD	S			TFL			INT			PR		S			TFL		SK SKY	INT		FF	PR PD
09/13	Seattle	0	0	0	0	0	0.0 0.0	0	0	0	0	0	0	0	0	0	0	0.0 0.0	0	0	0	0	0	0	0	0	0	0	0.0 0.0	0	0	0	0 0
09/20	at Dallas	0	0	0	0	0	0.0 0.0	0	0	0	0	0	2	0	2	0	0	0.0 0.0	0	0	0	0	0	0	1	1	0	0	0.0 0.0	0	0	0	0 0
09/27	Chicago	0	0	0	0	0	0.0 0.0	0	0	0	0	0	2	0	2	0	0	0.0 0.0	0	0	0	1	0	1	1	2	0	0	0.0 0.0	0	0	0	0 0
10/05	at Green Bay	2	0	2	1	0	0.0 0.0	0	0	0	0	0	0	0	0	0	0	0.0 0.0	0	0	0	0	0	1	0	1	0	0	0.0 0.0	0	0	0	0 0
10/11	Carolina	0	0	0	0	0	0.0 0.0	0	0	0	0	0	1	0	1	0	0	0.0 0.0	0	0	0	0	0	0	1	1	0	0	0.0 0.0	0	0	0	0 0
10/18	at Minnesota	0	0	0	0	0	0.0 0.0	0	0	0	0	0	0	0	0	0	0	0.0 0.0	0	0	0	0	1	0	1	1	0	0	0.0 0.0	0	0	0	0 0
10/25	Detroit	2	0	2	0	0	0.0 0.0	0	0	0	0	0	0	0	0	0	0	0.0 0.0	0	0	0	0	0	0	2	2	0	0	0.0 0.0	0	0	0	0 0
10/29	at Carolina	0	0	0	0	0	0.0 0.0	0	0	0	0	0	2	0	2	0	0	0.0 0.0	0	0	0	0	0	0	0	0	0	0	0.0 0.0	0	0	0	0 0
11/08	Denver	1	0	1	0	0	0.0 0.0	0	0	0	0	0	1	1	2	0	0	0.0 0.0	0	0	0	2	0	1	0	1	0	0	0.0 0.0	0	0	0	0 0
11/22	at New Orleans	0	0	0	0	0	0.0 0.0	0	0	0	0	0	1	1	2	0	0	0.0 0.0	0	0	0	0	0	0	4	4	0	0	0.0 0.0	0	0	0	0 0
11/29	Las Vegas	1	0	1	0	0	0.0 0.0	0	0	0	0	0	3	2	5	0	0	1.0 8.0	0	2	1	1	0	0	1	1	0	0	0.5 6.0	0	0	0	1 0
12/06	New Orleans	1	0	1	0	0	0.0 0.0	0	0	0	0	0	1	0	1	0	0	0.0 0.0	0	0	0	0	0	4	3	7	0	0	0.0 0.0	0	0	0	0 0
12/13	at L.A. Chargers	3	0	3	0	0	0.0 0.0	0	0	0	0	0	1	0	1	1	1	0.0 0.0	0	0	0	0	0	5	2	7	2	5	0.0 0.0	0	0	0	0 0
12/20	Tampa Bay	2	4	6	1	9	1.0 9.0	0	0	0	1	0	1	0	1	0	0	0.0 0.0	0	0	0	0	0	1	2	3	0	0	0.0 0.0	0	0	0	1 0
12/27	at Kansas City	1	0	1	0	0	0.0 0.0	0	0	0	0	0	0	0	0	0	0	0.0 0.0	0	0	0	1	1	1	1	2	0	0	0.0 0.0	0	0	0	0 0
01/03	at Tampa Bay	2	1	3	0	0	0.0 0.0	0	0	0	0	0	0	1	1	0	0	0.0 0.0	0	0	0	0	0	1	2	3	0	0	0.0 0.0	0	0	0	0 0
TOTALS		15	5	20	2	9	1.0 9.0	0	0	0	1	0	15	5	20	1	1	1.0 8.0	0	2	1	5	2	15	21	36	2	5	0.5 6.0	0	0	0	2 0

						JOH	N COMIN	SKY									DAN'	E FOWLE	R JR									AL	LEN BAIL	EY			
		s			TFL		SK SKY	INT			PR					TFL		SK SKY	INT			PR					TFL		SK SKY	INT			
09/13	Seattle	2	0	2	0	0	0.0 0.0	0	0	0	0	0	1	3	4	1	3	0.5 3.0	0	0	0	1	0	0	0	0	0	0	0.0 0.0	0	0	0	0 0
09/20	at Dallas	1	2	3	0	0	0.0 0.0	0	1	0	0	0	1	1	2	0	0	0.5 2.5	0	0	1	0	0	1	1	2	0	0	0.0 0.0	0	0	0	0 0
09/27	Chicago	1	1	2	0	0	0.0 0.0	0	0	0	1	0	0	0	0	0	0	0.0 0.0	0	0	0	1	0	2	0	2	1	0	0.0 0.0	0	0	0	0 0
10/05	at Green Bay	1	0	1	1	0	0.0 0.0	0	0	0	0	0	1	1	2	1	4	0.0 0.0	0	0	0	0	0	0	1	1	0	0	0.0 0.0	0	0	0	0 0
10/11	Carolina	1	0	1	1	0	0.0 0.0	0	0	0	0	0	1	1	2	0	0	0.0 0.0	0	0	0	3	0	0	0	0	0	0	0.0 0.0	0	0	0	0 (
10/18	at Minnesota					RES	ERVE/COVID	19					1	1	2	0	0	0.0 0.0	0	0	0	0	0	2	1	3	1	10	1.0 10.0	0	0	0	2 (
10/25	Detroit					RES	ERVE/COVID	-19					2	1	3	1	5	0.0 0.0	0	0	0	0	0	0	0	0	0	0	0.0 0.0	0	0	0	0 0
10/29	at Carolina					- 1	OID NOT PLAY						1	1	2	0	0	1.0 2.0	0	0	0	1	0	0	1	1	0	0	0.0 0.0	0	0	0	0 0
11/08	Denver	2	2	4	0	0	0.0 0.0	0	0	0	0	0					OF	INACTIVE LI	ST			_		0	0	0	0	0	0.0 0.0	0	0	0	0 0
11/22	at New Orleans	0	1	1	0	0	0.0 0.0	0	0	0	0	0					RES	ERVE/COVID	-19					1	1	2	0	0	0.5 4.5	0	0	0	1 (
11/29	Las Vegas	2	0	2	1	4	1.0 4.0	0	0	0	1	0	0	0	0	0	0	0.0 0.0	0	0	0	0	1	0	1	1	0	0	0.0 0.0	0	0	0	0 0
12/06	New Orleans	1	2	3	0	0	0.0 0.0	0	0	0	0	0	1	0	1	0	0	0.0 0.0	0	0	0	0	0	1	0	1	0	0	0.0 0.0	0	0	0	1 (
12/13	at L.A. Chargers	1	4	5	0	0	0.0 0.0	0	0	0	0	0	1	1	2	0	0	0.0 0.0	0	0	0	1	0	0	0	0	0	0	0.0 0.0	0	0	0	0 0
12/20	Tampa Bay	1	1	2	0	0	0.0 0.0	0	0	0	0	0	0	0	0	0	0	0.0 0.0	0	0	0	0	0	1	0	1	0	0	0.0 0.0	0	0	0	1 (
12/27	at Kansas City	1	1	2	0	0	0.0 0.0	0	0	0	1	0	0	1	1	0	0	0.0 0.0	0	0	0	0	0	0	0	0	0	0	0.0 0.0	0	0	0	0 (
01/03	at Tampa Bay	0	0	0	0	0	0.0 0.0	0	0	0	0	0	2	0	2	1	8	1.0 8.0	0	0	0	1	0	0	1	1	0	0	0.0 0.0	0	0	0	0 (
TOTALS		14	14	28	3	4	1.0 4.0	0	1	0	3	0	12	11	23	4	20	3.0 15.5	0	0	1	8	1	8	7	15	2	10	1.5 14.5	0	0	0	5 (

						CH/	ARLES HAI	RIS								BLIDI	WREH-W	ILSO	N								TAR	к мск	NLE	Y			
						TFL										TFL											TFL		П				
DATE		S			TFL		SK SKY	INT			PR PI	S			TFL		SK SKY	INT			PR		s			TFL		SK SK	Y IN			PR	
09/13	Seattle				_	0	N INACTIVE LI	ST				0	0	0	0	0	0.0 0.0	0	0	0	0	0	2	2	4	1	9	1.0 9.	0) (0 0	6	1
09/20	at Dallas					0	N INACTIVE LI	ST				0	0	0	0	0	0.0 0.0	0	0	0	0	0	2	1	3	0	0	0.0 0.	0) (0 0	1	0
09/27	Chicago	1	1	2	1	3	1.0 3.0	0	0	0	2 0	0	0	0	0	0	0.0 0.0	1	0	0	0	2					O	N INACTIV	LIST				
10/05	at Green Bay	2	0	2	1	12	1.0 12.0	0	0	0	1 0	0	0	0	0	0	0.0 0.0	0	0	0	0	0					O	N INACTIV	LIST				
10/11	Carolina	1	2	3	0	0	0.0 0.0	0	0	0	0 0	0	0	0	0	0	0.0 0.0	0	0	0	0	0	0	0	0	0	0	0.0 0.	0) (0 0	0	0
10/18	at Minnesota	0	1	1	0	0	0.0 0.0	0	0	0	0 0	0	0	0	0	0	0.0 0.0	0	0	0	0	0					O	N INACTIV	LIST				
10/25	Detroit	0	1	1	0	0	0.0 0.0	0	0	0	0 0	0	0	0	0	0	0.0 0.0	0	0	0	0	0	1	0	1	0	0	0.0 0.	0) (0 0	0	0
10/29	at Carolina	0	0	0	0	0	0.0 0.0	0	0	0	0 1	3	1	4	1	1	0.0 0.0	1	0	0	0	1						INACTIV					
11/08	Denver	0	0	0	0	0	0.0 0.0	0	0	0	1 (0	1	1	0	0	0.0 0.0	0	0	0	0	0					O	N INACTIV	LIST				
11/22	at New Orleans	1	1	2	1	3	1.0 3.0	0	0	0	1 1	1	0	1	0	0	0.0 0.0	0	0	0	0	0					N	IOT ON RO	TER				
11/29	Las Vegas	1	2	3	0	0	0.0 0.0	0	0	0	0 0	0	0	0	0	0	0.0 0.0	0	0	0	0	0					IN	UURED RES	ERVE				
12/06	New Orleans	0	1	1	0	0	0.0 0.0	0	0	0	0 0	0	0	0	0	0	0.0 0.0	0	0	0	0	0					N	IOT ON RO	TER				
12/13	at L.A. Chargers					0	N INACTIVE LI	ST				0	0	0	0	0	0.0 0.0	1	0	0	0	1					N	IOT ON RO	TER				
12/20	Tampa Bay	0	0	0	0	0	0.0 0.0	0	0	0	0 0						DID NOT PLA	Y									N	IOT ON RO	TER				
12/27	at Kansas City	2	0	2	0	0	0.0 0.0	0	0	0	0 0	0	0	0	0	0	0.0 0.0	0	0	0	0	0					N	IOT ON RO	TER				
01/03	at Tampa Bay	0	0	0	0	0	0.0 0.0	0	0	0	0 0	1	1	2	0	0	0.0 0.0	0	0	0	0	0					N	IOT ON RO	TER				
TOTALS		R	9	17	2	18	3.0 18.0	٥	0	0	5 7	- 5	٦	8	1	1	0.0 0.0	2	0	0	0	4	5	7	8	1	g	10 9			0	7	1

						JAYI	INN HAW	KINS	į								LAR	OY REYNO	DLDS									DE/	ADRIN SE	IAT.			
						TFL											TFL											TFL					
		S			TFL		SK SKY	INT			PR	PD				TFL		SK SKY	INT		FF			S			TFL		SK SKY	INT			PR PD
09/13	Seattle	0	0	0	0	0	0.0 0.0	0	0	0	0	0	0	0	0	0	0	0.0 0.0	0	0	0	0	0	1	1	2	0	0	0.0 0.0	0	0	0	0 0
09/20	at Dallas	0	0	0	0	0	0.0 0.0	0	0	0	0	0	1	0	1	0	0	0.0 0.0	0	0	0	0	0	1	0	1	0	0	0.0 0.0	0	1	0	0 0
09/27	Chicago	1	1	2	0	0	0.0 0.0	0	0	0	0	0	1	0	1	0	0	0.0 0.0	0	0	0	0	1					O	N INACTIVE LI	ST			
10/05	at Green Bay	2	2	4	0	0	0.0 0.0	0	0	0	0	0	0	0	0	0	0	0.0 0.0	0	0	0	0	0					O	N INACTIVE LI	ST			
10/11	Carolina						INACTIVE				•		0	0	0	0	0	0.0 0.0	0	0	0	0	0						INACTIVE				
10/18	at Minnesota					0	N INACTIVE LI	ST					0	0	0	0	0	0.0 0.0	0	0	0	0	0	0	0	0	0	0	0.0 0.0	0	0	0	0 0
10/25	Detroit					0	N INACTIVE LI	ST					0	0	0	0	0	0.0 0.0	0	0	0	0	0					0	N INACTIVE LI	ST			
10/29	at Carolina	0	0	0	0	0	0.0 0.0	0	0	0	0	0	0	0	0	0	0	0.0 0.0	0	0	0	0	0	0	0	0	0	0	0.0 0.0	0	0	0	0 0
11/08	Denver	0	0	0	0	0	0.0 0.0	0	0	0	0	0	0	0	0	0	0	0.0 0.0	0	0	0	0	0				_	0	N INACTIVE LI	ST			
11/22	at New Orleans	0	0	0	0	0	0.0 0.0	0	0	0	0	0	0	0	0	0	0	0.0 0.0	0	0	0	0	0					O	N INACTIVE LI	ST			
11/29	Las Vegas	0	1	1	0	0	0.5 6.0	0	0	0	1	0	0	1	1	0	0	0.0 0.0	0	1	1	0	0						INACTIVE				
12/06	New Orleans						INACTIVE				•		0	0	0	0	0	0.0 0.0	0	0	0	0	0						INACTIVE				
12/13	at L.A. Chargers	0	0	0	0	0	0.0 0.0	0	0	0	0	0	0	0	0	0	0	0.0 0.0	0	0	0	0	0					0	N INACTIVE LI	ST			
12/20	Tampa Bay	0	0	0	0	0	0.0 0.0	0	0	0	0	0	0	0	0	0	0	0.0 0.0	0	0	0	0	0	0	1	1	0	0	0.0 0.0	0	0	0	0 0
12/27	at Kansas City	0	0	0	0	0	0.0 0.0	0	0	0	0	0	0	0	0	0	0	0.0 0.0	0	0	0	0	0				_	O	N INACTIVE LI	ST			
01/03	at Tampa Bay	0	0	0	0	0	0.0 0.0	0	0	0	0	0	0	0	0	0	0	0.0 0.0	0	0	0	0	0					О	N INACTIVE LI	ST			
TOTALS		-	-	-	_	_	05.60	_	_	^	_	_	_	-	_	_	_		_			_		_	_	_	_	^	00.00			_	

						MARL	ON DAVI	DSO	N							1	YLER HAI	L								В	RAN	IDON PO	WELL			
DATE		s			TFL		SK SKY	INT			PR P	D S			TFL		SK SKY	INT			PR					TFL T		SK SKY	INT			PR PE
09/13	Seattle					Of	N INACTIVE LI	ST								PF	ACTICE SQUI	Ф					0	0	0	0	0	0.0 0.0	0	0	0	0 0
09/20	at Dallas					Of	N INACTIVE LI	ST								PF	ACTICE SQUI	Ф					0	0	0	0	0	0.0 0.0	0	0	0	0 0
09/27	Chicago	2	2	4	0	0	0.0 0.0	0	0	0	0 0	0	0	0	0	0	0.0 0.0	0	0	0	0	0	0	0	0	0	0	0.0 0.0	0	0	0	0 0
10/05	at Green Bay	0	0	0	0	0	0.0 0.0	0	0	0	0 0					PF	ACTICE SQUI	D.					0	0	0	0	0	0.0 0.0	0	0	0	0 0
10/11	Carolina	0	0	0	0	0	0.0 0.0	0	0	0	0	0	0	0	0	0	0.0 0.0	0	0	0	0	0	0	0	0	0	0	0.0 0.0	0	0	0	0 0
10/18	at Minnesota					RES	SERVE/COVID	-19				0	0	0	0	0	0.0 0.0	0	0	0	0	0	0	0	0	0	0	0.0 0.0	0	0	0	0 0
10/25	Detroit					RES	SERVE/COVID	-19				0	0	0	0	0	0.0 0.0	0	0	0	0	0	0	0	0	0	0	0.0 0.0	0	0	0	0 0
10/29	at Carolina						INACTIVE					0	0	0	0	0	0.0 0.0	0	0	0	0	0	1	0	1	0	0	0.0 0.0	0	0	0	0 0
11/08	Denver					Of	N INACTIVE LI	ST				0	0	0	0	0	0.0 0.0	0	0	0	0	0	0	0	0	0	0	0.0 0.0	0	0	0	0 0
11/22	at New Orleans	0	0	0	0	0	0.0 0.0	0	0	0	0 0					О	INACTIVE LI	ST					0	0	0	0	0	0.0 0.0	0	0	0	0 0
11/29	Las Vegas	0	4	4	0	0	0.0 0.0	0	0	0	0 0						INACTIVE						0	0	0	0	0	0.0 0.0	0	0	0	0 0
12/06	New Orleans	0	0	0	0	0	0.0 0.0	0	0	0	0 0)					INACTIVE						0	0	0	0	0	0.0 0.0	0	0	0	0 0
12/13	at L.A. Chargers	0	0	0	0	0	0.0 0.0	0	0	0	0 0	0	0	0	0	0	0.0 0.0	0	0	0	0	0	0	0	0	0	0	0.0 0.0	0	0	0	0 0
12/20	Tampa Bay				_	Of	N INACTIVE LI	ST				2	0	2	0	0	0.0 0.0	0	0	0	0	0	0	0	0	0	0	0.0 0.0	0	0	0	0 0
12/27	at Kansas City					Of	N INACTIVE LI	ST				0	0	0	0	0	0.0 0.0	0	0	0	0	0	0	0	0	0	0	0.0 0.0	0	0	0	0 0
01/03	at Tampa Bay	0	0	0	0	0	0.0 0.0	0	0	0	0 0					О	INACTIVE LI	ST			-						ON	INACTIVELI	ST			
TOTALS		2	6	8	0	0	0.0 0.0	0	0	0	0	2	0	2	0	0	0.0 0.0	0	0	0	0	0	1	0	1	0	0	0.0 0.0	0	0	0	0 0

						DMC	OND ROBII	1021	4			
						TFL						
DATE		s			TFL		SK SKY	INT			PR	
09/13	Seattle					P	RACTICE SQUA	D				
09/20	at Dallas					P	RACTICE SQUA	D				
09/27	Chicago	0	0	0	0	0	0.0 0.0	0	0	0	0	0
10/05	at Green Bay	Г				PI	PACTICE SQUA	D				
10/11	Carolina	0	0	0	0	0	0.0 0.0	0	0	0	0	0
10/18	at Minnesota					P	RACTICE SQUA	D				
10/25	Detroit					P	RACTICE SQUA	D				
10/29	at Carolina	0	0	0	0	0	0.0 0.0	0	0	0	0	0
11/08	Denver					P	RACTICE SQUA	D				
11/22	at New Orleans	1	1	2	0	0	0.0 0.0	0	0	0	0	0
11/29	Las Vegas	0	0	0	0	0	0.0 0.0	0	0	0	0	0
12/06	New Orleans	0	0	0	0	0	0.0 0.0	0	0	0	0	0
12/13	at L.A. Chargers	0	0	0	0	0	0.0 0.0	0	0	0	0	0
12/20	Tampa Bay	0	0	0	0	0	0.0 0.0	0	0	0	0	0
12/27	at Kansas City	0	0	0	0	0	0.0 0.0	0	0	0	0	0
01/03	at Tampa Bay	0	0	0	0	0	0.0 0.0	0	0	0	0	0
TOTALS		1	1	2	0	0	0.0 0.0	0	0	0	0	0





REGIJI AR TEAM

38 at N.O. (9/16/73) All Time Records Total Regular Season Games Played: Most Points, One Quarter: 33 vs. T.B., (2nd Qtr) (11/17/91) 848 Regular Season Record: Most Points, Each Quarter: 1st: 21 (Seven Times) | Last vs. S.E. (12/18/16) 369-473-6 (54 seasons) 2nd: 33 vs TR (11/17/91) Home: 215-208-2 Away: 24 at N.O. (10/19/80) 3rd: 154-265-4 31 at G.B. (9/13/81) 4th Playoff Games Played: Most Points, Both Teams, Game 23 (10 home, 11 away, 2 neutral) 90 Atlanta (33) vs. Pitt. (57)(12/18/66) Playoff Record: Atlanta (47) at G.B. (41)(11/27/83) 9-13 (6-3 home, 3-8 away, 0-2 neutral) 85 Atlanta (44) vs. Sea. (41)(12/30/07) Most Games Won, Season: Most Points, Both Teams, By Ouarter 16 (14 regular - 2 playoff) 1st: 34 Atlanta (13) at LA Rai. (21)(11/30/75) 13 (11 regular — 2 playoff) 2016 2nd 41 Atlanta (20) at N.O.(21)(9/2/79) 13 (all regular season) 35 Atlanta (14) vs. Pitt. (21)(12/18/66) 2012 3rd: 13 (all regular season) 2010 43 Atlanta (28) vs. Car (15)(11/23/08) 12 (all regular season) 1980 Most Touchdowns, Season 12 (11 regular - 1 playoff) 2004 -2016 63 Best Winning Percentage, Overall Season: -1998 .842 (16-3) 1998 52 -1981 Best Win. Per., Reg. Season: Most Touchdowns, Game .875 (14-2) 1998 8, Two Times Last vs T.B. (9/18/14) L Playoff Berths: Most Touchdowns, Both Teams, Game 14 (1978, '80, '82, '91, '95, '98, '02, '04, '08, '10, '11, '12, '16, '17) 12 Atlanta (5) vs. Pitt. (7) (12/18/66) Most PATs, Season **Division Titles:** 6 1980, '98, '04, '10, '12, '16 -2016 56 Conference Championships: 51 -1998 51 -1981 2 1998, '16 Most PATs, Game Consecutives 8, Two Times Last vs T.B. (9/18/14) Most Consecutive Wins: Most Two-Point Conversions, Season 9 -1998 4 (4 for 4) -2005 -1980 Most Consecutive Home Wins: Most FG's, Season (40 att.) -2020 38 10 (2 in 1997, 8 in 1998) (39 att.) -2017 Most Consecutive Road Wins: 34 (37 att.) -2016 -1980 (38 att.) -2012 33 Attendance Most FG's Made, Game Home Season (10 games) 6 at N.O. (11/13/94) 703,423 -1992 vs. Ari. (10/1/06) 702 261 -2006 5 (12 times) last vs. LV (11/29/20) 701.556 -2005 Most FG's Made, Both Teams Largest Attendance, Home Game 8 Atlanta (6) at N.O.(2) (11/13/94) 73,761 (11/12/17 vs. Dal.) Most FG's Attempted, Game 72.866 (12/7/17 vs. N.O.) vs. Chi, (5 made) (10/12/08) 72,866 (12/31/17 vs. Car.) vs. Ari. (6 made) (10/1/06) Largest Attendance, Away Game Most FG's Attempted, Both Teams 86,436 (12/3/06 at Was., FedEx Field) 10 Atlanta (3) vs. Stl. (7) (12/11/66) Consecutive Sellouts, Home (Regular Season) Most Consecutive Games Scored In (2008-2015) 176 (2004-2015) Large Numbers First Downs Largest Margin of Victory Most First Downs, Season 55 (at N.O., 62-7) (9/16/73) 383 -2∩19 42 (vs T.B., 56-14) (9/18/14) 379 -2016 41 (at Car., 41-0) (11/24/02)359 -2015 **Largest Margin of Losses** Most First Downs, Game 59 at LA Rams, 0-59 (12/4/76) 35 vs. N.O.(OT) -1979 **Biggest Comebacks** 33 vs. Ari-2010 21 vs. G.B. (11/27/83) Down 21-0, Won 47-41-OT Most First Downs, Both Teams at NYJ. (10/23/83) Down 21-0, Won 27-21 58. Twice Last ATL (28) vs N.O. (30) (OT) (9/18/14) 18 at Stl. (11/9/80) Down 24-6, Won 33-27 OT Most First Downs, Rushing, Season Longest Game Played 149 -1986 4:23 S.F. (10/6/85) 1/19 -1985 Shortest Game Played Most First Downs, Rushing, Game 2:16 at N.E. (9/24/72) Scoring 19 vs. N.O. (10/24/71) Most First Downs, Passing, Season Most Points, Season: 258 -2019 540 -2016 246 -2012 112 -1000 239 -2016 426 -1981 Most First Downs, Passing, Game Most Points, Game: 24 vs. Sea. (10/27/19) 62 at N.O. (7) (9/16/73) 23 vs Sea (9/13/20) 56 vs. T.B. (14) (9/18/14) at Car. (12/9/12) 22

vs Det (11/5/95)

-2010

-2019

42

41

Most First Downs, Penalty, Season

51

vs. Car. (23) (10/4/98)

Most Points, First Half:

35 at S.F. (10/11/09)

Most Points, Second Half:

REGIII AR TEAM

Most First Downs, Penalty, Game

8 vs. Ari (9/19/10)

Total Yards Most Net Yards Gained, Season

6,653 -2016 6.075 -201g 6,051 -2014

Most Yards Gained, Game

571 vs. Car., (90-R, 481-P)(10/2/16) vs. N.O., (123-R, 445-P)(9/7/14) vs. STL, (209-R, 354-P)(11/9/180) 563

Most Yards Gained, Game, Both Teams

1,092 Atlanta (447) at Pitt. (645)(11/10/02) Atlanta (552) at N.O.(509)(9/2/79) 1.061

Most Total Plays, Season

1.144 -1981 1 007 -2010 1096 -2019

Rushing

Most Yards Gained, Season *2.939 -2006 2.672 -2004 *2 546

*NFI leader

Most Yards Gained, Game

318 vs. Det (9/7/08) vs. T.B. (9/17/06) 306 297 vs. LA Rams (10/1/72)

Most Yards Gained, Both Teams, Game

476 Atlanta (169) vs. Was. (307) (11/3/85)

Most Rushing Attempts, Season 582

-1977 578 -1986 560 -2008

Most Rushing Attempts, Game

58 at T.B. (11/27/77)

Most Rushing Att. Both Teams, Game

105 Atlanta (43) at Oak. (62) (11/30/75)

Best Rushing Average, Season

5.5 -2006 -2004 4.8 -2005

Most TD's Rushing, Season

23 -2008 -2002 20 -2004 -2016

Most TD's Rushing, Game

5 vs. Car.(11/23/08) at S.D. (10/21/73)

Passing

Most Net Yards Passing, Season 4.714 -2019

4.944 -2016 4.553 -2014

Most Net Yards Passing, Game

503 vs. Car. (10/2/16) 448 vs. N.O. (9/7/14) 441 vs. Sea. (10/27/19)

Most Net Yds Passing, Both Teams, Game

Atlanta (365) vs. S.F. (442) (10/14/90) 807

Most Passing Attempts, Season

684 -2019 659 -2013 632 -2014

418

Most Passing Attempts, Game

vs. Det. (37 comp.) (12/24/89) 66 61 at Arz. (34 comp.) (10/27/13) at N.O. (40 comp.) (12/26/11) 61

Most Passing Att. Both Teams, Game 102 Atlanta (45) vs. S.F. (57) (10/6/85)

Most Passes Completed, Season

445 (659 att.) -2013 (615 att.) -2012 422

(632 att.) -2014 Most Passes Completed, Game

at N.O. (61 att.) (12/26/11) 40 vs. Sea. (52 att.) (10/27/19) Most Passes Comp. Both Teams, Game

68 Atlanta (31) vs. S.F. (37) (10/6/85) 68 Atlanta (37) vs. Sea (31) (9/13/20)

Best Completion Percentage, Season

699 -2016 68.6 -2012 67.5 -2013

Most TD Passes, Season

-2016 38 33 -1997 32 -2012

Most TD Passes, Game

5 at T.B. (12/13/92)

Most TD Passes, Both Teams, Game

10 Atlanta (4) vs. S.F. (6) (10/14/90)

Most Passes Had Intercepted, Season

32 (501 att.) -1987 (355 att.) -1974 30 (600 att.) -1996

Fewest Passes, Intercepted, Season

7 (534 att.) -2016 (577 att.) -2010 10 (507 att.) -1983

17

Fewest Times Passer Thrown For Loss, Season

(577 att.) -2010 24 (530 att.) -2017 Fewest Sacks Per Play, Season 1 per 33.4 plays -2014 1 per 26.9 plays

(434 att.) -2008

1 per 25.5 plays -2008 Punting

Highest Punting Average, Season

46.7 -2016 46.4 -2015 45.9 -2012

Most Punts, Season

110 -1978

Most Punts, Game

12 vs. Was. (12/10/78)

Punt Returns

Highest Punt Return Average, Season

14.3 -2003 13.6 -2001 13.3 -2014

Most Punt Returns, Season

60 -1976

Most Punt Returns, Game

8 Three Times Last at Det. (11/12/00)

Most Yards Gained, Season

635 -1974 -2003 613

-1980

Most Yards Gained, Game

139 vs. Dal. (11/11/01) Most TD Returns, Season

2 (1970, 1999)

Most TD Returns, Game

16 Times Last at Car. (11/17/19)

Kickoff Returns

Highest Kickoff Return Average, Season

26.5 -2010 25.2 -1998

Most Kickoff Returns, Season

87 -1996

Most Yards Gained, Season

1,890 -2000 1825 -1006

1,737 -1966 Most Yards Gained, Game

at Den. (9/10/00) 257 vs. Pitt. (9/27/93) vs. Sea. (12/30/07)

Most TD Returns, Season

Turnovers

REGULAR TEAM

Most Fumbles Had, Season

42 -1972

Most Fumbles Lost, Season

24 -1974

Most Fumbles Lost, Game

5 Three Times Last vs. N.O. (11/25/79)

Most Turnovers, Season

55 (24 Fum., 31 int.) -1974

Most Takeaways, Season

48 -1977

Biggest Turnover Differential, Season

23 (48 Takeaways, 25 Turnovers) -1977

(44 Takeaways, 24 Turnovers) -1998

Biggest Turnover Deficit, Season

-26 (29 Takeaways, 55 Turnovers) -1974

-22 (27 Takeaways, 49 Turnovers) -1987

QB Sacks Made

Most Sacks, Season

55 -1997

48 -2004

47 -2002 47 -1978

Most Sack Yardage, Season

425 -1978

391 -1977

Most Sacks, Game

10 at N.O. (10/12/97)

Opp. Fumbles

Most Fumbles, Game

at Min. (12/21/08)

vs. Phi. (10/5/76)

Penalties

Most Penalties, Season

130 (1,083 yds.) -1978

Most Penalties, Game

17 at S.F. (11/5/78)

Fewest Penalties, Season

55 (415 yds.) (2012)*

*NFL Record

58 (598 yds.) -2010

63 (601 yds.) -1969 63 (659 yds.) -1968

Fewest Penalties, Game

1 19 Times Last vs. N.O. (12/6/20)

Most Yards, Penalties, Game

153 vs. G.B., (16 penalties) (12/26/72)

Time of Possession

Largest Advantage, Game (Atlanta in regulation)

(45:15) Atl. at Oak. (14:45) (11/2/08) (43:21) Atl. vs. LA Rams (16:39) (11/17/85)

(42:39) Atl. vs. S.F. (17:21) (12/19/82)

Interceptions

Most Interceptions, Season

26 -1980

26 -1977 Most Interceptions, Game

6 at N.O. (9/16/73)

vs. LA Rams. (10/1/72)

Mick Luckhurst (1981-87) Scoring 115 Jay Feely (2001-04) Most Points Career: Most FG's Made, Season: 1,163 Matt Bryant (2009-19) 37 Younghoe Koo (2020) 906 Morten Andersen (1995-00, 2006-07) Matt Bryant (2017 & '16) 558 Mick Luckhurst (1981-87) 33 Matt Bryant (2012) 436 Jay Feely (2001-04) 395 Norm Johnson (1991-94) Most FG's Made, Games Most Points, Season: Norm Johnson at N.O. (11/13/94) 6 Matt Bryant (2016) 6 Morten Andersen vs. Ari (10/1/06) 158 1/1/1 Younghoe Koo (2020) Most FGs Attempted, Career: 1/13 Matt Bryant (2012) 296 Matt Bryant (2009-19) 138 Jay Feely (2002) Morten Andersen(1995-2000, '06-07) 137 Matt Bryant (2017) Mick Luckhurst (1981-87) Most Points, Game: Jay Feely (2001-04) 24 Michael Turner vs. Car. (11/23/08) Most FGs Attempted, Season 24 T.J. Duckett vs. Oak. (12/12/04) Jay Feely (2002) 40 20 Norm Johnson at N.O. (11/13/94) 39 Younghoe Koo (2020) Most Consecutive Games Scoring: 39 Matt Bryant (2017) 12/ Morten Andersen (1995-WK 1, 2000, 2006 W2-W17, 2007 W 2-W Most FGs Attempted, Game Jason Elam vs. Chi. (10/12/08) 95 Matt Bryant (2009-WK 13, 2015) 6 Norm Johnson at N.O. (11/13/94) Most Touchdowns, Career: Most Consecutive FGs Made 63 Roddy White (2005-15) 30 Matt Bryant (2010) (16), (2011) (1st 14) 61 Michael Turner (2008-12) 27 Younghoe Koo (2020) Julio Jones (2011-20) 60 26 Norm Johnson (1992) (5), (1993) (1st 21) 57 Terance Mathic (1994-2001) 18 Todd Peterson (2005) 56 Andre Rison (1990-94) 18 Morten Andersen (1995) (Wks. 1-9) 48 Gerald Riggs (1982-88) Best FG Percentage, Career (Min. 35) Most Touchdowns, Season: 0.923 Younghoe Koo (60 of 65) (2019-20) Michael Turner (2008) 17 0.875 Matt Bryant (250 of 282) (2009-18) Iamal Anderson (1998) 16 0.866 Norm Johnson (84 of 97) (1991-94) 15 Andre Rison (1993) 0.821 Morten Andersen (184 of 224) (95-2000, 2006-07) 14 Devonta Freeman (2015) Best FG Percentage, Season Most Touchdowns, Game: 0.963 Norm Johnson, 26 of 27 (1993) 4 Michael Turner vs. Car. (11/23/08) 0.952 Matt Bryant, 20 of 21 (2018) T.I. Duckett vs. Oak. (12/12/04) 0 949 Younghoe Koo, 37 of 39 (2020) Most Consecutive Games, TD Scored Most 50-yard FGs, Career Michael Turner (2009) 38 Matt Bryant (2009-2019) T.J. Duckett (2003) 15 Morten Andersen (1995-2000, 2006-'07) Terance Mathis (1998) 6 Younghoe Koo (2019-20) 9 Most Two-Point Conversions, Career: Norm Johnson (1991-94) 8 Terance Mathis (1994-2001) 8 Mick Luckhurst (1981-87) 6 Brian Finneran (2000-08) Most 50-yard FGs, Season Most Two-Point Conversions, Season: Younghoe Koo -2020 Terance Mathis (1995) 3 Morten Andersen -1995 8 Matt Bryant -2017 Brian Finneran (2005) Terance Mathis (1994) Most 50-yard FGs, Game **Kicking** Morten Andersen* Most PAT's Made, Career: (tied for NFL Record, Neil Rackers in '04) 386 Matt Bryant (2009-19) Longest Field Goal, Career 254 Morten Andersen (1995-2000, 2006-07) 59 yds Matt Bryant vs.K.C.., (12/4/16) 213 Mick Luckhurst (1981-87) 59 vds Morten Andersen vs. S.F., (12/24/95) 1/13 Norm Johnson (1991-94) Michael Koenen vs. N.E., (10/9/05) 58 vds 142 Jay Feely (2001-04) Rushing Most PAT's Attempted, Career: Most Yards Gained, Career 390 Matt Bryant (2009-19) 6.631 Gerald Riggs (1982-88) 256 Morten Andersen (1995-2000, 2006-07) 6.081 Michael Turner (2008-12) 216 Mick Luckhurst (1981-87) 5 986 William Andrews (1979-86) 144 Norm Johnson (1991-94) 5.981 Warrick Dunn (2002-07) Jay Feely (2001-04) 144 5.336 Jamal Anderson (1994-01) Most PAT's Made, Season: Most Yards Gained, Season 56 Matt Bryant (2016) 1.846 Jamal Anderson -1998 51 Morten Andersen (1998) 1 719 Gerald Riggs -1985 51 Mick Luckhurst (1981) 1.699 Michael Turner -2008 Most PAT's Attempted, Season: Most 1,000-yard Seasons 57 Matt Bryant (2016) Jamal Anderson (1996-98, 2000) 4 Morten Andersen (1998) 52 4 William Andrews (1979-81, 1983) Mick Luckhurst (1981) 51 3 Warrick Dunn (2004-06) Most PAT's Made, Game: Gerald Riggs (1984-86) 3 8 (Twice) Last, Matt Bryant vs T.B. (9/18/14) Michael Turner (2008, 10-11) Most PAT's Attempted, Game: Most Consecutive 1,000-yard Seasons Warrick Dunn (2004-06) 8 (Twice) Last, Matt Bryant vs T.B. (9/18/14) 3 Jamal Anderson (1996-98)

Most Rushing Attempts, Career

Most Yards Gained, Game

Gerald Riggs (1984-86)

William Andrews (1979-81)

Michael Turner vs. Det. (22 att), (9/7/08)

Michael Turner vs. Stl. (25 att), (12/28/08)

Gerald Riggs at N.O.(35 att), (9/2/84)

3

220

208

202

Most Consecutive PAT's Made:

Most FG's Made, Career:

Norm Johnson (1991-94)

Mick Luckhurst (1983-87)

Matt Bryant (2009-19)

257

139

259

Matt Bryant (2009 W13-2016 W10)

Morten Anderson (1998 W4-2000, '06-07)

Morten Andersen (1995-2000, 2006-07)

1,587 Gerald Riggs (1982–88)	651 Matt Ryan -2013
1,413 Warrick Dunn (2002-07)	628 Matt Ryan -2014
1,411 Michael Turner (2008-12) 1,329 Jamal Anderson (1994-01)	626 Matt Ryan -2020
1,315 William Andrews (1979-1986)	Most Passes Attempted, Game
Most Rushing Attempts, Season	66 Chris Miller vs. Det. (37 comp), (12/24/89) 61 Matt Rvan vs. NE (34 comp.), (9-29-13)
410 Jamal Anderson -1998	61 Matt Ryan vs. NE (34 comp.), (9-29-13) 56 Steve Bartkowski vs. Oak. (34 comp),(9/19/82)
397 Gerald Riggs -1985	Most Passes Completed, Career
376 Michael Turner -2008	4,867 Matt Ryan (2008-20)
Most Rushing Attempts, Game	1,871 Steve Bartkowski (1975–85)
41 Gerald Riggs vs. LA Rm. (123 yds), (11/17/85)	1,129 Chris Miller (1987–93)
39 Gerald Riggs at N.O.(158 yds), (12/22/85)	Most Passes Completed, Season
37 Erric Pegram at Cin. (180 yds), (12/26/93)	439 Matt Ryan -2013
Most 100-Yard Games, Career	422 Matt Ryan -2012
27 Michael Turner (2008-12)	415 Matt Ryan -2014
25 Gerald Riggs (1982–88)	Most Passes Completed, Game
22 William Andrews (1979–86)	39 Matt Schaub vs. Sea., (10/27/19)
Most 100-Yard Games, Season	37 Matt Ryan vs. Sea. (9/13/20)
12 Jamal Anderson -1998	37 Matt Ryan at SF., (12/23/13)
9 Gerald Riggs -1985 8 Michael Turner -2008	37 Matt Ryan vs. T.B., (11/1/15) 37 Chris Miller vs. Det., (12/24/89)
8 Michael Turner -2008 Most TD's Rushing, Career	
60 Michael Turner (2008-12)	Highest Completion Percentage, Career (600 att.) 65.4 Matt Ryan (2008-20)
48 Gerald Riggs (1982–88)	60.5 Jeff George (1994-96)
34 Jamal Anderson (1994-2001)	59.8 Bobby Hebert (1993–96)
Nost TDs Rushing, Season	Highest Completion Percentage, Season
17 Michael Turner -2008	0.699 Matt Ryan -2016
14 Jamal Anderson -1998	0.694 Matt Ryan -2018
13 Gerald Riggs -1984	0.686 Matt Ryan -2012
Most TD's Rushing, Game	0.681 Wade Wilson -1992
4 Michael Turner vs. Car. (11/23/08)	Highest Completion Percentage, Game (Minimum 20 Att.)
4 T.J. Duckett vs. Oak., (12/12/04)	0.875 Matt Ryan vs. T.B.(56-14),(9/18/14)
Most Consecutive Games, Rushing TD	0.857 Matt Ryan vs. G.B (24-28),(11/28/10)
7 Michael Turner -2009	0.857 Steve Bartkowski vs. Det. (24-28), (9/9/84) 0.826 Steve Bartkowski at Pitt. (19-23),(10/28/84)
7 T.J. Duckett -2003	0.826 Steve Bartkowski at 1 Ht. (19-23), (19/25/83)
5 Michael Turner -2012	Best QB Rating, Career
lighest Average Gain, Career (750 carries)	94.5 Matt Ryan (2008-20)
4.6 William Andrews (1979–86) 4.3 Michael Turner (2008-12)	87.4 Chris Chandler (1997–2001)
4.3 Michael Turner (2008-12) 4.2 Warrick Dunn (2002-07)	85.6 Jeff George (1994–96)
4.2 Gerald Riggs (1982-88)	Best QB Rating, Season (Minimum 100 Att.)
lighest Average Gain, Season (Min. 150 Carries)	117.1 Matt Ryan -2016
5.1 Warrick Dunn -2005	110.2 Wade Wilson -1992
4.9 Michael Turner -2009	108.1 Matt Ryan -2018
4.9 William Andrews -1980	106.7 Bob Berry -1969
lighest Average Gain, Game (Min. 10 Carries)	Most TD Passes, Career
17.3 Michael Vick at Min. (10-173), (12/1/02)	347 Matt Ryan (2008-20) 154 Steve Bartkowski (1975-85)
13.8 Michael Vick vs. N.O.(12-166), (11/26/06)	154 Steve Bartkowski (1975-85) 87 Chris Chandler (1997-2001)
10.4 Warrick Dunn vs. NYG (14-146), (10/15/06)	87 Chris Charleter (1997-2001)
assing	Most TD Passes, Season
Most Yards Gained Passing, Career	38 Matt Ryan -2016
55,767 Matt Ryan (2008-20)	35 Matt Ryan -2018
23,470 Steve Bartkowski (1975-85)	32 Matt Ryan -2012
14,066 Chris Miller (1987-93)	31 Steve Bartkowski -1980
Most Gross Yards Passing, Season	Most TD Passes, Game
4,944 Matt Ryan -2016 4,719 Matt Ryan -2012	5 Matt Ryan vs. N.O. (9/23/18)
4,719 Matt Ryan -2012 4,694 Matt Ryan -2014	5 Wade Wilson vs. T.B. (12/13/92)
Aost 300-Yard Games, Career	Most Consecutive Games, TD Pass
69 Matt Ryan (2008-20)	30 Matt Ryan (2015-17)
12 Steve Bartkowski (1975–85)	27 Chris Chandler (1997-99)
8 Chris Miller (1987–93)	22 Matt Ryan (2011-12)
Nost 300-Yard Games, Season	Most Consecutive Passes Without Int.
11 Matt Ryan - 2019	213 Matt Ryan -2018 197 Steve Kartkowski -1982-83
8 Matt Ryan -2018	185 Matt Ryan -2010
7 Matt Ryan -2013	185 Chris Miller -1989
7 Matt Ryan -2012	Most Consecutive Games Without Int.
6 Matt Ryan -2014	6 Michael Vick - 2002 5 Matt Ryan - 2018
6 Matt Ryan -2011	5 Matt Ryan - 2018 5 Steve Bartkowski -1983
Most Gross Yards Passing, Game	Lowest Interception Pct., Career
503 Matt Ryan vs. Car (48-33), (10/2/16)	2.1 Matt Ryan (2008-20)
460 Matt Schaub vs. Sea. (39-52), (10/27/19)	2.7 Jeff George (1994-96)
450 Matt Ryan vs. Sea., 25-38 (9/13/20) 448 Matt Ryan vs. N.O. (37-34), (9/7/14)	3 Michael Vick (2001-06)

Receiving

1.2

1.2

Most Passes Caught, Career

Matt Ryan (7-608) -2018

Matt Ryan (7-534) -2016

Matt Ryan (9-571) -2010

Steve Bartkowski (5-432) -1983

Chris Chandler vs. Buf. (28-40), (12/23/01)

Steve Bartkowski (1975-85)

Chris Miller (1987-93)

Most Passes Attempted, Career

Most Passes Attempted, Season

7,443 Matt Ryan (2008-20)

3,330

2,089

848 Julio Jones (2011-20)	27.5 Sylvester Stamps -1987
808 Roddy White (2005-15) 573 Terance Mathis (1994-2001)	Most Returns, Career
423 Andre Rison (1990–94)	250 Allen Rossum (2002-06)
Most Passes Caught, Season	147 Deion Sanders (1989-93)
136 Julio Jones -2015 115 Roddy White -2010	147 Eric Weems (2006-16) Most Returns, Season
115 Roddy White -2010 113 Julio Jones -2018	62 Allen Rossum -2003
111 Terance Mathis -1994	61 Darrick Vaughn -2001
Most 50+ Catch Seasons	58 Allen Rossum -2004
9 Julio Jones (2011-20) 8 Terance Mathis (1994-2001)	Longest Kickoff Returns 102t Eric Weems at T.B., (12/5/10)
8 Roddy White (2007-14) 5 Andre Rison (1990-94)	100t Darrick Vaughn at Den., (9/10/00)
Most Passes Caught, Game	100t Deion Sanders at S.F., (10/13/91)
15 William Andrews vs. Pitt. (124 yds), (11/15/81)	100t Dennis Pearson at Stl., (12/17/78) Most Touchdowns, Kickoff Returns, Career
14 Andre Rison at Det. (193 yds), (9/4/94)	4 Darrick Vaughn (2000-01)
13 Six Times: Last, Julio Jones at S.F. (134 yds), (12/15/19) Most Yards Gained Receiving, Career	3 Deion Sanders (1989-93)
12,896 Julio Jones (2011-20)	2 Byron Hanspard (1997–99)
10,863 Roddy White (2005-15)	Punt Returns Most Return Yards, Career
7,349 Terance Mathis (1994-2001) 6,267 Alfred Jenkins (1975-83)	1,723 Allen Rossum (2002–06)
Most Yards Gained Receiving, Season	1,309 Eric Weems (2007-16)
1,871 Julio Jones -2015	1,251 Billy Johnson (1982–87)
1,677 Julio Jones -2018	Most Return Yards, Season
1,593 Julio Jones -2014 1,444 Julio Jones -2017	545 Allen Rossum -2003 489 Billy Johnson -1983
1,409 Julio Jones -2016	457 Allen Rossum -2004
Most Yards Gained Receiving, Game	Most Return Yards, Game
300 Julio Jones vs. Car (12 rec), (10/2/16) 259 Julio Jones at G.B. (11 rec), (12/8/14)	139 Darrien Gordon vs. Dal. (11/11/01) 116 Billy Johnson at NYJ (10/23/83)
210 Roddy White at S.F. (8 rec), (10/11/09)	108 Al Dodd vs. Chi. (10/13/74)
201 Roddy White vs. Cin. (11 rec), (10/24/10)	Highest Return Average, Career (Min. 75)
Most 100-Yard Games, Career 58 Julio Jones (2011-20)	11.2 Allen Rossum (2002-05) 10.9 Eric Weems (2007-16)
39 Roddy White (2005-15)	10.1 Billy Johnson (1982-87
16 Alfred Jenkins (1975–83) Most 100-Yard Receiving Games, Season	Highest Return Average, Season (Min. 20)
10 Julio Jones -2018	14.1 Darrien Gordon -2001
9 Julio Jones -2015	14 Allen Rossum -2003 Highest Return Average, Game (Min. 3)
8 Calvin Ridley - 2020 7 Julio Jones -2014	46.3 Darrien Gordon vs. Dal., (11/11/01)
7 Julio Jones -2016	31 Harry Douglas vs. Car., (11/23/08)
7 Roddy White -2012 7 Roddy White -2008	31 Billy Johnson vs. LA Raid., (11/21/82)
Most TD Receptions, Career	Most Returns, Career 154 Allen Rossum (2002-06)
63 Roddy White (2005-15)	124 Billy Johnson (1982–87)
60 Julio Jones (2011-20)	109 Rolland Lawrence (1973-80)
57 Terance Mathis (1994-2001) 56 Andre Rison (1990-94)	Most Returns, Season 54 Rolland Lawrence -1976
Most TD Receptions, Season	52 Todd Kinchen -1997
15 Andre Rison -1993	51 Rolland Lawrence -1977
13 Alfred Jenkins -1981 12 Andre Rison -1991	Most Returns, Game
Most TD Receptions, Game	8 Tim Dwight at Det. (11/12/00) 8 Rolland Lawrence at S.F., (10/9/77)
3 Five Times: Last vs. Stl (Terance Mathis) (11/19/95)	Most Touchdowns, Punt Returns, Career
Highest Per Catch Average, Season (minimum 20 catches)	2 Allen Rossum (2002-06)
22.5 Ken Burrow (33) -1971 22.4 Michael Haynes (50) -1991	2 Tim Dwight (1998-2000) 2 Deion Sanders (1989-93)
22.4 Michael Haynes (50) -1991 21.3 Brian Finneran (23) -2001	Longest Punt Returns
Kickoff Returns	79t Deion Sanders vs. Cin., (10/28/90)
Most Return Yards, Career	77t Tom McCauley vs. N.O., (10/25/70)
5,489 Allen Rossum (2002-06) 3724 Eric Weems (2007-16)	75t Allen Rossum at K.C., (10/24/04) 75t John Mallory vs. Min., (12/20/70
3724 Eric Weems (2007-16) 3,388 Deion Sanders (1989-93)	Combined Returns
Most Return Yards, Season	Combined Return Yards, Career
1,491 Darrick Vaughn -2001	7,212 Allen Rossum (2002-06) 5,033 Eric Weems (2007-16)
1,317 Jerious Norwood -2007 1,311 Jerious Norwood -2008	4,177 Deion Sanders (1989–93)
Most Return Yards, Game	Most Combined Return Yards, Season
249 Tony Smith vs. Pitt., (9/27/93)	1,836 Allen Rossum -2003
220 Allen Rossum vs. Pitt., (10/22/06) 198 Darrick Vaughn at Stl., (1/6/02)	1,707 Allen Rossum -2004 1,491 Darrick Vaughn -2001
198 Clarence Verdin vs. N.O., (12/11/94)	Most Combined Returns, Career
Highest Average Return, Career (Min. 75)	404 Allen Rossum (2002-06)
25.7 Darrick Vaughn (2000-01)	267 Eric Weems (2006-16) 240 Deion Sanders (1989-93)
25.5 Jerious Norwood (2006-09) 25.3 Eric Weems (2007-16)	Most Combined Returns, Season
Highest Average Return, Season (Min. 25)	101 Allen Rossum -2003
27.7 Darrick Vaughn -2000	95 Allen Rosum -2004
27.5 Eric Weems -2010	77 Allen Rossum -2002

Most Combined Yards, Career

10,882	Roddy White (2005-15)
8,704	William Andrews (1979-86)
8,345	Gerald Riggs (1982-88)

.

Wost Com	binea Yaras, Season
2,207	Jerious Norwood -2007
2,176	William Andrews -1983
2,165	Jamal Anderson -1998

Most Combined Yards, Game

300 Julio Jones (0/300) vs. Car, (10/2/16) Eric Metcalf (0/97/176/23) vs. Phi., (9/22/96)

270 Jerious Norwood (56/22/192/0) vs. Stl., (12/28/08)

Punting

Highest Punting Average, Career (Min. 100)

45.7	Matt Bosher (2011-19)
42.6	Rick Donnelly (1985-88)
42	Michael Koopen (2005-10)

Highest Punting Average, Season (Min. 35)

47.5	Matt Bosher -2012
47.2	Matt Bosher -2015
46.8	Matt Bosher -2016

Lighast Dunting Average, Game (Min. 4)

nignest	Punting Average, Game (Min.
66.6	Scott Fulhage vs. S.F., (10/14/90)
52.1	Rick Donnelly at Phi., (11/10/85)
50	Matt Bosher at Min., (9/28/14)

Highest Net Punting Average, Season

nignest	inet Funting Averag
41.6	Matt Bosher -2016
41.1	Matt Bosher -2013
40.8	Matt Bosher -2014

Most Punts Career

	unito, cureci
873	John James (1972-81)
469	Dan Stryzinski (1995-2000)
440	Michael Koenen (2005-10)

Most Punts, Season

109	John James -1978
105	John James -1977
101	John James -1976

Most Punts, Game

12	John James vs. Was., (12/10/78)
11	Rick Donnelly at Phi., (10/30/88)

Most Punts Inside 20, Season

30	Michael Koenen -2007
29	Michael Koenen -2010
28	John James -1976

Longest Punt

75	Harold Alexander at Chi., (10/3/93
75	John James vs. Oak., (11/30/75)
70	I-b- I NO (0/1//72)

72 John James vs. N.O., (9/16/73) Most Fair Catches Forced, Season

45	Dan Stryzinski -1997
34	Dan Stryzinski -1999
33	Chris Mohr (2003)

Interceptions

Most Passes Intercepted, Career

39	Rolland Lawrence (1973-81)
31	Ray Brown (1971-77)
30	Ray Buchanan (1997-2003)
30	Scott Case (1984-94)

Most Passes Intercepted, Season

10	Scott Case -1988
9	Rolland Lawrence -197
8	Ray Brown -1974

Most Passes Intercepted, Game

2 33 Times Last time by, Robert Alfordvs. Car., (10/2/16)

Most Consecutive Games Pass Int.

D.J. Johnson (Weeks 2-5, 1994 Season) Ken Reaves (3 games-1970, 1-1971)

Most Interception Return Yards, Career

658 Rolland Lawrence (1973-80)

574 Ray Brown (1971-77)

520	Deion Sanders (1989-93)
442	Ray Buchanan (1997-03)
439	Ken Reaves (1966-73)

Most Interception Return Yards, Season

Tom Pridemore -1981 DeAngelo Hall -2005

164 Ray Brown -1974 Most Interception Return Yards, Game

101 Tom Pridemore vs. S.F. (1 INT), (9/20/81)

Most Interceptions For TD's, Career

5 Deion Jones (2016-20)

Kevin Mathis (2002-04) 3 Deion Sanders (1989-93)

Most Interceptions For TD's, Season

2 Five Times Last by Deion Jones -2016

Most Interceptions For TD's, Game

2 Kenny Johnson vs. G.B. (26 and 31), (11/27/83)

Fumble Recoveries

Most Recoveries, Career

14 Greg Brezina (12 yds) (1968-79)

Tom Pridemore (50 yds) (1978-85) 13

13 Rolland Lawrence (20 yds) (1973-80) Tommy Nobis (6 yds) (1966-76)

Most Recoveries, Season

5 Four Times, Last by Jeff Yeates (O yards) -1979

Most Recoveries, Game

2 Eight Times, Last by Jacob Tuioti-Mariner vs. L.V., (11/29/20)

Most Yards, Fumble Recoveries, Career

155	Jessie Tuggle	(10 recoveries)	(1987-97)
-----	---------------	-----------------	-----------

Bob Glazebrook (4) (1978-83) Joel Williams (8) (1979-89)

Most Yards, Fumble Recoveries, Season

91 Bob Glazebrook (2) -1982

86 DeAngelo Hall (2) -2005 Oliver Barnett (1) -1991

Most TD's, Fumble Recoveries, Career

5 Jessie Tuggle (10 recoveries) (1987-98)

Most TD's, Fumble Recoveries, Season Most TD's Fumble Recoveries, Game

2 Kenny Johnson -1981

53 Times

Last by Thomas DeCoud vs. TB., 30 yds, (10/20/13)

Safeties, Career

Three Times, Last by Brian Jordan (1989-91)

Sacks

Most Sacks, Career

94.5 (757 yds) Claude Humphrey (1968-78) 68.5 (463 yds) John Abraham (2006-12)

58.5 (321.5 yds) Chuck Smith (1992-99)

Most Sacks, Season 16.5 John Abraham -2008

Joel Williams -1980 15.5 Vic Beasley Jr. -2016

Most Sacks, Game 6

Adrian Clayborn vs. Dal., (11/12/17) Chuck Smith at N.O., (10/12/97)

5 Claude Humphrey (Twice)

Claude Humphrey at N.O., (12/19/71) Most Sack Yards, Career

757 Claude Humphrey (1968-78) 463 John Abraham (2006-12)

395 John Zook (1969-75)

Most Sack Yards, Season

137.5 Joel Williams -1980 Claude Humphrey -1976 127.5

109.5 John Abraham -2008

CAREER SERVICE & STREAKS

SERVICE

MOST SEASONS PLAYED:
18
17 Mike Kenn (1978–94)
14
14 Jessie Tuggle (1987–00)
13 Matt Ryan (2008-20)
12 Bob Whitfield (1992–03)
12 Bobby Butler (1981–92)
12 Jonathan Babineaux (2005-16)
11Keith Brooking (1998–08)
11Scott Case (1984–94)
11
11Jim Mitchell (1969–79)
11 Tommy Nobis (1966–76)

MOST GAMES PLAYED:

251 Mike Kenn (1978–94)
246Jeff Van Note (1969–86)
209Jessie Tuggle (1987–00)
205 Matt Ryan (2008-20)
197
185 Jonathan Babineaux (2005-16)
178 Bob Whitfield (1992–03)
169 Bobby Butler (1981–92)
162
161 Keith Brooking (1998–08)
155Jim Mitchell (1969–79)
155 Roddy White (2005-14)
151

MOST GAMES STARTED:

251Mike Kenn
251IVIIKE KEIIII
225 Jeff Van Note
205 Matt Ryan
197
189 Jessie Tuggle
167 Bob Whitfield
145Keith Brooking
133Jonathan Babineaux
133Tommy Nobis
133Roddy White
127
125Julio Jones

MOST CONSECUTIVE GAMES PLAYED:

155	Jeff Van Note (1976–86)
147	Matt Ryan (Wk 15, '09-Wk 8, '19)
144	Todd McClure (2001-10)
130	Keith Brooking (2001–Wk 16–08)
129	Bob Whitfield (1992-Wk 11, '00)
112	Ken Reaves (1966-73)
112	Patrick Kerney (1999-05)

MOST CONSECUTIVE GAMES STARTED:

147	1att Ryan (Wk 15, '09-Wk 8, '19)
144	Todd McClure (2001-10)
128	Keith Brooking (2000-08)

123	. Bob Whitfield (Wk 1, '93-Wk 11, '00)
112	Jeff Van Note (1970–84)
100 Ste	ve Bartkowski (Wk 8, '77-Wk 10, '84)

MOST PRO BOWL APPEARANCES:

7					 							J	u	lio	0	J	0	n	e	S	(2	20)1	2,	, 1	4	,	15	5,	16	ô,	1	7,	18	3,	1	9)
6					 		. (С	la	l	10	de	9	Н	łι	ır	n	р	h	re	y	(19	97	0	,	7	1,	7	2,	, 7	73	,	74	ŀ,	7	7)
6					 							Je	ef	f '	V	a	n	١	V	ot	е	(19	97	4	, 7	75	5,	7	9,	. 8	30),	81	١,	8	2)
5					 									Je	95	SS	si	е	T	u	g	gl	е	(19	99	12	,	9	4,	ć	95	j,	97	7,	9	8)
5					 									To	10	m	n	ny	y	Ν	lo	b	is	s (19	96	66	ò,	6	7,	6	86	, '	70),	7	2)
5					 									. (G	е	0	rţ	ge	Э	Κı	uI	n:	Z	(1	9	6	9,	7	1,	, 7	72	,	73	3,	7	4)
5					 											Ν	Λi	k	е	K	íе	n	n	(19	8	0	,	8	1,	8	2	, 8	33	,	8	4)
5					 							k	(e	it	th	1	В	r)(ok	cir	າຢູ	9	(2	20	0	1,	()2	,	0	3,	, ()4	,	0	5)
4					 												F	30)(dc	уb	١	Λ	/h	it	е	(2	2(00	3(3,	0	9,	1	0,	, 1	11)
4					 										A	ιĮ	ge	е	C	rı	ur	n	р	le	r	(2	2()()3	3,	0	4	, ()5	,	0	6)
4					 											E	lk)(er	t	SI	h	e	lle	y	(19	99	92	2,	9	3	, (94	,	9	5)
И																			-	NΛ	lat	tt	F	٦,	12	n	1	2	U.	10)	10)	12	1	1	6)

MOST CONSECUTIVE PRO BOWL APPEARANCES:

6Julio Jones (2014-19)
5Keith Brooking (2001–05)
5
5 Mike Kenn (1980–84)
4Roddy White (2008-11)
4
4Alge Crumpler (2003–06)
4 Elbert Shelley (1992–95)
4 Andre Rison (1990–93)
4William Andrews (1980–83)
4Jeff Van Note (1979–82)
4George Kunz (1971–74)

SCORING

MOST CONSECUTIVE GAMES, SCORING:

124	
	2006 Wk 2-2006, Wk 17, 2007 Wk 2-2007 Wk 17)
95	Matt Bryant (2009_W/k 13, 2015)

Michael Turner all muchine (2000)

MOST CONSECUTIVE GAMES SCORING TD:

/ Michael Turner, all rushing (2009)
7T.J. Duckett, all rushing (2003)
6Terance Mathis, all receiving (1998)
5 Devonta Freeman, 9 rush, 1 rec. (2015)
5 Eric Metcalf, 4 receiving, 1 return (1995)
5 Michael Turner, all rushing (2012)
4Austin Hooper, all receiving (2019)
4 Roddy White, all receiving (2011)
4Roddy White, all receiving (2009)
4 Michael Turner, all rushing (2008)
4T.J. Duckett, all rushing (2005)
4 Bert Emanuel, all receiving (1997)
4Andre Rison, all receiving (1993)
4 Gerald Riggs, all rushing (1986)
4 Jim Mitchell, 3 rec., 1 fumble (1975)
4

CAREER SERVICE & STREAKS

20	Mat	t Ryan (Wk.	13, '13-Wk. 16, '14)
18		Matt	Ryan (Wk. 16 '15)
15			Matt Ryan (2011)
15			Matt Rvan (2010)

MOST CONSECUTIVE GAMES WITH TD CATCH:

MOST CONSECUTIVE GAMES WITH TO PASS:

6 Terance Mathis (199	8)
4Austin Hooper (201	9)
4Roddy White (20 ⁻	1)
4Roddy White (200	9)
4Bert Emanuel (199	7)
4Andre Rison (199	3)
4 Andre Rison (199	1)

KICKING

MOST CONSECUTIVE PATS

222				Matt Bryant	(2009-14)
153	Morten	Anderson	(1998	WK 4-2000,	2006-07)
139			No	orm Johnson	(1991-94)

MOST CONSECUTIVE GAMES FG MADE

14	Jay Feely (2	001)
13	Jay Feely (20	002)
11	Y. Koo (2020), M. Bryant (2011), N. Johnson (19	993)

MOST CONSECUTIVE FIELD GOALS

30 Matt Bryant (2010-11)
27 Younghoe Koo (2020)
26 Norm Johnson (1992–93)
18 T. Peterson (2005), M. Andersen (1995)

RUSHING

MOST CONSECUTIVE 100-YARD GAMES

6 Jamal Anderson (1998)
4 Jamal Anderson (1998)
4 Gerald Riggs (1985)
3Devonta Freeman (2015)
3 Michael Turner (2009)
3 Gerald Riggs (1986)
3

MOST CONSECUTIVE 1.000-YARD SEASONS

3	Warrick Dunn (2004-06)
3	Jamal Anderson (1996-98)
3	Gerald Riggs (1984-86)
3	William Andrews (1979-81)

RECEIVING

MOST CONSECUTIVE GAMES WITH RECEPTION

128	Roddy White (Wk 14 2006-2015)
127	Julio Jones (2011-20)
103	Alfred Jenkins (1975–1983)
80	Tony Gonzalez (2009-13)
74	Alge Crumpler (2001–2007)
60	Welless Francis (1077 1001)

MOST CONSECUTIVE 100-YARD GAMES
6 Julio Jones (2018, Oct. 14 10-144,
Oct. 22 9-104, Nov. 4 7-121,
Nov. 11 7-107, Nov. 18 6-118, Nov. 22 11-147)
4 Calvin Ridley (2020, Dec. 6 5-108,
Dec. 13 8-124, Dec. 20 10-163, Dec. 27 5-130)
4 Terance Mathis (1994, Nov. 13 10-125,
Nov. 20 8-168, Nov. 27 10-124, Dec. 4 7-128)
4Andre Rison (1990, Sept. 23 11-128,
Oct 7 10 154 Oct 14 0 172 Oct 21 5 161\

PASSING

MOST CONSECUTIVE PASSES WITHOUT INT

213	
197	Steve Bartkowski (1982-83)
185	Matt Ryan (2010)
185	

MOST CONSECUTIVE GAMES WITH TO PASS

30Matt Ryan (2015-2017)
22Matt Ryan (2010-2012)
22 Chris Chandler (1997–99)
20Matt Ryan (2013-2014)
14
14 Steve Bartkowski (1980-81)

INTERCEPTIONS

MOST CONSECUTIVE GAMES PASS INT

6......Matt Ryan (Wks 5-10, 2009)

ALL-TIME LIST

ALL-TIME FUMBLE RETURNS FOR TOUCHDOWN

TON TOOONDOWN
(10/19/69) Jim Weatherford for 74 yards at S.F.
(12/21/69)Claude Humphrey for 24 yards vs. Min.
(10/25/70) Randy Marshall rec. in end zone vs. N.O.
(12/6/70) John Mallory for 17 yards at S.F.
(10/17/71)John Mallory for 54 yards vs. LA Rams
*(10/28/71) Jim Mitchell for 55 yards at Min.
(12/5/71)Tom Hayes for 60 yards vs. Oak.
(9/17/72) John Zook for 26 yards at Chi.
(10/5/75)
(11/13/77)Ralph Ortega for 14 yards vs. Det.
(10/29/79)
(10/5/80) Buddy Curry for 30 yards vs. Det.
(10/5/80)Joel Williams for 42 yards vs. Det.
(12/14/80)Al Richardson rec. in end zone vs. S.F.
(10/6/81) Kenny Johnson for 35 yards vs. N.O.
(10/13/81)Joel Williams for 57 yards at G.B.
(10/5/81)Kenny Johnson for 20 yards at Phi.
(11/29/81)Alfred Jackson rec. in end zone at Hou.
(9/12/82) Bob Glazebrook for 91 yards at NYG
(1/9/83)** Doug Rogers rec. in end zone at Min.
(10/30/83)John Rade for 16 yards vs. N.E.
(11/20/83) Blane Gaison for 64 yards vs. S.F.
(10/20/85)Mike Gann for 42 yards vs. N.O.
(10/21/86)Mike Pitts for 22 yards at Dal.
(10/26/86)James Britt for 65 yards at LA Rams
(12/6/87)
(10/30/88)Mike Gann for 36 yards at Phi.
(12/11/88) Jessie Tuggle for two yards at LA Rams
(10/17/89) Bobby Butler for 29 yards vs. Dal.
(10/9/90) Jessie Tuggle for 65 yards vs. Hou.
(10/22/91) Jessie Tuggle for 18 yards vs. LA Raiders
(9/29/91) Ken Tippins for 23 yards vs. N.O.
(11/17/91) Oliver Barnett for 75 yards vs. T.B.
(12/1/91) Joe Fishback for 16 yards vs. G.B.
(12/3/92) Jessie Tuggle for 69 yards vs. N.O.
(9/27/93)Vinnie Clark for 46 yards vs. Pitt.
(11/13/94) Eric Jack for 27 yards at N.O.
(10/4/97) William White for 18 yards vs. Car.
(10/11/97) Antonio Edwards for two yards at NYG
(11/8/98) Chuck Smith for 71 yards at N.E.
(11/15/98)Jessie Tuggle for one yard vs. S.F.
(11/3/02) Patrick Kerney for four yards vs. Bal.
(10/26/04)Brady Smith for zero yards vs. Stl.
(10/16/05) DeAngelo Hall for 66 yards at N.O.
(10/24/05)Chauncey Davis for 24 yards vs. NYJ
(10/7/07) DeAngelo Hall for 56 yards at Ten.
(12/21/08) ^A Justin Blalock rec. in end zone at Min.
(11/2/09) Kroy Biermann for four yards at N.O.
(12/27/09) Lawrence Sidbury for 11 yards vs. Buf.
(12/19/10)Jonathan Babineaux in endzone at Sea.
(12/15/11)
(11/18/12) Jonathan Babineaux for 15 yards vs. Az.
(10/20/13) Thomas Decoud for 30 yards vs. TB
(12/21/14)Osi Umenyiora for 86 yards at N.O.
(1.2, 2.,,

(10/4/15)	Desmond Trufant for 24 yards vs. Hou
(10/4/15)	Nate Stupar for 84 yards vs. Hou
(10/23/16)	Adrian Clayborn for 5 yards vs. S.D.
(12/11/16)	Vic Beasley Jr. 21 yards vs. L.A.
(9/17/17)	Desmond Trufant 15 yards vs. G.B.
(11/20/17)	Adrian Clayborn 10 yards vs. Sea.
(12/2/18)	Vic Beasley 74 yards vs. Bal.

^{*} Ball was fumbled by teammate and picked up and run back for a touchdown.

ALL-TIME INTERCEPTIONS FOR A TOUCHDOWN

(12/4/66)	Bobby Riggle for 62 yards at Min.
	Lee Calland for 77 yards at Bal.
'	Tommy Nobis for 41 yards vs. Min.
	Ken Reaves for 90 yards at LA Rams
	Jimmy Burson for 73 yards vs. S.F.
	Don Hansen for 40 yards at Cle.
,	Tommy Nobis for 29 yards vs. LA Rams
	Tom Hayes for 65 yards at N.O.
	Tom Hayes for 38 yards vs. Stl.
	Ray Brown for 59 yards at NYG
	Ray Brown for 41 yards vs. Den.
	Rolland Lawrence for 87 yards at Oak.
	Robert Pennywell for 20 yards vs. Det.
	Rick Byas for 72 yards at N.O.
	James Mayberry for six yards at N.O.
(12/16/79)	Robert Pennywell for 39 yards vs. S.F.
(9/13/81)	Fulton Kuykendall for 20 yards at G.B.
(9/20/81)	Tom Pridemore for 101 yards vs. S.F.
(11/23/81)	Buddy Curry for 35 yards vs. Min.
	Bob Glazebrook for 35 yards vs. Min.
(11/27/83)	Kenny Johnson (2) for 26 & 31 yds vs G.B.
(9/23/84)	Jeff Jackson for 35 yards vs. Hou.
(9/22/85)	John Rade for 38 yards vs. Den.
(9/21/86)	Bobby Butler for 33 yards at Dal.
(11/16/86)	Joel Williams for 14 yards vs. Chi.
	Robert Moore for 47 yards at S.F.
(9/9/90)	Deion Sanders for 82 yards vs. Hou.
	Scott Case for 36 yards vs. LA Rams
(12/30/90)	Deion Sanders for 61 yards vs. Dal.
	Deion Sanders for 55 yards vs. Sea.
	Darnell Walker for 44 yards vs. L.A.
	Alton Montgomery for 71 yards vs. Det.
	Jessie Tuggle for 27 yards at Arz.
	Eugene Robinson for 25 yards vs. N.O.
	Ronnie Bradford for 11 yards vs. Mia.
	Ray Buchanan 52 yards vs. N.O.
	Ashley Ambrose for 36 yards vs. S.F.
	Tim Dwight for 70 yards at Phi.
,	Keion Carpenter for 41 yards at Car.
	Tod McBride for 15 yards at N.O.
	Kevin Mathis for 32 yards in OT vs. Car.
(12/20/03)	Juran Bolden for 41 yards at T.B.

[^] Ball was fumbled by teammate in end zone and recovered for a touchdown.

ALL-TIME LIST

(10/3/04)Kevin Mathis for 35 yards at Car.
(10/31/04) Kevin Mathis for 66 yards at Den.
(12/12/04)Rod Coleman for 39 yards vs. Oak.
(1/2/05) DeAngelo Hall for 48 yards at Sea.
(9/21/08)
(11/9/08) Chevis Jackson 95 yards vs. N.O.
(11/8/09)
(10/10/10) Kroy Biermann 31 yards at Cle.
(12/27/10)Chauncey Davis 26 yards vs. N.O.
(09/11/11) Kroy Beirmann 50 yards at Chi.
(01/01/12) Curtis Lofton 26 yards vs. T.B.
(10/14/12) Asante Samuel 79 yards vs. OAK
(9/15/13) Osi Umenyiora for 68 yards vs. STL
(12/8/13) Sean Weatherspoon for 71 yards at GB
(9/18/14) Kemal Ishmael for 23 yards vs T.B.
(10/11/15)Robert Alford for 59 yards vs Was.
(9/26/16) Deion Jones for 90 yards vs. N.O.
(10/2/16) Robert Alford for 30 yards vs. Car
(12/11/16) Deion Jones for 33 yards at L.A.
(2/5/17) Robert Alford for 82 yards vs. N.E.^
(12/16/18)Deion Jones for 41 yards vs. Ari.
(12/30/19) Deion Jones for 27 yards at T.B.
(11/29/20) Deion Jones for 67 yards vs. L.V.

ALL-TIME 2-POINT CONVERSIONS

* 1982 NFC Playoffs | ^ Super Bowl LI

(10/2/94)	.Terance Mathis at LA Rams
(10/27/94)	Terance Mathis vs. Phi.
(12/18/94)	Andre Rison at G.B.
(10/1/95)	Terance Mathis vs. N.E.
(11/5/95)	Terance Mathis vs. Det.
(9/17/99)	Terance Mathis at N.O.
(9/22/96)	Terance Mathis vs. Phi.
(11/29/98)	Jamal Anderson at Stl.
(10/15/00)	Jamal Anderson at Stl.
(10/14/01)	Shawn Jefferson vs. S.F.
(9/18/05)	Alge Crumpler at Sea.
(10/9/05)	
(11/13/05)	
(1/1/06)	
(12/7/08)	
(10/24/10)	,
(11/17/13)	,
(11/9/14)	
(9/27/15)	
(9/11/16)	
(9/18/16)	,
(9/23/18)	·
(9/23/18)	
(10/6/19)	
(10/27/19)	•
(10/25/20)	Calvin Ridley vs. Det.

ALL-TIME BLOCKED PUNT FOR TOUCHDOWN

(12/7/69) Ron Acks rec. in the end zone vs. N.O.

(10/3/71)	Tom Hayes for 20 yards at Det.
(10/10/71)	Tom Hayes for 25 yards vs. Stl.
(9/3/78) Tom Mc	riarty rec. in end zone vs. Hou.
(10/21/79) Rollar	d Lawrence for 41 yards at S.F.
(10/5/80)	Frank Reed for 16 yards vs. Det.
(10/14/90) Bo	obby Butler for 62 yards vs. S.F.
(1/4/03) Artie Uln	ner for 1 yd at G.B. in NFC W.C.

ALL-TIME BLOCKED FIELD GOAL FOR TOUCHDOWN.

(10/12/95)	Kevin Ross for 83 yards at Stl.
(10/16/05)) Demorrio Williams for 59 yards at N.O.

ALL-TIME KICKOFF RETURN FOR TOUCHDOWN

(9/17/67) Ron Smith for 99 yards (11/16/69)	
(12/17/78) Dennis Pearson for 100 yards	
(10/20/85)Cliff Austin for 94 yards v	
(12/20/87) Sylvester Stamps for 97 yards	vs. S.F.
(12/30/90) Keith Jones for 76 yards	vs. Dal.
(10/13/91)Deion Sanders for 100 yards	vs. S.F.
(10/13/92) Deion Sanders for 99 yards	at Was.
(11/21/92) Deion Sanders for 73 yards	at Buf.
(9/27/93)Tony Smith for 97 yards	vs. Pitt.
(11/30/97) Byron Hanspard for 93 yards	at Sea.
(12/7/97) Byron Hanspard for 99 yards	at S.D.
(10/4/98) Tim Dwight for 93 yards	vs. Car.
(9/10/00) Darrick Vaughn for 100 yards	at Den.
(10/15/00) Darrick Vaughn for 96 yards	s at Stl.
(12/17/00) Darrick Vaughn for 88 yards	at N.O.
(1/6/02) Darrick Vaughn for 96 yards	s at Stl.
(12/15/02) Allen Rossum for 91 yards v	vs. Sea.
(12/5/10) Eric Weems for 102 yards	at T.B.
(1/15/11)* Eric Weems for 102 yards	vs. G.B.

^{* 2010} Divisional Round Playoff Game

ALL-TIME PUNT RETURN FOR TOUCHDOWN

(10/25/70) Tom McCauley for 77 yards vs. N.O. (12/20/70) John Mallory for 75 yards vs. Min. (9/29/74) Gerald Tinker for 72 yards vs. N.O. (10/23/83) Billy Johnson for 71 yards at NYJ (9/10/89) Deion Sanders for 68 yds. vs. LA Rams (10/28/90) Deion Sanders for 79 yards vs. Cin. (10/12/95) Eric Metcalf for 66 yards at Stl. (12/12/99) Winslow Oliver for 58 yards at S.F. (1/3/00) Tim Dwight for 70 yards vs. S.F. (10/1/00) Tim Dwight for 70 yards at Phi.
(11/23/03)Allen Rossum for 59 yards vs. Tenn.
(10/24/04) Allen Rossum for 75 yards at K.C.
(11/23/08) Harry Douglas for 61 yards vs. Car.
(1/2/11) Eric Weems for 55 yards vs. Car.
(9/18/14)Devin Hester for 62 yards vs T.B.
(11/17/19) Kenjon Barner for 78 yards at Car.

RUSHING YARDAGE	132 .
220 Michael Turner vs. Det., 22 att (9/7/08)	132 .
208 Michael Turner vs. Stl., 25 att (12/28/08)	132 .
202 Gerald Riggs vs. N.O., 35 att (9/2/84)	131 .
197	131 .
192 Erric Pegram vs. S.F., 27 att (9/19/93)	131 .
188Jamal Anderson at Stl., 31 att (11/29/98)	129 .
180 Erric Pegram at Cin., 37 att (1/2/26/93)	129 .
178Warrick Dunn at NYG., 25 att (11/9/03)	129 .
173Michael Vick at Min., 10 att (12/1/02)	129 .
	129 .
172	129 .
172 Jamal Anderson vs. Stl., 22 att (11/1/98)	128 .
172 Gerald Riggs vs. Mia., 33 att (11/30/88)	127 .
167	127 .
166	127 .
166	127 .
162	126 .
162 Jamal Anderson vs. Stl., 20 att (11/2/97)	126 .
162 Steve Broussard vs. Was., 26 att (12/19/93)	126 .
161 William Andrews vs. Mia., 21 att (12/10/83)	125.
161 Dave Hampton vs. L.A., 29 att (10/1/72)	125.
158 Gerald Riggs vs. N.O., 39 att (12/22/85)	124.
158William Andrews vs. Buf, 28 att (12/17/83)	123 .
155Warrick Dunn vs. NYJ, 24 att (10/24/05)	123.
155 Mike Rozier vs. Dal., 21 att (12/30/90)	123 .
153 D. Freeman vs. Was., 27 att (12/30/90)	123 .
152	123 .
152 Michael Turner vs. T.B., 32 att (12/14/08)	122.
152 Jamal Anderson at Arz., 33 att (12/21/97)	122.
151 Michael Turner at N.O., 20 att (11/2/09)	121 .
150 William Andrews vs. Phi., 25 att (10/2/83)	121 .
150	121 .
148	121 .
148 Jamal Anderson at N.O., 27 att (12/13/98)	120.
147 Jason Snelling at T.B., 25 att (1/3/10)	120.
147 Jamal Anderson at Det., 30 att (12/20/98)	120.
146 Warrick Dunn vs. NYG, 14 att (10/15/06)	120.
145 Tevin Coleman vs. Arz., 11 att (12/16/18)	119 .
145 Lynn Cain vs. LA Rams 35 att (10/7/84)	119 .
142 Warrick Dunn at N.O., 23 att (10/27/02)	119 .
141 Devonta Freeman at Dal, 30 att (9/27/15)	119 .
141 Michael Vick vs. Car., 14 att (12/7/03)	117 .
141	117 .
140 Michael Turner at Cle., 19 att (10/10/10)	117 .
139 Devonta Freeman vs. S.F., 20 att (12/18/16)	117 .
139 Michael Turner at Car., 27 att (10/16/11)	117 .
139 Michael Turner at Oak. 30 att (11/2/08)	116 .
139 Gerald Riggs vs. Sea., 23 att (10/13/85)	
136Gerald Riggs vs. S.F., 28 att (9/30/84)	115 .
136 Gerald Riggs vs. Ind., 30 att (12/7/86)	115 .
135 Dave Hampton vs. Stl., 23 att (9/21/75)	115 .
134Warrick Dunn vs. T.B., 21 att (9/17/06)	115 .
134 Warrick Dunn vs. Car., 28 att (12/18/04)	115 .
134 Gerald Riggs vs. Was., 27 att (11/5/84)	115 .
122 Carald Diagons CF 20 att (12/2/04)	115 .

132 Warrick Dunn at Sea., 25 att (1/2/04)
132 Warrick Dunn vs. Det., 30 att (12/22/02)
132 Jamal Anderson vs. N.O., 25 att (10/18/98)
131 Michael Turner at Stl., 28 att (11/21/10)
131
131
129
129 Warrick Dunn at Pitt., 20 att (11/10/02)
129
129 William Andrews vs. G.B., 20 att (11/27/83)
129 Haskel Stanback vs. N.O., 22 att (12/18/77)
129
128 Erric Pegram at LA Rams, 27 att (11/14/93)
127 Michael Vick vs. T.B., 14 att (9/17/06)
127 Gerald Riggs vs. Was., 22 att (11/3/85)
127
127 Jim Butler vs. S.F., 17 att (10/4/70)
126 Devonta Freeman vs. L.A., 22 att (12/18/17)
126
126
125 William Andrews vs. N.E., 25 att (3/25/65)
125 John Settle vs. Den., 25 att (10/16/88)
124 William Andrews vs. N.E., 19 att (9/14/80)
123 Jamal Anderson at S.F., 13 att (9/27/98)
123 Erric Pegram at N.O., 34 att (10/24/93)
123
123 Lynn Cain vs. Min., 24 att (9/7/80)
123
122 Jamal Anderson vs. Ind., 30 att (12/6/98)
122 Michael Turner at Det., 27 att (10/23/11)
121
121 Michael Turner vs. Cin., 23 att (10/24/10)
121
121 William Andrews vs. Phi., 24 att (9/10/79)
120 Michael Turner at S.D., 31 att (11/30/08)
120Craig Heyward vs. NYJ, 19 att (9/24/95)
120
120
119Jamal Anderson at Det., 25 att (11/12/00)
119
119 William Andrews vs. Rams, 21 att (10/11/81)
119
117 Michael Turner vs. Car., 24 att (11/23/08)
117 Warrick Dunn vs. Arz., 20 att (9/26/04)
117 Jamal Anderson vs. Car., 31 att (10/4/98)
117 Craig Heyward vs. Stl., 20 att (11/19/95)
117Junior Coffey vs. Cle., 17 att (10/30/66)
116 Devonta Freeman at Ten., 25 att (10/25/15)
115 Brian Hill at Car., 8 att (12/23/18)
115 Michael Vick at Den., 12 att (10/31/04)
115 William Andrews vs. Stl., 20 att (11/9/80)
115
115 Gerald Riggs vs. S.F., 19 att (9/18/88)
115 John Settle vs. Sea., 21 att (10/2/88)
115 Mike Rozier vs. T.B., 23 att (12/2/90)
114 Michael Turner vs. Phi., 21 att (9/18/11)
114 Michael Turner at N.O., 30 att (9/26/10)

114 Jim Butler vs. N.O., 20 att (10/24/71)
113 Gerald Riggs vs. Hou., 21 att (10/25/87)
112 Michael Turner at Car., 28 att (12/12/10)
112 Gerald Riggs vs. Cin., 23 att (11/15/87)
112
111 Michael Turner at Car., 9 att (11/15/09)
111
111 William Andrews vs. Was., 24 att (11/30/80)
111 Gerald Riggs vs. Stl., 29 att (9/14/86)
110 Michael Turner vs. G.B., 23 att (11/28/10)
110 Jamal Anderson vs. NYG, 29 att (10/11/98)
110
109Michael Vick vs. Stl., 12 att (9/19/04)
109Jamal Anderson vs. Car., 22 att (11/3/96)
109Gerald Riggs vs. Dal., 25 att (9/21/86)
108Jamal Anderson at Car., 14 att (9/1/96)
108 William Andrews vs. S.F., 24 att (12/19/82)
108 Gerald Riggs vs. Stl., 29 att (9/14/86)
107 Tevin Coleman vs. Car., 16 att (9/16/18)
107 Michael Turner vs. T.B., 24 att (11/7/10)
107 Jerious Norwood at Was., 9 att (12/3/06)
107 Jamal Anderson vs. K.C., 28 att (12/24/00)
107 Sonny Collins vs. S.F., 31 att (11/14/76)
106 Devonta Freeman vs. Det., 21 att (9/24/17)
106 Jerious Norwood vs. Arz., 6 att (10/1/06)
106 Dave Hampton vs. Den., 26 att (11/23/75)
105 Michael Turner vs. Car., 28 att (9/20/09)
105
104Michael Turner vs. K.C., 23 att (9/21/08)
104Jamal Anderson at N.E., 32 att (11/8/98)
104Michael Vick at NYG, 15 att (11/21/04)
104Bubba Bean vs. Rams, 17 att (11/19/79)
104 Cliff Austin vs. N.O., 27 att (9/7/86)
104Steve Broussard vs. S.F., 10 att (10/13/91)
104Dave Hampton vs. N.O., 19 att (9/16/73)
103 Michael Turner vs. Car., 13 att (9/30/12)
103 Warrick Dunn vs. Oak., 25 att (12/12/04)
103Jamal Anderson vs. Mia., 18 att (12/27/98)
103 Jamal Anderson at Det., 16 att (10/6/96)
103 Art Malone vs. Rams, 18 att (10/1/72)
102Michael Turner vs. Dal., 20 att (11/4/12)
102Byron Hanspard vs Arz., 26 att (12/26/99)
102 Craig Heyward at N.O., 25 att (9/17/95)
102 Lynn Cain vs. Det., 21 att (10/5/80)
102John Settle vs. N.O., 10 att (9/11/88)
102 Mike Rozier vs. Rams, 21 att (12/23/90)
101 Michael Vick vs. Arz., 11 att (10/1/06)
101
101 William Andrews vs. Phi., 18 att (12/7/80)
101
101
101
101
100
100
100Michael Turner at Chi., 10 att (9/11/11)
100
100 vvairiok Duilli at 14.0., 22 att (10/10/05)

100	T. J. Duckett at Car., 14 att (9/28/030
100	. Jamal Anderson vs. S.F., 31 att (11/15/98)
100	Sonny Collins vs. Sea., 17 att (11/7/76)
100	William Andrews vs. S.F., 21 att (9/28/80)
100	Warrick Dunn vs. S.F., 27 att (11/4/07)

RECEIVING YARDAGE

300 Julio Jones vs. Car., 12 rec (10/02/16)
259 Julio Jones at G.B., 11 rec (12/8/14)
253Julio Jones at T.B., 12 rec (11/26/17)
210 Roddy White at S.F., 8 rec (10/11/09)
201 Roddy White vs. Cin., 11 rec (10/24/10)
198Terance Mathis at N.O., 6 rec (12/13/98)
193 Andre Rison at Det., 14 rec (9/4/94)
193Alfred Jackson vs. S.F., 11 rec (12/2/84)
190 Michael Haynes vs. Was., 6 rec (12/17/89)
190 Ken Burrow vs. Det., 6 rec (10/3/71)
190
189Julio Jones vs Ari., 10 rec (11/30/14)
187 Michael Haynes vs. N.O., 6 rec (11/24/91)
184 Terance Mathis vs. Rams, 10 rec (11/19/95)
182 Julio Jones vs. STL 11 rec (9/15/13)
182 Quentin McCord vs. Det., 7 rec (12/22/02)
182 Michael Haynes vs. N.O., 7 rec (9/12/93)
179 Alfred Jenkins vs. N.O., 5 rec (11/1/81)
178 Julio Jones vs. Car, 9 rec (12/27/15)
177
174 Julio Jones vs. S.D., 9 rec (20/23/16)
173 Julio Jones vs. Cin., 9 rec (9/30/18)
173 Bert Emanuel vs. Rams, 9 rec (12/15/96)
172 Andre Rison vs. S.F., 9 rec (10/14/90)
169 Julio Jones at Phi. 10 rec (9/6/18)
169 Roddy White vs. Car., 8 rec (9/30/12)
169 Stacey Bailey vs. Dal., 4 rec (9/25/88)
168 Peerless Price vs. Min., 12 rec (10/5/03)
166Julio Jones vs. Jax., 10 rec (12/22/19)
166Terance Mathis at Pitt., 12 rec (10/25/99)
164 Julio Jones at Car., 12 rec (9/27/15)
164Roddy White at N.O., 10 rec (12/7/08)
164Ken Burrow vs. S.F., 5 rec (10/28/73)
163
163 Terance Mathis at Den., 8 rec (11/20/94)
162
162
161 Andre Rison vs. Rams, 5 rec (10/21/90)
161
160 Julio Jones vs. Ind., 9 rec (11/22/15) 159 Stacey Bailey vs. Was., 9 rec (12/4/83)
158
157
155 Eric Metcalf at N.O., 11 rec (9/17/95)
154Andre Rison vs. N.O., 10 rec (10/7/90)
153Roddy White at Det., 8 rec (12/22/12)
153
153
152 Julio Jones vs. Sea. 10 rec (10/27/19)

152	129
149Julio Jones at N.O. 7 rec (12/24/17)	129
149	128 Julio Jones at Ind. 8 rec (9/22/19)
149 Tony Gonzalez vs. NE 12 rec (9/29/13)	128 Julio Jones at N.O., 8 rec (12/26/11)
148 Shawn Jefferson vs. S.F., 7 rec (9/3/00)	128 Terance Mathis at S.F., 7 rec (12/4/94)
148 Wallace Francis vs. S.F., 4 rec (12/14/80)	128 George Thomas vs. Min., 7 rec (9/8/91)
148Michael Haynes vs. Dal., 5 rec (12/22/91)	128
147 Julio Jones at N.O. 11 rec (11/22/18)	127 Roddy White at N.O., 11 rec (12/26/11)
147 Julio Jones at T.B. 6 rec (11/25/12)	127 Julio Jones at Sea., 11 rec (10/2/11)
147 Andre Rison vs. T.B., 11 rec (12/31/93)	127 Roddy White vs. Car., 7 rec (9/23/07)
147 Alfred Jenkins vs. S.F., 7 rec (12/14/75)	126 Shawn Collins vs. G.B., 5 rec (10/1/89)
147 Roddy White vs. Ten., 7 rec (11/20/11)	125
146 Calvin Ridley vs. N.O. 7 rec (9/23/18)	124
146Roddy White at Stl., 10 rec (12/2/07)	124 Terance Mathis vs. Phi., 10 rec (11/27/94)
146	124
144Julio Jones vs. TB, 10 rec (10/14/18)	123 Roddy White vs. Arz., 8 rec (11/18/12)
144	123Julio Jones at Phi, 5 rec (10/28/12)
143Roddy White at Buf., 10 rec (12/1/13)	123
143	123Terance Mathis at Car., 4 rec (9/1/96)
141	123 Terance Mathis vs. K.C., 13 rec (9/18/94)
141	123
141 Roddy White at Arz., 12 rec (12/23/07)	123
140	122
140	122 Eric Metcalf at Cin., 9 rec (11/24/96)
140 Stacey Bailey vs. Phi., 8 rec (12/16/84)	122 Alfred Jenkins vs. Rams, 7 rec (11/5/72)
139 Julio Jones at Sea, 7 rec (10/16/16)	121 Julio Jones at Wsh., 7 rec (11/4/18)
139 Roddy White vs. Buf., 8 rec (12/27/09)	121
138 Julio Jones at TB., 9 rec (12/30/18)	121 Bert Emanuel at T.B., 9 rec (10/22/95)
138 Roddy White vs. Bal., 12 rec (11/11/10)	120
138Wallace Francis vs. Den., 8 rec (9/16/79)	120 Wes Chesson vs. Rams, 7 rec (11/5/72)
137 Julio Jones at Car., 7 rec (10/29/20)	120 Paul Flatley vs. Phi., 4 rec (12/14/69)
137 Julio Jones at Min., 8 rec (10/18/20)	120 Roddy White vs. Min., 10 rec (11/27/11)
137 Julio Jones at S.F., 10 rec (11/8/15)	119 Julio Jones at T.B., 8 rec (11/9/14)
136Calvin Ridley vs. Car., 8 rec (10/11/20)	119 Roddy White vs. K.C., 5 rec (9/21/08)
136 Bert Emanuel vs. Arz., 4 rec (12/24/94)	119
136 Billy Johnson vs. Raid., 6 rec (12/1/85)	118 Julio Jones vs. Dal. 6 rec (11/18/18)
136	118 Julio Jones at Car, 6 rec (11/5/17)
136 Alfred Jenkins vs. Mia., 4 rec (9/21/80)	118 Julio Jones at Jax, 9 rec (12/20/15)
135Julio Jones at Phi, 135 rec (11/13/16)	118 Roddy White vs. Dal. 7 rec (11/4/12)
135 Julio Jones at NYG, 13 rec (9/20/15)	118
135 Roddy White vs. Jax., 10 rec (12/15/11)	118
134 Julio Jones at S.F., 13 rec (12/15/19)	117 Austin Hooper at Ari. 8 rec (10/13/19)
134	117 Roddy White at Car., 9 rec (12/9/12)
134	117 Alge Crumpler vs. Pitt., 4 rec (10/22/06)
133	117 Terance Mathis at N.E., 8 rec (11/8/98)
132 Tevin Coleman at Den., 4 rec (10/09/16)	117 Junior Miller vs. N.E., 8 rec (9/14/80
132	116
132	116 Julio Jones vs N.O., 7 rec (9/7/14)
131 Harry Douglas vs Pit., 10 rec (12/14/14)	116 Tony Martin vs. N.O., 7 rec (10/18/98)
131 Julio Jones at Ind., 3 rec (11/6/11)	116 Bert Emanuel vs. Min., 9 rec (9/8/96)
131 Shawn Jefferson at Pitt., 9 rec (11/10/02)	116
131 Alfred Jenkins vs. N.O., 7 rec (9/2/79)	115 Julio Jones at Mia, 9 rec (9/22/13)
130 Calvin Ridley at K.C., 5 rec (12/27/20)	115 Julio Jones at T.B., 6 rec (9/25/11)
130Calvin Ridley vs. Sea., 9 rec (9/13/20)	115 Aubrey Matthews vs. Stl., 7 rec (11/29/87)
130 Austin Hooper vs. Ten. 9 rec (9/29/19)	114
130 Terance Mathis at S.F., 7 rec (9/27/98)	114 Roddy White at N.O., 7 rec (11/11/12)
129 Julio Jones vs. Dal., 5 rec (11/4/12)	114 Brian Finneran at Min., 5 rec (12/1/02)

113 Julio Jones vs. K.C., 7 rec (12/4/16)
113 Roddy White at Phi., 8 rec (10/21/08)
113 Alfred Jackson vs. S.F., 4 rec (11/22/78)
113 Michael Haynes vs. T.B., 5 rec (12/13/92)
113 Paul Flatley vs. Rams, 6 rec (9/28/69)
112 Roddy White at S.D., 6 rec (11/30/08)
112 Roddy White vs. Chi., 9 rec (10/12/08)
112
112
111
111 Julio Jones vs. T.B., 8 rec (11/03/16)
111Roddy White at Pitt., 13 rec (9/12/10)
111 Jim Mitchell vs. N.O., 7 rec (9/16/73)
110 Calvin Ridley vs. Chi., 5 rec (9/27/20)
110 Tony Gonzalez at N.O., 8 rec (9/26/10)
110 Roddy White at N.O., 8 rec (10/21/07)
110 Billy Johnson vs. Den., 7 rec (9/22/85)
110
110 Lynn Cain vs. Oak., 6 rec (10/24/79)
110 Charlie Brown vs. T.B., 7 rec (9/28/86)
110 Michael Haynes vs. Rams, 4 rec (10/27/91)
109Calvin Ridley at Dal., 7 rec (9/20/20)
109 Shawn Jefferson at Oak., 7 rec (11/26/00)
109Tony Martin at N.O., 8 rec (12/13/98)
109 Bert Emanuel at Rams, 4 rec (11/10/96)
109
109Milton Barney vs. Rams, 6 rec (10/18/87)
109Alfred Jackson vs. Pitt., 5 rec (11/15/81)
109 Jim Mitchell vs. Rams, 7 rec (12/1/74)
108
108Julio Jones at Ari. 8 rec (10/13/19)
108Julio Jones vs. GB 5 rec (9/17/17)
108Julio Jones vs. NE 6 rec (9/29/13)
108Julio Jones at K.C. 6 rec (9/9/12)
108 Roddy White at N.O., 4 rec (11/2/09)
108Roddy White vs. T.B., 4 rec (11/20/05)
108 Maurice Smith at Arz., 2 rec (9/30/01)
108Bert Emanuel vs. Stl., 6 rec (11/2/97)
108 Wallace Francis vs. Rams, 10 rec (12/9/79)
108Arthur Cox vs. NYJ, 4 rec (11/9/86)
107
107
107
107 Andre Rison vs. S.F., 6 rec (12/11/93)
107 Drew Hill vs. Rams, 8 rec (12/27/92)
107 Billy Ryckman vs. Chi., 8 rec (11/19/78)
106 Julio Jones vs. Phi. 5 rec (9/15/19)
106 Julio Jones at G.B., 8 rec (12/9/18)
106 Julio Jones at Oak., 5 rec (9/18/16)
106 Andre Rison vs. Det., 6 rec (9/5/93)
106 Stacey Bailey vs. Phi., 7 rec (10/2/83)
106 Stacey Bailey vs. Rams, 6 rec (10/16/83)
106William Andrews vs. Den., 3 rec (12/5/82)
106 Alfred Jenkins vs. Oak., 4 rec (11/30/75)
106 Alfred Jenkins vs. Den., 6 rec (11/23/75)
106John Settle vs. S.D., 10 rec (11/13/88)
106 Eric Metcalf at T.B., 4 rec (10/22/95)
105 Calvin Ridley vs. Phi. 8 rec (9/15/19)
, , , , , , , , , , , , , , , , , , , ,

105Julio Jones at N.Y.G., 11 rec (10/5/14)
105Tony Martin vs. Mia., 3 rec (12/27/98)
105 Floyd Dixon vs. Was., 5 rec (9/20/87)
105Alfred Jenkins vs. NYG, 6 rec (11/11/79)
105Harmon Wages vs. N.O., 3 rec (12/7/69)
105 Michael Haynes vs. Was., 2 rec (11/10/91)
105 Mike Pritchard vs. Dal., 9 rec (12/21/92)
104 Julio Jones vs NYG, 9 rec (10/22/18)
104 Roddy White vs Car., 8 rec (12/28/14)
104 Julio Jones at Car., 3 rec (12/11/11)
104 Roddy White vs. S.F., 7 rec (10/3/10)
104 Roddy White vs. Phi., 9 rec (12/6/09)
104Roddy White vs. Ind., 6 rec (11/22/07)
104 Roddy White vs. Dal., 3 rec (12/16/06)
104Alge Crumpler vs. Det., 4 rec (11/24/05)
104Brian Finneran at Car., 5 rec (11/24/02)
104 Bert Emanuel at N.O., 6 rec (9/17/95)
104 Bert Emanuel vs. Det., 7 rec (11/5/95)
104Billy Johnson vs. S.F., 6 rec (11/20/83)
103Olamide Zaccheaus vs. Den. 4 rec (11/8/20)
103 L. Hankerson vs. Hou., 6 rec (10/4/15)
103 Jacob Tamme vs. T.B., 10 rec (11/1/15)
103 Brian Finneran vs. N.E., 5 rec (10/9/05)
103Alge Crumpler vs. N.O., 4 rec (11/28/04)
102 Roddy White vs. Den., 8 rec (9/17/12)
102 Roddy White vs. Den., 5 rec (11/16/08)
102 Tim Dwight at Car., 5 rec (11/28/99)
102 Terance Mathis at Car., 8 rec (12/17/95)
102 Stacey Bailey vs. Min., 4 rec (9/16/84)
102Alfred Jenkins vs. N.O., 4 rec (11/2/75)
102 Alfred Jenkins vs. Hou., 5 rec (11/28/76)
102 Alfred Jenkins vs. Stl., 5 rec (12/17/78)
101Roddy White at Cle., 5 rec (10/10/10)
101Terance Mathis at Dal., 5 rec (10/20/96)
101
101 Alfred Jenkins vs. G.B., 6 rec (12/12/76)
101
101
100 Roddy White at Bal., 9 rec (10/19/14)
100Tony Gonzalez at Hou., 7 rec (12/4/11)
100 Trevor Gaylor vs. N.O., 3 rec (11/17/02)
100Tony Martin vs. Chi., 6 rec (11/22/98)
100 Bert Emanuel at Buf., 6 rec (11/12/95)
100 Andre Rison vs. Cle., 6 rec (12/16/90)
100 Andre Rison vs. Mia., 7 rec (10/11/92)
, ,

PASSING YARDAGE

503Matt Ryan vs. Car., 28-of-37 (10/02/16)
460 Matt Schaub vs. Sea., 39-of-52 (10/27/19)
450 Matt Ryan vs. Sea., 37-of-54 (9/13/20)
448Matt Ryan vs. NE, 31-of-43 (9/7/14)
431 Chris Chandler vs. Buf., 28-of-40 (12/23/01)
421 Matt Ryan vs. NE, 34-of-54 (9/29/13)
419 Matt Ryan vs. Cin, 29-of-39 (9/20/18)
416 Steve Bartkowski vs. Pitt., 33-of-50 (11/15/81)
411 Matt Ryan at N.O., 34-of-52 (11/11/12)
397 Matt Ryan vs. Ten., 35-of-53 (9/29/19)

397 Matt Ryan vs. T.B., 37-of-45 (11/1/15)	329 Matt Ryan at S.F., 22-of-32 (10/11/09)
396 Matt Ryan Oak., 23-of-34 (9/18/16)	328 Jeff George at N.O., 29-of-49 (11/13/94)
386 Jeff George at N.O., 27-of-39 (9/17/95)	326 Steve Bartkowski vs. Den., 20-of-29 (9/16/79)
384 Matt Ryan vs. Jax., 32-of-45 (12/22/19)	325 Chris Miller vs. Dal., 19-of-39 (12/22/91)
379 Matt Ryan vs. NYG, 31-of-39 (10/22/18)	324
378Matt Ryan at T.B., 31-of-44 (12/30/18)	322
378Steve Bartkowski vs. Stl., 31-of-47 (11/9/80)	321Matt Ryan at Chi., 21-of-30 (9/10/17)
377 Matt Ryan at N.O., 35-of-47 (11/22/18)	320 Matt Ryan vs. Phi., 27-of-43 (9/15/19)
375 Matt Ryan vs. NE, 24-of-39 (12/8/14)	320Matt Ryan at Car., 22-of-38 (12/11/11)
375 Steve Bartkowski vs. Raid., 36-of-54 (9/19/82)	319 Matt Ryan vs. NYJ, 36-of-45 (10/7/13)
374 Matt Ryan vs. N.O., 26-of-35 (9/23/18)	319
374Matt Ryan vs. Stl, 33-of-43 (9/15/13)	317 Matt Ryan vs. T.B., 26-of-35 (11/26/17)
374Wade Wilson vs. Rams, 31-of-47 (12/27/92)	317 Matt Ryan vs. Car, 28-of-45 (12/31/17)
373 Matt Ryan at N.O., 34-of-52 (12/26/11)	317 Bobby Hebert vs. Hou., 30-of-52 (12/5/93)
371Matt Ryan at Min., 30-of-40 (10/18/20)	316 Matt Ryan vs. NE, 29-of-45 (10/5/14)
371 Steve Bartkowski vs. Hou., 18-of-25 (11/29/81)	316 Matt Ryan vs. Ten., 22-of-32 (11/20/11)
369 Matt Ryan at Car., 25-of-40 (9/30/12)	316 Matt Ryan vs. Bal., 32-of-50 (11/11/10)
366 Steve Bartkowski vs. Det. 24-of-34 (9/18/83)	315Matt Ryan at N.O., 24-of-33 (12/7/08)
366 Chris Miller vs. N.O., 23-of-44 (10/7/90)	315Chris Chandler at Car., 24-of-42 (11/28/99)
364 Jeff George vs. Phi., 26-of-46 (11/27/94)	315 Chris Redman at Arz., 28-of-42 (12/23/07)
363 Matt Ryan at NYG, 30-of-46 (9/20/15)	315Bobby Hebert vs. Dal., 24-of-32 (11/21/93)
363 Bobby Hebert vs. Rams, 28-of-49 (12/15/96)	313 Matt Ryan at T.B., 30-of-51 (12/29/19)
362 Jeff George vs. Det., 31-of-40 (11/5/95)	313Matt Ryan vs. Car., 20-of-34 (12/8/19)
361 Matt Ryan vs. NE, 30-of-41 (11/30/14)	313
361 J. Harrington vs. Car., 31-of-44 (9/23/07)	313 Steve Bartkowski vs. NYJ, 25-of-36 (10/23/83)
356 Matt Ryan vs. T.B., 34-of-49 (12/20/20)	312Matt Ryan vs. N.O., 35-of-50 (11/28/19)
356 Matt Ryan at Ari., 30-of-36 (10/13/19)	312Steve Bartkowski vs. N.O., 22-of-38 (9/2/79)
355 Matt Ryan vs. T.B., 31-of-41 (10/14/18)	311 Matt Ryan at Buf, 28-of-47 (12/1/13)
353 Matt Ryan at T.B., 26-of-32 (11/25/12)	311 Steve Bartkowski vs. NYG, 24-of-28 (10/25/81)
352 Doug Johnson vs. Min., 28-of-40 (10/5/03)	310
352Chris Chandler at G.B., 29-of-50 (11/18/01)	310Jeff George at Car., 29-of-53 (12/17/95)
352Jeff George vs. Rams, 20-of-34 (11/19/95)	310
351	309 Bob Berry vs. Det., 13-of-23 (10/3/71)
351 Chris Miller vs. Chi., 30-of-48 (9/27/92)	306
350 Matt Ryan at Wash., 26-of-38 (11/4/18)	306 Michael Vick vs. T.B., 21-of-38 (11/20/05)
350Dave Archer vs. NYJ, 21-of-36 (11/9/86)	306
348Matt Ryan at SF, 37-of-48 (12/23/13)	305 Steve Bartkowski vs. S.F., 19-of-37 (12/14/75)
345	304 Matt Ryan at Ind., 29-of-34 (9/22/19)
345 Chris Chandler at N.O., 19-of-28 (12/13/98)	304
344 Matt Ryan T.B., 25-of-34 (11/03/16)	304
342 Matt Ryan at Car., 34-of-49 (12/9/12)	304 Bobby Hebert at Cin., 23-of-40 (11/24/96)
342 Matt Ryan vs. Dal., 24-of34 (11/4/12)	304
340Wade Wilson vs. Dal., 30-of-41 (12/21/92)	303 Chris Redman vs. N.O., 23-of-34 (12/13/09
340Chris Miller vs. Rams, 28-of-39 (10/8/89)	303Mike Moroski vs. G.B., 22-of-35 (11/27/83)
338 Matt Ryan vs. Det., 31-of-42 (10/25/20)	302
337 Michael Vick vs. Det., 20-of-38 (12/22/02)	301
337 Chris Miller vs. S.F., 25-of-41 (9/23/90)	301
335 Matt Ryan vs. Sea., 27-of-42 (10/16/16)	301
335 Erik Kramer vs. Rams, 27-of-46 (10/18/87)	301
334Matt Ryan vs. T.B., 27-of-39 (9/11/16)	301Steve Bartkowski vs. S.F., 28-of-39 (11/20/83)
334 Chris Miller vs. Det., 37-of-66 (12/24/89)	300
332 Steve Bartkowski vs. Mia., 18-of-36 (9/21/80)	300 Chris Miller vs. Min., 27–of–41 (9/8/91)
331 Matt Ryan vs. N.O., 27-of-36 (1/1/17)	
330Matt Ryan at Hou., 32-of-46 (10/6/19)	LONGEST PUNTS (65+ YARDS)
330Matt Ryan at Cle., 38-of-52 (11/11/18)	LUNUESI FUNIS (OST TAKUS)

75......Harold Alexander vs. Chi. (10/3/93)

330 Matt Ryan at T.B., 26-of-47 (9/25/11)

75John James vs. Oak. (11/30/75)
72John James vs. N.O. (9/16/73)
71
70 Michael Koenen at Car. (11/15/09)
70 Billy Lothridge vs. Cle. (10/27/68)
69 Matt Bosher at NYG (9/20/15)
68 Matt Bosher at Den. (10/9/16)
68Rick Donnelly vs. Was. (11/3/85)
68 Rick Donnelly vs. Phi. (10/5/86)
67 Michael Koenen at Sea. (9/18/05)
67 John James vs. N.O. (10/31/76)
66Matt Bosher vs. L.A. (12/11/16)
66Matt Bosher vs. N.O. (9/7/14)
65 Michael Koenen at Cin. (10/29/06)
65Rick Donnelly vs. Chi. (11/16/86)
65 Scott Fulhage vs. N.E. (10/15/89)

LONGEST RUNS FROM SCRIMMAGE (50+ YARDS)

SCHIMINIADE (SUT TANDS)
90tWarrick Dunn vs. NYG (10/15/06)
81t Michael Turner vs. T.B. (1/1/12)
78t Jerious Norwood vs. Arz. (10/1/06)
75 Devonta Freeman vs. N.O. (1/1/17)
77 Byron Hanspard vs. Oak. (9/14/97)
70Michael Turner vs. Stl. (12/28/08)
69t Jerious Norwood at Was. (12/3/06)
69t
67t
67Mike Rozier vs. Dal. (12/30/90)
66t Michael Turner at Det. (9/7/08)
66t
65
65 Ernie Wheelwright vs. Rams (9/11/66)
62John Settle vs. N.O. (9/11/88)
61Michael Turner vs. Phi (9/18/11)
60tJim Butler vs. Det. (12/8/68)
60t Bubba Bean vs. T.B. (11/4/79)
60Warrick Dunn vs. Arz. (9/26/04)
59Warrick Dunn at Buf. (9/25/05)
59t Warrick Dunn at Pitt. (11/10/02)
58t
58Michael Vick vs. Arz. (9/26/04)
58 Maurice Smith vs. N.E. (11/4/01)
57Byron Hanspard vs. Den. (9/28/97)
57 Gerald Riggs vs. N.O. (9/2/84)
56 Warrick Dunn at N.O. (10/27/02)
56Dave Hampton vs. Rams (10/1/72)
55 Tevin Coleman at Car. (12/24/16)
55Steven Jackson vs. Ari. (11/30/14)
55 Michael Turner at Cle. (10/10/10)
55T.J. Duckett vs. Min. (10/5/03)
$55t\ldots\ldots$ Haskel Stanback vs. Det. (9/23/79)
54 Warrick Dunn at N.O. (11/16/03)
53 Michael Turner at Chi. (9/11/11)
53Bob Christian at Car. (11/25/01)

53	Byron Hanspard vs. Phi. (12/14/97)
51	Michael Vick vs. N.O. (11/26/06)
50	Steven Jackson at NO (9/8/13)
50	Michael Turner at Det (10/23/11)
50	Gerald Riggs vs. K.C. (12/8/85)
50t	Steve Broussard vs. Cin. (10/28/90)

LONGEST PASS COMPLETIONS (75+ YARDS)

(/JT TANDO)
98t Bobby Hebert to Michael Haynes
vs. N.O. (10/12/93)
94t Chris Chandler to Jamal Anderson vs. Car (9/23/01)
93t Matt Ryan to Olamide Zaccheaus vs. Car (12/8/19)
90t Matt Ryan to Roddy White at S.F. (10/11/09)
89tChris Miller to Michael Haynes vs. Was (9/13/92)
88t Matt Ryan to Austin Hooper at Chi. (9/10/17)
88t Bob Berry to Harmon Wages vs N.O. (12/7/69)
86tDoug Johnson to Warrick Dunn vs. Ten. (11/23/03)
86t Steve Bartkowski to William Andrews
vs. Den. (12/5/82)
85tJeff George to Bert Emanuel vs. Arz. (12/24/94)
84
82t Randy Johnson to Ray Ogden vs. S.F. (12/10/67)
81t
81
81t
vs. S.F. (12/14/80)
80t
80t
80t Matt Ryan to Julio Jones at Ind (11/6/11)
80t Chris Miller to Michael Haynes vs. N.O. (11/24/91)
79t Matt Ryan to Julio Jones at G.B. (12/8/14)
79t Chris Chandler to Maurice Smith at Arz. (9/30/01)
78t Chris Chandler to Terance Mathis vs. S.F. (11/15/98)
75t Matt Ryan to Taylor Gabriel at Phi. (11/13/16)
76t Steve Bartkowski to Floyd Hodge vs. S.F. (9/25/83)
75t Matt Ryan to Calvin Ridley vs. N.O. (9/23/18)
75t Matt Ryan to Calvin Ridley at Car. (12/23/18)
75t Matt Ryan to Julio Jones vs. Car. (10/2/16)
75tMatt Ryan to Julio Jones at Car. (12/11/11)
75t Tom Moore to Tommy McDonald vs. Bal. (11/12/67)
75t Chris Miller to Andre Rison vs. S.F. (10/14/90)
75t Billy Joe Tolliver to Michael Haynes
vs. Was. (11/10/91)

LONGEST FIELD GOALS (50+ YARDS)

59 Matt Bryant vs. K.C. (12/4/16)
59 Morten Andersen vs. S.F. (12/24/95)
58Michael Koenen vs. N.E. (10/9/05)
57Matt Bryant at T.B. (12/18/17)
56Giorgio Tavecchio vs. NYG (10/22/18)
56Matt Bryant vs. Car. (12/31/17)
55 Matt Bryant vs. Cin. (9/30/18)

55 Matt Bryant vs. N.O. (11/29/12)
55 Matt Bryant vs. Oak. (10/14/12)
55Jay Feely, at Arz. (9/30/01)
55 Morten Andersen at N.O. (10/12/97)
55 Morten Andersen vs. N.O. (12/10/95)
54
54Younghoe Koo vs. L.V. (11/29/20)
54Matt Bryant vs. Chi. (10/12/14)
54
54 Morten Andersen at Dal. (10/20/96)
54Morten Andersen vs. N.E. (10/1/95)
54
54
54Norm Johnson vs. N.E. (11/29/92)
54Paul McFadden vs. Buf. (11/5/89)
53 Younghoe Koo vs. N.O. (12/6/20)
53 Matt Bryant vs. Dal. (11/18/18)
53Matt Bryant vs. GB. (9/17/17)
53Matt Bryant at Car. (11/5/17)
53 Matt Bryant vs. Car. (10/2/16)
53 Matt Bryant vs. Cle. (11/23/14)
53 Matt Bryant vs. Sea (11/10/13)
53 Matt Bryant at Wsh. (10/7/12)
53 Morten Andersen at NYJ (10/25/98)
53 Greg Davis vs. Phi. (11/18/90)
54 Shayne Graham at T.B. (12/6/15)
52Younghoe Koo vs. T.B. (12/20/20)
52 Younghoe Koo at N.O. (11/22/20)
52 Younghoe Koo vs. Den. (11/8/20)
52 Matt Bryant at Phi. (9/6/18)
52 Matt Bryant vs. N.O. (12/7/17)
52Matt Bryant vs. Chi. (10/12/14)
52 Matt Bryant vs. N.O. (9/7/14)
52 Matt Bryant at Mia (9/22/13)
52Jay Feely, at G.B. (9/8/02)
52Jay Feely, vs. Buf. (12/23/01)
52 Morten Andersen vs. S.F. (12/24/95)
52Norm Johnson vs. Mia. (10/11/92)
52 Greg Davis vs. G.B. (11/6/88)
52 Mick Luckhurst vs. Sea. (10/13/85)
52 Mick Luckhurst vs. Rams (10/7/84)
52 Nick Mike-Mayer vs. S.F. (10/28/73)
51
51 Matt Bryant at Car. (12/24/16)
51 Matt Bryant vs. N.O. (9/7/14)
51 Matt Bryant vs. Wsh (12/15/13)
51 Matt Bryant vs. Arz. (11/18/12)
51 Matt Bryant at N.O. (12/26/11)
50Younghoe Koo at Min. (10/18/20)
50 Matt Bryant vs. Dal. (11/12/17)
50 Matt Bryant vs. Mia. (10/15/17)
50 Matt Bryant vs. S.F. (12/18/16)
50 Matt Bryant vs. at T.B. (11/3/16)
50 Matt Bryant at N.O. (12/21/14)
50 Matt Bryant at G.B. (12/8/14)
50Matt Bryant at Sea (10/2/11)

LONGEST INTERCEPTION RETURNS (60+ YARDS)

101t
95t
90t Deion Jones at N.O. (9/26/16)
90tKen Reaves vs. LA Rams (10/20/68)
87t
85Aaron Beasley at S.F. (9/12/04)
82t Deion Sanders vs. Hou. (9/9/90)
81t Rolland Lawrence vs. S.D. (10/21/73)
79t
77t Lee Calland vs. Bal. (9/17/67)
74Vinnie Clark vs. T.B. (10/9/94)
73t Jimmy Burson vs. S.F. (12/15/68)
72t Rick Byas vs. N.O. (11/20/77)
71tSean Weatherspoon (12/8/13)
71t Alton Montgomery vs. Car. (9/3/95)
68t Osi Umenyiora vs. Stl (9/15/13)
67t Deion Jones vs. L.V. (11/29/20)
66t Kevin Mathis at Den. (10/31/04)
65 DeAngelo Hall at T.B. (12/24/05)
65t
62t
62t Bob Riggle vs. Min. (12/4/66)
61t Deion Sanders vs. Dal. (12/30/90)
60 Ray Buchanan vs. T.B. (11/5/00)
60 Deion Sanders at T.B. (12/24/05)

LONGEST PUNT RETURNS (50+ YARDS)

(GO: IAIIDO)
79t Deion Sanders vs. Cin. (10/28/90)
78t
77t
75t
75t John Mallory vs. Min. (12/20/70)
74Darrien Gordon vs. Dal. (11/11/01)
73 Eric Weems at Oak. (9/18/16)
72 Allen Rossum vs. Phi. (11/2/03)
72t
71t
71 Billy Johnson vs. LA Rams (11/21/82)
70t Tim Dwight at Phi. (10/1/00)
70t
68t Deion Sanders vs. LA Rams (9/10/89)
67
66t Eric Metcalf at Stl (10/12/95)
62t Devin Hester vs. T.B. (9/18/14)
61t
60Dennis Pearson vs. Det. (9/23/79)
68Lew Barnes vs. Phi. (10/30/88)
59t Allen Rossum vs. Ten. (11/23/03)

58tWinslow Oliver vs	s. S.F. (12/12/99)
57 Ray Brown v	rs. Phi. (11/11/73)
57Al Dodd vs	s. Chi. (10/13/74)
56 Kenny Johnson v	s. Chi. (9/23/80)
55t Eric Weems	s vs. Car (1/2/11)
51Tony Smith vs	s. T.B. (10/31/93)

LONGEST FUMBLE RETURNS (50+ YARDS)

91t Bob Glazebrook vs. NYG (9/12/82)
86Osi Umenyiora at. N.O. (12/21/14)
84tNate Stupar vs. Hou (10/4/15)
75t Oliver Barnett vs. T.B. (11/17/91)
74t Vic Beasley vs. Bal (12/2/18)
74t Jim Weatherford vs. S.F. (10/19/69)
71t
69t Jessie Tuggle vs. N.O. (12/3/92)
66t DeAngelo Hall at N.O. (10/16/05)
65tJames Britt vs. LA Rams (10/26/86)
65tJessie Tuggle vs. Hou. (9/9/90)
64 Ray Edwards vs. Phi (9/18/11)
64t Blane Gaison vs. S.F. (11/20/83)
60t Tom Hayes vs. Oak. (12/5/71)
57t Joel Williams vs. G.B. (9/13/81)
56tDeAngello Hall at Ten. (10/7/07)
55t*Jim Mitchell at Min. (11/28/71)
54tJohn Mallory vs. LA Rams (10/17/71)
50t

LONGEST KICKOFF RETURNS (90+ YARDS)

* Ball was fumbled by teammate and run in for a TD.

102t	Eric Weems vs. G.B. (1/15/11)
102t	Eric Weems at T.B. (12/5/10)
100t	Darrick Vaughn at Den. (9/10/00)
100t	Deion Sanders vs. S.F. (10/13/91)
100t	ennis Pearson vs. Stl. (12/17/78)
99t	Byron Hanspard at S.D. (12/7/97)
99t	Deion Sanders vs. Was. (9/13/92)
99t	Ron Smith vs. Bal. (9/17/67)
97t	Tony Smith vs. Pitt. (9/27/93)
97t Syl	vester Stamps vs. S.F. (12/20/87)
96t	Darrick Vaughn at Stl. (1/6/02)
96t	Darrick Vaughn at Stl. (10/15/00)
94t	Cliff Austin vs. N.O. (10/20/85)
93t	Tim Dwight vs. Car. (10/4/98)
93t B	yron Hanspard at Sea. (11/30/97)
92Je	rious Norwood vs. Stl. (12/28/08)
* 2010 Divisional Playoff Game	

LONGEST KICKOFF RETURNS (60+ YARDS)

91t Allen Rossum v	s. Sea (12/15/02)
88t Darrick Vaughn a	t N.O. (12/17/00)
85 Jerious Norwood vs	s. Chi. (10/12/08)
82 Jim Butler v	s. G.B. (11/22/71)
80Ron Smith v	s. Chi. (11/27/66)
76t Keith Jones vs	s. Dal. (12/30/90)
76 Jerious Norwood	at Ten. (10/7/07)
74Sylvester Stamps vs.	Hou. (10/25/87)
73t Deion Sanders v	s. Buf. (11/22/92)
72Deion Sanders vs	. N.O. (10/29/89)
66Devin Hester v	/s Car (12/28/14)
62 Eric Weems vs	s. Chi. (10/18/09)
61 Adam Jennings vs	. Sea. (12/30/07)

CAREER IDD & 300 YARD GAMES

CAREER 100-YARD RUSHING GAMES Gerald Riggs......25 lamal Anderson 19 Michael Vick......8 Dave Hampton......7 Erric Pegram.....4 Mike Rozier......3 John Settle. 3

CAREER	300-YARD	PASSING	GAMES
--------	----------	----------------	--------------

Matt Ryan
Steve Bartkowski12
Chris Miller
Jeff George
Chris Chandler
Bobby Hebert
Bob Berry
Wade Wilson
Chris Redman
Michael Vick
Dave Archer
Joey Harrington
Doug Johnson
Erik Kramer
Mike Moroski

CAREER 100-YARD RECEIVING GAMES

Julio Jones	 			 									 					 5	8
Roddy White.	 			 									 					 3	(

Alfred Jenkins
Andre Rison15
Terance Mathis14
Calvin Ridley 1
Bert Emanuel
Michael Haynes
Stacey Bailey
Harry Douglas6
Tony Martin
Billy Johnson
Tony Gonzalez
Wallace Francis
Alge Crumpler
Austin Hooper
Charlie Brown
Paul Flatley
Shawn Jefferson
Eric Metcalf
Ken Burrow
Brian Finneran
Jim Mitchell
William Andrews
Floyd Dixon
Tim Dwight
Russell Gage
Olamide Zaccheaus
Aldrick Robinson
Tevin Coleman
Leonard Hankerson
Jacob Tamme
Milton Barney.
Lynn Cain
Wes Chesson
Shawn Collins.
Arthur Cox
Warrick Dunn
Paul Gipson.
Alex Hawkins
Drew Hill
Aubrey Matthews
Quentin McCord
Junior Miller
Peerless Price.
Mike Pritchard
Laurent Robinson
Billy Ryckman
John Settle
Maurice Smith
George Thomas
Llaurean Wassa

SCORING							
YEAR	PLAYER	TD	XPM	XPA	FGM	FGA	TP
1966	LOU KIROUAC	0	19	24	9	18	46
1967	WADE TRAYNHAM	0	22	22	7	18	43
1968	BOB ETTER	0	17	19	11	21	50
1969	BOB ETTER	0	33	33	15	30	78
1970	KENNY VINYARD	0	23	26	9	25	50
1971	BILL BELL	0	29	33	13	21	68
1972	BILL BELL	0	31	31	16	30	79
1973	NICK MIKE-MAYER	0	34	34	26	38	112
1974	NICK MIKE-MAYER	0	12	12	9	16	39
1975	NICK MIKE-MAYER	0	30	33	4	10	42
1976	NICK MIKE-MAYER	0	20	20	10	21	50
1977	HASKEL STANBACK	6	0	0	0	0	36
1978	TIM MAZZETTI	0	18	18	13	16	57
1979	TIM MAZZETTI	0	31	37	13	25	70
1980	TIM MAZZETTI	0	46	49	19	27	103
1981	MICK LUCKHURST	0	51	51	21	33	114
1982	MICK LUCKHURST	0	21	22	10	14	51
1983	MICK LUCKHURST	0	43	45	17	22	94
1984	MICK LUCKHURST	0	31	31	20	27	91
1985	MICK LUCKHURST	0	29	29	24	31	101
1986	MICK LUCKHURST	0	21	21	14	24	63
1987	MICK LUCKHURST	0	17	17	9	13	44
1988	GREG DAVIS	0	25	27	19	30	82
1989	PAUL MCFADDEN	0	18	18	15	20	63
1990	GREG DAVIS	0	40	40	22	33	106
1991	NORM JOHNSON	0	38	39	19	23	95
1992	NORM JOHNSON	0	39	39	18	22	93
1993	NORM JOHNSON	0	34	34	26	27	112
1994	NORM JOHNSON	0	32	32	21	25	95
1995	MORTEN ANDERSEN	0	29	30	31	37	122
1996	MORTEN ANDERSEN	0	31	31	22	29	97
1997	MORTEN ANDERSEN	0	35	35	23	27	104
1998	MORTEN ANDERSEN	0	51	52	23	28	120
1999	MORTEN ANDERSEN	0	34	34	15	21	79
2000	MORTEN ANDERSEN	0	23	23	25	31	98
2001	JAY FEELY	0	28	28	29	37	115
2002	JAY FEELY	0	42	43	32	40	138
2003	JAY FEELY	0	32	33	19	27	89
2004	JAY FEELY	0	40	40	18	23	94
2005	TODD PETERSON	0	35	35	23	25	104
2006	MORTEN ANDERSEN	0	27	27	20	23	87
2007	MORTEN ANDERSON	0	24	24	25	28	99
2008	JASON ELAM	0	42	42	29	31	129
2009	JASON ELAM	0	32	33	12	19	68
2010	MATT BRYANT	0	44	44	28	31	128
2011	MATT BRYANT	0	45	45	27	29	126
2012	MATT BRYANT	0	44	44	33	38	143
2013	MATT BRYANT	0	39	39	24	27	111
2014	MATT BRYANT	0	40	40	29	32	127
2015	DEVONTA FREEMAN	14	0	0	0	0	84
2016	MATT BRYANT	0	56	57	34	37	158
2017	MATT BRYANT	0	35	35	34	39	137
2018	MATT BRYANT	0	33	35	20	21	93
2019	YOUNGHOE KOO	0	15	16	23	26	84
2020	YOUNGHOE KOO	0	33	36	37	39	144

	PASSIN	G (MINIM	UM 100 <i>F</i>	ATTEMP	TS)		
YEAR	PLAYER	ATT	COMP	PCT	YDS	TD	INT
1966	RANDY JOHNSON	295	129	43.7	1,795	12	21
1967	RANDY JOHNSON	288	142	49.3	1,620	10	21
1968	BOB BERRY	153	81	52.9	1,433	7	13
1969	BOB BERRY	169	71	57.3	1,087	10	2
1970	BOB BERRY	269	156	58.0	1,806	16	13
1971	BOB BERRY	226	136	60.2	2,005	11	16
1972	BOB BERRY	277	154	55.6	2,158	13	12
1973	BOB LEE	230	120	52.2	1,786	10	8
1974	BOB LEE	172	78	45.3	852	3	14
1975	STEVE BARTKOWSKI	255	115	45.1	1,662	13	15
1976	STEVE BARTKOWSKI	120	57	47.5	677	2	9
1977	SCOTT HUNTER	151	70	46.4	898	2	3
1978	STEVE BARTKOWSKI	369	187	50.7	2,489	10	18
1979	STEVE BARTKOWSKI	379	203	53.6	2,502	17	20
1980	STEVE BARTKOWSKI	463	257	55.5	3,544	31	16
1981	STEVE BARTKOWSKI	533	297	55.7	3,830	30	23
1982	STEVE BARTKOWSKI	262	166	63.4	1,905	8	11
1983	STEVE BARTKOWSKI	432	274	63.4	3,167	22	5
1984	STEVE BARTKOWSKI	269	181	67.3	2,158	11	10
1985	DAVE ARCHER	312	161	51.6	1,992	7	17
1986	DAVE ARCHER	294	150	51.0	2,007	10	9
1987	SCOTT CAMPBELL	260	136	52.3	1,728	11	14
1988	CHRIS MILLER	351	184	52.4	2,133	11	12
1989	CHRIS MILLER	526	280	53.2	3,459	16	10
1990	CHRIS MILLER	388	222	57.2	2,735	17	14
1991	CHRIS MILLER	413	220	53.3	3,103	26	18
1992	CHRIS MILLER	253	152	60.1	1,739	15	6
1993	BOBBY HEBERT	430	263	61.2	2,978	24	17
1994	JEFF GEORGE	524	322	61.5		23	18
1994	JEFF GEORGE	557	336	60.3	3,734	23	11
			294		4,143		
1996	BOBBY HEBERT	488	202	60.2	3,152	22	25 7
1997	CHRIS CHANDLER	342	190	59.1	2,692	20	12
1998 1999	CHRIS CHANDLER	327 307	174	58.1	3,154	25	
	CHRIS CHANDLER			56.7	2,339	16	11
2000	CHRIS CHANDLER	331	192	58.0	2,236	10	12
2001	CHRIS CHANDLER	365	223	61.1	2,847	16	14
2002	MICHAEL VICK	421	231	54.9	2,936	16	8
2003	DOUG JOHNSON	243	136	56.0	1,655	8	12
2004	MICHAEL VICK	321	181	56.4	2,313	14	12
2005	MICHAEL VICK	387	214	55.3	2,412	15	13
2006	MICHAEL VICK	388	204	52.6	2,474	20	13
2007	JOEY HARRINGTON	348	215	61.8	2,215	7	8
2008	MATT RYAN	434	265	61.1	3,440	16	11
2009	MATT RYAN	451	263	58.3	2,916	22	14
2010	MATT RYAN	571	357	62.5	3,705	28	9
2011	MATT RYAN	566	347	61.3	4,177	29	12
2012	MATT RYAN	615	422	68.6	4,719	32	14
2013	MATT RYAN	651	439	67.4	4,515	26	17
2014	MATT RYAN	628	415	66.1	4,694	28	14
2015	MATT RYAN	614	407	66.3	4,591	21	16
2016	MATT RYAN	534	373	69.9	4,944	38	7
2017	MATT RYAN	529	342	64.7	4,095	20	12
2018	MATT RYAN	608	422	69.4	4,924	35	7
2019	MATT RYAN	616	408	66.2	4,466	26	14
2020	MATT RYAN	626	407	65.0	4,581	26	11

		RUSHING				
YEAR	PLAYER	NO	YDS	AVG	LG	TD
1966	JUNIOR COFFEY	199	722	3.6	37	4
1967	JUNIOR COFFEY	180	722	4.0	20T	4
1968	JIM BUTLER	94	365	3.9	60T	2
1969	JIM BUTLER	163	655	4.0	39	3
1970	JIM BUTLER	166	636	3.8	33	0
1971	JIM BUTLER	186	594	3.2	19	2
1972	DAVE HAMPTON	230	995	4.3	56T	6
1973	DAVE HAMPTON	263	997	3.8	25	3
1974	DAVE HAMPTON	127	464	3.7	34	2
1975	DAVE HAMPTON	250	1,002	4.0	22	5
1976	BUBBA BEAN	124	428	3.5	30	2
1977	HASKEL STANBACK	247	873	3.4	35	6
1978	BUBBA BEAN	193	707	3.7	25	3
1979	WILLIAM ANDREWS	239	1,023	4.3	23	2
1980	WILLIAM ANDREWS	265	1,308	4.9	33	4
1981	WILLIAM ANDREWS	289	1,301	4.5	29	10
1982	WILLIAM ANDREWS	139	573	4.1	19T	5
1983	WILLIAM ANDREWS	331	1,567	4.7	27	7
1984	GERALD RIGGS	353	1,486	4.2	57	13
1985	GERALD RIGGS	297	1,719	4.3	50	10
1986	GERALD RIGGS	343	1,327	3.9	31	9
1987	GERALD RIGGS	203	875	4.3	44	2
1988	JOHN SETTLE	232	1,024	4.4	62	7
1989	JOHN SETTLE	179	689	3.8	20	3
1990	MIKE ROZIER	153	675	4.4	67	4
1991	STEVE BROUSSARD	99	449	4.5	36	4
1992	STEVE BROUSSARD	84	363	4.3	27	1
1993	ERRIC PEGRAM	292	1,185	4.1	29	3
1994	CRAIG HEYWARD	183	779	4.3	17	7
1995	CRAIG HEYWARD	236	1,083	4.6	31	6
1996	JAMAL ANDERSON	232	1,055	4.5	32T	5
1997	JAMAL ANDERSON	290	1,002	3.5	39	7
1998	JAMAL ANDERSON	410	1,846	4.5	48	14
1999	KEN OXENDINE	141	452	3.2	20	1
2000	JAMAL ANDERSON	282	1,024	3.6	42	6
2001	MAURICE SMITH	237	760	3.2	58	5
2002	WARRICK DUNN	230	927	4.0	59	7
2003	T.J. DUCKETT	197	779	4.0	55	11
2004	WARRICK DUNN	265	1,106	4.2	60	9
2005	WARRICK DUNN	280	1,416	5.1	65	3
2006	WARRICK DUNN WARRICK DUNN	286	1,140	4.0	90T	4
2007	MICHAEL TURNER	227	720	3.2	38	4 17
2008	MICHAEL TURNER MICHAEL TURNER	376 178	1,699 871	4.5 4.9	70 58T	17
2009	MICHAEL TURNER MICHAEL TURNER	334	1,371	4.9	55	12
2010	MICHAEL TURNER	301	1,340	4.1	81T	11
2012	MICHAEL TURNER	222	800	3.6	43	10
2013	STEVEN JACKSON	157	543	3.5	50	6
2013	STEVEN JACKSON STEVEN JACKSON	190	707	3.7	55	6
2015	DEVONTA FREEMAN	265	1,056	4.0	39	11
2016	DEVONTA FREEMAN	227	1,030	4.8	75	11
2017	DEVONTA FREEMAN	196	865	4.4	44	7
2018	TEVIN COLEMAN	167	800	4.8	65	4
2019	DEVONTA FREEMAN	184	656	3.6	28	2
2020	TODD GURLEY	195	678	3.5	35T	9
2020	TODD GOILET	155	576	5.5	551	J

	RECEIVING							
YEAR	PLAYER	NO	YDS	AVG	LG	TD		
1966	ALEX HAWKINS	44	661	15.0	42	2		
1967	TOMMY MCDONALD	33	436	13.2	75	4		
1968	JERRY SIMMONS	28	479	17.1	61	0		
1969	PAUL FLATLEY	45	834	18.5	71	6		
1970	JIM MITCHELL	44	650	14.8	51	6		
1971	ART MALONE	34	380	11.2	46	2		
	KEN BURROW	33	741	22.5	84	6		
1972	ART MALONE	50	585	11.7	57	2		
1973	JIM MITCHELL	32	420	13.1	50	0		
	KEN BURROW	31	567	18.3	57	7		
1974	KEN BURROW	34	545	16.0	48	1		
1975	ALFRED JENKINS	38	767	20.2	68	6		
1976	ALFRED JENKINS	41	710	17.3	34	6		
1977	ALFRED JENKINS	39	677	17.4	73	4		
1978	WALLACE FRANCIS	45	695	15.4	54	3		
	BILLY RYCKMAN	45	679	15.1	59	2		
1979	WALLACE FRANCIS	74	1,013	13.7	42	8		
1980	ALFRED JENKINS	57	1,025	18.0	57	6		
1981	WILLIAM ANDREWS	81	736	9.1	70	2		
1001	ALFRED JENKINS	70	1,358	19.4	67	13		
1982	WILLIAM ANDREWS	42	503	12.0	86T	2		
1983	BILLY JOHNSON	64	709	11.1	47T	4		
1000	STACEY BALLEY	55	881	16.0	53	6		
1984	STACEY BAILEY	67	1.138	17.0	61	6		
1985	BILLY JOHNSON	62	830	13.4	62T	5		
1986	CHARLIE BROWN	63	918	14.6	42	4		
1987	FLOYD DIXON	36	600	16.7	51T	5		
1988	JOHN SETTLE	68	570	8.4	27	1		
1989	SHAWN COLLINS	58	862	14.9	47	3		
1990	ANDRE RISON	82	1,208	14.7	75T	10		
1991	ANDRE RISON	81	976	12.0	39T	12		
1992	ANDRE RISON	93	1,121	12.1	71T	11		
1993	ANDRE RISON	86	1,242	14.4	53T	15		
1994	TERANCE MATHIS	111	1,342	12.1	81	11		
1995	ERIC METCALF	104	1,189	11.4	62T	8		
1996	BERT EMANUEL	75	921	12.3	53	6		
1997	BERT EMANUEL	65	991	15.2	56	9		
1998	TONY MARTIN	66	1,181	17.9	62	6		
	TERANCE MATHIS	64	1,136	17.8	78T	11		
1999	TERANCE MATHIS	81	1,016	12.5	52	6		
2000	SHAWN JEFFERSON	60	822	13.7	49	2		
2001	TERANCE MATHIS	51	564	11.1	34	2		
2002	BRIAN FINNERAN	56	838	15.0	47	6		
2003	PEERLESS PRICE	64	838	13.1	49	3		
2004	ALGE CRUMPLER	48	774	16.1	49T	6		
2005	ALGE CRUMPLER	65	877	13.5	48	58		
2006	ALGE CRUMPLER	56	780	13.9	46	8		
2007	RODDY WHITE	83	1.202	14.5	69T	6		
2008	RODDY WHITE	88	1,382	15.7	70T	7		

	R	ECEIVING				
YEAR	PLAYER	NO	YDS	AVG	LG	TD
2009	RODDY WHITE	85	1,153	13.6	90T	11
2010	RODDY WHITE	115	1,389	12.1	46	10
2011	RODDY WHITE	100	1,296	13.0	43	8
2012	TONY GONZALEZ	93	930	10.0	25	8
	RODDY WHITE	92	1,351	14.7	59	7
2013	HARRY DOUGLAS	85	1,067	12.6	80	2
2014	JULIO JONES	104	1,593	15.3	79	6
2015	JULIO JONES	136	1,871	13.8	82T	8
2016	JULIO JONES	83	1,409	17.0	75	6
2017	JULIO JONES	88	1,444	16.4	53	3
2018	JULIO JONES	113	1,677	14.8	58	8
2019	JULIO JONES	99	1,394	14.1	54T	6
2020	CALVIN RIDLEY	90	1,374	15.3	63	9



PUNT RETURNS								
YEAR	PLAYER	NO	YDS	AVG	LG	TD		
1966	RON SMITH	11	80	7.3	23	0		
1967	RON SMITH	20	92	4.6	26	0		
1968	JIM BURSON	11	56	5.1	17	0		
1969	JOHN MALLORY	13	42	3.2	15	0		
1970	JOHN MALLORY	17	203	11.9	75T	1		
1971	WILLIE BELTON	30	163	5.4	32	0		
1972	WILLIE BELTON	17	110	6.5	34	0		
1973	RAY BROWN	40	360	9.0	57	0		
1974	AL DODD	27	344	12.7	57	0		
1975	MACK HERRON	10	94	9.4	24	0		
1976	ROLLAND LAWRENCE	54	376	7.0	24	0		
1977	ROLLAND LAWRENCE	51	352	6.9	37	0		
1978	BILLY RYCKMAN	28	227	8.1	38	0		
1979	DENNIS PEARSON	12	115	9.6	60	0		
1980	KENNY JOHNSON	23	281	12.2	56	0		
1981	SCOTT WOERNER	33	278	8.4	38	0		
1982	BILLY JOHNSON	24	273	11.4	71	0		
1983	BILLY JOHNSON	46	489	10.6	71T	1		
1984	BILLY JOHNSON	15	152	10.1	37	0		
1985	ANTHONY ALLEN	21	141	6.7	19	0		
1986	FLOYD DIXON	26	151	5.8	16	0		
1987	BILLY JOHNSON	21	168	8.0	45	0		
1988	LEW BARNES	34	307	9.0	68	0		
1989	DEION SANDERS	28	307	11.0	68T	1		
1990	DEION SANDERS	29	250	8.6	79T	1		
1991	DEION SANDERS	21	170	8.1	23	0		
1992	TONY SMITH	16	155	9.7	45	0		
1993	TONY SMITH	32	255	8.0	51	0		
1994	CLARENCE VERDIN	23	113	4.9	29	0		
1995	ERIC METCALF	39	383	9.8	66T	1		
1996	ERIC METCALF	27	296	11.0	39	0		
1997	TODD KINCHEN	52	446	8.6	38	0		
1998	TIM DWIGHT	31	263	8.5	23	0		
1999	TIM DWIGHT	20	220	11.0	70T	1		
2000	TIM DWIGHT	33	309	9.4	70T	1		
2001	DARRIEN GORDON	31	437	14.1	74	0		
2002	ALLEN ROSSUM	24	288	12.0	36	0		
2003	ALLEN ROSSUM	39	545	14.0	72	1		
2004	ALLEN ROSSUM	37	457	12.4	75T	1		
2005	ALLEN ROSSUM	17	145	8.5	29	0		
2006	ALLEN ROSSUM	37	288	7.8	41	0		
2007	ADAM JENNINGS	30	186	6.2	23	0		
2008	HARRY DOUGLAS	19	226	11.9	61T	1		
2009	ERIC WEEMS	27	270	10.0	28	0		
2010	ERIC WEEMS ERIC WEEMS	18	230	12.8	55T	1		
2011		32	315	9.8	42	0		
2012	DOMINIQUE FRANKS	21 19	163 193	7.8 10.2	28 25	0		
2013	ROBERT MCCLAIN	18	240		68 68	1		
2014	DEVIN HESTER	19		13.3	41	0		
2015	ERIC WEEMS		221	11.6				
2016	ERIC WEEMS	24	273	11.4	73	0		
2017	ANDRE ROBERTS	27	201	7.4	27	0		
2018 2019	JUSTIN HARDY KENJON BARNER	20 35	147 267	7.4 7.6	18 78T	0		

YEARLY LEADERS

	KICK	OFF RETURI	NS			
YEAR	PLAYER	NO	YDS	AVG	LG	TD
1966	RON SMITH	43	1,013	23.6	80	0
1967	RON SMITH	39	976	25.0	99T	1
1968	JIM BUTLER	37	799	21.6	42	0
1969	CHARLIE BRYANT	21	407	19.4	39	0
1970	JIM BUTLER	14	284	20.3	29	0
1971	WILLIE BELTON	28	706	25.2	58	0
1972	DAVE HAMPTON	25	535	21.0	52	0
1973	JOE WASH.	20	432	21.6	30	0
1974	GERALD TINKER	29	704	24.3	59	0
1975	GERALD TINKER	13	307	23.6	33	0
1976	ROLLAND LAWRENCE	21	521	24.8	36	0
1977	KARL FARMER	23	466	20.3	30	0
1978	DENNIS PEARSON	25	662	26.7	100T	1
1979	DENNIS PEARSON	30	577	19.2	29	0
1980	REGGIE SMITH	25	512	20.5	35	0
1981	REGGIE SMITH	47	1,143	24.3	52	0
1982	REGGIE BROWN	24	466	19.4	33	0
1983	KENANY JOHNSON	11	224	20.4	28	0
1984	SYLVESTER STAMPS	19	452	23.8	50	0
1985	CLIFF AUSTIN	39	838	21.5	94T	1
1986	SYLVESTER STAMPS	24	514	21.4	35	0
1987	SYLVESTER STAMPS	24	660	27.5	97T	1
1988	EVAN COOPER	16	331	20.7	28	0
1989	DEION SANDERS	35	725	20.7	72	0
1990	DEION SANDERS	39	851	21.8	50	0
1991	DEION SANDERS	26	576	22.2	100T	1
1992	DEION SANDERS	40	1,067	26.7	99T	2
1993	TONY SMITH	38	948	24.9	97T	1
1994	CLARENCE VERDIN	44	1,026	23.3	69	0
1995	ROELL PRESTON	30	627	20.9	44	0
1996	ERIC METCALF	49	1,034	21.1	55	0
1997	BYRON HANSPARD	40	987	24.7	99T	2
1998	TIM DWIGHT	36	973	27.0	93T	1
		44	9/3			0
1999	TIM DWIGHT			21.5	40 100T	
2000	DARRICK VALIGHN	39	1,082	27.7	100T	3
2001	DARRICK VAUGHN	61	1,491	24.4	96T	1
2002	ALLEN ROSSUM	53	1,164	22.0	91T	1
2003	ALLEN ROSSUM	62	1,291	20.8	52	0
2004	ALLEN ROSSUM	58	1,250	21.6	49	0
2005	ALLEN ROSSUM	31	702	22.6	47	0
2006	ALLEN ROSSUM	46	1,082	23.5	51	0
2007	JERIOUS NORWOOD	52	1,317	25.3	76	0
2008	JERIOUS NORWOOD	51	1,311	25.7	92	0
2009	ERIC WEEMS	48	1,214	25.3	62	0
2010	ERIC WEEMS	40	1,100	27.5	102T	1
2011	ERIC WEEMS	24	563	23.5	37	0
2012	JACQUIZZ RODGERS	23	592	25.7	77	0
2013	JACQUIZZ RODGERS	25	575	23.0	34	0
2014	DEVIN HESTER	45	1,128	25.1	66	0
2015	ERIC WEEMS	15	403	26.9	50	0
2016	ERIC WEEMS	17	391	23.0	42	0
2017	ANDRE ROBERTS	38	860	22.6	61	0
2018	MARVIN HALL	26	616	23.7	53	0
2019	KENJON BARNER	17	406	23.9	47	0
2020	BRANDON POWELL	17	343	20.2	29	0

YEARLY LEADERS

	TACKLES	
VEAD		TACKLEC
YEAR	PLAYER	TACKLES
`1966	TOMMY NOBIS (173 SOLO)	296
1967	TOMMY NOBIS (41 SOLO)	67
1968	TOMMY NOBIS (39 SOLO)	69
1969	GREG BREZINA (22 SOLO)	38
1970	TOMMY NOBIS (48 SOLO)	94
1971	DON HANSEN (43 SOLO)	95
1972	GREG BREZINA (80 SOLO)	130
1973	GREG BREZINA (89 SOLO)	135
1974	TOMMY NOBIS (121 SOLO)	183
1975	TOMMY NOBIS (91 SOLO)	115
1976	TOMMY NOBIS (100 SOLO)	134
1977	GREG BREZINA (67 SOLO)	90
1978	FULTON KUYKENDALL (98 SOLO)	284
1979	ROBERT PENNYWELL (77 SOLO)	109
1980	BUDDY CURRY (80 SOLO)	145
1981	BUDDY CURRY (107 SOLO)	135
1982	BUDDY CURRY (38 SOLO)	61
1983	BUDDY CURRY (127 SOLO)	229
1984	RICK BRYAN (78 SOLO)	125
1985	BUDDY CURRY (82 SOLO)	137
1986	BUDDY CURRY (84 SOLO)	157
1987	JOHN RADE (55 SOLO)	123
1988	JOHN RADE (67 SOLO)	137
1989	JESSIE TUGGLE (112 SOLO)	183
1990	JESSIE TUGGLE (99 SOLO)	201
1991	JESSIE TUGGLE (106 SOLO)	207
1992	JESSIE TUGGLE (90 SOLO)	193
1993	JESSIE TUGGLE (120 SOLO)	185
1994	JESSIE TUGGLE (111 SOLO)	195
1995	JESSIE TUGGLE (126 SOLO)	180
1996	JESSIE TUGGLE (108 SOLO)	184
1997	JESSIE TUGGLE (123 SOLO)	123
1998	CORNELIUS BENNETT (80 SOLO)	121
1999	JESSIE TUGGLE (85 SOLO)	122
2000	MARTY CARTER (86 SOLO)	131
2001	KEITH BROOKING (110 SOLO)	167
2002	KEITH BROOKING (100 SOLO)	212
2003	KEITH BROOKING (130 SOLO)	207
2004	KEITH BROOKING (71 SOLO)	144
2005	KEITH BROOKING (88 SOLO)	148
2006	KEITH BROOKING (88 SOLO)	165
2007	KEITH BROOKING (82 SOLO)	127
2008	KEITH BROOKING (80 SOLO)	133
2009	CURTIS LOFTON (118 SOLO)	160
2010	CURTIS LOFTON (101 SOLO)	142
2011	CURTIS LOFTON (95 SOLO)	159
2012	STEPHEN NICHOLAS (85 SOLO)	116
2013	PAUL WORRILOW (92 SOLO)	137
2014	PAUL WORRILOW (84 SOLO)	142
2015	PAUL WORRILOW (67 SOLO)	95
2016	DEION JONES (75 SOLO)	106
2017	DEION JONES (91 SOLO)	138
2018	DE'VONDRE CAMPBELL (63 SOLO)	94
2019	DE'VONDRE CAMPBELL (75 SOLO)	129
2020		
	DE'VONDRE CAMPBELL (75 SOLO) FOYESADE OLUOKUN	129 116

YEARLY LEADERS

ALL PURPOSE YARDS							
YEAR	PLAYER	RUSH	REC	PT RET	KO RET	INT RET	TOTAL
1966	RON SMITH	0	0	80	1,013	0	1,093
1967	RON SMITH	42	227	92	976	0	1,337
1968	JIM BUTLER	365	127	0	799	0	1,291
1969	JIM BUTLER	655	297	0	405	0	1,357
1970	JIM BUTLER	636	151	0	284	0	1,071
1971	WILLIE BELTON	237	22	163	706	0	1,128
1972	DAVE HAMPTON	995	244	0	535	0	1,774
1973	DAVE HAMPTON	997	273	0	258	0	1,528
1974	GERALD TINKER	5	12	195	704	0	916
1975	DAVE HAMPTON	1,002	195	0	0	0	1,197
1976	ROLLAND LAWRENCE	0	0	372	521	0	893
1977	HASKEL STANBACK	873	261	0	0	0	1,134
1978	BUBBA BEAN	707	209	0	0	0	916
1979	WILLIAM ANDREWS	1,023	309	0	0	0	1,332
1980	WILLIAM ANDREWS	1,308	456	0	0	0	1,764
1981	WILLIAM ANDREWS	1,301	736	0	0	0	2,037
1982	WILLIAM ANDREWS WILLIAM ANDREWS	573	503	0	0	0	
1982			609	0	0	0	1,076
	WILLIAM ANDREWS GERALD RIGGS	1,567	277	0	0	0	2,176
1984	GERALD RIGGS GERALD RIGGS	1,486			0	0	1,763
1985	GERALD RIGGS	1,719	267	0			1,986
1986		1,327	136	0	0	0	1,463
1987	GERALD RIGGS	875	199	0	0	0	1,074
1988	JOHN SETTLE	1,024	570	0	0	0	1,594
1989	DEION SANDERS	0	8	307	725	52	1,076
1990	DEION SANDERS	0	0	250	851	153	1,254
1991	MICHAEL HAYNES	0	1,122	0	0	0	1,122
1992	DEION SANDERS	4	45	41	1,067	0	1,149
1993	ERRIC PEGRAM	1,185	302	0	63	0	1,550
1994	TERANCE MATHIS	0	1,342	0	0	0	1,342
1995	ERIC METCALF	133	1,189	383	278	0	1,983
1996	ERIC METCALF	8	599	296	1,034	0	1,937
1997	BYRON HANSPARD	335	53	0	987	0	1,375
1998	JAMAL ANDERSON	1,846	319	0	0	0	2,165
1999	TIM DWIGHT	28	669	220	944	0	1,861
2000	JAMAL ANDERSON	1,024	382	0	0	0	1,406
2001	DARRICK VAUGHN	0	0	0	1,491	0	1,491
2002	ALLEN ROSSUM	0	0	288	1,164	0	1,452
2003	ALLEN ROSSUM	0	0	545	1,291	0	1,836
2004	ALLEN ROSSUM	0	0	457	1,250	0	1,707
2005	WARRICK DUNN	1,416	220	0	0	0	1,636
2006	WARRICK DUNN	1,140	170	0	0	0	1,310
2007	JERIOUS NORWOOD	613	277	0	1,317	0	2,207
2008	JERIOUS NORWOOD	489	338	0	1,311	0	2,138
2009	ERIC WEEMS	53	50	270	1,214	0	1,587
2010	MICHAEL TURNER	1,371	85	0	0	0	1,456
2011	MICHAEL TURNER	1,340	168	0	0	0	1,508
2012	JACQUIZZ RODGERS	362	402	0	592	0	1,356
2013	JACQUIZZ RODGERS	332	341		575	0	1,248
2014	DEVIN HESTER	36	504	240	1,128	0	1,908
2015	JULIO JONES	0	1,871	0	0	0	1,871
2016	DEVONTA FREEMAN	1,079	462	0	0	0	1,541
2017	JULIO JONES	15	1,444	0	0	0	1,459
2018	JULIO JONES	12	1,677	0	0	0	1,689
2019	JULIO JONES	-3	1,394	0	0	0	1,391
2020	CALVIN RIDLEY	1	1,374	0	0	0	1,375

OFFENSIVE & DEFENSIVE RANKINGS

YEAR 2020 2019 2018 2017 2016	OFFE BY YARDS 1970-2 TOTAL 368.4 (18) 379.7 (5)				DEFE BY YARDS 1970-2	2020 (NFL RANK)	
2020 2019 2018 2017	368.4 (18) 379.7 (5)						
2020 2019 2018 2017	368.4 (18) 379.7 (5)		PASS	YEAR	TOTAL	RUSH	PASS
2019 2018 2017	379.7 (5)		272.7 (5)	2020	398.4 (29)	104.8 (6)	293.6 (32)
2018 2017		85.1 (30)	294.6 (3)	2019	355.8 (20)	110.9 (15)	244.9 (11)
2017		98.3 (27)	294.0 (3)	2019	384.5 (28)	124.9 (25)	259.6 (27)
	389.1 (6) 364.8 (8)	115.4 (13)	249.4 (8)	2017	318.4 (9)	104.1 (9)	214.3 (12)
2010	415.8 (2)	120.5 (5)	295.3 (3)	2016	371.2 (25)	104.5 (17)	266.7 (28)
2015	374.1 (7)	100.4 (19)	273.7 (6)	2015	347.6 (16)	105.0 (14)	242.6 (18)
2014	378.2 (8)	93.6 (24)	284.6 (5)	2013	378.2 (8)	93.6 (24)	284.6 (5)
2013	343.1 (14)	77.9 (32)	265.2 (7)	2013	343.1 (14)	77.9 (32)	265.2 (7)
2012	369.1 (8)	87.3 (29)	281.8 (6)	2012	369.1 (8)	87.3 (29)	281.8 (6)
2012	376.6 (10)	114.6 (17)	262.0 (8)	2012	376.6 (10)	114.6 (17)	262.0 (8)
2010	341.1 (16)	118.2 (12)	202.0 (8)	2010	341.1 (16)	118.2 (12)	202.0 (6)
2009	340.4 (16)	117.3 (15)	223.2 (14)	2009	340.4 (16)	117.3 (15)	223.2 (14)
2009	361.2 (6)	152.7 (2)	208.5 (14)	2009	361.2 (6)	152.7 (2)	208.5 (14)
2007	301.0 (23)	95.0 (26)	206.0 (14)	2007	301.0 (23)	95.0 (26)	206.0 (14)
2007	331.9 (12)	183.7 (1)	148.2 (32)	2007	331.9 (12)	183.7 (1)	148.2 (32)
2005	326.6 (12)	159.1 (1)	167.4 (27)	2005	326.6 (12)	159.1 (1)	167.4 (27)
2003	317.8 (20)	167.0 (1)	150.8 (30)	2003	317.8 (20)	167.0 (1)	150.8 (30)
2003	272.3 (29)	121.8 (14)	150.5 (30)	2003	272.3 (29)	121.8 (14)	150.5 (31)
2003	345.9 (14)	148.0 (4)	197.9 (23)	2003	345.9 (14)	148.0 (4)	197.9 (23)
2002	316.9 (15)	110.8 (16)	206.1 (17)	2002	316.9 (15)	110.8 (16)	206.1 (17)
2000	249.6 (30)	75.9 (28)	173.8 (24)	2000	249.6 (30)	75.9 (28)	173.8 (24)
1999	283.9 (27)	74.8 (30)	209.1 (17)	1999	283.9 (27)	74.8 (30)	209.1 (17)
1998	342.9 (7)	131.3 (6)	211.6 (11)	1998	342.9 (7)	131.3 (6)	211.6 (11)
1997	294.8 (23)	102.7 (19)	192.1 (22)	1997	294.8 (23)	102.7 (19)	192.1 (22)
1996	319.8 (17)	91.3 (27)	228.4 (9)	1996	319.8 (17)	91.3 (27)	228.4 (9)
1995	348.7 (10)	87.1 (27)	261.6 (6)	1995	348.7 (10)	87.1 (27)	261.6 (6)
1994	335.1 (7)	78.1 (28)	257.0 (5)	1994	335.1 (7)	78.1 (28)	257.0 (5)
1993	319.4 (11)	99.4 (23)	220.0 (6)	1993	319.4 (11)	99.4 (23)	220.0 (6)
1992	306.4 (10)	79.4 (27)	227.1 (4)	1992	306.4 (10)	79.4 (27)	227.1 (4)
1991	319.6 (8)	104.0 (16)	215.6 (6)	1991	319.6 (8)	104.0 (16)	215.6 (6)
1990	315.9 (10)	99.6 (21)	216.3 (6)	1990	315.9 (10)	99.6 (21)	216.3 (6)
1989	291.8 (24)	72.2 (28)	219.6 (9)	1989	291.8 (24)	72.2 (28)	219.6 (9)
1988	286.4 (25)	126.0 (14)	160.4 (25)	1988	286.4 (25)	126.0 (14)	160.4 (25)
1987	271.1 (28)	86.5 (28)	184.5 (22)	1987	271.1 (28)	86.5 (28)	184.5 (22)
1986	319.1 (17)	157.8 (3)	161.4 (25)	1986	319.1 (17)	157.8 (3)	161.4 (25)
1985	310.0 (20)	154.1 (3)	155.9 (27)	1985	310.0 (20)	154.1 (3)	155.9 (27)
1984	315.3 (19)	124.6 (15)	190.6 (20)	1984	315.3 (19)	124.6 (15)	190.6 (20)
1983	351.8 (8)	139.0 (11)	212.8 (11)	1983	351.8 (8)	139.0 (11)	212.8 (11)
1982	329.2 (9)	131.2 (9)	198.0 (18)	1982	329.2 (9)	131.2 (9)	198.0 (18)
1981	354.0 (7)	122.8 (18)	231.2 (5)	1981	354.0 (7)	122.8 (18)	231.2 (5)
1980	353.1 (3)	150.3 (5)	202.8 (9)	1980	353.1 (3)	150.3 (5)	202.8 (9)
1979	308.1 (17)	137.5 (16)	170.6 (15)	1979	308.1 (17)	137.5 (16)	170.6 (15)
1978	253.9 (26)	103.8 (27)	150.1 (16)	1978	253.9 (26)	103.8 (27)	150.1 (16)
1976	231.9 (25)	135.0 (17)	96.9 (27)	1976	231.9 (25)	135.0 (17)	96.9 (27)
1977	221.6 (27)	120.6 (25)	101.0 (28)	1977	231.9 (23)	120.6 (25)	101.0 (28)
1975	275.8 (20)	128.1 (19)	147.6 (19)	1975	275.8 (20)	120.6 (25)	147.6 (19)
1975	200.0 (26)	106.6 (21)	93.4 (26)	1975	275.8 (20)	106.6 (21)	93.4 (26)
1974	288.4 (15)	145.5 (10)	142.9 (12)	1974	288.4 (15)	145.5 (10)	142.9 (12)
1973	288.4 (15)	145.5 (10)	137.1 (20)	1973	288.4 (15)	149.4 (9)	137.1 (20)
1972	286.5 (16)	149.4 (9)	161.1 (20)	1972	280.5 (16)	149.4 (9)	161.1 (20)
1971	245.1 (23)	121.6 (16)	130.8 (23)	1971	245.1 (23)	121.6 (16)	130.8 (23)

ALL-TIME STARTING QUARTERBACKS

1966	Randy Johnson 3-8		Billy Joe Tolliver
.000	Dennis Claridge0-3	1992	Chris Miller 3-5
1967	Randy Johnson	1002	Billy Joe Tolliver
1001	Steve Sloan0-1		Wade Wilson1-2
	Terry Nofsinger0-1	1993	Bobby Hebert5-9
1968	Randy Johnson1-6	1333	Chris Miller0-
1300	Bob Berry1-6		Billy Joe Tolliver1-0
1969	Bob Berry 4-3	1994	Jeff George
1909	Randy Johnson	1994	Jeff George9-
	Bruce Lemmerman0-2		· ·
1070		1996	Bobby Hebert
1970	Bob Berry	1007	Jeff George
4074	Randy Johnson	1997	Chris Chandler7-
1971	Bob Berry		Billy Joe Tolliver0-
	Dick Shiner		Tony Graziani0-
1972	Bob Berry	1998	Chris Chandler13-
1973	Bob Lee 8-2		Steve DeBerg0-
	Dick Shiner1-3		Tony Graziani
1974	Bob Lee 2-6	1999	Chris Chandler4-8
	Pat Sullivan0-4		Tony Graziani
	Kim McQuilken		Danny Kanell
1975	Steve Bartkowski4-7	2000	Chris Chandler 4-9
	Kim McQuilken 0-2		Doug Johnson
	Pat Sullivan0-1		Danny Kanell
1976	Steve Bartkowski1-4	2001	Chris Chandler6-8
	Kim McQuilken		Michael Vick1-
	Scott Hunter 2-4	2002	Michael Vick8-6-
1977	Scott Hunter 4-3		Doug Johnson
	Steve Bartkowski	2003	Doug Johnson1-
1978	Steve Bartkowski 8-5		Kurt Kittner1-3
	June Jones		Michael Vick3-
1979	Steve Bartkowski 6-8	2004	Michael Vick10-5
	June Jones		Matt Schaub0-
1980	Steve Bartkowski12-4	2005	Michael Vick8-
1981	Steve Bartkowski		Matt Schaub0-
1982	Steve Bartkowski 5-4	2006	Michael Vick7-9
1983	Steve Bartkowski 6-8	2007	Joey Harrington3-
	Mike Moroski		Chris Redman1-3
1984	Steve Bartkowski		Byron Leftwich
	Mike Moroski	2008	Matt Ryan
1985	Steve Bartkowski	2009	Matt Ryan
	Dave Archer		Chris Redman
1986	Dave Archer	2010	Matt Ryan
1000	Turk Schonert	2011	Matt Ryan10-6
1987	Dave Archer	2012	Matt Ryan
1001	Scott Campbell2-7	2013	Matt Ryan4-12
	Erik Kramer1-2	2014	Matt Ryan
	Chris Miller	2014	Matt Ryan
1988	Chris Miller	2016	Matt Ryan
1300	Steve Dils	2017	Matt Ryan
1989	Chris Miller	2017	Matt Ryan7-9
1303		2018	*
1000	Hugh Millen0-1	2019	Matt Ryan
1990	Chris Miller	2022	Matt Schaub0-
	Scott Campbell 0-2	2020	Matt Ryan
	Hugh Millen		
1991	Chris Miller 9-5		

1966 (1-4)	New York Jets at Atlanta (37,806)
Philadelphia at Atlanta (20,072)7-9	(-,,,
Atlanta at St. Louis (34,303)	
Cleveland at Atlanta (48,548)	1973 (2-3)
San Francisco vs. Atlanta (Columbia - 21,780)	Atlanta vs. Baltimore (57,122)
	Atlanta vs. New England (56,238)10-27
1007	Atlanta vs. Cleveland (Knoxville - 40,831)
1967 (2-2-1)	Atlanta vs. Cincinnati (55,863)
Atlanta at NY Giants (Ithaca - 20,000)10-10	7.tanta at 1 1tasbaigh (50,555)
Atlanta at Miami (50,822)	
Atlanta vs. Minnesota (Cleveland - 84,236)	1974 (4-2)
Atlanta at New Orleans (67,486)	Atlanta at Philadelphia (15,379)23-7
	Atlanta at Oakland (Berkeley - 34,319)
	Atlanta vs. Cincinnati (Grant Field 44,127)
1968 (1-4)	Atlanta at Houston (27,116)
Atlanta vs. Washington (Tampa - 42,180)	Atlanta at Denver (43,253)
Atlanta vs. NY Giants (Nashville - 14,555)	
Atlanta vs. NY Jets (Birmingham - 27,406)	
Atlanta at Miami (36,122)	1975 (3-3)
,	Atlanta at Washington (18,444)
	Atlanta vs. Baltimore (Lincoln, Neb - 43,097)
1969 (2-4)	Atlanta vs. Oakland (39,878)
Philadelphia vs. Atlanta (Portland - 21,625) 13-7	Atlanta vs. N.Y. Jets (34,387)
Atlanta at Boston (24,084)34-16	Atlanta vs. Philadelphia (28,675)
Washington at Atlanta (56,990)	
Atlanta at Kansas City (37,273)	
Atlanta vs. G.B. (Canton - 17,411)	1976 (3-3)
	Atlanta vs. Washington (38,808)
	Atlanta vs. Cleveland (Stillwater, Okla - 24,227)
1970 (4-1)	Atlanta at Tampa Bay (Jacksonville, Fla 11,342)
NY Jets vs. Atlanta (Winston-Salem - 19,700)	Atlanta vs. New England (23,493)
Atlanta at Washington (35,186)	Atlanta at Green Bay (Milw - 54,989)26-7
Kansas City at Atlanta (56,990)	
Atlanta at Miami (50,259)	
	1977 (3-3)
	Atlanta at St. Louis (24,667)
1971 (3-2)	Atlanta vs. N.Y. Jets (28,954)
Atlanta at Kansas City (37,403)	Atlantavs. Tampa Bay (Orlando - 31,123)
Denver vs. Atlanta (Memphis - 22,474)	Atlanta at Kansas City (22,748)
Buffalo at Atlanta (53,090)	Atlanta at New England (41,346)10-29
Atlanta at San Diego (32,555)	
	1978 [2-2]
1070 ()	
1972 (1-4)	Atlanta at NY Jets (31,480)
Atlanta at San Diego (41,404)	Atlanta vs. Philadelphia (51,306)
Pittsburgh at Atlanta (53,288) 17-31 Atlanta at Miami (75,372) 10-24	Atlanta at Washington (29,487)10-7

1979 (0-4)	Atlanta vs. Cleveland (33,637)
Atlanta vs. New England (53,228)14-37	Atlanta at Washington (52,619)
Atlanta at St. Louis (39,705)	
Atlanta vs. Washington (52,478)	1987 [1-3]
Atlanta at Green Bay (55,416)	Atlanta vs. Buffalo (31,166)19-14
	Atlanta at Kansas City (39,164)
1980 (1-3)	Atlanta vs. Cleveland (35,960)
Atlanta at Seattle (59,555)10-14	Atlanta vs. New England (Jacksonville - 59,129) 13-14
Atlanta vs. Pittsburgh (55,695)	
Atlanta at San Diego (47,184)	1988 (2-2)
Atlanta vs. Daltimore (42,963)	Atlanta at New England (32,949)
	Atlanta vs. Kansas City (23,369)
1981 (2-3)	Atlanta vs. Tampa Bay (18,141)
Atlanta vs. Cleveland (Canton, Ohio - 23,921)10-24	Atlanta at Washington (Birmingham - 51,400)17-34
Atlanta at Oakland (42,697)	
Atlanta vs. NY Jets (51,163)	1989 (1-3)
Atlanta vs. Tampa Bay (53,688)	Atlanta at Philadelphia (40,145) 17-23
	Atlanta at Tampa Bay (28,330)0-27
1002 (2.2)	Atlanta vs. New England (21,118)
1982 (2-2)	Atlanta at Ballalo (Jacksonville- 41,010)
Atlanta vs. Minnesota (49,831)	
Atlanta vs. Philadelphia (51,175)24-21	1990 (4-0)
Atlanta at Tampa Bay (62,933)0-34	Atlanta at Washington (Chapel Hill, N.C 52,036) 31-27
	Atlanta vs. Cincinnati (43,472)
1983 (2-2)	Atlanta at New England (24,106)
Atlanta vs. Washington (46,052)	
Atlanta at Denver (73,199)	1001 (2.2)
Atlanta at Tampa Bay (57,237)	1991 (2-2)
Atlanta vs. Baltimore (37,420)	Atlanta vs. L.A. Rams (Jacksonville 66,531)
	Atlanta vs. Tampa Bay (41,983)
1984 (1-3)	Atlanta at Dallas (53,689) OT17-20
Atlanta at Minnesota (51,693)	
Atlanta at New Orleans (58,502)	1992 (1-3)
Atlanta vs. Tampa Bay (29,610)	Atlanta at Cleveland (59,566)
Addition to Bonner (edgess).	Atlanta at Tampa Bay (37,000)
	Atlanta vs. Philadelphia (66,834)20-10
1985 (2-2)	Atlanta vs. Buffalo (62,565)21-27
Atlanta vs. Washington (30,574)	
Atlanta at Tampa Bay (34,040)23-17 Atlanta at Green Bay (Milw - 49,703)24-28	1993 (1-3)
Atlanta vs. Miami (32,768)	Atlanta vs. Miami (51,798)
	Atlanta vs. Tampa Bay (49,108)20-10
1000 (2.2)	Atlanta at Philadelphia (54,425)
1986 (2-2)	Atlanta at Dullalo (31,232)
Atlanta vs. NY Giants (25,445)	

Atlanta at Tampa Bay (28,797)......20-17

1994 (3-2)	2001 (3-1)
Atlanta at S.D (23,185)	Atlanta vs. Pittsburgh (44,275)
Atlanta at Denver (72,231). 16-37 Atlanta vs. Buffalo (46,595). 27-7 Atlanta at Cleveland (51,602). 7-28 Atlanta vs. Philadelphia (40,780) 20-12	Atlanta at Washington (67,211)
Atlanta vs. Fililadelphila (40,700)	2002 (4-0)
1995 [2-2] Atlanta at Philadelphia (43,678). 17-25 Atlanta vs. Miami (42,579). 37-0 Atlanta vs. Cleveland (41,813). 19-10 Atlanta at Buffalo (41,765) 14-20	Atlanta vs. Jacksonville (43,264) .23-13 Atlanta vs. NY Giants (67,204) .36-24 Atlanta at Dallas (62,942) .21-19 Atlanta at Cincinnati (40,530) .27-14
7. Maria de Banaio (17,7 88)	2003 (0-4)
1996 [2-2] Atlanta at Seattle (30,284)	Atlanta vs. Green Bay (68,818) 21-27 Atlanta vs. Baltimore (68,237) 10-13 Atlanta at Miami (59,093) 21-30 Atlanta at Cleveland (69,618) .9-20
Atlanta vs. Arizona (29,306)	
	2004 [2-2]
1997 (1-3) Atlanta at Detroit (40,425)	Atlanta at Baltimore (69,299) 0-24 Atlanta vs. Minnesota (70,623) 27-24 Atlanta vs. Cincinnati (70,331) 37-10 Atlanta at Washington (72,892) 0-27
Atlanta at Jacksonville (67,743)17-26	2005 [4-1]
1998 [2-2] Atlanta vs. Detroit (47,653) .35-31 Atlanta vs. Baltimore (44,843) .6-19 Atlanta at Tennessee (65,729) .3-17 Atlanta at Cincinnati (39,651) .28-16	Atlanta at Indianapolis (Tokyo, Japan, 45,203)
	2006 (2-2)
1999 [2-2] Atlanta vs. Detroit (47,653) .35-31 Atlanta vs. Baltimore (44,843) .6-19 Atlanta at Tennessee (65,729) .3-17 Atlanta at Cincinnati (39,651) .28-16	Atlanta vs. New England (69,283)
	2007 (3-1)
2000 (4-1)	Atlanta at NY Jets (75,767)
Atlanta at Indianapolis (47,985)	Atlanta at Buffalo (50,577).
Atlanta vs. Cincinnati (38,346) 31-16 Atlanta vs. San Diego (38,384) 14-28 Atlanta at Jacksonville (55,946) 31-20	

2008 [2-2]	2014 [2-2]
Atlanta at Jacksonville (63,194). 17-20 Atlanta vs. Indianapolis (59,693) 9-16 Atlanta vs. Tennessee (47,318) 17-3 Atlanta at Baltimore (70,149). 10-9	Atlanta vs. Miami (68,540). 16-10 Atlanta at Houston (71,644) 7-32 Atlanta vs Tennessee (68,957) 17-24 Atlanta at Jacksonville (59,031) 24-14
2009 (2-2)	2015 (2-2)
Atlanta at Detroit (34,785) .26-27 Atlanta at St. Louis (46,958) .20-13 Atlanta vs. San Diego (66,718) .27-24 Atlanta vs. Baltimore (66,610) .3-20	Atlanta vs. Tennessee (67,326). 31-24 Atlanta at NY Jets (78,160). 22-30 Atlanta at Miami (60,661). 9-13 Atlanta vs. Baltimore (67,393). 20-19
2010 (2-2)	2016 (3-1)
Atlanta vs. Kansas City (65,726) .20-10 Atlanta vs. New England (66,783) .10-28 Atlanta at Miami (59,144) .16-6 Atlanta at Jacksonville (61,802) .9-13	Atlanta vs. Washington (65.340) 23-17 Atlanta at Cleveland (58,327) 24-13 Atlanta at Miami (Orlando) (45,974) 6-17 Atlanta vs. Jacksonville (67,385) 17-15
2011 (0-4)	2017 (0-4)
Atlanta vs. Miami (67,038) 23-28 Atlanta at Jacksonville (60,815) 13-15 Atlanta at Pittsburgh (56,754) 16-34 Atlanta vs. Baltimore (67,216) 7-21	Atlanta at Miami (64,271). 20-23 Atlanta at Pittsburgh (48,809) 13-17 Atlanta vs. Arizona (70,237) 14-24 Atlanta vs. Jacksonville (69,472) 7-13
2012 [1-3]	2018 [0-4]
Atlanta vs. Baltimore (68,449) 17-31 Atlanta vs. Cincinnati (68,541) 19-24 Atlanta at Miami (41,550) 23-6 Atlanta at Jacksonville (62,362) 14-24	Atlanta at New York Jets
2013 (0-4)	2019 (1-4)
Atlanta vs. Cincinnati (69,076) .10-34 Atlanta at Baltimore (70,527) .23-27 Atlanta at Tennessee (69,143) .16-27 Atlanta vs. Jacksonville (69,555) .16-20	Atlanta vs. Denver Broncos (HOF Game) L 14-10 Atlanta at Miami Dolphins L 34-27 Atlanta vs. New York Jets L 22-10 Atlanta vs. Washington Redskins L 19-7 Atlanta at Jacksonville Jaguars .W 31-12

ATLANTA VS. ARIZONA

Cardinals Lead, 16-15; Cardinals lead postseason, 1-0 REGULAR SEASON POINTS: Cardinals 669, Falcons 735 Postseason Points: Cardinals 30, Falcons 24

1966	Falcons
1968	Cardinals17-12 (StL)
1971	Cardinals26-9 (A)
1973	Cardinals32-10 (A)
1975	Cardinals23-20 (StL)
1978	Cardinals 42-21 (StL)
1980	Falcons
1981	Falcons
1982	Cardinals23-20 (A)
1986	Falcons
1987	Cardinals34-21 (A)
1989	Cardinals 34-20 (Phx)
1990	Cardinals24-13 (A)
1991	Cardinals16-10 (Phx)
1992	Falcons
1993	Cardinals27-10 (A)
1994	Falcons
1995	Cardinals
1997	Cardinals29-26 (Phx)
1999	Falcons
2001	Falcons
2004	Falcons
2006	Falcons
2007	Cardinals30-27 (Arz) (OT)
2008 *	Cardinals30-24 (Arz)
2010	Falcons
2012	Falcons
2013	Cardinals 27-13 (Arz)
2014	Falcons
2016	Falcons
2018	Falcons
2019	Cardinals

ATLANTA VS. BALTIMORE

Baltimore lead series, 4-2 TOTAL POINTS: Ravens 110, Falcons 76

1999	Ravens19-13 (A)(OT)
2002	Falcons
2006	Ravens24-10 (B)
2010	Falcons
2014	Ravens29-7 (B)
2018	Ravens26-16 (A)

ATLANTA VS. BUFFALO

Falcons lead series, 7-5

REGULAR SEASON POINTS: Bills 243, Falcons 267

1973	Bills
1977	Bills3-0 (B)
1980	Falcons
1983	Falcons
1989	Falcons30-28 (A)
1992	Bills
1995	Bills23-17 (B)
2001	Falcons
2005	Falcons
2009	Falcons
2013	Falcons
2017	Bills23-17 (A)

ATLANTA VS. CAROLINA

Falcons lead series, 33-19

REGULAR SEASON POINTS: Falcons 1,138, Panthers 1,006

1995	Falcons
	Panthers
1996	Panthers
	Falcons
1997	Panthers
	Panthers
1998	Falcons
	Falcons
1999	Falcons
	Panthers
2000	Falcons
	Falcons
2001	Falcons24-16 (A)
	Falcons
2002	Falcons30-0 (A)
	Falcons
2003	Panthers
	Falcons20-14 (A) (OT)
2004	Falcons
	Falcons
2005	Panthers
	Panthers
2006	Falcons20-6 (C)
	Panthers
2007	Panthers
	Falcons
2008	Panthers
	Falcons
2009	Falcons
	Panthers
2010	Falcons
	Falcons
2011	Falcons
	(- /

	F 01 00 (0)
	Falcons
2012	Falcons
	Panthers
2013	Panthers
	Panthers
2014	Falcons
	Panthers
2015	Panthers
	Falcons
2016	Falcons
	Falcons
2017	Panthers
	Falcons
2018	Falcons
	Falcons
2019	Falcons29-3 (C)
	Falcons40-20 (A)
2020	Panthers
	Falcons

ATLANTA VS. CHICAGO

Bears lead series, 15-13 REGULAR SEASON POINTS: Bears 545, Falcons 496

1966	Bears23-6 (C)
1967	Bears
1968	Falcons
1969	Falcons
1970	Bears
1972	Falcons
1973	Falcons
1974	Falcons
1976	Falcons
1977	Falcons
1978	Bears
1980	Falcons
1983	Falcons
1985	Bears
1986	Bears
1990	Bears
1992	Bears
1993	Bears
1998	Falcons
2001	Bears
2002	Bears
2005	Bears
2008	Falcons22-20 (A)
2009	Falcons
2011	Bears
2014	Bears
2017	Falcons 23-17 (C)
2020	Bears

ATLANTA VS. CINCINNATI

Bengals lead series, 9-5

REGULAR SEASON POINTS: Bengals 347, Falcons 312

1971	Falcons
1975	Bengals
1978	Bengals
1981	Bengals
1984	Bengals
1987	Bengals
1990	Falcons
1993	Bengals
1996	Bengals
2002	Falcons30-3 (A)
2006	Falcons29-27 (C)
2010	Falcons39-32 (A)
2014	Bengals
2018	Bengals

ATLANTA VS. CLEVELAND

Browns lead series, 11-3

REGULAR SEASON POINTS: Browns 358, Falcons 231

1966	Browns49-17 (A)
1968	Browns30-7 (C)
1971	Falcons
1976	Browns20-17 (A)
1978	Browns24-16 (A)
1981	Browns28-17 (C)
1984	Browns23-7 (A)
1987	Browns38-3 (C)
1990	Browns
1993	Falcons17-14 (A)
2002	Browns24-16 (C)
2006	Browns17-13 (A)
2010	Falcons
2014	Browns26-24 (A)
2018	Browns28-16 (C)

ATLANTA VS. DALLAS

Cowboys lead series, 16-11; Cowboys lead postseason, 2-0 REGULAR SEASON POINTS: Cowboys 659, Falcons 554 Postseason Points: Cowboys 57, Falcons 47

1966	Cowboys
1967	Cowboys
1969	Cowboys24-17 (A)
1970	Cowboys13-0 (D)
1974	Cowboys24-0 (A)
1976	Falcons
1978 *	Cowboys27-20 (D)
1980 *	Cowboys30-27 (A)
1985	Cowboys24-10 (D)

1986	Falcons
1987	Falcons
1988	Cowboys
1989	Falcons
1990	Falcons
1991	Cowboys31-27 (D)
1992	Cowboys
1993	Falcons
1995	Cowboys28-13 (A)
1996	Cowboys
1999	Cowboys24-7 (D)
2001	Falcons
2003	Falcons
2006	Cowboys
2009	Cowboys
2012	Falcons
2015	Falcons
2017	Falcons
2018	Cowboys22-19 (A)
2020	Cowboys 40-39 (D)

ATLANTA VS. DENVER

Broncos lead series, 8-7; Broncos lead postseason, 1-0 REGULAR SEASON POINTS: Broncos 377, Atlanta 328 Postseason Points: Broncos 34, Atlanta 19

1970	Broncos24-10 (D)
1972	Falcons
1975	Falcons
1979	Broncos20-17 (A) (OT)
1982	Falcons
1985	Broncos44-28 (A)
	1988
	Broncos30-14 (D)
1994	Broncos
1997	Broncos29-21 (A)
1998 *	Broncos34-19 (Mia)
2000	Broncos42-14 (D)
2004	Falcons
2008	Broncos24-20 (A)
2012	Falcons
2016	Falcons
2020	Falcons

^{*} Super Bowl XXXIII

ATLANTA VS. DETROIT

Lions lead series 25-13 REGULAR SEASON POINTS: Lions 852, Falcons 796

1966	Lions28-10 (D)
1967	Lions24-3 (D)
1968	Lions24-7 (A)
1060	Lions 27-21 (D)

1971	Lions
1972	Lions26-23 (A)
1973	Lions31-6 (D)
1975	Lions17-14 (A)
1976	Lions24-10 (D)
1977	Falcons
1978	Falcons
1979	Lions24-23 (D)
1980	Falcons
1983	Falcons30-14 (D)
1984	Lions27-24 (A) (OT)
1985	Lions28-27 (A)
1986	Falcons20-6 (D)
1987	Lions30-13 (A)
1988	Lions
1989	Lions
1990	Lions
1993	Lions30-13 (D)
1994	Lions31-28 (D) (OT)
1995	Falcons34-22 (A)
1996	Lions28-24 (D)
1997	Lions28-17 (D)
1998	Falcons
2000	Lions
2002	Falcons
2004	Lions17-10 (A)
2005	Falcons
2006	Lions30-14 (D)
2008	Falcons
2011	Falcons
2012	Falcons
2014	Lions
2017	Falcons
2019	Lions

ATLANTA VS. GREEN BAY

Green Bay leads series, 17-14; Postseason series tied, 2-2 REGULAR SEASON POINTS: Packers 779, Falcons 656 Postseason Points: Packers 113, Falcons 112

1966	Packers
1967	Packers
1968	Packers
1969	Packers
1970	Packers
1971	Falcons
1972	Falcons
1974	Falcons
1975	Packers
1976	Packers
1979	Falcons
1981	Falcons31-17 (GB)
1982	Packers
1983	Falcons
1988	Falcons20-0 (A)

1989	Packers
1991	Falcons
1992	Falcons
1994	Packers
1995 *	Packers
2001	Falcons
2002	Packers
2002 *	Falcons
2005	Packers
2008	Falcons
2010	Falcons
	Packers ^48-21 (A)
2011	Packers
2013	Packers
2014	Packers
2016	Falcons
2016	Falcons **
2017	Falcons
2018	Packers
2020	Packers

^{*} NFC Wild Card | ^ NFC Divisional Round | ** NFC Championship

ATLANTA VS. HOUSTON

Houston leads series, 3-2

REGULAR SEASON POINTS: Falcons 129, Texans 124

2003	Texans
2007	Falcons
2011	Texans
2015	Falcons
2019	Tevans 53-32 (H)

ATLANTA VS. INDIANAPOLIS*

Colts lead series, 15-2

REGULAR SEASON POINTS: Colts 459, Falcons 275

1966	Colts
1967	Colts38-31 (B)
	Colts49-7 (A)
1968	Colts
	Colts44-0 (B)
1969	Colts
	Colts13-6 (B)
1974	Colts17-7 (A)
1986	Colts28-23 (A)
1989	Colts13-9 (I)
1998	Falcons
2001	Colts41-27 (I)
2003	Colts38-7 (I)
2007	Colts
2011	Falcons
2015	Colts24-21 (A)
2019	Colts27-24 (I)

* Franchise in Baltimore prior to 1984.

ATLANTA VS. JACKSONVILLE

Atlanta Leads series, 4-3

REGULAR SEASON POINTS: Falcons 140, Jaguars 116

1996	Jaguars
1999	Jaguars30-7 (A)
2003	Falcons
2007	Jaguars
2011	Falcons
2015	Falcons
2019	Falcons

ATLANTA VS. KANSAS CITY

Chiefs lead series, 7-3

REGULAR SEASON POINTS: Chiefs 252, Falcons 196

1972	Chiefs17-14 (A)
1985	Chiefs 38-10 (KC)
1991	Chiefs14-3 (KC)
1994	Chiefs30-10 (A)
2000	Falcons
2004	Chiefs 56-10 (KC)
2008	Falcons
2012	Falcons
2016	Chiefs29-28 (A)
2020	Chiefs17-14 (KC)

ATLANTA VS. LAS VEGAS RAIDERS*

Falcons lead series, 8-7

REGULAR SEASON Points: Raiders 366, Falcons 370

1971	Falcons
1975	Raiders37-34 (O) (OT)
1979	Raiders50-19 (O)
1982	Raiders38-14 (A)
1985	Raiders34-24 (A)
1988	Falcons
1991	Falcons
1994	Raiders30-17 (LA)
1997	Raiders36-31 (A)
2000	Raiders41-14 (O)
2004	Falcons
2008	Falcons24-0 (O)
2012	Falcons23-20 (A)
2016	Falcons
2020	Falcons43-6 (A)

^{*} Franchise in LA from 1983-1994

^{*} Franchise in Oakland from 1995-2019

^{*} Franchise in Las Vegas 2020-present

ATLANTA VS. LOS ANGELES CHARGERS

Falcons lead series, 8-3 REGULAR SEASON Points: Falcons 230, Chargers 150

1973	Falcons
1979	Falcons
1988	Chargers
1991	Falcons
1994	Falcons
1997	Falcons
2000	Falcons
2008	Falcons
2012	Falcons
2016	Chargers
2020	Chargers

ATLANTA VS. LOS ANGELES RAMS*

Rams lead series, 48-28-2; Falcons lead postseason, 2-0 REGULAR SEASON POINTS: Rams 1,847, Falcons 1,331 Postseason Points: Falcons 73, Rams 30

1966	Rams 19-14 (A)
1967	Rams
	Rams
1968	Rams
	Rams
1969	Rams
	Rams
1970	Tie10-10 (LA)
	Rams
1971	Tie
	Rams
1972	Falcons
	Rams
1973	Rams
	Falcons
1974	Rams
	Rams
1975	Rams
	Rams
1976	Rams30-14 (A)
	Rams
1977	Falcons
	Rams
1978	Rams10-0 (LA)
	Falcons
1979	Rams
	Rams
1980	Falcons
	Rams 20-17 (LA)(OT)

1981	Rams37-35 (A)
	Rams
1982	Falcons
1983	Rams
	Rams
1984	Falcons
	Rams
1985	Rams
	Falcons
1986	Falcons
	Rams
1987	Falcons
1007	Rams
1988	Rams
1300	Rams
1000	
1989	Rams
	Rams
1990	Rams
	Falcons
1991	Falcons
	Falcons
1992	Falcons30-28 (A)
	Rams
1993	Falcons
	Falcons13-0 (LA)
1994	Falcons
	Falcons8-5 (LA)
1995	Rams21-19 (StL)
	Falcons
1996	Rams
1000	Rams
1997	Falcons
1557	Falcons
1998	Falcons
1990	
1000	Falcons
1999	Rams 35-7 (StL)
	Rams
2000	Rams
	Rams45-29 (StL)
2001	Rams35-6 (A)
	Rams31-13 (StL)
2003	Rams
2004	Falcons
2005 ^	Falcons
2007	Rams
2008	Falcons
2010	Falcons
2013	Falcons
2016	Falcons
2017 *	Falcons
2017	Rams
	prior to 1995; in STL prior to 2016
-rains in LA	אווסו נט וששט, ווו אוב אווטו נט צט וס

* NFC Wildcard | ^ NFC Divisional Playoff

ATLANTA VS. MIAMI

Dolphins lead series, 8-4

REGULAR SEASON POINTS: Dolphins 250, Falcons 223

1970	Dolphins
1974	Dolphins
1980	Dolphins
1983	Dolphins
1986	Falcons
1992	Dolphins
1995	Dolphins
1998	Falcons
2001	Dolphins
2005	Falcons
2009	Falcons
2013	Dolphins

ATLANTA VS. MINNESOTA

Vikings lead series, 19-11; Postseason tied, 1-1 REGULAR SEASON Points: Vikings 708, Falcons 513 Postseason Points: Vikings 57, Falcons 54

1966	Falcons
1967	Falcons
1968	Vikings47-7 (M)
1969	Falcons
1970	Vikings
1971	Vikings24-7 (M)
1973	Falcons
1974	Vikings
1975	Vikings 38-0 (M)
1977	Vikings14-7 (A)
1980	Vikings24-23 (M)
1981	Falcons
1982 *	Vikings
1984	Vikings 27-20 (M)
1985	Falcons
1987	Vikings24-13(M)
1989	Vikings43-17 (M)
1991	Vikings20-19 (A)
1996	Vikings23-17 (A)
1998 **	Falcons
1999	Vikings17-14 (A)
2002	Falcons
2003	Vikings39-26 (A)
2005	Falcons
2007	Vikings 24-3 (M)
2008	Falcons
2011	Falcons
2014	Vikings41-28 (M)
2015	Vikings20-10 (A)
2017	Vikings14-9 (A)

2019	Vikings28-12 (M)
2020	Falcons

^{*} NFC Playoffs | ** NFC Championship

ATLANTA VS. NEW ENGLAND

PATRIOTS leads series, 8-6; PATRIOTS lead postseason, 1-0 REGULAR SEASON Points: Falcons 307, Patriots 272 Postseason Points: Patriots 34, Falcons 28

1972	Patriots
1977	Patriots
1980	Falcons
1983	Falcons
1986	Patriots25-17 (NE)
1989	Falcons
1992	Falcons34-0 (A)
1995	Falcons
1998	Falcons
2001	Patriots
2005	Patriots31-28 (A)
2009	Patriots
2013	Patriots30-23 (A)
2016 *	Patriots
2017	Patriots23-7 (NE)

^{*} Super Bowl LI

ATLANTA VS. NEW ORLEANS

Falcons lead series, 52-51; Falcons lead postseason, 1-0 REGULAR SEASON Points: Falcons 2,269, Saints 2,179 Postseason Points: Falcons 27, Saints 20

1967	Saints27-24 (NO)
1969	Falcons
1970	Falcons
	Falcons 32-14 (A)
1971	Falcons
	Falcons24-20 (NO)
1972	Falcons
	Falcons
1973	Falcons 62-7 (NO)
	Falcons 14-10 (A)
1974	Saints14-13 (NO)
	Saints13-3 (A)
1975	Falcons , 14-7 (A)
	Saints
1976	Saints30-0 (NO)
	Falcons23-20 (A)
1977	Saints21-20 (NO)
	Falcons
1978	Falcons 20-17 (NO)
	Falcons 20-17 (A)
1979	Falcons
	Saints

1980	Falcons
	Falcons
1981	Falcons
	Falcons
1982	Falcons
	Saints35-6 (NO)
1983	Saints
	Saints
1984	Falcons
	Saints
1985	Falcons
	Falcons
1986	Falcons
	Saints14-9 (A)
1987	Saints38-0 (A)
1988	Saints29-21 (A)
	Saints
1989	Saints20-13 (NO)
	Saints
1990	Falcons
	Saints10-7 (NO)
1991	Saints27-6 (A)
	Falcons
	Falcons *27-20 (NO)
1992	Saints
	Saints
1993	Saints34-31 (A)
	Falcons
1994	Saints33-32 (NO)
	Saints29-20 (A)
1995	Falcons 27-24 (NO) (OT)
	Falcons
1996	Falcons
	Falcons
1997	Falcons
	Falcons
1998	Falcons
	Falcons
1999	Falcons
	Falcons
2000	Saints
	Saints23-7 (NO)
2001	Falcons
	Saints28-10 (A)
2002	Falcons
	Falcons
2003	Saints45-17 (A)
	Saints23-20 (NO) (OT)
2004	Falcons
	Saints
2005	Falcons 34-31 (NO)
	Falcons
2006	Saints23-3 (NO)
	Saints
2007	Saints
	Saints34-14 (A)
2008	Falcons

	Saints29-25 (NO)
2009	Saints35-27 (NO)
	Saints26-23 (A)
2010	Falcons 27-24 (NO) (OT)
	Saints17-14 (A)
2011	Saints26-23 (A) (OT)
	Saints
2012	Saints
	Falcons
2013	Saints
	Saints17-13 (A)
2014	Falcons
	Falcons
2015	Saints31-21 (NO)
	Saints20-17(A)
2016	Falcons
	Falcons
2017	Falcons
	Saints
2018	Saints43-37 (A)
	Saints31-17 (NO)
2019	Falcons
	Saints26-18 (A)
2020	Saints24-9 (NO)
	Saints
* NEC Wild C	name of the second

^{*} NFC Wild Card

ATLANTA VS. N.Y. GIANTS

Falcons lead, 13-11; Giants lead postseason, 1-0 REGULAR SEASON Points: Falcons, 432, Giants 413 Postseason Points: Giants 24, Falcons 2

1966	Falcons27-16 (NY)
1968	Falcons
1971	Giants
1974	Falcons14-7 (New Haven)
1977	Falcons
1978	Falcons23-20 (A)
1979	Giants24-3 (NY)
1981	Giants27-24 (A) (OT)
1982	Falcons16-14 (NY)
1983	Giants
1984	Giants19-7 (A)
1988	Giants23-16 (A)
1998	Falcons
2000	Giants13-6 (A)
2002	Falcons17-10 (NY)
2003	Falcons27-7 (NY)
2004	Falcons14-10 (NY)
2006	Giants
2007	Giants
2009	Giants34-31 OT (NY)
2011 ^	Giants 24-2 (NY)
2012	Falcons34-0 (A)

2014	Giants30-20 (NY)	1
2015	Falcons 24-20 (NY)	j
2018	Falcons)

[^] NFC Wildcard Playoff Game

ATLANTA VS. N.Y. JETS

Falcons lead series, 7-5

REGULAR SEASON Points: Jets 229, Falcons 209

1973	Falcons
1980	Jets
1983	Falcons
1986	Jets
1989	Jets
1992	Falcons
1995	Falcons
1998	Jets
2005	Falcons
2009	Falcons
2013	Jets
2017	Falcons

ATLANTA VS. PHILADELPHIA

Eagles lead series, 17-14-1; Eagles lead postseason, 3-1 REGULAR SEASON Points: Eagles 690, Falcons 598 Postseason Points: Eagles 75, Falcons 40

1966	Eagles
1967	Eagles
1969	Falcons
1970	Tie
1973	Falcons
1976	Eagles
1978 *	Falcons
1979	Falcons
1980	Falcons
1981	Eagles
1983	Eagles28-24 (A)
1984	Falcons
1985	Eagles23-17 (P)(OT)
1986	Eagles
1988	Falcons
1990	Eagles24-23 (A)
1994	Falcons
1996	Eagles
1997	Falcons
1998	Falcons
2000	Eagles
2002#	Eagles20-6 (P)
2003	Eagles
2005 ^	Eagles
2005	Falcons
2006	Eagles
2008	Eagles

2009	Eagles34-7 (A)
2010	Eagles
2011	Falcons
2012	Falcons
2015	Falcons
2016	Eagles
2016 #	Eagles
2018	Eagles
2019	Falcons24-20 (P)

^{*} NFC Wild Card | # NFC Divisional Playoff | ^ NFC Championship Game

ATLANTA VS. PITTSBURGH

Steelers lead series, 14-2-1

REGULAR SEASON Points: Steelers 520, Falcons 320

1966	Steelers
1968	Steelers
1970	Falcons
1974	Steelers
1978	Steelers
1981	Steelers
1984	Steelers
1987	Steelers
1990	Steelers
1993	Steelers
1996	Steelers
1999	Steelers
2002	Tie
2006	Falcons
2010	Steelers
2014	Steelers
2018	Steelers

ATLANTA VS. SAN FRANCISCO

49ers lead series, 46-31-1; Postseason series tied, 1-1 REGULAR SEASON POINTS: 49ers 1,856, Falcons 1,387

1966	49ers44-7 (A)
1967	49ers38-7 (SF)
	49ers34-28 (A)
1968	49ers28-13 (SF)
	49ers14-12 (A)
1969	Falcons
	Falcons
1970	Falcons
	49ers 24-20 (SF)
1971	Falcons
	49ers24-3 (SF)
1972	49ers49-14 (A)
	49ers20-0 (SF)
1973	49ers13-9 (A)
	Falcons
1974	49ers16-10 (A)
	49ers27-0 (SF)
1975	Falcons

	Falcons
1976	49ers
	Falcons
1977	Falcons
	49ers10-3 (A)
1978	Falcons
	Falcons
1979	49ers
	Falcons
1980	Falcons
4004	Falcons
1981	Falcons
4000	49ers
1982	Falcons
1983	49ers
1004	Falcons
1984	49ers
1005	49ers
1985	49ers
1006	49ers
1986	Tie
1987	49ers
1987	
1988	49ers
1900	Falcons
1989	49ers
1303	49ers
1990	49ers
1990	49ers
1991	Falcons
1331	Falcons
1992	49ers
1002	49ers
1993	49ers
1000	Falcons
1994	49ers
	49ers
1995	49ers
	Falcons
1996	49ers
	49ers34-10 (A)
1997	49ers34-7 (SF)
	49ers35-28 (A)
1998	49ers31-20 (SF)
	Falcons
	Falcons *20-18 (A)
1999	49ers
	Falcons
2000	Falcons
	49ers16-6 (SF)
2001	49ers
	49ers
2004	Falcons
2007	Falcons
2009	Falcons
2010	Falcons
2012 **	49ers28-24 (A)

2013	49ers 34-24 (SF)
2015	49ers
2016	Falcons
2019	Falcons

^{*} NFC Divisional Playoffs | ** 2012 NFC Championship

ATLANTA VS. SEATTLE

Seahawks lead series, 12-7; Falcons Lead postseason, 2-0 REGULAR SEASON Points: Seahawks 541, Falcons 461 Postseason Points: Falcons 66. Seahawks 48

1976	Seahawks
1979	Seahawks
1985	Seahawks
1988	Seahawks
1991	Falcons
1997	Falcons
2000	Seahawks
2002	Seahawks
2004	Seahawks
2005	Seahawks
2007	Falcons
2010	Falcons 34-18 (S)
2011	Falcons
2012 *	Falcons30-28 (A)
2013	Seahawks
2016	Seahawks
2016 *	Falcons
2017	Falcons
2019	Seahawks
2020	Seahawks
* NFC Divisi	onal Playoffs

ATLANTA VS. TAMPA BAY

Falcons lead series, 28-27 REGULAR SEASON Points: Bucs 1,245, Falcons 1,199

1977	Falcons
1978	Bucs
1979	Falcons17-14 (A)
1981	Bucs
1984	Bucs
1986	Falcons 23-20 (TB) (OT)
1987	Bucs
1988	Falcons17-10 (A)
1990	Bucs
1991	Falcons
1992	Falcons35-7 (TB)
1993	Bucs
1994	Falcons
1995	Falcons
1997	Bucs
1999	Bucs19-10 (TB)
2000	Bucs27-14 (A)
2002	Bucs20-6 (A)

	Bucs
2003	Bucs
	Falcons
2004	Falcons
	Bucs27-0 (TB)
2005	Bucs30-27 (A)
	Bucs
2006	Falcons
	Falcons
2007	Bucs
	Bucs
2008	Bucs
	Falcons
2009	Falcons
	Falcons
2010	Falcons
	Falcons
2011	Bucs
	Falcons
2012	Falcons
	Bucs
2013	Falcons
	Bucs
2014	Falcons
	Falcons
2015	Buccaneers
	Buccaneers23-19 (TB)
2016	Buccaneers
	Falcons
2017	Falcons
	Falcons
2018	Falcons
	Falcons
2019	Buccaneers
	Falcons
2020	Buccaneers
	Buccaneers

^{*} Franchise in Houston prior to 1997 and known as Houston Oilers;

Team name from 1997-98 was Tennessee Oilers;

in 1999 team was renamed Tennessee Titans.

ATLANTA VS. WASHINGTON

Redskins lead series, 14-10-1; Redskins lead postseason,1-0 REGULAR SEASON Points: Redskins 598, Falcons 479

1966	Redskins
1967	Tie20-20 (A)
1969	Redskins
1972	Redskins
1975	Redskins
1977	Redskins
1978	Falcons
1979	Redskins
1980	Falcons
1983	Redskins
1984	Redskins
1985	Redskins
1987	Falcons
1989	Redskins
1991	Redskins
1991 *	Redskins
1992	Redskins
1993	Redskins
1994	Falcons
2003	Redskins
2006	Falcons
2009	Falcons
2012	Falcons
2013	Falcons
2015	Falcons
2018	Falcons

^{*} NFC Divisional Playoffs

ATLANTA VS. TENNESSEE*

Titans Lead, 8-7

REGULAR SEASON Points: Falcons 341, Titans 317

1972	Falcons
1976	Oilers
1978	Falcons
1981	Falcons
1984	Falcons
1987	Oilers
1990	Falcons
1993	Oilers
1996	Oilers
1999	Titans
2003	Titans
2007	Titans
2011	Falcons
2015	Falcons
2019	Titans

	1966				
	COACH: NORB HECKER				
9/11	LA	14-19	L	54,418	
9/18	@PHI	10-23	L	54,049	
9/25	@DET	10-28	L	47,615	
10/2	DAL	14-47	L	56,990	
10/9	@WAS	20-33	L	50,116	
10/16	SF	7-44	L	54,788	
10/23	@GB MIL	3-56	L	48,623	
10/30	CLE	17-49	L	57,235	
11/13	BAL	7-19	L	58,850	
11/20	@NYG	27-16	W	62,746	
11/27	@CHI	6-23	L	44,777	
12/4	@MIN	20-13	W	37,117	
12/11	STL	16-10	W	57,169	
12/18	PIT	33-57	L	56,229	
	DECORD. 2 11	CTTILINI EACT	OONEEDE	NOC	

		1967		
	COAC	H: NORB HEC	KER	
9/17	@BAL	31-38	L	56,715
9/24	@SF	7-38	L	30,207
10/1	@GB MIL	0-23	L	49,467
10/8	PHI	7-38	L	53,868
10/15	WAS	20-20	Т	56,538
10/22	@DET	3-24	L	50,601
10/29	MIN	21-20	W	52,859
11/5	@DAL	7-37	L	54,751
11/12	BAL	7-49	L	58,850
11/19	LA	3-31	L	56,871
11/20	@NO	24-27	L	83,437
12/3	@LA	3-20	L	46,395
12/10	SF	28-34	L	51,798
12/17	CHI	14-23	L	54,107
	RECORD: 6	-8 (3RD IN C	OASTAL)	

		1968		
	COACH: BROCI	KLIN (2-9); HI	ECKER (O	-3)
9/14	@MIN	7-47	L	45,563
9/22	BAL	20-28	L	50,428
9/29	@SF	13-28	L	27,471
10/6	GB	7-38	L	58,850
10/13	NYG	24-21	W	49,962
10/20	@LA	14-27	L	54,443
10/27	@CLE	7-30	L	67,723
11/3	PIT	21-41	L	47,727
11/10	LA	10-17	L	53,979
11/17	@CHI	16-13	W	44,214
11/24	@STL	12-17	L	43,246
12/1	@BAL	0-44	L	60,238
12/8	DET	7-24	L	49,437
12/15	SF	12-14	L	44,977
	RECORD: 2:	-12 [4TH IN C	:nastai ì	

		1969		
	COACH: N	ORM VAN BR	OCKLIN	
9/21	SF	24-12	W	45,940
9/28	@LA	7-17	L	58,031
10/5	BAL	14-21	L	57,806
10/12	DAL	17-24	L	54,833
10/19	@SF	21-7	W	28,684
10/26	@GB	10-28	L	50,861
11/2	LA	6-38	L	58,850
11/9	@DET	21-27	L	53,242
11/16	CHI	48-31	W	53,722
11/23	@WAS	20-27	L	50,345
11/30	@BAL	6-13	L	60,238
12/7	NO	45-17	W	51,021
12/14	@PHI	27-3	W	60,658
12/21	MIN	10-3	W	52,872
	RECORD: 6-	-8 (3RD IN C	COASTAL)	

		1970			
	COACH: N	ORM VAN BR	OCKLIN		
9/20	@NO	14-3	W	77,042	
9/27	@GB	24-27	L	56,263	
10/4	SF	21-20	W	58,850	
10/11	@DAL	0-13	L	53,611	
10/18	@DEN	10-24	L	50,705	
10/25	NO	32-14	W	58,850	
11/1	CHI	14-23	L	58,850	
11/8	@LA	10-10	T	67,232	
11/15	@PHI	13-13	T	55,425	
11/22	LA	7-17	L	58,850	
11/30	MIA	7-20	L	54,036	
12/6	@SF	20-24	L	41,387	
12/13	PIT	27-16	W	54,162	
12/20	MIN	7-37	L	57,992	
	RECORD: 4-8	-2 (3RD IN I	NEC WES	r)	

		1071		
		1971		
	COACH: N	IORM VAN BR	OCKLIN	
9/19	SF	20-17	W	56,990
9/26	@LA	20-20	T	57,895
10/3	@DET	38-41	L	54,418
10/10	STL	9-26	L	58,850
10/17	LA	16-24	L	58,850
10/24	NO	28-6	W	58,850
10/31	@CLE	31-14	W	76,825
11/7	@CIN	9-6	W	59,604
11/14	NYG	17-21	L	58,850
11/22	GB	28-21	W	58,850
11/28	@MIN	7-24	L	49,784
12/5	OAK	24-13	W	58,850
12/12	@SF	3-24	L	44,582
12/19	@NO	24-20	W	75,954
	RECORD: 7-0	6-1 (3RD IN N	IFC WES	r)

		1972		
	COACH: N	ORM VAN BR	OCKLIN	
9/17	@CHI	37-21	W	55,701
9/24	@NE	20-21	L	60,999
10/1	LA	31-3	W	58,850
10/8	DET	23-26	L	58,850
10/15	@NO	21-14	W	66,294
10/22	@GB MIL	10-9	W	47,967
10/29	SF	14-49	L	58,850
11/5	@LA	7-20	L	75,081
11/12	NO	36-20	W	58,850
11/20	@WAS	13-24	L	53,039
11/26	DEN	23-20	W	58,850
12/3	HOU	20-10	W	58,850
12/10	@SF	0-20	L	61,214
12/17	KC	14-17	L	58,850
	DE0000 7	T COND IN N	EO MEOT	•

		1973		
	COACH: N	IORM VAN BRI	OCKLIN	
9/16	@NO	62-7	W	66,428
9/23	@LA	0-31	L	64,528
10/1	@DET	6-31	L	45,519
10/7	SF	9-13	L	58,850
10/14	CHI	46-6	W	58,850
10/21	@SD	41-0	W	41,527
10/28	@SF	17-3	W	56,825
11/4	LA	15-13	W	58,850
11/11	@PHI	44-27	W	63,114
11/19	MIN	20-14	W	58,850
11/25	@NYJ	28-20	W	61,327
12/2	BUF	6-17	L	58,850
12/9	STL	10-32	L	58,850
12/16	NO	14-10	W	58,850
	RECORD: 9	-5 (2ND IN NF	C WEST)

		1974			
	COACH: N	IORM VAN BR	OCKLIN		
9/15	DAL	0-24	L	57,322	_
9/22	SF	10-16	L	47,686	
9/29	@NO	13-14	L	62,273	
10/6	@NYG	14-7	W	50,415	
10/13	CHI	13-10	W	47,835	
10/20	NO	3-13	L	47,127	
10/28	@PIT	17-24	L	48,094	
11/3	@MIA	7-42	L	64,399	
11/10	@LA	0-21	L	70,056	
11/17	BAL	7-17	L	41,278	
11/24	@SF	0-27	L	45,435	
12/1	LA	7-30	L	18,648	
12/7	@MIN	10-23	L	47,105	
12/15	GB	10-3	W	10,020	
	RECORD: 3-	11 (2ND IN N	FC WEST	1	

		1975		
	COACH	I: MARION CAMI	PBELL	
9/21	@STL	20-23	L	42,172
9/28	DET	14-17	L	45,218
10/5	NO	14-7	W	29,444
10/12	@SF	17-3	W	44,043
10/19	@LA	7-22	L	64,843
10/26	CIN	14-21	L	45,811
11/2	@NO	7-23	L	49,342
11/9	@MIN	0-38	L	43,751
11/16	LA	7-16	L	44,595
11/23	DEN	35-21	W	28,686
11/30	@OAK	34-37(OT)	L	50,860
12/7	WAS	27-30	L	52,809
12/14	SF	31-9	W	38,501
12/21	@GB	13-22	L	56,267
	RECORD: 4	1-10 (4TH IN NF	C WEST)

		1976				
COACH: MARION CAMPBELL						
9/12	LA	14-30	L	53,607		
9/19	@DET	10-24	L	50,840		
9/26	@CHI	10-0	W	41,029		
10/3	PHI	13-14	L	45,535		
10/10	@NO	0-30	L	51,521		
10/17	CLE	17-20	L	33,364		
10/23	@SF	0-15	L	50,240		
10/31	NO	23-20	W	34,127		
11/7	@SEA	13-30	L	57,985		
11/14	SF	21-16	W	20,058		
11/21	DAL	17-10	W	54,992		
11/28	@HOU	14-20	L	25,838		
12/4	@LA	0-59	L	57,366		
12/12	GB	20-24	L	23,436		
RECORD: 4-10 (4TH IN NEC WEST)						

		1977		
	COACH	I: LEEMAN BEN	NETT	
9/18	LA	17-6	W	55,956
9/25	@WAS	6-10	L	55,031
10/2	NYG	17-3	W	46,374
10/9	@SF	7-0	W	38,009
10/16	@BUF	0-3	L	27,348
10/23	@CHI	16-10	W	49,407
10/30	MIN	7-14	L	59,257
11/6	SF	3-10	L	46,577
11/13	DET	17-6	W	47,451
11/20	@NO	20-21	L	43,135
11/27	@TB	17-0	W	43,592
12/4	NE	10-16	L	57,911
12/11	@LA	7-23	L	52,574
12/18	NO	35-7	W	36,895
	RECORD: 7	-7 (2ND IN N	FC WEST]	ı

		1978		
	COACH	: LEEMAN BEN	INETT	
9/3	HOU	20-14	W	57,328
9/10	@LA	0-10	L	46,201
9/17	CLE	16-24	L	56,648
9/24	@TB	9-14	L	58,072
10/1	NYG	23-20	W	47,765
10/8	@PIT	7-31	L	48,202
10/15	DET	14-0	W	51,172
10/22	@SF	20-17	W	34,133
10/30	LA	15-7	W	57,250
11/5	SF	21-10	W	55,468
11/12	@NO	20-17	W	70,323
11/19	@CHI	7-13	L	46,022
11/26	NO	20-17	W	55,121
12/3	@CIN	7-37	L	25,601
	RECORD: 9	-7 (2ND IN N	C WEST)
		POSTSEASON		
	NFC V	VILD CARD GAI	ИE	
12/24	PHI	14-13	W	49,447
	NFC V	VILD CARD GAI	ИE	
12/31	@DAL	20-27	L	60,338

		1979		
	COACI	H: LEEMAN BENN	IETT	
9/2	@NO	40-34(OT)	W	70,940
9/10	@PHI	14-10	W	55,935
9/16	DEN	17-20(OT)	L	57,677
9/23	@DET	23-24	L	56,249
9/30	WAS	7-16	L	56,819
10/7	GB	25-7	W	56,184
10/14	@OAK	19-50	L	52,900
10/21	@SF	15-20	L	33,952
10/29	SEA	28-31	L	52,566
11/4	TB	17-14	W	55,150
11/11	@NYG	3-24	L	60,860
11/19	@LA	14-20	L	54,097
11/25	NO	6-37	L	42,815
12/2	@SD	28-26	W	50,198
	RECORD: 6	-10 (3RD IN NFI	C WEST)	

		1980		
	COACI	H: LEEMAN BENN	ETT	
9/7	@MIN	23-24	L	44 773
9/14	@NE	37-21	W	48,321
9/21	MIA	17-20	L	54,479
9/28	@SF	20-17	W	56,518
10/5	DET	43-28	W	57,652
10/12	NYJ	7-14	L	57,458
10/19	@NO	41-14	W	62,651
10/26	LA	13-10	W	57,401
11/2	@BUF	30-14	W	57,959
11/9	@STL	33-27(OT)	W	48,662
11/16	NO	31-13	W	53,871
11/23	CHI	28-17	W	49,164
11/30	WAS	10-6	W	55,665
12/7	@PHI	20-17	W	70,205
12/14	SF	35-10	W	55,767
12/21	@LA	17-20(OT)	L	62,469
	RECORD: 1	2-4 (1ST IN NFC	WEST)	
POSTSEASON				
	NFC	WILD CARD GAMI	E	
1/4	DAL	27-30	L	60,022

		1981		
	COAC	H: LEEMAN BEN	NETT	
9/6	NO	27-0	W	57,406
9/13	@GB	31-17	W	55,382
9/20	SF	34-17	W	56,653
9/27	@CLE	17-28	L	78,283
10/5	@PHI	13-16	L	71,488
10/11	LA	35-37	L	57,841
10/18	STL	41-20	W	51,428
10/25	NYG	24-27(OT)	L	48,410
11/1	@NO	41-10	W	63,637
11/8	@SF	14-17	L	59,127
11/15	PIT	20-34	L	57,485
11/23	MIN	31-30	W	54,086
11/29	@HOU	31-27	W	40,201
12/6	@TB	23-24	L	69,221
12/14	@LA	16-21	L	57,054
12/20	CIN	28-30	L	35,972
	BECORD: 7	7-9 (2ND IN NE	r west	1

		1982		
	COA	CH: DAN HENNIN	NG	
9/4	@CHI	20-17	W	60,165
9/11	NYG	13-16(OT)	L	52,850
9/18	@DET	30-14	W	54,622
9/25	@SF	20-24	L	57,814
10/2	PHI	24-28	L	50,621
10/9	NO	17-19	L	51,654
10/16	@LA	21-27	L	50,404
10/23	@NYJ	27-21	W	46,878
10/30	NE	24-13	W	47,546
11/6	@NO	10-27	L	67,062
11/14	LA	13-36	L	31,203
11/20	SF	28-24	W	32,782
11/27	GB	47-41(OT)	W	35,688
12/4	@WAS	21-37	L	52,074
12/10	@MIA	24-31	L	56,725
12/18	BUF	31-14	W	31,01
	RECORD: 7	.9 (4TH IN NFC	WEST)	

		1984			
COACH: DAN HENNING					
9/2	@NO	36-28	W	66,652	
9/9	DET	24-27(OT)	L	49,878	
9/16	@MIN	20-27	L	53,955	
9/23	HOU	42-10	W	45,248	
9/30	@SF	5-14	L	57,990	
10/7	@LA	30-28	W	47,832	
10/14	NYG	7-19	L	50,268	
10/22	LA	10-24	L	52,861	
10/28	@PIT	10-35	L	55,971	
11/5	@WAS	14-27	L	51,301	
11/11	NO	13-17	L	40,590	
11/18	CLE	7-23	L	28,280	
11/25	@CIN	14-35	L	44,678	
12/2	SF	7-35	L	29,644	
12/9	@TB	6-23	L	33,808	
12/16	PHI	26-10	W	15,582	
RECORD: 4-12 (4TH IN NFC WEST)					

		1985			
COACH: DAN HENNING					
9/8	DET	27-28	L	37,785	
9/15	@SF	16-35	L	58,923	
9/22	DEN	28-44	L	37,903	
9/29	@LA	6-17	L	49,870	
10/6	SF	17-38	L	44,740	
10/13	@SEA	26-30	L	60,430	
10/20	NO	31-24	W	44,784	
10/27	@DAL	10-24	L	57,941	
11/3	WAS	10-44	L	42,209	
11/10	@PHI	17-23(OT)	L	63,694	
11/17	LA	30-14	W	29,960	
11/24	@CHI	0-36	L	65,790	
12/1	LA RAID.	24-34	L	20,585	
12/8	@KC	10-38	L	18,199	
12/15	MIN	14-13	W	14,167	
12/22	@NO	16-10	W	37,717	
	RECORD: 4	-12 (4TH IN NF	c WEST)		

1986					
	COA	CH: DAN HENNIN	G		
9/7	@NO	31-10	W	67,950	
9/14	STL	33-13	W	46,463	
9/21	@DAL	37-35	W	62,880	
9/28	@TB	23-20(OT)	W	38,950	
10/5	PHI	0-16	L	57,104	
10/12	LA	26-14	W	51,662	
10/19	SF	10-10(OT)	Т	55,306	
10/26	@LA	7-14	L	56,993	
11/2	@NE	17-25	L	60,597	
11/9	NYJ	14-28	L	53,476	
11/16	CHI	10-13	L	55,520	
11/23	@SF	0-20	L	58,747	
11/30	@MIA	20-14	W	53,762	
12/7	IND	23-28	L	30,397	
12/14	NO	9-14	L	39,994	
12/21	@DET	20-6	W	35,255	
	RECORD: 7-	8-1 (3RD IN NF	C WEST	1	

		1987		
	COA	CH: MARION CAMPBE	LL	
9/13	@TB	10-48	L	51,250
9/20	WAS	21-20	W	50,882
9/27	@NO	(CANCELLED BY STRIKE)	L	37,903
10/4	PIT	12-28	L	16,667
10/11	SF	17-25	L	8,684
10/18	LA	24-20	W	15,813
10/25	@HOU	33-37	L	29,062
11/1	NO	0-38	L	42,196
11/8	@CLE	3-38	L	71,135
11/15	CIN	10-16	L	25,758
11/22	@MIN	13-24	L	53,866
11/29	STL	21-34	L	15,909
12/6	@DAL	21-10	W	40,103
12/13	@LA	0-33	L	43,310
12/20	@SF	7-35	L	54,698
12/27	DET	13-30	L	13,906
	RECORD	1: 3-12 (4TH IN NEC)	WEST	

		1988		
	соасн: м	ARION CAM	PBELL	
9/4	@DET	17-31	L	31,075
9/11	NO	21-29	L	48,901
9/18	@SF	34-17	W	60,168
9/25	@DAL	20-26	L	39,702
10/2	SEA	20-31	L	28,619
10/9	LA	0-33	L	30,852
10/16	@DEN	14-30	L	75,287
10/23	NYG	16-23	L	45,092
10/30	@PHI	27-24	W	60,091
11/6	GB	20-0	W	29,952
11/13	SD	7-10	L	26,329
11/20	@LA RAID.	12-6	W	40,967
11/27	TB	17-10	W	14,020
12/4	SF	3-13	L	44,048
12/11	@LA	7-22	L	42,828
12/18	@NO	9-10	L	60,566
	RECORD: 5-11	(4TH IN NE	C WEST)	

		1989		
	COACH:	MARION CAMP	BELL	
9/10	LA	21-31	L	38,708
9/17	DAL	27-21	W	55,285
9/24	@IND	9-13	L	57,816
10/1	@GB MIL	21-23	L	54,647
10/8	@LA	14-26	L	52,182
10/15	NE	16-15	W	39,697
10/22	@PHO	20-34	L	33,894
10/29	@NO	13-20	L	65,153
11/5	BUF	30-28	W	45,267
11/12	@SF	3-45	L	59,914
11/19	NO	17-26	L	53,173
11/26	@NYJ	7-27	L	40,429
12/3	SF	10-23	L	43,128
12/10	@MIN	17-43	L	58,116
12/17	WASH	30-31	L	37,501
V	DET	24-31	L	7,792
	RECORD: 3-	13 (4TH IN NFC	WEST)	

		1990		
	COACH	: JERRY GLANV	/ILLE	
9/9	HOU	47-27	W	56,222
9/16	@DET	14-21	L	48,961
9/23	@SF	13-19	L	62,858
10/7	NO	28-27	W	57,401
10/14	SF	35-45	L	57,921
10/21	@LA	24-44	L	54,761
10/28	CIN	38-17	W	53,214
11/4	@PIT	9-21	L	57,09
11/11	@CHI	24-30	L	62,855
11/18	PHI	23-24	L	53,755
11/25	@NO	7-10	L	68,629
12/2	@TB	17-23	L	42,839
12/9	PHO	13-24	L	36,222
12/16	@CLE	10-13	L	46,536
12/23	LA	20-13	W	30,021
12/30	DAL	26-7	W	50,097
	DECODD: E	-11 [//TH IN NE	C WEST)	

		1991		
	COACI	H: JERRY GLANN	/ILLE	
9/1	@KC	3-14	L	74,246
9/8	MIN	19-20	L	50,936
9/15	@SD	13-10	W	44,804
9/22	LA RAID.	21-17	W	53,615
9/29	NO	6-27	L	56,556
10/13	@SF	39-34	W	57,343
10/20	@PHO	10-16	L	24,124
10/27	LA	31-14	W	50,187
11/3	SF	17-14	W	51,259
11/10	@WAS	17-56	L	52,641
11/17	TB	43-7	W	41,274
11/24	@NO	23-20(OT)	W	68,591
12/1	GB	35-31	W	43,270
12/8	@LA	31-14	W	35,315
12/15	SEA	26-13	W	55,834
12/22	@DAL	27-31	L	60,962
	RECORD: 11	D-6 (5TH IN NF	C WEST	r)
		POSTSEASON		
	NFC	WILD CARD GAM	IE	
12/29	@NO	27-20	W	68,794
	NFC	WILD CARD GAM	ΙE	
1/4/92	@WAS	7-24	L	55,181

		1992				
	COACH: JERRY GLANVILLE					
9/6	NYJ	20-17	W	65,585		
9/13	@WAS	17-24	L	54,343		
9/20	NO	7-10	L	67,328		
9/27	@CHI	31-41	L	63,528		
10/4	GB	24-10	W	63,769		
10/11	@MIA	17-21	L	68,633		
10/18	@SF	17-56	L	63,302		
11/1	LA	30-28	W	62,168		
11/9	SF	3-41	L	67,404		
11/15	PHO	20-17	W	58,477		
11/22	@BUF	14-41	L	80,004		
11/29	NE	34-0	W	54,494		
12/3	@NO	14-22	L	68,591		
12/13	@TB	35-7	W	39,056		
12/21	DAL	17-41	L	67,036		
12/27	@LA	27-38	L	37,706		
	RECORD: 6-	10 (3RD IN NI	C WEST)			

		1993			
COACH: JERRY GLANVILLE					
9/5	@DET	13-30	L	56,216	
9/12	NO	31-34	L	64,287	
9/19	@SF	30-37	L	63,032	
9/27	PIT	17-45	L	65,477	
10/3	@CHI	0-6	L	57,441	
10/14	LA	30-24	W	45,231	
10/24	@NO	26-15	W	69,043	
10/31	ТВ	24-31	L	50,647	
11/14	@LA	13-0	W	37,073	
11/21	DAL	27-14	W	67,337	
11/28	CLE	17-14	W	54,510	
12/05	@HOU	17-33	L	58,186	
12/11	SF	27-24	W	64,688	
12/19	@WAS	17-30	L	50,192	
12/26	@CIN	17-21	L	27,014	
1/2	PHO	10-27	L	44,360	
	RECORD: 6-	10 (3RD IN NF	C WEST)		

		1994			
COACH: JUNE JONES					
9/4	@DET	28-31(OT)	L	60,740	
9/11	LA	31-13	W	55,378	
9/18	KC	10-30	L	67,357	
9/25	@WAS	27-20	W	53,238	
10/2	@LA	8-5	W	34,599	
10/9	TB	34-13	W	52,633	
10/16	SF	3-42	L	67,298	
10/23	@LA RAID.	17-30	L	42,192	
11/6	SD	10-9	W	59,217	
11/13	@NO	32-33	L	60,313	
11/20	@DEN	28-32	L	70,594	
11/27	PHI	28-21	W	60,008	
12/4	@SF	14-50	L	60,549	
12/11	NO	20-29	L	61,307	
12/21	@GB MIL	17-21	L	54,885	
12/27	AZ	10-6	W	35,311	
	RECORD: 7-	9 (3RD IN NFO	WEST)		

		1995		
	CO	ACH: JUNE JONE	S	
9/4	CAR	23-20(OT)	W	58,808
9/10	@SF	10-41	L	63,627
9/17	@NO	27-24(OT)	W	57,442
9/24	NYJ	13-3	W	40,778
10/1	NE	30-17	W	47,114
10/12	@STL	19-21	L	59,700
10/22	@TB	24-21	W	66,135
10/29	DAL	13-28	L	70,089
11/5	DET	34-22	W	49,619
11/12	@BUF	17-23	L	62,690
11/19	STL	31-6	W	46,309
11/26	@AZ	37-40(OT)	L	35,147
12/3	@MIA	20-21	L	63,395
12/10	NO	19-14	W	54,603
12/17	@CAR	17-21	L	53,833
12/24	SF	28-27	W	51,785
	RECORD: 9	9-7 (2ND IN NFC	WEST)	
		POSTSEASON		
	NFC	WILD CARD GAMI		
12/31	@GB	20-37	L	60,453

		1996			
COACH: JUNE JONES					
9/1	@CAR	6-29	L	69,522	
9/8	MIN	17-23	L	42,688	
9/22	PHI	18-33	L	40,107	
9/29	@SF	17-39	L	62,995	
10/6	@DET	24-28	L	58,666	
10/13	HOU	13-23	L	35,401	
10/20	@DAL	28-32	L	64,091	
10/27	PIT	17-20	L	58,760	
11/3	CAR	20-17	W	42,726	
11/10	@STL	16-59	L	58,776	
11/17	NO	17-15	W	43,119	
11/24	@CIN	31-41	L	44,868	
12/2	SF	10-34	L	46,318	
12/8	@NO	31-15	W	32,923	
12/15	STL	27-34	L	26,519	
12/22	@JAC	17-19	L	71,449	
	RECORD: 3-	-13 (4TH IN NF	C WEST)		

		1997			
	COA	CH: DAN REEVE	S		
8/31	@DET	17-28	L	61,244	_
9/7	CAR	6-9	L	51,829	
9/14	OAK	31-36	L	47,922	
9/21	@SF	7-34	L	60,404	
9/28	DEN	21-29	L	48,211	
10/12	@NO	23-17	W	65,619	
10/19	SF	28-35	L	53,378	
10/26	@CAR	12-21	L	54,675	
11/2	STL	34-31	W	36,583	
11/9	TB	10-31	L	46,018	
11/16	@STL	27-21	W	64,299	
11/23	NO	20-3	W	48,620	
11/30	@SEA	24-17	W	52,584	
12/7	@SD	14-3	W	46,317	
12/14	PHI	20-17	W	42,866	
12/21	@ARZ	26-29	L	32,003	
	RECORD: 7-	-9 (3RD IN NF	C WEST)		

9/13	PHI	17-12	W	46,456
9/27	@SF	20-31	L	62,296
10/4	CAR	51-23	W	50,724
10/11	@NYG	34-20	W	71,173
10/18	NO	31-23	W	60,774
10/25	@NYJ	3-28	L	71,573
11/1	STL	37-15	W	37,996
11/8	@NE	41-10	W	59,790
11/15	SF	31-19	W	69,828
11/22	CHI	20-13	W	60,804
11/29	@STL	21-10	W	47,971
12/6	IND	28-21	W	61,141
12/13	@NO	27-17	W	61,678
12/20	@DET	24-17	W	67,143
12/27	MIA	38-16	W	69,754
	RECORD: 14	4-2 (1ST IN NFC	WEST)	
		POSTSEASON		
	NFC DIVIS	IONAL PLAYOFF (SAME	
1/9	SF	20-18	W	70,262
	NFC CH	AMPIONSHIP GA	ME	
1/17	@MIN	30-27(OT)	W	64,060
	SUF	PER BOWL XXXIII		
1/31	VS DEN	19-34	L	74,803

1998 COACH: DAN REEVES

19-14

W

65,129

@CAR

9/6

		1999				
	COACH: DAN REEVES					
9/12	MIN	14-17	L	69,555		
9/20	@DAL	7-24	L	63,663		
9/26	@STL	7-35	L	63,253		
10/3	BAL	13-19(OT)	L	50,712		
10/10	@NO	20-17	W	57,289		
10/17	STL	13-41	L	51,973		
10/25	@PIT	9-13	L	58,141		
10/31	CAR	27-20	W	52,594		
11/7	JAC	7-30	L	68,466		
11/21	@TB	10-19	L	65,158		
11/28	@CAR	28-34	L	55,507		
12/5	NO	35-12	W	62,568		
12/12	@SF	7-26	L	67,465		
12/19	@TEN	17-30	L	66,196		
12/26	ARZ	37-14	W	47,074		
1/3	SF	34-29	W	57,980		
	RECORD: 5	5-11 (3RD IN NFO	WEST)			

		2000		
	COA	CH: DAN REEVI	ES	
9/3	SF	36-28	W	54,626
9/10	@DEN	14-42	L	75,466
9/17	@CAR	15-10	W	73,025
9/24	STL	20-41	L	58,761
10/1	@PHI	10-38	L	65,424
10/8	NYG	6-13	L	50,947
10/15	@STL	29-45	L	66,019
10/22	NO	19-21	L	56,508
10/29	CAR	13-12	W	46,178
11/5	TB	14-27	L	70,097
11/12	@DET	10-13	L	74,309
11/19	@SF	6-16	L	67,447
11/26	@OAK	14-41	L	55,175
12/3	SEA	10-30	L	44,680
12/17	@NO	7-23	L	64,900
12/24	KC	29-13	W	41,017
	RECORD: 4-	-12 (5TH IN NF	C WEST)	

		2001				
	COACH: DAN REEVES					
9/9	@SF	13-16(OT)	J	GE 000		
9/23	CAR	24-16	W	65,989 49.312		
				-,-		
9/30	@ARZ	34-14	W	28,878		
10/7	CHI	3-31	L	47,640		
10/14	SF	31-37(OT)	L	65,424		
10/21	@NO	20-13	W	70,020		
11/4	NE	10-24	L	45,572		
11/11	DAL	20-13	W	70,452		
11/18	@GB	23-20	W	59,849		
11/25	@CAR	10-7	W	72,234		
12/2	STL	6-35	L	60,787		
12/9	NO	10-28	L	68,826		
12/16	@IND	27-41	L	55,603		
12/23	BUF	33-30	W	43,320		
12/30	@MIA	14-21	L	73,619		
1/6	@STL	13-31	L	66,033		
	RECORD: 7	7-9 (5TH IN NFC	WEST)			
		POSTSEASON				
	NFC	WILD CARD GAME				
1/4	AT GB	27-7	W	65,358		
	NFC DIVIS	SIONAL PLAYOFF (SAME			
1/11	AT PHI	6-20	L	66,452		

		2002				
	COACH: DAN REEVES					
9/8	@GB	34-37(OT)	L	63,127		
9/15	CHI	13-14	L	68,081		
9/22	CIN	30-3	W	68,129		
10/6	TB	6-20	L	68,936		
10/13	@NYG	17-10	W	78,728		
10/20	CAR	30-0	W	68,056		
10/27	@NO	37-35	W	67,883		
11/3	BAL	20-17	W	68,532		
11/10	@PIT	34-34(OT)	Т	62,779		
11/17	NO	24-17	W	70,382		
11/24	@CAR	41-0	W	72,533		
12/1	@MIN	30-24(OT)W	63,947		
12/8	@TB	10-34	L	65,648		
12/15	SEA	24-30(OT)	L	69,551		
12/22	DET	36-15	W	69,307		
12/29	@CLE	16-24	L	73,528		
	RECORD: 9-	6-1 (2ND IN NFO	C SOUTH)		

		2003			
	COACH: REEVE	S (3-10); PH	ILIPS (2-1)	l	
9/7	@DAL	27-13	W	64,104	_
9/14	WAS	31-33	L	70,241	
9/21	TB	10-31	L	70,871	
9/28	@CAR	3-23	L	72,765	
10/5	MIN	26-39	L	70,427	
10/13	@STL	0-36	L	66,075	
10/19	NO	17-45	L	70,837	
11/2	PHI	16-23	L	70,064	
11/9	@NYG	27-7	W	78,813	
11/16	@NO	20-23(OT)	L	68,432	
11/23	TEN	31-38	L	70,891	
11/30	@HOU	13-17	L	70,388	
12/7	CAR	20-14(OT)	W	70,079	
12/14	@IND	7-38	L	57,103	
12/21	@TB	30-28	W	65,572	
12/28	JAC	21-14	W	70,266	
	RECORD: 5-11	(4TH IN NFI	C SOUTH)		

		2004		
	CC	DACH: JIM MORA		
9/12	@SF	21-19	W	65,584
9/19	STL	34-17	W	70,882
9/26	ARZ	6-3	W	70,534
10/3	@CAR	27-10	W	73,461
10/10	DET	10-17	L	70,434
10/17	SD	21-20	W	70,187
10/24	@KC	10-56	L	78,260
10/31	@DEN	41-28	W	75,083
11/14	TB	24-14	W	70,810
11/21	@NYG	14-10	W	78,793
11/28	NO	24-21	W	70,521
12/5	@TB	0-27	L	65,556
12/12	OAK	35-10	W	70,616
12/18	CAR	34-31(OT)	W	70,845
12/26	@NO	13-26	L	64,900
1/2	@SEA	26-28	L	66,740
	RECORD: 1	1-5 (1ST IN NFC	SOUTH)	
		POSTSEASON		
	NFC DIVIS	SIONAL PLAYOFF	SAME	
1/15	STL	47-17	W	70,709
	NFC CH	HAMPIONSHIP GA	ME	
1/23	@PHI	10-27	L	67,717

		2005		
	CC	DACH: JIM MORA		
9/12	PHI	14-10	W	70,806
9/18	@SEA	18-21	L	66,030
9/25	@BUF	24-21	W	72,032
10/2	MIN	30-10	W	69,552
10/9	NE	28-31	L	71,079
10/16	@NO	34-31	W	65,562
10/24	NYJ	27-14	W	70,995
11/6	@MIA	17-10	W	72,187
11/13	GB	25-33	L	71,001
11/20	TB	27-30	L	70,794
11/24	@DET	27-7	W	62,390
12/4	@CAR	6-24	L	73,661
12/12	NO	36-17	W	70,083
12/18	@CHI	3-16	L	62,170
12/25	@TB	24-27(OT)	L	65,482
1/1	CAR	11-44	L	70,796
	RECORD: 8	-8 (3RD IN NFC	SOUTH)	

		2006		
	CO	ACH: JIM MOR <i>I</i>	1	
9/10	@CAR	20-6	W	73,522
9/17	TB	14 -3	W	70,828
9/25	@NO	3-23	L	70,003
10/1	ARZ	32-10	W	68,981
10/15	NYG	14-27	L	70,840
10/22	PIT	41-38	W	71,151
10/29	@CIN	29-27	W	65,978
11/5	@DET	14-30	L	60,987
11/12	CLE	13-17	L	70,793
11/19	@BAL	10-24	L	70,790
11/26	NO	13-31	L	70,933
12/3	@WAS	24-14	W	86,436
12/10	@TB	17-6	W	65,691
12/16	DAL	28-38	L	71,102
12/24	CAR	3-10	L	68,834
12/31	@PHI	17-24	L	69,341
	RECORD: 7-	9 (3RD IN NFC	: SOUTH)	

		2007			
	COACH: PET	RINO (3-10); THO	IMAS (1-	2)	
9/9	@MIN	3-24	L	62,815	
9/16	@JAC	7-13	L	61,821	
9/23	CAR	20-27	L	68,175	
9/30	HOU	26-16	W	69,312	
10/7	@TEN	10-13	L	69,143	
10/15	NYG	10-31	L	69,828	
10/21	@NO	16-22	L	69,994	
11/4	SF	20-16	W	66,049	
11/11	@CAR	20-13	W	73,340	
11/18	TB	7-31	L	69,480	
11/22	IND	13-31	L	69,845	
12/2	@STL	16-28	L	52,051	
12/10	NO	14-34	L	69,553	
12/16	@TB	3-37	L	65,133	
12/23	@ARZ	27-30(OT)	L	64,159	
12/30	SEA	44-41	W	64,925	
	RECORD: 4	-12 (4TH IN NFC	SOUTH)	

		2008		
	CO	ACH: MIKE SMIT	Н	
9/7	DET	34-21	W	62,310
9/14	@TB	9-24	L	63,611
9/21	KC	38-14	W	62,434
9/28	@CAR	9-24	L	72,688
10/5	@GB	27-24	W	70,610
10/12	CHI	22-20	W	64,096
10/26	@PHI	14-27	L	69,144
11/2	@OAK	24-0	W	61,196
11/9	NO	34-20	W	64,826
11/16	DEN	20-24	L	64,358
11/23	CAR	45-28	W	64,841
11/30	@SD	22-16	W	67,200
12/7	@NO	25-29	L	70,011
12/14	TB	13-10(OT)	W	65,045
12/21	@MIN	24-17	W	62,889
12/28	STL	31-27	W	64,617
	RECORD: 11	-5 (2ND IN NFC	SOUTH]]
POSTSEASON				
	NFC '	WILD CARD GAM	E	
1/3	@ARZ	24-30	L	62,848

		2009		
	COA	ACH: MIKE SMIT	Н	
9/13	MIA	19-7	W	67,606
9/20	CAR	28-20	W	67,313
9/27	@NE	10-26	L	68,756
10/11	@SF	45-10	W	69,732
10/18	CHI	21-14	W	68,082
10/25	@DAL	21-37	L	81,521
11/2	@NO	27-35	L	70,088
11/8	WAS	31-17	W	67,982
11/15	@CAR	19-28	L	73,239
11/22	@NYG	31-34(OT)	L	78,491
11/29	TB	20-17	W	67,029
12/6	PHI	7-34	L	69,560
12/13	NO	23-26	L	68,930
12/20	@NYJ	10-7	W	76,866
12/27	BUF	31-3	W	68,887
1/3	@TB	20-10	W	62,578
	RECORD: 9	-7 (2ND IN NFC	SOUTH	

		2010		
	CO	ACH: MIKE SMITI	Н	
9/12	@PIT	9-15(OT)	L	63,609
9/19	ARZ	41-7	W	66,824
9/26	@NO	27-24(OT)	W	70,051
10/3	SF	16-14	W	66,874
10/10	@CLE	20-10	W	65,290
10/17	@PHI	17-31	L	69,144
10/24	CIN	39-32	W	67,665
11/7	TB	27-21	W	67,266
11/11	BAL	26-21	W	68,474
11/21	@STL	34-17	W	53,005
11/28	GB	20-17	W	68,204
12/5	@TB	28-24	W	53,955
12/12	@CAR	31-10	W	71,235
12/19	@SEA	34-18	W	67,101
12/27	NO	14-17	L	70,144
1/2	CAR	31-10	W	67,349
	RECORD: 1:	3-3 (1ST IN NFC	SOUTH)	
POSTSEASON				
	NFC DIVIS	SIONAL PLAYOFF (GAME	
1/15	GB	21-48	L	69,210

		2011		
	COA	CH: MIKE SMIT	TH	
9/11	@CHI	12-30	L	62,115
9/18	PHI	35-31	W	69,608
9/25	@TB	13-16	L	46,995
10/2	@SEA	30-28	W	66,266
10/9	GB	14-25	L	69,576
10/16	CAR	31-17	W	69,047
10/23	@DET	23-16	W	63,625
11/6	@IND	31-7	W	65,218
11/13	NO	23-26	L	70,359
11/20	TEN	23-17	W	68,164
11/27	MIN	24-14	W	68,115
12/4	@HOU	10-17	L	71,545
12/11	@CAR	31-23	W	72,680
12/15	JAX	41-14	W	68,856
12/26	@NO	16-45	L	70,086
1/1	TB	45-24	W	68,167
	RECORD: 10-	6 (2ND IN NF	C SOUTH]
POSTSEASON				
	NFC V	VILD CARD GAN	1E	
1/8	@NYG	2-24	L	79,909

		2012		
	COA	CH: MIKE SMIT	ГН	
9/9	@KC	40-24	W	71,180
9/17	DEN	27-21	W	70,427
9/23	@SD	27-3	W	61,297
9/30	CAR	30-28	W	69,594
10/7	@WSH	24-17	W	75,337
10/14	OAK	23-20	W	69,383
10/28	@PHI	30-17	W	69,144
11/4	DAL	19-13	W	70,840
11/11	@NO	27-31	L	73,126
11/18	ARZ	23-19	W	69,630
11/25	@TB	24-23	W	54,400
11/29	NO	23-13	W	70,514
12/9	@CAR	20-30	L	73,292
12/16	NYG	34-0	W	70,741
12/22	@DET	31-18	W	63,849
12/30	TB	17-24	L	69,644
	RECORD: 13	-3 (1ST IN NFO	C SOUTH)	
		POSTSEASON		
	NFC DIVISI	ONAL PLAYOFF	GAME	
1/13	SEA	30-28	W	70,366
	NFC CH	AMPIONSHIP GA	AME	
1/20	SF	24-28	L	70,863

		2013		
	COA	CH: MIKE SMIT	Ή	
9/8	@NO	17-23	L	72,348
9/15	STL	31-24	W	70,056
9/22	@MIA	23-27	L	70,660
9/29	NE	23-30	L	70,744
10/7	NYJ	28-30	L	70,246
10/20	TB	31-23	W	69,522
10/27	@ARZ	13-27	L	60,671
11/3	@CAR	10-34	L	73,720
11/10	SEA	10-33	L	70,309
11/17	@TB	28-41	L	55,360
11/21	NO	13-17	L	70,422
12/1	@BUF	34-31	W	38,969
12/8	@GB	21-22	L	77,550
12/15	WSH	27-26	W	70,069
12/23	@SF	24-34	L	69,732
12/29	CAR	20-21	L	70,427
	RECORD: 4-	12 (3RD IN NF	с ѕоитн]	

		2014		
	COA	CH: MIKE SMIT	Н	
9/8	NO	37-34	W	70,706
9/15	@CIN	10-24	L	58,574
9/22	TB	56-14	W	70,318
9/29	@MIN	28-41	L	52,173
10/7	@NYG	20-30	L	80,307
10/20	CHI	13-27	L	70,712
10/27	@BAL	7-29	L	71,184
11/3	DET	21-22	L	83,532
11/10	@TB	27-17	W	57,751
11/17	@CAR	19-17	W	73,314
11/21	CLE	24-26	L	70,046
12/1	ARI	29-18	W	69,557
12/8	@GB	37-43	L	77,512
12/15	PIT	20-27	L	71,161
12/23	@NO	30-14	W	73,164
12/29	CAR	3-34	L	71,015
	RECORD: 6-	10 (2ND IN NFO	SOUTH)

		2015		
	COA	ACH: DAN QUIN	N	
9/14	PHI	26-24	W	70,516
9/20	@NYG	24-20	W	77,678
9/27	@DAL	39-28	W	90,345
10/4	HOU	48-21	W	69,904
10/11	WAS	25-19	W	70,178
10/15	@NO	21-31	L	73,018
10/25	@TEN	10-7	W	63,329
11/1	TB	20-23	L	70,524
11/8	@SF	16-17	L	70,799
11/22	IND	21-24	L	70,433
11/29	MIN	10-20	L	70,610
12/6	@TB	19-23	L	58,221
12/13	@CAR	0-38	L	74,420
12/20	@JAX	23-17	W	64,016
12/27	CAR	20-13	W	70,981
1/3	NO	17-20	L	69,699
	RECORD: 8-	8 (2ND IN NFO	C SOUTH)	

		2016		
	COA	ACH: DAN QUINN	ı	
9/11	TB	31-24	L	69,382
9/18	@OAK	35-28	W	54,081
9/26	@NO	45-32	W	73,003
10/2	CAR	48-33	W	70,508
10/9	@DEN	23-16	W	76,802
10/16	@SEA	26-24	L	69,071
10/23	SD	33-30	L	69,832
10/30	GB	33-32	W	70,165
11/3	@TB	43-28	W	57,797
11/13	@PHI	24-15	L	69,596
11/27	ARI	38-19	W	69,233
12/4	KC	29-28	L	69,879
12/11	@LA	42-14	W	82,495
12/18	SF	41-13	W	70,164
12/24	@CAR	33-16	W	73,549
1/1	NO	38-32	W	70,835
	RECORD: 11-	-5 (1ST IN NFC	SOUTH)	
		POSTSEASON		
	NFC DIVISI	ONAL PLAYOFF (SAME	
1/14	SEA	36-20	W	71,155
	NFC CH.	AMPIONSHIP GAI	ME	
1/22	GB	44-21	W	71,127
	SL	JPER BOWL LI		
1/31	VS NE	34-28 (OT)	L	70,807

					_
		2017			
	CO	ACH: DAN QUIN	N		
9/10	@CHI	23-17	W	61,857	
9/17	GB	34-23	W	70,826	
9/24	@DET	30-26	W	63,240	
10/1	BUF	23-17	L	71,273	
10/15	MIA	20-17	L	70,593	
10/22	@NE	23-7	L	65,878	
10/29	@NYJ	25-20	W	77,652	
11/5	@CAR	20-17	L	73,761	
11/12	DAL	27-7	W	57,797	
11/20	@SEA	34-31	W	69,026	
11/26	TB	34-20	W	71,036	
12/3	MIN	14-9	L	71,185	
12/7	NO	20-17	W	72,866	
12/18	@TB	24-21	W	62,382	
12/24	@NO	23-13	L	73,188	
12/31	CAR	22-10	W	74,141	
	RECORD: 10	-6 (3RD IN NF	C SOUTH)	

		2018		
	COA	ACH: DAN QUIN	N	
9/10	@CHI	23-17	W	61,857
9/17	GB	34-23	W	70,826
9/24	@DET	30-26	W	63,240
10/1	BUF	23-17	L	71,273
10/15	MIA	20-17	L	70,593
10/22	@NE	23-7	L	65,878
10/29	@NYJ	25-20	W	77,652
11/5	@CAR	20-17	L	73,761
11/12	DAL	27-7	W	57,797
11/20	@SEA	34-31	W	69,026
11/26	TB	34-20	W	71,036
12/3	MIN	14-9	L	71,185
12/7	NO	20-17	W	72,866
12/18	@TB	24-21	W	62,382
12/24	@NO	23-13	L	73,188
12/31	CAR	22-10	W	74,141
	RECORD: 10	-6 (3RD IN NF	с ѕоитн]

		2019		
	COA	CH: DAN QUIN	N	
9/8	@MIN	28-12	L	66,714
9/15	PHI	24-20	W	72,443
9/22	@IND	27-24	L	60,295
9/29	TEN	24-10	L	72,108
10/6	@HOU	53-32	L	71,787
10/13	@ARI	34-33	L	60,140
10/20	LAR	37-10	L	71,856
10/27	SEA	27-20	L	71,483
11/10	@NO	26-9	W	73,283
11/17	@CAR	29-3	W	73,106
11/24	TB	35-22	L	71,463
11/28	NO	26-18	L	71,993
12/8	CAR	40-20	W	70,592
12/15	@SF	29-22	W	70,910
12/22	JAX	24-12	W	70,873
12/29	@TB	28-22	W	50,417
	RECORD: 7-	9 (2ND IN NE	: SOUTH)	

		2020		
	COACH: QUINN	(O-5), RAHEEM	MORRIS ([4-7]
9/13	SEA	38-25	L	N/A
9/20	@DAL	40-39	L	21,708
9/27	CHI	30-26	L	N/A
10/5	@GB	30-16	L	N/A
10/11	CAR	23-16	L	6,656
10/18	@MIN	40-23	W	N/A
10/25	DET	23-22	L	7,796
10/29	@CAR	25-17	W	5,240
11/8	DEN	34-27	W	7,665
11/22	@NO	24-9	L	6,000
11/29	LV	43-6	W	9,124
12/6	NO	21-16	L	8,713
12/13	@LAC	20-17	L	N/A
12/20	TB	31-27	L	10,703
12/27	@KC	17-14	L	13,470
1/3	@TB	44-27	L	16,009
	RECORD: 4	-12 (4TH IN NF	C SOUTH)	

TEAM HISTORY





"He was a pioneer and a quiet leader. He was a person of great integrity and had a lot of respect from me and my predecesor, Pete Rozelle, and from all of the other owners. He was such a high quality person. He was a person on whose work you could rely on. In the 1960s he was a pioneer in bringing the NFL to Georgia, and particularly in the Southeast."

– Former NFL Commissioner Paul Tagliabue

Team owner and founder Rankin M. Smith passed away from heart complications just hours before the Falcons October 26, 1997 game at Carolina. Some of the largest footprints on professional, college and high school sports in Atlanta belong to Smith, who founded the Atlanta Falcons in 1966.

Over three decades ago in the early 1960s, Smith began planting the seeds that saw professional sports finally blossom in Atlanta.

Smith was part of a group that formed "Major Sports, Inc.," with goals of pro sports franchises for Atlanta. That group helped get Atlanta Stadium built by 1965. Major Sports, Inc., later became the Stadium Authority that operated Atlanta-Fulton County Stadium.

Smith paid the highest price in NFL history at the time in 1965 for an NFL franchise. Former commissioner Pete Rozelle and Smith made the deal in about five minutes and the Atlanta

Falcons brought the largest and most popular sport to the city of Atlanta.

Smith worked with the city, county and state to build one of the largest facilities for conventions, trade shows and other major events in the world. The spectacular Georgia Dome opened its doors in 1992, giving the Falcons one of the best fan-friendly stadiums in America. Having the Georgia Dome helped bring the Olympic games to Atlanta in 1992.

He was the catalyst and driving force in bringing the most prestigious of all sporting events, the Super Bowl, to Atlanta in 1994. The week-long fanfare and the most-watched TV sport in the world, added a huge economic value to the city and tons of free publicity to lure other events, conventions and meetings to the city. He lobbied hard to bring back the game to Atlanta in 2000.

The date June 30, 1965, will always be remembered as both a termination and a commencement in the history of Atlanta sports. For on that day the end came to the many and disparate struggles to place a professional football team in the Southeast's key metropolis. At the same time the Atlanta Falcons were born and began a storied tenure in the National Football League.

All that had gone before — the successes (an \$18 million stadium to play in) and the near-misses (aborted attempts to place

other franchises in the city) — was set aside for the immediate business of fielding a team in little over a year's time.

Prime mover in this task was Rankin Smith, a young insurance executive who had controlling ownership of the Falcons.

Virtually unknown to the general public before that June day, Smith immediately endeared himself to aficionados of the sport by asking a choice rhetor-ical question at a press conference following his acquisition of the franchise: "Doesn't every adult male in America want to own his own football team?" Not every adult male American has the wherewithal to swing such a deal, but it was comforting to hear that a man is capable of dreams like those of any other quy.

The day's proceedings threw the city into a happy delirium unequaled in the history of football. By the time Smith got back to his insurance office 24 hours later, there had been over 1,000 phone calls for tickets. He had to push his way through stacks of mail. By August, when a contest was completed which resulted in the nickname Falcons, a few of the avid fans even had come to blows in defense of what they believed their adopted team should be called. Several persons suggested the name "Falcons" in a contest, but a school teacher from nearby Griffin, Miss Julia Elliott, was selected winner because of her reasons: "the falcon is proud and dignified, with great courage and fight. It never drops prey. It is deadly and has a great sporting tradition."

By the middle of December, Smith had signed the most coveted college football player in the nation, Texas linebacker Tommy Nobis. By Christmas Eve, when the Falcons cut off a brief 54-day ticket sale requiring almost no promotion, an NFL record had been established for season tickets sold by a new club (45,000).

And in January, Smith surprised the entire athletic fraternity by naming a head coach who never had been mentioned in the perpetual stream of journalistic speculation about the job. But Green Bay Packer assistant Norb Hecker assumed his new post with vigor and immediately embraced the gigantic job of sifting — along with Director of Player Personnel Gene Cronin — a huge list of NFL players made available to the Atlanta expansion team by other teams in the league.

Finally, three men were chosen from each club and these 42 formed the nucleus of the roster Hecker had to work with when he took the team to summer training camp in Black Mountain, North Carolina in early July. Added to this group were the drafted rookies, scores of free agents and a few miscellaneous players obtained in trades. In all, Hecker and

his staff were faced with evaluating over 130 men from July to September.

Then, on August 27, in Columbia, South Carolina, the Falcons recorded their first victory, defeating the San Francisco 49ers, 24–17, in a preseason game.

Once the stadium, Atlanta-Fulton County Stadium, was built, Atlantans felt the time was ripe to start pursuing professional football. One independent group which had been active in NFL preseason promotions in Atlanta applied for franchises in both the AFL and the NFL, acting entirely on its own with no guarantee of stadium rights. Another group reported it had deposited earnest money for a team in the AFL.

With everyone running in different directions, some local businessmen worked out a deal and were awarded an AFL franchise on June 7, 1965, contingent upon acquiring exclusive stadium rights from city officials. NFL Commissioner Pete Rozelle, who had been moving deliberately in Atlanta matters, headed on the next plane down to Atlanta to protect his league's claim on the city of Atlanta. He forced the city to make a choice between the two leagues. Of course, on that memorable June 30. Rankin Smith and the NFL were the choice.

The huge void which had been the Southeast without an NFL team was beginning to close. Fans were looking now toward Atlanta. The Falcons expect to be filling that void for a long time.

A new chapter in the history of the Atlanta Falcons began on December 6, 2001. On that day, Arthur M. Blank, the cofounder and retired co-chairman of Atlanta-based Home Depot, reached a prelim-inary agreement with the Falcons' Taylor Smith to purchase the team. In a special meeting prior to Super Bowl XXXVI in New Orleans on February 2, 2002, NFL owners voted unanimously to approve the purchase.

YEAR-BY-YEAR HISTORY

1966

Rankin M. Smith was awarded, by the National Football League, a franchise for the city of Atlanta for \$8.5 million. At the time there were 14 NFL franchises in existence, eight AFL clubs. Officially, Atlanta became the 23rd professional football club in existence, the 15th in the NFL prior to the merger. An average of 56,626 people filled Atlanta Stadium to watch the Falcons finish their inaugural season at 3–11. The Falcons claimed their first victory on November 20, defeating the New York Giants, 27–16, at storied Yankee Stadium. Head Coach Norb Hecker's team, at the time, became the only expansion team in history not to finish in last place. The Falcons finished in seventh place in a field of eight teams in the NFL's Eastern Conference. The Falcons' first pick in the draft, LB Tommy Nobis, was voted to the Pro Bowl and named Rookie of the Year.

1967

A disappointing second year saw the Falcons finish the season at 1–12–1. While the broad picture looked bleak, there were cameos of excellence that led to a promising future. LB Tommy Nobis was named to his second Pro Bowl and RB Junior Coffey ended the year with 722 yards to finish as the eighth leading rusher in the league and the Falcons' Most Valuable Player.

1968

Norm Van Brocklin was named to replace Norb Hecker as head coach after three games in the season. The 2–12 Falcons won twice after Brocklin's arrival and finished short by a touchdown or less in three other games. DE Claude Humphrey, the Falcons first-round draft choice, was voted NFL Defensive Rookie of the Year for his play at left end. Billy Lothridge, despite having to start at safety, won his second consecutive NFL punting championship. LB Tommy Nobis was also named to his third-straight Pro Bowl.

1969

The Falcons doubled their best victory total ending the season at 6–8. Atlanta started the season with its first victory in a season opener, a 24–12 decision, vs. San Francisco at Fulton-County Stadium. Backup QB Randy Johnson was named NFL Offensive Player of the Week for his four-touchdown effort in the Falcons' 48–31 victory over the Chicago Bears on November16. RB Harmon Wages scored three touchdowns vs. New Orleans on December 7, as he threw, caught and ran for a touchdown in a 45–17 win. The club would finish the season in its highest place yet in the Coastal Division at third. Seven Falcons were named to the Pro Bowl: RB Jim Butler, QB Bob Berry, LB Greg Brezina, K Bob Etter, T George Kunz, TE Jim Mitchell and DB Ken Reaves.

1970

The Falcons completed their fifth season at 4-8-2, but were not far away from having their first winning season as four times Atlanta led deep in the fourth quarter (vs. San Francisco, Green Bay, Los Angeles and Philadelphia) only to lose or be tied in the final moments. Quarterback Bob Berry had the franchise's first 300-yard passing game vs. the Packers on September 27 and RB Jim Butler set a new club record in rushing with 127 yards on 17 carries in the home opener vs. the 49ers on October 4. Over 30 million viewers saw the Falcons face the Dolphins in Atlanta's first game nationally on Monday Night Football with Miami prevailing, 20–7. Defensive end Claude Humphrey, T George Kunz and LB Tommy Nobis represented the Falcons at the Pro Bowl.

1971

For the first time in team history, ticket prices are raised. Most seats increase in price from \$6 to \$7.50. Head coach Norm Van Brocklin was elected to the Pro Football Hall of Fame. Furman University in Greenville, South Carolina, becomes the third home of the Falcons' training camp. The Falcon uniform is also changed as the team switches to red jerseys. On November 22, Atlanta wins its first nationally- televised game with a 28–21 victory over Green Bay at home on Monday Night Football. The Falcons post their first winning season in history at 7–6–1, after WR Ken Burrow pulls in a winning touchdown pass from QB Bob Berry with 40 seconds remaining in a 24–20 victory over New Orleans on December 19 in the regular-season finale, but still do not qualify for the postseason. DE Claude Humphrey is named to his second-straight Pro Bowl.

1972

Draft rights for Heisman Trophy winner Pat Sullivan of Auburn are obtained as the Falcons make four deals involving six veterans. RB Dave Hampton scores two touchdowns and rushes for a club record of 161 yards as the Falcons stop Los Angeles, 31–3, on October 1 for the team's first victory ever, in 11 games, over the Rams. Fellow RB Art Malone rushes for 103 yards, marking the first time in Atlanta's seven-year history that two backs

1973

Smashing 35 team records, the Falcons defeat New Orleans in the season opener, 62–7. In one of the most dramatic comebacks in the club's history, Atlanta rebounds to defeat the previously unbeaten Minnesota Vikings, 20–14, before a capacity crowd and national-television audience at Atlanta Stadium. The Falcons finish the season at 9–5 for their most wins and best record ever, but lose out for the playoffs by just one game. Rookie kicking specialist Nick Mike-Mayer, DE Claude Humphrey, DE John Zook and T George Kunz were named to the National Football Conference Pro Bowl team on December 18.

1974

Norm Van Brocklin is fired as head coach-general manager after eight games into the season on November 5. Marion Campbell, the Falcons' defensive coordinator since 1969, is named head coach the following day. A record low of 40,202 "no shows" is recorded at Atlanta Stadium as Los Angeles de-

feats the Falcons, 30–7, in sub-freezing weather on December 1. Rookie QB Kim McQuilken, making his second start of the year, leads the Falcons to a season-closing 10–3 victory over Green Bay to finish the team's record for the year at 3–11. DE Claude Humphrey and C Jeff Van Note are selected to represent Atlanta at the Pro Bowl.

1975

The Falcons trade veteran T George Kunz and a draft choice to Baltimore for the No. 1 pick in the 1975 NFL draft. Atlanta also got the Colts' sixth round choice. QB Steve Bartkowski of California, a consensus All-America, is selected by the Falcons as the No. 1 draft choice on January 28. On February 26, Pat Peppler, instrumental in the construction of two Super Bowl championships at Green Bay (1967 and 1968) and Miami (1973 and 1974), is named the Falcons' new general manager. RB Dave Hampton finally cracked the elusive 1,000-yard Club, by gaining 61 yards in the final game of the season against the Green Bay Packers. Those yards pushed his total to 1,002, making him the first back in Falcons history to gain 1,000 or more yards rushing. Atlanta ended the season at 4–10. The Falcons had two players selected to the Pro Bowl following the season: C Jeff Van Note and P John James.

1976

After the club's fourth loss in five starts, Marion Campbell is fired as head coach. Chairman of the Board Rankin M. Smith Sr. names Pat Peppler interim head coach on October 11. Atlanta exploded for 17 points in the fourth quarter to upset playoff-bound Dallas, 17–10, on Nov. 21, before 54,992 fans at Atlanta-Fulton County Stadium. Under Peppler, the Falcons finish the season 4–10. P John James is selected to his second straight Pro Bowl.

1977

The Falcons begin a complete revamping of the front office. On February 1, former Washington Redskin and Dallas Cowboy QB Eddie LeBaron is named General Manager and Rankin M. Smith, Jr. is named President of the team. Leeman Bennett, an assistant coach with the Los Angeles Rams for four years, is named the Falcons' head coach on February 3. During the season, the Falcons defense established a modern-day NFL record of 129 points allowed in a 14-game season, as the club finishes 7–7. The defense gains the popular nickname "The Gritz Blitz". P John James, DE Claude Humphrey and DB Rolland Lawrence are named to the Pro Bowl.

1978

On March 30, the Falcons announce plans for a new yearround training site and team headquarters to be constructed in Suwanee, Georgia. The team unveiled new uniforms, which featured silver-gray pants on August 19. The Falcons record their first ever shutout in Atlanta-Fulton County Stadium on October 15, with a 14–0 defeat of Detroit. K Tim Mazzetti kicks five field goals to give Atlanta a 15–7 Monday Night victory over the Los Angeles Rams on October 30. On December 16, the Falcons clinch their first ever playoff berth when Chicago defeats Washington as the Falcons close out the season with a 9–7 record. QB Steve Bartowski throws two touchdown passes in the final eight minutes to spark a 14–13 Atlanta win vs. Philadelphia in the NFC Wild card Playoff Game on December 24 for the Falcons first-ever playoff victory. The Falcons lose the next week in the Divisional Playoff Game 27–20 at Dallas after squandering a 20–13 halftime lead.

1979

Rookie RB William Andrews establishes a new club single game rushing record with a 167-yard performance at New Orleans on September 2, in his NFL debut. On September 16, QB Steve Bartkowski sets a new franchise record for single game passing with 326 yards on 20 of 29 passing against Denver. Running back Lynn Cain becomes the first Falcon player to ever score three touchdowns in a single game as he catches two and rushes for another against Oakland on October 14. In a 31–21 victory over San Francisco on December 16, records were broken for the season by Andrews with 1,023 yards rushing, WR Wallace Francis with 74 catches for 1,013 yards and by Bartkowski with 2,502 passing yards (203–379). The Falcons finish the year at 6–10 and C Jeff Van Note is selected to play in the Pro Bowl.

1980

The Falcons go on a nine-game winning streak, starting with a 41–14 rout of New Orleans, to finish with a 12–4 record to capture the team's first-ever NFC Western Division title. The Falcons nine straight wins and 12 wins on the season are both club bests. In a battle of 12–4 teams in Atlanta, the Falcons build a 27–17 lead over Dallas in the NFC Divisional Playoff game, but are defeated by the Cowboys 30–27 in front of the largest crowd in stadium history (60,022). The year features club records in passing from QB Steve Bartkowski (3,544 yards and 31 TDs), rushing by RB William Andrews (1,308 yards) and receiving by WR Alfred Jenkins (1,025 yards) plus LB Al Richardson got a takeaway in nine consecutive games as the team garnered a total of 42 takeaways. A record six Falcons are selected to play in the Pro Bowl: Andrews, Bartkowski, Jenkins, C Jeff Van Note, T Mike Kenn and TE Junior Miller.

1981

Trailing Green Bay 17–0 after three quarters on the road, the Falcons erupt for an NFL record tying 31 fourth quarter points in a 31–17 win. The team finishes the year at 7–9 and has a club–record seven members selected to the Pro Bowl: T Mike Kenn, QB Steve Bartkowski, C Jeff Van Note, WR Alfred Jenkins, RB William Andrews, TE Junior Miller and G R.C. Thielemann. The team will look back on seven losses of five points or less as to why they finished with the 7–9 record. The defeats were by 1,2,2,3,3,3 and 5 points.

1982

Season ticket sales are halted after reaching a club record 55,144 as Atlanta finishes the strike-shortened season at 5–4. For the third time in five seasons, the Falcons go to the play-offs with a playoff- clinching 17–7 victory on national-television at San Francisco on December 19. In the opening round of the playoffs at Minnesota, the Falcons special teams score touchdowns on a blocked punt and a fake field goal to help build a 21–13 lead in the second half. But the Vikings rally for 14 points in the 4th quarter to win 30–24. T Mike Kenn, G R.C. Thielemann, C Jeff Van Note and RB William Andrews are selected to the Pro Bowl.

1983

The Falcons end the year with a 7–9 record as new head coach Dan Henning takes over the team. DE Kenny Johnson became only the 12th player in NFL history to score two touchdowns in the same game on interception returns as Atlanta defeats Green Bay 41–34 in overtime. Running back William Andrews sets a new club record with 331 rushing attempts for 1,567 yards. QB Steve Bartkowski has his third 3,000-yard season and set a team mark with a 63.4% completion rate and just a 1.1% interception rate (5 interceptions in 432 passing attempts), while C Jeff Van Note starts his 200th game as a Falcon on December 18.

1984

RB Gerald Riggs takes over for the Falcons' all time leading rusher William Andrews who is out for the season after knee surgery. On opening day at New Orleans, Riggs sets a new club record with 35 attempts for 202 yards in a 36–28 win. This begins the first of three consecutive 1,000-yard seasons for Riggs who carries 483 times over 18 games without fumbling. The Falcons finish the year at 4–12.

1985

PR Billy "White Shoes" Johnson became the NFL's all-time leading punt returner as he gains 58 yards in the season opener versus Detroit on September 8. On the final game of the season, RB Gerald Riggs runs for 158 yards, his 9th 100-yard game of the year, in a 16–10 win at New Orleans to finish the season with 1,719 yards and leads the NFC in rushing, while being named to the Pro Bowl. The team ends their second straight season at 4–12.Eddie LeBaron, Vice President and CEO, is dismissed, while former Falcon head coach Marion Campbell is hired as defensive coordinator.

1986

The Falcons soared to four straight wins by beating New Orleans, St. Louis, Dallas and Tampa Bay for the best-ever start in club history. On December 14, Atlanta Fulton-County Stadium played host to C Jeff Van Note day as the 18-year veteran center was honored after 246 games. With all his family present, Van Note was presented gifts including a vintage 1957

Chevy (symbolic of his jersey #57 and being a classic). K Mick Luckhurst extended his club record to 117 consecutive PATs, as the team lost seven of their last nine contests to end the year at 7–8–1. G Bill Fralic and RB Gerald Riggs were selected to represent the Falcons at the Pro Bowl.

1987

For the second time in his career, Marion Campbell is named head coach of the team. After being defeated 48-10 at Tampa Bay in the season opener the Falcons rebound claiming victory over the eventual World Champion Washington Redskins 21-20 in front of over 50,000 fans at Fulton-County Stadium on September 20. Also on that day, PR Billy "White Shoes" Johnson added another milestone to his brilliant career by becoming the NFL's all-time leading punt returner by recording his 259th lifetime return. On September 22, the NFL Players Association walk off the job for the second time in five years, but only one game is cancelled. The League's owners decide to continue with replacement players. RB Gerald Riggs becomes the club's all-time leading rusher with 5,987 yards, surpassing William Andrews on December 6. P Rick Donnelly and WR Sylvester Stamps claim a pair of NFL individual titles as they finish the season with the league's punting title with a 44.03 average and a league-best 27.5 kickoff return average, respectively. The Falcons end the year with a 3-12 record, while G Bill Fralic and Riggs are named to the Pro Bowl.

1988

An improving Falcons defense was among the best in the NFL during the second half of the season as Atlanta finishes the '88 campaign at 5–11. Atlanta's "baby boomers" (average age of 25) allowed only six touchdowns over the final seven games. CB Scott Case laid claim to a spot in the Pro Bowl by being named NFC Defensive Player of the Month for November. Case picked off 10 passes on the season to finish atop the league charts and set a Falcons record for interceptions in a season. Running back John Settle put his name in the league record book by becoming the first free agent in NFL history since the 1970 merger to gain 1,000 yards in a season with 1,024 yards. G Bill Fralic joined Case and Settle in the Pro Bowl following the season.

1989

CB Deion "Prime Time" Sanders, who after a lengthy holdout, reports to camp and takes part in practice on Friday and a Saturday walk-through before the season opener versus the Los Angeles Rams. In the first quarter, Sanders returns a punt 68 yards for a touchdown. After hitting a home run for the New York Yankees earlier in the week, it makes him the only modern day athlete to hit a homerun and score a touchdown in the same week. G Bill Fralic goes to a fourth consecutive Pro Bowl, the only guard in the NFL to do so, and is named to the 2nd team of the All-NFL team of the 80's. Rookie WR Shawn Collins leads all NFL rookies and sets a club rookie mark with 58 catches, while Sanders gains post-season recognition by

leading all rookie defensive backs with five interceptions and gaining over 1,000 yards in return yardage. Head coach Marion Campbell announces his resignation after 12 games (3–9); leaving assistant head coach Jim Hanifan to take over for the final four games. The team ends the season with a 3–13 mark.

1990

Former Falcons defensive coordinator and Houston Oilers head coach Jerry Glanville accepts the offer to become the Falcons 9th head coach in franchise history. The team announces plans for their 25th Anniversary season that includes going back to the original black jerseys of 1966. In addition, black helmets are unveiled along with the anniversary logo patches for the uniforms. With the number one pick in the draft, Atlanta trades with Indianapolis for six-time Pro Bowl lineman T Chris Hinton, all-rookie WR Andre Rison and the following year's #1 pick. The Falcons close their first-ever undefeated preseason at 4-0 with a 45-14 win over New England. On September 9, Houston comes to town to face Atlanta and their former coach, but the Falcons prevail scoring three defensive touchdowns en route to a 47-27 victory. The Falcons led the NFL with a 3.3 per carry rush defense as the team moved up in over 20 statistical categories from the previous season to finish the year at 5-11. LB Jessie Tuggle led the NFL in tackles with 201 and Rison sets a club mark with 82 pass receptions on his way to a Pro Bowl berth.

1991

The Falcons proved to be one of the most exciting and entertaining teams of the NFL in '91, winning six straight games down the stretch and eight of their last 11 contests, to earn a playoff berth at 10–6. Atlanta had the second most wins in club history with 11 and captured their first road playoff victory at New Orleans. The Falcons also made team history by sweeping through their NFC West road trips by defeating the Saints, Rams, and 49ers, giving San Francisco their only home loss on the season. A sellout crowd witnessed the Falcons final home game of the 1991 season, as well as Atlanta's final game in Fulton-County Stadium. The Falcons defeated Seattle, 26–13, to run their home win streak to five straight. CBs Deion Sanders and Tim McKyer both co-led the NFC in interceptions with six apiece. Sanders was joined at the Pro Bowl by teammates WR Andre Rison, QB Chris Miller and T Chris Hinton.

1992

On August 23, a sold-out crowd and a national TV audience saw the Falcons win the first-ever football game in the new Georgia Dome, 20–10, over the Philadelphia Eagles. In the regular season opener in the Dome, Atlanta scored on their first four possessions en route to a 20–17 win over the New York Jets before another sellout crowd. The Falcons led the NFL with a club record 33-touchdown passes and became the only team to have 30 or more touchdowns in both '91 and '92. The 336 pass completions were a club season best as were the 194 passing first downs. WR Andre Rison set a club record

with 93 receptions and became the first player in NFL history to have 300 catches in their first four years in the league. The Rison-WR Michael Haynes tandem netted 21 touchdowns to lead the NFL for the second straight year (23 in '91). The team finished the season with a 6–10 record as Rison, DB Deion Sanders, LB Jessie Tuggle and special teams standout Elbert Shelley were named to the Pro Bowl.

1993

Led by Pro Bowlers WR Andre Rison, QB Bobby Hebert, S Elbert Shelley and PK Norm Johnson, Atlanta's offense scored over 300 points for the fourth consecutive season. Rison scored a club record 15 TDs and set a new standard for the most receptions in his first five seasons with 394. Hebert finished third in the NFL with a career-high 24 touchdown passes and had the NFL's longest play of the year, a 98-yard strike to WR Michael Haynes. Johnson nearly had a perfect season, connecting on 26-of-27 field goals (.963), while stretching his consecutive FG streak to 26 in-a-row, the second best mark in NFL history. Pro Bowler CB Deion Sanders continued to be an impact player, picking off seven passes while shutting down the league's top receivers. Third-year RB Erric Pegram made a name for himself, rushing for 1,185 yards, the fourth highest total in '93 as the team ended the year for a second straight season at 6-10.

1994

June Jones was named the Falcons' 10th head coach on January 24 replacing Jerry Glanville who resigned following the 1993 season. The '94 season was trademarked by the way the team started and ended each game. The Falcons came out ready to play in the first quarters, rolling up a combined 93–61 advantage in those first 15 minutes of play. Atlanta also had the lead in 14 of the 16 games they played in and led 12 of those 16 games, heading into the fourth quarter only to finish the year with a 7–9 record. In 11 of the 16 games, the Falcons had the lead at the two-minute warning only to falter in the end. Wide receiver Terance Mathis closes out a brilliant season with a club record 111 receptions, the fourth highest total of all-time charts. For his efforts, he is voted to the '95 Pro Bowl along with teammates LB Jessie Tuggle and S Elbert Shelley.

1995

In what would be Atlanta's first playoff season since 1991, the Falcons ended the regular season with a 9–7 mark, while establishing some club and league records along the way. K Morten Andersen, who was signed as a free agent from New Orleans before training camp, sets an NFL- mark with three field goals from beyond 50 yards in one game. Shots from 55, 55 and 51 capped a 19–14 victory over Andersen's former Saints teammates to give Atlanta their first sweep of New Orleans since 1985. Needing a win to make the playoffs, the Falcons pull off the improbable, defeating the defending World Champion 49ers, 28–27, in front of a frenzied crowd at

the Georgia Dome on Christmas Eve. Quarteback Bobby Hebert connects with WR Terance Mathis on two touchdowns, including the game-winner, as Mathis makes an incredible run to the end zone with 1:45 remaining. Atlanta establishes an NFL record by having four players each gain 1,000 yards, including WRs Eric Metcalf (1,189), Terance Mathis (1,039), Bert Emanuel (1,039) and RB Craig Heyward (1,083). Quarterback Jeff George, meanwhile, became only the 18th quarterback in league history to have over 4,000 yards passing in a season by finishing with 4,143 yards. LB Jessie Tuggle, S Elbert Shelley, DE Chris Doleman, Andersen and Hayward were named to the Pro Bowl.

1996

Only one season after earning a wild-card berth, Atlanta tied a club-mark for most losses and finished with the third-poorest winning percentage (.188) in team history with a 3–13 mark. A 31–15 victory over the Saints on December 8 snapped a 10-game road losing streak and provided the team with its first NFC West win outside the Georgia Dome since an overtime win in New Orleans on September 17, 1995. In a lone bright spot, RB Jamal Anderson became the seventh Falcons player in club history to rush for over 1,000 yards in a season, gaining 1,055 on the year. With Anderson's accomplishment, the Falcons were the only NFL team to have three different players in the past four years to gain 1,000 yards. On December 23, head coach June Jones was dismissed from the team.

1997

On January 3, Dan Reeves is named the 11th head coach in franchise history as he comes to Atlanta as Executive Vice President of Football Operations/Head Coach. After a difficult 1-7 start, the Falcons went 6-2 in their final eight games to finish 7-9, marking one of the best second-half comebacks in NFL history. QB Chris Chandler came on strong and ranked second in the NFL in QB rating (95.1) on his way to his first Pro Bowl appearance, joining teammate LB Jessie Tuggle. The real story of the season, however, was the tremendous play of the defensive line, which established a club record 55 sacks to rank 2nd in the NFL, DE Chuck Smith (12.0 sacks) and DT Travis Hall (10.5 sacks) led the charge. Team owner and founder Rankin M. Smith passed away on October 26 from heart complications just hours before the Falcons were to play a nationally televised game at Carolina. The 72-year old was remembered at a Tuesday memorial service as a quiet, behindthe-scenes "pioneer" who helped bring professional sports, and other major contributions, to his beloved city of Atlanta.

1998

The Falcons, who jumped from a 7-9 finish in 1997 to a franchise record 14-2 in 1998, specialized in quick turnovers. In one of the more heart felt stories of the year, head coach Dan Reeves underwent quadruple bypass surgery and a mere five weeks later coached his team to a 30-27 overtime victory against Minnesota to capture the NFC Championship that

matched the Falcons against the Denver Broncos in Super Bowl XXXIII in Miami. The team accomplished many firsts in 1998 with the first-ever 8-0 home mark, best overall record at 14-2, most points in a season with 442 that included a best 53 touchdowns and a league-high 44 takeaways. Atlanta was paced by RB Jamal Anderson, who set a team record with 1,846 yards rushing, including an NFL high 12 100-yard games. The Falcons dubbed themselves the "Dirty Birds" and Anderson created a touchdown dance to fit the name. The dance. which even consisted of flapping arms to act like wings, was introduced when TE O.J. Santiago celebrated his two-touchdown effort following a 41-10 victory at New England in early November. The fever it generated captivated a national audience as well as brought the Falcons to the front of the Atlanta sports scene. Dan Reeves joining Anderson on stage for a rendition of the "Dirty Bird" following the NFC Championship trophy presentation was a lasting highlight of the team's journey to the Super Bowl. Reeves, who was named NFL Coach of the Year, guided his Falcons to just the second NFC West title in the 33-year history of the franchise. QB Chris Chandler, CB Ray Buchanan, S Eugene Robinson, LB Jessie Tuggle and T Bob Whitfield joined Anderson in representing the Falcons in the Pro Bowl.

1999

The Atlanta Falcons entered the 1999 season with the hopes of defending their 1998 NFC Champ-ionship crown and becoming the first NFL team ever to reach the Super Bowl in its own stadium. The Georgia Dome was the site of Super Bowl XXXIV. Unfortunately the setbacks of an 0-4 start led the Falcons to a disappointing 5-11 finish. In Week 2 against the Dallas Cowboys in a Monday Night Football matchup at Texas Stadium, RB Jamal Anderson was lost for the season with a knee injury. The Falcons did reach some milestones through the season. WR Ternace Mathis became the club's all-time leader in receptions with a 12-catch, 166-yard performance in a Monday Night Football game at Pittsburgh. LB Jessie Tuggle had his 12th-straight 100-tackle season after finishing with a team-leading 122 total tackles.

2000

After a 2–1 start that included victories over two key NFC West opponents, the Falcons season took a turn for the worse with a 4–12 final record. The Falcons suffered several key injuries including a season-ending foot injury to LB Keith Brooking after five games and LB Jessie Tuggle in the eighth game of the season. RB Jamal Anderson returned to action following a 1999 season-ending knee injury, starting all 16 games and finishing with his fourth 1,000-yard season with 1,024 yards. K Morten Andersen began the season with a five-field goal game vs. San Francisco and then ended the year with five field goals in the season-finale vs. Kansas City. In the process he became the Falcons all-time leader in both field goals and points. Wide receiver Ternace Mathis became the club's all-time leader in receiving yards to pass WR Alfred Jenkins in that category. Rookie CB Darrick Vaughn, the Falcons seventh

round draft choice, led the NFL with a 27.7 average and three kickoff returns for a touchdown. That average and the three touchdowns are both Falcons single-season high marks.

2001

The 2001 Atlanta Falcons entered Week 15 with a matchup at Miami with a 7-7 record and still alive in the NFC playoff race. Three controversial calls by the officials and two goal line stands by the Dolphins defense ended the Falcons postseason hopes with a 21-14 defeat. The next week the Falcons traveled to St. Louis and lost 31-13 to finish the year with a disappointing 7-9 record. Even with two overtime losses to San Francisco when the Falcons squandered fourth quarter leads, Atlanta jumped to a 6-4 record before winning just one of their remaining six games. Included in the wins was a big 23-20 victory over the Green Bay Packers at Lambeau Field, highlighted by a 352-passing effort by QB Chris Chandler. Long after memories of the disappointing 2001 season end, the year will be remembered for the nucleus of young players that emerged and will hopefully lead the Falcons to a successful future. Among the group of young players that stood out were Pro Bowl LB Keith Brooking, who had 10 or more tackles in 11 of the team's 16 games, and first-round draft pick QB Michael Vick. Vick had the normal growing pains of any rookie quarterback, but in the Miami game Vick, who played following an elbow injury to Chandler, showed flashes of his potential, completing 11 of 20 passes for 214 yards with a touchdown and gaining 63 yards rushing on five carries. Among his highlights were a 52-yard pass to WR Brian Finneran and a 23-yard scramble for a first down on a 4th and 15 play. A renewed Chandler led the team to a 6-4 record in games where he started and finished, and DE Patrick Kerney had a breakout year with a team-leading 12.0 sacks. The day before the draft, the Falcons obtained the first pick in a trade with San Diego and used the pick on Vick, who is expected to be the guarterback of the future. In another historical move, team President Taylor Smith agreed to sell the team to local businessman Arthur Blank, who was approved by the NFL owners the day before the Super Bowl. A week before the final preseason game the end of an era came upon the Falcons when LB Jessie Tuggle retired following 14 seasons in Atlanta. The example he set helped his replacement Brooking, who was moved from the weakside linebacker spot to the middle. spring to the top of the middle linebacker lists in the NFL with a career-high 167 tackles.

2002

The Atlanta Falcons began the Arthur Blank era with a 9–6–1 record and a berth in the playoffs as a Wild Card participant. Blank helped resurrect the excitement in the Georgia Dome with added value to the fans with increased tailgating, parking and entertainment. The fans responded with every game being sold out. After beginning the year with a 1–3 record, head coach Dan Reeves and QB Michael Vick led the Falcons to an NFL-best eight-game unbeaten streak (7–0–1). The Falcons set records and showcased numerous highlights during

that stretch. In a game at Pittsburgh, the Falcons rallied from a 34-17 deficit with just over eight minutes to play to tie the game at 34-34. The Falcons also shutout Carolina two times with a 30-0 victory at the Dome and a 41-0 win in Charlotte. The Falcons finished the season with a team-record 23 rushing touchdowns and a franchise-best eight games with 30 or more points. After finishing 30th in rushing in 1999, 28th in 2000 and 16th in 2001, the Falcons improved to 4th in the NFL in 2002. On the defensive side of the ball, new defensive coordinator Wade Phillips made a switch to a 3-4 defensive alignment that helped the team finish third in interceptions with 24, second in takeaways with 39 and fourth in sacks with 47. In his first season as a starter, Vick earned a Pro Bowl berth to become just the sixth guarterback to be voted to the Pro Bowl in his first year as a starter. Vick rushed for 173 yards in an overtime win at Minnesota, the highest single-game rushing total for an NFL quarterback ever. Vick also had the longest run ever by a Falcons guarterback with a 46-yard gamewinning touchdown in overtime against the Vikings, LB Keith Brooking earned his second consecutive Pro Bowl berth after setting a career-high with 212 total tackles. In the postseason, the Falcons became the first team ever to defeat the Green Bay Packers in the postseason at Lambeau Field with a 27-7 win to advance to the second round of the NFC playoffs. The Falcons season came to an end the next week with a 20-6 loss against the Philadelphia Eagles at Veterans Stadium in an NFC Divisional playoff game.

2003

One season removed from a playoff berth and a historical win over Green Bay in the playoffs, the 2003 Falcons fell to 5-11. Injuries and a lack of consistency punctuated the Falcons 2003 season. QB Michael Vick, who played a large role in the Falcons' push for the playoffs in 2002, suffered a broken right leg in the second preseason game against Baltimore and did not return until the 11th game of the regular season in a relief appearance at Houston. Strong first half efforts would give way to second half heartbreak as the Falcons went 2-6 in the eight games which they led at the half. The Falcons defeated the Dallas Cowboys in the regular season opener, 27-13, before losing their next seven contests. They did not win again until the ninth game of the season when they went on the road and defeated the New York Giants 27-7. The victory gave Falcons head coach Dan Reeves the 200th win of his career. One year after setting the NFL single-game record for most yards rushing by a quarterback, Vick went out and rushed for a 141 vards in his first start of the season against the Panthers. His rushing performance marked the third-highest single game rushing total by a quarterback in NFL history. Three days after the victory against the Panthers, Reeves, who coached the Falcons for seven seasons, was released from his contract on December 10. Defensive coordinator Wade Phillips took over as interim coach for the final three games. In the days leading up to the Buccaneers game in Week 16, Rich McKay, who for the previous eight seasons was general manager of the Buccaneers, was named president and general manager of

the Falcons on December 15. Less than two weeks after the conclusion of the season, Jim Mora was named head coach on January 9, 2004. LB Keith Brooking and TE Alge Crumpler were named to the Pro Bowl, with Crumpler earning a starting nod on the NFC squad.

2004

First year Head Coach Jim Mora's fiery, motivating style of coaching becomes contagious and resonates with his team as the Falcons match the best start ever in team history at 4-0 on their way to a 6-2 halfway record. The aggressive approach on both offense and defense pays off and masks the potential growing pains of new offensive and defensive systems being implemented. The birds clinch just their third division title in team history in high fashion in a 35-10 rout of the Oakland Raiders in Week 14 as RB T.J. Duckett establishes a new team record with four rushing touchdowns. The club finishes the regular season with an 11-5 record, a first round playoff bye, and sets numerous milestones, including leading the NFL in rushing for the first time ever with a team record 2,672 yards and a club-best a 5.1 per carry average, as well as a Leaguehigh 48 sacks, which also is the first time that feat has been accomplished. The Falcons defense soars 18 spots from the last in the League in 2003 to 14th in total defense and scoring defense under new architect Ed Donatell. Atlanta blasts St. Louis 47-17 in the Divisional Playoff game at the Georgia Dome in one of the most dominant rushing performances in postseason history, racking up 327 yards rushing, the fourthhighest total ever. The Falcons' dream of a Super Bowl trip is ended the following week in a 27-10 defeat at Philadelphia in the NFC Championship Game, the second NFC Title appearance in team history. Mora garners votes for NFL Coach of the Year and becomes just the 11th head coach in NFL history to capture a Division title in his first season. QB Michael Vick, TE Alge Crumpler, LB Keith Brooking, DE Patrick Kerney and returner Allen Rossum go to the Pro Bowl, the most Falcons players since 1998 Super Bowl season.

2005

The Falcons soar to a 6-2 first half record despite numerous injuries on defense that force rookies into the starting lineup and a shuffling of linebacker positions after five games. Atlanta records a perfect 3-0 mark on Monday Night Football (and 4-1 record in nationally-televised games). The growing pains catch up to the Falcons in the second half of the season though and the team finishes 8-8. Atlanta's offense again leads the NFL in rushing yards with 2,546 yards and average at 4.8. RB Warrick Dunn enjoys a career year with a careerhigh 1,416 rushing yards en route to earning his Pro Bowl since 2000. TE Alge Crumpler leads the team in receptions with a career-best 65 catches for a career-high 877 receiving yards. QB Michael Vick passes for 2,412 yards with 15 touchdowns and rushes for 597 yards and six scores. LB Keith Brooking leads the club again in tackles with 150 as he moves over to MLB after a season-ending Achilles injury to Edgerton Hartwell in Week 5 forces a chain reaction of wholesale changes

in the linebacker department. Rookies such as LB Michael Boley and DL Jonathon Babineuax, Chauncey Davis and Darrell Shropshire are pressed into major duty due to injuries. DT Rod Coleman leads all interior linemen with 10.5 sacks. Dunn, Crumpler, Vick, Brooking, Coleman and CB DeAngelo Hall are voted to the Pro Bowl by their peers and are the most Pro Bowlers since the 1998 Super Bowl season.

2006

Similiar to the second half of 2005, the Falcons start out 5-2 in first half of play only to limp to 2-7 down the stretch. Head Coach Jim Mora is dismissed from his contract after three vears following the 7-9 season. The Falcons lead the NFL in rushing again for the third straight year with a franchise record 2,939 yards, which is the ninth-highest total in NFL history. Michael Vick becomes the first quarterback in League history to rush for over 1,000 yards with 1,039. With RB Warrick Dunn's 1,140 rushing yards, Vick and Dunn become only the fourth set of backfield teammates to both eclipse the century mark in the same season in NFL history. Vick also adds a career-high 20 touchdown passes. TE Alge Crumpler is named to his fourth straight Pro Bowl as he leads the team in receiving and adds a career-high eight touchdowns. CB DeAngelo Hall also is voted to the Pro Bowl but first year as a starter. K Morten Andersen becomes the NFL's all-time leading scorer and all-time leader in career field goals.

2007

The Falcons placed a franchise record 16 players on injured reserve which included seven starters over the course of the season. Atlanta also witnessed its starting quarterback be suspended by the NFL prior to the start of the year while its Head Coach Bobby Petrino left the team following Week 14. With a 4-12 record, the Falcons did see some positive results however. Wide receiver Roddy White became the Falcons first 1,000-yard receiver since 1999 and running back Warrick Dunn became the 22nd player in league history to amass 10,000 career rushing yards. Kicker Morten Andersen and quarterback Chris Redman each received NFC Player of the Week accolades.

2008

In just one season, the Atlanta Falcons rebounded from four wins in 2007 to an 11-5 regular season record and the team's first playoff berth since 2004. The '08 campaign was a year of firsts as first year Head Coach Mike Smith and first year quarterback Matt Ryan became the first rookie head coach and quarterback duo to compete in a playoff contest since 1945 when the Cleveland Rams accomplished the feat. In Smith's stellar first season, he also became only the fourth Head Coach in franchise history to record 11 or more victories in a single year en route to Associated Press Coach of the Year honors. The distinction marked only the second occasion a Falcons coach earned the award in franchise history. The Falcons witnessed an entire team effort in the turnaround as an organization with a fresh look that took the NFL by storm,

winning five of their last six games on the way to a second place finish in the NFC South Division, Atlanta garnerned two Pro Bowl selections in running back Michael Turner and wide receiver Roddy White who also made their first visits to the league's all-star game. Quarterback Matt Ryan earned Associated Press Offensive Rookie of the Year honors and was named NFC Rookie of the Month (October), a first in both categories in team history. The Falcons also finished the regular season with five NFC Player of the Week accolades. Turner earned the honor on three occasions, while Rvan was named NFC Offensive Player of the Week after his performance against the Oakland Raiders in Week 9 and wide receiver Harry Douglas was named NFC Special Teams Player of the Week after returning a punt 61 yards against Carolina in Week 12. In his first season with the Falcons, Turner was tied for second in the final NFL MVP voting as he finished second in the league in rushing (1,699 yards) while topping the 1,000-yard plateau for the first time in his career. Turner also posted 17 rushing touchdowns, which set a new franchise record. White also logged a career year as he set a new franchise record with 1,382 receiving yards in a single-season while becoming the first wide receiver in team history to post back-to-back 1,200-yard campaigns. Defensively, John Abraham set a new team record and a personal best with 16.5 sacks, topping the old record of 16.0 held by Joel Williams, which was set in 1980. At the conclusion of the year, Coach Smith (Coach of the Year), Matt Ryan (Rookie of the Year) and General Manager Thomas Dimitroff (Executive of the Year) all earned honors from Sporting News Magazine, becoming the first trio in the publication's 132-year history to sweep the awards.

2009

The Falcons concluded the 2009 campaign with a 9-7 record and back to back winning seasons for the first time in the franchise's 44-year history, which includes an 11-5 record in 2008. Atlanta ended the season with three consecutive victories and a series sweep over NFC South Division rival Tampa Bay. After two seasons, Falcons Head Coach Mike Smith compiled a coaching record of 20-12 (.625), which is the second-best winning percentage for an Atlanta head coach in their first two seasons with the team. He sits behind Dan Reeves who totaled a 21-11 mark

(.656) from 1997-98. As a starter, quarterback Matt Ryan finished the 2009 campaign with a 6-0 home record and after two seasons is 13-1 starting under center. The 2009 season featured many team and individual accomplishments, but none as impressive as wide receiver Roddy White who finished the season with 85 receptions for 1,153 yards and a career-high 11 touchdowns. He became only the second receiver in franchise history to register three consecutive 1,000-yard receiving seasons. Tight end Tony Gonzalez, who led all tight ends in NFL history at seasons end in receptions (999), yards (11,807) and touchdowns (82), became the 21st player in NFL history to surpass 11,000 career receiving yards. Among other accomplishments, Gonzalez set the Falcons single-season re-

ception record for tight ends with 83. Defensively, Jonathan Babineaux led the team with a career-high six sacks. Cornerback Brent Grimes finished the year with a team-leading six interceptions and safety Thomas DeCoud was named NFC Defensive Player of the Week (6) for his performance against the Chicago Bears.

2010

The Atlanta Falcons finished the 2010 regular season with a 13-3 record, marking the team's second highest win total in franchise history. The Falcons also claimed the NFC South title and earned the top seed as well as home field advantage in the NFC Playoffs, Combined with an 11-5 record in 2008 and a 9-7 record in 2009, Atlanta has now posted three consecutive winning seasons for the first time in club history and has earned two playoff berths in the last three seasons. In 2010, the Falcons sent a franchise record and NFL-best nine players to the Pro Bowl with DE John Abraham, TE Tony Gonzalez, FB Ovie Mughelli, QB Matt Ryan, RB Michael Turner, WR/ST Eric Weems, and WR Roddy White all voted in, while T Tyson Clabo and CB Brent Grimes were added as alternates at the end of the season. The Birds went 7-1 at the Georgia Dome this season, which was tied for the second-best home record in a single-season in franchise history. This is the fifth time in club history that the team has posted a 7-1 home record, including twice under Head Coach Mike Smith, Only the 1998 team posted a better record, going 8-0 at home. Additionally, Atlanta posted a 5-1 record against NFC South opponents. Since 2008, the Falcons are 11-7 against division foes. Ryan had a breakout season in his third year under center, throwing for a career-high 3,705 yards, 28 touchdown passes and a 91.0 passer rating. Meanwhile, White set new franchise records with 115 catches and 1,389 receiving yards. White also posted his fourth straight 1,000-yard season and earned All-Pro honors. For the second time since 2008, the Falcons had a 3,000-yard passer, 1,000-yard receiver, and a 1,000-yard rusher, as Turner led the NFC with 1,371 yards and a team-high 12 touchdowns on the ground. Gonzalez continued his climb in the NFL record books, becoming the first tight end in League history to record 1,000 career receptions and his 1,069 catches ranks sixth all-time and second among all active players. His six touchdown catches in 2010 tied him with WR Don Maynard for 10th on the NFL's all-time touchdown receptions list with 88 career TDs and his 12,463 receiving yards are 15th all-time. Defensively, Abraham regained his 2008 form posting 13.0 sacks and two forced fumbles, while Grimes and S William Moore shared the team lead with five interceptions each and Grimes posted a franchise record 23 passes defensed, LB Curtis Lofton led the team in tackles for the second consecutive season with 142 total tackles (101 solo). Atlanta captured the NFC South title for the second time since the NFL's realignment in 2002 and it was the fourth time in team history that the Falcons won their division (1980, 1998, 2004, 2010).

2011

The Atlanta Falcons concluded the 2011 season with a 10-6 record, marking the first time in franchise history that the team has recorded back-to-back seasons with at least 10 wins and third time in the last four seasons. The Falcons captured the fifth seed in the NFC, notching consecutive playoff berths for the first time in franchise history.

The Falcons also clinched a playoff berth for the third time in the last four seasons. Under Head Coach Mike Smith, the Falcons are the only NFC team to post winning records in each of the last four seasons (2008-11).

Smith has posted a four-year record of 43-21, which is not only the best four-year mark in team history, but ranks among the best records in NFL history for first-time head coaches. Smith is tied with Bill Cowher (Pittsburgh – '92-95), Mike Martz (St. Louis – '00-03), Mike Sherman (Green Bay – '00-03), and Mike Tomlin (Pittsburgh – '07-10) for the fourth-best four-year record among first-time head coaches.

The Birds wrapped up the 2011 campaign in record setting fashion, as QB Matt Ryan, RB Michael Turner and WR Roddy White all established new franchise bests. Ryan broke the franchise record for passing yards in a single season after eclipsing QB Jeff George's club record of 4,143 yards set in 1995. Ryan finished the 2011 season with 4,177 passing yards, 29 touchdown passes and a 92.9 quarterback rating, all career highs. White became the Falcons all-time leading receiver with 7,364 career receiving yards, breaking Terance Mathis' franchise record of 7,349 yards set between 1994 and 2001. The seventh year receiver out of UAB also finished the season with 100 receptions and became the first player in team history to record multiple 100-catch seasons. Turner also got in on the action, breaking Gerald Riggs' franchise record of 48 rushing touchdowns set between 1982 and 1988. "The Burner" led the NFC in rushing yards with 1,340 yards and added 11 touchdowns on the season.

In addition, TE Tony Gonzalez continued his ascension in the NFL record books, becoming the NFL's second all-time leading receiver with his 1,149 career receptions and climbed to 11th in League annals with his 13,338 career receiving yards and was named to his 12th Pro Bowl.

Defensively, the Falcons enjoyed a breakout season from LB Sean Weatherspoon, who finished the season with a careerhigh 127 tackles (86 solo) and four sacks. LB Curtis Lofton led the team in tackles for the third consecutive year with 167 tackles (101 solo) and added two interceptions. DE John Abraham continued to wreak havoc on opposing quarterbacks, notching 9.5 sacks and four forced fumbles.

2012

The Atlanta Falcons finished the 2012 season with a 14-4 overall record and hosted the NFC Championship Game for

the first time in franchise history. In five seasons under Head Coach Mike Smith, the Falcons have posted five consecutive winning seasons and earned four trips to the playoffs. Under Smith, the Falcons have posted a 56-24 record and their 56 wins are the second most in the NFL during that time and Atlanta's .700 winning percentage is the second-best mark in the NFL over the last five seasons trailing only the New England Patriots (60-20, .750).

Smith earned NFL Coach of the Year honors from the Sporting News for the third time in the last five seasons after guiding the Falcons to an NFC best 13-3 record in 2012. He also set a franchise record for most career coaching wins (56).

QB Matt Ryan enjoyed his best season, setting single-season franchise records for passing yards (4,719), pass attempts (615), completions (422), touchdown passes (32) and 300-yard games (7) en route to his second career Pro Bowl selection. In 2012, additionally, Ryan's 56 career wins are the most by any quarterback in his first five seasons in NFL history.

TE Tony Gonzalez continued to show that he is one of the premier tight ends in the NFL, catching 93 passes for 930 yards with eight touchdowns in 2012. Gonzalez was selected to the Pro Bowl for the 13th time in his career last season. He currently ranks second in NFL history with 1,242 career receptions and his 103 career touchdown catches are the sixth most in League annals.

WR Roddy White became just the fifth player in NFL history to post three straight seasons with 90-or-more receptions and 1,200-or-more yards with his 92 catch, 1,351 yard out put in 2012.

WR Julio Jones joined White to create one of the NFL's best receiving tandems as the duo became the first set of Falcons teammate to post 1,000 receiving yards each since 1998. Jones finished 2012 with 79 catches for 1,198 yards and 10 touchdowns.

The Falcons boasted five Pro Bowlers in 2012, including Ryan, Gonzalez, Jones, S Thomas DeCoud and S William Moore. The duo of DeCoud and Moore combined for 11 takeaways, including 10 INTs & one fumble recovery, which resulted in 33 points during the 2012 season.

2013

The Atlanta Falcons finished the 2013 season with a 4-12 overall record, marking the club's first losing season since 2007. Despite their struggles in 2013, the Falcons have compiled a 60-36 regular season record (.625) which is tied for the sixth best record in the NFL over the last six seasons.

TE Tony Gonzalez closed out his career with another strong season, catching 83 passes for 859 yards, and a team-leading eight touchdowns to earn his 14th career Pro Bowl selection.

He exits the game as one of its all-time greats ranking second on the NFL's all-time receptions list (1,325), fifth in League history in receiving yards (15,127), and sixth in touchdown catches (111). Gonzalez owns nearly every NFL record at the tight end position including, receptions, receiving yards, touchdowns, 100-yard games, Pro Bowl appearances, and 1,000-yard seasons (four). In five seasons with the Falcons, Gonzalez caught 409 passes for 4,187 yards with 35 touchdowns while earning four straight Pro Bowl nods from 2010-13.

QB Matt Ryan continued to rewrite the Falcons record books in his sixth NFL season, topping his own franchise records for attempts (651) and completions (439) while breaking QB Steve Bartkowski's record for career passing yards with 23,472. In 2013, Ryan threw for 4,515 yards with 26 touchdowns and 71 interceptions. He is the first quarterback in club history to throw for 4,000 yards in three straight seasons and his 674 completion percentage ranked fourth in the NFL last season.

WR Harry Douglas had a breakout season in 2013, stepping into a key role after injuries to Julio Jones and Roddy White. Douglas recorded his first 1,000-yard season, shattering his career-highs with 85 receptions, 1,067 yards, and two touchdowns.

Defensively, the Falcons were paced by S William Moore who emerged as a team leader in his fifth season. Moore tallied 127 total tackles (83 solo) with eight passes defensed, three interceptions, three forced fumbles, two fumble recoveries, and three tackles for loss. The Falcons also saw two rookies blosom into key starters as CB Desmond Trufant set a franchise rookie record with 17 passes defensed and LB Paul Worrilow led the team with 137 total tackles (92 solo).

2014

The Atlanta Falcons finished the 2014 season with a 6-10 overall record, which gave the club its first back-to-back losing seasons since the 2006 and 2007 seasons. Head Coach Mike Smith was released from his contract after six years with the team following the end of the season.

The Falcons finished eighth in total offense with 378.2 yards per game, and QB Matt Ryan helped lead the team to the fifth best passing attack in the League with 284.6 passing yards per game. Ryan also had another career year, throwing for 4,000+ yards (4,694) for the fourth straight season, and he also broke the franchise record for most career touchdown passes (181) when he threw 28 touchdowns this season. Ryan was also selected to his third career Pro Bowl.

WR Roddy White broke the franchise record for most touchdown passes with 62 and he also became the franchise's alltime leader in touchdowns. White finished the season with 80 receptions, 921 receiving yards and seven touchdowns.

WR Julio Jones returned from a foot injury that sidelined him

the previous season and recorded career numbers. Jones led the team in receptions and yards with 104 catches and 1,593 receiving yards, which also ranked him third in the NFL in both categories. Jones' 1,593 receiving yards also broke White's previous franchise single season receiving mark, and helped earn him his second Pro Bowl selection. Jones had a record breaking performance against the Green Bay Packers on Monday Night Football when he tallied 259 receiving yards on 11 catches, which was a franchise record for receiving yards in a game.

LB Paul Worrilow lead the team in tackles for the second straight season with 142 total tackles (84 solo). CB Desmond Trufant continued to improve in his second year in the League tallying 61 total tackles (63 solo), three interceptions and 16 pass deflections. S Kemal Ishmael jumped onto the scene in his first year seeing heavy playing time, after S William Moore went down with an injury that placed him on injured reserve. Ishmael recorded 94 total tackles (67 solo), four interceptions – which led the team – and six pass deflections and one forced fumble.

2015

Dan Quinn became the 16th head coach in Atlanta Falcons history, taking over the club after serving as the Seattle Seahawks defensive coordinator for the last two seasons (2013-14). Quinn was the first rookie head coach in Falcons history to start 5-0. He was also the first head coach in NFL history to start 5-0 after his team trailed in the fourth quarter of four of its first five games.

In Quinn's first season as head coach, the Atlanta Falcons finished with an 8-8 record, including wins in two of their last three games. QB Matt Ryan finished the season 407-of-614 for 4,591 yards with 21 touchdowns, 16 interceptions, and an 89.0 passer rating. He finished the season ranking in the top five in several categories, including completions (third), attempts (fifth), and passing yards (fifth). Ryan also threw for 4,000 yards for the fifth straight year, becoming one of four quarterbacks to throw for 4,000 yards in each of the last five seasons.

WR Julio Jones had a historic season as he passed Antonio Brown's 2014 mark on the single season receptions list (129). His 136 receptions, tied him for second on the NFL's single-season receptions list. Jones became one of three players in NFL history to have more than 130+ catches in a single season. He is also one of two players in NFL history to record 130+ catches and 1,800+ receiving yards in the same season, joining Brown who finished the year with 136 catches and 1,834 yards.

Additionall, Jones also passed Jerry Rice for second all-time on the single-season receiving yardage list (1,848). Jones is now one of three players all-time to record 1,800+ receiving yards in a single season, and he became one of five Falcons

players to record 1,800+ yards from scrimmage in a single season (1,871).

Second year running back, Devonta Freeman burst onto the scene early on during 2015. After only rushing for 248 yards all last season, Freeman more than tripled that amount and rushed for 1,056 yards, which was the seventh-best mark in the League. In Week 15 against the Jaguars, Freeman became the sixth running back in franchise history to score 10-or-more rushing touchdowns in a single season. His 11 rushing touchdowns was tied for the lead in the NFL this season. Freeman also had 68 rushing first downs, which was the second highest amongst running backs.

LB Paul Worrilow lead the team in tackles for the third striaght season with 95 total tackles (67 solo). S Ricardo Allen jumped onto the scene during his first year as a starter. Allen recorded 68 total tackles, which was third on the team. He also lead the team in interceptions this season with three. CB Desmond Trufant was only targeted 56 times this season, which was an NFL low among cornerbacks who played at least 75-percent of their team's defensive snaps. Trufant also only gave up 32 receptions, which was the third lowest total among cornerbacks who played at least 75-percent of their team's defensive snaps.

2016

In Dan Quinn's second season at the helm, he led the Falcons to their second Super Bowl appearance in franchise history. The team went 11-5 during the regular season and won the NFC South title for the first time since 2012.

QB Matt Ryan also became the first Falcon to win the MVP award after a stellar career and franchise setting season. Ryan had career and franchise highs in the regular season in passing yards (4,944), passing touchdowns (38), completion percentage (69.9), and passer rating (117.1). This season, Ryan also became the first person to pass for 200+ yards in 50 consecutive games, his streak currently stands at 55 games.

WR Julio Jones continued to build off his historic 2015 season by putting up 1,409 receiving yards – second in the league – in only 14 games. Jones also passed the 100-yard mark seven times this season, knocking his career 100-yard game total to 35 – four off the franchise record.

In Week 4, Jones put up 300 yards receiving against the Carolina Panthers, which is the fourth most receiving yards recorded in a game in the Super Bowl era. In Week 10, Jones played his 75th career game and recorded his 475th career reception, which became the most in NFL history in a player's first 75 games. A few weeks later, the former Alabama standout passed former Falcons receiver Terance Mathis and moved to second on the franchise's all-time receiving yards list on the first play of the game in Week 13.

The Falcons defense saw the emergence of several young

stars, including OLB Vic Beasley Jr, S Keanu Neal and LB Deion Jones. The 2015 first round pick found his niche as he led all players with 15.5 sacks, and finished second on the franchise's single-season sack list, one away from former Falcon John Abraham. Beasley Jr. also lead the league in forced fumbles – six. His six forced fumbles on the season were tied for the most in franchise history.

Neal, the team's first round pick in 2016, made an imediate impact for the defense, as he forced five fumbles and was second on the team in total tackles. Jones, the second round pick out of LSU, led the team and all rookies in total tackles. He also recorded three interceptions. which led the team.

The team also got quality play from rookies LB De'Vondre Campbell and TE Austin Hooper.

2017

In the team's third season under Dan Quinn, the Falcons finished 10-6, while making a trip to the divisional round of the playoffs. The Falcons were the only NFC team who made the playoffs in 2016 to be back in the playoffs this season. This was also the first time since 2011-12 that the team has recorded back-to-back 10+ win seasons (third time in franchise history posting back-to-back 10+ win seasons).

This season the Falcons saw a major improvement from the defensive side of the ball. In one year, the defense allowed 52.8 fewer yards per game ('16 - 371.2; '17 - 318.4) and gave up 16 fewer offensive points. The team only allowed 49 plays of 20+ yards the entire season, which was fifth in the NFL this season.

This team also produced four Pro Bowlers this season: WR Julio Jones, C Alex Mack, LB Deion Jones (first Pro Bowl), and S Keanu Neal (first Pro Bowl). This season, the defense also made a huge leap in improvement by only allowing 52.8 fewer yards per game ('16 - 371.2; '17 - 318.4) and giving up 166 fewer offensive points.

Jones recorded his third career game with 250+ receiving yards, which is the most in NFL history. No other player in league history has more than one 250+ yard receiving game. He finished the season with 88 receptions for 1,444 yards and three touchdowns. He became only the second receiver in NFL history to have four straight seasons with 80+ receptions and 1,400+ yards - Marvin Harrison is the other receiver.

Quarterback Matt Ryan kept up his stellar play in 2017 as well. In 2017, he became the fastest player to 40,000 passing yards - 151 games. He also extended his 200+ yards passing game streak to 64 games, which is a new NFL record. Also, for the seventh straight season, Ryan threw for 4,000 passing yards, which is tied for the third longest streak in NFL history.

LB Deion Jones showed growth from his first to second season in the league. The second year linebacker earned his first Pro Bowl selection after leading the team with 138 total tackles and three interceptions.

2018

The Atlanta Falcons finished their 2018 campaign with a 7-9 record. Although the Falcons had a rocky season, the team finished second in the NFC South and swept the season series between the Carolina Panthers and Tampa Bay Buccaneers. The Falcons also had four players selected to go to the Pro Bowl, Alex Mack, Julio Jones, Austin Hooper and Jake Matthews

Head Coach Dan Quinn took it upon himself to try and right the ship after an unsuccessful season for the franchise. Quinn hired Dirk Koetter, who will take over play calling for the offense and Ben Kotwica, who will oversee special teams. Along with those changes, Quinn will also take over the defensive play calling responsibilities in 2019.

Although the offense struggled at times, the Falcons still finished in the top 10 in total yards (6th), passing yards (4th), and third down conversion percentage (4th). QB Matt Ryan remained as one of the positive constants for the team throughout 2018. Ryan finished the season with 4,924 passing yards, 35 touchdowns, and a 108.1 passer rating, all of which were the second-best in his career. The 11-year veteran also surpassed Carson Palmer for 12th-most touchdown passes in NFL history (295).

Jones added another impressive season to his resume after the Alabama native led the league in receiving yards with 1,677 - second highest of his career - while also hauling in 113 receptions and eight touchdowns. Jones recorded 10 100-receiving yard games this season, breaking his previous franchise record of nine games (2015).

The Falcons defense only allowed 46 completions on passes that went 20+ yards, tying them for the ninth-lowest total among defenses in the NFL. The defense's 19 sacks on third down were also tied for the 10th most in the NFL.

During this season, we saw the emergence of S Damontae Kazee, who tied for the league lead in interceptions with seven. LB De'Vondre Campbell also stepped up when his name was called. Campbell led the team in tackles this season and continued to prove why he is one of the most underrated linebackers in the NFL. DT Grady Jarrett continued to grow into one of the premier defensive lineman in the league after posting six sacks on the season.

2019

The Atlanta Falcons finished the 2019 campaign with a 7-9 record. Although the Falcons started off 1-7, the team turned it around after the bye going 6-2 and finishing second in the NFC South. The Falcons also had three players selected to go to the Pro Bowl in Julio Jones, Grady Jarrett and Austin Hooper.

Jones and Jarrett were also named second-team All-Pros by

The Falcons closed out the season with four consecutive wins and played a league-high seven opponents that qualified for the postseason. They were also one of two teams (Baltimore) that defeated three divisional champions in the regular season.

The offense finished in the top five in total yards (5th), passing yards (3rd) and fourth down conversion percentage (4th). QB Matt Ryan finished the season with 4,466 yards, including 11 300-yard games, a new franchise record and tied for the third-most games in a single season in NFL history. In Week 14, the 12-year pro surpassed 50,000 career passing yards, becoming the 10th NFL player to achieve the feat.

Jones continues to play at an elite level, totaling 99 receptions for 1,394 yards and six touchdowns. This marked the nine-year pro's sixth-consecutive season with at least 80 receptions and 1,300 yards, the longest-active streak and only NFL player to do so. In Week 16, Jones surpassed 12,000 career receiving yards, becoming the fastest player to do so by accomplishing the feat in 125 games. Hall of Famer Jerry Rice previously held the record doing it in 142 career games.

Although the defense struggled at times, the Falcons showed vast improvement when Raheem Morris switched to the defensive side of the ball in Week 10. In the first eight games, the defense had the fewest takeaways in the NFL (4), but finished tied for the second-most in the NFL (16) over the final eight games.

Some notable players on the defensive side include Jarrett who finished the season with career-highs 7.5 sacks and 69 tackles. According to Next Gen Stats, the Clemson alum had the most run stuffs (tackles made on run plays resulting in no gain or loss) in the NFL in 2019. LB Deion Jones also had a great year after coming back from an injury in 2018. The four-year vet finished with 110 tackles, marking his third season of 100+ tackles, four QB hits, five passes defensed and a pick-six on the final play of 2019.

Atlanta's defense also finished the second half of the season with the best third-down percentage (25.8) in the NFL and the eighth-best scoring defense (18.6 ppg).

2020

The Falcons completed the 2020 season with a 4-12 record, finishing fourth in the NFC South for the first time since 2007. Despite only winning four games, Atlanta remained competitive all season, finishing with a -16-point differential overall. The Falcons had two players selected to the Pro Bowl, defensive tackle Grady Jarrett and kicker Younghoe Koo.

After starting the season with five straight losses, Owner & Chairman Arthur Blank decided to move on from both Head

Coach Dan Quinn and General Manager Thomas Dimitroff. Defensive Coordinator Raheem Morris was named the team's interim head coach for the remaining 11 games. Things started on a promising note as the Falcons picked up their first win of the year the following week, topping the Minnesota Vikings. Morris led the Falcons to wins in four of the next six games, but the club struggled after closing the season out the same way it began, with five straight losses.

Despite the losing record, the Falcons showed resiliency through the course of a challenging season. The Falcons ranked 18th in total offense while finishing fifth in net passing yards, averaging 272.7 yards per game through the air. The offense also finished with the 10th-highest conversion rate on third down (43.9 percent), including the fourth-highest (49.4 percent) in the NFL over the final six games of the season.

Matt Ryan completed 407-of-626 passes (65 percent) for 4,581 yards, 26 touchdowns, and 11 interceptions for a 93.3 passer rating. Ryan eclipsed 4,000 passing yards for the 10thconsecutive season, joining Drew Brees as the only players to accomplish the feat in NFL history. Ryan set NFL records for completions (4,867) and passing yards (55,767) through a player's first 13 seasons and surpassed Pro Football Hall of Famer Brett Favre (346) for the fourth-most touchdown passes in a quarterback's first 13 seasons in NFL history with 347.

In a year that saw Julio Jones limited to nine games, thirdyear wide receiver Calvin Ridley carried the team's receiving corps. He led the Falcons with a career-high 90 receptions for a personal-best 1,374 yards and nine receiving touchdowns. He recorded at least 100 yards in eight games in 2020, the most in the NFL and the third-most in a single season in franchise history.

The Falcons defense limited opponents to 104.8 net rushing

yards per game, the sixth-fewest in the NFL in 2020, but finished 32nd against the pass with 293.6 net passing yards per game. Linebacker Deion Jones recorded a team- and careerhigh 4.5 sacks, while linebacker Foye Oluokun set single-season career-highs in total tackles (116), tackles for loss (four), sacks (3.0), interceptions (two), and forced fumbles (four). Jarett led the team with a career-high 20 quarterback hits, while safety Keanu Neal notched a personal-best nine tackles for loss in 2020.

Koo made 37-of-39 field goal attempts (94.9 percent), including 8-of-8 attempts from at least 50 yards for a career-high 144 points this season. Koo surpassed Matt Bryant (34 in 2016, 2017) for the most made field goals in a single season and made 27 consecutive field goals from Week 4-15, marking the longest streak in a single season in team history.

Following the conclusion of the 2020 season, the Falcons named former Tennessee Titans offensive coordinator Arthur Smith the club's 18th head coach. The team also tabbed former New Orleans Saints vice president/assistant general manager of pro personnel Terry Fontenot its new general manager

1966-67

Black Jersey's with white numbers and red trim at home with a white Falcon crest on the sleeves. The away jersey was white with black numbers trimmed in red and a black Falcon crest on the sleeves. The Falcons had white pants with a red strip bordered by two black stripes for both home and away games. The helmet was red with a black Falcon crest logo trimmed in white, and there was a black strip trimmed in white down the middle of the helmet.



1968-70

In 1968, the Falcons removed the Falcon crest logo from the sleeves and replaced it with red and white stripes. Also, a red-



black-red stripe combination was added to the sleeves.

1971-1989

In 1971, the Falcons switched to red jerseys for the first time and wore them all the way up to the 1989 season. The only other significant change to this uniform was the addition of silver-gray pants in 1978. Also in 1984, the Falcons switched to a black face mask. The home jersey was red with white numbers and black trim with white-black-white sleeve stripes. The away jersey was white with red numbers and black trim

with red and black stripes on the sleeves. In 1979 the Falcon crest logo was added to the sleeves.



1990-2002

In 1990, the Falcons once again wore black jerseys as they did in their inaugural years. The 1990 season marked Atlanta's 25th anniversary season in the NFL, and the team wore a commemorative patch on their left shoulder. In addition, the Falcons switched to a black helmet with a black face mask and a white Falcon crest logo. From 1990–2002, the home jersey was black with white numbers trimmed in red with a black Falcon crest logo trimmed in red on the sleeves. The away jersey was white with red numbers trimmed in black with a black Falcon crest logo trimmed in red on the sleeves. The pants were Falcon silver with a black stripe down the middle trimmed in white and red.

2003 - 2019

The year 2003 continued to bring about many new changes for the Atlanta Falcons. Perhaps the biggest changes came with the introduction of the team's new logo and uniforms unveiled over the course of a two-month period.

On March 19, 2003, before a large gathering of media and the entire Falcons organization, the Falcons presented their new logo.

"The new Atlanta Falcons logo is fresh, strong and dynamic, and yet appreciates the tradition and history of this franchise," said Falcons Owner & CEO Arthur Blank. "The new logo depicts a more powerful, aggressive Falcon - one of fast movement. It is also representative of the evolution and direction of our team."

The logo was designed in conjunction with NFL Properties after a lengthy research process, which included conducting focus groups and polls with many fans. In addition, Fal-

cons players, coaches and staff had the opportunity to give their thoughts.

The home uniforms consisted of black jerseys and white pants, while the road attire featured white jerseys and white pants. The team also introduced modified versions of the uniforms. which included wearing black jerseys with black pants at home and white jerseys with black pants on the road.

The jerseys and pants included red piping down the side, which expand at the knee for a fast, streamlined look. They also have "Falcons" stitched at the neckline in a newly developed font and include a number font that was designed specifically for the Falcons, consisting of a drop shadow for more depth. The black jerseys contained white numbers with red trim, while the white jersevs contained red numbers with black trim. The new Falcons logo appeared on the sleeve of both jerseys on a red background. The helmet remained black, however it also featured a metallic flack compared to the previous flat black-colored helmet.

In 2004, the Falcons announced they would wear red jerseys at home and use the black jerseys as their alternate third jersey. Declared the team's alternate third jersey in 2003, red jerseys were worn twice in 2003, against the Tennessee Titans on November 23 and again in the Falcons nationallytelevised 20-14 overtime win against the Carolina Panthers on December 7



2009

The Falcons unveiled throwback uniforms in a Week 2 meeting against the Carolina Panthers to honor the inaugural 1966 team as part of "Alumni Weekend." Atlanta again donned the retro uniforms in a Week 12 meeting against the Tampa Bay Buccaneers at the Georgia Dome. Atlanta won both games with the throwback uniforms



201**6**

The team took the field in a blended 1966 replica uniform against the San Diego Chargers and San Francisco 49ers, as they paid homage to the athletes and teams that paved the way before them. As a special tribute, Falcons players throughout history were recognized in honor of the team's annual Alumni Game.

The Falcons throwback design aesthetic stayed true to 1966 with exception of the helmet. The original uniform featured a red helmet with a similar bold stripe pattern down the center to match the pants and socks. This year, due to NFL helmet safety rules, the team punctuated the throwback uniform with



their current black helmet. It showcased the original Falcon crest used by the team from 1966 to 2003 - the same black on black design worn in the team's 1998 Super Bowl appearance.

2017

First introduced in 2016, the NFL Color Rush program, in partnership with Nike, was started as a way to give NFL teams the opportunity to honor each franchise and engage spirited

fans and cities while adding yet another reason to watch on Thursday nights.

Featuring a full-color head-to-toe look, each club's Color Rush uniform takes inspiration from both its current and historic uniform colors and designs, combined with progressive innovation that will set the tone for the future of the game and light up Thursday Night Football, the fastest growing NFL primetime night.



The Falcons selected a bold all-red head-to-toe uniform aesthetic, however due to a color conflict in their Thursday Night matchup against Tampa Bay on November 3, 2016 Atlanta wore their white uniform as the away team.

One hundred percent of the NFL's proceeds from the sale of Color Rush jerseys will go directly to the NFL Foundation to fund health, safety and wellness programs for youth around the country. The NFL Foundation is the league's non-profit organization, representing all 32 clubs, and funds grants to support athletes, youth football and the communities that support the game. The first \$500,000 raised from this initiative was earmarked to replace youth and high school football equipment and fields lost in last month's devastating floods in Louisiana.

2020

The Atlanta Falcons will usher in the 2020 season with new uniforms as part of a comprehensive redesign for the first time in 17 years. The entire new array of uniform options includes elements of the Falcons' past while updating the brand to match the modern progression of Atlanta.

The new official Falcons home look will feature black jerseys and black pants with the away look going white on white. The uniform closet will now offer up to eight different color combinations, including the current throwback version paying homage to the 1966 team and a new "Rise Up" alternate uniform. The collection includes four jerseys (black home, white away, gradient alternate and the '66 throwbacks), four pants (black, white, red and throwbacks) and one helmet (satin black).



BACKGROUND

Using nearly two decades of fan research collected from focus groups, online and through different social media platforms, as well as input by current and former Falcons players, the overwhelming plea was consistent: 1) Own red, but bring on the black, 2) reflect the modern progression of the city, and 3) keep it simple and stay true to our roots.

Throughout continued conversations with fans and players, it was clear that the designs needed to reflect elements of the past and the present, the pride of Atlanta as well as the state-of-the-art design of Mercedes-Benz Stadium.



THE PROCESS

Conversations started inside the organization back in 2016 with the official process kicking off in January 2018. The Falcons embedded their internal design team together with the NFL and Nike to determine how best to bring the uniform and identity to life, and the result is clean, simple and intentional.

"We took a fan-first approach in gathering feedback and design input and have modernized the look of our team and our brand" said Falcons President, Rich McKay. "Black has been a part of our organization since we took the field in 1966 so we've stayed true to our roots and have given our fans and players what they've been asking for over many years."

"This process has been a true reflection of Arthur Blank's core values -- listening and responding to our fans" said Morgan Shaw Parker, the Falcons chief marketing officer. "The city has evolved, our stadium has evolved and we knew it was time to do the same with our brand."

OWN RED, BUT BRING ON THE BLACK

Like the city of Atlanta, black evokes strength, power, grit ... and a little bit of swagger. Black jerseys have been a part of Falcons history since they first took the field in 1966, during the original Dirty Bird era in the late 1990's, from 2003-08 and more recently as alternates or throwbacks, amplified by per-

sonalities like Deion Sanders, Jerry Glanville and Michael Vick to Matt Ryan and Julio Jones.

The color red reflects a shared sense of community in Atlanta as most of the major sports teams and many iconic homegrown brands share the color. Several signature elements across the new uniforms are highlighted in red including the familiar Falcons bird logo, the new ATL mark across the chest and the new stripe or "stoop", down the side of the uniform. Red is also featured as a primary jersey color in the new gradient "Rise Up" alternate uniform.

Silver and gray have also been a part of the Falcons color palate for decades but will now play a more prominent role, incorporated into the helmet decal and the new silver facemask.

REFLECT THE MODERN PROGRESSION OF ATLANTA

Atlanta is known as much for diversity and culture as it is for innovation and creativity. From music and design to business and technology, the city of Atlanta influences everything. The Falcons have a proud tradition of bringing people together from all walks of life, so the new ATL mark is placed proudly and prominently across the chest of the new uniforms as a reflection of a city constantly on the rise. A three-letter combination recognized around the world; it is only fitting the Falcons represent the ATL on a global stage.

The Falcons helmet has evolved from a traditional glossy look to a more modern all-black satin finish. The Falcon bird logo is nearly 30 percent larger than before with a chrome outline to compliment the new face mask.

The "Rise Up" alternate uniform pays homage to our next generation of Falcons fans. The gradient pattern rising from black to red offers a fresh representation of a city constantly on the rise through a visual pattern made from the eye in the Falcon logo.



KEEP IT SIMPLE; STAY

The familiar, identifiable Atlanta Falcons wordmark has been tightened and sharpened for ease of use, while the new numbers boast a more modern typeface, a drop shadow and sharp terminals to match the angles of the current wordmark and primary Falcon bird logo.

The Atlanta Falcons primary logo was updated in 2003 and remains the same in 2020. It was derived from the original team logo dating back to the club's debut in 1966. We've stayed true to our roots by keeping our colors and the Falcon bird intact – making it even more prominent than ever before but delivering a more modern design that reflects our team, our fans and this great city.

The stripe or "stoop" down the side of the uniform is a graphic extension taken directly from the wing on the Falcon logo, and the gradient pattern in the "Rise Up" Alternate uniform pattern is taken directly from the eye of the bird.

The 1966 throwback uniform has become an icon to both players and fans alike, and one that will remain a staple in the Falcons closet. The throwback decal adorns the helmet and the iconic red and black stripe pattern has been a consistent staple through several historical uniform designs.





STADIUM HISTORY



MERCEDES-BENZ STADIUM (2017-PRESENT)

Falcons Home Record (14-18)

The Georgia World Congress Center Authority and Atlanta Falcons completed an agreement for a new retractable roof stadium to be built on the Georgia World Congress Center campus. Scheduled to open during the summer of 2017, the Merceds-Benz Stadium will serve as the home of the Atlanta Falcons in addition to Atlanta United, as well as conventions, and entertainment events, such as the College Football National Championship in 2018, Super Bowl LIII in 2019, and the NCAA Men's Final Four in 2020.

The Authority and Falcons have created a long-term solution for the region, state and Falcons by agreeing to a new stadium on the Georgia World Congress Center campus. The new facility will allow the Falcons to provide a league-competitive game day experience for fans and ensure the city and state are able to retain major events currently held at the Georgia Dome as well as attract new marquee events to the region.

The Falcons opened up Mercedes-Benz stadium against the Green Bay Packers on September 17, 2017. During that game, Atlanta jumped out on the Packers early and held onto a lead late, as they gained their first win in Mercedes-Benz Stadium, 34-23.

GEORGIA DOME (1992-2016) Falcons Home Record (116-83-0)

In 1992, the Atlanta Falcons and the state of Georgia unveiled to the rest of the world the latest crown jewel in an ever-shining southern skyline with the opening of the Georgia Dome.

The Georgia Dome is the culmination of efforts which began in earnest in June of 1984 as business, civic and governmental leaders gathered to discuss a new stadium in Atlanta. The project continued to gain steam in January of 1988 as a "consensus" of leaders agreed on using a hotel/motel tax increase to finance the local portion of construction.

In January of 1989, Rankin Smith and then-governor Joe Frank Harris signed a "memorandum of under-standing" for the Falcons to play in the Dome under a 20-year lease.

The project came to fruition in the spring of 1989 when the state, the Atlanta City Council, and Fulton County Commission approved the construction of the \$210 million Dome. Groundbreaking ceremonies took place on November 22, 1989, with construction getting underway on March 27, 1990.

As soon as the project was passed, the Dome became a major 'player' in the sporting community. Rankin Smith was determined to introduce the south's latest showpiece to the football world and he succeeded. With the determined backing of the Smith family, the Georgia Dome played host to the most sig-

STADIUM HISTORY

nificant sporting events in the world as global attention was focused on Atlanta for Super Bowl XXVIII played on January 31, 1994 between the Dallas Cowboys and the Buffalo Bills. The Georgia Dome hosted its second Super Bowl on January 30, 2000 between the St. Louis Rams and the Tennessee Titans.

The Falcons played their last regualr season game in the Georgia Dome against the New Orleans Saints on January 1, 2017. The team clinched the NFC South on a 38-32 victory, as they locked up the number two seed in the playoffs with the victory. The Falcons' regular season record in the Georgia Dome was 116-83.

The Falcons officially closed the Georgia Dome with a 44-21 victory over the Green Bay Packers in the NFC Champion-ship game to send the franchise to it's second Super Bowl in team history.

ATLANTA-FULTON COUNTY STADIUM (1966-91)

Falcons Record (85-106-2)

Twenty-six years of NFL football in Atlanta-Fulton County Stadium came to an end on December 15, 1991 when the Falcons met the Seattle Seahawks for their final game in their very first home.

Atlanta-Fulton County Stadium was built in 51 weeks and gave the city the foundation to support big-league baseball and pro football. Less than a year after construction, the stadium was primped for a cameo appearance by the baseball Braves, who were still playing in Milwaukee at the time, on April 9, 1965. On August 14 of that same year, the Minnesota Vikings defeated the Pittsburgh Steelers in the first football game ever played at the stadium. Some local people deemed the Stadium "The Miracle on Capital Avenue."



RING OF HONOR



he Atlanta Falcons organization doesn't officially retire jersey numbers, but considers certain player's jerseys worthy of being honored. Currently, the Falcons do not use any of the jersey numbers honored below. The Falcons Ring of Honor which is featured in the rafters of the Georgia Dome honors individual players and not jerseys.

#60 - TOMMY NOBIS (1966-76)

The first-ever player drafted by the Atlanta Falcons for the inaugural 1966 season, Nobis quickly became the first-ever Falcons player to be voted to the Pro Bowl after being selected as a rookie. The stellar middle linebacker was named the NFL Rookie of the Year for his efforts. "Mr. Falcon" led the team in tackles in nine of his 11 seasons, while earning five trips to the Pro Bowl. In a poll conducted in 1970 by ABC to pick the best athlete of the decade of the 1960s, running back O.J. Simpson was number one and Tommy Nobis was number two in the entire country. He had an astronomical 294 total combined tackles as a rookie, still the team's club record. Nobis also intercepted 11 passes during his pro career, returning two for touchdowns. His uniform #60 has been worn by only him during the team's existence. He retired in 1976.

#87 - CLAUDE HUMPHREY (1968-74, 76-78)

Humphrey is currently the team's all-time sack leader with 94.5. He was selected as the 1968 Defensive Rookie of the Year and earned six Pro Bowl honors throughout his career, tying Jeff Van Note for the most in team history. Humphrey's five consecutive Pro Bowl nods from 1970-74 is also tied with current Falcons linebacker Keith Brooking and fellow inductee Mike Kenn for the most consecutive Pro Bowl appearances in team history. Humphrey was also voted the Falcons Player of the Year in 1976 after leading the team with 15.0 sacks, the second-highest total in a season in Falcons annals. In 127 career games, the Tennessee State alum recovered 11 fumbles, which

ranks sixth in team history and also returned one fumble recovery for his only touchdown against the Minnesota Vikings on December 21, 1969.

#57 - JEFF VAN NOTE (1969-86)

Holds Falcons team marks for most seasons played (18) and most consecutive games played (155). He is second in the team record books with 246 games played and 225 games started. Van Note originally came to the Falcons as a line-backer from Kentucky, but was moved to center by head coach Norm Van Brocklin and eventually earned the starting job at center in 1970. He earned the first of his six Pro Bowl berths in 1974. Van Note is tied with Claude Humphrey for most Pro Bowl appearances by a Falcons player with six. He retired in 1986.

#10 - STEVE BARTKOWSKI (1975-85)

The No. 1 overall draft pick in 1975, he was named the NFL's Rookie of the Year after throwing for 1,662 yards and 15 touch-downs. He set every team record in passing, which included 23,468 career yards and 154 touch-down passes in 123 games. He produced three seasons of 3,000 yards or more passing, 12 games of more than 300 yards passing and two seasons of 30 or more touchdown passes. Bartkowski collected over 50 victories as a starting quarterback for the Falcons and guided the team to their first playoff victory in franchise history over the Philadelphia Eagles in 1978.

#78 - MIKE KENN (1978-94)

Kenn was the 13th overall selection in the 1978 NFL Draft by Atlanta and spent his entire 17-year career in a Falcons uniform. He started every game he played in, setting a franchise record for the most career games played and the most career starts with 251. Kenn only missed nine games during his At-

RING OF HONOR

lanta tenure after beginning his career with 90 consecutive starts. The Michigan alum participated in six playoff games and was a member of an offensive line that allowed the lowest sack total (25) in a single season (1982) in team history. The Falcons amassed 30,455 total rushing yards and 188 rushing touchdowns during Kenn's career with the team.

#31 - WILLIAM ANDREWS [1979-86]

A third-round pick. Andrews was among the NFL's elite runners when a shocking knee injury prematurely ended his career. He became just the second running back in NFL history to have two 2,000-yard (combined yards) seasons (the only other player prior to Williams was O.J. Simpson). When he had his first 2,000-yard year, he joined just four other backs who had done so (Jim Brown, Walter Payton, Wilbert Montgomery and Simpson). In his first five seasons in the NFL (1979-83). Andrews outgained every other back in the entire NFL. The bullish Andrews had 8,382 total yards in those five years (an average of 1,677 per year) to lead all NFL runners. Andrews set 19 Falcons club records that began in his very first NFL game in 1979 when he ran for 167 yards in a game at New Orleans where he totaled 189 vards. He was selected to the Pro Bowl in 1980, 1981, 1982 and 1983 and made the NFL All-Rookie team in 1979. He retired in 1987.

#42 - GERALD RIGGS (1982-88)

Riggs was selected by the Falcons as the ninth overall pick in the 1982 NFL Draft out of Arizona State. He was a three-time Pro Bowler in his seven seasons in Atlanta and finished his Falcons career as the franchise's all-time rushing leader with 6,631 rushing yards. Riggs tallied 48 career touchdowns, which puts him second in team history in terms of rushing touchdowns and fifth in overall touchdowns. Riggs' name litters the Falcons record books as he was one of the most prolific rushers of his time.

#58 - JESSIE TUGGLE (1987-2000)

Jessie came to the Falcons as an undrafted free agent in 1987 and retired in August of 2001 as one of the all-time greatest players in franchise history. Nicknamed, "The Hammer", for his bone-jarring tackles, Tuggle is the club's all-time leader in total tackles with 2,065 and enjoyed 12 straight 100-tackle seasons. He led the team in tackles in a season 10 times and amassed 20 or more tackles in a single-game on four occasions with a personal-best of 24 stops. His 14 seasons played, 189 career starts and 209 total games played are third-most ever in Falcons history. Tuggle's five Pro Bowl appearances (1992, 1995, 1995, 1997, 1998) stand tied for the third-most ever by a Falcons player. The Falcons honored #58 with "Jessie Tuggle Day" during halftime of the Falcons game vs. the Detroit Lions on December 22, 2002.

#21 - DEION SANDERS (1989-1993)

Sanders was a three-time Pro Bowl starter during his Falcons career after being selected as the fifth overall player in the 1989 draft out of Florida State. Considered one of the best pure cornerbacks ever to lace up a pair of cleats, Sanders also doubled as a dangerous return man. He was recently tabbed the 34th best player in the history of the League by a new NFL Films-produced series, The Top 100: NFL's Greatest Players.

#28 - WARRICK DUNN (2002-07)

In 2002, Dunn was signed by the Atlanta Falcons where he spent the next six years of his career. Dunn posted 5,981 rushing yards - fourth on the franchise's all-time list - in 90 games for the Birds. Dunn was also a dynamic receiver out of the backfield, his 204 receptions are second on the franchise's alltime list among running backs and his 1,635 receiving yards ranks third on that list. In 2005, Dunn was selected to his third career Pro Bowl - first with the Falcons - after posting his second consecutive 1,000-yard rushing season (1,416 yards) and catching 29 passes for 220 yards and tallying four total touchdowns. In 2006, Dunn had his third consecutive 1,000-yard rushing season (1,140) with the team and joined his teammate QB Michael Vick, who also had 1,000 yards rushing (1,039) that year as well. They became the fourth duo in NFL history to rush for 1,000 yards - only two other pairs of teammates have done it since 2006. It also marked the first time in NFL history that a quarterback and running back from the same team each rushed for over 1,000 yards.

#84 - RODDY WHITE (2005-15)

Selected with the 27th overall pick in the first round of the 2005 NFL Draft, White spent his entire 11-year career in Atlanta. The dynamic playmaker was one of the top receivers in the NFL during his era earning four straight trips to the Pro Bowl from 2008 to 2011. He set club records for receptions, receiving yards, receiving touchdowns, overall touchdowns, and 100-yard receiving games. White had a breakout season in 2007, catching 83 passes and notching 1,202 receiving yards. The next season he would team up with QB Matt Ryan to usher in one of the most successful runs in franchise history. White rattled off six straight seasons with more than 80 receptions and 1,000 yards as he helped lead Atlanta to the playoffs four times. During his All-Pro campaign in 2010, he set franchise records with 115 receptions and 1,389 yards. White finished his career with 808 receptions and was the 42nd player in NFL history to eclipse 10,000 receiving yards.

A	Barnes, Lew (WR,KR), Oregon1988
Abraham, John (DE), South Carolina 2006-12	Barnett, Doug (C) Azusa Pacific
Abrams, Delrick Jr (CB), Colorado2020	Barnett, Oliver (DT), Kentucky1990–92
Absher, Dick (LB), Maryland	Bartkowski, Steve (QB), California 1975–85
Acks, Ron (LB), Illinois	Bartu, Joplo (LB), Texas State
Adams, Bob (TE), Pacific	Bates, Patrick (S), Texas A&M
	Batiste, D'Anthony (OL), LouisLafayette 2007
Adams, Brent (T), UT at C'nooga	Bayne, Chris (S), Fresno State
Adams, Scott (G/T), Georgia	Bean, Bubba (RB), Texas A&M1976-80
Adams, Phillip (CB), SC St. University2015	Beadles, Zane (T), Utah
Adkins, Spencer (LB), Miami (Fla.)	Beasley, Aaron (CB), West Virginia2004
Agee, Mel (DL), Illinois1992–95	Beasley Jr., Vic (DE), Clemson
Akers, Jeremy (T), Notre Dame1997	Beavers, Willie (OL), W. Michigan2020
Alex, Keith (G), Texas A&M1993	Bebout, Nick (T), Wyoming
Alexander, Harold (P), Appalachian St1993–94	Beck, Jordan (LB), Cal Poly2006
Alford, Robert (CB), Southeast Louisiana 2013-2018	Beckman, Brad (TE), Nebraska-Omaha
Allen, Anthony (WR), Washington1985–86	Bell, Bill (PK), Kansas
Allen, Demetrius (WR), Virginia1996	Bell, Kerwin (QB), Florida
Allen, Grady (LB), Texas A&M	Belton, Willie (RB), Maryland St
Allen, Ricardo (CB), Perdue 2014-20	Benish, Dan (DT), Clemson
Allen, Ryan (P), LA Tech	Benkert, Kurt (QB), Virgina
Alexander, P.J (G), Syracuse	Bennett, Cornelius (LB), Alabama
Ambrose, Ashley (CB), Miss. Valley St	
Andersen, Morten (K), Mich. St	Bennett, Michael (DE), Ohio State
Anderson, Anthony (RB), Temple1980	Benson, Cliff (TE), Purdue
Anderson, Courtney (TE), San Jose State 2007	Benson, Duane (LB), Hamline
Anderson, Darren (CB), Toledo1998	Benson, Thomas (LB), Oklahoma
Anderson, Dunstan (DL), Tulsa1994	Bentley, Scott (K), Florida State1997
Anderson, Jamaal (DE), Arkansas2007-10	Bethel, Justin (CB), Presbyterian2018
Anderson, Jamal (RB), Utah	Bergeron, Troy (WR), No college
Anderson, Taz (TE), Georgia Tech1966–67	Berry, Bob (QB), Oregon
Anderson, Tim (DT), Ohio State	Beverly, Eric (TE), Miami (Ohio)2004–06
Andrews, William (RB), Auburn1979–83, 86	Bibla, Martin (G), Miami2002–04
Archambeau, Lester (DE), Stanford	Biermann, Kroy (DE), Montana
Archer, Dave (QB), Iowa St	Bingham, Guy (C/G), Montana
Arenas, Javier (CB), Alabama	Birden, J.J. (WR), Oregon1995–96
Asamoah, Jon (G), Illinois2014	Bishop, Brandon (S)N.C. St.,2014
Astribati, 301 (d), fillilois	Bishop, Greg (G), Pacific
	Blake, Christian (WR), Northern Illinois 2018-20
Auer, Joe (RB), Georgia Tech	Blakley, Dwayne (TE), Missouri2004-07
Austin, Cliff (RB), Clemson1984–86	Blalock, Justin (OG), Texas2007-14
D	Bleick, Tom (S), Georgia Tech
В	Bolden, Juran (CB), Mississippi Delta 96-98, 02-03
Babineaux, Jonathan (DT), Iowa 2005-16	Boley, Michael (LB), Southern Miss2005-08
Badanjek, Rick (RB), Maryland	Booker, Marty (WR), Louisiana-Monroe
Bailey, Allen (DE), Miami (Fla.) 2019-20	Booker, Michael (CB), Nebraska 1997–99
Bailey, Jim (DT), Kansas 1976–78	Bordano, Chris (LB), SMU2000
Bailey, Larry (DT), Pacific1974	Bosher, Matt (P), Miami (Fla.)
Bailey, Stacey (WR), San Jose St1982-90	Bosley, Bruce (G), W Virginia1969
Baker, Eugene (WR), Kent1999-00	Bowick, Tony (NT), UT/Chattanooga1989
Baker, Sam (OT), USC	Bowling, Andy (LB), Virginia Tech
Baker, Sean (S) Ball State2013-2014	Boyd, Sean (S), North Carolina
Baker, Tony (RB), East Carolina	Bradford, Allen (LB), Southern California
Baldwin, Robert (RB), Duke1996	Bradford, Ronnie (CB/S), Colorado
Banks, Chris (G), Kansas	Bramlet, Casey (QB), Wyoming
Barnes, Gary (WR), Clemson	Bramlett, John (LB), Memphis St
Barner, Kenjon (RB), Oregon2019	Brandon, David (LB), Memphis State
2a,jon (112), 010g0111111111111111111111111111111111	Dianaon, Davia (LD), Mempins State

Breitenstein, Bob (G/T), Tulsa 1969-70	Campbell, Sonny (RB), North Arizona1970-71
Brett, Walt (G), Montana	Carimi, Gabe (OL), Wisconsin
Brewer, Sean (TE), San Jose State	Carpenter, James (OL), Alabama 2019-20
Brezina, Greg (LB), Houston1968-69, 71-79	Carpenter, Keion (S), Virginia Tech 2002–03, 05
Britt, James (DB), LSU	Carrington, Paul (DE), Central Fla2006
Brock, Eric (S), Auburn	Carter, Bruce (LB), North Carolina2018
Brooking, Keith (LB), Georgia Tech1998–08	Carter, Jamal (S), Miami (Fla.)
Brooks, Ethan (DT/OL), Williams College1996	Carter, Marty (S), MIdd. Tenn. St
Brooks, Jonathan (LB), Clemson	Carter, Shyheim (CB), Alabama
Brooks-James, Tony (RB), Oregon	Carty, Johndale (S), Utah State
Broussard, Steve (RB), Washington St1990–93	Case, Scott (DB), Oklahoma1984–94
Brown, Aaron (LB), Ohio State	Cash, Antoine (LB), SMU
Brown, Charlie (WR), SC State	Cash, Chris (CB), USC
Brown, Clay (TE), Brigham Young	Cash, Rick (DE), NE Missouri
Brown, Corey (WR), Tulsa2001	Casillas, Tony (DT), Oklahoma1986–90
Brown, Greg (DE), Kansas State	Cason, Wendell (DB), Oregon
Brown, Jamon (OL), Louisville2019	Cavness, Grady (CB), Texas-El Paso1970
Brown, Omar (S), North Carolina	Cawley, Mike (QB), James Madison
Brown, Ray (S), W Texas State1971–78	Cerne, Joe (C), Northwestern1968
Brown, Reggie (RB), Oregon1982	Chaffey, Pat (RB), Oregon St1991
Brown, Shannon (DT), Alabama1996	Chambers, Kirk (OL), Stanford 2011
Brown, Tyrone (WR), Toledo1995–96	Chandler, Chris (QB), Washington
Bruce, Aundray (LB), Auburn	Chapman, Mike (G), Texas1984
Bruggeman, Rob (OL), Iowa2011	Chiaverini, Dale (WR), Colorado 2002
Brunskill, Daniel (OL), San Diego State2018	Childs, Henry (TE), Kansas St1974
Brunson, Mike (WR/RB), Arizona St1970	Chesson, Wes (WR), Duke
Bryan, Rick (DT), Oklahoma1984-92	Chester, Chris (G), Oklahoma2015-16
Bryant, Charles (RB), Allen1969	Christian, Bob (FB), Northwestern 1997–02
Bryant, Matt (K), Baylor	Claridge, Dennis (QB), Nebraska
Bryant, Romby (WR), Tulsa1969	Claridge, Travis (G/T), USC2000-03
Bryant, Warren (T), Kentucky	Clark, Bret (S), Nebraska1986–88
Bucannon, Deone (S), Washington St 2020	Clark, Vinnie (CB), Ohio St
Buchanan, Ray (CB), Louisville	Claxton, Ben (G), Mississippi2005
Buckley, Marcus (LB), Texas A&M	Claybo, Tyson (G), Wake Forest
Burke, Vern (WR), Oregon St	Clayborn, Adrian (DE), Iowa
Burley, Gary (DT), Pittsburgh	Clayton, Stan (T/G), Penn State
Burrough, John (DT), Wyoming1995–98	Cobb, DeAndra (RB), Michigan State
Burrow, Ken (WR), San Diego St	Coffey, Junior (RB), Washington
Burson, Jimmy (CB/S), Auburn	Coffman, Chase (TE), Missouri
Bush, Devin (S), Florida State	Cogdill, Gail (WR), Washington St
Bush, Rafael (S), South Carolina St2010	Coia, Angelo (WR), USC
Butler, Bobby (CB), FSU	Coleman, Derrick (FB), UCLA2017
Butler, Jim (RB), Edward Waters	Coleman, Erik (S), Washington State
Byas, Rick (DB), Wayne St	Coleman, Lincoln (RB), Baylor
byds, nick (Db), wdyfie St	
	Coleman, Rod (DT), East Carolina
C	Coleman, Tevin (RB), Indiana2015-18
Cabral, Brian (LB), Colorado1979	Collins, Calvin (G/C), Texas A&M
Cahill, Dave (DT), Northern Arizona1969	Collins, Jalen (CB), LSU
Cain, Lynn (RB), USC1979-84	Collins, Shawn (WR), N Arizona
Calhoun, Taveze (CB), Miss. State2018	Collins, Sonny (RB), Kentucky
Calland, Lee (CB), Louisville1966–68	Cominsky, John (DE), Charleston (W. Va.)
Calloway, Chris (WR), Michigan1999	Compton, Tom (T), South Dakota2016
Camp, Reggie (DE), California1988	Condo, John (LS), Maryland2018
Campbell, De'Vondre (LB), Minnesota	Condren, Glen (DT), Oklahoma
Campbell, Scott (QB), Purdue	Cone, Kevin (WR), Georgia Tech
	Conner, Darion (LB), Jackson State 1990–93

Cook, Ed (G), Notre Dame	Dodd, AI (WR), NW Louisiana St1973-74
Cooper, Chris (S), Stony Brook	Doleman, Chris (DE), Pittsburgh1994–95
Cooper, Evan (DB), Michigan1988–89	Donaldson, Jeff (S), Colorado
Cope, Jim (LB), Ohio	Donnelly, Rick (P), Wyoming
Cordill, Olie (WR), Memphis St1968	Donohoe, Mike (TE), U-of-SF
Correal, Chuck (C), Penn St	Douglas, Harry (WR), Louisville
Costello, Joe (LB), Central Connecticut	Douglas, Jamil (G), Arizona St
Cotrell, Ted (LB), Delaware Valley	Downs, Gary (RB), N.C. State
Cotton, James (LB), Ohio State	Draft, Chris (LB), Stanford
Cotton, Marcus (LB), USC	Dronett, Shane (DT), Texas
Cousin, Terry (CB), South Carolina	Duckett, T.J. (RB), Michigan St
Cox, Arthur (TE), Tex Southern	Dudley, Kevin (FB), Michigan
Cox, Mike (FB), Georgia Tech	Dufour, Dan (C/G), UCLA
Crawford, Jack (DT), Penn St	Duich, Steve (G), San Diego St
	-
Crocker, Chris (S), Marshall	Dukes, Jamie (G), Florida State
Crockett, Henri (LB), Florida State	Dunaway, Dave (WR), Duke
Croudip, David (DB), San Diego State	Dunbar, LaTarence (WR), TCU
Crowe, Larry (DB), Tex Southern	Duncan, Jamie (LB), Vanderbilt
Crumpler, Alge (TE), North Carolina	Dunn, Perry Lee (RB), Mississippi
Curran, Willie (WR), UCLA	Dunn, Warrick (RB), Florida St
Curry, Buddy (LB), North Carolina	Durant, Chris (OL), William & Mary2018
Cyprien, Johnathan (CB), FIU2019	Durant, Justin (LB) Hampton
n	Dwight, Tim (WR), Iowa1998–00
D	E
Dabney, Carlton (DT), Morgan St1968	•
Dahl, Harvey (OG), Nevado-Reno2007-10	East, Ron (DT), Montana St1976
Daluiso, Brad (K), UCLA	Eastering, Ray (S), Richmond1972–79
Dantzler, Woodrow (RB), Clemson	Eatman, Irv, (T), UCLA1994
Davis, Antone (T) Tennessee	Eaton, Tracey (S), Portland St
Davis, Brad (RB), LSU1975	Eber, Rick (WR), Tulsa1968
Davis, Chauncey (DE), FSU2005-10	Edwards, Antonio (DE), Valdosta St
Davis, Dominique (QB), East Carolina2012-13	Edwards, Antuan (S), Clemson
Davis, Drew (WR), Oregon	Edwards, Austin (DE), Ferris State 2020
Davis, Nathan (DT), Indiana1997	
Davis, Nation (D1), indiana	Edwards, Brad (S), South Carolina1994–96
Davis, Greg (K), Citadel	Edwards, Brad (S), South Carolina 1994–96 Edwards, Ray (DE), Purdue 2011
Davis, Greg (K), Citadel	Edwards, Ray (DE), Purdue
Davis, Greg (K), Citadel 1987–90 Davis, Mitch (LB), Georgia 1994	Edwards, Ray (DE), Purdue
Davis, Greg (K), Citadel. 1987–90 Davis, Mitch (LB), Georgia 1994 Davis, Paul (LB), North Carolina 1981–82	Edwards, Ray (DE), Purdue 2011 Edwards, Terrence (WR), Georgia 2003 Elam, Jason (K), Hawaii 2008-09
Davis, Greg (K), Citadel. 1987–90 Davis, Mitch (LB), Georgia 1994 Davis, Paul (LB), North Carolina 1981–82 Davis, Ron (DB), Tennessee 1995	Edwards, Ray (DE), Purdue 2011 Edwards, Terrence (WR), Georgia 2003 Elam, Jason (K), Hawaii 2008-09 Eley, Monroe (RB), Arizona St. 1975-78
Davis, Greg (K), Citadel. 1987–90 Davis, Mitch (LB), Georgia 1994 Davis, Paul (LB), North Carolina 1981–82 Davis, Ron (DB), Tennessee 1995 Davis, Scott (G), Iowa 1997	Edwards, Ray (DE), Purdue 2011 Edwards, Terrence (WR), Georgia 2003 Elam, Jason (K), Hawaii 2008-09 Eley, Monroe (RB), Arizona St. 1975-78 Ellis, Clarence (CB), Notre Dame 1972-74
Davis, Greg (K), Citadel. 1987–90 Davis, Mitch (LB), Georgia 1994 Davis, Paul (LB), North Carolina 1981–82 Davis, Ron (DB), Tennessee 1995 Davis, Scott (G), Iowa 1997 Davidson, Marlon (DT), Auburn 2020	Edwards, Ray (DE), Purdue 2011 Edwards, Terrence (WR), Georgia. 2003 Elam, Jason (K), Hawaii 2008-09 Eley, Monroe (RB), Arizona St. 1975-78 Ellis, Clarence (CB), Notre Dame 1972-74 Elliott, Jamin (WR), Delaware 2006
Davis, Greg (K), Citadel. 1987–90 Davis, Mitch (LB), Georgia 1994 Davis, Paul (LB), North Carolina 1981–82 Davis, Ron (DB), Tennessee 1995 Davis, Scott (G), Iowa 1997 Davidson, Marlon (DT), Auburn 2020 Davison, Tyeler (DT), Fresno State 2019-20	Edwards, Ray (DE), Purdue 2011 Edwards, Terrence (WR), Georgia. 2003 Elam, Jason (K), Hawaii 2008-09 Eley, Monroe (RB), Arizona St. 1975-78 Ellis, Clarence (CB), Notre Dame 1972-74 Elliott, Jamin (WR), Delaware. 2006 Emanuel, Bert (WR), Rice 1994-97
Davis, Greg (K), Citadel. 1987–90 Davis, Mitch (LB), Georgia 1994 Davis, Paul (LB), North Carolina 1981–82 Davis, Ron (DB), Tennessee 1995 Davis, Scott (G), Iowa 1997 Davidson, Marlon (DT), Auburn 2020 Davison, Tyeler (DT), Fresno State 2019-20 Daykin, Tony (LB), Georgia Tech 1979–81	Edwards, Ray (DE), Purdue .2011 Edwards, Terrence (WR), Georgia .2003 Elam, Jason (K), Hawaii .2008-09 Eley, Monroe (RB), Arizona St. .1975-78 Ellis, Clarence (CB), Notre Dame .1972-74 Elliott, Jamin (WR), Delaware .2006 Emanuel, Bert (WR), Rice .1994-97 Emery, Larry (RB), Wisconsin .1987
Davis, Greg (K), Citadel. 1987–90 Davis, Mitch (LB), Georgia 1994 Davis, Paul (LB), North Carolina 1981–82 Davis, Ron (DB), Tennessee 1995 Davis, Scott (G), Iowa 1997 Davidson, Marlon (DT), Auburn 2020 Davison, Tyeler (DT), Fresno State 2019-20 Daykin, Tony (LB), Georgia Tech 1979–81 DeBerg, Steve (QB), San Jose St 1998	Edwards, Ray (DE), Purdue .2011 Edwards, Terrence (WR), Georgia .2003 Elam, Jason (K), Hawaii .2008-09 Eley, Monroe (RB), Arizona St. .1975-78 Ellis, Clarence (CB), Notre Dame .1972-74 Elliott, Jamin (WR), Delaware .2006 Emanuel, Bert (WR), Rice .1994-97 Emery, Larry (RB), Wisconsin .1987 Enderle, Dick (G), Minnesota .1969-71
Davis, Greg (K), Citadel. 1987–90 Davis, Mitch (LB), Georgia 1994 Davis, Paul (LB), North Carolina 1981–82 Davis, Ron (DB), Tennessee 1995 Davis, Scott (G), Iowa 1997 Davidson, Marlon (DT), Auburn 2020 Davison, Tyeler (DT), Fresno State 2019-20 Daykin, Tony (LB), Georgia Tech 1979–81 DeBerg, Steve (QB), San Jose St. 1998 DeCoud, Thomas (S), California 2008-13	Edwards, Ray (DE), Purdue .2011 Edwards, Terrence (WR), Georgia .2003 Elam, Jason (K), Hawaii .2008-09 Eley, Monroe (RB), Arizona St. .1975-78 Ellis, Clarence (CB), Notre Dame .1972-74 Elliott, Jamin (WR), Delaware .2006 Emanuel, Bert (WR), Rice .1994-97 Emery, Larry (RB), Wisconsin .1987 Enderle, Dick (G), Minnesota .1969-71 English, R.J. (WR), Pittsburgh .2002
Davis, Greg (K), Citadel. 1987–90 Davis, Mitch (LB), Georgia 1994 Davis, Paul (LB), North Carolina 1981–82 Davis, Ron (DB), Tennessee 1995 Davis, Scott (G), Iowa. 1997 Davidson, Marlon (DT), Auburn. 2020 Davison, Tyeler (DT), Fresno State 2019-20 Daykin, Tony (LB), Georgia Tech 1979–81 DeBerg, Steve (QB), San Jose St. 1998 DeCoud, Thomas (S), California 2008-13 Dennard, Darqueze (CB), Michigan St. 2020	Edwards, Ray (DE), Purdue 2011 Edwards, Terrence (WR), Georgia. 2003 Elam, Jason (K), Hawaii 2008-09 Eley, Monroe (RB), Arizona St. 1975-78 Ellis, Clarence (CB), Notre Dame 1972-74 Elliott, Jamin (WR), Delaware. 2006 Emanuel, Bert (WR), Rice 1994-97 Emery, Larry (RB), Wisconsin 1987 Enderle, Dick (G), Minnesota 1969-71 English, R.J. (WR), Pittsburgh 2002 Epps, Tory (NT), Memphis State 1990-92
Davis, Greg (K), Citadel. 1987–90 Davis, Mitch (LB), Georgia 1994 Davis, Paul (LB), North Carolina 1981–82 Davis, Ron (DB), Tennessee 1995 Davis, Scott (G), Iowa 1997 Davidson, Marlon (DT), Auburn 2020 Davisn, Tyeler (DT), Fresno State 2019-20 Daykin, Tony (LB), Georgia Tech 1979–81 DeBerg, Steve (QB), San Jose St 1998 DeCoud, Thomas (S), California 2008-13 Dennard, Darqueze (CB), Michigan St 2020 Dent, Akeem (LB), Georgia 2011-13	Edwards, Ray (DE), Purdue 2011 Edwards, Terrence (WR), Georgia 2003 Elam, Jason (K), Hawaii 2008-09 Eley, Monroe (RB), Arizona St. 1975-78 Ellis, Clarence (CB), Notre Dame 1972-74 Elliott, Jamin (WR), Delaware 2006 Emanuel, Bert (WR), Rice 1994-97 Emery, Larry (RB), Wisconsin 1987 Enderle, Dick (G), Minnesota 1969-71 English, R.J. (WR), Pittsburgh 2002 Epps, Tory (NT), Memphis State 1990-92 Esposito, Mike (RB), Boston College 1976-79
Davis, Greg (K), Citadel. 1987–90 Davis, Mitch (LB), Georgia 1994 Davis, Paul (LB), North Carolina 1981–82 Davis, Ron (DB), Tennessee 1995 Davis, Scott (G), Iowa 1997 Davidson, Marlon (DT), Auburn 2020 Davison, Tyeler (DT), Fresno State 2019-20 Daykin, Tony (LB), Georgia Tech 1979–81 DeBerg, Steve (QB), San Jose St 1998 DeCoud, Thomas (S), California 2008-13 Dennard, Darqueze (CB), Michigan St 2020 Dent, Akeem (LB), Georgia 2011-13 Denton, Tim (CB), Sam Houston St 1996–97	Edwards, Ray (DE), Purdue .2011 Edwards, Terrence (WR), Georgia .2003 Elam, Jason (K), Hawaii .2008-09 Eley, Monroe (RB), Arizona St. .1975-78 Ellis, Clarence (CB), Notre Dame .1972-74 Elliott, Jamin (WR), Delaware .2006 Emanuel, Bert (WR), Rice .1994-97 Emery, Larry (RB), Wisconsin .1987 Enderle, Dick (G), Minnesota .1969-71 English, R.J. (WR), Pittsburgh .2002 Epps, Tory (NT), Memphis State .1990-92 Esposito, Mike (RB), Boston College .1976-79 Etling, Danny (QB), LSU .2019 Etter, Bob (K), Georgia .1968-69
Davis, Greg (K), Citadel. 1987–90 Davis, Mitch (LB), Georgia 1994 Davis, Paul (LB), North Carolina 1981–82 Davis, Ron (DB), Tennessee 1995 Davis, Scott (G), Iowa 1997 Davidson, Marlon (DT), Auburn 2020 Davison, Tyeler (DT), Fresno State 2019-20 Daykin, Tony (LB), Georgia Tech 1979–81 DeBerg, Steve (QB), San Jose St. 1998 DeCoud, Thomas (S), California 2008-13 Dennard, Darqueze (CB), Michigan St. 2020 Dent, Akeem (LB), Georgia 2011-13 Denton, Tim (CB), Sam Houston St. 1996–97 Detmer, Ty (QB), BYU. 2004–05	Edwards, Ray (DE), Purdue 2011 Edwards, Terrence (WR), Georgia 2003 Elam, Jason (K), Hawaii 2008-09 Eley, Monroe (RB), Arizona St. 1975-78 Ellis, Clarence (CB), Notre Dame 1972-74 Ellist, Jamin (WR), Delaware 2006 Emanuel, Bert (WR), Rice 1994-97 Emery, Larry (RB), Wisconsin 1987 Enderle, Dick (G), Minnesota 1969-71 English, R.J. (WR), Pittsburgh 2002 Epps, Tory (NT), Memphis State 1990-92 Esposito, Mike (RB), Boston College 1976-79 Etling, Danny (QB), LSU 2019
Davis, Greg (K), Citadel. 1987–90 Davis, Mitch (LB), Georgia 1994 Davis, Paul (LB), North Carolina 1981–82 Davis, Ron (DB), Tennessee 1995 Davis, Scott (G), Iowa 1997 Davidson, Marlon (DT), Auburn 2020 Davison, Tyeler (DT), Fresno State 2019-20 Daykin, Tony (LB), Georgia Tech 1979–81 DeBerg, Steve (QB), San Jose St 1998 DeCoud, Thomas (S), California 2008-13 Dennard, Darqueze (CB), Michigan St 2020 Dent, Akeem (LB), Georgia 2011-13 Denton, Tim (CB), Sam Houston St 1996–97 Detmer, Ty (QB), BYU 2004–05 Dickerson, Eric (RB), SMU 1993 Dils, Steve (QB), Stanford 1988	Edwards, Ray (DE), Purdue .2011 Edwards, Terrence (WR), Georgia .2003 Elam, Jason (K), Hawaii .2008-09 Eley, Monroe (RB), Arizona St. .1975-78 Ellis, Clarence (CB), Notre Dame .1972-74 Elliott, Jamin (WR), Delaware .2006 Emanuel, Bert (WR), Rice .1994-97 Emery, Larry (RB), Wisconsin .1987 Enderle, Dick (G), Minnesota .1969-71 English, R.J. (WR), Pittsburgh .2002 Epps, Tory (NT), Memphis State .1990-92 Esposito, Mike (RB), Boston College .1976-79 Etting, Danny (QB), LSU .2019 Etter, Bob (K), Georgia .1968-69 Everett, Major (RB), Mississispip College .1987
Davis, Greg (K), Citadel. 1987–90 Davis, Mitch (LB), Georgia 1994 Davis, Paul (LB), North Carolina 1981–82 Davis, Ron (DB), Tennessee 1995 Davis, Scott (G), Iowa 1997 Davidson, Marlon (DT), Auburn 2020 Davison, Tyeler (DT), Fresno State 2019-20 Daykin, Tony (LB), Georgia Tech 1979–81 DeBerg, Steve (QB), San Jose St 1998 DeCoud, Thomas (S), California 2008-13 Dennard, Darqueze (CB), Michigan St 2020 Dent, Akeem (LB), Georgia 2011-13 Denton, Tim (CB), Sam Houston St 1996–97 Detmer, Ty (QB), BYU 2004–05 Dickerson, Eric (RB), SMU 1993	Edwards, Ray (DE), Purdue .2011 Edwards, Terrence (WR), Georgia .2003 Elam, Jason (K), Hawaii .2008-09 Eley, Monroe (RB), Arizona St. .1975-78 Ellis, Clarence (CB), Notre Dame .1972-74 Elliott, Jamin (WR), Delaware .2006 Emanuel, Bert (WR), Rice .1994-97 Emery, Larry (RB), Wisconsin .1987 Enderle, Dick (G), Minnesota .1969-71 English, R.J. (WR), Pittsburgh .2002 Epps, Tory (NT), Memphis State .1990-92 Esposito, Mike (RB), Boston College .1976-79 Etting, Danny (QB), LSU .2019 Etter, Bob (K), Georgia .1968-69 Everett, Major (RB), Mississispip College .1987
Davis, Greg (K), Citadel. 1987–90 Davis, Mitch (LB), Georgia 1994 Davis, Paul (LB), North Carolina 1981–82 Davis, Ron (DB), Tennessee 1995 Davis, Scott (G), Iowa 1997 Davidson, Marlon (DT), Auburn 2020 Davison, Tyeler (DT), Fresno State 2019-20 Daykin, Tony (LB), Georgia Tech 1979–81 DeBerg, Steve (QB), San Jose St 1998 DeCoud, Thomas (S), California 2008-13 Dennard, Darqueze (CB), Michigan St 2020 Dent, Akeem (LB), Georgia 2011-13 Denton, Tim (CB), Sam Houston St 1996–97 Detmer, Ty (QB), BYU 2004–05 Dickerson, Eric (RB), SMU 1993 Dils, Steve (QB), Stanford 1988 DiMarco, Patrick (FB), South Carolina 2013-2016	Edwards, Ray (DE), Purdue 2011 Edwards, Terrence (WR), Georgia 2003 Elam, Jason (K), Hawaii 2008-09 Eley, Monroe (RB), Arizona St. 1975-78 Ellis, Clarence (CB), Notre Dame 1972-74 Elliott, Jamin (WR), Delaware 2006 Emanuel, Bert (WR), Rice 1994-97 Emery, Larry (RB), Wisconsin 1987 Enderle, Dick (G), Minnesota 1969-71 English, R.J. (WR), Pittsburgh 2002 Epps, Tory (NT), Memphis State 1990-92 Esposito, Mike (RB), Boston College 1976-79 Etting, Danny (QB), LSU 2019 Etter, Bob (K), Georgia 1968-69 Everett, Major (RB), Mississippi College 1987 Ewing, Bradie (FB), Wisconsin 2012-13
Davis, Greg (K), Citadel. 1987–90 Davis, Mitch (LB), Georgia 1994 Davis, Paul (LB), North Carolina 1981–82 Davis, Ron (DB), Tennessee 1995 Davis, Scott (G), Iowa 1997 Davidson, Marlon (DT), Auburn 2020 Dayison, Tyeler (DT), Fresno State 2019-20 Daykin, Tony (LB), Georgia Tech 1979–81 DeBerg, Steve (QB), San Jose St 1998 DeCoud, Thomas (S), California 2008-13 Dennard, Darqueze (CB), Michigan St 2020 Dent, Akeem (LB), Georgia 2011-13 Denton, Tim (CB), Sam Houston St 1996–97 Detmer, Ty (QB), BYU 2004–05 Dickerson, Eric (RB), SMU 1993 Dils, Steve (QB), Stanford 1988 DiMarco, Patrick (FB), South Carolina 2013-2016 Dimry, Charles (DB), UNLV 1988–90 Dinkins, Howard (LB), Florida St 1992–93	Edwards, Ray (DE), Purdue .2011 Edwards, Terrence (WR), Georgia .2003 Elam, Jason (K), Hawaii .2008-09 Eley, Monroe (RB), Arizona St. .1975-78 Ellis, Clarence (CB), Notre Dame .1972-74 Elliott, Jamin (WR), Delaware .2006 Emanuel, Bert (WR), Rice .1994-97 Emery, Larry (RB), Wisconsin .1987 Enderle, Dick (G), Minnesota .1969-71 English, R.J. (WR), Pittsburgh .2002 Epps, Tory (NT), Memphis State .1990-92 Esposito, Mike (RB), Boston College .1976-79 Ettling, Danny (QB), LSU .2019 Etter, Bob (K), Georgia .1968-69 Everett, Major (RB), Mississispip College .1987 Ewing, Bradie (FB), Wisconsin .2012-13
Davis, Greg (K), Citadel. 1987-90 Davis, Mitch (LB), Georgia 1994 Davis, Paul (LB), North Carolina 1981-82 Davis, Ron (DB), Tennessee 1995 Davis, Scott (G), Iowa 1997 Davidson, Marlon (DT), Auburn 2020 Davison, Tyeler (DT), Fresno State 2019-20 Daykin, Tony (LB), Georgia Tech 1979-81 DeBerg, Steve (QB), San Jose St. 1998 DeCoud, Thomas (S), California 2008-13 Dennard, Darqueze (CB), Michigan St. 2020 Dent, Akeem (LB), Georgia 2011-13 Denton, Tim (CB), Sam Houston St. 1996-97 Detmer, Ty (QB), BYU. 2004-05 Dickerson, Eric (RB), SMU. 1993 Dilk, Steve (QB), Stanford 1988 DiMarco, Patrick (FB), South Carolina 2013-2016 Dimry, Charles (DB), UNLV 1988-90 Dinkins, Howard (LB), Florida St. 1994	Edwards, Ray (DE), Purdue 2011 Edwards, Terrence (WR), Georgia 2003 Elam, Jason (K), Hawaii 2008-09 Eley, Monroe (RB), Arizona St. 1975-78 Ellis, Clarence (CB), Notre Dame 1972-74 Elliott, Jamin (WR), Delaware 2006 Emanuel, Bert (WR), Rice 1994-97 Emery, Larry (RB), Wisconsin 1987 Enderle, Dick (G), Minnesota 1969-71 English, R.J. (WR), Pittsburgh 2002 Epps, Tory (NT), Memphis State 1990-92 Esposito, Mike (RB), Boston College 1976-79 Etling, Danny (QB), LSU 2019 Etter, Bob (K), Georgia 1968-69 Everett, Major (RB), Mississispip College 1987 Ewing, Bradie (FB), Wisconsin 2012-13
Davis, Greg (K), Citadel. 1987-90 Davis, Mitch (LB), Georgia 1994 Davis, Paul (LB), North Carolina 1981-82 Davis, Ron (DB), Tennessee 1995 Davis, Scott (G), Iowa 1997 Davidson, Marlon (DT), Auburn 2020 Davison, Tyeler (DT), Fresno State 2019-20 Daykin, Tony (LB), Georgia Tech 1979-81 DeBerg, Steve (QB), San Jose St. 1998 DeCoud, Thomas (S), California 2008-13 Dennard, Darqueze (CB), Michigan St. 2020 Dent, Akeem (LB), Georgia 2011-13 Denton, Tim (CB), Sam Houston St. 1996-97 Detmer, Ty (QB), BYU. 2004-05 Dickerson, Eric (RB), SMU. 1993 Dils, Steve (QB), Stanford 1988 DiMarco, Patrick (FB), South Carolina 2013-2016 Dimry, Charles (DB), UNLV 1998-90 Dinkins, Howard (LB), Florida St. 1992-93 Dixon, Corey (WR), Nebraska 1994 Dixon, Floyd (WR), Stephen F. Austin 1986-91	Edwards, Ray (DE), Purdue 2011 Edwards, Terrence (WR), Georgia 2003 Elam, Jason (K), Hawaii 2008-09 Eley, Monroe (RB), Arizona St. 1975-78 Ellis, Clarence (CB), Notre Dame 1972-74 Elliott, Jamin (WR), Delaware 2006 Emanuel, Bert (WR), Rice 1994-97 Emery, Larry (RB), Wisconsin 1987 Enderle, Dick (G), Minnesota 1969-71 English, R.J. (WR), Pittsburgh 2002 Epps, Tory (NT), Memphis State 1990-92 Esposito, Mike (RB), Boston College 1976-79 Etling, Danny (QB), LSU 2019 Etter, Bob (K), Georgia 1968-69 Everett, Major (RB), Mississippi College 1987 Ewing, Bradie (FB), Wisconsin 2012-13 F Farmer, Karl (WR), Pittsburgh 1976-77 Farris, Jimmy (WR), Montana 2002-04 Faumuina, Wilson (DT), San Jose St 1977-81
Davis, Greg (K), Citadel. 1987-90 Davis, Mitch (LB), Georgia 1994 Davis, Paul (LB), North Carolina 1981-82 Davis, Ron (DB), Tennessee 1995 Davis, Scott (G), Iowa 1997 Davidson, Marlon (DT), Auburn 2020 Davison, Tyeler (DT), Fresno State 2019-20 Daykin, Tony (LB), Georgia Tech 1979-81 DeBerg, Steve (QB), San Jose St. 1998 DeCoud, Thomas (S), California 2008-13 Dennard, Darqueze (CB), Michigan St. 2020 Dent, Akeem (LB), Georgia 2011-13 Denton, Tim (CB), Sam Houston St. 1996-97 Detmer, Ty (QB), BYU. 2004-05 Dickerson, Eric (RB), SMU. 1993 Dilk, Steve (QB), Stanford 1988 DiMarco, Patrick (FB), South Carolina 2013-2016 Dimry, Charles (DB), UNLV 1988-90 Dinkins, Howard (LB), Florida St. 1994	Edwards, Ray (DE), Purdue 2011 Edwards, Terrence (WR), Georgia 2003 Elam, Jason (K), Hawaii 2008-09 Eley, Monroe (RB), Arizona St. 1975-78 Ellis, Clarence (CB), Notre Dame 1972-74 Elliott, Jamin (WR), Delaware 2006 Emanuel, Bert (WR), Rice 1994-97 Emery, Larry (RB), Wisconsin 1987 Enderle, Dick (G), Minnesota 1969-71 English, R.J. (WR), Pittsburgh 2002 Epps, Tory (NT), Memphis State 1990-92 Esposito, Mike (RB), Boston College 1976-79 Etling, Danny (QB), LSU 2019 Etter, Bob (K), Georgia 1968-69 Everett, Major (RB), Mississispip College 1987 Ewing, Bradie (FB), Wisconsin 2012-13

Feely, Jay (K), Michigan2001-04	Geredine, Thomas (WR), NE Missouri St
Ferguson, Jim (C), USC	German, Jammi (WR), Miami
Fields, Edgar (DT), Texas A&M 1977–80	Germany, Willie (S), Morgan St1972
Fields, Scott (LB), Southern California1996	Giacomarro, Ralph (P), Penn State1983–85
Finneran, Brian (WR), Villanova2000-10	Gibson, Damon (WR/KR), Iowa2002
Fishback, Joe (S), Carson–Newman1991–92	Gilbert, Lewis (TE), Florida
Fitzgerald, Mike (CB/S), Iowa State1967	Gilbert, Tony (LB), Georgia2008-09
Flatley, Paul (WR), Northwestern	Gilliam, John (WR), South Carolina St
Flemons, Ronald (DE), Texas A&M2001–02	Gipson, Paul (RB), Houston
Flowers, Kenny (RB), Clemson	Glass, Glenn (WR), Tennessee
Ford, Darryl (LB), New Mexico St	Glazebrook, Bob (DB), Fresno St1978-83
Forney, Kynan (G), Hawaii	Glymph, Junior (DE), Carson-Newman
Fortin, Roman (C), San Diego State 1992–97	Godfrey, Charles (S), Iowa2014-15
Fortner, Larry (WB), Miami-Ohio	Goff, Willard (DT), W Texas St1985
Foster, Renardo (OL), Louisville	Goldberg, Bill (NT), Georgia1992–94
Fountaine, Jamal (LB), Washington	Goldson, Dashon (S), Washington
Fowler, Dante Jr. (DE), Florida	Gono, Matt (OL), Wesley
Foxworth, Domonique (CB), Maryland 2008	Gonzalez, Tony (TE), California
Fragil, Reid (T) Ohio State,2014	Goodman, Malliciah (DE), Clemson2013-16
Fralic, Bill (G/T), Pittsburgh	Goodwin, C.J. (CB), California (PA)2016-17
Francis, Wallace (WR), Arkansas AM&N	Goodwin, Doug (RB), Maryland St
Franklin, George (RB), Texas A&I1978	Gordon, Darrien (CB/PR), Stanford2001
Franks, Dominique (CB), Oklahoma2010-13	Gordon, Dwayne (LB), New Hampshire 1993–94
Fraser, Simon (DE), Ohio State	Gordon, Tim (S), Tulsa
Freeman, Devonta (RB), Florida State 2014–19	Gotshalk, Len (T), Humboldt St1972-76
Freeman, Mike (CB/S), Fresno St 1968-70	Grace, Jermaine (LB), Miami
Freeney, Dwight (DE), Syracuse	Gradkowski, Geno (C), Deleware2015
Fritsch, Ted (C), St. Norbert	Graf, Kevin (T), USC
Fry, Elliott (K), South Carolina	Graham, Jaeden (TE), Yale
Frye, David (LB), Purdue1983–85	Graham, Shayne (K), Virginia Tech2015
Fudge, Jamaal (S), Clemson2008-09	Gray, Alex (TE), Barnard Castle School2018-19
Fulhage, Scott (P), Kansas St1989-91	Gray, Devin (WR) Cincinnati 2018-20
Fuller, Randy (CB), Tennessee St1998	Graziani, Tony (QB), Oregon
Fusco, Brandon (OL), Slippery Rock	Green, Harold (RB), South Carolina) 1997–98
	Green, Juwan (WR), Albany
G	Green, Lamont (LB), Florida State
Gabriel, Taylor (WR), Abilene Christian	Green, Tim (LB), Syracuse
Gage, Russell (WR), LSU	Green, T.J. (S), Clemson
Gagliano, Bob (QB), Utah St	Greene, Tiger (DB), Western Carolina1985
Gaison, Blane (S), Hawaii	Griffith, Justin (FB), Mississippi State2003-06
Gaither, Omar (LB), Tennessee	Grimes, Brent (CB), Shippensburg2007-12
Gallagher, Frank (G), N Carolina	Grimm, Dan (G/C), Colorado
Gallarda, Tommy (TE), Boise State2012	Gunn, Harland (G), Miami2012-14
Gandy, Wayne (T), Auburn	Gurley, Todd II (RB), Georgia
Gann, Mike (DE), Notre Dame1985–93	
Gardner, Derrick (CB), California	Н
Gardner, Moe (NT), Illinois	Hageman, Ra'Shede (DE), Minnesota2014-16, 19
Garland, Ben (G), Air Force	Haji-Sheikh, Ali (K), Michigan
Garza, Roberto (C/G), Tex. A&M Kings	Hall, Corey (S), Appalachian State
Gaylor, Trevor (WR), Miami (Ohio)	Hall, Cory (S), Fresno State2003–04
Geathers, James (DT), Wichita St	Hall, DeAngelo (CB), Virginia Tech2004–07
George, Jeff, (QB), Illinois	Hall, Marvin (WR), Washington
George, Ron (LB), Stanford	Hall, Travis (DT), BYU
Gia Garcia, Jim (DE), Purdue	Hall, Tyler (CB), Wyoming
George, Steve (DT), Houston	Hallen, Bob (G/T), Kent State
• · · · · · · · · · · · · · · · · · · ·	. , , , , ,

Halverson, Dena (LB), Washington1970	Hill, Kahlil (WR), Iowa
Hamilton, Conrad (CB), East. New Mexico	Hill, Tye (CB), Clemson
Hamilton, Ruffin (LB), Tulane	Hilton, Roy (DE), Jackson St
Hampton, Dave (RB), Wyoming1972–75	Hinson, Billy (G), Florida1986
Hankerson, Leonard (WR), Miami2015	Hinton, Chris (T), Northwestern
Hansen, Don (LB), Illinois	Hodge, Floyd (WR), Utah
Hanspard, Byron (RB), Texas Tech	Hofrichter, Sterling (P), Syracuse
Hardy, Justin (WR), Eastern Carolina2015-19	Holecek, John (LB), Illinois
Harlow, Sean, (G), Oregon St	Holly, Bob (QB), Princeton
Harmon, Tom (G), Gus, Adolphus	Holmes, Lamar (T), Southern Miss2012-14
Harper, John (LB), So Illinois	Holmes, Rudy (DE), Drake
Harper, Roger (S), Ohio St1993–95	Holt, Pierce (DL), Angelo St
Harris, Antoine (S), Louisville	Hope, Chris (S), Florida St2012
Harris, Charles (DE), Missouri	Hooper, Austin (TE), Stanford
Harris, Bill (RB), Colorado1968	Hoover, Houston (T), Jackson State
Harris, Bryce (T), Fresno State2015	Horn, Joe (WR), Itawamba (JC)
Harris, Josh (LS), Auburn2012-20	House, Raymond (DE), Arkansas
Harris, Leonard (WR), Texas Tech1994	Houston, Chris (CB), Arkansas 2007-09
Harris, Ronnie (WR), Oregon	Houston, Harrison (WR), Florida1994
Harris, Roy (DT), Florida	Howard, Ed (WR), Rice1995
Harrington, Joey (QB), Oregon	Howe, Glen (T), So Mississippi
Harrison, Dennis (DE), Vanderbilt1986–87	Howell, Pat (G), USC
Hart, Leo (QB), Duke	Hudlow, Floyd (CB/S), Arizona 1967–68
Hartsock, Ben (TE), Ohio State	Hudson, Chris (S), Colorado200
Hartwell, Edgerton (LB), Western Illinois	Huff, Ben (DT), Michigan1999
Hauschka, Steve (K), North Carolina St 2009	Hughes, Bob (DE), Jackson St
Hawk, A.J. (LB), Ohio State2016	Humphrey, Claude (DE), Tenn. St1968–74, 76–78
Hawkins, Alex (WR), South Carolina 1966–67	Hunter, John (T), BYU
Hawkins, Jaylinn (S), California	Hunter, Scott (QB), Alabama
Hawkins, Josh (CB), East Carolina	Huntley, Kevin (DE), Kansas State
Hawley, Joe (C), UNLV2010-14	Huntley, Richard (RB), Winston-Salem1996
Haworth, Steve (DB), Oklahoma1983-84	Hurst, Hayden (TE), South Carolina
Havig, Dennis (G), Colorado1972-75	Hutchinson, Tom (WR), Kentucky
Hayden, Kelvin (CB), Illinois2011	
Hayes, Mercury, (WR), Michigan1997	T. Control of the Con
Hayes, Tom (CB), San Diego St	liana David (OD) Automa
Haynes, Michael (WR), N Arizona1988–93, '97	Irons, David (CB), Auburn
Haynes, Verron (FB), Georgia	Irvin, Bruce (DE), West Virginia
Heard, Ronnie (S), Mississippi2005	Ishmael, Kemal (S) Central Florida2013-19
Heath, Rodney (CB), Minnesota	•
Hebert, Bobby (QB), NW Louisiana1993–96	J
Heck, Ralph (LB), Colorado	Jack, Eric (CB), New Mexico1994–95
Heimuli, Ricky (DT), Oregon2014	Jackson, Alfred (WR), Texas
Heller, Ron (TE), Oregon St1989	Jackson, Chevis (CB), LSU2008-09
Hennessy, Matt (C), Temple	Jackson, Ernie (CB), Duke1978
Herman, Chuck (G), Arkansas1980	Jackson, Grady (DT), Knoxville2006-08
Herndon, Steve (G), Georgia	Jackson, Jeff (LB), Auburn
Herron, Mack (RB), Kansas St	Jackson, Larron (G), Missouri
Hester, Devin (WR), Miami2014-15	Jackson, Lawrence (G), Presbyerian1987-88
Hester, Jessie (WR), FSU1988	Jackson, Marlion (RB), Saginaw Valley St 2006
Hettema, Dave (T), New Mexico1970	Jackson, Robert (LB), Texas A&M1982
Heyward, Craig (RB), Pittsburgh1994–96	Jackson, Steven (RB), Oregon St2013-14
Higdon, Alex (TE), Ohio State	Jackson, Tommy (DL), Auburn
Hill, Brian (RB), Wyoming2017-20	Jackson, Tyoka (DL), Penn State1994
Hill, Drew (WR), Georgia Tech1992–93	Jackson, Tyson (DE), LSU2014-16

Jackson, Willie (WR), Florida	Kelly, Todd (DE), Tennessee
James, John (P), Florida1972–81	Kendrick, Vince (RB), Florida1974–75
James, Robert (LB), Arizona State 2009-12	Kenn, Mike (T), Michigan
Jamison, Brandon (LB), West Georgia2006	Kennedy, Lincoln (G/T), Washington 1993–95
Jarrett, Grady (DT), Clemson 2015-20	Kerney, Patrick (DE), Virginia1999-06
Jarvis, Ray (WR), Norfolk St1971–72	Keyes, Josh (LB), Boston College2016
Jasper, Ed (DT), Texas A&M	Kiewel, Jeff (G), Arizona1985–87
Jefferson, Jason (DT), Wisconsin	Kinchen, Todd (WR), Louisiana State 1997-98
Jefferson, Shawn (WR), Central Florida2000-02	Kindle, Gregg (G), Tennessee St
Jenke, Noel (LB), Minnesota1972	King, Akeem (CB), San Jose St2015-16
Jenkins, Alfred (WR), Morris Brown 1975–83	King, Austin (C), Northwestern2004-06
Jenkins, Michael (WR), Ohio State2004-10	Kirouac, Lou (G/K), Boston College 1966-67
Jennings, Adam (WR), Fresno State2006-08	Kittner, Kurt (QB), Illinois2002-03
Jerry, Peria (DT), Mississippi	Klein, Perry (QB), C.W. Post
Jervey, Travis (RB), The Citadel 2001–03	Knight, Leander (CB), Montclair St1988
Jobko, Bill (LB), Ohio St1966	Knutson, Matt (OL), North Dakota
Johnson, Billy (WR), Widener1982–87	Koenen, Michael (P), W. Washington2005-10
Johnson, Darius (WR), SMU2013	Koeper, Rich (T), Oregon State1966
Johnson, Derrick (CB), Washington 2006	Komlo, Jeff (QB), Delaware1982
Johnson, D.J. (CB), Kentucky	Konz, Peter (C/G), Wisconsin2012-14
Johnson, Doug (QB), Florida2000-03	Koo, Younghoe (K), Georgia Southern 2020
Johnson, Ellis (DL), Florida2002-03	Kozlowski, Brian (TE), Connecticut 1997-03
Johnson, Eric (LB), Nebraska	Kramer, Erik (QB), N Carolina St
Johnson, Gartrell (RB), Colorado St2010	Kraynak, Rich (LB), Pittsburgh1987
Johnson, Kenny (DB), Mississippi St1980-86	Krepfle, Keith (TE), Iowa St
Johnson, Mike (OL), Alabama2010-14	Kuechenberg, Rudy (LB), Indiana1971
Johnson, Norm (K) UCLA	Kunz, George (T), Notre Dame
Johnson, Randy (QB), Texas A&I1966–70	Kupp, Jake (G), Washington
Johnson, Rudy (RB), Nebraska1966	Kuykendall, Fulton (LB), UCLA 1975–84
Johnson, Thomas (DT), Middle Tenn. St 2009	
Johnson, Tracy (RB), Clemson	L
Johnson, Undra (RB), W Virginia1989	Lake, Antwan (DE), West Virginia2004-05
Jones, Bob (WR), San Diego St1969	Lamb, Ron (RB), South Carolina
Jones, Bob (DB), Virginia Union 1975–76	Landrum, Mike (TE), So Miss
Jones, Deion (LB), LSU	Lang, Gene (RB), LSU
Jones, Derrick (DE), Grand Valley State 2007	Langford, Jeremy (RB), Michigan State2018
Jones, Earl (DB), Norfolk St	Larkin, Austin(DE), Purdue
Jones, Henry (S), Illinois	Laughlin, Jim (LB), Ohio St
Jones, Jerry (DT), Bowling Green1966	Lauletta, Kyle (QB), Richmond
Jones, Joey (WR), Alabama1986	Lavalais, Chad (DT), LSU2004–05
Jones, Julio (WR), Alabama2011-20	Lavan, Al (S), Colorado St. U
Jones, June (QB), Portland St	Lawrence, Kent (WR), Georgia1970
Jones, Keith (RB), Illinois1989–92	Lawrence, Rolland (DB), Tabor 1973–80
Jones, Terren (T), Alabama State2013-14	Layne, George (FB), TCU
Jones, Tony (WR), Texas1992	Leake, John (LB), Florida2005–06
Jordan, Antony (LB), Vanderbilt2000-01	Le Bel, Harper (TE), Col St
Jordan, Brian (S), Richmond1989–91	Ledbetter, Monte (WR), NW Louisiana
••	Lee, Bob (WR), Minnesota
K	Lee, Bob (QB), Pacific1973–74
Kadela, Dave (T), Virginia Tech2001	Lee, Danzell (TE), Lamar1988
Kanell, Danny (QB), Florida State1999-00	Lee, Dwight (RB), Michigan St1968
Kay, Rick (LB), Colorado1977	Lee, Ron (OL), Baylor1983
Kazee, Damontae (S), San Diego St2017-20	Lee, Saeed (CB), Alabama State2013
Kelly, Jeff (LB), Kansas State	Leftwich, Byron (QB), Marshall
Kelly, Reggie (TE), Miss. State 1999-02, 2011	Lehr, Matt (G), Virginia Tech2005-06

Lelie, Ashley (WR), Hawaii	Matthews, Clay (LB), Southern Cal1994-96
Lemmerman, Bruce (QB), San Fern. Val 1968-69	Matthews, Cliff (DE), South Carolina 2011-14,16
Lester, Fred (FB), Alabama A&M1997	Matthews, Henry (RB), Michigan St1973
Lens, Greg (DT), Trinity Texas1970-71	Matthews, Jake (T), Texas A&M 2014-20
Levenick, Dave (LB), Wisconsin	Maurer, Andy (G), Oregon
Levitre, Andy (G), Oregon State2015-18	Maxie, Brett (S), Texas Southern1994
Lewis, John (WR), Oklahoma St	Mayberry, James (RB), Colorado1979-81
Lewis, Mike (DT), Arkansas AM&N	Mazzetti, Tim (K), Pennsylvania1978-80
Lewis, Trey (NT), Washburn2007-10	Mbu, Joey (DT), Houston2015
Linden, Errol (T), Houston	McBride, Tod (CB), UCLA
Lindstrom, Chris (G), Boston College 2019-20	McBurrows, Gerald (S), Kansas1999-03
Locklear, Sean (T), NC State2013	McCadam, Kevin (S), Virginia Tech2002-05
Lofton, Curtis (LB), Oklahoma	McCarthy, Brendan (RB), Boston Col1968
Logan, Ernie (DE), East Carolina1993	McCartney, Ron (LB), Tennessee
Loneker, Keith (G), Kansas1996	McCauley, Tom (S/WR), Wisconsin
Long, Bob (WR), Wichita State	McClain, Dewey (LB), E Central Univ 1976-80
Long, Jake (T), Michigan2015	McClain, Terrell (DE), South Florida2018
Lothridge, Billy (P/S), Georgia Tech1966-71	McClain, Robert (CB), Connecticut
Loveall, Calvin (CB), Idaho1988	McClure, Todd (C), LSU
Lowe, Omare (S), Washington2005-06	McCord, Quentin (WR), Kentucky
Lowery, Dwight (S), San Jose St2014	McCown, Luke (QB), Louisiana Tech2012
Luckhurst, Mick (K), California1981–87	McCrary, Fred (FB), Mississippi St2004-06
Lyles, Robert (LB), TCU	McCrary, Greg (TE), Clark1975-77
Lyons, Mitch (TE), Michigan State	McCray, Justin (OL), Central Florida2020
	McDaniels, Pellom (DE), Oregon State1999-00
M	McDermott, Gary (RB), Tulsa1969
Makin Jardan (CD) Narthurestorn	McDonald, Tommy (WR), Oklahoma1967
Mabin, Jordan (CB), Northwestern	McFadden, Leon (CB), San Diego St
Mack, Alex (C), California	McFadden, Paul (K), Youngstown State1989
Mack, Red (WR), Notre Dame	McGary, Kaleb (T), Washington 2019-20
Magee, Terrence (RB), LSU	McGee, Molly (RB), Rhode Island1974
Mahelona, Jesse (DT), Tennessee	McGill, Lenny (CB), Arizona State 1996–97
Malancon, Rydell (LB), Louisiana State	McGrew, Reggie (DT), Florida2002
Mallard, Josh (DE), Georgia	McInnis, Hugh (TE), So Mississippi
Mallory, John (S), West Virginia	McIntyre, Corey (FB), West Virginia
Malone, Art (RB), Arizona State	McIntyre, Secedrick (RB), Auburn1977
Mankins, Jim (RB), Florida State	McKinley, Takk (DE), UCLA
Manley, PhillipKeith (G), Toledo2012	McKinnely, Phil (T), UCLA 1976–80
Manning, Rosie (T), NE Oklahoma1972–75	McKissic, J.D. (WR), Arkansas St2016
Maponga, Stansly (DE), TCU	McKyer, Tim (CB), Tex-Arlington1991–92, '96
Marchlewski, Frank (C), Minnesota	McMillon, Steve (CB) Wyoming1989
Marshall, Randy (DE), Linfield	McNeil, Lukayus (OL), Louisville2019
Marshall, Rich (DT), Stephen F Austin1966	McQuilken, Kim (QB), Lehigh1974–77
Marshall, Whit (LB), Georgia	Means, Steven (DE), Buffalo 2018-20
Martin, Billy (TE), Georgia Tech	Meier, Carson (TE), Oklahoma
Martin, Charles (NT), Livingston	Meier, Kerry (WR), Kansas
Martin, Tony (WR), Mesa	Merrow, Jeff (DE), West Virginia1975–83
Martino, Freddie (WR), North Greenville2014	Metcalf, Eric (WR/RB), Texas1995–96
Marx, Greg (DT), Notre Dame	Meyers, Eddie (RB), Navy
Massaquoi, Jonathan (DE), Troy	Mialik, Larry (TE), Wisconsin
Mathis, Kevin (CB), Texas A&M–Comm02-04, 06	Miano, Rich (S), Hawaii
Mathis, Terance (WR), New Mexico	Middleton, Ron (TE), Auburn
Matlock, John (C), Miami1970–71	Mike-Mayer, Nick (K), Temple1973-77
Matthews, AI (TE), Vanderbilt	Mikeska, Russ (TE), Texas A&M
Matthews, Aubrey (WR), Delta State1986–88	Millen, Hugh (QB), Washington1988–90
	Miller, Brandon (DE), Georgia

Miller, Brett (T), Iowa	Norton, Jim (DT/DE), Washington
Miller, Chris (QB), Oregon	Norwood, Jerious (RB), Mississippi 2006-10
Miller, Jim (QB), Michigan State1997	Norwood, Ralph (OT), LSU1989
Miller, Jim (G) lowa1971–72, 74	, , , , , , , , , , , , , , , , , , ,
Miller, Jordan (CB), Washington 2019-20	0
Miller, Junior (TE), Nebraska	_
Miller, Kyle (TE), Mount Union	Odomes, Nate (CB), Wisconsin1996
Miller, Nate (OL), Louisiana State	Ogden, Ray (TE), Alabama
Milling, James (WR), Maryland	Ogden, Ray (TE), Alabama
	Ojinnaka, Quinn (T), Syracuse2006-09
Mills, Shawn (WR), Southern Miss	Olatoye, Ayodeji (CB), North Caroina A&T 2016-17
Milloy, Lawyer (S), Washington	Ollison, Qadree (RB), Pittsburgh 2019-20
Milner, Martrez (TE), Georgia2007-08	Oliver, Isaiah (CB), Colorado
Mims, David (WR), Baylor1993–94	Oliver, Winslow (RB), New Mexico1999-00
Mitchell, Barry (DE), Idaho	Oluokun, Foyesade (LB), Yale 2018-20
Mitchell, Brian (CB), BYU1991–92	Omiyale, Frank (T), Tennessee Tech
Mitchell, Charles (S), Mississippi St2012	O'Neal, Matt (C), Oklahoma
Mitchell, Ken (LB), UNLV1973–74	Ortega, Ralph (LB), Florida
Mitchell, Jim (TE), Prairie View	Ortiz, Ricky (FB), Oregon State
Mitchell, Leonard (T), Houston	Oswald, Paul (G), Kansas
Mitchell, Roland (CB), Texas Tech1990	
Moeaki, Tony (TE), Iowa2015	Overstreet, Will (LB), Tennessee
Mohr, Chris (P), Alabama	Owens, Chris (CB) San Jose State
Monroe, Rod (TE), Cincinnati1998–99	Owens, Dan (DT), Southern California
Montgomery, Alton (S), Houston1993–95	Oxendine, Ken (RB), Virginia Tech
Montgomery, Marv (T), USC1978	_
Moore, Michael (G), Troy State	P
Moore, Robert (S), Northwestern St	Pahukoa, Jeff (G/T), Washington1995–96
Moore, Ron (DT), Northwest. Okla. St2001	Palmer, Dick (LB), Kentucky1974
Moore, Tom (RB), Vanderbilt1967	Palmer, Michael (TE), Clemson
Moore, William (S), Missouri	Pascoe, Bear (TE), Fresno St
Moorehead, Kindal (DT), Alabama2008	Pasztor, Austin (T), Virginia2017
Morgan, Dwayne (OL), Clemson	Paterra, Greg (RB), Slippery Rock1989
Moriarty, Tom (S), Bowling Green	Pathon, Jerome (WR), Washington2005
Moroski, Mike (QB), Cal–Davis	Patton, Ricky (RB), Jackson St
Morris, Larry (LB), Georgia Tech	Paulk, Jeff (FB), Arizona St1999
Morton, Christian (CB), Illinois2004–05	Paulsen, Logan (TE), UCLA
Motta, Zeke (S), Notre Dame	Pearson, Dennis (WR), San Diego St
	Peelle, Justin (TE), Oregon
Mraz, Mark (DE), Utah State	Pellegrini, Joe (C), Harvard
•	Pegram, Erric (RB), N Tex St
Musser, Neal (LB), NC State	Pennington, Terrance (OT), New Mexico
	Pennywell, Robert (LB), Grambling
N	Peprah, Charlie (S), Alabama
Nagle, Browning (QB), Louisville 1995–96	Perkins, Joshua (TE), Washington
Neal, Keanu (S), Florida	
Neal, Ryan (S), Southern Illinois	Perko, Mike (DT), Utah St
Neal, Louis (WR), Prairie View	Person, Mike (G), Montana St
Neasman, Sharrod (S), Florida Atlantic 2016-20	Peters, Corey (DT), Kentucky
Neil, Dallas (TE), Montana2000, 02	Peterson, Mike (LB), Florida
Newman, Keith (LB), North Carolina2003	Peterson, Todd (K), Georgia
Newton, Cam (S), Furman2005–06	Phillips, Anthony (CB), Tex. A&M Kingsv
Nicholas, Stephen (LB), South Florida2007-13	Phillips, Caroll (LB), Illinois
Nissley, Adam (TE), UCF	Phillips, Jason (WR) Houston
Nizialek, Cameron (P), Georgia	Phillips, Ray (LB), North Carolina St
Nobis, Tommy (LB), Texas	Philyaw, Mareno (WR), Troy State2000-01
Nofsinger, Terry (QB), Utah	Pickens, Bruce (CB), Nebraska1992
J 7 7 7 7 7 7 7 7 7 7 7 7 7 7 7 7 7 7 7	Pilgrim, Evan (G/C), BYU1999-00

Pillers, Lawrence (DT), Alcorn State	Reid, Michael (LB), Wisconsin
Pinkney, Jared (TE), Vanderbilt	Reese, Guy (DT), SMU1966
Pinner, Artose (RB), Kentucky	Renfree, Sean (QB), Duke2013-15
Pittman, Bryan (LS), Washington 2009	Renfroe, Gilbert (QB), Tenn St
Pitts, Mike (DE), Alabama1983–86	Replogle, Adam (G), Indiana2013-14
Pleasant, Anthony (DE), Tennessee St1997	Reynolds, Craig (RB), Kutztown2019
Pleasant, Reggie (DB), Clemson1985	Reynolds, Garrett (OT), North Carolina 2009-13
Plummer, Tony (S), Pacific	Reynolds, LaRoy (LB), Virginia2016-17, 20
Poage, Ray (TE), Texas	Richards, Bobby (DE), LSU
Poe, Dontari (DT), Memphis	Richards, Dave (G), UCLA
Poling, Quentin (LB), Ohio	Richards, Jordan (S), Stanford
Pollard, Marcus (TE), Bradley2008	Richardson, Al (LB), Georgia Tech
Polumbus, Tyler (T), Colorado2015	Richardson, Jerry (CB/S), W Texas St 1966–67
Poole, Brian (CB), Florida2016-18	Richardson, Wally (QB), Penn St
Portilla, Jose (T), Arizona1998–99	Riddick, Louis (S), Pittsburgh1992, '96
Powell, Brandon (WR), Florida 2019-20	Ridlehuber, Preston (RB), Georgia1966
Powell, Carlton (DT), Virginia Tech2011	Ridley, Calvin (WR), Alabama 2018-20
Prater, Matt (K), Central Florida	Ridley, Stevan (RB), LSU2016
Preston, Roell (WR), Mississippi1995–96	Riggle, Bob (S), Penn State 1966–67
Price, Peerless (WR), Tennessee2003-04	Riggs, Gerald (RB), Arizona St
Pridemore, Tom (S), West Virginia 1978–85	Riley, Duke (LB), LSU
Primus, James (RB), UCLA1988–89	Riley, Karon (LB), Minnesota2002–04
Pringle, Mike (RB), Cal State–Fullerton1990	Rison, Andre (WR), Mich St1990–94
Pritchard, Mike (WR), Colorado1992–93	Ritcher, Jim (G), North Carolina St1994–95
Pritchett, Billy Ray (RB), W. Texas St	Rivers, Ron (RB), Fresno State
Pritchett, Stanley (FB), South Carolina	Roberts, Andre (WR), Citadel
Pritchett, Wes (LB), Notre Dame	Roberts, Gary (G), Purdue
Profit, Joe (RB), NE Louisiana	Roberts, George (P), Virginia Tech1982
Provence, Andrew (DT), S Carolina	Roberts, Guy (LB), Maryland
Pruitt, Etric (S), Southern Miss	Robertson, Jamal (RB), Ohio Northern
	Robertson, Travian (DT), South Carolina2012-13
Q	Robinson, Aldrick (WR), Southern Methodist
Quarterman, Kurt (OL), Louisville	Robinson, Bo (RB), W Texas St
	Robinson, Dunta (CB), South Carolina2010-12
	Robinson, Edmond (LB), Newberry
R	Robinson, Eugene (S), Colgate1998–99
	Robinson, Laurent (WR), Illinois State 2007-08
Rackley, Derek (TE), Minnesota2000-05	Robison, Tommy (G), Texas A&M
Rade, John (LB), Boise St1983–92	Robinson, Travaris (S), Auburn
Rader, Jason (TE), Marshall2008-09	Robinson, Trevor (C), Notre Dame
Radloff, Wayne (C), Georgia1986–89	Rodgers, Jacquizz (RB), Oregon St 2011-14
Rassas, Nick (S), Notre Dame	Rogers, Doug (DE), Stanford1982
Ray, Eddie (RB), LSU	Rogers, Joe (WR), Texas Southern
Ray, Terry (S), Oklahoma1992	Rogers, Sam (LB), Colorado2002-03
Reaves, Ken (CB), Norfolk St	Romberg, Brett (C), Miami (Fla.)
Reavis, C.J. (S), Marshall	Roques, Burnell (WR), Claremont1996
Rector, Ron (RB), Northwestern 1966–67	Ross, Derek (CB), Ohio State
Redding, Reggie (T), Cal St. Ful1991	Ross, Kevin (CB), Temple
Redman, Chris (QB), Louisville	Rossum, Allen (PR/KR/CB), Notre Dame2002–06
Redmon, Anthony (G), Auburn	Rowland, Chris (WR), Tennessee State
Redmond, Rudy (CB), Pacific	Rozier, Mike (RB), Nebraska
Reed, Brooks, (LB/DE), Arizona2015-18	
Reed, Frank (DB), Washington	Rubin, Ahtyba (Iowa State), DT
Reed, Oscar (RB), Colorado State	Rubke, Karl (DT), USC
	Ruether, Mike (C), Texas
Reedy, Bernard (WR), Toledo	Rushing, Marion (LB), So Illinois1966–68
Reese, Ike (LB), Michigan State2005–06	Russ, Carl (LB), Michigan

Russell, Twan (LB), Miami2003	Shockley, D.J. (QB), Georgia2006-08
Ryan, Matt (QB), Boston College2008-20	Shropshire, Darrell (DT), South Carolina2005-06
Ryckman, Billy (WR), Louisiana Tech1977–79	Shuler, Mickey (TE), Penn St2015
Ryczek, Paul (C), Virginia1974–79	Sidbury, Lawrence (DE), Richmond 2009-12
	Sidle, Jimmy (TE/RB), Auburn1966
S	Sieminski, Chuck (DT), Penn State
Sabatino, Bill (DT), Colorado	Silvestri, Carl (CB-S), Wisconsin
Sadowski, Troy (TE), Georgia1990	Simeta, Mike (DT), Kansas St
Saffer, Michael (OL), UCLA	Simoneau, Mark (LB), Kansas St
Salaam, Ephraim (T), San Diego St 1998-01	Simmons, Jerry (WR), Bethune–Cookman
Sambrailo, Ty (T), Colorado St2017-19	Simon, Jim (G/T), Miami
Samuel, Asante (CB), UCF	Simms, Matt (QB), Tennessee
Sandeman, Bill (T), Pacific1967–73	Sims, Joe (T), Nebraska1991 Sloan, Steve (QB), Alabama1966-67
Sanders, Bob (LB), N Texas St	Small, Gerald (CB), San Jose St
Sanders, Deion (CB), Florida St	Small, John (DT), Citadel
Sanders, Eric (T), Nevada-Reno 1981-86	Smigelsky, Dave (P), Virginia Tech
Sanders, James (S), Fresno State	Smith, Antone (RB), Florida State
Sanders, Lewis (CB), Maryland	Smith, Brady (DE), Colorado St2000-05
Sanders, Ricky (WR), SW Texas St 1994–95	Smith, Chuck (DE), Tennessee
Santiago, O.J. (TE), Kent State	Smith, Don (DE), Miami
Sanu, Mohamed (WR), Rutgers2016-19	Smith, Ed (TE), no college
Saubert, Eric (TE), Drake	Smith, Ito (RB), Southern Miss
Sauer, Craig (LB), Minnesota1996–99	Smith, Jacques (LB), Tennesse2014
Saxton, Brian (TE), Boston College1997	Smith, Jerome (RB), Syracuse
Scales, Charlie (RB), Indiana	Smith, Keith (FB), San Jose State
Schmidt, Roy (G/T), Long Beach St	Smith, Maurice (RB), North Car. A&T2000-02
Schaub, Matt (QB), Virginia	Smith, Mike (WR), Grambling1980
Schillinger, Shann (S), Montana	Smith, Ralph (TE), Mississippi1969
Schneck, Mike (LS), Wisconsin	Smith, Reggie (WR), NC Central
Schonert, Turk (QB), Stanford	Smith, Ron (CB/WR), Wisconsin
Schraeder, Ryan (T), Valdosta St2013-18	Smith, Royce (G), Georgia
Schreiber, Adam (C/G), Texas	Smith, Tony (RB), Southern Miss1992–94
Schulters, Lance (S), Hofstra	Smith, Vinson (LB), E Carolina1988
Schweitzer, Wes (G), San Jose St	Snelling, Jason (RB), Virginia
Scott, Bryan (S), Penn State	Snider, Malcolm (G), Stanford
Scott, Dave (T), Kansas	Snyder, Todd (WR), Ohio U1970–72
Scott, Freddie (WR), Penn State1996	Sobocinski, Phil (C), Wisconsin1968
Scott, Jonathan (T), Texas2014	Soliai, Paul (DT) Utah,
Scully, John (C), Notre Dame	Solomon, Jesse (LB), Florida St
Seay, Virgil (WR), Troy St	Southward, Dezmen (S), Wisconsin
Senat, Deadrin (DT), South Florida 2018-20	Spencer, Darryl (WR), Miami-Fla
Settle, John (RB), Appalachian 1987–90	Spiller, Phil (S), Cal State-LA
Shabazz, Siddeeq (S), New Mexico State2003-04	Spiva, Andy (LB), Tennessee
Shaffer, Kevin (T), Tulsa2002-05	Spivey, Mike (CB), Colorado
Sharp, Dan (TE), Texas Christian	Spruill, Marquis (LB), Syracuse
Sharpe, Glenn (CB), Miami (Fla.)	Stamps, Sylvester (WR), Jackson St
Shay, Jerry (DT), Purdue1968-69	Stanciel, Jeff (RB), Miss Valley
Shears, Larry (CB), Lincoln, Mo1971	Stanley, Montavious (DT), Louisville
Sheffield, Kendall (CB), Ohio State	Starr, Tyler (LB), South Dakota
Shelby, Derrick (DE), Utah	Stecker, Aaron (RB), Western Illinois
Shelley, Elbert (S), Arkansas State	Steinfort, Fred (PK), Boston College
Shembo, Prince (LB), Notre Dame	Stepanovich, Alex (C), Ohio State
Sherlag, Bob (WR), Memphis St	Stewart, Matt (LB), Vanderbilt
Shiner, Dick (QB), Maryland1971–73	Stewart, Steve (LB), Minnesota1978
Shivers, Wes (T), Mississippi St2000	

Still, Bryan (WR), Virginia Tech	Tobeck, Robbie (C), Washington St1993–99
Stinson, Lemuel (CB), Texas Tech1993	Togiai, Jerry (DL), Kansas St
Stocker, Luke (TE), Tennessee	Toilolo, Levine (TE), Stanford
Stokes, Barry (T), Eastern Michigan	Tolleson, Tommy (WR), Alabama1966
Stone, Daren (S), Maine	Tolliver, Billy Joe (QB), Texas Tech 1991–93, '96–97
Stone, James (C), Tennessee	Toloumu, David (RB), Hawaii1982
Strahan, Art (DT), Texas Southern	Toone, Tim (WR), Weber State2012
Strong, Ray (RB), Nevada/Las Vegas 1978-82	Torrence, Leigh (CB), Stanford
Stupar, Nate (LB), Penn St2014-15	Traynham, Wade (K), Frederick
Stutz, Boone (TE/LS) Texas A&M	Treadwell, Laquon (WR), Ole Miss
Stryzinski, Dan (P), Indiana1995-00	Tripp, Jordan (LB), Montana
Styles, Lorenzo (LB), Ohio State	Trueblood, Jeremy (T), Boston College2013
Suchy, Larry (CB), Mississippi College1968	Trufant, Desmond (CB), Washington
Sullivan, Jim (DE), Lincoln, MO	Tuaolo, Esera (DT), Oregon State
Sullivan, Pat (QB), Auburn1972–75	Tuggle, Jessie (LB), Valdosta State
Sutter, Eddie (LB), Northwestern	Tuioti-Mariner, Jacob (DE), UCLA
Svitek, Will (OT), Stanford 2009-12	Tupou, Taniela (DT), Washington2017
Swayda, Shawn (DE), Arizona State 1998-01	Turnbull, Nick (DS), Florida International 2006
Szczecko, Joe (DT), Northwestern	Turner, Jimmy (CB), UCLA
Szczerba, Andrew (TE), Boise State2013	Turner, Michael (RB), Northern Illinois 2008-12
	Tutson, Tom (DB), SC State
T	Tuttle, Perry (WR), Clemson
T II + D (T) T	Tyner, Scott (P), Oklahoma State
Talbert, Don (T), Texas	Tyrrell, Tim (RB), No. Illinois
Talley, Ben (LB), Tennessee	
Talley, Darryl (LB), West Virginia	U
Tamme, Jacob (TE), Kentucky	Lillman Artio (LD) Valdanta State
Tate, Rodney (RB), Texas .1984 Taylor, Henry (DT), South Carolina .2000	Ulmer, Artie (LB), Valdosta State. 2001–05 Umenyiora, Osi (DE), Troy State 2013-14
Taylor, Jamar (CB), Boise State	Upshaw, Courtney (DT), Alabama
Taylor, Johnnie (LB), Hawaii	Opsilaw, Courtiley (DT), Alabania2010-17
Taylor, Malcom (DE), Tennessee St	V
Taylor, Terry (CB), Southern Illinois	
Taylor, Tony (LB), Georgia	Van Note, Jeff (C), Kentucky1969–86
Tavecchio, Giorgio (K), California2018	Vaughan, Josh (RB), Richmond2013
Teague, Matthew (DE), Prairie View	Vaughn, Darrick (CB/Ret), Southwest Tex2000-01
Ten Napel, Garth (LB), Texas A&M1978	Vaughn, Khaleed (DE), Clemson
Terrell, A.J. (CB), Clemson	Veal, Demetrin (DT)
Thaxton, Galand (LB), Wyoming	Vellano, Joe (DT), Maryland
Therezie, Robenson (S), Auburn2015-16	Verdin, Clarence (KR), SW Louisiana
Thibodeaux, Keith (CB), N.W. Louisiana	Vick, Michael (QB), Virginia Tech
Thielemann, RC (G), Arkansas	Vinson, Tony (RB), Towson State
Thierry, John (LB), Alcorn St	Vinyard, Kenny (K), Texas Tech
Thomas, Ahmad (LB), Oklahoma2019	W
Thomas, Ben (DE), Auburn	W
Thomas, Chuck (G), Oklahoma1985	Wages, Harmon (RB), Florida1968–71,73
Thomas, George (WR), NevLas Vegas 1989-92	Wagoner, Danny (DB), Kansas1985
	Wagoner, Darring (DD), Narisas
Thomas, Rodney (RB), Texas A&M	Walker, Chuck (DT), Duke1972-75
Thomas, Rodney (RB), Texas A&M .2001 Thomas, Sean (DB), TCU. .1985	Walker, Chuck (DT), Duke
	Walker, Chuck (DT), Duke. .1972-75 Walker, Cleo (LB), Louisville. .1971 Walker, Darnell (CB), Oklahoma .1993-96
Thomas, Sean (DB), TCU1985	Walker, Chuck (DT), Duke. .1972-75 Walker, Cleo (LB), Louisville. .1971 Walker, Darnell (CB), Oklahoma .1993-96 Walker, Mykal (LB), Fresno State .2020
Thomas, Sean (DB), TCU	Walker, Chuck (DT), Duke. 1972-75 Walker, Cleo (LB), Louisville. 1971 Walker, Darnell (CB), Oklahoma 1993-96 Walker, Mykal (LB), Fresno State 2020 Walker, Vance (DT), Georgia Tech 2009-12
Thomas, Sean (DB), TCU. .1985 Thompson, Michael (T), Tennessee St .2000-02 Thompson, Woody (RB), Miami. .1975-77 Thornal, Kevin (WR), S. Methodist .1997 Tialavea, D.J. (TE), Utah State. .2015-16	Walker, Chuck (DT), Duke. 1972-75 Walker, Cleo (LB), Louisville. 1971 Walker, Darnell (CB), Oklahoma 1993-96 Walker, Mykal (LB), Fresno State 2020 Walker, Vance (DT), Georgia Tech 2009-12 Wallace, Anthony (RB), California 1993
Thomas, Sean (DB), TCU. .1985 Thompson, Michael (T), Tennessee St .2000-02 Thompson, Woody (RB), Miami. .1975-77 Thornal, Kevin (WR), S. Methodist .1997 Tialavea, D.J. (TE), Utah State. .2015-16 Tilleman, Mike (DT), Montana .1973-76	Walker, Chuck (DT), Duke. 1972–75 Walker, Cleo (LB), Louisville. 1971 Walker, Darnell (CB), Oklahoma 1993–96 Walker, Mykal (LB), Fresno State 2020 Walker, Vance (DT), Georgia Tech 2009-12 Wallace, Anthony (RB), California 1993 Walls, Darrin (CB), Notre Dame 2011
Thomas, Sean (DB), TCU. .1985 Thompson, Michael (T), Tennessee St. .2000–02 Thompson, Woody (RB), Miami. .1975–77 Thornal, Kevin (WR), S. Methodist .1997 Tialavea, D.J. (TE), Utah State. .2015-16 Tilleman, Mike (DT), Montana .1973–76 Tinker, Gerald (WR), Kent State. .1974–75	Walker, Chuck (DT), Duke. 1972–75 Walker, Cleo (LB), Louisville. 1971 Walker, Darnell (CB), Oklahoma 1993–96 Walker, Mykal (LB), Fresno State 2020 Walker, Vance (DT), Georgia Tech 2009-12 Wallace, Anthony (RB), California 1993 Walls, Darrin (CB), Notre Dame. 2011 Ward, Terron (RB), Oregon St. 2015-17
Thomas, Sean (DB), TCU. .1985 Thompson, Michael (T), Tennessee St .2000-02 Thompson, Woody (RB), Miami. .1975-77 Thornal, Kevin (WR), S. Methodist .1997 Tialavea, D.J. (TE), Utah State. .2015-16 Tilleman, Mike (DT), Montana .1973-76	Walker, Chuck (DT), Duke. 1972–75 Walker, Cleo (LB), Louisville. 1971 Walker, Darnell (CB), Oklahoma 1993–96 Walker, Mykal (LB), Fresno State 2020 Walker, Vance (DT), Georgia Tech 2009-12 Wallace, Anthony (RB), California 1993 Walls, Darrin (CB), Notre Dame 2011

Washington, Charles (S), Cameron	1992-94
Washington, Joe (RB), Oklahoma	
Washington, Joe (RB), Illinois St	1973
Washington, Ronnie (LB), NE Louisiana St	
Waskiewicz, Jim (C), Wichita St	
Watson, Ryan (DL), Appalchian St	2002
Weary, Fred (CB), Florida	2002
Weatherford, Jim (S), Tennessee	
Weatherspoon, Sean (LB), Missori	2010-14, 16-17
Weatherley, Jim (C), None	1976
Webster, Jason (CB), Texas A&M	2004-06
Weems, Eric (WR), Bethune-Cookman	2007-11,14-16
Weiner, Todd (T), Kansas St	2002-08
West, Ed (TE), Auburn	1997
Wetzel, John (OL), Boston College	
Wheeler, Phillip (LB), Georgia Tech	
Wheelwright, Ernie (RB), So. Illinois	1966–67
Whisenhunt, Ken (TE), Georgia Tech	
White, Chris (DE), Southern	
White, Dez (WR), Georgia Tech	
White, Lyman (LB), LSU	
White, Roddy (WR), UAB	
White, William (S), Ohio State	
Whitfield, Bob (OT), Stanford	
Whitlow, Bob (C), Arizona	
Widell, Dave (G), Boston College	
Wilcox, J.J. (S), Georgia Southern	
Wile, Matt (P), Michigan	
Wiley, Chuck (DE), LSU	
Wilkerson, Ben (C), LSU	
Wilkes, Reggie (LB), Georgia Tech	
Wilkins, Gary (TE), Georgia Tech	
Wilkins, Marcus (LB), Texas	
Williams, Brandon (CB), Michigan	
Williams, Brian (CB), North Carolina State	
Williams, Clay (T), Indiana	
Williams, Demorrio (LB), Nebraska	
Williams, Elijah (CB), Florida	
Williams, Gene (G/T), Iowa State	
Williams, Jimmy (CB), Virginia Tech	
Williams, Joel (LB), Wis/LaCrosse	
Williams, Keith (RB), SW Missouri	
Williams, Nick (WR), Connecticut	
Williams, Richard (RB) Memphis St	
Williams, Sam (DE), Michigan State	
Williams, Thomas (DE), Wyoming	
Williams, Travis (LB), Auburn	
Williams, Tyrone (CB), Nebraska	
Williamson, Chris (CB), Minnesota	
Willig, Matt (T/G), Southern California	
Willis, Mitch (DT), SMU	
Wilson, Brenard (S), Vanderbilt	

Wilson, Jim (C), Georgia	1967
Wilson, John Parker (QB), Alabama	. 2009-10
Wilson, Wade (QB), East Texas St	1992
Wimberly, Marcus (S), Miami	1997
Windauer, Bill (DT), Iowa	1976
Wingo, Ronnie (RB), Arkansas	2014
Winkler, Randy (G), Tarleton St	1968
Wire, Coy (LB), Stanford	. 2008-10
Woerner, Scott (S), Georgia	1981
Wolski, Bill (RB), Notre Dame	1966
Wood, Bo (DE), North Carolina	1967
Woodberry, Dennis (CB), S. Arkansas	1986
Worrilow, Paul (LB), Delaware	2013-16
Wreh-Wilson, Blidi, Connecticut	. 2016-20
Wright, James (TE), Texas Christian	. 1978–79
Wright, John (WR), Illinois	1968
Wright, Nate (S), San Diego St	1969
Wright, Willie (OL), Tulsa	2020
Y	
Yarno, George (C/G), Wash St	1988
Yates, T.J. (QB), North Carolina	
Yeates, Jeff (DT), Boston College	
Young, Ben (TE), UT-Arlington	
Youngblood, Kevin (WR), Clemson	
Z	
Zaccheaus, Olamide (WR), Virginia	2019-20
Zackery, Tony (DB), Washington	
Zandofsky, Mike (G), Washington	
Zele, Mike (DT), Kent	
Zelenka, Joe (LS), Wake Forest	
Zgonina, Jeff (DT), Purdue.	
Zimmer, Justin (DT), Ferris State	
Zinner, Justin (DT), Ferris State	

RECENT MAJOR TRADES

2020

Traded the 55th and 157th overall picks to the Baltimore Ravens in exchange for Hayden Hurst and the 134th overall pick in the 2020 NFL Draft.

2019

Traded the 45th and 79th overall picks to the Los Angeles Rams to move back into the first found and select Kaleb McGary at 31st. The Falcons also acquired the 203rd overall pick from the Rams. Traded the 117th and 186th overall picks to the Lions to select Kendall Sheffield with the 111th overall pick. Traded Mohamed Sanu to the New England Patriots in exchange for the 55th overall pick in the 2020 NFL Draft.

2017

Traded the 31st, 95th, and 249th overall picks to Seattle to move up five spots to pick DE Takk McKinley at 26th. Traded the 63rd overall pick to the Buffalo Bills in exchange for the 75th, 149th, and 156th picks. With those picks Dimitroff selected Duke Riley, Damontae Kazee, and Brian Hill.

2016

Traded the 50th overall pick for the Houston Texans 52nd and 195th overall picks in the 2016 NFL Draft to acquire LB Deion Jones (52nd overall) and G Wes Schweitzer (195th overall).

2015

Acquired guard Andy Levitre from the Tennessee Titans in exchange for a sixth round draft pick in 2016, and a future conditional draft pick.

2014

Traded LB Akeem Dent to the Houston Texans IN EXCHANGE FOR QB T.J. Yates.

2013

Traded its 2013 first round selection (30th overall), third round selection (92nd overall) and sixth round selection (198th overall) IN EXCHANGE FOR the St. Louis Rams 2013 first round pick (22nd overall) and a future seventh round pick. The Falcons selected CB Desmond Trufant from Washington

2012

Traded its 2012 seventh round selection (229th overall), IN EX-CHANGE FOR Philadelphia Eagles CB Asante Samuel.

2011

Traded its 2011 first round selection (27th overall), second round pick (59th overall), fourth round selection (124th overall) and 2012 first and fourth round picks IN EXCHANGE FOR the Cleveland Browns 2011 first round pick (sixth overall). The Falcons selected WR Julio Jones from Alabama.

2010

Traded its 2010 second round pick to Kansas City IN EXCHANGE FOR TE Tony Gonzalez.

2009

Traded WR Laurent Robinson, fifth round (160th overall) and sixth round (196th overall) picks to St. Louis IN EXCHANGE FOR its fifth round (138th overall) and sixth round (176th overall) picks

2008

Traded seventh round pick to Denver IN EXCHANGE FOR CB Domonique Foxworth.

2007

Traded QB Matt Schaub to Houston IN EXCHANGE FOR undisclosed draft picks from Texans.

2006

Traded first round pick (15th overall) to Denver IN EXCHANGE FOR Broncos' first round pick (29th overall), third round pick (93rd overall) and 2007 seventh round pick. Falcons trade first round pick from Denver to New York Jets for DE John Abraham. Traded fourth round pick to Cleveland IN EXCHANGE FOR S Chris Crocker. Traded unconditional draft choice in 2007 and S Bryan Scott to New Orleans IN EXCHANGE FOR T Wayne Gandy.

2004

Traded second round pick (38th overall), third round pick (69th overall) and fourth round pick (125th overall) in 2004 to Indianapolis IN EXCHANGE FOR Indianapolis' first round pick (29th overall) and third round pick (90th overall) in 2004.

2004

Traded sixth round pick (174th overall) to Miami IN EX-CHANGE FOR Miami's sixth round pick (186th overall) and seventh round pick (219th overall) in 2004.

2003

Traded T Michael Thompson to Seattle IN EXCHANGE FOR a conditional draft pick in 2004.

2003

Traded first-round pick (23rd overall) in 2003 to Buffalo IN EXCHANGE FOR WR Peerless Price.

2003

Traded LB Mark Simoneau to Philadelphia IN EXCHANGE FOR Philadelphia's sixth-round pick (202nd overall, DB Waine Bacon) in 2003.

RECENT MAJOR TRADES

2002

Traded conditional draft pick in 2004 to San Diego IN EX-CHANGE FOR WR Trevor Gaylor.

2002

Traded first-round pick (17th overall) to Oakland IN EX-CHANGE FOR Oakland's first-round (18th overall, RB T.J. Duckett) and fifth-round (158th overall, OB Kurt Kittner) picks.

2002

Traded third-round pick in 2003 to Houston IN EXCHANGE FOR Houston's fourth-round pick (116th overall, OL Martin Bibla) in 2002.

2001

Traded first- (fifth overall) and third-round picks in 2001, second-round pick in 2002 and WR Tim Dwight to San Diego IN EXCHANGE FOR San Diego's first round pick in 2001 (No. 1 overall, QB Michael Vick).

2001

Traded seventh-round pick in 2001 to Tampa Bay IN EX-CHANGE FOR QB Eric Zeier.

2000

Traded TE O.J. Santiago to Dallas IN EXCHANGE FOR Dallas' fourth-round pick in 2001 (102nd overall, LB Matt Stewart).

1999

Traded first-round pick in 2000 to Baltimore IN EXCHANGE FOR Baltimore's second-round pick in 1999 (42nd overall, TE Reggie Kelly).

1997

Traded first- (third overall) and third-round (63rd overall) picks in 1997 to Seattle IN EXCHANGE FOR Seattle's first- (11th overall, CB Michael Booker), second (41st overall, RB Byron Hanspard), third- (70th overall, TE O.J. Santiago) and fourth-round (100th overall, LB Henri Crockett) picks.

1997

Traded fifth-round pick (140th overall) in 1997, which was obtained from Oakland for Lincoln Kennedy, to Washington IN EXCHANGE FOR Washington's sixth- (180th overall, C Calvin Collins) and seventh-round (222nd overall, S Chris Bayne) picks.

1997

Traded fourth- (98th overall) and sixth-round (165th overall) picks to Houston IN EXCHANGE FOR QB Chris Chandler.

1996

Traded S Roger Harper to Dallas IN EXCHANGE FOR Dallas' fourth- (127th overall, CB Juran Bolden) and fifth-round (164th overall, DE Gary Bandy) picks.

1996

Traded fifth-round pick in 1996 to Baltimore IN EXCHANGE FOR G Gene Williams.

1995

Traded first-round pick (10th overall) to Cleveland IN EX-CHANGE FOR WR Eric Metcalf and Cleveland first-round pick (26th overall, S Devin Bush).

1994

Traded first and third-round picks in 1994, and first-round pick in 1995 to Indianapolis IN EXCHANGE FOR QB Jeff George.

1994

Traded second-round pick in 1994 and first-round pick in 1995 to Minnesota IN IN EXCHANGE FOR DE Chris Doleman and second-round pick (WR Bert Emmanuel).

1993

Traded WR Mike Pritchard and seventh-round pick to Denver IN EXCHANGE FOR Denver's first-round pick in 1995 (traded for Chris Doleman) and its third-round pick in 1994 (Alai Kalanuvalu).

1993

Traded WR James Milling to Green Bay IN EXCHANGE FOR DE Lester Archambeau.

1992

Traded DT Tony Casillas to Dallas IN EXCHANGE FOR Dallas' second- (DE Chuck Smith) and eighth-round (TE Reggie Dwight) picks.

1992

Traded QB Brett Favre to Green Bay IN EXCHANGE FOR Green Bay's first-round pick in 1992 (17th overall, RB Tony Smith).

1991

Traded third-round pick to Miami IN EXCHANGE FOR CB Tim McKyer.

1990

Traded first- and fourth-round picks to Indianapolis IN EX-CHANGE FOR WR Andre Rison, T Chris Hinton, and India-

RECENT MAJOR TRADES

napolis' first- (WR Mike Pritchard) and fifth-round (T Reggie Redding) picks in 1991.

1989

Traded second-, fourth- and 10th-round picks to Cincinnati IN EXCHANGE FOR Cincinnati's first-round pick (27th overall, WR Shawn Collins).

1989

Traded RB Gerald Riggs to Washington IN EXCHANGE FOR Washington's first-round pick (20th overall, RB Steve Broussard) in 1990 and its second-round pick (T Ralph Norwood) in 1989.

1985

Traded second-round pick (33rd overall) in 1985 and secondround pick (30th overall) in 1986 to Washington IN EXCHANGE FOR Washington's first-round pick (17th overall, T Bill Fralic) in 1986 and its second-round pick (45th overall) in 1985.

1985

Traded first- and third-round picks in 1985 to Minnesota IN EXCHANGE FOR Minnesota's first-round pick (second overall, T Bill Fralic) in 1985.

1975

Traded T George Kunz and first-round pick (third overall) in 1975 to Baltimore IN EXCHANGE FOR Baltimore's first- (Steve Bartkowski) and sixth-round (Fulton Kuykendall) picks in 1975.

1974

Traded first-round pick (17th overall) and QB Bob Berry to Minnesota IN EXCHANGE FOR QB Bob Lee and LB Lonnie Warwick.

1973

Traded first-round pick to Houston IN EXCHANGE FOR DT Mike Tilleman.

1972

Traded LB Malcolm Snider to Green Bay IN EXCHANGE FOR RB Dave Hampton.

1967

Traded first-round pick (third overall) to San Francisco IN EXCHANGE FOR WR Bernie Casey, T Jim Wilson and DE Jim Norton.

ALL-PRO PLAYERS

1967

Tommy Nobis, LB (AP, 1st team)

1971

Claude Humphrey, DE (NEA, 1st team)

1972

Claude Humphrey, DE (AP, Pro Football Weekly, Football News. NEA, Football Digest, PFWA, 1st teams)

1973

Claude Humphrey, DE (AP, Pro Football Weekly, PFWA, Football News, Computer Kickoff, 1st teams) Nick Mick-Mayer, K (Pro Football 1972 Weekly, 1st team) Mike Tilleman, DT (National Star News Service, 1st team)

1974

Claude Humphrey, DE (NEA, 1st team) Rolland Lawrence, DB (AP, PFWA, 1st teams)

1980

Mike Kenn, OT (AP, PFWA, NEA, 1st teams)

1981

Alfred Jenkins, WR (AP, PFWA, 1st teams)

1982

R.C. Thielemann, OG (AP, CPFNW, 1st team) Mike Kenn, OT (CPFNW, 1st team; AP, NEA, 2nd team) William Andrews, RB (AP, 2nd team) Jeff Van Note, C (AP, 2nd team), Joel Williams, LB (AP, 2nd team)

1983

William Andrews, RB (NEA, TSN, Football Digest 1st teams; CPFNW, 2nd team) Billy Johnson, PR (Pro Football Weekly, TSN, CPFNW, PFWA, Football Digest 1st teams; AP 2nd team) Mike Kenn, T (Pro Football Weekly, 1st team; AP, CPFNW, 2nd teams)

1986

Bill Fralic, G (AP, NEA, Pro Football Weekly, Sporting News, 1st team)

1987

Bill Fralic, G (AP, NEA, PFWA, Sporting News, 1st team) Sylvester Stamps, KR (Sporting News)

1988

Bill Fralic, G (Coll. & Pro FB Newsweekly, 1st team; AP, 2nd team) Scott Case, CB (AP, 2nd team)
John Settle, RB (Sports Illustrated)

1989

Tony Casillas, DT (AP, 2nd team) Bill Fralic, G (AP, 2nd team)

1990

Andre Rison, WR (AP, 1st team)

1991

Mike Kenn, T (AP, 1st team) Andre Rison, WR (AP, 2nd team) Deion Sanders, CB (AP, 2nd team) Jessie Tuggle, LB (SI)

1992

Deion Sanders, CB (AP, 1st team, returner, AP, 2nd team, CB) Andre Rison, WR (AP, 2nd team)

1993

Deion Sanders, CB (AP, 1st team, CB) Chris Hinton, T (AP 1st team) Andre Rison, WR (AP, 2nd team) Norm Johnson, K (AP, 2nd team)

1994

Terance Mathis, WR (AP, 2nd team)

1995

Morten Andersen, K (AP, 1st team)

1998

Jamal Anderson, RB (AP, 1st team; Pro Football Weekly, 1st team), Jessie Tuggle, LB (AP, 2nd team), Ray Buchanan, CB (AP, 2nd team)

2000

Darrick Vaughn, CB/KR (AP, 2nd team; College & Pro Football Weekly, 2nd team)

2002

Keith Brooking, LB (College & Pro Football Weekly, 1st team; Football Digest, 1st team; AP, 2nd team)

2004

Keith Brooking, LB (College & Pro Football Weekly, 2nd team; Football Digest, 1st team; AP, 2nd team) Alge Crumpler, TE (Football Digest, 2nd team), Patrick Kerney (College & Pro Football Weekly, Football Digest, Associated Press, 2nd team)

2005

Rod Coleman, DT (Pro Football Weekly, 1st team; PFWA, 1st team; AP, 2nd team)

2008

Michael Turner, RB (AP, 1st team; PFWA, 1st team; Sporting News, 1st team) John Abraham, DE (PFWA, 1st team; AP, 2nd team)

ALL-PRO PLAYERS

2009

Michael Turner, RB (AP, 1st team; PFWA, 1st team; Sporting News, 1st team) John Abraham, DE (PFWA, 1st team; AP, 2nd team)

2010

John Abraham, DE (AP, 1st team; Sporting News,1st team), Roddy White, WR (AP 1st team; Sporting News, 1st team; PFW/PFWA All-NFL team, NFL Alumni wide receiver of the year), Michael Turner, RB (AP, 2nd team), Ovie Mughelli, FB (AP, 2nd team), Eric Weems, ST (PFW/PFWA All-NFL team)

2012

Tony Gonzalez, TE (AP, 1st team)

2015

Julio Jones, WR (AP, 1st team; Sporting News, All-Pro; PFF 1st team; Yahoo! Shutdown Corner's NFL All-Pro) Devonta Freeman, RB (AP, 2nd team), Patrick Dimarco, FB (AP, 2nd team; PFF 1st team), Ryan Schraeder, RT (PFF 1st team)

2016

Matt Ryan, QB (AP, 1st team, AP MVP), Vic Beasley Jr., LB (AP, 1st team), Julio Jones, WR (AP, 1st team)

2017

Alex Mack, C (AP, 2nd team, Sporting News - 1st team)

201R

Julio Jones, WR (AP, 2nd team, PFWA - 1st team)

2019

Julio Jones, WR (AP, 2nd team, PFWA - 1st team) Grady Jarrett, DT (AP, 2nd team)

2020

Calvin Ridley, WR (AP, 2nd team)
Younghoe Koo, DT (Sporting News, 1st team)

PRO BOWL SELECTIONS

1966 Tommy Nobis, LB (1)	John James, P	1988 Bill Fralic, G
1967	1978	John Settle, RB(1)
Tommy Nobis, LB(2)	No Selections	1989
1968 Tommy Nobis, LB (3)	1979 Jeff Van Note, C	Bill Fralic, G
1969	1980	1990
Jim Butler, RB (1) Bob Berry, QB (1) Greg Brezina, LB (1) Bob Etter, K (1) George Kunz, OT (1) Jim Mitchell, TE (1) Ken Reaves, DB (1)	Mike Kenn, OT (1) Steve Bartkowski, QB (1) Jeff Van Note, C (4) Alfred Jenkins, WR (1) William Andrews, RB (1) Junior Miller, TE (1)	Andre Rison, WR
1970	1981	Chris Hinton, RT(7)
Claude Humphrey, DE	Mike Kenn, OT (2) Steve Bartkowski, QB (2) Jeff Van Note, C (5) Alfred Jenkins, WR (2) William Andrews, RB (2) Junior Miller, TE (2)	1992 Andre Rison, WR (3) Deion Sanders, CB (2) Jessie Tuggle, LB (1) Elbert Shelley, ST (1)
George Kunz, OT(2)	R.C. Thielemann, OG(1)	1993
1972 George Kunz, OT	1982 Mike Kenn, OT	Andre Rison, WR (4) Deion Sanders, CB (3) Elbert Shelley, ST (2) Norm Johnson, K (2) Bobby Hebert, QB (1)
		1994
1973 John Zook, DE	1983 William Andrews, RB (4) Billy Johnson, PR (1) Mike Kenn, T (4) R.C. Thielemann, OG (3)	Jessie Tuggle, LB
1974	1984	Jessie Tuggle, LB (3)
Jeff Van Note, C (1) Claude Humphrey, DE (5) George Kunz (5)	Mike Kenn, T(5) 1985	Elbert Shelley, ST
1975	Gerald Riggs, RB(1)	1996
Jeff Van Note, C	1986 Bill Fralic, G	No Selections
John James, P(2)	1987	LB Jessie Tuggle(4) QB Chris Chandler(1)
1977	Bill Fralic, G	1998

PRO BOWL SELECTIONS

LB Jessie Tuggle (5) S Eugene Robinson (3) CB Ray Buchanan (1) RB Jamal Anderson (1)	2006 TE Alge Crumpler(4) CB DeAngelo Hall(2)	WR Julio Jones
QB Chris Chandler (1)	2000	WR Julio Jones
OT Bob Whitfield(1)	2008	RB Devonta Freeman(1)
1999	RB Michael Turner(1) WR Roddy White(1)	CB Desmond Trufant (1) FB Patrick DiMarco (1)
No Selections	2009	2016
2000	WR Roddy White(2)	
No Selections	2010	WR Julio Jones
2001	DE John Abraham (4)	LB Vic Bealsey Jr(1)
LB Keith Brooking(1)	T Tyson Clabo(1) TE Tony Gonzalez(11)	K Matt Bryant
2002	CB Brent Grimes (1) FB Ovie Mughelli (1)	2017
LB Keith Brooking(2)	QB Matt Ryan(1)	WR Julio Jones
QB Michael Vick(1)	RB Michael Turner(2) ST Eric Weems(1)	C Alex Mack
2003	WR Roddy White(3)	LB Deion Jones
LB Keith Brooking(3)		S Keanu Neal (1)
TE Alge Crumpler (1)	2011	2018
2004	TE Tony Gonzalez (12) WR Roddy White	WR Julio Jones
LB Keith Brooking(4)	2012	TE Austin Hooper (1)
TE Alge Crumpler(2) DE Patrick Kerney(1)	S Thomas DeCoud (1)	T Jake Matthews (1)
KR/PR Allen Rossum (1)	TE Tony Gonzalez(13)	2019
QB Michael Vick(2)	WR Julio Jones (1)	WR Julio Jones
2005	S William Moore(1) QB Matt Ryan(2)	TE Austin Hooper
LB Keith Brooking(5) DT Rod Coleman(1)	2013	0000
TE Alge Crumpler	TE Tony Gonzalez (14)	2020
RB Warrick Dunn(3)	,	DT Grady Jarrett(2) K Younghoe Koo(1)
CB DeAngelo Hall(1) QB Michael Vick(3)	2014	ix rounghoc (too(1)
QD WIIGHAEL VICK(3)	QB Matt Ryan(3)	

NFC PLAYERS OF THE WEEK

	OFFENSIVE	DEFENSIVE	SPECIAL TEAMS
1984	RB GERALD RIGGS (WEEK 1) WR ALFRED JACKSON (WEEK 14)		
1985	GERALD RIGGS (WEEK 11)		
1986	QB DAVID ARCHER (WEEK 3) RB GERALD RIGGS (WEEK 6)		
1988	RB GERALD RIGGS (WEEK 3)	LB AUNDRAY BRUCE (WEEK 12)	
1990	QB CHRIS MILLER (WEEK 5)	S SCOTT CASE (WEEK 16)	
1991	QB CHRIS MILLER (WEEK 9)	CB DEION SANDERS (WEEK 4) CB DEION SANDERS (WEEK 12) S BRIAN JORDAN (WEEK 15)	
1992	S SCOTT CASE (WEEK 11)		
1993	QB BOBBY HEBERT (WEEK 12)	CB DEION SANDERS (WEEK 15)	LB DARION CONNER (WEEK 7)
1994	WR ANDRE RISON (WEEK 2)	S KEVIN ROSS (WEEK 10)	
1995	QB JEFF GEORGE (WEEK 10) QB BOBBY HEBERT (WEEK 17)	DE CHRIS DOLEMAN (WEEK 1) DE CHRIS DOLEMAN (WEEK 5)	K MORTEN ANDERSEN (WEEK 3) K MORTEN ANDERSEN (WEEK 15) K MORTEN ANDERSEN (WEEK 17)
1996	RB JAMAL ANDERSON (WEEK 10)		
1997		DE CHUCK SMITH (WEEK 7) DT TRAVIS HALL (WEEK 14)	KR BYRON HANSPARD (WEEK 15)
1998	QB CHRIS CHANDLER (WEEK 6) RB JAMAL ANDERSON (WEEK 9)	DE CHUCK SMITH (WEEK 10) CB RAY BUCHANAN (WEEK 11)	KR TIM DWIGHT (WEEK 5)
2000			PR TIM DWIGHT (WEEK 17)
2001	RB JAMAL ANDERSON (WEEK 2)	LB KEITH BROOKING (WEEK 6)	K MORTEN ANDERSEN (WEEK 1)
	QB CHRIS CHANDLER (WEEK 15)		
2002	QB MICHAEL VICK (WEEK 13)	DE PATRICK KERNEY (WEEK 9) LB KEITH BROOKING (WEEK 11) DE BRADY SMITH (WEEK 12)	K JAY FEELY (WEEK 7)
2003	RB WARRICK DUNN (WEEK 10)		
2004	QB MICHAEL VICK (WEEK 2) QB MICHAEL VICK (WEEK 8) TE ALGE CRUMPLER (WEEK 12)		KR ALLEN ROSSUM (NFC DIVISIONAL PLAYOFFS)
2005		DT ROD COLEMAN (WEEK 3)	

NFC PLAYERS OF THE WEEK

	OFFENSIVE	DEFENSIVE	SPECIAL TEAMS
2006	TE ALGE CRUMPLER (WEEK 7) QB MICHAEL VICK (WEEK 8)	DE JOHN ABRAHAM (WEEK 1) S LAWYER MILLOY (WEEK 13)	K MORTEN ANDERSEN (WEEK 4)
2007	QB CHRIS REDMAN (WEEK 17)		K MORTEN ANDERSEN (WEEK 10)
2008	RB MICHAEL TURNER (WEEK 1) RB MICHAEL TURNER (WEEK 3) QB MATT RYAN (WEEK 9) RB MICHAEL TURNER (WEEK 17)		WR HARRY DOUGLAS (WEEK 12)
2009		S THOMAS DECOUD (WEEK 6)	
2010	RB JASON SNELLING (WEEK 2) WR RODDY WHITE (WEEK 7)	CB BRENT GRIMES (WEEK 15)	K MATT BRYANT (WEEK 4) K MATT BRYANT (WEEK 12) WR ERIC WEEMS (WEEK 13)
2011	QB MATT RYAN (WEEK 14) WR RODDY WHITE (WEEK 7)	DE JOHN ABRAHAM (WEEK 15) LB CURTIS LOFTON (WEEK 17)	
2012	QB MATT RYAN (WEEK 16)	S WILLIAM MOORE (WEEK 13)	
2013	QB MATT RYAN (WEEK 7)		
2014	QB MATT RYAN (WEEK 1) QB MATT RYAN (WEEK 3)		K MATT BRYANT (WEEK 1) WR DEVIN HESTER (WEEK 3) P MATT BOSHER (WEEK 16)
2015	WR JULIO JONES (WEEK 1) WR JULIO JONES (WEEK 16)		
2016	WR JULIO JONES (WEEK 4) QB MATT RYAN (WEEK 9) RB DEVONTA FREEMAN (WEEK 15) QB MATT RYAN (WEEK 17)	OLB VIC BEASLEY JR. (WEEK 14)	K MATT BRYANT (WEEK 16)
2017	WR JULIO JONES (WEEK 12)	CB DESMOND TRUFANT (WEEK 2) DE ADRIAN CLAYBORN (WEEK 10) LB DEION JONES (WEEK 14)	K MATT BRYANT (WEEK 17)
2018		DT GRADY JARRETT. (WEEK 15)	K GIORGIO TAVECCHIO (WEEK 7)
2019		LB DEION JONES (WEEK 17)	K YOUNGHOE KOO (WEEK 10) RB KENJON BARNER (WEEK 11) K YOUNGHOE KOO (WEEK 14)
2020	QB MATT RYAN (WEEK 6)	FOYE OLUOKUN (WEEK 9) JACOB TUIOTI-MARINER (WEEK 12)	

NFC PLAYERS OF THE MONTH

	OFFENSIVE	DEFENSIVE	SPECIAL TEAMS	
1986	QB DAVID ARCHER (SEPT.)			
1988		CB SCOTT CASE (NOV.)		
1990	WR ANDRE RISON (OCT.)			
1991		LB JESSIE TUGGLE (DEC.)		
1993		CB DEION SANDERS (NOV.)		
1995			K MORTEN ANDERSEN (SEPT.) K MORTEN ANDERSEN (DEC.)	
1997			KR BYRON HANSPARD (DEC.)	
1998	RB JAMAL ANDERSON (NOV.) QB CHRIS CHANDLER (DEC.)			
2002				JAY FEELY (OCT.)
2004		DE PATRICK KERNEY (SEPT.)		
2005		DT ROD COLEMAN (OCT.)		
2008	QB MATT RYAN (OCT.)			
2010	WR RODDY WHITE (OCT.) QB MATT RYAN (NOV.)		KR ERIC WEEMS (DEC.)	
2011	WR JULIO JONES (R) DEC/JAN)			
2012	QB MATT RYAN (SEPT.)			
2015	WR JULIO JONES (SEPT.) RB DEVONTA FREEMAN (OCT.)			
2016	QB MATT RYAN (SEPT.)	LB DEION JONES (SEPT.) OLB VIC BEASLEY JR. (DEC./JAN.)	K MATT BRYANT (OCT.)	
2020			K YOUNGHOE KOO (NOV.)	

1	Tony Graziani1999–20000	Chris Mohr 2001–04
Fred Steinfort1977–78	Michael Vick 2001-06	Joey Harrington2007
Ralph Giacommaro 1983-85	Younghoe Koo2019-20	Darius Johnson
Jeff George1994–95	8	T.J. Yates
Jason Elam 2008-09	_	CHRIStidii Bidke2019-20
Elliott Fry2020	Tommy McDonald 1967	14
_	Kenny Vinyard	
2	Bob Holly 1984–85	Steve Sloan1966–67
Clarence Verdin1994	Steve Dils	Terry Nofsinger
Todd Peterson2005	Chris Redman2007-11	Jeff Komlo
Matt Ryan 2008-20	Matt Schaub2016-20	Turk Schonert1986
_	mate solidab 1111111112515 25	Erik Kramer1987
3	9	Bob Gagliano 1993
Bob Etter 1968-69	Larry Fortner1980	Wally Richardson1999
David Smigelesky 1982	Norm Johnson 1991–94	Ty Detmer 2004–05
Rick Donnelly 1985–88	Michael Koenen 2005–10	Eric Weems2007-11,14-16
Bobby Hebert 1993–96	Matt Simms	Justin Hardy 2017-19
Scott Bentley	Ryan Allen2019	Chris Rowland2020
Matt Bryant2009-19	Cameron Nizialek	15
Matt Di yant2003-13		
4	10	Gail Cogdill
Tim Mazzetti	Dennis Claridge1966	Mike Moroski
Brett Favre 1991	Leo Hart	Eugene Baker1997
Scott Tyner	Steve Bartkowski1975–85	Kurt Kittner 2002–03
Dan Stryzinski 1995-00	Scott Campbell 1986–90	Kevin Cone
Jay Feely 2001–04	11	Nick Williams 2015-17
Byron Leftwich2007		Devin Gray
John Parker Wilson 2009-11	Randy Johnson1966–70	Brandon Powell 2019-20
Dominique Davis 2012-13	Dick Shiner	
Giorgio Tavecchio	Kim McQuilken 1974–77 Kerwin Bell	16
Sterling Hofrichter2020	Billy Joe Tolliver	Scott Hunter1976-78
5	Doug Johnson2000–03	Reggie Smith 1980-81
_	Troy Bergeron2009	David Archer1984–87
Harmon Wages 1968–71, 1973 Greg Davis	Julio Jones 2011-20	Justin Hardy
Harold Alexander		Christian Blake
Morten Andersen1995–00,06-07	12	Greg Dortch2020
Matt Bosher	Nick Mike-Mayer1973-77	areg porter
	George Roberts1982	17
6	Chris Miller	Bob Berry1968-72
John James 1972–81	Chris Chandler 1997-01	Scott Fulhage1989–92
Ali Haji-Sheikh1986	Michael Jenkins 2004–10	Steve DeBerg
Steve Hauschka2009	Kevin Cone	Kevin Youngblood 2006
Shayne Graham2015	Sean Renfree	Tim Toone 2012
Matt Wile 2016	Mohamed Sanu 2016-19	Devin Hester 2014-15
Kurt Benkert2018-20	Juwan Green2020	Marvin Hall 2017-18
-		Olamide Zaccheaus 2019-20
7	13	18
Wade Trayman1966-67	Billy Joe Tolliver 1991 93	
Pat Sullivan	Browning Nagle 1995	Bruce Lemmerman 1968–69
Hugh Millen	Tony Graziani1997–98	Mike Luckhurst
Perry Klein1994–95 Browning Nagle1996	Danny Kanell 1999–2000	Wade Wilson
Prowilling reagle1330		Janiin Einott2006-07

Freddie Martino2014 Taylor Gabriel2016-17	Alton Montgomery 1993–95 Lenny McGill	Elijah Williams
Calvin Ridley2018-20	Gerald McBurrows1999–03	Travaris Robinson2003
19	Leigh Torrence2005 Chevis Jackson2008-09	Kevin McCadam 2002–04 Chris Crocker
Mike Brunson	Jacquizz Rodgers 2001	Von Hutchins2008
Bob Lee	Asante Samuel 2012-13	William Moore
Corey Dixon	Zeke Motta	Brian Hill
Shawn Mills	Keanu Neal	Ito Smith2018-20
Drew Davis		
Aldrick Robinson 2016	23	26
Devin Gray2020	Jeff Stanciel	Billy Lothridge
20	Bobby Butler1981–92	James Britt1983–87
Bob Riggle1966-67	Ronnie Bradford 1997–01	Louis Riddick 1992
Tom McCauley 1969–71	Kevin Mathis2004, 2006 Chris Houston2007-09	Anthony Phillips1994–96 Darren Anderson1998
Vince Kendrick1974–75	Dunta Robinson 2010-12	Winslow Oliver2000
Earl Jones	Robert Alford 2013-18	Brandon Williams2003
Evan Cooper1988	Brian Hill	Sideeq Shabazz2004 Omare Lowe2005–07
Brad Edwards1994	24	Erik Coleman
Michael Booker	Jimmy Sidle1966	Kelvin Hayden 2011
Allen Rossum2002-06	Nate Wright1969	Charles Mitchell
Brent Grimes2008-12	Haskel Stanback 1974–79	Josh Wilson2014
Dwight Lowery	David Toloumu	Tevin Coleman 2015-18
Sharrod Neasman 2016-17	Larry Emery	Isaiah Oliver 2019-20
Isaiah Oliver	Mike Pringle	27
Refludii Stielileiu 2019-20	Brian Mitchell1992–93 Terry Taylor1995	Red Mack1966
21	Patrick Bates1996	Nick Rassas 1966-68
Tom Moore	Byron Hanspard1997–99	Tom Hayes
Lynn Cain	Terry Cousin	Calvin Loveall1988
Jimmy Turner1986–87 Deion Sanders1989–93	Fred Weary2002	Vinnie Clark1993
Eric Metcalf 1995–96	Bryan Scott2003-05 Jimmy Williams2006-07	Brad Edwards 1995–96 Omar Brown1998–99
Elijah Williams 1998–00	Domonique Foxworth2008	Cory Hall
Darrien Gordon	Tye Hill2009	Chris Cash2005
DeAngelo Hall 2004-07	Domonique Franks 2010-11, '13 Chris Hope	Jason Webster2006 Thomas Brown2008
Christopher Owens2009-12 Desmond Trufant2013-19	Devonta Freeman 2014-19	Jamaal Fudge
Todd Gurley II	A.J. Terrell2020	Gartrell Johnson2010
	25	Robert McClain 2012-14 Robenson Therezie 2015-16
22	Alex Hawkins	Damontae Kazee 2017-20
Lee Calland	Mike Fitzgerald	
John Mallory	Rick Eber1968	28
Richard Williams 1983	Art Malone1970-74 Larry Crowe1975	Ray Ogden
Sean Thomas	Ray Strong1978–82	Willie Belton 1971–72
Dennis Woodberry 1986 Brenard Wilson	Scott Case1984–94	Frank Reed
Charles Dimry 1988-90	Devin Bush	Bret Clark
Tim McKyer1991–92, '96	arty out to 11111111111111111111111111111111	. at onding

Tony Smith 1992–93 Ron Davis 1995 Lenny McGill 1996 Harold Green 1997–98 Ken Oxendine 1999 Corey Hall 2001 Warrick Dunn 2002–07 Thomas DeCoud 2008-13 Javier Arenas 2014	Josh Vaughan 2013 Charles Godfrey 2014-15 Ayodeji Olatoye 2016-17 Ricky Ortiz 2018 Qadree Ollison 2019-20 31 Charlie Scales 1966 Bill Harris 1968	34 Junior Coffey 1966-67 Ray Brown 1971-78 Blane Gaison 1981-84 Robert Moore 1986-88 Steve Broussard 1990/92 David Mims 1993 Craig Heyward 1994-96 Ray Buchanan 1997-03
Akeem King. 2015 Terron Ward. 2016-17 Justin Bethel 2018 Jordan Miller 2019-20	Dwight Lee 1968 Willie Germany 1972 Molly McGee 1974 William Andrews .1979–83, '86	DeAndra Cobb .2005 Marlion Jackson .2006 Ovie Mughelli .2007-11 Bradie Ewing .2012-13
29 Ron Rector	32 Rudy Johnson	Jerome Smith .2014 Brian Poole .2016-18 Chris Cooper .2019 Darqueze Dennard .2020
Joe Fishback 1992 Eric Dickerson 1993 Louis Riddick 1996 Randy Fuller 1998 Keion Carpenter 2002-04 Chris Cash .2006 Lewis Sanders 2007 Jamaal Fudge 2008 Brian Williams .2009-10 Darrin Walls 2011 Dominique Franks 2012 Sean Baker 2013-14 C.J. Goodwin 2016-17	Grady Cavness 1970 Ray Eastering .1972–79 Tim Tyrell .1984–86 Tracey Eaton .1991–93 Jamal Anderson .1994–01 Tod McBride .2003 Jerious Norwood .2006-10 Jacquizz Rodgers .2011-14 Jalen Collins .2015-16 Brian Hill .2018 Johnathan Cyprien .2019 Jaylinn Hawkins .2020	Tony Plummer 1971–73 Reggie Pleasant 1985 Keith Williams 1986 Mike Pritchard 1991–93 William White 1997–98 Johndale Carty 1999–02 Jason Wright 2004 Antone Smith 2010–14 Leon McFadden 2017 Jamal Carter 2019-20
Jordan Richards 2018 JJ Wilcox 2019 Shyheim Carter 2020 Chris Williamson 2020	33 Larry Morris	36 Ken Reaves
Ernie Wheelwright 1966–67 Doug Goodwin 1968 Larry Shears 1971 Joe Washington 1973 Oscar Reed 1975 Ernie Jackson 1978 Scott Woerner 1981 Steve Haworth 1983–84 David Croudip 1985–88 Mike Rozier 1990–91 Terry Ray 1992 Lemuel Stinson 1993 Derrick Gardner 1999 Henry Jones 2002 Woody Dantzler 2003 Christian Morton 2004–05 Lance Schulters 2006 David Irons 2007–08 Aaron Stecker 2009	Henry Matthews 1973 Ricky Patton 1978 Anthony Anderson 1980 Bo Robinson 1981–83 Tiger Greene 1985 Leander Knight 1988 Gene Lang 1988–89 Erric Pegram 1993–94 Richard Huntley 1996 Ken Oxendine 1998 Winslow Oliver 1999 Ashley Ambrose 2000–02 Justin Griffith 2003–06 Michael Turner 2008-12 Ronnie Wingo 2014 Terron Ward 2015 Stevan Ridley 2016 Blidi Wreh-Wilson 2016-20	Eric Bergeson 1990 Brian Mitchell 1991 Derrick Moore 1992 Kevin Ross 1994–95 Travis Jervey 2001–03 Jason Webster 2004–05 Lawyer Milloy 2006–08 Verron Haynes 2009 James Sanders 2011 Kemal Ishmael 2013-19 Deone Bucannon 2020 Tony Brooks-James 2020 37 Perry Lee Dunn 1966–68 Bill Bell 1971–72 Kenny Johnson 1980–86 Elbert Shelley 1987–96 Darrick Vaughn 2000–01 Tyrone Williams 2003

ALL-I	IME JERSEY NU	MBERE
Aaron Beasley2004	Tony Baker1986	Jason Snelling2007-13
Derrick Johnson2006	Tim Gordon1987–90	Vic Beasley Jr 2015-19
Glenn Sharpe	Erric Pegram1991-92	Tyler Hall
Ricardo Allen2014-20	Brett Maxie 1994	
	Eugene Robinson	45
38	George Layne2001	Carl Silvestri
Joe Auer1968	Kevin Dudley2006	Dave Dunaway1968
Rick Byas1974–80	Antoine Harris2007-09	John Wright1968
Keith Jones	Zeke Motta 2013	Gary McDermott
Rich Miano	Dezmen Southward 2014	Sonny Campbell 1970–71
Nate Odomes1996	Tyler Starr	Tom Moriarty1977–79
George Layne 2002-03	Sharrod Neasman2018-20	Ken Whisenhunt 1985–88
Ronnie Heard2005		Darnell Walker 1993–96
Corey McIntrye2007	42	Gary Downs 1997-00
Charlie Peprah	Phil Spiller1968	T.J. Duckett 2002-05
Dashon Goldosn 2016	Jim Weatherford1969	Robert James
Taveze Calhoun 2018	Mike Herron 1975	Jacques Smith2014
Kenjon Barner2019	John Gillam 1976	Deion Jones2016-20
	Gerald Riggs1982-88	
39	Jeff Donaldson	46
Billy Ray Pritchett 1976-77	Devin Bush	Larry Suchy 1968;
James Mayberry1979-81	Sean Boyd	Ray Jarvis 1971–72
Cliff Austin 1984-86	Etric Pruitt	Monroe Eley 1975–78
Roland Mitchell1990	Antuan Edwards2005 Jamal Robertson2006	Reggie Brown1982
Bruce Pickens 1991–92	Eric Brock 2008-09	Charles Washington1992-94
Eric Jack1994	Mike Cox	Stanley Pritchett2004
Siddeeq Shabazz2003	Patrick DiMarco 2013-16	Mike Schneck2007-09
Cam Newton2005-06	Duke Riley 2017-18	Jon Condo
Daren Stone	Delrick Abrams Jr2020	Edmond Robinson2020
Shann Schillinger 2010-12		
Steven Jackson 2013-14	43	47
T.J. Green		Rudy Redmond 1969-71
40	Jerry Richardson 1966–67	Brad Davis1975
40	Monte Ledbetter	Mike Spivey 1982
Ron Smith	Dave Hampton1972–75	Rick Badanjek1987-88
Paul Gibson1969-70	Tom Tutson	Roger Harper
Ron Lamb 1972	Juran Bolden1996–97	Chris Bayne1997–98
Bob Jones 1975–76	Maurice Smith 2000–02	Chris Hudson 2001
George Franklin1978	Brent Grimes2007	Kevin McCadam 2002-05
Eddie Meyers1982	Jordan Mabin 2014	Boone Stutz2006
Brian Jordan	Jeremy Langford2018	Gavin Tarquinio
Anthony Wallace	Jamar Taylor 2019	Josh Harris2012-20
Jeff Paulk	Mykal Walker	40
Nick Turnbull	,	48
Butchie Wallace2006	44	Angelo Coia1966
Brandon Bishop2014 Derrick Coleman2017	Bill Wolski	Tom Bleick1967
		Olie Cordill
Ryan Neal	Jerry Simmons	Woody Thompson1975–77
Kotat Silitat2019-20	Eddie Ray	Gerald Small1984
41	Rodney Tate1984	JRay Phillips1986
	John Settle1987–90	Kenny Flowers 1987
Brendon McCarthy1968	Steve Broussard1993	Darryl Ford1993
Al Dodds1973–74	D.J. Johnson	Marcus Wimberly 1997
Sonny Collins	Bob Christian 1997–02	Derek Rackley2000-05
Secedrick McIntyre 1977	Fred McCrary2004-06	
Virgil Seay		

49	Ken Mitchell 1973–74	O'Brien Schofield2016
Glenn Glass1966	Dewey McClain1976-80	A.J. Hawk 2016
Floyd Hudlow1967–68	Lyman White1981–82	Malliciah Goodman2016
Jimmy Burson1968	John Harper1983	Foyesade Oluokun2018-20
Al Lavan1969–70	Craig Sutter 1997	
Al Matthews 1983–85	Rydell Malancon1984	55
James Primus 1988–89	Vinson Smith1988	Ralph Heck 1966-68
Brian Saxton 1997	Ken Tippins1990–95	Roy Schmidt1969
Dallas Neil2000	Craig Sauer	Jim Miller 1971–72
	Matt Stewart 2001–04	Ralph Ortega;1975-78
50	Jordan Beck	Tony Daykin1979–81
Jorny Jones 1966	Travis Williams	Dave Levenick 1983-84
Jerry Jones1966 Greg Brezina 1968–69, 1971–79	Akeem Dent	Wayne Radloff 1986–88
Buddy Curry1980–87	Nate Stupar	Mike Ruether 1990–93
Ron George 1993–96	Justin Durant2015	Nate Miller1995–97
Eddie Sutter 1997	Josh Keyes2016	Whit Marshall1999
Lamont Green 1999	Jordan Trip	Chris Bordano2000
Corey Atkins2000	Bruce Irvin	Antony Jordan 2000–01
Artie Ulmer 2001–04	Ahmad Thomas 2019	John Thierry2002
Edgerton Hartwell 2005-06		Twan Russell2003 Eric Johnson2004
Marcus Wilkins2007	53	John Abraham2004
Curtis Lofton 2008-11	Frank Marchlewski 1966-68	Paul Worrilow
Osi Umenyiora 2013-14	Phil Sobocinski	Bruce Carter
O'Brien Schofield2015	John Matlock 1970–71	Austin Larkin
Brooks Reed 2016-18	Paul Ryczek1974–79	Steven Means2020
John Cominsky2019-20	Neal Musser1981–83	
	Thomas Benson 1984-85	56
51	Doug Barnett 1987	Joe Cerne
Bob Whitlow1966	Dwayne Gordon1993-94	Dennis Havig
Andy Bowling1967	Jamal Fountaine 1997	Guy Roberts
Ted Cottrell	Mark Simoneau 2000-02	Ron McCartney 1977–79
Duane Benson 1972–73	Keith Newman2003	Al Richardson 1980–85
Dick Palmer 1974	John Leake2005-06	Joe Costello 1986-88
Jim Cope	Tony Taylor2007	Darion Conner 1990-93
Andy Spiva	Mike Peterson2009-12	Chris Doleman1994-95
Brian Cabral	Omar Gaither	Keith Brooking 1998-08
Rich Dixon1983	Prince Shembo	Brooks Reed2015
Jeff Jackson 1984–85	LaRoy Reynolds 2016-17	Sean Weatherspoon2010-14,16
Reggie Wilkes1986–87	Jermaine Grace2018	Jermaine Grace 2017
Marcus Cotton 1988–90	Jernaine Grace 1111111112010	Steven Means 2018-19
Howard Dinkins1993	54	Dante Fowler Jr2020
Jim Ritcher1994–95	Dah Candara 1067	
David Brandon1996-97	Bob Sanders	57
Jeff Kelly1999–2002	Fulton Kuykendall 1975–84	Bill Jobko1966
Karon Riley 2002–03	Joel Williams1979–82, 1986–89	Dick Absher 1967–68
Demorrio Williams 2004-07	Robert Lyles	Jeff Van Note 1969–86
Tony Gilbert 2008-09	Jesse Solomon1992–93	Clay Matthews1994–96
Robert James 2008, 2011-12	Ruffin Hamliton 1997–99	
Marquis Spruill2014	Chris Draft2000-04	58
Philip Wheeler	Antoine Cash2005	Don Hansen 1969–75
Alex Mack	Artie Ulmer	Jim Weatherley1976
52	Brandon Jamison2006	Rick Kay 1977
	Stephen Nicholas 2007-13	Steve Stewart
Marion Rushing 1966–68	Tyler Starr	David Frye
Ron Acks1968–71	Nathan Stupar 2015	Jessie Tuggle1987–00

59	Jeff Kiewel	Willie Wright
Jim Ferguson	Roberto Garza 2001–04	67
Dena Halverson1970	Justin Blalock 2007-14	Dan Grimm 1966–68
Rudy Kuchenberg	Ben Garland 2015-18	Malcolm Snider 1969–71
Noel Jenke	Chris Lindstrom2019-20	Walt Brett
Lonnie Warwick 1973–74		Eric Sanders1981–86
Carl Russ 1975	64	Mark Mraz 1987
Robert Pennywell 1977–80	Tom Harmon1967	Paul Oswald
Paul Davis1981–82	Andy Maurer1970-73	Moe Gardner 1991–96
John Rade	Pat Howell1979-83	Adam Schreiber1997–98
Lorenzo Styles 1995-96	Joe Pellegrini 1984–86	Wes Shivers2000
Ben Talley	Jamie Dukes	Michael Moore2003-04
John Holecek2002	Jeff Pahukoa 1995–96	David Patterson2007
Sam Rogers2003	Bob Hallen1998–2001	Ben Wilkerson
Jamie Duncan2004	Martin Bibla 2002–04	Rob Bruggeman
Michael Boley2005–08	P.J. Alexander2006 Pat McCoy2007-08	Adam Replogle 2013-14
Spencer Adkins 2009-11	Jonathan Scott	Andy Levitre 2015-18
Joplo Bartu	Sean Harlow	68
LeRoy Reynolds2020	Seatt Harlow	
Lendy neyflolds2020	65	Bobby Richards1966–67
60		Dave Hettema
	Lou Kirouac	Frank Gallagher
Tommy Nobis	Jack Kupp	Larry Bailey
61	Bob Breitenstein	R.C. Thielemann1975–76
	Lynn Gotshalk	Dennis Harrison1986–87
Bill Sandeman 1967–73	Don Smith1979–84	John Hunter
Chuck Correal1979-80	Lawrence Pillars	Mel Agee1992–95
John Brooks	Guy Bingham 1989–91	Calvin Collins 1997–00
Anthony Redmon2000	Roman Fortin1993–97	Wayne Gandy2008
Ellis Johnson	Greg Bishop 1999	PhillipKeith Manley2012
Doug Datish2007	Matt O'Neal2000	Gabe Carimi
Joe Hawley	Kynan Forney2001-07	Mike Person 2015-16
Matt Hennessy2020	Jeremy Trueblood 2013	Austin Pasztor 2017
acc	Chris Chester	Jamon Brown 2019
62	Brandon Fusco2018	
Gary Roberts1970	Justin McCray2020	69
John Bramlett1971	66	Mike Lewis 1971–79
Brent Adams1975–78		Dan Benish 1983-86
Robert Jackson1982	Jim Simon	Houston Hoover1988–92
Brett Miller 1983–88	John Small	Thomas Williams1994
Keith Alex 1993	Ted Fritsch	Gene Williams
Dave Richards1994-95	Warren Bryant1978-83 Chuck Thomas1985	Ben Claxton
Todd McClure1999-12	Billy Hinson1986	Harland Gunn
James Stone 2014-15	Joe Sims 1991	Zane Beadles
	Lincoln Kennedy1993–94	24.10 20441032010
63	Michael Thompson 2000–02	70
Jim Wilson 1967	Michael Saffer2003	
Bo Wood 1967	Austin King2004-06	Rich Marshall
Dick Enderle1969-71	Terrance Pennington2007	Kenny Vineyard1967–69
Nick Bebout 1973–75	Brett Romberg 2009, 2011	Ron Lee
Gregg Kindle1976	Peter Konz 2012-14	Mike Chapman1984
Mike Zele1979–83	Gino Gradkowski2015	Willard Goff1985

Reggie Redding 1991	Ryan Schraeder2013-18	77
Bob Whitfield 1992–03	Matt Gono2019-20	Chuck Sieminski1966-67
Frank Omiyale2005-06		Bruce Bosley1969
D'Anthony Batiste 2007	74	Rosie Manning1972–75
Jake Matthews 2014-20	Karl Rubke1966-67	Ron East
	Art Strahan 1968	Edgar Fields 1977-80
71	Bill Sabatino 1969	Doug Rodgers 1982
Joe Szczecko 1966-68	Jim Sullivan1970	Rick Bryan1984-92
John Zook	Mike Tilleman1973-76	Matt Willig1997
Steve George 1976	Wilson Faumuina 1977–81	Pellom McDaniels 1999-00
Marv Montgomery 1978	Mike Pitts 1983–86	Ronald Flemons2002
Mike Perko	Chuck Herman1980	Tyson Clabo2006-12
Dan Dufour	John Scully1981–88, 1990	Sean Locklear2013
Glen Howe	Robbie Tobeck1993–99	Ra'Shede Hageman 2014-16
Chris Hinton	Tory Epps	Matt Gono
Scott Adams 1997	Jeff Zgonina1996 Ephraim Salaam1998–2001	James Carpenter 2019-20
Travis Claridge	Todd Weiner 2002–08	70
Darrell Shropshire 2005–06	Will Svitek2009-12	78
Kurt Quarterman2007	Terren Jones	Rich Koeper1966
Kroy Biermann	Reid Fragel2014	Jerry Shay 1968-69
Wes Schweitzer 2017-19	Joey Mbu	Greg Marx1973
Willie Beavers2020	Ty Sambrailo 2017-19	Roy Hilton
	.,	Bill Windauer
72	75	Mike Kenn1978–94
Don Talbert 1966–68	Ed Cook1966-67	79
Greg Lens 1970–71	George Kunz1969–74	
Jim Bailey1976-78	Jeff Merrow	Carlton Dabney
Matthew Teague 1981	Roy Harris 1984-85	Cleo Walker
Andrew Provence	Tony Casillas 1986-90	Chuck Walker 1971–75
Oliver Barnett1990-92	Chris Hinton	Jeff Yeates1976–84 Bill Fralic1985–91
Mike Zandofsky	Irv Eatman1994	Dave Widell1998
Matt Knutson2003	Lincoln Kennedy1995	Henry Taylor2000
Wayne Gandy2006-07	Shane Dronett	Ronald Flemons2001
Sam Baker2008-14	Rod Coleman 2004–07	Ryan Watson2002
Bryce Harris2015	Simon Fraser2008	Barry Stokes
=0	Garrett Reynolds 2009-13	Renardo Foster2007
73	Jon Asamoah	Mike Johnson 2010-14
Errol Linden 1966-68	Jake Long	Ahtyba Rubin 2017
Randy Winkler 1968	John Wetzel2019-20	Chris Slayton2020
David Cahill1969	JOHN WEIZEH	
Phil McKinnely1976-80	76	80
Mike Simeta		Gary Barnes 1966-67
Gary Burley	Guy Reese1966	Bob Jones
Leonard Mitchell1987–88	Jim Gia Garcia	Todd Snyder 1970-72
Mitch Willis	Mike Gann	Louis Neal1973-74
John Washington	Antone Davis	Karl Farmer1976-77
Dunstan Anderson 1994	Chris Banks 2000–01	Bob Long1980
Ethan Brooks1996	Kevin Shaffer 2002–05	Junior Miller 1980–83
Dave Kadela2001	Quinn Ojinnaka 2006-09	Mike Landrum 1984
Dwayne Morgan2003	Lamar Holmes 2012-14	Andre Rison1990–94
Steve Herndon2004	Tyler Polumbus 2015	Tyrone Brown 1995–96
Harvey Dahl 2007-10	Tom Compton2016	Tony Martin
Kirk Chambers 2011	Kaleb McGary2019-20	Chris Calloway1999

Eugene Baker2000	Ricky Sanders1994–95	87
Willie Jackson2002	Tim Dwight 1998-00	Claude Humphrey 68-74, 76-78
Terrence Edwards2003	Alge Crumpler	Russ Mikeska1979–83
Eric Beverly2004-06	Harry Douglas 2008-14	Cliff Benson 1984–85
Courtney Anderson2007	Jacob Tamme 2015-16	Ron Middleton1986–87
Marty Booker	Russell Gage2018-20	Danzell Lee 1988–89
Kerry Meier 2010-12		Gary Wilkins 1989–90
Levine Toilolo 2013-18	84	James Milling1992
Luke Stocker2019	Vern Burke1966	Bert Emanuel
Laquon Treadwell	Mike Donohoe 1968, 1970–71	Jammi German 1998–00
	Thomas Geredine 1973–74	Kahlil Hill2002
81	Alfred Jenkins1975–83	Damon Gibson2002
Ralph Smith1969	Sylvester Stamps 1984–88	Jimmy Farris 2002–04
Wes Chesson 1971–73	Joey Jones1986	Romby Bryant2005
Gerald Tinker 1974–75	James Milling	Ashley Lelie
Bob Adams1976	Darryl Spencer1994	Joe Horn
Dennis Pearson1978-79	Freddie Scott 1996	Justin Peelle
Billy Johnson1982–87	Mercury Hayes 1997	Tommy Gallarda2012
Michael Haynes 1988-93	Rod Monroe	Jaeden Graham2018-20
Terance Mathis1994-01	Shawn Jefferson2000-02	
Trevor Gaylor2002	Roddy White 2005-15	88
Peerless Price2003-04		
Adam Jennings 2006-08	85	Sam Williams
Marcus Pollard2008	Billy Martin 1966–67	Glen Condren1969–72
Michael Palmer 2010-12	Paul Flatley	Henry Childs
Tony Moeaki 2015	Ray Poage1971	Greg McCrary
Austin Hooper 2016-19	Alfred Jackson1978–84	Lewis Gilbert
Hayden Hurst2020	Anthony Allen 1985–86	Keith Krepfle1982
	Lew Barnes1988	Arthur Cox1983–87
82	Shawn Collins 1989–90	Alex Higdon1988
Bob Sherlag 1966	Drew Hill	Troy Sadowski1990
Bob Lee	David Mims 1994	Harper Le Bel1992–96
Ken Burrow1971–75	Roell Preston 1995–96	O.J. Santiago1997–99
Billy Ryckman1977-79	Brian Kozlowski1997-03	Quentin McCord 2002-03
Stacey Bailey1982-90	Dwayne Blakley2004-08	John Lewis2003
Jason Phillips1991–93	Jason Rader 2008-09	Martrez Milner 2007-08
Leonard Harris1994	Andrew Szczerba2013	Tony Gonzalez2009-13
Michael Haynes 1997	Kyle Miller 2014	Luke Stocker2020
Ronnie Harris 1998–99	Leonard Hankerson 2015	
Mareno Philyaw2000	Eric Saubert 2017-18	89
Darrin Chiaverini2002		Hugh McInnis1966
LaTarence Dunbar2003	86	Rich Cas1968
Jerome Pathon2005	Tommy Tolleson1966	Randy Marshall 1970–71
Joe Zelenka 2009-11	Jim Mitchell1969–79	Wallace Francis 1975–81
Mickey Shuler2015	Mike Smith	Willie Curran1982–84
Joshua Perkins 2016	Ben Young1983	Charlie Brown1985–87
Logan Paulsen2018	Perry Tuttle1984	Jessie Hester 1988 89
	Floyd Dixon1986–91	George Thomas1990–91
83	Mitch Lyons 1993–96	J.J. Birden 1995–96
Tom Hutchinson1966	Ed Smith	Todd Kinchen 1997–98
Larry Mialik 1972–74	Bryan Still 1999	Reggie Kelly
James Wright1978-79	Brian Finneran 2000-10	Sean Brewer2003
Floyd Hodge1982–84	Chase Coffman 2012-13	Dez White 2004-05
Aubrey Matthews 1986–88	Bear Pascoe	Ben Hartsock2008
Tony Jones1992	D.J. Tialavea2016	Keith Zinger2009

Reggie Kelly 2011 Bernard Reedy 2014 Alex Gray 2018 Jared Pinkney 2020	Shawn Swayda .1998-01 Sam Rogers .2002 Raymond House .2003 Junior Glymph .2004-05 Tim Anderson .2007 Thomas Johnson .2009-10	Antwan Lake
Chuck Smith .1992–99 Ron Moore .2001 Will Overstreet 2002–03 Grady Jackson 2006-08 Lawrence Sidbury 2009-12 Stansly Maponga 2013-14 Derrick Shelby 2016-18	Ray Edwards. 2011 Malliciah Goodman. 2013-15 Dwight Freeney. 2016 Taniela Tupou. 2017 Allen Bailey. 2019-20	97 Jumpy Geathers .1993–98 Cornelius Bennett .1996–98 Patrick Kerney .1999–06 Trey Lewis .2007-10 Carlton Powell .201 Grady Jarrett .2015-20
8a'Shede Hageman 2019 Marlon Davidson 2020 91 Aaron Brown 1986–87 John Burrough 1995–98 Ben Huff 1999 Brady Smith 2000–05 Paul Carrington 2006 Corey Peters 2010–14 Courtney Upshaw 2016-17 Jacob Tuioti-Mariner 2019-20	Charles Martin .1988 Henri Crockett .1997-01 James Cotton .2003 Chad Lavalais .2004-05 Josh Mallard .2006 Kindal Moorehead .2008 Peria Jerry .2009-13 Jonathan Massaquoi .2014 Tyson Jackson .2015-16 Joe Vellano .2017 Deadrin Senat .2018-20	98 Greg Brown. 1987-88 Travis Hall 1995-04 Ike Reese 2005-06 Jamaal Anderson 2007-10 Cliff Matthews 2011-14,16 Takk McKinley. 2017-20 99 Tim Green 1986-93 Darryl Talley 1995
Ronnie Washington	95 Michael Reid .1987–92 Pierce Holt .1993–95 Esera Tuaolo .1998 Ed Jasper .1999–2004 Jonathan Babineaux .2005–16 Jack Crawford .2017-19 96 Johnnie Taylor .1984–86 Rich Kraynak .1987 Reggie Camp .1988	Nathan Davis 1997 Chuck Wiley 2000–02 Demetrin Veal. 2003 Khaleed Vaughn 2004 Tommy Jackson 2006 Derrick Jones 2007 Jason Jefferson 2008 Vance Walker 2009–12 Tyson Jackson. 2014 Terrell McClain 2018 Adrian Clayborn 2015–17, 19
Justin Zimmer 2018 Michael Bennett 2019 Charles Harris 2020 93 1000 01	Todd Kelly 1996 Dan Sharp 1987 Gary Wilkins 1988–89 Anthony Pleasant 1997 Antonio Edwards 1998	

Chris White2000

Aundray Bruce1988-91

Dan Owens1996-97

1966		3.	Choice traded to Chicago
1.	Tommy Nobis, LB (1) Texas	4.	Choice traded to St. Louis
	Randy Johnson, QB (15) Texas A&I	5.	Choice traded to Washington
2.	Nick Rassas, S	6.	Jim Hagle, RBSo. Methodist
	Jerry Jones, T Bowling Green		Joe Wynns, CB-S S. Carolina State
3.	Mike Dennis, RB Mississippi		(from Pittsburgh)
J.	Phil Sheridan, TE		Rick Eber, WR Tulsa (from Bal.)
4.	Ken Reaves, CB	7.	Choice traded to Minnesota
4.	Bill Asbury, RBKent State	8.	Ray Jeffords, TEGeorgia
_	Bill Wolski, RB	9.	Henry Holland, C
5.		10.	Mike Tomasini, DT Colorado State
	Martin Kahn, T	11.	Greg Brezina, LB Houston
6.	Charlie Casey, WR	12.	A.J. Vaughan, RBWayne State
7.	Bill Johnson, RBSuwanee	13.	Bill Harris, RBColorado
8.	Bill Goss, LBTulane	14.	Joe Polk, RB Livingstone, N.C.
9.	Bob Sanders, C N. Texas State	15.	Don Bean, WR Houston
10.	Mike Bender, GArkansas	16.	Roy Hall, TSan Jose State
11.	Steve Sloan, QB Alabama	17.	Jim Schmidt, CB-SSan Francisco
12.	Ken Hollister, T		
13.	Bob Collins, T South Carolina	1969	
14.	Steve Ecker, PShippensburg St.	.565	
15.	Tommy Tolleson, WR Alabama	1.	George Kunz, T (2) Notre Dame
16.	Jim Vining, G Rice	2.	Paul Gipson, RB Houston
17.	Lurley Archambeau, C Toledo	3.	Malcolm Snider, G Stanford
18.	Doug Korver, C State Col. of Iowa		Jon Sandstrom, G Oregon State
19.	Walt Mainer, CB-S Xavier		(from N.Y. Giants through Los Angeles)
20.	Bob Riggle, SPenn. State	4.	Jim Mitchell, TE Prairie View
			Dicky Lyons, RBKentucky
1967			(from Balt)
	Obside the deal to Con Francisco	5.	Choice traded to Minnesota
1.	Choice traded to San Francisco		Tony Pleviak, DT Illinois
2. 3.	Leo Carroll, DE (31) San Diego State		(from Dallas through Baltimore)
	Jimmy Jordan, RB	6.	Choice traded to Los Angeles
4.	Choice traded to Cleveland		Wally Oyler, CB-SLouisville
5.	Bill Delaney, TE Amer. Internat'l.		(from Det.)
_	Randy Matson, DETX. A&M (from S.F)	7.	Dick Enderle, GMinnesota
6.	Choice traded to Baltimore		Ted Cottrell, LB Delaw. Valley
	Gene Snipes, WR Elizabeth City		(from Det)
	(from Los Angeles)	8.	Jim Callahan, WR Temple
	Martine Bercher, CB-S Arkansa	9.	Choice traded to Baltimore
	(from Baltimore)	10.	Jeff Stanciel, RBMiss. Valley
7.	Corey Colehour, QBNorth Dakota	11.	Jeff Van Note, CKentucky
8.	Choice traded to Washington	12.	Denver Samples, DE Texas-El Paso
9.	Bob Moten, WRBishop, Tex.	13.	Harry Carpenter, GTennessee State
10.	Dick Schafroth, Tlowa	14.	Billy Hunt, CB-S
11.	John Walker, LBJackson State	15.	Jim Weatherford, S Tennessee
12.	Bill Gentry, LBNorth Carolina St.	16.	Ed Hughes, RBTexas Southern
13.	Sandor Szabo, K	17.	Paul Williams, WR
14.	Tom Bryan, RBAuburn	15.	Oscar Jenkins, CBVirginia Union
15.	Al Nicholas, RBSacramento State	16.	Larry Butler, LB Stanford
16.	Larry Chester, CB-SAllen	17.	Bill Holland, RB So. California
17.	Bill Buckner, QB Delta State		GGGGGGGGGGGGGGGGGGGGGGGGGGGGGGGGG
1968		1970	
		1.	John Small, LB (12)Citadel
1.	Claude Humphrey, DE (3)Tenn. St.	2.	Art Malone, RBArizona State
2.	Carlton Dabney, DTMorgan State	3.	Andy Maurer, G Oregon
	John Wright, WR		Todd Synder, WROhio
	(from Green Bay through Los Angeles)		(from NYG)

4.	Paul Reed, TJohnson C. Smith		Roosevelt Manning, DTN.E. Okla.
	(from PHI)	3.	Les Goodman, RB
	Choice traded to St. Louis	4.	Andy Howard, DTGrambling
5.	Bruce Van Ness, RBRutgers	5.	Bill Taylor, RB Mich. (from Buff)
	(from Philadelphia through N.Y. Giants)		Ralph Cindrich, LB Pittsburgh
	Ken Mendenhall, COklahoma	6.	Mike Perfetti, P-SMinnesota
6.	Mack Herron, RB Kansas State		(from New England through N.Y. Giants)
	Jade Butcher, WR	6.	Fred Riley, WRIdaho
	(from Wash)		(choice reacquired from New Orleans)
	Randy Marshall, DE Linfield (from LA)	7.	Lance Moon, RBWisconsin
7.	Choice traded to Los Angeles	8.	Hank Brandon, RB Southern U.
	Gary Orcutt, WR S. Cal. (from NYG)	9.	Ray Easterling, SRichmond
8.	Larry Brewer, TE	10.	Choice traded to St. Louis
	Louisiana Tech	11.	Jack Phillips, WRGrambling
	(from NYG)	12.	Larry Mialik, TEWisconsin
	Seth Miller, S Arizona State	13.	Henry Sovio, TE
9.	Roy Robinson, CB-S Montana	14.	Tom Chandler, LBMinnesota
10.	Jim Hatcher, CB-S	15.	Oscar Jenkins, CBVirginia Union
11.	Mike Brunson, WR-RBArizona State	16.	Larry Butler, LB Stanford
12.	Lonnie Holton, RB	17.	Bill Holland, RB So. California
13.	Rick Stepanek, DTlowa		
14.	Chuck Wald, WR No. Dakota State	1973	
15.	Keith Mauney, CB-S Princeton		
16.	Steve Parnell, WR Massachusetts	1.	Choice traded to Houston
17.	Bill Bell, K	2.	Greg Marx, DT (39)Notre Dame
		3.	Choice traded to San Diego through Oakland
1971		4.	Thomas Geredine, WR N.E. Mo. State
		5.	Choice traded to Washington
1.	Joe Profit, RB (7)	6.	Nick Bebout, T
2.	Ken Burrow, WR San Diego State	7.	George Campbell, CB lowa St.
3.	Leo Hart, QBDuke	8.	Tom Reed, GArkansas
4.	Mike Potchad, DT Pittsburg State	9.	Russ Ingram, CTex. Tech
5.	Ray Jarvis, WRNorfolk State	10.	Nick Mike-Mayer, K
6.	Tom Hayes, CB San Diego State	11.	Byron Buelow, DB LaCrosse, Wis.
	Ray Brown, S West Texas St.	12.	Mike Samples, DT
_	(from NYG)	13.	Chris Stecher, T Claremont-Mud.
7.	Wes Chesson, WRDuke		14 John Madeya,
8.	Dennis Havig, G		QBLouisville
9.	Alvin Griffin, WRTuskegee	15.	Tom Gage, DB Lamar Tech
10.	Faddie Tillman, DEBoise State	16.	Rufus Ferguson, RBWisconsin
11.	Larry Shears, CB-S Lincoln, Mo.	17.	Jim Hodge, WRArkansas
12.	Ronny Lowe, WR Fort Valley State		
13.	Dan Crooks, CB-SWisconsin	1974	
14.	Deryl Comer, TE Texas	1.	Traded choice and quarterback Bob Berry
15.	Wallace Clark, RBAuburn		to Minnesota for veterans Bob Lee, a
16.	Lindsey James, RB/TESan Diego St.		quarterback, and linebacker Lonnie Warwick.
17.	Willie Martin, RBJohnson C. Smith	2.	Gerald Tinker, WR (44) Kent State
		3.	Kim McQuilken, QB Lehigh
1972			Maurice Spencer, DBN. Carolin Cen.
1.	Clarence Ellis, S (15)Notre Dame	4.	Vince Kendrick, RBFlorida
2.	Pat Sullivan, QBAuburn	5.	Henry Childs, TE Kansas State
	(from Philadelphia through Detroit)		Monroe Eley, RB Ariz. State
	Steve Okoniewski, T Montana	6.	Doyle Orange, RBSouthern Miss.
	(from Det.)	7.	James Coode, TMichigan

8.	Choice to Green Bay through New Orleans	4.	Allan Leavitt, KS Georgia
9.	Larry Bailey, DTPacific	5.	Shelton Diggs, WRSo. California
10.	Paul Ryczek, C Virginia	6.	Keith Jenkins, DBCincinnati
11.	Eddie Wilson, WR Albany State	7.	No selection
12.	Vic Koegel, LB Ohio State	8.	Walter Packer, WR Mississippi State
13.	Ralph Powell, RB Nebraska	9.	John Maxwell, T Boston College
14.	John Givens, GVillanova		Robert Speer, DE Arkansas State
15.	Willie Jones, WR lowa State	10.	Billy Ryckman, WR Louisiana Tech
16.	Sylvester McGee, RBRhode Island	11.	Dave Farmer, RBSouthern Cal.
17.	Al Davis, G/TBoise State	12.	Don Parrish, DEPittsburgh
1975		1978	
1.	Steve Bartkowski, QB (1)	1.	Mike Kenn, T (13)Michigan
2.	Ralph Ortega, LB	2.	Steve Stewart, LBMinnesota
3.	Woody Thompson, RBMiami	3.	Stan Waldemore, G
3. 4.	John Nessel, GPenn. State	3. 4.	Brian Cabral, LB
	Greg McCrary, TEClark		Dennis Pearson, WR
5.	0 ,	5.	
6.	Fulton Kuykendall, LBUCLA	6.	Rodney Parker, WRTennessee St.
_	Doug Payton, G	7.	Alfred Jackson, WRTexas
7.	Mike Esposito, RBBoston College	_	James Wright, TE Texas Christian
8.	Brent Adams, T	8.	David Adkins, LB Ohio St.
9.	Brad Davis, RBLSU		David Williams, DBTennMartin
10.	Marshall Mills, WR West Virginia	9.	Tom Pridemore, DB West Virginia
11.	Jeff Merrow, DT West Virginia	10.	Ricky Patton, RB Jackson St.
12.	Alonza Pickett, TTexas Southern		Ray Strong, RB Nev. Las Vegas
13.	Cart Russ, LBMichigan	11.	Milton "Scooter" Reed, DBBaylor
14.	Steve Robinson, DT	12.	Daria Butler, LB Oklahoma St.
15.	Jimmy Robinson, WRGeorgia Tech		
16.	Steve Knutson, G Southern Cal.	1979	
16. 17.	Steve Knutson, G	1979 1.	Don Smith, DE (17)Miami
17.			
		1.	Don Smith, DE (17) Miami Pat Howell, G Southern Cal. James Mayberry, RB Colorado
17.		1. 2.	Pat Howell, GSouthern Cal.
17. 1976	Mitch Anderson, QBNorthwestern	1. 2.	Pat Howell, GSouthern Cal. James Mayberry, RBColorado
17. 1976 1.	Mitch Anderson, QBNorthwestern Bubba Bean, RB (9)Texas A&M	1. 2. 3.	Pat Howell, G
17. 1976 1. 2.	Mitch Anderson, QB	1. 2. 3.	Pat Howell, G
17. 1976 1. 2. 3.	Mitch Anderson, QB	1. 2. 3.	Pat Howell, G Southern Cal. James Mayberry, RB Colorado William Andrews, RB Auburn Lynn Cain, RB Southern Cal. Charles Johnson, DB Grambling
17. 1976 1. 2. 3. 4.	Mitch Anderson, QB	1. 2. 3. 4.	Pat Howell, G. Southern Cal. James Mayberry, RB. Colorado William Andrews, RB .Auburn Lynn Cain, RB .Southern Cal. Charles Johnson, DB .Grambling Mike Zele, DT .Kent State
17. 1976 1. 2. 3. 4. 5.	Mitch Anderson, QB	1. 2. 3. 4. 5.	Pat Howell, G. Southern Cal. James Mayberry, RB. Colorado William Andrews, RB Auburn Lynn Cain, RB Southern Cal. Charles Johnson, DB Grambling Mike Zele, DT Kent State Mike Moroski, QB Cal-Davis
17. 1976 1. 2. 3. 4. 5. 6.	Bubba Bean, RB (9)	1. 2. 3. 4. 5. 6. 7.	Pat Howell, G. Southern Cal. James Mayberry, RB
17. 1976 1. 2. 3. 4. 5. 6. 7.	Bubba Bean, RB (9) Texas A&M Sonny Collins, RB Kentucky Dave Scott, T Kansas Walt Brett, DE Montana Traded to Minnesota Stan Varner, DT Brigham Young Karl Farmer, WR Pittsburgh Frank Reed, DB Washington	1. 2. 3. 4. 5. 6. 7. 8.	Pat Howell, G. Southern Cal. James Mayberry, RB
17. 1976 1. 2. 3. 4. 5. 6. 7. 8.	Bubba Bean, RB (9)	1. 2. 3. 4. 5. 6. 7. 8. 9.	Pat Howell, G. Southern Cal. James Mayberry, RB
17. 1976 1. 2. 3. 4. 5. 6. 7. 8. 9. 10.	Mitch Anderson, QB	1. 2. 3. 4. 5. 6. 7. 8. 9. 10.	Pat Howell, G. Southern Cal. James Mayberry, RB
17. 1976 1. 2. 3. 4. 5. 6. 7. 8. 9. 10.	Mitch Anderson, QB	1. 2. 3. 4. 5. 6. 7. 8. 9.	Pat Howell, G. Southern Cal. James Mayberry, RB
17. 1976 1. 2. 3. 4. 5. 6. 7. 8. 9. 10. 11.	Mitch Anderson, QB	1. 2. 3. 4. 5. 6. 7. 8. 9. 10. 11. 12.	Pat Howell, G. Southern Cal. James Mayberry, RB
17. 1976 1. 2. 3. 4. 5. 6. 7. 8. 9. 10. 11. 12. 13.	Mitch Anderson, QB	1. 2. 3. 4. 5. 6. 7. 8. 9. 10. 11. 12.	Pat Howell, G. Southern Cal. James Mayberry, RB. Colorado William Andrews, RB Auburn Lynn Cain, RB Southern Cal. Charles Johnson, DB Grambling Mike Zele, DT. Kent State Mike Moroski, QB Cal-Davis Roger Westlund, T Washington Keith Miller, LB NE Oklahoma Dave Parkin, DB Utah State Bruce Beekley, LB. Oregon Bill Leer, C. Colorado St. Stuart Walker, LB Colorado
17. 1976 1. 2. 3. 4. 5. 6. 7. 8. 9. 10. 11. 12. 13.	Bubba Bean, RB (9) Texas A&M Sonny Collins, RB Kentucky Dave Scott, T Kansas Walt Brett, DE Montana Traded to Minnesota Stan Varner, DT Brigham Young Karl Farmer, WR Pittsburgh Frank Reed, DB Washington Phil McKinnely, T UCLA No Selection Chuck Brislin, T Mississippi State Pat Bolton, K Montana State Mike Williams, T Florida Mark Husfloen, DE Washington St.	1. 2. 3. 4. 5. 6. 7. 8. 9. 10. 11. 12.	Pat Howell, G. Southern Cal. James Mayberry, RB. Colorado William Andrews, RB Auburn Lynn Cain, RB Southern Cal. Charles Johnson, DB Grambling Mike Zele, DT Kent State Mike Moroski, QB Cal-Davis Roger Westlund, T Washington Keith Miller, LB NE Oklahoma Dave Parkin, DB Utah State Bruce Beekley, LB Oregon Bill Leer, C Colorado St. Stuart Walker, LB Colorado
17. 1976 1. 2. 3. 4. 5. 6. 7. 8. 9. 10. 11. 12. 13. 14.	Bubba Bean, RB (9) Texas A&M Sonny Collins, RB Kentucky Dave Scott, T Kansas Walt Brett, DE Montana Traded to Minnesota Stan Varner, DT Brigham Young Karl Farmer, WR Pittsburgh Frank Reed, DB Washington Phil McKinnely, T UCLA No Selection Chuck Brislin, T Mississippi State Pat Bolton, K Montana State Mike Williams, T Florida Mark Husfloen, DE Washington St. Ron Olson, DB Washington	1. 2. 3. 4. 5. 6. 7. 8. 9. 10. 11. 12. 1980 1. 2.	Pat Howell, G. Southern Cal. James Mayberry, RB. Colorado William Andrews, RB Auburn Lynn Cain, RB Southern Cal. Charles Johnson, DB Grambling Mike Zele, DT Kent State Mike Moroski, QB Cal-Davis Roger Westlund, T Washington Keith Miller, LB NE Oklahoma Dave Parkin, DB Utah State Bruce Beekley, LB Oregon Bill Leer, C Colorado St. Stuart Walker, LB Colorado Junior Miller, TE (7) Nebraska Buddy Curry, LB North Carolina
17. 1976 1. 2. 3. 4. 5. 6. 7. 8. 9. 10. 11. 12. 13. 14. 15. 16.	Mitch Anderson, QB	1. 2. 3. 4. 5. 6. 7. 8. 9. 10. 11. 12. 1980 1. 2. 3.	Pat Howell, G. Southern Cal. James Mayberry, RB. Colorado William Andrews, RB Auburn Lynn Cain, RB Southern Cal. Charles Johnson, DB Grambling Mike Zele, DT Kent State Mike Moroski, QB Cal-Davis Roger Westlund, T Washington Keith Miller, LB NE Oklahoma Dave Parkin, DB Utah State Bruce Beekley, LB Oregon Bill Leer, C Colorado St. Stuart Walker, LB Colorado Junior Miller, TE (7) Nebraska Buddy Curry, LB North Carolina Earl Jones, CB Norfolk State
17. 1976 1. 2. 3. 4. 5. 6. 7. 8. 9. 10. 11. 12. 13. 14.	Bubba Bean, RB (9) Texas A&M Sonny Collins, RB Kentucky Dave Scott, T Kansas Walt Brett, DE Montana Traded to Minnesota Stan Varner, DT Brigham Young Karl Farmer, WR Pittsburgh Frank Reed, DB Washington Phil McKinnely, T UCLA No Selection Chuck Brislin, T Mississippi State Pat Bolton, K Montana State Mike Williams, T Florida Mark Husfloen, DE Washington St. Ron Olson, DB Washington	1. 2. 3. 4. 5. 6. 7. 8. 9. 10. 11. 12. 1980 1. 2.	Pat Howell, G. Southern Cal. James Mayberry, RB. Colorado William Andrews, RB Auburn Lynn Cain, RB Grambling Mike Zele, DT Kent State Mike Moroski, QB Cal-Davis Roger Westlund, T Washington Keith Miller, LB NE Oklahoma Dave Parkin, DB Utah State Bruce Beekley, LB Oregon Bill Leer, C Colorado St. Stuart Walker, LB North Carolina Earl Jones, CB Norfolk State Jun Laughlin, LB Norfolk State Jim Laughlin, LB Ohio State
17. 1976 1. 2. 3. 4. 5. 6. 7. 8. 9. 10. 11. 12. 13. 14. 15. 16. 17.	Mitch Anderson, QB	1. 2. 3. 4. 5. 6. 7. 8. 9. 10. 11. 12. 1980 1. 2. 3.	Pat Howell, G. Southern Cal. James Mayberry, RB. Colorado William Andrews, RB Auburn Lynn Cain, RB Southern Cal. Charles Johnson, DB Grambling Mike Zele, DT. Kent State Mike Moroski, QB. Cal-Davis Roger Westlund, T Washington Keith Miller, LB NE Oklahoma Dave Parkin, DB Utah State Bruce Beekley, LB. Oregon Bill Leer, C. Colorado St. Stuart Walker, LB North Carolina Junior Miller, TE (7) Nebraska Buddy Curry, LB North Carolina Earl Jones, CB Norfolk State Jim Laughlin, LB Ohio State LM. Hipp, RB. Nebraska
17. 1976 1. 2. 3. 4. 5. 6. 7. 8. 9. 10. 11. 12. 13. 14. 15. 16.	Mitch Anderson, QB	1. 2. 3. 4. 5. 6. 7. 8. 9. 10. 11. 12. 1980 1. 2. 3.	Pat Howell, G. Southern Cal. James Mayberry, RB. Colorado William Andrews, RB Auburn Lynn Cain, RB Grambling Mike Zele, DT Kent State Mike Moroski, QB Cal-Davis Roger Westlund, T Washington Keith Miller, LB NE Oklahoma Dave Parkin, DB Utah State Bruce Beekley, LB Oregon Bill Leer, C Colorado St. Stuart Walker, LB North Carolina Earl Jones, CB Norfolk State Jun Laughlin, LB Norfolk State Jim Laughlin, LB Ohio State
17. 1976 1. 2. 3. 4. 5. 6. 7. 8. 9. 10. 11. 12. 13. 14. 15. 16. 17.	Bubba Bean, RB (9) Texas A&M Sonny Collins, RB Kentucky Dave Scott, T Kansas Walt Brett, DE Montana Traded to Minnesota Stan Varner, DT Brigham Young Karl Farmer, WR Pittsburgh Frank Reed, DB Washington Phil McKinnely, T UCLA No Selection Chuck Brislin, T Mississippi State Pat Bolton, K Montana State Mike Williams, T Florida Mark Husfloen, DE Washington St. Ron Olson, DB Washington Pat Curto, LB Ohio State Tony Green, DB Texas Tech Warren Byrant, T (6) Kentucky	1. 2. 3. 4. 5. 6. 7. 8. 9. 10. 11. 12. 1980 1. 2. 3. 4.	Pat Howell, G. Southern Cal. James Mayberry, RB. Colorado William Andrews, RB Auburn Lynn Cain, RB Southern Cal. Charles Johnson, DB Grambling Mike Zele, DT Kent State Mike Moroski, QB Cal-Davis Roger Westlund, T Washington Keith Miller, LB NE Oklahoma Dave Parkin, DB Utah State Bruce Beekley, LB Oregon Bill Leer, C Colorado St. Stuart Walker, LB North Carolina Earl Jones, CB Norfolk State Jim Laughlin, LB Nebraska Bim Laughlin, LB Nebraska Brad Vassar, LB Pacific Kenny Johnson, DB Mississippi State
17. 1976 1. 2. 3. 4. 5. 6. 7. 8. 9. 10. 11. 12. 13. 14. 15. 16. 17.	Bubba Bean, RB (9) Texas A&M Sonny Collins, RB Kentucky Dave Scott, T Kansas Walt Brett, DE Montana Traded to Minnesota Stan Varner, DT Brigham Young Karl Farmer, WR Pittsburgh Frank Reed, DB Washington Phil McKinnely, T UCLA No Selection Chuck Brislin, T Mississippi State Pat Bolton, K Montana State Mike Williams, T Florida Mark Husfloen, DE Washington St. Ron Olson, DB Washington Pat Curto, LB Ohio State Tony Green, DB Texas Tech	1. 2. 3. 4. 5. 6. 7. 8. 9. 10. 11. 12. 1980 1. 2. 3. 4.	Pat Howell, G. Southern Cal. James Mayberry, RB
17. 1976 1. 2. 3. 4. 5. 6. 7. 8. 9. 10. 11. 12. 13. 14. 15. 16. 17.	Bubba Bean, RB (9) Texas A&M Sonny Collins, RB Kentucky Dave Scott, T Kansas Walt Brett, DE Montana Traded to Minnesota Stan Varner, DT Brigham Young Karl Farmer, WR Pittsburgh Frank Reed, DB Washington Phil McKinnely, T UCLA No Selection Chuck Brislin, T Mississippi State Pat Bolton, K Montana State Mike Williams, T Florida Mark Husfloen, DE Washington St. Ron Olson, DB Washington Pat Curto, LB Ohio State Tony Green, DB Texas Tech Warren Byrant, T (6) Kentucky	1. 2. 3. 4. 5. 6. 7. 8. 9. 10. 11. 12. 1980 1. 2. 3. 4. 5.	Pat Howell, G. Southern Cal. James Mayberry, RB. Colorado William Andrews, RB Auburn Lynn Cain, RB Southern Cal. Charles Johnson, DB Grambling Mike Zele, DT Kent State Mike Moroski, QB Cal-Davis Roger Westlund, T Washington Keith Miller, LB NE Oklahoma Dave Parkin, DB Utah State Bruce Beekley, LB Oregon Bill Leer, C Colorado St. Stuart Walker, LB North Carolina Earl Jones, CB Norfolk State Jim Laughlin, LB Nebraska Bim Laughlin, LB Nebraska Brad Vassar, LB Pacific Kenny Johnson, DB Mississippi State
17. 1976 1. 2. 3. 4. 5. 6. 7. 8. 9. 10. 11. 12. 13. 14. 15. 16. 17.	Bubba Bean, RB (9)	1. 2. 3. 4. 5. 6. 7. 8. 9. 10. 11. 12. 1. 2. 3. 4. 5. 6. 6.	Pat Howell, G. Southern Cal. James Mayberry, RB. Colorado William Andrews, RB Auburn Lynn Cain, RB Southern Cal. Charles Johnson, DB Grambling Mike Zele, DT Kent State Mike Moroski, QB Cal-Davis Roger Westlund, T Washington Keith Miller, LB NE Oklahoma Dave Parkin, DB Utah State Bruce Beekley, LB Oregon Bill Leer, C Colorado St. Stuart Walker, LB North Carolina Earl Jones, CB Norfolk State Jim Laughlin, LB Nohio State Jim Laughlin, LB Nebraska Bird Vassar, LB Pacific Kenny Johnson, DB Mississippi State Mike Davis, DB Colorado Mississippi State Mike Davis, DB Mississippi State Mike Davis, DB Colorado

9.	Glen Keller, C West Texas State		Dan Ralph, DTOregon
10.	Walt Bellamy, DBV.M.I.	7.	Kirk Dodge, LB
11.	Mike Babb, DB Oklahoma	8.	Jeff Jackson, LBAuburn
12.	Quinn Jones, RBTulsa	9,	Glenn Howe, TSouthern Miss.
	Qu 30.100, 112	10.	Derrick Franklin, DBFresno State
1981		11.	Tommy Norman, WR Jackson State
		12.	Don Holmes, WRColorado
1.	Bobby Butler, CB (25) Florida State	12.	Bott Hollines, Wit
2.	Lyman White, LBLouisiana State	SIIDE	PLEMENTAL DRAFT - JUNE 5, 1984
3.	Scott Woerner, DB Georgia		
4.	John Scully, CNotre Dame	1.	Joey Jones, WR (9) Alabama Birm.
5.	Eric Sanders, T Nevada-Reno	2.	Mike McInnis, DTArk-Pine Bluff
6.	Harry Stanback, DT North Carolina	3.	Dennis Woodberry, DB Southern Arkans.
7.	Matthew Teague, DE Prairie View		
8.	Cliff Toney, DC	1985	
9.	Calvin Fance, RBRice	1.	Bill Fralic, T (2)Pittsburgh
10.	Robert Murphy, S Ohio State	2.	Mike Gann, DENotre Dame
11.	Keith Chappelle, WR lowa	3.	Choice traded to Minnesota
12.	Mark McCants, STemple	4.	Emile Harry, WR Stanford
		5.	Choice traded to St. Louis
1982		6.	Reggie Pleasant, CB Clemson
1.	Gerald Riggs, RB (9)Arizona State	7.	Choice traded to Cincinnati
2.	Doug Rogers, DE Stanford	8.	Ashley Lee, S Virginia Tech
3.	Stacey Bailey, WRSan Jose State		Ronnie Washington, LB N.E. Louisiana
4.	Reggie Brown, RB Oregon	9.	Micah Moon, LBNorth Carolina
5.	Von Mansfield, DBWisconsin	10.	Brent Martin, C Stanford
6.	Mike Kelley, QBGeorgia Tech	11.	John Ayres, CB Illinois
7.	David Toloumu, RBHawaii	12.	Ken Whisenhunt, TE Georgia Tech
8.	Ricky Eberhart, DBMorris Brown		
9.	Mike Horan, P Cal StLong Bch.	1986	
10.	Curtis Stowers, LB Mississippi State	1a.	Tony Casillas, NT (2) Oklahoma
11.	Jeff Keller, WRWashington St.	1b.	Tim Green, LB (17) Syracuse
12.	Dave Levenick, LB	2.	Traded to Washington in '85 for LB in '86
		3.	Traded earlier for QB Turk Schonert
1983		4.	Traded to L.A Raiders for Bret Clark, S Nebraska
1.	Mike Pitts, DE (16) Alabama	5.	Traded to Philadelphia for LB Joel Williams
2.	James Britt, DB LSU	6a.	Floyd Dixon, WR Stephen F. Aust.
3.	Andrew Provence, DT South Carolina		6bKeith Williams,
4.	John Harper, LB Southern Illinois		RN Missouri
5.	Brett Miller, T lowa	7.	Traded earlier to Phil. for LB Reggie Wilkes
6.	Anthony Allen, WR Washington	8.	Kevin Hudgens, DTIdaho State
7.	Jeff Turk, DB Boise State	9.	Kevin Starks, TEMinnesota
8.	John Rade, LB Boise State	10.	Tony Baker, RB East Carolina
9.	Traded to Baltimore	11.	Chris Hegg, QB Missouri
10.	Ralph Giacomarro, P Penn State	12.	Steve Griffin, WRPurdue
11.	John Salley, DB Wyoming		
12.	Allama Matthews, TEVanderbilt	1987	
		1.	Chris Miller, QB (12) Oregon
1984		2.	Kenny Flowers, RB
1.	Rick Bryan, DT (9)Oklahoma	3.	Choice traded to Green Bay
2.	Scott Case, SOklahoma	4.	Ralph Van Dyke, T Southern Illinois
	Thomas Benson, LBOklahoma	5.	Mark Mraz, DE Utah State
3.	Rodney McSwain, DB Clemson	6.	Paul Kiser, GWake Forest
4.	Rydell Malancon, LB LSU	7.	Michael Reid, LBWisconsin
5.	Cliff Benson, TEPurdue	8.	Curtis Taliaferro, LB Virginia Tech
6.	Ben Bennett, QBDuke	9.	Terrence Anthony, CB lowa State
			•

10.	Jerry Reese, TE Illinois	6.	Erric Pegram, RB
11.	Elbert Shelley, S Arkansas State	7a.	Brian Mitchell, DB
12.	Larry Emery, RBWisconsin	7b.	Mark Tucker, CUSC
12.	Larry Emery, Nowisconsin	7 D. 8.	Randy Austin, TEUCLA
1000			· ·
1988		9.	Ernie Logan, DE East Carolina
1.	Aundray Bruce, LB (1)	10a.	Walter Sutton, WR S.W. Minnesota
2.	Marcus Cotton, LB Southern Cal.	10b.	Pete Lucas, T Stevens Pt., Wis
3.	Alex Higdon, TE Ohio State	11.	Joe Sims, NT Nebraska
4.	Choice traded to Philadelphia	12.	Bob Christain, RB Northwestern
5.	Charles Dimry, DB NevLas Vegas		
6a.	George Thomas, WR NevLas Vegas	1992	
6b.	Houston Hoover, GJackson State	1a.	Bob Whitfield, OT (8th) Stanford
7.	Michael Haynes, WR	1b.	Tony Smith, RBSo. Mississippi
8.	Phillip Brown, LB	2.	Chuck Smith, DE Tennessee
9.	James Primus, RBUCLA	3.	Howard Dinkins, LBFlorida State
10.	Stan Clayton, T Penn State	4.	Frankie Smith, CB
11.	James Milling, WRMaryland	5.	Choice traded to San Diego
12.	Carter Wiley, S	6.	Terry Ray, SOklahoma
12.	Carter Wiley, 3 Virginia Tech	7.	Tim Paulk, LB
1000			
1989		8a.	Derrick Moore, RB N.E. St. Oklahom.
1a.	Deion Sanders, CB (5)Florida State	8b.	Reggie Dwight, TE Troy State
1b.	Shawn Collins, WR (27) Northern Arizona	9.	Keith Alex, T-GTexas A&M
2.	Ralph Norwood, T Louisiana State	10.	Darryl Hardy, LB Tennessee
3.	Keith Jones, RB Illinois	11.	Robin Jones, DEBaylor
4.	Choice traded to Cincinnati		
5.	Choice traded to LA Raiders	1993	
6.	Troy Sadowski, TEGeorgia	1.	Lincoln Kennedy, G-T (9th) Washington
7.	Undra Johnson, RB	2.	Roger Harper, S Ohio State
8.	Paul Singer, QBWestern Illinois	3.	Harold Alexander, P Appalachian St.
9.	Chris Dunn, LB	4.	Choice traded to Green Bay
10.	Choice traded to Cincinnati	5.	Ron George, LB Stanford
11.	Greg Paterra, RB	6.	Mitch Lyon, TE Michigan State
12.	Tony Bowick, NTU. Tenn./Chatt.	7.	Darnell Walker, CB Oklahoma
	•	8.	Shannon Baker, WRFlorida State
1990			
1.	Steve Broussard, RB (20) Washington St.	1994	
2.	Darion Conner, LBJackson State		Total ad Nie d Diale (74h accepti) Nie 2 Diale
3.	Oliver Barnett, DL	1.	Traded No. 1 Pick (7th overall), No. 3 Pick (83rd overall), and a conditional 1996 Pick
3. 4.			*
	Reggie Redding, T Cal StFullerton	0	(#2) to Indianapolis for QB Jeff George.
5.	Mike Pringle, RB	2.	Bert Emanuel, WR Rice
6.	Tory Epps, NT Memphis State	3a.	Anthony Phillips, CB Texas A&I
7.	Darrell Jordon, LB Northern Arizona	3b.	Alai Kalaniuvalu, GOregon State
8.	Donnie Salum, LB Arizona	4a.	Perry Klein, QB
9.	Chris Ellison, S Houston	4b.	Mitch Davis, LB
10.	Shawn McCarthy, S	5.	Harrison Houston, WRFlorida
		6.	Traded Pick to LA Raiders for RB Eric Dickerson
1991		7.	Jamal Anderson, FBUtah
1a.	Bruce Pickens, CB (3) Nebraska	100-	
1b.	Mike Pritchard, WR (13)Colorado	1995	
2.	Brett Favre, QBSouthern Miss.	1.	Trade No. 1 Picks with Cleveland (10 for 26) to
3.	Choice traded to Miami		acquire Eric Metcalf
4.	Moe Gardner, NT Illinois	1.	Devin Bush, S (26th) Florida State
5.	James Goode, LBOklahoma	2.	Ron Davis, CB Tennessee

3. 4.	Lorenzo Styles, LB Ohio State Traded to Dallas to move up 5 places in Rd 2	1.	Traded to Baltimore in '99 for second round pick in '99 (for TE Reggie Kelly)
5.	Roell Preston, WRMississippi	2.	Travis Claridge, OT USC
6.	Travis Hall, DE	3.	Mark Simoneau, LB Kansas State
7.	John Burrough, DT Wyoming	4.	Michael Thompson, OTTennessee St.
		5.	Anthony Midget, CB Virginia Tech
1996		6.	Mareno Philyaw, WR Troy State
1	Too do d to be discountied in 104 (fee leff Occurs)	7.	Darrick Vaughn, CBSouthwest Texas
1. 2.	Traded to Indianapolis in '94 (for Jeff George)		
3.	Traded to Oakland for S Patrick Bates Shannon Brown, DT	200	1
3. 4a.	Richard Huntley, RBWinston-Salem	1.	Michael Vick, QB (1st) Virginia Tech
4a. 4b.	Juran Bolden, CB	ı. 2.	Alge Crumpler, TENorth Carolina
5.	Traded to Cleveland in '95 for Gene Williams	4.	Roberto Garza, CTex. A&M, Kings.
5.	Gary Bandy, DEBaylor	4.	Matt Stewart, LBVanderbilt
6.	Craig Sauer, LBMinnesota	5.	Vinny Sutherland, WRPurdue
7.	Ethan Brooks, T	6.	Randy Garner, DEArkansas
,,	Ethan Brooks, Transmission Williams (Willy	7.	Corey Hall, S Appalachian St.
1997		7.	Kynan Forney, THawaii
		7.	Ronald Flemons, DE
1.	Michael Booker, CB (11th) Nebraska	7.	Quentin McCord, WRKentucky
2a.	Nathan Davis, DT		<u></u> ,
2b.	Byron Hanspard, RB Texas Tech	200	2
3.	O.J. Santiago, TEKent State		
4.	Henri Crockett, LBFlorida State	1. 3.	T.J. Duckett, RB (18th) Michigan State
5. 6.	Marcus Wimberly, SMiami Calvin Collins, CTexas A&M	3. 4.	Will Overstreet, DE
	Tony Graziani, QB		Kevin McCadam, S Virginia Tech
7a. 7b.	Chris Bayne, SFresno State	5a. 5b.	Kurt Kittner, QB
/ D.	Also acquired Chis Chandler from Oilers	6.	Kahlil Hill, WRlowa
	for 4th and 6th-round draft picks	7a.	Michael Coleman, WRWidener
	101 4th and oth-round draft picks	7a. 7b.	Kevin Shaffer, TTulsa
1998	1		Novin Chanci,
1.	Keith Brooking, LB (12th) Georgia Tech	200	3
2.	Bob Hallen, C/GKent State	1.	Traded to Buffalo in '03 (Peerless Price)
3.	Jammi German, WR	2.	Bryan Scott, CB
4a.	Omar Brown, S North Carolina	4.	Justin Griffith, FBMississippi State
4b.	Tim Dwight, WR/KRlowa	5.	Jon Olinger, WR
6.	Elijah Williams, CB Florida	6a.	LaTarence Dunbar, WR TCU
7a.	Ephraim Salaam, T San Diego State	6b.	Waine Bacon, SS Alabama
7b.	Ken Oxendine, RB Virginia Tech	7.	Demetrin Veal, DE Tennessee
7c.	Henry Slay, DTWest Virginia		
		200	4
1999		1a.	DeAngelo Hall, CB (8th) Virginia Tech
1.	Patrick Kerney, DE (30th) Virginia	1b.	Michael Jenkins, WR (29th) Ohio State
2.	Reggie Kelly, TEMississippi State	3.	Matt Schaub, QB
3.	Jeff Paulk, FBArizona State	4.	Demorrio Williams, LB Nebraska
4.	Johndale Carty, SS	5.	Chad Lavalais, DTLSU
5.	Eugene Baker, WR Kent	6.	Etric Pruitt, S Southern Miss
6a.	Jeff Kelly, LB	7.	Quincy Wilson, RB West Virginia
6b.	Eric Thigpen, FSlowa		
7a.	Todd McClure, CLSU	200	5
7b.	Rondel Menendez, WR Eastern Kentucky	1.	Roddy White, WR (27th)UAB
		1. 2.	Jonathan Babineaux, DT
2000)	2. 3.	Jordan Beck, LB
		J.	Jordan Book, Eb Cal-r Oly/SEO

4.	Chauncey Davis, DE Florida State		*from Dallas
5.	Michael Boley, LBSouthern Miss		
5.	Frank Omiyale, T Tennessee Tech	2010	
6.	DeAndra Cobb, RB Michigan State	1.	Sean Weatherspoon, LB (19th) Missouri
7.	Darrell Shropshire, DT South Carolina	3a.	Corey Peters, DTKentucky
		3b.	Mike Johnson, OL
200E		4.	Joe Hawley, CUNLV
2.	Jimmy Williams, CB (37th) Virginia Tech	5a.	Dominique Franks, CBOklahoma
3.	Jerious Norwood, RBMississippi State	5b.	Kerry Meier, WR
5.	Quinn Ojinnaka, TSyracuse	6.	Shann Schillinger, S Montana
6.	Adam Jennings, WRFresno State		
7.	D.J. Shockley, QB Georgia	2011	
		1.	Julio Jones, WR (6th) Alabama
2007			*from Cleveland
1.	Jamaal Anderson, DE (8th)Arkansas	3.	Akeem Dent, LB
2.	Justin Blalock, OL	5.	Jacquizz Rodgers, RB Oregon Stat
4.	Chris Houston, CB Arkansas		*from St. Louis
4.	Laurent Robinson, WR Illinois State	6.	Matt Bosher, P Miami (Fla.)
5.	Stephen Nicholas, LBSouth Florida	7a.	Andrew Jackson, OL Fresno State
6.	Martrez Milner, TE Georgia		*from Detroit
7.	Trey Lewis, S	7b.	Cliff Matthews, DE South Carolina
7.	David Irons, CB		*from New England
7.	Doug Datish, OL Ohio State		
7.	Daren Stone, S	2012	
7.	Jason Snelling, RB Virginia	2.	Peter Konz, G/C Wisconsin
		3.	Lamar Holmes, TSouthern Miss
2008		5a.	Bradie Ewing, FBWisconsin
1.	Matt Ryan, QB (3rd)Boston College	5b.	Jonathan Massaquoi, DETroy
1.	Sam Baker, OTUSC		*from Baltimore
	*from Washington	6.	Charles Mitchell, S Mississippi State
2.	Curtis Lofton, LBOklahoma	7.	Travian Robertson, DT South Carolina
3.	Chevis Jackson, CB LSU		
3.	Harry Douglas, WRLouisville	2013	
3.	*from Washington Thomas DeCoud. S	1.	Desmond Trufant, CB Washington
5. 5.	Robert James, LBArizona State	2.	Robert Alford, CB Southeastern LA
5.	Kroy Biermann, LB	4a.	Mallichaiah Goodman
0.	*from Washington	4b.	Levine Toilolo, TE Stanford
6.	Thomas Brown, RBGeorgia	5	Stansly Maponga, DE TCU
7.	Wilrey Fontenot, CB Arizona	7a. 7b.	Kemal Ishmael, S UCF
7.	Keith Zinger, TE LSU	7D. 7c.	Zeke Motta, S
	*from Pittsburgh	/C.	Sean Renfree, QBDuke
		2014	
2009	1		
1.	Peria Jerry, DT (24th) Mississippi	1.	Jake Matthews, T
2.	William Moore, S Missouri	2.	Ra'Shede Hageman, DEMinnesota
3.	Christopher Owens, CB San Jose State	3. 4a.	Dezmen Southward, SWisconsin
4.	Lawrence Sidbury, DERichmond	4a. 4b.	Devonta Freeman, RBFlorida State Prince Shembo, LBNotre Dame
5.	William Middleton, CB Furman	4b. 5a.	Ricardo Allen, CBPurdue
	*from St. Louis	5a. 5b.	Marquis Spruill, LBSyracuse
5.	Garrett Reynolds, OTNorth Carolina	7a.	Yawin Smallwood, LBConnecticut
	*from Dallas	7b.	Tyler Starr, LBSouth Dakota
6.	Spencer Adkins, LB Miami (Fla.)		
_	*from St. Louis		
7.	Vance Walker, DT Georgia Tech		

		O.L.	Face and Observer LD
2015		6b.	Foyesade Oluokun, LBYale
2	Vic Beasley, OLB	2019 1a. 1b. 4a. 4b. 5a. 5b. 6	Chris Lindstrom, G
2. 3. 4. 6.	Keanu Neal, S	2020 1. 2. 3. 4a. 4b. 7.	AJ Terrell, CB Clemson Marlon Davidson, DL Auburn Matt Hennessy, C/G Temple Mykal Walker, LB Fresno State Jaylinn Hawkins, S California Sterling Hofrichter, P Syracuse
3. 4. 5a. 5b. 5c. 2018 1. 2. 3.	Takkarist McKinley, DE	2021 1. 2. 3. 4a. 4b. 5a. 5b. 5c. 6.	Kyle Pitts, TE

Russell Gage, WR......LSU

6a.